



TITANS VS. LIONS SUNDAY, DECEMBER 20, 2020



PRESS RELEASE



TENNESSEE TITANS

SAINT THOMAS SPORTS PARK | 460 Great Circle Road | Nashville, TN 37228 | 615-565-4100 | TennesseeTitans.com | @Titans

ROBBIE BOHREN Senior Director of Communications | DWIGHT SPRADLIN Assistant Director of Media Relations

JARED PUFFER Media Relations Manager | KATE GUERRA Team Publicist | KIM SMITH Media Relations Coordinator

FOR IMMEDIATE RELEASE

DECEMBER 14, 2020



TITANS HOST LIONS IN FINAL REGULAR SEASON HOME GAME



Tennessee Titans (9-4) vs. Detroit Lions (5-8)

Sunday, Dec. 20, 2020 • Noon CST • Nissan Stadium • Nashville, Tenn. • TV: CBS

NASHVILLE — The Tennessee Titans (9-4) play their final home game of the 2020 regular season this week as they welcome the Detroit Lions (5-8) to Nissan Stadium. Kickoff for the 13th all-time meeting between the organizations is scheduled for noon CST on Sunday, Dec. 20.

Ticket sales for the contest were limited to 21 percent of the Nissan Stadium's normal capacity following current Center for Disease Control guidelines. Detailed information on the team's Safe Stadium Plan can be found at tennesseetitans.com/safestadium.

THE BROADCAST

This week's contest will be regionally televised on CBS, including Nashville affiliate WTVF NewsChannel 5. The broadcast team includes play-by-play announcer **Spero Dedes** and analyst **Adam Archuleta**.

Fans can livestream the broadcast on their mobile devices from the Titans Mobile App (iOS and Android) and on TennesseeTitans.com mobile web. Restrictions apply. For more information and additional options visit TennesseeTitans.com or NFL.com/ways-to-watch.

The Titans Radio Network, including Nashville flagship 104.5 The Zone, will carry the game across the Mid-South with the "Voice of the Titans" Mike Keith, analyst Dave McGinnis, sideline reporter Amie Wells, and gameday hosts Rhett Bryan and Jonathan Hutton.

TITANS LOOK TO EARN 10TH WIN, PROTECT DIVISION LEAD

Last week the Titans traveled to Jacksonville to meet the division rival Jaguars. **Derrick Henry** rushed for 215 yards and a pair of touchdowns to power the Titans to a 31-10 victory.

With his performance at Jacksonville, Henry became the first player in NFL history to record four career games with at least 200 rushing yards and two touchdowns. He goes into Week 15 leading the NFL with 1,532 rushing yards, which is eight yards shy of the 1,540 yards he had in 2019 to win the league's rushing crown.

Quarterback **Ryan Tannehill** was an efficient 19-of-24 passing for 212 yards and two touchdowns against the Jaguars. With three games remaining, his 28 touchdown passes in 2020 are the most of his career and rank third in team annals.

With nine victories in 13 games, Tennessee is guaranteed of its fifth consecutive winning season. A 10th win this week would assure the club of its highest total since a 13-3 finish in 2008.

A win against Detroit also could be crucial for the Titans in their quest for their first AFC South title since 2008. The Titans and Indianapolis Colts are tied at 9-4, but the Titans currently own the tiebreaker based on division record. The Titans are 4-1 against the division. while the Colts are 2-2.

The Titans' final two regular season games will be at Green Bay (Dec. 27 on Sunday Night Football) and at Houston (Jan. 3). Meanwhile, the Colts will host the Texans on Sunday, then finish at Pittsburgh (Dec. 27) and at home against Jacksonville (Jan. 3).

The Titans and Colts are two of the nine AFC teams with at least seven wins. Each conference's playoff field will include four division winners and three wild cards.

THE LIONS

The Lions find themselves in transition after parting ways with general manager **Bob Quinn** and head coach **Matt Patricia** on Nov. 28. On the same day, **Darrell Bevell** was promoted from offensive coordinator to interim head coach. Bevell, who joined the Lions in 2019, formerly served as the offensive coordinator for the Seattle Seahawks from 2011 to 2017.

The first two games with Bevell at the helm resulted in a Lions win at Chicago in Week 13 followed by last week's 31-24 defeat to the Green Bay Packers at Ford Field.

Lions quarterback **Matthew Stafford** has passed for 3,522 yards and 22 touchdowns 2020, his 12th NFL campaign. The former first-overall draft pick has more passing yards (44,547) in his first 162 career starts than any other player in NFL history.

2020 TITANS SCHEDULE

| | | | Result, | Score, |
|-------|----------|---------------------|-----------|------------|
| Day | Date | Opponent | Kickoff | TV |
| Mon. | Sept. 14 | at Denver | W | 16-14 |
| Sun. | Sept. 20 | JACKSONVILLE | W | 33-30 |
| Sun. | Sept. 27 | at Minnesota | W | 31-30 |
| Sun. | Oct. 4 | Bye | | |
| Tue. | Oct. 13 | BUFFALO | W | 42-16 |
| Sun. | Oct. 18 | HOUSTON | W | 42-36 (OT) |
| Sun. | Oct. 25 | PITTSBURGH | L | 24-27 |
| Sun. | Nov. 1 | at Cincinnati | L | 20-31 |
| Sun. | Nov. 8 | CHICAGO | W | 24-17 |
| Thur. | Nov. 12 | INDIANAPOLIS | L | 17-34 |
| Sun. | Nov. 22 | at Baltimore | W | 30-24 (OT) |
| Sun. | Nov. 29 | at Indianapolis | W | 45-26 |
| Sun. | Dec. 6 | CLEVELAND | L | 35-41 |
| Sun. | Dec. 13 | at Jacksonville | W | 31-10 |
| Sun. | Dec. 20 | DETROIT | Noon | CBS |
| Sun. | Dec. 27 | at Green Bay | 7:20 p.m. | NBC |
| Sun. | Jan. 3 | at Houston | Noon* | CBS |
| | | | | |

All kickoff times Central

* Time, TV subject to change

AFC SOUTH STANDINGS

| TEAM | W | L | Т | PCT | DIV | CONF |
|----------------------|---|----|---|------|-----|------|
| Tennessee Titans | 9 | 4 | 0 | .692 | 4-1 | 7-4 |
| Indianapolis Colts | 9 | 4 | 0 | .692 | 2-2 | 5-4 |
| Houston Texans | 4 | 9 | 0 | .308 | 2-2 | 3-6 |
| Jacksonville Jaguars | 1 | 12 | 0 | .077 | 1-4 | 1-9 |

LAST WEEK: Hou 7 at Chi 36, Ten 31 at Jax 10, Ind 44 at LV 27

THIS WEEK (central time): Jax at Bal (Sun 12:00), Hou at Ind (Sun 12:00), Det at Ten (Sun 12:00)

NEXT WEEK (central time): Cin at Hou (Sun 12:00), Chi at Jax (Sun 12:00), Ind at Pit (Sun 12:00), Ten at GB (Sun 7:20)

GAME INFORMATION

Date of Game Sunday, Dec. 20, 2020

 Kickoff Time
 Noon CST

 Venue
 Nissan Stadium

 Location
 Nashville, Tenn.

TennesseeTitans.com/Media

Home Team Tennessee Titans (9-4)

 Website
 www.TennesseeTitans.com

 Media Guide
 www.TennesseeTitans.com/Media

 Franchise since
 1960 (1960-96 Houston Oilers; 1997-98

Tennessee Oilers)

Ownership Amy Adams Strunk (Controlling Owner

and Co-Chairman, Board of Directors); Susie Adams Smith (Co-Chairman, Board of Directors); Kenneth S. Adams, IV (Board of Directors); Barclay Adams;

Susan Lewis

President/CEO Burke Nihill EVP/General Manager Jon Robinson

Head Coach Mike Vrabel (since 2018)

Offensive Coordinator. Arthur Smith

2020 NFL Offensive Rank 3 (Total), 2 (Rush), 19 (Pass) **2020 NFL Defensive Rank** 26 (Total), 16 (Rush), 29 (Pass)

Visiting Team.....Detroit Lions (5-9)

Website..... www.detroitlions.com

Franchise since 1930 (Portsmouth Spartans 1930-33)

 Principal Owner and Chairman.
 Sheila Ford Hamp

 President and CEO
 Rod Wood

 Interim Head Coach
 Darrell Bevell

 Special Teams Coordinator
 Brayden Coombs

Defensive Coordinator Cory Undlin

2020 NFL Offensive Rank 20 (Total), 30 (Rush), 9T (Pass) **2020 NFL Defensive Rank** 29 (Total), 29 (Rush), 27 (Pass)

Referee.....Jerome Boger

Television.....CBS

Nashville Affiliate...... WTVF NewsChannel 5

Access, NFL App, Yahoo! Sports App

*Geographic and device restrictions apply. Data charges may apply.

Play-by-PlaySpero DedesAnalystAdam Archuleta

Radio Titans Radio Network

Flagship WGFX 104.5 FM-The Zone

Satellite Radio Sirius 81, XM 226, SXM 226 (Internet 830)

Play-by-PlayMike KeithAnalystDave McGinnis

Gameday Hosts Rhett Bryan, Jonathan Hutton

Reporter Amie Wells

Scheduled Gameday Promotions (subject to change)

Fans Will Receive Knit Scarves from Ascension Saint

Thomas

Honorary 12th Titan. TBA

National Anthem Runaway June Haltime Performance Runaway June





SERIES AT A GLANCE

- Overall series (regular & postseason): Titans lead 9-3
- Regular season series: Titans lead 9-3
- Postseason series: None
- > Total points: Titans 305, Lions 265
- > Current streak: Five wins by Titans
- Titans at home vs. Lions: 5-2
- > Titans on the road vs. Lions: 4-1
- > Longest winning streak by Titans: 5 (2001–present)
- > Longest losing streak by Titans: 1 (last 1995)
- Titans vs. Lions at Nissan Stadium: 2-0
- Last time at Nissan Stadium: Lions 41 at TITANS 44 in OT (9-23-12)
- Titans vs. Lions at Ford Field: 2-0
- Last Time at Ford Field: TITANS 16 at Lions 15 (9-18-16)
- > First time: LIONS 31 at Oilers 7 (10-17-71)
- ➤ Mike Vrabel's record vs. Lions: 0-0
- > Darrell Bevell's record vs. Titans: 0-0
- ➤ Mike Vrabel's record vs. Darrell Bevell: 0-0

A TITANS VICTORY WOULD ...

- > Give the Titans 10 wins, which would be their highest total since going 13-3 in 2008.
- > Give the Titans a 3-0 record against the NFC North in 2020.
- > Give the Titans six consecutive victories against the Lions and a 10-3 all-time record against the Lions.
- > Improve the Titans' home record in 2020 to 5-3.
- > Give the Titans 100 regular season wins at Nissan Stadium, which opened in 1999.
- Improve the Titans' all-time record at Nissan Stadium, including playoffs, to 102-78.
- Improve Mike Vrabel's career record to 30-19 as a head coach, including playoffs.
- Improve QB Ryan Tannehill's combined starting record in the regular season and playoffs to 61-54, including an 19-8 record with the Titans.

THIS WEEK'S CHARITABLE DRIVE

THIS WEEK: FILL THE BOOT with the NASHVILLE FIRE DEPARTMENT to benefit MUSCULAR DYSTROPHY ASSOCIATION

In place of gameday drives at Nissan Stadium in 2020, the Titans will host virtual charity drives throughout the season to support non-profit organizations throughout Tennessee. Fans are encouraged to donate by going to TennesseeTitans.com/CharityDrives.

This week, the Titans are teaming with the Nashville Fire Department and the International Association of Fire Fighters in the "Fill the Boot" drive for the **Muscular Dystrophy Association**. The IAFF has been fighting muscular dystrophy, a disease that includes more than 40 neuromuscular disorders, for more than 60 years. Funds are being raised virtually to fund research for promising treatments and provide families with quality care.



WHAT TO LOOK FOR THIS WEEK

- The Titans can become the ninth team in NFL history record a streak of five consecutive games with at least 400 offensive yards and 30 points.
- WR A.J. Brown (nine touchdown catches in 2020) needs one touchdown reception to join Drew Bennett (11 in 2004) as the only players in the team's "Titans era" (since 1999) with 10 or more touchdown receptions in a season.
- WR Corey Davis (198 career receptions) needs two receptions to become the 17th player in franchise history to reach 200 career receptions.
- WR Corey Davis (835 receiving yards in 2020) needs 57 receiving yards to set a new career high for a season (891 in 2018).
- RB Derrick Henry (1,532 rushing yards in 2020) needs nine rushing yards to set a new career high for rushing yards in a season (1,540 in 2019).
- RB Derrick Henry (14 rushing touchdowns in 2020) needs two rushing touchdowns to match his career high (16) set in 2019. Only Earl Campbell (19 in 1979) has had more than 16 rushing touchdowns in franchise history.
- RB Derrick Henry needs one rushing touchdown to become the fourth player in NFL history to rush for 1,500 yards and 15 touchdowns in consecutive seasons. He would join Terrell Davis (1997-98), Shaun Alexander (2004-05) and Larry Johnson (2005-06).
- RB Derrick Henry can become the fifth player in NFL history with three 200-yard rushing games in a season, joining Earl Campbell (four in 1980), O.J. Simpson (1973), Tiki Barber (2005) and Jay Ajayi (2016).
- ➤ TE Jonnu Smith (seven touchdown receptions in 2020) needs one touchdown reception to pass Delanie Walker (seven in 2016) for the most single-season touchdown receptions by a tight end in the franchise's "Titans era" (1999—present).
- QB Ryan Tannehill (28 touchdown passes in 2020) needs two touchdown passes to become the third player in franchise history to pass for 30 touchdowns in a season. Only George Blanda (36 in 1961) and Warren Moon (33 in 1990) have had that many in a season.
- QB Ryan Tannehill can record his 11th consecutive game with a touchdown pass.
- QB Ryan Tannehill can set a franchise record with his fifth consecutive game with a passer rating of at least 100.0. Last week he matched his own franchise record with his fourth consecutive triple-digit passer rating performance.

SERIES HISTORY

This week's Titans-Lions matchup is the 13th all-time meeting between the Titans and Lions. In the 12 previous bouts with the Lions, the Titans built a 9-3 advantage.

The Titans have won the last five matchups, including victories in 2001; the 2004 season finale; a Thanksgiving game in 2008; an overtime thriller at Nissan Stadium in 2012; and a come-from-behind, one-point win at Ford Field in 2016.

Most recently, on Sept. 18, 2016, **Marcus Mariota** led the Titans back from a 15-3 deficit in the second half, completing a nine-yard, game-winning touchdown pass to wide receiver **Andre Johnson** with 1:13 on remaining on the clock in the fourth quarter. The touchdown provided a 16-15 victory.

In Week 3 of 2012, the Titans defeated the Lions 44-41 in overtime and in the process became the first team in NFL history to score five touchdowns of at least 60 yards in a game. Their touchdowns included Tommie Campbell's 65-yard punt return, Jared Cook's 61-yard reception, Darius Reynaud's 105-yard kickoff return, Nate Washington's 71-yard reception and Alterraun Verner's 72-yard fumble return. The Titans' three total return touchdowns tied a franchise record.

The 2008 contest marked the Titans' first appearance at Ford Field, which opened in 2002. The Titans rushed for 292 yards and won by a final score of 47-10. Running backs **Chris Johnson** (125 yards) and **LenDale White** (106 yards) combined for 231 of the club's yards on the ground.

With the 2008 victory, the Titans moved to 2-0 in all-time Thanksgiving meetings with the Lions. Prior to 2008, the Oilers earned a 24-21 victory on Nov. 26, 1992.

The Oilers first encountered the Lions one season after the 1970 merger between the American Football League and the National Football League. The Lions prevailed at the Astrodome by a final score of 31-7 on Oct. 17, 1971.

MOST RECENT MATCHUPS

2004 Week 17 • Jan. 2, 2005 • Lions 19 at TITANS 24

Linebacker Keith Bulluck puts up the first points of the day, forcing Lions quarterback Joey Harrington to fumble and returning the ball 39 yards for a touchdown ... Billy Volek finds Drew Bennett for a 32-yard score to give Tennessee a 14-10 lead at halftime ... Detroit battles back from an 11-point, fourth-quarter deficit with a 17-yard touchdown from Harrington to Roy Williams but fails on the two-point conversion attempt ... With less than two minutes to play, safety Donnie Nickey breaks up a critical fourth-down pass attempt from Harrington, ending Detroit's comeback on the Tennessee 16-yard-line.

2008 Week 13 • Nov. 27, 2008 • TITANS 47 at Lions 10

Chris Johnson and LenDale White lead Tennessee on the ground, each eclipsing the 100-yard mark and adding two scores apiece in a Thanksgiving Day victory ... Defensive end Dave Ball scores on a 15-yard interception return in the first quarter ... Kicker Rob Bironas goes a perfect four-for-four on field goals (49, 41, 45, 43 yards) in the second half to stretch the lead ... The Titans defense stifles the Lions, holding them to 154 total yards, forcing three turnovers, tallying four sacks and not allowing a third-down conversion all game.

2012 Week 3 • Sept. 23, 2012 • Lions 41 at TITANS 44 (OT)

The Titans survive in overtime after allowing two touchdowns in the final 18 seconds of regulation, including a Hail Mary touchdown from Shaun Hill to Titus Young ... The Titans become the first team in NFL history to score five touchdowns of 60 yards or longer, reaching the end zone on a punt return by Tommie Campbell, a kickoff return by Darius Reynaud, a fumble return by Alterraun Verner and two touchdown passes by Jake Locker ... Locker passed for 378 yards, while Hill and starter Matthew Stafford combined for 450 ... Rob Bironas kicks a 26-yarder in overtime, and the Titans defense follows with a fourth-down stop from their own seven-yard line.

2017 Week 2 • Sept. 18, 2016 • TITANS 16 at Lions 15

Marcus Mariota leads a game-winning, 13-play, 83-yard drive, culminating with a nine-yard touchdown pass to Andre Johnson on fourth down with less than two minutes remaining ... The Titans overcome a 15-3 deficit in the second half ... The two teams combine for 29 penalties, including 17 by the Lions ... Perrish Cox seals the victory by intercepting a Matthew Stafford pass with less than 30 seconds remaining.

ALL-TIME SERIES RESULTS

TITANS vs. LIONS Titans lead 9-3

| Date | Site | W/L | Score |
|----------|------|-----|----------|
| 10-17-71 | Hou | L | 7-31 |
| 10-26-75 | Hou | W | 24-8 |
| 11-13-83 | Hou | W | 27-17 |
| 10-5-86 | Det | L | 13-24 |
| 11-5-89 | Hou | W | 35-31 |
| 11-26-92 | Det | W | 24-21 |
| 12-10-95 | Hou | L | 17-24 |
| 10-21-01 | Det | W | 27-24 |
| 1-2-05 | Tenn | W | 24-19 |
| 11-27-08 | Det | W | 47-10 |
| 9-23-12 | Tenn | W | 44-41 OT |
| 9-18-16 | Det | W | 16-15 |



TITANS-LIONS: THE LAST MEETING

Titans 16, Lions 15 2016 Week 2 • Sunday, Sept. 18, 2016 • 12:00 CDT • Ford Field



TIME

GAME RECAP

Behind the arm of quarterback Marcus Mariota, the Tennessee Titans overcame a double-digit deficit in the fourth quarter for just the fourth time in the Titans era—and first time since 2006—to defeat the Detroit Lions 16-15 at Ford Field and move to 1-1 on the season

The Detroit defense controlled the game from early in the first quarter, when Lions defensive end Devin Taylor tackled running back DeMarco Murray in the end zone for a safety. Mariota was also intercepted by Lions safety Glover Quin on a long pass in the third quarter to thwart another scoring attempt by the Titans. In the first three stanzas, Tennessee's lone points came on a 46-yard field goal by Ryan Succop.

Both sides were heavily penalized—29 flags between the teams—and the Lions offense saw three of its touchdowns nullified by offensive infractions. Despite those setbacks, Lions quarterback Matthew Stafford directed his team down the field for points four times, including a 24-yard touchdown to wide receiver Anquan Boldin in the first quarter.

However, Detroit began to see its lead slip when Mariota found tight end Delanie Walker for a 30-yard strike on the first play of the fourth quarter. After forcing the Lions to punt on back-to-back drives, the Titans regained posession trailing 15-10 with 7:04 to play. Mariota then orchestrated a 13-play, 83-yard drive, targeting wide receiver Andre Johnson in the end zone on fourth-and-four for the nine-yard, game-winning score.

With 1:13 remaining, the Lions were not finished yet. As Stafford set out to negate the Titans' comeback drive, cornerback Perrish Cox jumped the route of a Lions receiver, intercepting the ball and sealing the first Titans win of the 2016 season.

| SCORING | | | | | | | |
|-----------|---|---|---|----|----|-------|--|
| | 1 | 2 | 3 | 4 | ОТ | Final | |
| Tennessee | 0 | 3 | 0 | 13 | 0 | 16 | |
| Detroit | 9 | 3 | 3 | 0 | 0 | 15 | |

| IEAW | SCORING PLAT | I IIVI 🗀 | |
|--------|---|----------|--|
| Lions | D.Murray tackled in end zone by D.Taylor for a Safety | 1-7:16 | |
| Lions | A.Boldin 24 yd. pass from M.Stafford (M.Prater kick) | 1-4:15 | |
| Titans | R.Succop 46 yd. Field Goal | 2-12:03 | |
| Lions | M.Prater 42 yd. Field Goal | 2-1:04 | |
| Lions | M.Prater 27 yd. Field Goal | 3-1:40 | |
| Titans | D.Walker 30 yd. pass from M.Mariota (R.Succop kick) | 4-14:54 | |
| Titans | A.Johnson 9 yd. pass from M.Mariota (pass failed) | 4-1:13 | |
| | | | |

Missed FGs: R.Succop (51WL)

SCODING DLAV

Attendance: 58,466 Time of Game: 3:12 Weather: Indoors Referee: Brad Allen

CLICK TO WATCH HIGHLIGHTS



TEAM STATISTICS

| | Titans | Lions |
|----------------------------|----------|----------|
| TOTAL FIRST DOWNS | 22 | 22 |
| THIRD DOWN EFFICIENCY | 5-12-42% | 7-16-44% |
| FOURTH DOWN EFFICIENCY | 1-1-100% | 0-0-0% |
| TOTAL NET YARDS | 363 | 375 |
| Plays - Avg. | 60-6.1 | 67-5.6 |
| NET YARDS RUSHING | 139 | 137 |
| Rushes - Avg. | 24-5.8 | 23-6.0 |
| NET YARDS PASSING | 224 | 238 |
| Sacked - Yards Lost | 3-14 | 4-22 |
| PASS ATT-COMP-INT | 33-25-1 | 40-22-1 |
| PUNTS - Avg. | 3-47.3 | 5-43.4 |
| PUNT RETURNS - Yards | 2-9 | 2-23 |
| KICKOFF RETURNS - Yards | 2-34 | 2-35 |
| INTERCEPTIONS - Yards | 1-3 | 1-0 |
| PENALTIES - Yards | 12-83 | 17-138 |
| FUMBLES - Lost | 1-0 | 0-0 |
| TOUCHDOWNS | 2 | 1 |
| EXTRA POINTS Made-Attempts | 1-2 | 1-1 |
| FIELD GOALS Made-Attempts | 1-2 | 2-2 |
| RED ZONE EFFICIENCY | 1-1-100% | 1-3-33% |
| GOAL TO GO EFFICIENCY | 0-0-0% | 0-2-0% |
| SAFETIES | 0 | 1 |
| GIVEAWAYS | 1 | 1 |
| TAKEAWAYS | 1 | 1 |
| TIME OF POSSESSION | 30:51 | 29:09 |
| | | |

| | TITANS | STARTERS | | | | LIO | NS S | TARTERS | | | |
|---|--------|------------|------|-----|--------------|-----|------|-------------|---------|----|-------------|
| | OFFENS | E | DEFE | NSE | | OFF | ENS | E | DEFENSE | | |
| | WR 18 | R.Matthews | DE | 90 | D.Jones | WR | 15 | G.Tate | DE | 98 | D.Taylor |
| | TE 80 | A.Fasano | OLB | 93 | K.Dodd | LT | 68 | T.Decker | DT | 93 | T.Walker |
| | LT 77 | T.Lewan | DT | 99 | J.Casey | LG | 72 | L.Tomlinson | DT | 92 | H.Ngata |
| | LG 67 | Q.Spain | ILB | 55 | S.Spence | С | 64 | T.Swanson | DE | 94 | E.Ansah |
| | C 60 | B.Jones | CB | 23 | B.McCain | RG | 75 | L.Warford | OLB | 52 | A.Williams |
| | RG 70 | C.Warmack | ILB | 54 | A.Williamson | RT | 71 | R.Reiff | MLB | 59 | T.Whitehead |
| | RT 78 | J.Conklin | OLB | 98 | B.Orakpo | TE | 85 | E.Ebron | OLB | 53 | K.Van Noy |
| | WR 19 | T.Sharpe | CB | 20 | P.Cox | WR | 11 | M.Jones | CB | 23 | D.Slay |
| | QB 8 | M.Mariota | SS | 21 | D.Searcy | WR | 80 | A.Boldin | CB | 24 | N.Lawson |
| | FB 45 | J.Fowler | FS | 25 | R.Johnson | QB | 9 | M.Stafford | SS | 32 | T.Wilson |
| | RB 29 | D.Murray | CB | 30 | J.McCourty | RB | 21 | A.Abdullah | FS | 27 | G.Quin |
| 1 | | | | | | | | | | | |

Rushing A.Abdullah

| TITANS | INDIVIDUAL | STATISTICS |
|---------|-------------|------------|
| 1117110 | HINDINIDOAL | OIAHOHOO |

| Rushing | | Att | Yds | Avg | | Lg | TD |
|---------------|----------|-----|-----|------|----|-----|------|
| D.Murray | | 12 | 89 | 7.4 | | 67 | 0 |
| D.Henry | | 9 | 40 | 4.4 | | 9 | 0 |
| M.Mariota | | 2 | 11 | 5.5 | | 6 | 0 |
| M.Cassel | | 1 | -1 | -1.0 | | -1 | 0 |
| Total | | 24 | 139 | 5.8 | | 67 | 0 |
| Passing | Att | Cmp | Yds | TD | Lq | IN | Rt |
| M.Mariota | 33 | 25 | 238 | 2 | 32 | | 02.8 |
| Total | 33 | 25 | 238 | 2 | 32 | 1 1 | 02.8 |
| | | | | | | | |
| Receiving | | Att | Yds | Avg | | Lg | TD |
| D.Murray | | 7 | 56 | 8.0 | | 22 | 0 |
| D.Walker | | 6 | 83 | 13.8 | | 32 | 1 |
| R.Matthews | | 4 | 40 | 10.0 | | 20 | 0 |
| T.Sharpe | | 4 | 33 | 8.3 | | 12 | 0 |
| A.Johnson | | 1 | 9 | 9.0 | | 9t | 1 |
| D.Henry | | 1 | 9 | 9.0 | | 9 | 0 |
| P.Supernaw | | 1 | 7 | 7.0 | | 7 | 0 |
| A.Fasano | | 1 | 1 | 1.0 | | 1 | 0 |
| Total | | 25 | 238 | 9.5 | | 32 | 2 |
| | | | | | | | |
| Interceptions | <u> </u> | No | Yds | Avg | | Lg | TD |
| P.Cox | | 1 | 3 | 3.0 | | 3 | 0 |
| Total | | 1 | 3 | 3.0 | | 3 | 0 |

Leading Tacklers (Coaching Totals)

A.Williamson 11-6-5, W.Woodyard 8-5-3, S.Spence 8-2-6, K.Dodd 6-3-3.

Sacks: B.Orakpo 2, K.Dodd 1, K.Klug 1. **FF:** None. **FR:** None.

LIONS INDIVIDUAL STATISTICS

38

6.3

0

| T.Riddick | | 11 | 37 | 3.4 | | 10 | 0 |
|---------------|-----|-----|-----|------|----|-----|------|
| D.Washington | | 4 | 31 | 7.8 | | 28 | 0 |
| M.Stafford | | 2 | 31 | 15.5 | | 24 | 0 |
| Total | | 23 | 137 | 6.0 | | 28 | 0 |
| Passing | Att | Cmp | Yds | TD | Lg | IN | Rt |
| M.Stafford | 40 | 22 | 260 | 1 | 47 | 1 | 72.9 |
| Total | 40 | 22 | 260 | 1 | 47 | 1 | 72.9 |
| Receiving | | Att | Yds | Avg | | Lg | TD |
| M.Jones | | 8 | 118 | 14.8 | | 47 | 0 |
| E.Ebron | | 4 | 53 | 13.3 | | 29 | 0 |
| A.Boldin | | 4 | 48 | 12.0 | | 24t | 1 |
| T.Riddick | | 4 | 28 | 7.0 | | 12 | 0 |
| G.Tate | | 2 | 13 | 6.5 | | 8 | 0 |
| Total | | 22 | 260 | 11.8 | | 47 | 1 |
| Interceptions | | No | Yds | Avg | | Lg | TD |
| G.Quin | | 1 | 0 | 0.0 | | | 0 |
| Total | | 1 | 0 | 0.0 | | | 0 |

Leading Tacklers (Press Box Totals)

T.Whitehead 10-7-3, T.Wilson 7-7-0, D.Taylor 7-4-3.

Sacks: D.Taylor 1.5, K.Hyder 1, H.Ngata 0.5. **FF:** None. **FR:** None.

2020 TALE OF THE TAPE

| OFFENSE Det. Tenn. NFL/Avg GAMES (Won-Lost) 5-8 9-4 FIRST DOWNS 290 310 279.6 Rushing 72 109 88.3 Passing 185 167 165.1 Penalty 33 34 26.2 YDS GAINED (tot) 4570 5128 4602.7 Avg per Game 90.3 157.8 116.5 RUSHING (net) 1174 2051 1507.7 Avg per Game 90.3 157.8 116.5 Rushes 303 415 348.4 Yards per Rush 3.9 4.9 4.3 PASSING (net) 3396 3077 3094.9 Avg per Game 261.2 2236.7 239.2 Passes Att. 482 405 455.7 Completed 306 266 298.3 Passes Att. 482 405 455.7 Yards Gained 3545 3216 3284.2 | LULU IAL | L UI | | AFL |
|--|------------------|------|-------|---------|
| FIRST DOWNS Rushing 72 109 88.3 Passing 185 167 155.1 Penalty 33 34 26.2 YDS GAINED (tot) 4570 5128 4602.7 Avg per Game 351.5 394.5 355.8 RUSHING (net) 1174 2051 1507.7 Avg per Game 90.3 157.8 116.5 Rushes 303 415 348.4 Yards per Rush 3.9 4.9 4.3 PASSING (net) 3396 3077 3094.9 Avg per Game 261.2 236.7 239.2 Passes Att. 482 405 455.7 Completed 306 266 298.3 Pct Completed 63.5 65.7 65.4 Yards Gained 3645 3216 3284.2 Sacked 37 20 28.5 Yards Lost 249 139 189.3 Had intercepted 10 5 10.2 Yards Opp Rot 85 62 123.4 Opp TDs on Int 3 0 0.9 PUNTS 48 44 47.7 Avg Yards 49.5 45.2 45.8 PUNT RETURNS 12 23 19.3 Avg Return 9.8 9.0 8.8 Returned for TD 0 0 0.2 KICKOFF RETURNS 25 29 24.8 Avg Return 23.0 19.3 22.5 Returned for TD 0 1 0.2 PENALTIES 74 74 74.4 Yards Penalized 659 696 645.0 FUMBLES BY 8 12 14.8 Fumbles Lost 4 4 7.0 Opp Fum Lost 5 6 7.0 POSS. TIME (avg) 28:09 28:40 30:00 TOUCHDOWNS 36 49 36.6 Rushing 13 18 12.8 Passing 23 28 21.9 DEFENSE Det. Tenn. NFL/Avg POINTS ALLOWED 389 36.7 355.8 Returned for TD 0 3 2.0 EXTRA-PT KICKS 33/4 39/41 93% 2-PT CONVERSIONS 2/2 3/6 49% FIELD GOALS/FGA 19/26 17/25 21/25 POINTS SCORED 310 390 317.9 DEFENSE Det. Tenn. NFL/Avg POINT RETURNS 12 86 26 26.2 OPP YARDS GAINED 5157 5037 4602.7 Avg per Game 396.7 387.5 355.8 CPP RUSHING(net) 340 343 39/41 93% 2-PT CONVERSIONS 2/2 3/6 49% FIELD GOALS/FGA 19/26 17/25 21/25 POINTS ALLOWED 389 336 317.9 OPP FIRST DOWNS 326 311 279.6 Rushing 104 87 88.3 Passing 194 198 165.1 Penalty 28 26 26.2 OPP YARDS GAINED 5157 5037 4602.7 Avg per Game 396.7 387.5 355.8 RUSHER 394 44 4.3 4.3 OPP PASSING(net) 3430 3557 3094.9 Avg per Game 396.7 387.5 355.8 RUSHING (net) 3430 3557 3094.9 Avg per Game 396.7 387.5 355.8 OPP RUSHING(net) 3430 3557 3094.9 Avg per Game 396.7 387.5 355.8 OPP RUSHING(net) 3430 3557 3094.9 Avg per Game 396.7 387.5 355.8 OPP RUSHING(net) 3430 3557 3094.9 Avg per Game 465 184 123.4 Avg return 5.4 9.4 8.8 OPP FOUCHDOWNS 60 42 36.6 Rushing 14 13 12.8 Passing 194 198 165.1 PASSING (net) 3430 3557 3094.9 Avg return 5.4 9.4 8.8 OPP TOUCHDOWNS 60 | | Det. | Tenn. | NFL/Avg |
| Rushing 72 109 88.3 Passing 185 167 165.1 Penalty 33 34 26.2 YDS GAINED (tot) 4570 5128 4602.7 Avg per Game 351.5 394.5 355.8 RUSHING (net) 1174 2051 1507.7 Avg per Game 90.3 157.8 116.5 Rushes 303 415 348.4 Yards per Rush 3.9 4.9 4.3 PASSING (net) 3396 3077 3094.9 Avg per Game 261.2 236.7 239.2 Passes Att. 482 405 455.7 Completed 306 266 298.3 Pct Completed 63.5 65.7 65.4 Yards Gained 3645 3216 3284.2 Sacked 37 20 28.5 Yards Lost 249 139 189.3 Had intercepted 10 5 10.2 Yards Opp Ret 85 62 123.4 Opp TDs on Int 3 0 0.9 PUNTS 48 44 47.7 Avg Yards 49.5 45.2 45.8 PUNT RETURNS 12 23 19.3 Avg Return 9.8 9.0 8.8 Returned for TD 0 0 0.2 KICKOFF RETURNS 25 29 24.8 Avg Return 23.0 19.3 22.5 Returned for TD 0 1 0.2 PENALTIES 74 74.4 Yards Penalized 659 696 645.0 FUMBLES BY 8 12 14.8 Fumbles Lost 4 4 7.0 Opp Fumbles 14 17 14.8 Opp Fum Lost 5 6 7.0 POSS. TIME (avg) 28:09 28:40 30:00 TOUCHDOWNS 36 49 36.6 Rushing 13 18 12.8 Passing 23 28 21.9 Returns 0 3 2.0 EXTRA-PT KICKS 33/34 39/41 93% 2-PT CONVERSIONS 2/2 3/6 49% FIELD GOALS/FGA 19/26 17/25 21/25 POINTS CORED 310 390 317.9 DEFENSE Det. Tenn. NFL/Avg PARDS GAINED 5157 5037 4602.7 Avg per Game 36.7 387.5 355.8 Rushing 104 87 88.3 Passing 194 198 165.1 CEXTRA-PT KICKS 33/34 39/41 93% 2-PT CONVERSIONS 2/2 3/6 49% FIELD GOALS/FGA 19/26 17/25 21/25 POINTS ALLOWED 389 336 317.9 OPP FIRST DOWNS 326 311 279.6 Rushing 104 87 88.3 Passing 194 198 165.1 Penalty 28 26 26.2 OPP YARDS GAINED 5157 5037 4602.7 Avg per Game 36.7 387.5 355.8 OPP RUSHING(net) 1727 1480 1507.7 Avg per Game 263.8 273.6 239.2 Passes Att. 448 527 455.7 Completed 65 184 123.4 OPP PASSING(net) 3430 355.7 3094.9 Avg per Game 263.8 273.6 239.2 Passes Att. 448 527 455.7 Completed 67.6 65.7 65.4 4.8 PASSING 22 14.8 PASSING 22 14.8 PASSING 22 23.6 24.2 POP YARDS GAINED 5157 5037 4602.7 Avg per Game 263.8 273.6 239.2 Passes Att. 448 527 455.7 Completed 67.6 65.7 65.4 4.8 PASSING 22 24.8 PASSI | | | | |
| Passing 185 167 165.1 Penalty 33 34 26.2 YDS GAINED (tot) 4570 5128 4602.7 Avg per Game 351.5 394.5 355.8 RUSHING (net) 1174 2051 1507.7 Avg per Game 90.3 157.8 116.5 Rushes 303 415 348.4 Yards per Rush 3.9 4.9 4.3 PASSING (net) 3396 3077 3094.9 Avg per Game 261.2 236.7 239.2 Passes Att. 482 405 455.7 Completed 306 266 298.3 Pct Completed 63.5 65.7 65.4 Yards Gained 3645 3216 3284.2 Sacked 37 20 28.5 Yards Lost 249 139 189.3 Had intercepted 10 5 10.2 Yards Opp Ret 85 62 123.4 Opp TDs on Int 3 0 0.9 PUNTS 48 44 47.7 Avg Yards 49.5 45.2 45.8 PUNT RETURNS 12 23 19.3 Avg Return 9.8 9.0 8.8 Returned for TD 0 0 0.2 KICKOFF RETURNS 25 29 24.8 Avg Return 23.0 19.3 22.5 Returned for TD 0 1 0.2 PENALTIES 74 74.4 Yards Penalized 659 696 645.0 FUMBLES BY 8 12 14.8 Fumbles Lost 4 4 7.0 Opp Fum Lost 5 6 7.0 POSS. TIME (avg) 28:09 28:40 30:00 TOUCHDOWNS 36 49 36.6 Rushing 13 18 12.8 Passing 23 28 21.9 Returns 0 3 2.0 EXTRA-PT KICKS 33/34 39/41 93% Penalty 28 26 26.2 OPP YARDS GAINED 5157 5037 4602.7 Avg per Game 132.8 113.8 116.5 Rushing 10 4 87 88.3 Penalty 28 26 26.2 OPP PARDS GAINED 5157 5037 4602.7 Avg per Game 265 184 123.4 OPP FIRST DOWNS 36 49 36.6 Rushing 194 198 165.1 Penalty 28 26 26.2 OPP YARDS GAINED 5157 5037 4602.7 Avg per Game 263.8 37.9 OPP FIRST DOWNS 36 311 279.6 POP FUSHING(net) 1727 1480 1507.7 Avg per Game 263.8 273.6 239.2 Passes Att. 448 527 455.7 Completed 303 336 317.9 OPP FIRST DOWNS 36 184 28.3 Passing 194 198 165.1 Penalty 28 26 26.2 OPP YARDS GAINED 5157 5037 4602.7 Avg per Game 263.8 273.6 239.2 Passes Att. 448 527 455.7 Completed 303 336 317.9 OPP FIRST DOWNS 36 184 28.5 PASSING(net) 3390 317.9 DEFENSE Det. Tenn. NFL/Avg OPP FUSHING(net) 1727 1480 1507.7 Avg per Game 26.8 27.3 6 239.2 Passes Att. 448 527 455.7 Completed 67.6 65.7 65.7 65.4 Avg return 5.4 9.4 8.8 OPP RUSHING(net) 1727 1480 1507.7 Avg per Game 263.8 273.6 239.2 Passes Att. 448 527 455.7 Completed 67.6 65.7 65.7 40.9 POP FUSH RETURNS 14 18 19.3 Avg return 5.4 9.4 8.8 OPP FUSH RETURNS 14 18 19.3 Avg return 5.4 9.4 8.8 OPP GABE 29.2 | | | | |
| Penalty 33 34 26.2 YDS GAINED (tot) 4570 5128 4602.7 Avg per Game 351.5 394.5 355.8 RUSHING (net) 1174 2051 1507.7 Avg per Game 90.3 157.8 116.5 Rushes 303 415 348.4 Yards per Rush 3.9 4.9 4.3 PASSING (net) 3396 3077 3094.9 Avg per Game 261.2 236.7 239.2 Passes Att. 482 405 455.7 Completed 306 266 298.3 Pct Completed 63.5 65.7 65.4 Yards Gained 3645 3216 3284.2 Sacked 37 20 28.5 Yards Lost 249 139 189.3 Had intercepted 10 5 10.2 Yards Opp Ret 85 62 123.4 Opp TDs on Int 3 0 0.9 PUNTS 48 44 47.7 Avg Yards 49.5 45.2 45.8 PUNT RETURNS 12 23 19.3 Avg Return 9.8 9.0 8.8 Returned for TD 0 0 0.2 KICKOFF RETURNS 25 29 24.8 Avg Return 23.0 19.3 22.5 Returned for TD 0 1 0.2 PENALTIES 74 74 74.4 Yards Penalized 659 696 645.0 FUMBLES BY 8 12 14.8 Fumbles Lost 4 4 7.0 Opp Fumbles 14 17 14.8 Opp Fumbles 15 6 7.0 POSS. TIME (avg) 28:09 28:40 30:00 TOUCHDOWNS 36 49 36.6 Rushing 13 18 12.8 Passing 23 28 21.9 Returns 0 3 2.0 EXTRA-PT KICKS 33/34 39/41 93% 2-PT CONVERSIONS 2/2 3/6 49% FIELD GOALS/FGA 19/26 17/25 21/25 OPP PARDS GAINED 5157 5037 4602.7 Avg per Game 36.7 387.5 355.8 OPP RUSHING(net) 1727 1480 1507.7 Avg per Game 396.7 387.5 355.8 OPP RUSHING(net) 1727 1480 1507.7 Avg per Game 396.7 387.5 355.8 OPP RUSHING(net) 1727 1480 1507.7 Avg per Game 396.7 387.5 355.8 OPP RUSHING(net) 1727 1480 1507.7 Avg per Game 396.7 387.5 355.8 OPP RUSHING(net) 1727 1480 1507.7 Avg per Game 396.7 387.5 355.8 OPP RUSHING(net) 1727 1480 1507.7 Avg per Game 396.7 387.5 355.8 OPP RUSHING(net) 1727 1480 1507.7 Avg per Game 263.8 273.6 239.2 Passes Att. 448 527 455.7 Completed 65 184 123.4 OPP PASSING(net) 3430 3557 3094.9 Avg per Game 263.8 273.6 239.2 Passes Att. 448 527 455.7 Completed 65 184 123.4 OPP FUK RETURNS 14 18 19.3 Avg return 6.4 22.5 OPP TOUCHDOWNS 26 184 123.4 OPP FUK RETURNS 14 18 19.3 Avg return 6.4 22.5 OPP TOUCHDOWNS 26 184 123.4 OPP FUK RETURNS 14 18 19.3 Avg return 6.4 22.5 OPP TOUCHDOWNS 26 28 21.9 OPP FUK RETURNS 14 18 19.3 Avg return 6.4 22.5 OPP TOUCHDOWNS 26 184 123.4 OPP FUK RETURNS 14 18 19.3 Avg return 6.4 22.5 OPP T | | | | |
| Avg per Game 351.5 394.5 355.8 RUSHING (net) 1174 2051 1507.7 Avg per Game 90.3 157.8 116.5 Rushes 303 415 348.4 Yards per Rush 3.9 4.9 4.3 PASSING (net) 3396 3077 3094.9 Avg per Game 261.2 236.7 239.2 Passes Att. 482 405 455.7 Completed 306 266 298.3 Pct Completed 63.5 65.7 65.4 Yards Gained 3645 3216 3284.2 Sacked 37 20 28.5 Yards Lost 249 139 189.3 Had intercepted 10 5 10.2 Yards Opp Tbs on Int 3 0 0.9 PUNTS 48 44 47.7 Avg Yards 49.5 45.2 45.8 PUNT RETURNS 12 23 19.3 Avg Return 9.8 9.0 8.8 Returned for TD 0 0 0.2 KICKOFF RETURNS 25 29 24.8 Avg Return 23.0 19.3 22.5 Returned for TD 0 1 0.2 PENALTIES 74 74 74.4 Yards Penalized 659 696 645.0 FUMBLES BY 8 12 14.8 Fumbles Lost 4 4 7.0 Opp Fum Lost 5 6 7.0 POSS. TIME (avg) 28:09 28:40 30:000 TOUCHDOWNS 36 49 36.6 Rushing 13 18 12.8 Returns 0 3 2.0 EXTRA-PT KICKS 33/34 39/41 93% 2-PT CONVERSIONS 2/2 3/6 49% FIELD GOALS/FGA 19/26 17/25 21/25 POP YARDS GAINED 515.7 Soaked 18 14 7.9 Avg per Game 396.7 387.5 355.8 OPP RUSHING (net) 1727 4480 150.7 Avg per Game 396.7 387.5 355.8 OPP RUSHING (net) 343 357.3 394.9 Penality 28 26 26.2 OPP YARDS GAINED 515.7 Soaked 18 14 28.5 Yards per Rush 4.4 4.3 4.3 OPP PASSING (net) 3430 355.7 3094.9 Avg per Game 396.7 387.5 355.8 OPP RUSHING (net) 3430 355.7 3094.9 Avg per Game 263.8 273.6 299.2 Passes Att. 448 527 455.7 Completed 67.6 65.7 65.4 4 4.9 Avg per Game 396.7 387.5 355.8 OPP PUNT RETURNS 14 18 19.3 Avg per Game 263.8 273.6 299.2 Passes Att. 448 527 455.7 Completed 67.6 65.7 65.4 24.8 Avg return 20.8 21.4 22.5 OPP PUNT RETURNS 14 18 19.3 Avg per Game 263.8 273.6 299.2 Passes Att. 448 527 455.7 Completed 67.6 65.7 65.4 24.8 Avg return 20.8 21.4 22.5 OPP PUNT RETURNS 14 18 19.3 Avg per Game 263.8 273.6 299.2 Passes Att. 448 527 455.7 Completed 67.6 65.7 65.4 24.8 Avg return 20.8 21.4 22.5 OPP PUNT RETURNS 14 18 19.3 Avg return 20.8 21.4 22.5 OPP PUNT RETURNS 14 18 19.3 Avg return 20.8 21.4 22.5 OPP PUNT RETURNS 14 18 19.3 Avg return 20.8 21.4 22.5 OPP PUNT RETURNS 14 18 19.3 Avg return 20.8 21.4 22.5 OPP PUNT RETURNS 14 18 19.3 | Penalty | | 34 | |
| RUSHING (net) 1174 2051 1507.7 Avg per Game 90.3 157.8 116.5 Rushes 303 415 348.4 Yards per Rush 3.9 4.9 4.3 PASSING (net) 3396 3077 3094.9 Avg per Game 261.2 236.7 239.2 Passes Att. 482 405 455.7 Completed 306 266 298.3 Pct Completed 63.5 65.7 65.4 Yards Gained 3645 3216 3284.2 Sacked 37 20 28.5 Yards Lost 249 139 189.3 Had intercepted 10 5 10.2 Yards Opp Ret 85 62 123.4 Opp TDs on Int 3 0 0.9 PUNTS 48 44 47.7 Avg Yards 49.5 45.2 45.8 PUNT RETURNS 12 23 19.3 Avg Return 9.8 9.0 8.8 Returned for TD 0 0 0.2 KICKOFF RETURNS 25 29 24.8 Avg Return 23.0 19.3 22.5 Returned for TD 0 1 0.2 PENALTIES 74 74.4 Yards Penalized 659 696 645.0 FUMBLES BY 8 12 14.8 Fumbles Lost 4 4 7.0 Opp Fum Lost 5 6 7.0 POSS. TIME (avg) 28:09 28:40 30:00 TOUCHDOWNS 36 49 36.6 Rushing 13 18 12.8 Passing 23 28 21.9 Returns 0 3 2.0 EXTRA-PT KICKS 33/34 39/41 93% 2-PT CONVERSIONS 2/2 3/6 49% FIELD GOALS/FGA 19/26 17/25 21/25 POINTS SCORED 310 390 317.9 DEFENSE Det. Tenn. NFL/Avg POINTS GAINED 5157 5037 4602.7 Avg per Game 396.7 387.5 355.8 OPP PRASSING(net) 349 356.6 Rushing 10 4 87 88.3 Passing 194 198 165.1 Penalty 28 29 246 348.4 Yards per Rush 0.4 4.3 4.3 OPP PASSING(net) 349 355.7 OPP RUSHING(net) 17/27 1480 1507.7 Avg per Game 396.7 387.5 355.8 OPP RUSHING(net) 17/27 1480 1507.7 Avg per Game 263.8 273.6 239.2 Passes Att. 448 527 455.7 Completed 303 346 298.3 INTERCEPTED BY 7 12 10.2 Yards Returned 65 184 123.4 Avg return 66 184 22.5 OPP TOUCHDOWNS 10 42 26.6 Avg return 65.4 9.4 8.8 OPP ROSSING(net) 3430 3557 3094.9 OPP FUNT RETURNS 14 18 19.3 Avg return 66 65 66 65.7 Avg return 66 66 66 66 66 66 66 66 66 66 66 66 66 | | | | |
| Avg per Game 90.3 157.8 116.5 Rushes 303 415 348.4 Yards per Rush 3.9 4.9 4.3 PASSING (net) 3396 3077 3094.9 Avg per Game 261.2 236.7 239.2 Passes Att. 482 405 455.7 Completed 306 266 298.3 Pct Completed 306 265.7 65.4 Yards Gained 3645 3216 3284.2 Sacked 37 20 28.5 Yards Lost 249 139 189.3 Had intercepted 10 5 10.2 Yards Lost 49 139 189.3 Had intercepted 10 5 10.2 Yards Lost 49 43 47.7 Opp Tors on Int 3 0 0.9 PUNTS 48 44 47.7 Avg Yards 49.5 45.2 45.8 P | | | | |
| Rushes 303 415 348.4 Yards per Rush 3.9 4.9 4.3 PASSING (net) 3396 3077 3094.9 Avg per Game 261.2 236.7 239.2 Passes Att. 482 405 455.7 Completed 306 266 298.3 Pct Completed 63.5 65.7 65.4 Yards Gained 3645 3216 3284.2 Sacked 37 20 28.5 Yards Lost 249 139 189.3 Had intercepted 10 5 10.2 Yards Opp Ret 85 62 123.4 Opp TDs on Int 3 0 0.9 PUNTS 48 44 47.7 Avg Yards 49.5 45.2 45.8 PUNT RETURNS 12 23 19.3 Avg Return 9.8 9.0 8.8 Returned for TD 0 0 0.2 KICKOFF RETURNS 25 29 24.8 Avg Return 23.0 19.3 22.5 Returned for TD 0 1 0.2 PENALTIES 74 74 74.4 Yards Penalized 659 696 645.0 FUMBLES BY 8 12 14.8 Fumbles Lost 4 4 7.0 Opp Fumbles 14 17 14.8 Opp Fum Lost 5 6 7.0 POSS. TIME (avg) 28:09 28:40 30:00 TOUCHDOWNS 36 49 36.6 Rushing 13 18 12.8 Passing 23 28 21.9 Returns 0 3 2.0 EXTRA-PT KICKS 33/34 39/41 93% 2-PT CONVERSIONS 2/2 3/6 49% FIELD GOALS/FGA 19/26 17/25 21/25 POINTS SCORED 310 390 317.9 DEFENSE Det. Tenn. NFL/Avg POINTS ALLOWED 389 336 317.9 OPP FIRST DOWNS 326 311 279.6 Rushing 104 87 88.3 Passing 194 198 165.1 Penality 28 26 26.2 OPP YARDS GAINED 5157 5037 4602.7 Avg per Game 396.7 387.5 355.8 OPP RUSHING(net) 3430 3557 3094.9 Avg per Game 263.8 273.6 239.2 Passes Att. 44 527 Avg return 65 14 13 189.3 Avg per Game 263.8 273.6 239.2 Passes Att. 44 527 Avg per Game 263.8 273.6 239.2 Passes Att. 44 527 Avg return 65 14 13 189.3 NOP PASSING(net) 3430 3557 3094.9 Avg per Game 263.8 273.6 239.2 Passes Att. 448 527 Avg per Game 263.8 273.6 239.2 Passes Att. 448 527 Avg per Game 263.8 273.6 239.2 Passes Att. 448 527 Avg per Game 263.8 273.6 239.2 Passes Att. 448 527 Avg per Game 263.8 273.6 239.2 Passes Att. 448 527 Avg per Game 65 184 123.4 Avg return 65.4 0.9 OPP PUNT RETURNS 14 18 19.3 Avg return 65.4 0.9 OPP PUNT RETURNS 14 18 19.3 Avg return 66 184 122.5 OPP TOUCHDOWNS 50 42 36.6 Rushing 21 13 12.8 Passing 24 21.9 | | | | |
| PASSING (net) 3396 3077 3094.9 Avg per Game 261.2 236.7 239.2 Passes Att. 482 405 455.7 Completed 306 266 298.3 Pct Completed 63.5 65.7 65.4 Yards Gained 3645 3216 3284.2 Sacked 37 20 28.5 Yards Lost 249 139 189.3 Had intercepted 10 5 10.2 Yards Opp Ret 85 62 123.4 Opp TDs on Int 3 0 0.9 PUNTS 48 44 47.7 Avg Yards 49.5 45.2 45.8 PUNT RETURNS 12 23 19.3 Avg Return 9.8 9.0 8.8 Returned for TD 0 0 0.2 KICKOFF RETURNS 25 29 24.8 Avg Return 23.0 19.3 22.5 Returned for TD 0 1 0.2 PENALTIES 74 74 74.4 Yards Penalized 659 696 645.0 FUMBLES BY 8 12 14.8 Fumbles Lost 4 4 7.0 Opp Fumbles 14 17 14.8 Opp Fum Lost 5 6 7.0 POSS. TIME (avg) 28:09 28:40 30:00 TOUCHDOWNS 36 49 36.6 Rushing 13 18 12.8 Passing 23 28 21.9 Returns 0 3 2.0 EXTRA-PT KICKS 33/34 39/41 93% 2-PT CONVERSIONS 2/2 3/6 49% FIELD GOALS/FGA 19/26 17/25 21/25 POP FIRST DOWNS 326 311 279.6 Rushing 194 198 165.1 Penalty 28 26 26.2 OPP YARDS GAINED 5157 5037 4602.7 Avg per Game 36.7 387.5 355.8 OPP RUSHING(net) 1727 1480 1507.7 Avg per Game 396.7 387.5 355.8 OPP RUSHING(net) 1727 1480 1507.7 Avg per Game 396.7 387.5 355.8 OPP RUSHING(net) 1727 1480 1507.7 Avg per Game 396.7 387.5 355.8 OPP RUSHING(net) 1727 1480 1507.7 Avg per Game 396.7 387.5 355.8 OPP RUSHING(net) 1727 1480 1507.7 Avg per Game 396.7 387.5 355.8 OPP RUSHING(net) 1727 1480 1507.7 Avg per Game 396.7 387.5 355.8 OPP RUSHING(net) 1727 1480 1507.7 Avg per Game 396.7 387.5 355.8 OPP RUSHING(net) 3430 3557 3094.9 Avg per Game 396.7 387.5 355.8 OPP RUSHING(net) 1727 1480 1507.7 Avg per Game 396.7 387.5 355.8 OPP RUSHING(net) 3430 3557 3094.9 Avg per Game 396.7 387.5 355.8 OPP RUSHING(net) 3430 3557 3094.9 Avg per Game 396.7 387.5 355.8 OPP RUSHING(net) 3430 3557 3094.9 Avg per Game 396.7 387.5 355.8 OPP RUSHING(net) 3430 3557 3094.9 Avg per Game 396.7 387.5 355.8 OPP RUSHING(net) 3430 3557 3094.9 Avg per Game 396.7 387.5 355.8 OPP RUSHING(net) 3430 3557 3094.9 Avg per Game 396.7 387.5 355.8 OPP RUSHING(net) 3430 3557 3094.9 Avg per Game 396.7 387.5 355.8 OPP RUSHING(net) 3430 3557 3094.9 Avg per Game 396 | | | | |
| Avg per Game 261.2 236.7 239.2 Passes Att. 482 405 455.7 Completed 306 266 298.3 Pct Completed 63.5 65.7 65.4 Yards Gained 3645 3216 3284.2 Yards Lost 249 139 189.3 Had intercepted 10 5 10.2 Yards Opp Ret 85 62 123.4 Opp TDs on Int 3 0 0.9 PUNTS 48 44 47.7 Avg Yards Punt Passenger 23.0 19.3 Avg Return 9.8 9.0 8.8 Returned for TD 0 0 0.2 KICKOFF RETURNS 12 23 19.3 Avg Return 23.0 19.3 22.5 Returned for TD 0 1 0.2 PENALTIES 74 74 74.4 Yards Penalized 659 696 645.0 FUMBLES BY 8 12 14.8 Fumbles Lost 4 4 7.0 Opp Fum Lost 5 6 7.0 POSS. TIME (avg) 28:09 28:40 30:00 TOUCHDOWNS 36 49 36.6 Rushing 13 18 12.8 Passing 23 28 21.9 Returns 0 3 2.0 EXTRA-PT KICKS 33/34 39/41 93% 2-PT CONVERSIONS 2/2 3/6 49% FIELD GOALS/FGA 19/26 17/25 21/25 POINTS SCORED 310 390 317.9 DEFENSE Det. Tenn. NFL/Avg Passing 194 198 165.1 Penality 28 26 26.2 OPP YARDS GAINED 5157 Avg per Game 132.8 H13.8 116.5 Rushing 194 198 165.1 Penality 28 26 26.2 OPP YARDS GAINED 5157 Avg per Game 396.7 387.5 355.8 OPP RUSHING(net) 1727 1480 1507.7 Avg per Game 396.7 387.5 355.8 OPP RUSHING(net) 1727 1480 1507.7 Avg per Game 396.7 387.5 355.8 OPP RUSHING(net) 1727 1480 1507.7 Avg per Game 396.7 387.5 355.8 OPP RUSHING(net) 3430 3557 3094.9 Avg per Game 263.8 273.6 239.2 Passes Att. 448 527 455.7 Completed 303 346 298.3 Passing 194 198 165.1 Penality 28 26 26.2 OPP YARDS GAINED 5157 5037 4602.7 Avg per Game 396.7 387.5 355.8 OPP RUSHING(net) 1727 1480 1507.7 Avg per Game 396.7 387.5 355.8 OPP RUSHING(net) 3430 3557 3094.9 Avg per Game 263.8 273.6 239.2 Passes Att. 448 527 455.7 Completed 303 346 298.3 Passing 194 198 165.1 Penality 28 26 26.2 OPP YARDS GAINED 5157 65.4 28.8 4 24.9 Avg per Game 396.7 387.5 355.8 OPP RUSHING(net) 1727 1480 1507.7 Avg per Game 396.7 387.5 355.8 OPP RUSHING(net) 1727 1480 1507.7 Avg per Game 396.7 387.5 355.8 OPP RUSHING(net) 1727 1480 1507.7 Avg per Game 396.7 387.5 355.8 OPP RUSHING(net) 1727 1480 1507.7 Avg per Game 396.7 387.5 355.8 OPP RUSHING(net) 1727 1480 1507.7 Avg per Game 396.7 387.5 355.8 OPP RUSHING(net) 1727 1480 1507. | | | | |
| Passes Att. 482 405 455.7 Completed 306 266 298.3 Pct Completed 63.5 65.7 65.4 Yards Gained 3645 3216 3284.2 Sacked 37 20 28.5 Yards Lost 249 139 189.3 Had intercepted 10 5 10.2 Yards Opp Ret 85 62 123.4 Opp TDs on Int 3 0 0.9 PUNTS 48 44 47.7 Avg Yards 49.5 45.2 45.8 PUNT RETURNS 12 23 19.3 Avg Return 9.8 9.0 8.8 Returned for TD 0 0 0.2 KICKOFF RETURNS 25 29 24.8 Avg Return 23.0 19.3 22.5 Returned for TD 0 1 0.2 PENALTIES 74 74 74.4 Yards Penalized 659 696 645.0 FUMBLES BY 8 12 14.8 Opp Fum Lost 5 6 7.0 POSS. TIME (avg) 28:09 28:40 30:00 TOUCHDOWNS 36 49 36.6 Rushing 13 18 12.8 Passing 23 28 21.9 Returns 0 3 2.0 EXTRA-PT KICKS 33/34 39/41 93% 2-PT CONVERSIONS 2/2 3/6 49% FIELD GOALS/FGA 19/26 17/25 21/25 POINTS SCORED 310 390 317.9 DEFENSE Det. Tenn. NFL/Avg POINTS ALLOWED 389 336 317.9 OPP FIRST DOWNS 326 311 279.6 Rushing 104 87 88.3 Passing 194 198 165.1 Penalty 28 26 26.2 OPP YARDS GAINED 5157 5037 4602.7 Avg per Game 396.7 387.5 335.8 OPP RUSHING(net) 1727 1480 1507.7 Avg per Game 396.7 387.5 355.8 OPP RUSHING(net) 1727 1480 1507.7 Avg per Game 396.7 387.5 355.8 OPP RUSHING(net) 1727 1480 1507.7 Avg per Game 396.7 387.5 355.8 OPP RUSHING(net) 1727 1480 1507.7 Avg per Game 396.7 387.5 355.8 OPP RUSHING(net) 1727 1480 1507.7 Avg per Game 396.7 387.5 355.8 OPP RUSHING(net) 1727 1480 1507.7 Avg per Game 396.7 387.5 355.8 OPP RUSHING(net) 1727 1480 1507.7 Avg per Game 306.7 387.5 355.8 OPP RUSHING(net) 3430 3557 3094.9 Avg per Game 263.8 273.6 299.2 Passes Att. 448 527 455.7 Completed 303 346 298.3 Pct Completed 67.6 65.7 65.4 Sacked 18 14 28.5 Yards Lost 154 113 189.3 INTERCEPTED BY 7 12 10.2 Yards Returned 65 184 123.4 Returned for TD 0 0 0.9 OPP PUNT RETURNS 14 18 19.3 Avg return 5.4 0,4 8.8 OPP KICKOFF RET 41 27 24.8 Avg return 5.4 0,4 8.8 OPP KICKOFF RET 41 27 24.8 Avg return 5.4 0,4 8.8 OPP RUSHING 21 13 12.8 Passing 26 28 21.9 | | | | |
| Pct Completed 36.5 65.7 65.4 Yards Gained 3645 3216 3284.2 Sacked 37 20 28.5 Yards Lost 249 139 189.3 Had intercepted 10 5 10.2 Yards Opp Ret 562 123.4 Opp TDs on Int 3 0 0.9 PUNTS 48 44 47.7 Avg Yards 49.5 45.2 45.8 PUNT RETURNS 12 23 19.3 Avg Return 9.8 9.0 8.8 Returned for TD 0 0 0.2 KICKOFF RETURNS 25 29 24.8 Avg Return 23.0 19.3 22.5 Returned for TD 0 1 0.2 PENALTIES 74 74 74.4 Yards Penalized 659 696 645.0 FUMBLES BY 8 12 14.8 Fumbles Lost 4 7.0 Opp Fum Lost 5 6 7.0 POSS. TIME (avg) 28:09 28:40 30:00 TOUCHDOWNS 36 49 36.6 Rushing 13 18 12.8 Passing 23 28 21.9 Returns 0 3 2.0 EXTRA-PT KICKS 33/34 39/41 93% 2-PT CONVERSIONS 2/2 3/6 499% FIELD GOALS/FGA 19/26 17/25 21/25 POINTS SCORED 310 390 317.9 DEFENSE Det. Tenn. NFL/Avg Penality 0.4 87 88.3 Passing 194 198 165.1 Penalty 0.4 90 PRUSHING(net) 1727 1480 1507.7 Avg per Game 396.7 387.5 355.8 OPP RUSHING(net) 1727 1480 1507.7 Avg per Game 396.7 387.5 355.8 OPP RUSHING(net) 1727 1480 1507.7 Avg per Game 396.7 387.5 355.8 OPP RUSHING(net) 1727 1480 1507.7 Avg per Game 396.7 387.5 355.8 OPP RUSHING(net) 1727 1480 1507.7 Avg per Game 263.8 273.6 299.2 Passes Att. 448 527 455.7 Completed 303 346 298.3 Pct Completed 67.6 65.7 65.4 Sacked 18 14 28.5 Yards Lost 154 113 189.3 INTERCEPTED BY 7 12 10.2 Yards Returned 65 184 123.4 Returned for TD 0 0 0.9 OPP PUNT RETURNS 14 18 19.3 Avg return 5.4 0.9 Kickoff Rushing 21 13 12.8 Passing 26 28 21.9 | | | | |
| Yards Gained 3645 3216 3284.2 Sacked 37 20 28.5 Yards Lost 249 139 189.3 Had intercepted 10 5 10.2 Yards Opp Ret 85 62 123.4 Opp TDs on Int 3 0 0.9 PUNTS 48 44 47.7 Avg Yards 49.5 45.2 45.8 PUNT RETURNS 12 23 19.3 Avg Return 9.8 9.0 8.8 Returned for TD 0 0 0.2 KICKOFF RETURNS 25 29 24.8 Avg Return 23.0 19.3 22.5 Returned for TD 0 1 0.2 PENALTIES 74 74 74.4 Yards Penalized 659 696 645.0 FUMBLES BY 8 12 14.8 Fumbles Lost 4 4 7.0 Opp Fumbles < | • | | | |
| Sacked 37 20 28.5 Yards Lost 249 139 189.3 Had intercepted 10 5 10.2 Yards Opp Ret 85 62 123.4 Opp TDs on Int 3 0 0.9 PUNTS 48 44 47.7 Avg Yards 49.5 45.2 45.8 PUNT RETURNS 12 23 19.3 Avg Return 9.8 9.0 8.8 Returned for TD 0 0 0.2 KICKOFF RETURNS 25 29 24.8 Avg Return 23.0 19.3 22.5 Returned for TD 0 1 0.2 PENALTIES 74 74 74.4 Yards Penalized 659 696 645.0 FUMBLES BY 8 12 14.8 Fumbles Lost 4 4 7.0 Opp Fum Lost 5 6 7.0 POSS. TIME (avg) 2 | | | | |
| Yards Lost 249 139 189.3 Had intercepted 10 5 10.2 Yards Opp Ret 85 62 123.4 Opp TDs on Int 3 0 0.9 PUNTS 48 44 47.7 Avg Yards 49.5 45.2 45.8 PUNT RETURNS 12 23 19.3 Avg Return 9.8 9.0 8.8 Returned for TD 0 0 0.2 KICKOFF RETURNS 25 29 24.8 Avg Return 23.0 19.3 22.5 Returned for TD 0 1 0.2 PENALTIES 74 74 74.4 Yards Penalized 659 696 645.0 FUMBLES BY 8 12 14.8 Fumbles Lost 4 7.0 0pp Fum Lost 5 6 7.0 POSS. TIME (avg) 28:09 28:40 30:00 1 30:20 28:40 30:00 | | | | |
| Yards Opp Ret Opp TDs on Int Opp TDs on Int 3 62 123.4 Opp TDs on Int 3 0 0.9 PUNTS 48 44 47.7 Avg Yards 49.5 45.2 45.8 PUNT RETURNS 12 23 19.3 Avg Return 9.8 9.0 8.8 Returned for TD 0 0 0.2 KICKOFF RETURNS 25 29 24.8 Avg Return 23.0 19.3 22.5 Returned for TD 0 1 0.2 PENALTIES 74 74 74.4 Yards Penalized 659 696 645.0 FUMBLES BY 8 12 14.8 Fumbles Lost 4 7.0 Opp Fumbles 14 17 14.8 Opp Fum Lost 5 6 7.0 POSS. TIME (avg) 28:09 28:40 30:00 TOUCHDOWNS 36 49 36:6 8 Rushing 13 18 12.8 | | | | |
| Opp TDs on Int 3 0 0.9 PUNTS 48 44 47.7 Avg Yards 49.5 45.2 45.8 PUNT RETURNS 12 23 19.3 Avg Return 9.8 9.0 8.8 Returned for TD 0 0 0.2 KICKOFF RETURNS 25 29 24.8 Avg Return 23.0 19.3 22.5 Returned for TD 0 1 0.2 PENALTIES 74 74 74.4 74.4 Yards Penalized 659 696 645.0 FUMBLES BY 8 12 14.8 Fumbles Lost 4 7.0 0 Opp Fum Lost 5 6 7.0 Poss 10 | | | | |
| PUNTS | | | | |
| Avg Yards | PUNTS | | | |
| PUNT RETURNS Avg Return Returned for TD Returned for TD C KICKOFF RETURNS Avg Return 23.0 Returned for TD C KICKOFF RETURNS Avg Return 23.0 Returned for TD C Returned for TD C Returned for TD C Returned for TD C Returned | Avg Yards | 49.5 | 45.2 | 45.8 |
| Returned for TD | PUNT RETURNS | | | |
| KICKOFF RETURNS 25 29 24.8 Avg Return 23.0 19.3 22.5 Returned for TD 0 1 0.2 PENALTIES 74 74 74.4 Yards Penalized 659 696 645.0 FUMBLES BY 8 12 14.8 Fumbles Lost 4 4 7.0 Opp Fum Lost 5 6 7.0 Opp Fum Lost 5 6 7.0 POSS. TIME (avg) 28:09 28:40 30:00 TOUCHDOWNS 36 49 36.6 Rushing 13 18 12.8 Passing 23 28 21.9 Returns 0 3 2.0 EXTRA-PT KICKS 33/34 39/41 93% 2-PT CONVERSIONS 2/2 3/6 49% FIELD GOALS/FGA 19/26 17/25 21/25 POINTS SCORED 310 390 317.9 DEFENSE | | | | |
| Returned for TD 0 1 0.2 PENALTIES 74 74 74.4 Yards Penalized 659 696 645.0 FUMBLES BY 8 12 14.8 Fumbles Lost 4 4 7.0 Opp Fumbles 14 17 14.8 Opp Fum Lost 5 6 7.0 POSS. TIME (avg) 28:09 28:40 30:00 TOUCHDOWNS 36 49 36.6 Rushing 13 18 12.8 Passing 23 28 21.9 Returns 0 3 2.0 EXTRA-PT KICKS 33/34 39/41 93% 2-PT CONVERSIONS 2/2 3/6 49% FIELD GOALS/FGA 19/26 17/25 21/25 POINTS SCORED 310 390 317.9 OPP FIRST DOWNS 326 311 279.6 Rushing 194 87 88.3 Passing | | | | |
| PENALTIES Yards Penalized FUMBLES BY Fumbles Lost Opp Fumbles Opp Fumbles Opp Fum Lost Opp Salva Opp | | 23.0 | 19.3 | 22.5 |
| Yards Penalized 659 696 645.0 FUMBLES BY 8 12 14.8 Fumbles Lost 4 4 7.0 Opp Fumbles 14 17 14.8 Opp Fum Lost 5 6 7.0 POSS. TIME (avg) 28:09 28:40 30:00 TOUCHDOWNS 36 49 36.6 Rushing 13 18 12.8 Passing 23 28 21.9 Returns 0 3 2.0 EXTRA-PT KICKS 33/34 39/41 93% 2-PT CONVERSIONS 2/2 3/6 49% FIELD GOALS/FGA 19/26 17/25 21/25 POINTS SCORED 310 390 317.9 DEFENSE Det. Tenn. NFL/Avg FIELD GOALS/FGA 19/26 17/25 21/25 POINTS SCORED 310 390 317.9 DEFENSE Det. Tenn. NFL/Avg | | | | |
| FUMBLES BY Fumbles Lost Opp Fumbles Opp Fumbles Opp Fum Lost Opp Fum Lost FOSS. TIME (avg) TOUCHDOWNS FUMBLES BY Rushing FUMBLES BY Returns FUMBLES BY RUSHING RUS | | | | |
| Opp Fumbles 14 17 14.8 Opp Fum Lost 5 6 7.0 POSS. TIME (avg) 28:09 28:40 30:00 TOUCHDOWNS 36 49 36.6 Rushing 13 18 12.8 Passing 23 28 21.9 Returns 0 3 2.0 EXTRA-PT KICKS 33/34 39/41 93% 2-PT CONVERSIONS 2/2 3/6 49% FIELD GOALS/FGA 19/26 17/25 21/25 POINTS SCORED 310 390 317.9 DEFENSE Det. Tenn. NFL/Avg POINTS ALLOWED 389 336 317.9 OPP FIRST DOWNS 326 311 279.6 Rushing 104 87 88.3 Passing 194 198 165.1 Penalty 28 26 26.2 OPP YARDS GAINED 5157 5037 4602.7 <td< td=""><td></td><td></td><td></td><td></td></td<> | | | | |
| Opp Fum Lost 5 6 7.0 POSS. TIME (avg) 28:09 28:40 30:00 TOUCHDOWNS 36 49 36.6 Rushing 13 18 12.8 Passing 23 28 21.9 Returns 0 3 2.0 EXTRA-PT KICKS 33/34 39/41 93% 2-PT CONVERSIONS 2/2 3/6 49% FIELD GOALS/FGA 19/26 17/25 21/25 POINTS SCORED 310 390 317.9 DEFENSE Det. Tenn. NFL/Avg POINTS ALLOWED 389 336 317.9 OPP FIRST DOWNS 326 311 279.6 Rushing 104 87 88.3 Passing 194 198 165.1 Penalty 28 26 26.2 OPP YARDS GAINED 5157 5037 4602.7 Avg per Game 396.7 387.5 355.8 | | | | |
| POSS. TIME (avg) 28:09 28:40 30:00 TOUCHDOWNS 36 49 36.6 Rushing 13 18 12.8 Passing 23 28 21.9 Returns 0 3 2.0 EXTRA-PT KICKS 33/34 39/41 93% 2-PT CONVERSIONS 2/2 3/6 49% FIELD GOALS/FGA 19/26 17/25 21/25 POINTS SCORED 310 390 317.9 DEFENSE Det. Tenn. NFL/Avg POINTS ALLOWED 389 336 317.9 OPP FIRST DOWNS 326 311 279.6 Rushing 104 87 88.3 Passing 194 198 165.1 Penalty 28 26 26.2 OPP YARDS GAINED 5157 5037 4602.7 Avg per Game 396.7 387.5 355.8 OPP RUSHING(net) 1727 1480 1507.7 Avg per Game 396.7 387.5 355.8 OPP RUSHING(net) 1727 1480 1507.7 Avg per Game 132.8 113.8 116.5 Rushes 392 346 348.4 Yards per Rush 4.4 4.3 4.3 OPP PASSING(net) 3430 3557 3094.9 Avg per Game 263.8 273.6 239.2 Passes Att. 448 527 455.7 Completed 303 346 298.3 Pct Completed 67.6 65.7 65.4 Sacked 18 14 28.5 Yards Lost 154 113 189.3 INTERCEPTED BY 7 12 10.2 Yards Returned 65 184 123.4 Returned for TD 0 0 0.9 OPP PUNT RETURNS 14 18 19.3 Avg return 5.4 9.4 8.8 OPP KICKOFF RET 41 27 24.8 Avg return 5.4 9.4 8.8 OPP TOUCHDOWNS 50 42 36.6 Rushing 21 13 12.8 Passing 26 28 21.9 | | | | |
| TOUCHDOWNS 36 49 36.6 Rushing 13 18 12.8 Passing 23 28 21.9 Returns 0 3 2.0 EXTRA-PT KICKS 33/34 39/41 93% 2-PT CONVERSIONS 2/2 3/6 49% FIELD GOALS/FGA 19/26 17/25 21/25 POINTS SCORED 310 390 317.9 DEFENSE Det. Tenn. NFL/Avg POINTS ALLOWED 389 336 317.9 OPP FIRST DOWNS 326 311 279.6 Rushing 104 87 88.3 Passing 194 198 165.1 Penalty 28 26 26.2 OPP YARDS GAINED 5157 5037 4602.7 Avg per Game 396.7 387.5 355.8 OPP RUSHING(net) 1727 1480 1507.7 Avg per Game 132.8 113.8 116.5 Rushes 392 346 348.4 Yards per Rush 4.4 4.3 4.3 OPP PASSING(net) 3430 3557 3094.9 Avg per Game 263.8 273.6 239.2 Passes Att. 448 527 455.7 Completed 303 346 298.3 Pct Completed 67.6 65.7 65.4 Sacked 18 14 28.5 Yards Lost 154 113 189.3 INTERCEPTED BY 7 12 10.2 Yards Returned 65 184 123.4 Returned for TD 0 0 0.9 OPP PUNT RETURNS 14 18 19.3 Avg return 5.4 9.4 8.8 OPP KICKOFF RET 41 27 24.8 Avg return 5.4 9.4 8.8 OPP TOUCHDOWNS 50 42 36.6 Rushing 21 13 12.8 Passing 26 28 21.9 | | | | |
| Passing Returns 23 28 21.9 Returns 0 3 2.0 EXTRA-PT KICKS 33/34 39/41 93% 2-PT CONVERSIONS 2/2 3/6 49% FIELD GOALS/FGA 19/26 17/25 21/25 POINTS SCORED 310 390 317.9 DEFENSE Det. Tenn. NFL/Avg POINTS ALLOWED 389 336 317.9 OPP FIRST DOWNS 326 311 279.6 Rushing 104 87 88.3 Passing 194 198 165.1 Penalty 28 26 26.2 OPP YARDS GAINED 5157 5037 4602.7 Avg per Game 396.7 387.5 355.8 OPP RUSHING(net) 1727 1480 1507.7 Avg per Game 132.8 113.8 116.5 Rushes 392 346 348.4 Yards per Rush 4.4 4.3 4.3 <td></td> <td></td> <td></td> <td></td> | | | | |
| Returns 0 3 2.0 EXTRA-PT KICKS 33/34 39/41 93% 2-PT CONVERSIONS 2/2 3/6 49% FIELD GOALS/FGA 19/26 17/25 21/25 POINTS SCORED 310 390 317.9 DEFENSE Det. Tenn. NFL/Avg POINTS ALLOWED 389 336 317.9 OPP FIRST DOWNS 326 311 279.6 Rushing 104 87 88.3 Passing 194 198 165.1 Penalty 28 26 26.2 OPP YARDS GAINED 5157 5037 4602.7 Avg per Game 396.7 387.5 355.8 OPP RUSHING(net) 1727 1480 1507.7 Avg per Game 132.8 113.8 116.5 Rushes 392 346 348.4 Yards per Rush 4.4 4.3 4.3 OPP PASSING(net) 3430 3557 309 | | | | |
| EXTRA-PT KICKS 33/34 39/41 93% 2-PT CONVERSIONS 2/2 3/6 49% FIELD GOALS/FGA 19/26 17/25 21/25 POINTS SCORED 310 390 317.9 DEFENSE Det. Tenn. NFL/Avg POINTS ALLOWED 389 336 317.9 OPP FIRST DOWNS 326 311 279.6 Rushing 104 87 88.3 Passing 194 198 165.1 Penalty 28 26 26.2 OPP YARDS GAINED 5157 5037 4602.7 Avg per Game 396.7 387.5 355.8 OPP RUSHING(net) 1727 1480 1507.7 Avg per Game 132.8 113.8 116.5 Rushes 392 346 348.4 Yards per Rush 4.4 4.3 4.3 OPP PASSING(net) 3430 3557 3094.9 Avg per Game 263.8 273.6 239.2 Passes Att. 448 527 455.7 Completed 303 346 298.3 Pct Completed 67.6 65.7 65.4 Sacked 18 14 28.5 Yards Lost 154 113 189.3 INTERCEPTED BY 7 12 10.2 Yards Returned 65 184 123.4 Returned for TD 0 0 0.9 OPP PUNT RETURNS 14 18 19.3 Avg return 5.4 9.4 8.8 OPP KICKOFF RET 41 27 24.8 Avg return 20.8 21.4 22.5 OPP TOUCHDOWNS 50 42 36.6 Rushing 21 13 12.8 Passing 26 28 21.9 | | | | |
| 2-PT CONVERSIONS 2/2 3/6 49% FIELD GOALS/FGA 19/26 17/25 21/25 POINTS SCORED 310 390 317.9 DEFENSE | | | | |
| DEFENSE Det. Tenn. NFL/Avg | 2-PT CONVERSIONS | | | |
| DEFENSE Det. Tenn. NFL/Avg POINTS ALLOWED 389 336 317.9 OPP FIRST DOWNS 326 311 279.6 Rushing 104 87 88.3 Passing 194 198 165.1 Penalty 28 26 26.2 OPP YARDS GAINED 5157 5037 4602.7 Avg per Game 396.7 387.5 355.8 OPP RUSHING(net) 1727 1480 1507.7 Avg per Game 132.8 113.8 116.5 Rushes 392 346 348.4 Yards per Rush 4.4 4.3 4.3 OPP PASSING(net) 3430 3557 3094.9 Avg per Game 263.8 273.6 239.2 Passes Att. 448 527 455.7 Completed 303 346 298.3 Pct Completed 67.6 65.7 65.4 Sacked 18 14 28.5 | | | | |
| POINTS ALLOWED 389 336 317.9 OPP FIRST DOWNS 326 311 279.6 Rushing 104 87 88.3 Passing 194 198 165.1 Penalty 28 26 26.2 OPP YARDS GAINED 5157 5037 4602.7 Avg per Game 396.7 387.5 355.8 OPP RUSHING(net) 1727 1480 1507.7 Avg per Game 132.8 113.8 116.5 Rushes 392 346 348.4 Yards per Rush 4.4 4.3 4.3 OPP PASSING(net) 3430 3557 3094.9 Avg per Game 263.8 273.6 239.2 Passes Att. 448 527 455.7 Completed 303 346 298.3 Pct Completed 67.6 65.7 65.4 Sacked 18 14 28.5 Yards Lost 154 113 189.3 INTERCEPTED BY 7 12 10.2 Yards Returned 65 184 123.4 Returned for TD 0 0 0.9 OPP PUNT RETURNS 14 18 19.3 Avg return 5.4 9.4 8.8 OPP KICKOFF RET 41 27 24.8 Avg return 20.8 21.4 22.5 OPP TOUCHDOWNS 50 42 36.6 Rushing 21 13 12.8 Passing 26 28 21.9 | POINTS SCORED | 310 | 390 | 317.9 |
| OPP FIRST DOWNS 326 311 279.6 Rushing 104 87 88.3 Passing 194 198 165.1 Penalty 28 26 26.2 OPP YARDS GAINED 5157 5037 4602.7 Avg per Game 396.7 387.5 355.8 OPP RUSHING(net) 1727 1480 1507.7 Avg per Game 132.8 113.8 116.5 Rushes 392 346 348.4 Yards per Rush 4.4 4.3 4.3 OPP PASSING(net) 3430 3557 3094.9 Avg per Game 263.8 273.6 239.2 Passes Att. 448 527 455.7 Completed 303 346 298.3 Pct Completed 67.6 65.7 65.4 Sacked 18 14 28.5 Yards Lost 154 113 189.3 INTERCEPTED BY 7 12 10.2 <td>DEFENSE</td> <td>Det.</td> <td>Tenn.</td> <td>NFL/Avg</td> | DEFENSE | Det. | Tenn. | NFL/Avg |
| Rushing 104 87 88.3 Passing 194 198 165.1 Penalty 28 26 26.2 OPP YARDS GAINED 5157 5037 4602.7 Avg per Game 396.7 387.5 355.8 OPP RUSHING(net) 1727 1480 1507.7 Avg per Game 132.8 113.8 116.5 Rushes 392 346 348.4 Yards per Rush 4.4 4.3 4.3 OPP PASSING(net) 3430 3557 3094.9 Avg per Game 263.8 273.6 239.2 Passes Att. 448 527 455.7 Completed 303 346 298.3 Pct Completed 67.6 65.7 65.4 Sacked 18 14 28.5 Yards Lost 154 113 189.3 INTERCEPTED BY 7 12 10.2 Yards Returned 65 184 123.4 Returned for TD 0 0 0.9 OPP PUNT RE | | | | |
| Passing Penalty 194 198 165.1 Penalty 28 26 26.2 OPP YARDS GAINED 5157 5037 4602.7 Avg per Game 396.7 387.5 355.8 OPP RUSHING(net) 1727 1480 1507.7 Avg per Game 132.8 113.8 116.5 Rushes 392 346 348.4 Yards per Rush 4.4 4.3 4.3 OPP PASSING(net) 3430 3557 3094.9 Avg per Game 263.8 273.6 239.2 Passes Att. 448 527 455.7 Completed 303 346 298.3 Pct Completed 67.6 65.7 65.4 Sacked 18 14 28.5 Yards Lost 154 113 189.3 INTERCEPTED BY 7 12 10.2 Yards Returned 65 184 123.4 Returned for TD 0 0 0.9 <td></td> <td></td> <td></td> <td></td> | | | | |
| Penalty 28 26 26.2 OPP YARDS GAINED 5157 5037 4602.7 Avg per Game 396.7 387.5 355.8 OPP RUSHING(net) 1727 1480 1507.7 Avg per Game 132.8 113.8 116.5 Rushes 392 346 348.4 Yards per Rush 4.4 4.3 4.3 OPP PASSING(net) 3430 3557 3094.9 Avg per Game 263.8 273.6 239.2 Passes Att. 448 527 455.7 Completed 303 346 298.3 Pct Completed 67.6 65.7 65.4 Sacked 18 14 28.5 Yards Lost 154 113 189.3 INTERCEPTED BY 7 12 10.2 Yards Returned 65 184 123.4 Returned for TD 0 0 0.9 OPP PUNT RETURNS 14 18 19.3 | | | | |
| Avg per Game 396.7 387.5 355.8 OPP RUSHING(net) 1727 1480 1507.7 Avg per Game 132.8 113.8 116.5 Rushes 392 346 348.4 Yards per Rush 4.4 4.3 4.3 OPP PASSING(net) 3430 3557 3094.9 Avg per Game 263.8 273.6 239.2 Passes Att. 448 527 455.7 Completed 303 346 298.3 Pct Completed 67.6 65.7 65.4 Sacked 18 14 28.5 Yards Lost 154 113 189.3 INTERCEPTED BY 7 12 10.2 Yards Returned 65 184 123.4 Returned for TD 0 0 0.9 OPP PUNT RETURNS 14 18 19.3 Avg return 5.4 9.4 8.8 OPP KICKOFF RET 41 27 24.8 Avg return 20.8 21.4 22.5 OPP TOUCHDOWNS 50 42 36.6 Rushing 21 13 12.8 Passing 26 28 21.9 | Penalty | | | 26.2 |
| OPP RUSHING(net) 1727 1480 1507.7 Avg per Game 132.8 113.8 116.5 Rushes 392 346 348.4 Yards per Rush 4.4 4.3 4.3 OPP PASSING(net) 3430 3557 3094.9 Avg per Game 263.8 273.6 239.2 Passes Att. 448 527 455.7 Completed 303 346 298.3 Pct Completed 67.6 65.7 65.4 Sacked 18 14 28.5 Yards Lost 154 113 189.3 INTERCEPTED BY 7 12 10.2 Yards Returned 65 184 123.4 Returned for TD 0 0.9 0 OPP PUNT RETURNS 14 18 19.3 Avg return 5.4 9.4 8.8 OPP KICKOFF RET 41 27 24.8 Avg return 20.8 21.4 22.5 <td></td> <td></td> <td></td> <td></td> | | | | |
| Avg per Game 132.8 113.8 116.5 Rushes 392 346 348.4 Yards per Rush 4.4 4.3 4.3 OPP PASSING(net) 3430 3557 3094.9 Avg per Game 263.8 273.6 239.2 Passes Att. 448 527 455.7 Completed 303 346 298.3 Pct Completed 67.6 65.7 65.4 Sacked 18 14 28.5 Yards Lost 154 113 189.3 INTERCEPTED BY 7 12 10.2 Yards Returned 65 184 123.4 Returned for TD 0 0 0.9 OPP PUNT RETURNS 14 18 19.3 Avg return 5.4 9.4 8.8 OPP KICKOFF RET 41 27 24.8 Avg return 20.8 21.4 22.5 OPP TOUCHDOWNS 50 42 36.6 Rushing 21 13 12.8 Passing 26 28 21.9 | | | | |
| Rushes 392 346 348.4 Yards per Rush 4.4 4.3 4.3 OPP PASSING(net) 3430 3557 3094.9 Avg per Game 263.8 273.6 239.2 Passes Att. 448 527 455.7 Completed 303 346 298.3 Pct Completed 67.6 65.7 65.4 Sacked 18 14 28.5 Yards Lost 154 113 189.3 INTERCEPTED BY 7 12 10.2 Yards Returned 65 184 123.4 Returned for TD 0 0 0.9 OPP PUNT RETURNS 14 18 19.3 Avg return 5.4 9.4 8.8 OPP KICKOFF RET 41 27 24.8 Avg return 20.8 21.4 22.5 OPP TOUCHDOWNS 50 42 36.6 Rushing 21 13 12.8 Passing 26 28 21.9 | | | | |
| OPP PASSING(net) 3430 3557 3094.9 Avg per Game 263.8 273.6 239.2 Passes Att. 448 527 455.7 Completed 303 346 298.3 Pct Completed 67.6 65.7 65.4 Sacked 18 14 28.5 Yards Lost 154 113 189.3 INTERCEPTED BY 7 12 10.2 Yards Returned 65 184 123.4 Returned for TD 0 0 0.9 OPP PUNT RETURNS 14 18 19.3 Avg return 5.4 9.4 8.8 OPP KICKOFF RET 41 27 24.8 Avg return 20.8 21.4 22.5 OPP TOUCHDOWNS 50 42 36.6 Rushing 21 13 12.8 Passing 26 28 21.9 | Rushes | | 346 | 348.4 |
| Avg per Game 263.8 273.6 239.2 Passes Att. 448 527 455.7 Completed 303 346 298.3 Pct Completed 67.6 65.7 65.4 Sacked 18 14 28.5 Yards Lost 154 113 189.3 INTERCEPTED BY 7 12 10.2 Yards Returned 65 184 123.4 Returned for TD 0 0 0.9 OPP PUNT RETURNS 14 18 19.3 Avg return 5.4 9.4 8.8 OPP KICKOFF RET 41 27 24.8 Avg return 20.8 21.4 22.5 OPP TOUCHDOWNS 50 42 36.6 Rushing 21 13 12.8 Passing 26 28 21.9 | | | | |
| Passes Att. 448 527 455.7 Completed 303 346 298.3 Pct Completed 67.6 65.7 65.4 Sacked 18 14 28.5 Yards Lost 154 113 189.3 INTERCEPTED BY 7 12 10.2 Yards Returned 65 184 123.4 Returned for TD 0 0.9 OPP PUNT RETURNS 14 18 19.3 Avg return 5.4 9.4 8.8 OPP KICKOFF RET 41 27 24.8 Avg return 20.8 21.4 22.5 OPP TOUCHDOWNS 50 42 36.6 Rushing 21 13 12.8 Passing 26 28 21.9 | | | | |
| Pct Completed 67.6 65.7 65.4 Sacked 18 14 28.5 Yards Lost 154 113 189.3 INTERCEPTED BY 7 12 10.2 Yards Returned 65 184 123.4 Returned for TD 0 0 0.9 OPP PUNT RETURNS 14 18 19.3 Avg return 5.4 9.4 8.8 OPP KICKOFF RET 41 27 24.8 Avg return 20.8 21.4 22.5 OPP TOUCHDOWNS 50 42 36.6 Rushing 21 13 12.8 Passing 26 28 21.9 | | | | |
| Sacked 18 14 28.5 Yards Lost 154 113 189.3 INTERCEPTED BY 7 12 10.2 Yards Returned 65 184 123.4 Returned for TD 0 0 0.9 OPP PUNT RETURNS 14 18 19.3 Avg return 5.4 9.4 8.8 OPP KICKOFF RET 41 27 24.8 Avg return 20.8 21.4 22.5 OPP TOUCHDOWNS 50 42 36.6 Rushing 21 13 12.8 Passing 26 28 21.9 | | | | |
| Yards Lost 154 113 189.3 INTERCEPTED BY 7 12 10.2 Yards Returned 65 184 123.4 Returned for TD 0 0 0.9 OPP PUNT RETURNS 14 18 19.3 Avg return 5.4 9.4 8.8 OPP KICKOFF RET 41 27 24.8 Avg return 20.8 21.4 22.5 OPP TOUCHDOWNS 50 42 36.6 Rushing 21 13 12.8 Passing 26 28 21.9 | | | | |
| INTERCEPTED BY 7 12 10.2 Yards Returned 65 184 123.4 Returned for TD 0 0 0.9 OPP PUNT RETURNS 14 18 19.3 Avg return 5.4 9.4 8.8 OPP KICKOFF RET 41 27 24.8 Avg return 20.8 21.4 22.5 OPP TOUCHDOWNS 50 42 36.6 Rushing 21 13 12.8 Passing 26 28 21.9 | | | | |
| Returned for TD 0 0.9 OPP PUNT RETURNS 14 18 19.3 Avg return 5.4 9.4 8.8 OPP KICKOFF RET 41 27 24.8 Avg return 20.8 21.4 22.5 OPP TOUCHDOWNS 50 42 36.6 Rushing 21 13 12.8 Passing 26 28 21.9 | INTERCEPTED BY | 7 | 12 | 10.2 |
| OPP PUNT RETURNS 14 18 19.3 Avg return 5.4 9.4 8.8 OPP KICKOFF RET 41 27 24.8 Avg return 20.8 21.4 22.5 OPP TOUCHDOWNS 50 42 36.6 Rushing 21 13 12.8 Passing 26 28 21.9 | | | | |
| Avg return 5.4 9.4 8.8 OPP KICKOFF RET 41 27 24.8 Avg return 20.8 21.4 22.5 OPP TOUCHDOWNS 50 42 36.6 Rushing 21 13 12.8 Passing 26 28 21.9 | | | | |
| OPP KICKOFF RET 41 27 24.8 Avg return 20.8 21.4 22.5 OPP TOUCHDOWNS 50 42 36.6 Rushing 21 13 12.8 Passing 26 28 21.9 | | | | |
| OPP TOUCHDOWNS 50 42 36.6 Rushing 21 13 12.8 Passing 26 28 21.9 | OPP KICKOFF RET | | | |
| Rushing 21 13 12.8 Passing 26 28 21.9 | | | | |
| Passing 26 28 21.9 | | | | |
| Returns 3 1 2.0 | Passing | 26 | 28 | 21.9 |
| | Returns | 3 | 1 | 2.0 |

2020 SCHEDULE & RESULTS

Week 15: Titans vs. Lions

| Date | Opponent | W/L | Score |
|-------|-----------------|--------|-------|
| 09/14 | at Denver | W | 16-14 |
| 09/20 | Jacksonville | W | 33-30 |
| 09/27 | at Minnesota | W | 31-30 |
| 10/13 | Buffalo | W | 42-16 |
| 10/18 | Houston | W (OT) | 42-36 |
| 10/25 | Pittsburgh | L | 24-27 |
| 11/01 | at Cincinnati | L | 20-31 |
| 11/08 | Chicago | W | 24-17 |
| 11/12 | Indianapolis | L | 17-34 |
| 11/22 | at Baltimore | W (OT) | 30-24 |
| 11/29 | at Indianapolis | W | 45-26 |
| 12/06 | Cleveland | L | 35-41 |
| 12/13 | at Jacksonville | W | 31-10 |
| 12/20 | Detroit | | |
| 12/27 | at Green Bay | | |
| 01/03 | at Houston | | |

DETROIT

REGULAR SEASON

| | REGULAR SEA | 430N | |
|-------|-----------------|------|-------|
| Date | Opponent | W/L | Score |
| 09/13 | Chicago | L | 23-27 |
| 09/20 | at Green Bay | L | 21-42 |
| 09/27 | at Arizona | W | 26-23 |
| 10/04 | New Orleans | L | 29-35 |
| 10/18 | at Jacksonville | W | 34-16 |
| 10/25 | at Atlanta | W | 23-22 |
| 11/01 | Indianapolis | L | 21-41 |
| 11/08 | at Minnesota | L | 20-34 |
| 11/15 | Washington | W | 30-27 |
| 11/22 | at Carolina | L | 0-20 |
| 11/26 | Houston | L | 25-41 |
| 12/06 | at Chicago | W | 34-30 |
| 12/13 | Green Bay | L | 24-31 |
| 12/20 | at Tennessee | | |
| 12/26 | Tampa Bay | | |
| 01/03 | Minnesota | | |
| | | | |

2020 REGULAR SEASON INDIVIDUAL LEADERS

| 2 | 020 REGU | ILA | R SE | A5U | N IN | וטוע | שט. | AL | LE/ | ADERS |
|--------------|---------------|-----|-------|-------|------|-------|-----|-----|-----|---------------|
| Passing | | Att | Cmp | Yds | Pct | Y/Att | TD | Int | Lg | Sack/Lost Rtg |
| Titans | R. Tannehill | 403 | 265 | 3,209 | 65.8 | 8.0 | 28 | 5 | 73t | 19/139 108.1 |
| Lions | M. Stafford | 462 | 295 | 3,522 | 63.9 | 7.6 | 22 | 9 | 73 | 37/249 94.8 |
| Rushing | | No. | Yds | Avg | Long | TD | | | | |
| Titans | D. Henry | 297 | 1,532 | 5.2 | 94t | 14 | | | | |
| | J. McNichols | 47 | 204 | 4.3 | 20 | 1 | | | | |
| | R. Tannehill | 30 | 152 | 5.1 | 23 | 2 | | | | |
| Lions | A. Peterson | 139 | 508 | 3.7 | 27 | 6 | | | | |
| | D. Swift | 77 | 355 | 4.6 | 54 | 5 | | | | |
| Receiving | | No. | Yds | Avg | Long | TD | | | | |
| Titans | C. Davis | 56 | 835 | 14.9 | 50 | 4 | | | | |
| | A. Brown | 51 | 837 | 16.4 | 73t | 9 | | | | |
| | A .Firkser | 35 | 338 | 9.7 | 45 | 1 | | | | |
| | J. Smith | 32 | 358 | 11.2 | 63 | 7 | | | | |
| Lions | T. Hockenson | 58 | 657 | 11.3 | 51 | 6 | | | | |
| | M. Jones | 55 | 667 | 12.1 | 27t | 6 | | | | |
| | D. Amendola | 37 | 539 | 14.6 | 50 | 0 | | | | |
| | D. Swift | 35 | 301 | 8.6 | 26 | 2 | | | | |
| Interception | ons | No. | Yds | Avg | Long | TD | | | | |
| Titans | M. Butler | 3 | 108 | 36.0 | 68 | 0 | | | | |
| | A. Hooker | 3 | 9 | 3.0 | 6 | 0 | | | | |
| Lions | D. Harmon | 2 | 22 | 11.0 | 21 | 0 | | | | |
| Punting | | No. | Yds | Avg | Net | ТВ | In | Lg | В | |
| Titans | B. Kern | 31 | 1,428 | 46.1 | 41.6 | 2 | 19 | 66 | 0 | |
| Lions | J. Fox | 48 | 2,378 | 49.5 | 45.5 | 6 | 20 | 67 | 0 | |
| Punt Retu | rns | No. | FC | Yds | Avg | Lg | TD | | | |
| Titans | K. Raymond | 23 | 10 | 208 | 9.0 | 40 | 0 | | | |
| Lions | J. Agnew | 9 | 13 | 79 | 8.8 | 19 | 0 | | | |
| Kickoff Re | eturns | No. | Yds | Avg | Lg | TD | | | | |
| Titans | K. Raymond | 15 | 275 | 18.3 | 30 | 0 | | | | |
| | C. Batson | 11 | 231 | 21.0 | 35 | 0 | | | | |
| Lions | J. Agnew | 20 | 527 | 26.4 | 71 | 0 | | | | |
| Scoring/K | ickers | | PAT | FG | Pts | | | | | |
| Titans | S. Gostkowski | | 39/41 | 17/25 | 90 | | | | | |
| Lions | M. Prater | | | 19/26 | 90 | | | | | |
| Sacks | | Tot | | | | | | | | |
| Titans | H. Landry | 4.5 | | | | | | | | |
| Lions | R. Okwara | 7.0 | | | | | | | | |
| Tackles | | Tot | Solo | Asst | | | | | | |
| Titans | K. Byard | 87 | 63 | 24 | | | | | | |
| Lions | J. Collins | 97 | 53 | 44 | | | | | | |
| | | | | | | | | | | |

2020 INDIVIDUAL NFL RANKINGS

(qualifiers only, where applicable)

| Category | Team | Player | Stat | NFL Rank |
|------------------------|--------|-------------------|-------|----------|
| Passer Rating | Titans | Ryan Tannehill | 108.0 | 6 |
| | Lions | Matthew Stafford | 94.8 | 17 |
| Passing Yards | Titans | Ryan Tannehill | 3,209 | 16 |
| | Lions | Matthew Stafford | 3,522 | 7 |
| Passing TDs | Titans | Ryan Tannehill | 28 | t-6 |
| | Lions | Matthew Stafford | 22 | 13 |
| Rushing Yards | Titans | Derrick Henry | 1,532 | 1 |
| | Lions | Adrian Peterson | 508 | 30 |
| Rushing Average | Titans | Derrick Henry | 5.2 | 6 |
| | Lions | Adrian Peterson | 3.7 | t-42 |
| Rushing TDs | Titans | Derrick Henry | 14 | t-1 |
| | Lions | Adrian Peterson | 6 | t-13 |
| Receptions | Titans | Corey Davis | 56 | t-31 |
| | Lions | T.J. Hockenson | 58 | t-26 |
| Receiving Yards | Titans | A.J. Brown | 837 | 20 |
| | Lions | Marvin Jones | 667 | 34 |
| Receiving TDs | Titans | A.J. Brown | 9 | t-6 |
| | Lions | (two tied) | 6 | t-19 |
| Sacks | Titans | Harold Landry III | 4.5 | t-50 |
| | Lions | Romeo Okwara | 7.0 | t-20 |
| Interceptions | Titans | (two tied) | 3 | t-12 |
| | Lions | Duron Harmon | 2 | t-32 |

NOTABLE PERFORMANCES VS. THE LIONS

K STEPHEN GOSTKOWSKI

- In three career games against Detroit, Gostkowski has made all five field goals and all seven extra point attempts.
- On 11/23/14 against Detroit, Gostkowski went two-for-two on field goal attempts, including a long of 43, and made all four extra point tries while with the New England Patriots.

RB DERRICK HENRY

On 9/18/16 at Detroit, Henry carried the ball nine times for 40 yards and caught one nine-yard pass as a rookie.

CB DESMOND KING II

On 9/15/19 at Detroit, King returned two kicks for 47 yards while with the Los Angeles Chargers.

TE GEOFF SWAIM

On 9/30/18 against Detroit, Swaim caught three passes for 39 yards and one touchdown, his first career score.

S KENNY VACCARO

- On 10/19/14 against Detroit, Vaccaro posted 10 tackles and one 45-yard interception as a member of the New Orleans Saints.
- On 10/15/17 against Detroit, Vaccaro tallied four tackles, one 11-yard interception, and his first career defensive touchdown after recovering a fumble in the end zone for a score while with the Saints.



LAST WEEK'S STARTERS

Titans vs. Jaguars | Lions vs. Packers

| | TITANS OFFENSE | . | LIONS DEFENSE | | | | | | | |
|--|--|---------------------------------------|---|--|--|--|--|--|--|--|
| WR | 84 Corey Davis | СВ | 27 Justin Coleman | | | | | | | |
| TE | 87 Geoff Swaim | DT | 97 Nick Williams | | | | | | | |
| LT | 72 David Quessenberry | DT | 91 John Penisini | | | | | | | |
| LG | 76 Rodger Saffold III | DL | 95 Romeo Okwara | | | | | | | |
| С | 60 Ben Jones | LB | 52 Christian Jones | | | | | | | |
| RG | 64 Nate Davis | S | 42 Jayron Kearse | | | | | | | |
| RT | 71 Dennis Kelly | LB | 58 Jamie Collins Sr. | | | | | | | |
| TE | 81 Jonnu Smith | СВ | 29 Darryl Roberts | | | | | | | |
| WR | 11 A.J. Brown | СВ | 24 Amani Oruwariye | | | | | | | |
| QB | 17 Ryan Tannehill | LB | 51 Jahlani Tavai | | | | | | | |
| RB | 22 Derrick Henry | S | 26 Duron Harmon | | | | | | | |
| | | | | | | | | | | |
| | | | | | | | | | | |
| | TITANS DEFENSE | . | LIONS OFFENSE | | | | | | | |
| DE | TITANS DEFENSE 94 Jack Crawford | TE | LIONS OFFENSE 83 Jesse James | | | | | | | |
| DE NT | | TE TE | | | | | | | | |
| | 94 Jack Crawford | | 83 Jesse James | | | | | | | |
| NT | 94 Jack Crawford 90 DaQuan Jones | TE | 83 Jesse James 88 T.J. Hockenson | | | | | | | |
| NT DT | 94 Jack Crawford 90 DaQuan Jones 98 Jeffery Simmons | TE LT | 83 Jesse James 88 T.J. Hockenson 68 Taylor Decker | | | | | | | |
| NT DT OLB | 94 Jack Crawford 90 DaQuan Jones 98 Jeffery Simmons 59 Tuzar Skipper | TE LT LG | 83 Jesse James 88 T.J. Hockenson 68 Taylor Decker 73 Jonah Jackson | | | | | | | |
| NT DT OLB ILB | 94 Jack Crawford 90 DaQuan Jones 98 Jeffery Simmons 59 Tuzar Skipper 51 David Long Jr. | TE LT LG C | 83 Jesse James 88 T.J. Hockenson 68 Taylor Decker 73 Jonah Jackson 77 Frank Ragnow | | | | | | | |
| NT DT OLB ILB ILB | 94 Jack Crawford 90 DaQuan Jones 98 Jeffery Simmons 59 Tuzar Skipper 51 David Long Jr. 54 Rashaan Evans | TE LT LG C RG | 83 Jesse James 88 T.J. Hockenson 68 Taylor Decker 73 Jonah Jackson 77 Frank Ragnow 76 Oday Aboushi | | | | | | | |
| NT DT OLB ILB ILB | 94 Jack Crawford 90 DaQuan Jones 98 Jeffery Simmons 59 Tuzar Skipper 51 David Long Jr. 54 Rashaan Evans 58 Harold Landry III | TE LT LG C RG RT | 83 Jesse James 88 T.J. Hockenson 68 Taylor Decker 73 Jonah Jackson 77 Frank Ragnow 76 Oday Aboushi 67 Matt Nelson | | | | | | | |
| NT DT OLB ILB ILB OLB CB | 94 Jack Crawford 90 DaQuan Jones 98 Jeffery Simmons 59 Tuzar Skipper 51 David Long Jr. 54 Rashaan Evans 58 Harold Landry III 23 Tye Smith | TE LT LG C RG RT WR | 83 Jesse James 88 T.J. Hockenson 68 Taylor Decker 73 Jonah Jackson 77 Frank Ragnow 76 Oday Aboushi 67 Matt Nelson 11 Marvin Jones Jr. | | | | | | | |

THIS WEEK'S NFL SCHEDULE

All Times Central

Thursday, December 17

L.A. Chargers at Las Vegas (FOX/NFLN/Amazon) 7:20

Saturday, December 19

Buffalo at Denver (NFLN) 3:30 Carolina at Green Bay (NFLN) 7:15

Sunday, December 20

| Tampa Bay | at Atlanta | (FOX) 12:00 |
|---------------|---------------------|-------------|
| Jacksonville | at Baltimore | (CBS) 12:00 |
| San Francisco | at Dallas | (CBS) 12:00 |
| Houston | at Indianapolis | (CBS) 12:00 |
| New England | at Miami | (CBS) 12:00 |
| Chicago | at Minnesota | (FOX) 12:00 |
| Detroit | at Tennessee | (CBS) 12:00 |
| Seattle | at Washington | (FOX) 12:00 |
| Philadelphia | at Arizona | (FOX) 3:05 |
| New York Jets | at Los Angeles Rams | (FOX) 3:05 |
| Kansas City | at New Orleans | (CBS) 3:25 |
| Cleveland | at New York Giants | (NBC) 7:20 |

Monday, December 21

Pittsburgh at Cincinnati (ESPN) 7:15



LIONS STAT (RANK)

WHERE THE TEAMS RANK IN 2020

Week 15: Titans vs. Lions

| 2020 OFFENSIV | <u>E STATISTICS AND </u> | NFL RANKING | 2020 DEFENSIV | <u>/E</u> STATISTICS AND | NFL RANKING |
|------------------------|--------------------------|--------------|---------------------------|--------------------------|--------------|
| | TITANS | LIONS | | TITANS | LIONS |
| OFFENSIVE CATEGORY | STAT (RANK) | STAT (RANK) | DEFENSIVE CATEGORY | STAT (RANK) | STAT (RANK |
| Yards / Game | 394.5 (3) | 351.5 (20) | Yards / Game | 387.5 (26) | 396.7 (29) |
| Yards / Play | 6.10 (3) | 5.56 (17) | Yards / Play | 5.68 (20) | 6.01 (29) |
| Rushing Yards / Game | 157.8 (2) | 90.3 (30) | Rushing Yards / Game | 113.8 (16) | 132.8 (29) |
| Rushing Yards / Play | 4.94 (3) | 3.87 (27) | Rushing Yards / Play | 4.28 (14) | 4.41 (17) |
| Passing Yards / Game | 236.7 (19) | 261.2 (9t) | Passing Yards / Game | 273.6 (29) | 263.8 (27) |
| Passing Yards / Play | 7.60 (5) | 7.05 (15) | Passing Yards / Play | 6.75 (15) | 7.66 (31) |
| Interception Rate | 1.23% (4) | 2.07% (14) | Interception Rate | 2.28% (13) | 1.56% (26) |
| Sacks / Pass Attempt | 4.94% (9) | 7.68% (22) | Sacks / Pass Attempt | 2.66% (32) | 4.02% (27) |
| First Downs / Game | 23.8 (4) | 22.3 (14) | First Downs / Game | 23.9 (26) | 25.1 (32) |
| Punt Return Avg | 9.0 (16) | 9.8 (11) | Punt Return Avg | 9.4 (24) | 5.4 (4) |
| Kickoff Return Avg | 19.3 (30) | 23.0 (12) | Kickoff Return Avg | 21.4 (12) | 20.8 (8) |
| Field Goals Made | 68.00% (31) | 73.08% (26t) | 3rd Down Pct | 52.20% (32) | 46.54% (28) |
| 3rd Down Pct | 42.00% (16) | 41.25% (18) | 4th Down Pct | 59.09% (21) | 57.14% (18) |
| 4th Down Pct | 71.43% (5) | 52.94% (23) | Red Zone Pct | 70.59% (30t) | 70.59% (30t) |
| Red Zone Pct | 73.08% (3) | 63.83% (12) | Goal to Go% | 84.00% (25t) | 89.29% (31) |
| Goal to Go% | 92.59% (1) | 80.00% (9) | Points / Game | 25.8 (21) | 29.9 (29) |
| Avg Time of Possession | 28:40 (24t) | 28:09 (28) | Point Differential / Game | 4.2 (12) | -6.1 (27) |
| Points / Game | 30.0 (4) | 23.8 (18) | Yard Differential / Game | 7.0 (13) | -45.2 (28) |
| Turnover Ratio | +9 (4) | -2 (21t) | | | |

| | LIEAD COACU | nannell bewell |
|---------------|-------------------|----------------|
| LIUND INTERIM | TIE/A U 15U/A 15T | DARRELL BEVELL |

DARRELL BEVELL AT A GLANCE

- Regular season record: 1-1
- Postseason record: 0-0
- Overall record: 1-1
- vs. Titans: 0-0
- on the road vs. Titans: 0-0
- at home vs. Titans: 0-0
- vs. Mike Vrabel: 0-0
- Year as Lions head coach: 1*
- Year as NFL head coach: 1*

Darrell Bevell's Assistant Coaching Staff:

Cory Undlin Defensive Coordinator Brayden Coombs Special Teams Coordinator **Tony Carter Defensive Assistant** Kyle Caskey Running Backs Bo Davis Defensive Line Tanner Engstrand Offensive Assistant Hank Fraley Offensive Line **Defensive Backs** Steve Gregory

Morris Henry Assistant Strength and Conditioning

Ben Johnson Tight Ends Ty McKenzie Linebackers Robert Prince Wide Receivers Sean Ryan Quarterbacks

Josh Schuler Head Strength and Conditioning Defensive Quality Control Stephen Thomas

Ty Warren WCF Minority Coaching Assistantship Leon Washington WCF Minority Coaching Assistantship

Marquice Williams **Assistant Special Teams** Billy Yates Assistant Offensive Line



Darrell Bevell was named the Lions' interim head coach on Nov. 28, 2020. He began his 20th NFL season as Detroit's offensive coordinator, his second year in that role.

In his first season with the team (2019), Bevell helped guide the Lions offensive attack which ranked 10th in passing yards per game (243.8) and offensive touchdowns (28). On the ground, he coached four different running backs who accumulated at least 200 rushing yards a piece, which sat atop the NFL charts.

Leading the Seattle Seahawks' offense from 2011-17, Bevell helped guide the team to five playoff appearances, three NFC West championships, two NFC Conference titles and one Super Bowl championship (XLVIII).

From 2011-17, the Seahawks totaled 14,773 rushing yards, the second-most in the NFL, and averaged 29.7 rushing attempts per game, the third-most in the League during that span. During that seven-season range, the Seahawks accumulated a combined passer rating of 95.7, the fourth-highest in the NFL.

Prior to joining the Seahawks, Bevell served as the Minnesota Vikings' offensive coordinator from 2006-10. He helped lead the club to two playoff appearances, two NFC North titles and one NFC Championship Game

From 2006-10, the Vikings ranked fourth in the NFL with a 4.51 rushing average, fifth with 10,646 rushing yards and 84 rushing touchdowns and seventh with 2,363 rushing attempts. Adrian Peterson played his first four NFL seasons under Bevell and rushed for at least 1,200 yards and 10 touchdowns each year. His 52 rushing touchdowns through four seasons tie for the fifth-most in NFL history while his 5,782 rushing yards are the sixthmost through a player's first four seasons. Peterson set an NFL record by rushing for 296 rushing yards in a single game in the 2007 season.

Bevell received his NFL start with the Green Bay Packers in 2000 and served in various roles with the team through the 2005 season, serving as the quarterbacks coach in his last three years. In the 2005 season, Green Bay led the NFL in completions (383) and attempts (626) and set a team record in both categories. In 2004, the Packers set a team record with 4,449 net passing yards and finished third in the NFL in total offense. In 2003, Brett Favre led the NFL with 32 touchdown passes.

Bevell entered the coaching ranks at Westmar University in Lemars, lowa in 1996, where he worked as the passing game coordinator and quarterbacks coach. He moved on to lowa State in 1997 as a graduate assistant and then the University of Connecticut for two seasons in 1998-99 as wide receivers coach.

A four-year starting quarterback at the University of Wisconsin from 1992-95, Bevell left Madison as the school's all-time leading passer with 19 team records and a pair of Big Ten marks.

^{*} Named the Lions interim head coach on Nov. 28

TITANS-LIONS CONNECTIONS

FORMER TITANS

- > Lions linebackers coach **Ty McKenzie** served in the same role for the Titans from 2018-19.
- ➤ Lions William Clay Ford Minority Coaching Assistant Leon Washington played running back for the Titans from 2013-14, appearing in 21 games. He rushed for 57 yards and added 159 receiving yards and two touchdowns during his two-year stint with the Titans.
- Lions area scout Steve Neal entered the NFL as a college free agent with the Titans in 2001.
- Lions defensive tackle Frank Herron spent the 2019 offseason with the Titans. The Memphis, Tenn., native attended Memphis Central High School.

FORMER LIONS

- Titans tight ends coach Todd Downing spent five seasons with the Lions, serving as an offensive quality control coach (2009), assistant quarterbacks coach (2010) and quarterbacks coach (2011-13).
- Titans strength and conditioning assistant Mondray Gee spent seven seasons (2001-07) with the Detroit Lions in the same role.

TITANS WITH DETROIT/MICHIGAN AREA CONNECTIONS

- ➤ Titans wide receiver **Corey Davis** attended Western Michigan from 2013-16 and started 50 games. He registered 332 career receptions for 5,285 yards and 52 touchdowns, setting the Mid-American Conference record in each category and becoming the only player in FBS history with 300 catches, 5,000 yards and 50 touchdowns. His 5,285 career receiving yards were the most in FBS history, and he ended his career ranked second all-time in FBS history with 52 career receiving touchdowns (60 by **Jarett Dillard**). Davis' 332 career receptions ranked fourth all-time in FBS annals.
- Titans cornerback Desmond King II is a Detroit native and attended East English Village Preparatory Academy from 2009-12. King II earned firstteam All-State honors as a junior and senior and set a Michigan high school record with 29 career interceptions. He also played running back for the Bulldogs, setting a school record for career rushing yards.
- Titans tackle Taylor Lewan (injured reserve) attended the University of Michigan from 2010-13, playing in 50 contests with 48 starts at left tackle. During his four years as a Wolverine, Lewan garnered numerous accolades, including first-team All-Big Ten and first-team All-America honors.
- Titans assistant offensive line coach Mike Sullivan served as the offensive line coach for Western Michigan University from 2005-06.
- Titans running backs coach Tony Dews served as the tackles and tight ends coach (2004) and special teams coordinator (2005) for Central Michigan. Dews also had a three-year stint at Michigan as the wide receivers coach (2008-10).
- Titans strength and conditioning assistant Mondray Gee worked in many capacities at Michigan State from 1996 to 2001. With the Spartans, he assisted the strength and conditioning department, working as both an intern and a graduate assistant from 2000-01.
- > Titans strength and conditioning **Frank Piraino** served as a graduate assistant at Michigan State from 2003-04.

LIONS WITH TENNESSEE CONNECTIONS

- Lions linebacker Jalen Reeves-Maybin is a native of Clarksville, Tenn., and attended Northeast High School. Reeves-Maybin went onto the University of Tennessee, where he played in games 41 over his four-year career with the Vols (2013-16). He collected 240 tackles (149 solo), 27 tackles for loss, eight sacks, one interception, and two forced fumbles.
- Lions cornerback Justin Coleman played at the University of Tennessee from 2011-14. He appeared in 49 games over his four-year career, tallying 157 tackles (112 solo), 8.5 tackles for loss, 22 passes defensed and five interceptions.
- Lions special teams coordinator Brayden Coombs is the son of former Titans defensive backs coach Kerry Coombs.

COACH-PLAYER CONNECTIONS

- Titans head coach Mike Vrabel served as the defensive line coach and outside linebackers coach Shane Bowen served as a defensive graduate assistant for Ohio State while Lions tackle Taylor Decker was on the Buckeyes roster in 2012.
- Titans head coach Mike Vrabel played with played with Lions coaches Ty Warren and Billy Yates during their time with the New England Patriots.
- Titans safeties coach Scott Booker served as the tight ends coach and special teams coordinator at Notre Dame while Lions defensive end

Romeo Okwara was on the roster from 2012-14.

- Titans secondary coach Anthony Midget served as the safeties coach and strength and conditioning assistant Brian Bell served in the same role at Penn State while Lions tight end Jesse James was on the roster in 2013
- Titans cornerback Tye Smith was on the Seahawks roster while Lions interim head coach Darrell Bevell served as the offensive coordinator from 2015-16.
- Titans quarterback Logan Woodside was on the Bengals roster while Lions special teams coordinator Brayden Coombs served as the assistant special teams/assistant wide receivers coach in 2018.
- > Titans linebacker Rashaan Evans played for Alabama while Lions defensive line coach Bo Davis served in the same role from 2014-15.
- ➤ Titans quarterback Ryan Tannehill was a member of the Dolphins from 2012-15 while Lions director of football research David Corrao served as the assistant linebackers coach, and tight ends coach Ben Johnson served as an offensive assistant (2012), assistant quarterbacks coach (2013-15) and tight ends coach (2015).
- ➤ Titans linebacker **Nick Dzubnar** was on the San Diego/Los Angeles Chargers roster while Lions assistant special teams coach **Marquice Williams** serve in the same role (2016-17) and as a defensive assistant (2018).
- Titans tight end MyCole Pruitt was on the Vikings roster while Lions offensive line coach Hank Fraley served as an assistant offensive line coach from 2015-16.
- Titans offensive lineman David Quessenberry and outside linebacker Jadeveon Clowney (injured reserve) were both on the Texans roster while Lions quarterbacks coach Sean Ryan served in the same role from 2016-18.

NOTABLE PRO TEAMMATES

> Titans offensive lineman David Quessenberry with Lions offensive lineman Oday Aboushi at Houston ... Titans defensive lineman Jack Crawford with Lions offensive lineman Oday Aboushi at Arizona ... Titans guard Rodger Saffold III with Lions wide receiver Danny Amendola at St. Louis ... Titans cornerback Malcolm Butler and kicker Stephen Gostkowski with Lions wide receiver Danny Amendola, cornerback Justin Coleman, linebacker Jamie Collins Sr., safety Duron Harmon, and defensive end Trey Flowers (injured reserve) at New England ... Titans safety Kenny Vaccaro with Lions quarterback Chase Daniel at New Orleans ... Titans tight end MyCole Pruitt with Lions defensive end Everson Griffen, safety Jayron Krease, and running back Adrian Peterson at Minnesota ... Titans fullback/running back Khari Blasingame with Lions defensive end Everson Griffen at Minnesota ... Titans running back Senorise Perry with Lions linebacker Christian Jones at Chicago ... Titans tight end MyCole Pruitt with Lions linebacker Christian Jones at Chicago ... Titans wide receiver Kalif Raymond with Lions defensive end Romeo Okwara at the New York Giants ... Titans punter Brett Kern with Lions kicker Matt Prater at Denver ... Titans tight end Anthony Firkser with Lions linebacker Reggie Ragland at Kansas City and with cornerback Darryl Roberts at the New York Jets ... Titans defensive lineman Jack Crawford, guard/center Jamil Douglas, and tackle Ty Sambrailo (injured reserve) with Lions wide receiver Mohamed Sanu and cornerback Desmond Trufant (injured reserve) at Atlanta ... Titans running back Senorise Perry and quarterback Ryan Tannehill with Lions defensive tackle Nick Williams at Miami ... Titans quarterback Logan Woodside with Lions cornerback Tony McRae (injured reserve) at Cincinnati ... Titans kicker Stephen Gostkowski with Lions defensive tackle Danny Shelton (injured reserve) at New England.

NOTABLE COLLEGE TEAMMATES

Titans center Ben Jones with Lions quarterback Matthew Stafford at Georgia ... Titans linebacker Rashaan Evans and running back Derrick Henry with Lions defensive lineman Da'Shawn Hand and linebacker Reggie Ragland at Alabama ... Titans outside linebacker Harold Landry III with Lions safety Will Harris at Boston College ... Titans wide receiver Adam Humphries (injured reserve) with Lions safety Jayron Kearse at Clemson ... Titans tackle Isaiah Wilson (NFI) with Lions running back D'Andre Swift at Georgia ... Titans defensive back Amani Hooker with Lions tight end T.J. Hockenson and tackle Matt Nelson at lowa ... Titans cornerback Kristian Fulton with Lions defensive lineman Frank Herron at Louisiana State ... Titans defensive lineman DaQuan Jones with Lions tight end Jesse James at Penn State.

CAREER GAME-BY-GAME STATS VS. THE LIONS: TITANS OFFENSE

Week 15: Titans vs. Lions

QUARTERBACKS

| Ryan Tannehil | l (Passing) |
|---------------|-------------|
|---------------|-------------|

| Date | Орр | W-L | G/S | Att | Cmp | Pct | Yds | Yd/A | TD | TD% | Int | Int% | Lg | Sk | Lst | <u>Rate</u> |
|---------|-------|-----|-----|-----|-----|------|-----|------|----|-----|-----|------|----|----|-----|-------------|
| 11/9/14 | @ Det | L | QB | 38 | 27 | 71.1 | 207 | 5.4 | 1 | 2.6 | 1 | 2.6 | 20 | 3 | 29 | 81.8 |
| Totals | | 0-1 | 1/1 | 38 | 27 | 71.1 | 207 | 5.4 | 1 | 2.6 | 1 | 2.6 | 20 | 3 | 29 | 81.8 |

Ryan Tannehill (Rushing)

| Date | Opp | W-L | G/S | Att | Yds | Avg | Lg | TD |
|---------|-------|-----|-----|-----|-----|-----|----|----|
| 11/9/14 | @ Det | L | QB | 2 | 0 | 0.0 | 3 | 0 |
| Totals | | 0-1 | 1/1 | 2 | 0 | 0.0 | 3 | 0 |

Logan Woodside

| Date | Орр | W-L | G/S | Att | Cmp | Pct | Yds | Yd/A | TD | TD% | Int | Int% | Lg | Sk | Lst | Rate |
|--------|-----|-----|-----|-----|-----|-----|-----|------|----|-----|-----|------|----|-----|-----|------|
| None | | | | | | | | | | | | | | | | |
| Totals | | 0-0 | 0/0 | 0 | 0 | - | 0 | - | 0 | - | 0 | - | - | 0.0 | 0 | - |

RUNNING BACKS

| Khari Blasir | ngame (FE | 3) | | | R | ushing | | | | R | eceiving | | |
|--|-------------------------|------------------------|-------------------|-----------------------------|-----------------------------------|------------------------------------|----------------|-------------------|---------------|------------------|--------------------------------------|---------------------|---------------------|
| Date | Орр | W-L | G/S | Att | Yds | Avg | Lg | TD | Rec | Yds | Avg | Lg | TD |
| None | | | | | | | | | | | | | |
| Totals | | 0-0 | 0/0 | 0 | 0 | - | - | 0 | 0 | 0 | - | - | 0 |
| Darrynton E | vans | | | | R | ushing | | | | R | eceiving | | |
| Date | Opp | W-L | G/S | Att | Yds | Avg | Lg | TD | Rec | Yds | Avg | Lg | TD |
| None | | | | | | | | | | | | | |
| Totals | | 0-0 | 0/0 | 0 | 0 | - | - | 0 | 0 | 0 | - | - | 0 |
| D'Onta Fore | man | | | | R | ushing | | | | R | eceiving | | |
| Date | Орр | W-L | G/S | Att | Yds | Avg | Lg | TD | Rec | Yds | Avg | Lg | TD |
| None | | | | | | | | | | | | | |
| Totals | | 0-0 | 0/0 | 0 | 0 | - | - | 0 | 0 | 0 | - | - | 0 |
| | | | | | | | | | | | | | |
| Derrick Hen | ry | | | | R | ushing | | | | R | eceiving | | |
| Derrick Hen Date | ry Opp | W-L | G/S | Att | R Yds | ushing Avg | Lg | TD | Rec | Ro Yds | eceiving Avg | Lg | TD |
| | • | W-L W | G/S | Att 9 | | Ū | Lg 9 | TD | Rec 1 | | Ū | Lg 9 | TD |
| Date | Орр | | G/S 1/0 | | Yds | Avg | | | | Yds | Avg | | |
| <u>Date</u> 9/18/16 Totals | Opp @ Det | W | | 9 | 40 40 | Avg 4.4 | 9 | 0 | 1 | 9 9 | Avg 9.0 | 9 | 0 |
| <u>Date</u> 9/18/16 | Opp @ Det | W | | 9 | 40 40 | 4.4 4.4 | 9 | 0 | 1 | 9 9 | 9.0 9.0 | 9 | 0 |
| Date 9/18/16 Totals Jeremy McN | Opp @ Det | W 1-0 | 1/0 | 9 9 | 40 40 40 R | Avg 4.4 4.4 ushing | 9 9 | 0 0 | 1 1 | 9 9 9 | 9.0 9.0 9.0 eceiving | 9 9 | 0 0 |
| Date 9/18/16 Totals Jeremy McN Date | Opp @ Det | W 1-0 | 1/0 | 9 9 | 40 40 40 R | Avg 4.4 4.4 ushing | 9 9 | 0 0 | 1 1 | 9 9 9 | 9.0 9.0 9.0 eceiving | 9 9 | 0 0 |
| 9/18/16 Totals Jeremy McN Date None | Opp @ Det lichols Opp | W 1-0 W-L | 1/0 G/S | 9 9 Att | Yds 40 40 R Yds | Avg 4.4 4.4 ushing | 9 9 | 0 0 TD | 1 1 Rec | Yds 9 9 Ro Yds | 9.0 9.0 9.0 eceiving | 9 9 | 0 0 TD |
| 9/18/16 Totals Jeremy McN Date None Totals | Opp @ Det lichols Opp | W 1-0 W-L | 1/0 G/S | 9 9 Att | Yds 40 40 R Yds | Avg 4.4 4.4 ushing Avg | 9 9 | 0 0 TD | 1 1 Rec | Yds 9 9 Ro Yds | Avg 9.0 9.0 eceiving Avg | 9 9 | 0 0 TD |
| 9/18/16 Totals Jeremy McN Date None Totals Senorise Pe | Opp @ Det lichols Opp | W 1-0 W-L 0-0 | 1/0 G/S 0/0 | 9 9 9 Att | Yds 40 40 Rr Yds 0 | Avg 4.4 4.4 ushing Avg - ushing | 9 9 Lg | 0 0 TD 0 | 1 1 Rec | Yds 9 9 Ro Yds 0 | 9.0 9.0 eceiving Avg - | 9 9 Lg | 0 0 TD 0 |

WIDE RECEIVERS

| Cameron Ba | tson | | | | | | | |
|-------------|------|-----|-----|-----|-----|-----|----|----|
| Date | Орр | W-L | G/S | Rec | Yds | Avg | Lg | TD |
| None | | | | | | | | |
| Totals | | 0-0 | 0/0 | 0 | 0 | - | - | 0 |
| A.J. Brown | | | | | | | | |
| Date | Орр | W-L | G/S | Rec | Yds | Avg | Lg | TD |
| None | | | | | | | | |
| Totals | | 0-0 | 0/0 | 0 | 0 | - | - | 0 |
| Corey Davis | | | | | | | | |
| Date | Орр | W-L | G/S | Rec | Yds | Avg | Lg | TD |
| None | | | | | | | | |
| Totals | | 0-0 | 0/0 | 0 | 0 | - | - | 0 |

Kalif Raymond Date

| Date | Орр | W-L | G/S | Rec | Yds | Avg | Lg | TD |
|-----------|-------------|-----|-----|-----|-----|-----|----|----|
| None | | | | | | | | |
| Totals | | 0-0 | 0/0 | 0 | 0 | - | - | 0 |
| | | | | | | | | |
| Nick West | brook-Ikhii | ne | | | | | | |
| Date | Орр | W-L | G/S | Rec | Yds | Avg | Lg | TD |
| None | | | | | | | | |
| Totals | | 0-0 | 0/0 | 0 | 0 | - | - | 0 |
| | | | | | | | | |

CAREER GAME-BY-GAME STATS VS. THE LIONS: TITANS OFFENSE

Week 15: Titans vs. Lions

TIGHT ENDS

| Anthony F | rkser | | | | | | | | Jonnu Sm | ith | | | | | | | |
|------------|-------------|----------|-----|----------|---------------|-----------------|--------------|-------------|-----------|------------|-----|-----------|----------|---------------|-----------------|--------------|-----------|
| Date | Opp | W-L | G/S | Rec | Yds | Avg | Lg | TD | Date | Орр | W-L | G/S | Rec | Yds | Avg | Lg | TD |
| None | | | | | | | | | None | | | | | | | | |
| Totals | | 0-0 | 0/0 | 0 | 0 | - | - | 0 | Totals | | 0-0 | 0/0 | 0 | 0 | - | - | 0 |
| | | | | | | | | | | | | | | | | | |
| MyCole Pro | uitt | | | | | | | | Geoff Swa | ıim | | | | | | | |
| MyCole Pro | uitt Opp | W-L | G/S | Rec | Yds | Avg | Lg | TD | Geoff Swa | nim Opp | W-L | G/S | Rec | Yds | Avg | Lg | TD |
| • | | W-L W | G/S | Rec 1 | Yds 13 | Avg 13.0 | Lg 13 | TD 0 | | | W-L | G/S TE | Rec 3 | Yds 39 | Avg 13.0 | Lg 31 | TD |

CAREER GAME-BY-GAME STATS VS. THE LIONS: TITANS SPECIALISTS

PUNTERS

| Brett Kern | | | | | | | | | | |
|------------|-------|-----|-----|-----|-----|------|----|----|------|--------|
| Date | Орр | W-L | Num | Blk | Yds | Avg | Lg | TB | In20 | NetAvg |
| 9/23/12 | Det | W | 1 | 0 | 41 | 41.0 | 41 | 0 | 0 | 41.0 |
| 9/18/16 | @ Det | W | 3 | 0 | 142 | 47.3 | 54 | 0 | 1 | 39.7 |
| Totals | | 2-0 | 4 | 0 | 183 | 45.8 | 54 | 0 | 1 | 40.0 |

KICKERS

| Stephen G | ostkowski | | | | | | | | | | | | | | |
|-----------|-----------|-----|-----|-----|-------|-----|-----|------|-------|-------|-------|-----|----|----|----|
| Date | Орр | W-L | FGM | FGA | Pct | XPM | XPA | 1-19 | 20-29 | 30-39 | 40-49 | 50+ | Lg | KO | TB |
| 12/3/06 | Det | W | 2 | 2 | 100.0 | 2 | 2 | 0-0 | 2-2 | 0-0 | 0-0 | 0-0 | 27 | 5 | 0 |
| 11/23/14 | Det | W | 2 | 2 | 100.0 | 4 | 4 | 0-0 | 0-0 | 1-1 | 1-1 | 0-0 | 43 | 6 | 5 |
| 9/23/18 | @ Det | L | 1 | 1 | 100.0 | 1 | 1 | 0-0 | 0-0 | 1-1 | 0-0 | 0-0 | 36 | 3 | 3 |
| Totals | | 2-1 | 5 | 5 | 100.0 | 7 | 7 | 0-0 | 2-2 | 2-2 | 1-1 | 0-0 | 43 | 14 | 8 |

RETURNERS

| Cameron | Batson | | | | | | | | | | | | |
|------------|---------|-----|----|----|-----|-----|----|----|----|-----|------|----|----|
| Date | Орр | W-L | PR | FC | Yds | Avg | Lg | TD | KR | Yds | Avg | Lg | TD |
| None | | | | | | | | | | | | | |
| Totals | | 0-0 | 0 | 0 | 0 | - | - | 0 | 0 | 0 | - | - | 0 |
| Darrynton | Evans | | | | | | | | | | | | |
| Date | Орр | W-L | PR | FC | Yds | Avg | Lg | TD | KR | Yds | Avg | Lg | TD |
| None | | | | | | | | | | | | | |
| Totals | | 0-0 | 0 | 0 | 0 | - | - | 0 | 0 | 0 | - | - | 0 |
| Desmond | King II | | | | | | | | | | | | |
| Date | Орр | W-L | PR | FC | Yds | Avg | Lg | TD | KR | Yds | Avg | Lg | TD |
| 9/15/19 | @ Det | L | 1 | 1 | 0 | 0.0 | 0 | 0 | 2 | 47 | 23.5 | 27 | 0 |
| Totals | | 0-1 | 1 | 1 | 0 | 0.0 | 0 | 0 | 2 | 47 | 23.5 | 27 | 0 |
| 14 114 15 | nond | | | | | | | | | | | | |
| Kalif Rayn | iioiiu | | | | | | | | | | | | |
| Date | Орр | W-L | PR | FC | Yds | Avg | Lg | TD | KR | Yds | Avg | Lg | TD |
| | | W-L | PR | FC | Yds | Avg | Lg | TD | KR | Yds | Avg | Lg | TD |

9/18/16

Totals

@ Det

W

1-0

DE

1/1

1

1

0.0

0.0

0

0

0

0

0

0

| Joshua Kal | lu (DB) | | | | | | | |
|---------------|--------------|-----|-----|--------|------|-----|----|-----------|
| Date | Орр | W-L | G/S | Tackle | Sack | Int | FF | FR |
| None | | | | | | | | |
| Totals | | 0-0 | 0/0 | 0 | 0.0 | 0 | 0 | 0 |
| | | | | | | | | |
| Desmond k | (ing II (CB) | | | | | | | |
| Date | Орр | W-L | G/S | Tackle | Sack | Int | FF | FR |
| 9/15/19 | @ Det | L | | 0 | 0.0 | 0 | 0 | 0 |
| Totals | | 0-1 | 1/0 | 0 | 0.0 | 0 | 0 | 0 |
| | | | | | | | | |
| Harold Lan | dry III (OLE | 3) | | | | | | |
| Date | Орр | W-L | G/S | Tackle | Sack | Int | FF | FR |
| None | | | | | | | | |
| Totals | | 0-0 | 0/0 | 0 | 0.0 | 0 | 0 | 0 |
| | | | | | | | | |
| David Long | Jr. (LB) | | | | | | | |
| Date | Орр | W-L | G/S | Tackle | Sack | Int | FF | FR |
| None | | | | | | | | |
| Totals | | 0-0 | 0/0 | 0 | 0.0 | 0 | 0 | 0 |
| | | | | | | | | |
| Chris Milto | n (CB) | | | | | | | |
| Date | Орр | W-L | G/S | Tackle | Sack | Int | FF | FR |
| None | | | | | | | | |
| Totals | | 0-0 | 0/0 | 0 | 0.0 | 0 | 0 | 0 |
| | | | | | | | | |
| Larrell Mur | chison (DL | | | | | | | |
| Date | Орр | W-L | G/S | Tackle | Sack | Int | FF | FR |
| None | | | | | | | | |
| Totals | | 0-0 | 0/0 | 0 | 0.0 | 0 | 0 | 0 |
| | | | | | | | | |
| Derick Rob | erson (OLE | 3) | | | | | | |
| Date | Орр | W-L | G/S | Tackle | Sack | Int | FF | FR |
| None | | | | | | | | |
| Totals | | 0-0 | 0/0 | 0 | 0.0 | 0 | 0 | 0 |
| | | | | | | | | |
| Jeffery Sim | mons (DT) | | | | | | | |
| Date | Орр | W-L | G/S | Tackle | Sack | Int | FF | FR |
| None | | | | | | | | |
| Totals | | 0-0 | 0/0 | 0 | 0.0 | 0 | 0 | 0 |
| | | | | | | | | |
| Tye Smith (| (CB) | | | | | | | |
| Date | Орр | W-L | G/S | Tackle | Sack | Int | FF | <u>FR</u> |
| 10/5/15 | Det | W | | 0 | 0.0 | 0 | 0 | 0 |
| Totals | | 1-0 | 1/0 | 0 | 0.0 | 0 | 0 | 0 |
| | | | | | | | | |
| Teair Tart (I | DT) | | | | | | | |
| Date | Орр | W-L | G/S | Tackle | Sack | Int | FF | FR |
| None | | | | | | | | |
| Totals | | 0-0 | 0/0 | 0 | 0.0 | 0 | 0 | 0 |
| | | | | | | | | |
| Kenny Vac | | | | | | | | |
| Date | Орр | W-L | G/S | Tackle | Sack | Int | FF | FR |
| 10/19/14 | @ Det | L | SS | 10 | 0.0 | 1 | 0 | 0 |
| 12/21/15 | Det | L | SS | 7 | 0.0 | 0 | 0 | 0 |
| 12/4/16 | Det | L | SS | 6 | 0.0 | 0 | 0 | 0 |
| 10/15/17 | Det | W | SS | 4 | 0.0 | 1 | 0 | 1 |
| Totals | | 1-3 | 4/4 | 27 | 0.0 | 2 | 0 | 1 |
| | | | | | | | | |
| | | | | | | | | |

TennesseeTitans.com/Media

REGULAR TITANS LINEUP

OFFENSIVE STARTERS

WR 84-<u>Corey Davis</u> (6-3, 209, 4th Year, Western Michigan) - The fifth-overall draft pick in 2017 led the Titans in receptions (142) and receiving yards (1,867) over his first three seasons. He had 43 catches for 601 yards and two touchdowns in 2019.

| | G | GS | Rec | Yds | Avg | Lg | TD |
|--------|----|----|-----|-------|------|----|----|
| 2020 | 11 | 9 | 56 | 835 | 14.9 | 50 | 4 |
| Career | 53 | 45 | 198 | 2,702 | 13.6 | 51 | 10 |

TE 81-Jonnu Smith (6-3, 248, 4th Year, Florida International) - The 2017 third-round draft pick was the team's leading receiver among tight ends from 2018 through 2019 with 55 receptions, 697 yards and six touchdowns.

| | G | GS | Rec | Yds | Avg | Lg | TD |
|--------|----|----|-----|-------|------|----|----|
| 2020 | 12 | 11 | 32 | 358 | 11.2 | 63 | 7 |
| Career | 57 | 50 | 105 | 1,212 | 11.5 | 63 | 15 |

LT 72-<u>David Quessenberry</u> (6-5, 305, 2nd Year, San Jose State) - The former sixth-round pick entered the NFL with Houston in 2013. After battling non-Hodgkin's lymphoma, he spent most of 2017-19 on the practice squads of the Texans and Titans (2018-19).
2020 G/GS: 9/3, Career G/GS: 15/3

LG 76-Rodger Saffold III (6-5, 325, 11th Year, Indiana) - The former second-round pick was signed in 2019 as an unrestricted free agent from the Rams. He started every game at left guard in 2019, his second consecutive season to do so.

2020 G/GS: 12/12, Career G/GS: 142/139

C 60-<u>Ben Jones</u> (6-3, 308, 9th Year, Georgia) - Added as an unrestricted free agent in 2016, the former fourth-round pick played in 64 games in four previous seasons with the Houston Texans. He started 63 of 64 possible games during his first four seasons in Tennessee.

2020 G/GS: 13/13, Career G/GS: 140/119

RG 64-Nate Davis (6-3, 316, 2nd Year, Charlotte) - The 2019 third-round pick appeared in 41 games with 37 starts at Charlotte. As a rookie, he started 12 contests at right guard.

2020 G/GS: 13/13, Career G/GS: 26/25

RT 71-Dennis Kelly (6-8, 321, 9th Year, Purdue) - The former fifth-round pick was acquired in a 2016 trade with the Eagles. In his first four seasons in Tennessee, he played in 58 games, with five starts at right tackle in 2018 and four starts at left tackle in 2019.

2020 G/GS: 13/13, Career G/GS: 101/44

WR 13-<u>Cameron Batson</u> (5-8, 175, 3rd Year, Texas Tech) - After entering the NFL as a rookie free agent in 2018, Batson appeared in 11 games as a rookie and then spent all of 2019 on injured reserve.

| Receivin | g | Ġ | GS | Rec | Yds | Α | vg | Lg | TD | | |
|----------|----|----|-----|-----|-----|----|-----|-----|------|----|----|
| 2020 | | 9 | 1 | 11 | 88 | | 8.0 | 18 | 1 | | |
| Career | | 20 | 3 | 19 | 170 | | 8.9 | 26 | 1 | | |
| Returns | PR | FC | Yds | Avg | Lg | TD | KR | Yds | Avg | Lg | TD |
| 2020 | 0 | 0 | 0 | - | 0 | 0 | 11 | 231 | 21.0 | 35 | 0 |
| Career | 3 | 1 | 4 | 1.3 | 5 | 0 | 11 | 231 | 21.0 | 35 | 0 |

WR 11-A.J. Brown (6-1, 226, 2nd Year, Mississippi) - The second-round pick led all rookie receivers in 2019 with 1,051 receiving yards and ranked second in the NFL in receiving average (20.2). No NFL player had more receiving yards than him (605) over the final six games of 2019.

| | G | GS | Rec | Yds | Avg | Lg | TD |
|--------|----|----|-----|-------|------|----|----|
| 2020 | 11 | 9 | 51 | 837 | 16.4 | 73 | 9 |
| Career | 27 | 20 | 103 | 1,888 | 18.3 | 91 | 17 |

QB 17-Ryan Tannehill (6-4, 217, 9th Year, Texas A&M) - Acquired via trade from Miami in 2019, Tannehill took over the starting role for the Titans in Week 7. He was named to his first Pro Bowl after leading the NFL in passer rating (117.5) and passing average (9.6).

| | G | GS | Att | Cmp | Pct | Yds | TD | Int | Lg | Sk | Rate |
|--------|-----|-----|-------|-------|------|--------|-----|-----|----|-----|-------|
| 2020 | 13 | 13 | 403 | 265 | 65.8 | 3,209 | 28 | 5 | 73 | 19 | 108.0 |
| Career | 113 | 111 | 3,600 | 2,295 | 63.8 | 26,385 | 173 | 86 | 91 | 298 | 91.8 |

RB 22-<u>Derrick Henry</u> (6-3, 247, 5th Year, Alabama) - The 2016 second-round pick and former Heisman winner led the Titans in rushing in 2017 (744 yards) and 2018 (1,059). In 2019, he earned Pro Bowl honors and won the NFL rushing title (1,540), followed by 446 playoff rushing yards.

| | G | GS | Att | Yds | Avg | Lg | TD | Rec | Yds | Avg | Lg | TD |
|--------|----|----|-------|-------|-----|----|----|-----|-----|-----|----|----|
| 2020 | 13 | 13 | 297 | 1,532 | 5.2 | 94 | 14 | 17 | 109 | 6.4 | 53 | 0 |
| Career | 75 | 44 | 1,101 | 5,365 | 4.9 | 99 | 52 | 74 | 687 | 9.3 | 75 | 3 |

OFFENSIVE RESERVES

FB 41-Khari Blasingame (6-0, 233, 2nd Year, Vanderbilt) - Originally an undrafted free agent with the Vikings, he was signed by the Titans off Minnesota's practice squad during the 2019 campaign.

| | G | GS | Att | Yds | Avg | Lg | TD | Rec | Yds | Avg | Lg | TD |
|--------|----|----|-----|-----|-----|----|----|-----|-----|------|----|----|
| 2020 | 12 | 6 | 0 | 0 | - | 0 | 0 | 4 | 39 | 9.8 | 16 | 0 |
| Career | 18 | 9 | 0 | 0 | - | 0 | 0 | 8 | 93 | 11.6 | 24 | 0 |

G/C 62-<u>Aaron Brewer</u> (6-1, 274, Rookie, Texas State) - The undrafted rookie was signed by the Titans after starting 47 consecutive games in college. He started at least five games at every offensive line position. 2020 G/GS: 9/1, Career G/GS: 9/1

G/C 75-Jamil Douglas (6-4, 309, 3rd Year, Arizona State) - Douglas arrived on the Titans practice squad in 2018 after previous experience with the Dolphins, Patriots, Falcons and Colts. He was a fourth-round pick with Miami in 2015.

2020 G/GS: 11/0, Career G/GS: 43/11

TE 86-Anthony Firkser (6-2, 246, 3rd year, Harvard) - The former undrafted free agent joined the Titans in 2018 after previous stints with the Jets and Chiefs. He appeared in a career-high 15 games in 2019.

| | G | GS | Rec | Yds | Avg | Lg | TD |
|--------|----|----|-----|-----|------|----|----|
| 2020 | 13 | 1 | 35 | 338 | 9.7 | 45 | 1 |
| Career | 40 | 2 | 68 | 767 | 11.3 | 45 | 3 |

RB 28-Jeremy McNichols (5-9, 205, 1st Year, Boise State) - Originally a fifth-round pick by Tampa Bay in 2017, McNichols re-joined the Titans after spending time with the team in 2018 and in the 2019 preseason. He also has spent time with San Francisco, Indianapolis, Denver and Jacksonville.

| | G | GS | Att | Yds | Avg | Lg | TD | Rec | Yds | Avg | Lg | TD |
|--------|----|----|-----|-----|-----|----|----|-----|-----|-----|----|----|
| 2020 | 13 | 0 | 47 | 204 | 4.3 | 20 | 1 | 10 | 44 | 4.4 | 9 | 0 |
| Career | 17 | 0 | 49 | 208 | 4.2 | 20 | 1 | 10 | 44 | 4.4 | 9 | 0 |

TE 85-MyCole Pruitt (6-2, 245, 5th year, Southern Illinois) - Pruitt was signed off Houston's practice squad in September 2018 after previous stints with the Vikings and Bears. He played in 31 games in his first two seasons in Tennessee, totaling 15 catches for 192 yards and two scores.

| | G | GS | Rec | Yds | Avg | Lg | TD |
|--------|----|----|-----|-----|------|----|----|
| 2020 | 8 | 4 | 4 | 39 | 9.8 | 22 | 2 |
| Career | 60 | 18 | 31 | 333 | 10.7 | 42 | 4 |

WR 14-Kalif Raymond (5-8, 182, 3rd Year, Holy Cross) - After joining the Titans practice squad in 2018, he posted career highs with nine catches, 170 receiving yards and a touchdown in 2019.

| Receivin | g | G | GS | Rec | Yds | A | vg | Lg | TD | | |
|----------|----|----|-----|-----|-----|----------|-----|-------|------|----|----|
| 2020 | | 13 | 3 | 9 | 187 | 20 | 0.8 | 61 | 0 | | |
| Career | | 33 | 4 | 19 | 369 | 19 | 9.4 | 61 | 1 | | |
| Returns | PR | FC | Yds | Avg | Lg | TD | KR | Yds | Avg | Lg | TD |
| 2020 | 23 | 10 | 208 | 9.0 | 40 | 0 | 15 | 275 | 18.3 | 30 | 0 |
| Career | 56 | 35 | 463 | 8.3 | 40 | 0 | 53 | 1 086 | 20.5 | 45 | 0 |

TE 87-Geoff Swaim (6-4, 260, 6th year, Texas) - Swaim was signed as a free agent in 2020 after previous stints with the Cowboys (2015-18) and Jaguars (2019). He was a seventh-round pick with Dallas in 2015.

| | G | GS | Rec | Yds | Avg | Lg | TD |
|--------|----|----|-----|-----|-----|----|----|
| 2020 | 8 | 6 | 9 | 83 | 9.2 | 16 | 1 |
| Carpor | 51 | 26 | 57 | 181 | 8.5 | 13 | 2 |

QB 5-Logan Woodside (6-1, 213, 1st Year, Toledo) - Originally a seventhround draft pick with Cincinnati in 2018, he spent time on the practice squad as a rookie with the Titans in 2018 and re-signed in 2019. He spent the entire 2019 campaign on practice squad/injured list.

| | G | GS | Att | Cmp | Pct | Yds | TD | Int | Lg | Sk | Rate |
|--------|----|----|-----|-----|-------|-----|----|-----|----|----|------|
| 2020 | 4 | 0 | 1 | 1 | 100.0 | 7 | 0 | 0 | 7 | 0 | 95.8 |
| Career | 34 | 0 | 1 | 1 | 100.0 | 7 | 0 | 0 | 7 | 0 | 95.8 |

SPECIALISTS

P 6-Brett Kern (6-2, 214, 13th Year, Toledo) - Claimed off waivers from the Broncos during the 2009 season, he was named to the Pro Bowl in 2017, 2018 and 2019. He is the franchise's career and single-season leader (2017) in both gross and net punting average.

| | G | Punt | Blk | Yds | Avg | Lg | TB | 120 | NetAvg |
|--------|-----|------|-----|--------|------|----|----|-----|--------|
| 2020 | 10 | 31 | 0 | 1,428 | 46.1 | 66 | 2 | 19 | 41.6 |
| Carpor | 202 | 0/13 | 5 | 13 356 | 46 N | 70 | 56 | 37/ | 40.5 |



REGULAR TITANS LINEUP

X 3-Stephen Gostkowski (6-1, 215, 15th Year, Memphis) - Signed by the Titans on Sept. 3, the four-time Pro Bowler and three-time Super Bowl champion played 14 seasons in New England, where he became the team's all-time leading scorer (1,775 points). Through 2019, his 87.4 field goal percentage (374 of 428) ranked fifth in NFL history.

| | G | FGM | FGA | Pct | Lg | XPM | XPA | Pts | |
|--------|-----|-----|-----|------|----|-----|-----|-------|--|
| 2020 | 13 | 17 | 25 | 68.0 | 55 | 39 | 41 | 90 | |
| Career | 217 | 391 | 453 | 86.3 | 62 | 692 | 705 | 1,865 | |

DEFENSIVE STARTERS

DE 94-Jack Crawford (6-5, 274, 9th Year, Penn State) - The London native was signed as an unrestricted free agent in 2020 after spending his first eight seasons with Oakland (2012-13), Dallas (2014-16) and Atlanta (2017-19). He did not miss a game (15 total starts) from 2018-19.

| | GP | GS | Tackle | Sack | QBP | TFL | Int | PD | FF | FR |
|--------|-----|----|--------|------|-----|-----|-----|----|----|----|
| 2020 | 13 | 8 | 23 | 1.0 | 6 | 2 | 0 | 0 | 1 | 0 |
| Career | 106 | 34 | 155 | 17.0 | 6 | 24 | 1 | 4 | 3 | 0 |

NT 90-<u>DaQuan Jones</u> (6-4, 322, 7th Year, Penn State) - The 2014 fourth-round pick started every contest from 2015-16 and 2018-19. He set career highs in 2019 with 21 quarterback pressures and three passes defensed.

| | GP | GS | Tackle | Sack | QBP | TFL | Int | PD | FF | FR | |
|--------|----|----|--------|------|-----|-----|-----|----|----|----|--|
| 2020 | 13 | 13 | 40 | 2.0 | 8 | 6 | 0 | 0 | 0 | 0 | |
| Career | 96 | 90 | 274 | 9.0 | 78 | 17 | 0 | 4 | 1 | 2 | |

DT 98-Jeffery Simmons (6-4, 305, 2nd Year, Mississippi State) - The two-time All-SEC selection and 2019 19th overall draft pick registered two sacks in nine regular season games as a rookie.

| | GP | GS | Tackle | Sack | QBP | TFL | Int | PD | FF | FR |
|--------|----|----|--------|------|-----|-----|-----|----|----|----|
| 2020 | 12 | 12 | 45 | 3.0 | 14 | 3 | 0 | 5 | 1 | 2 |
| Career | 21 | 19 | 85 | 5.0 | 28 | 5 | 0 | 6 | 1 | 2 |

OLB 50-Derick Roberson (6-3, 250, 2nd Year, Sam Houston State) - As an undrafted free agent in 2019, he spent most of his rookie year on the practice squad before finishing the season on the 53-man roster.

| | GP | GS | Tackle | Sack | QBP | TFL | Int | PD | FF | FR | |
|--------|----|----|--------|------|-----|-----|-----|----|----|----|--|
| 2020 | 7 | 1 | 5 | 0.0 | 3 | 0 | 0 | 1 | 0 | 0 | |
| Career | 10 | 1 | 9 | 3.0 | 3 | 0 | 0 | 1 | 0 | 0 | |

ILB 54-Rashaan Evans (6-2, 232, 3rd Year, Alabama) - Drafted 22nd overall in 2018, he played in 15 games with seven starts as a rookie. In 2019, he led the team with 139 tackles and 11 tackles for loss.

| | GP | GS | Tackle | Sack | QBP | TFL | Int | PD | FF | FR |
|--------|----|----|--------|------|-----|-----|-----|----|----|----|
| 2020 | 13 | 13 | 79 | 0.5 | 4 | 1 | 0 | 4 | 0 | 1 |
| Career | 44 | 36 | 281 | 3.0 | 21 | 14 | 0 | 8 | 0 | 2 |

ILB 51-<u>David Long Jr.</u> (5-11, 227, 2nd Year, West Virginia) - As a rookie in 2019, the fifth-round pick appeared in 14 games during the regular season and all three playoff contests (one start).

| | GP | GS | Tackle | Sack | QBP | TFL | Int | PD | FF | FR |
|--------|----|----|--------|------|-----|-----|-----|----|----|----|
| 2020 | 11 | 2 | 21 | 0.0 | 1 | 1 | 0 | 1 | 0 | 0 |
| Career | 25 | 2 | 36 | 0.0 | 1 | 3 | Ω | 2 | 1 | Ο |

OLB 98-<u>Harold Landry III</u> (6-2, 252, 3rd Year, Boston College) - The 41st overall draft pick in 2018 started all 16 games in 2019 and led the team with nine sacks. His 28 quarterback pressures in 2019 ranked second.

| | GP | GS | Tackle | Sack | QBP | TFL | Int | PD | FF | FR |
|--------|----|----|--------|------|-----|-----|-----|----|----|----|
| 2020 | 13 | 13 | 53 | 4.5 | 21 | 8 | 1 | 5 | 0 | 0 |
| Career | 44 | 32 | 180 | 18.0 | 67 | 14 | 2 | 8 | 2 | 2 |

CB 21-Malcolm Butler (5-11, 190, 7th Year, West Alabama) - Butler signed with the Titans in 2018 after spending his first four NFL seasons with New England, where he won two Super Bowls and earned two Pro Bowl bids. He was placed on injured reserve after nine games in 2019.

| | GP | GS | Tackle | Sack | QBP | TFL | Int | PD | FF | FR |
|--------|----|----|--------|------|-----|-----|-----|----|----|----|
| 2020 | 13 | 13 | 79 | 0.0 | 0 | 1 | 3 | 13 | 0 | 0 |
| Career | 97 | 81 | 369 | 3.0 | 1 | 4 | 16 | 83 | 5 | 2 |

SS 24-Kenny Vaccaro (6-0, 214, 8th Year, Texas) - The Saints' former first-round pick was signed by the Titans as a free agent in August 2018. In his second season in Tennessee, his totals included 16 starts, 104 tackles and one interception.

| | GP | GS | Tackle | Sack | QBP | TFL | Int | PD | FF | FR |
|--------|-----|-----|--------|------|-----|-----|-----|----|----|----|
| 2020 | 11 | 11 | 71 | 1.0 | 4 | 4 | 0 | 4 | 0 | 1 |
| Career | 108 | 107 | 727 | 11.5 | 8 | 9 | 10 | 43 | 5 | 4 |

S 31-Kevin Byard (5-11, 212, 5th Year, Middle Tennessee State) - The 2016 third-round pick appeared in all 64 games with 55 starts during his first four seasons. He had five interceptions in 2019, and his 17 total interceptions from 2017-19 were the most in the NFL.

| | GP | GS | Tackle | Sack | QBP | TFL | Int | PD | FF | FR | |
|--------|----|----|--------|------|-----|-----|-----|----|----|----|--|
| 2020 | 13 | 13 | 87 | 0.0 | 2 | 0 | 0 | 5 | 1 | 0 | |
| Career | 77 | 68 | 424 | 3.0 | 13 | 11 | 17 | 47 | 1 | 2 | |

CB 25-Adoree' Jackson (5-11, 185, 4th Year, USC) - The 18th-overall draft pick in 2017 played in 43 games (39 starts) in his first three seasons and led the team in punt returns in each of his first two campaigns. In 2019, his totals included 40 tackles and seven passes defensed in 11 games.

| Defense | GP | GS | Tackle | Sack | QBP | TFL | Int | PD | FF | FR |
|---------|----|----|--------|------|-----|-----|-----|----|----|----|
| 2020 | 0 | 0 | 0 | 0.0 | 0 | 0 | 0 | 0 | 0 | 0 |
| Career | 43 | 39 | 176 | 0.0 | 2 | 9 | 2 | 41 | 3 | 0 |

DEFENSIVE RESERVES

LB 53-Will Compton (6-1, 235, 7th Year, Nebraska) - After spending the first five years of his career in Washington, he played for the Titans in 2018 and for the Raiders in 2019. He rejoined the Titans as a free agent in 2020.

| | GP | GS | Tackle | Sack | QBP | TFL | Int | PD | FF | <u>FR</u> |
|--------|----|----|--------|------|-----|-----|-----|----|----|-----------|
| 2020 | 9 | 1 | 14 | 0.0 | 0 | 0 | 0 | 0 | 0 | 0 |
| Career | 87 | 40 | 366 | 1.0 | 0 | 0 | 3 | 16 | 1 | 3 |

DE 92-Matt Dickerson (6-5, 292, 3rd Year, UCLA) - Originally signed by the Titans as an undrafted free agent in 2018, Dickerson played in eight total games with five tackles during his first two seasons.

| | GP | GS | Tackle | Sack | QBP | TFL | Int | PD | FF | FR | |
|--------|----|----|--------|------|-----|-----|-----|----|----|----|--|
| 2020 | 7 | 0 | 9 | 0.0 | 1 | 0 | 0 | 0 | 0 | 0 | |
| Career | 15 | 0 | 14 | 0.0 | 2 | 1 | 0 | 0 | 0 | 0 | |

DB 37-Amani Hooker (5-11, 210, 2nd Year, Iowa) - The fourth-round pick in 2019 played in all 16 games as a rookie, appearing on special teams and on defense in sub packages.

| | GP | GS | Tackle | Sack | QBP | TFL | Int | PD | FF | FR |
|--------|----|----|--------|------|-----|-----|-----|----|----|----|
| 2020 | 13 | 2 | 33 | 0.0 | 0 | 1 | 3 | 7 | 0 | 0 |
| Career | 29 | 2 | 46 | 0.0 | 0 | 1 | 3 | 7 | 0 | 0 |

CB 33-<u>Desmond King II</u> (5-10, 201, 4th Year, lowa) - Acquired in a trade with the Chargers on Nov. 2, 2020, the former fifth-round pick earned AP All-Pro honors at cornerback and second-team All-Pro as a punt returner in 2018. He played primarily in slot coverage with the Chargers.

| | GP | GS | Tackle | Sack | QBP | TFL | Int | PD | FF | <u>FR</u> |
|--------|----|----|--------|------|-----|-----|-----|----|----|-----------|
| 2020 | 12 | 6 | 46 | 1.0 | 2 | 1 | 0 | 2 | 0 | 1 |
| Career | 59 | 26 | 231 | 7.5 | 2 | 15 | 4 | 22 | 2 | 3 |

DL 91-<u>Larrell Murchison</u> (6-2, 297, Rookie, N.C. State) - The fifth-round pick was an All-ACC selection as a senior. He totaled 11 sacks and 20 tackles for loss in two seasons at N.C. State after two years at Louisburg College.

| GP | GS | Tackle | Sack | QBP | TFL | Int | PD | FF | FR |
|--------------|----|--------|------|-----|-----|-----|----|----|----|
| '20/Career 9 | 0 | 4 | 0.0 | 0 | 1 | 0 | 0 | 0 | 0 |

CB 36-Kareem Orr (5-11, 195, 1st Year, Chattanooga) - The Chattanooga native entered the NFL in 2019 as a rookie free agent. He appeared in two games during his rookie season.

| | GP | GS | Tackle | Sack | TFL | QBP | Int | PD | FF | FR |
|--------|----|----|--------|------|-----|-----|-----|----|----|----|
| 2020 | 4 | 0 | 5 | 0.0 | 0 | 0 | 0 | 0 | 0 | 0 |
| Career | 6 | 0 | 14 | 0.0 | 0 | 0 | 0 | 0 | 0 | 0 |

23-Tye Smith (6-0, 195, 5th Year, Towson) - A fifth-round pick by the Seahawks in 2015, he joined the Titans in 2017. In 2019, he appeared in nine games and set career highs with three starts, 24 tackles and two forced fumbles. He added four stops on special teams.

| | GP | GS | Tackle | Sack | QBP | TFL | Int | PD | FF | FR | |
|--------|----|----|--------|------|-----|-----|-----|----|----|----|--|
| 2020 | 9 | 2 | 12 | 0.0 | 0 | 1 | 0 | 1 | 0 | 0 | |
| Career | 37 | 6 | 47 | 0.0 | 0 | 1 | 1 | 2 | 2 | 0 | |

DT 93-Teair Tart (6-2, 304, Rookie, Florida International) - The undrafted rookie played two seasons at Florida International, where he totaled six sacks and 19 tackles for loss. He began his collegiate career at ASA (N.Y.) College and then Ellsworth (Iowa) Community College.

| GP | GS | Tackle | Sack | QBP | TFL | Int | PD | FF | FR | |
|--------------|----|--------|------|-----|-----|-----|----|----|----|--|
| '20/Career 5 | 0 | 2 | 0.0 | 2 | 0 | 0 | 1 | 0 | 0 | |

the J cons

LAST WEEK VS. THE JAGUARS

Week 14: Titans 31, Jaguars 10 Sunday, Dec. 13, 2020 • 1:00 p.m. ET • TIAA Bank Stadium



In Week 14 of the 2020 season, the Titans traveled to Jacksonville and defeated the Jaguars by score of 31-10. Tennessee improved to 9-4 on the season and secured it's fifth consecutive winning season.

On Jacksonville's opening possession, the Jaguars drove into Tennessee territory but were forced to settle for a field goal attempt. However, DL DaQuan Jones blocked Jaguars K Aldrick Rosas' kick to keep the game scoreless. On the opening Titans possession, Tennessee constructed a quick three-play scoring drive that saw QB Ryan Tannehill throw a 37-yard touchdown pass to WR A.J. Brown on a flea-flicker. The Titans took an early 7-0 lead.

In the second quarter, Tannehill threw a five-yard pass to WR **Corey Davis**, but Jaguars DL **Dawuane Smoot** forced a fumble which was recovered by Jaguars DT **Doug Costin**. Jacksonville took possession at the Tennessee 40-yard line but were held to a field goal again as Rosas successfully kicked a 53-yarder to make it a 7-3 game.

The Titans increased the lead on the ensuing possession. RB **Derrick Henry** accounted for all 75 yards of the scoring drive, including a 36-yard touchdown run to put Tennessee ahead, 14-3 with under a minute left in the first half. After quickly forcing Jacksonville to punt, the Titans regained possession at their own 37-yard line with nine seconds remaining until halftime. Tannehill quickly threw a 19-yard pass to Davis, followed by a nine-yard ball to TE **Jonnu Smith** to put Tennessee in field goal range. K **Stephen Gostkowski** successfully made a 53-yard field goal to give the Titans a 17-3 advantage heading into halftime.

Tennessee opened up the second half with two consecutive touchdowns. The first score came on a five-play drive that saw Henry break free for a 47-yard gain to the Jaguars' five-yard line. Tannehill quickly connected with TE Geoff Swaim for a five-yard touchdown to make it 24-3. After CB Malcolm Butler intercepted Glennon on the ensuing Jacksonville possession, Tennessee took over at the Jaguars' 48-yard line and constructed a six-play scoring drive. Brown contributed a 17-yard catch and Swaim added a 16-yard reception to move the chains, as Henry ultimately ran in a one-yard score for a 31-3 lead.

Jaguars QB **Gardner Minshew II** entered the game at quarterback on Jacksonville's ensuing possession and guided his team on a 10-play scoring drive that was capped by a five-yard touchdown pass to Jaguars WR **Keelan Cole Sr.**, 31-10.

Ultimately, Tennessee was able to preserve a 21-point lead and won on the road in Jacksonville by a final score of 31-10.

| SCORING | | | | | |
|--------------|---|----|----|---|-------|
| <u> </u> | 1 | 2 | 3 | 4 | Final |
| Tennessee | 7 | 10 | 14 | 0 | 31 |
| Jacksonville | 0 | 3 | 7 | 0 | 10 |

| TEAM | SCORING PLAY | TIME |
|---------|---|----------|
| Titans | A.Brown 37 yd. pass from R.Tannehill (S.Gostkowski kick | ()1-7:56 |
| Jaguars | A.Rosas 53 yd. Field Goal | 2-3:27 |
| Titans | D.Henry 36 yd. run (S.Gostkowski kick) | 2-0:44 |
| Titans | S.Gostkowski 53 yd. Field Goal | 2-0:00 |
| Titans | G.Swaim 5 yd. pass from R.Tannehill (S.Gostkowski kick | 3-12:24 |
| Titans | D.Henry 1 yd. run (S.Gostkowski kick) | 3-8:48 |
| Jaguars | K.Cole Sr. 5 yd. pass from G.Minshew II (A.Rosas kick) | 3-2:59 |

Missed FGs: A. Rosas 53B Attendance: 15.896

Time of Game: 3:02

Weather: 69°, Partly Cloudy, wind N 2 mph

Referee: Adrian Hill

CLICK TO WATCH HIGHLIGHTS



TEAM STATISTICS

| | Titans | Jaguars |
|----------------------------|----------|----------|
| TOTAL FIRST DOWNS | 25 | 20 |
| THIRD DOWN EFFICIENCY | 3-9-33% | 5-14-36% |
| FOURTH DOWN EFFICIENCY | 1-2-50% | 1-3-33% |
| TOTAL NET YARDS | 454 | 354 |
| Plays - Avg. | 65-7.0 | 69-5.1 |
| NET YARDS RUSHING | 249 | 91 |
| Rushes - Avg. | 40-6.2 | 15-6.1 |
| NET YARDS PASSING | 205 | 263 |
| Sacks - Yards Lost | 1-7 | 0-0 |
| PASS ATT-COMP-INT | 24-19-0 | 54-31-1 |
| PUNTS - Avg. | 4-41.3 | 4-49.8 |
| Net Punting Average | 41.3 | 41.5 |
| PUNT RETURNS - Yards | 2-13 | 0-0 |
| KICKOFF RETURNS - Yards | 0-0 | 1-16 |
| INTERCEPTIONS - Yards | 1-11 | 0-0 |
| PENALTIES Number and Yards | 7-78 | 10-80 |
| FUMBLES - Lost | 1-1 | 0-0 |
| TOUCHDOWNS | 4 | 1 |
| EXTRA POINTS Made-Attempts | 4-4 | 1-1 |
| FIELD GOALS Made-Attempts | 1-1 | 1-2 |
| RED ZONE EFFICIENCY | 2-3-67% | 1-3-33% |
| GOAL TO GO EFFICIENCY | 2-2-100% | 1-1-100% |
| SAFETIES | 0 | 0 |
| GIVEAWAYS | 1 | 1 |
| TAKEAWAYS | 1 | 1 |
| TIME OF POSSESSION | 31:43 | 28:17 |
| | | |

| TI | TAN | IS S | STARTERS | | | | JAG | UAF | RS STARTERS | | | |
|----|-----|------|---------------|------|------|--------------|-----|-----|----------------|------|-----|----------------|
| OI | FFE | NS | E | DEFE | ENSE | | OFF | ENS | E | DEFE | NSE | |
| W | R 8 | 34 | C.Davis | DE | 94 | J.Crawford | WR | 17 | D.Chark Jr. | DL | 94 | D.Smoot |
| TE | E 8 | 31 | J.Smith | NT | 90 | D.Jones | LT | 74 | C.Robinson | NT | 99 | D.Ekuale |
| LT | - 7 | 2 | D.Quessenberr | yDT | 98 | J.Simmons | LG | 78 | B.Bartch | DT | 58 | D.Costin |
| LC | 3 7 | 6 | R.Saffold III | OLB | 59 | T. Skipper | С | 69 | T.Shatley | DE | 96 | A.Gotsis |
| С | 6 | 0 | B.Jones | ILB | 54 | R.Evans | RG | 60 | A.Cann | WLB | 44 | M.Jack |
| R | G 6 | 4 | N.Davis | ILB | 51 | D.Long Jr. | RT | 75 | J.Taylor | MLB | 47 | J.Schobert |
| R | Γ 7 | 1 | D.Kelly | OLB | 58 | H.Landry III | TE | 80 | J.O'Shaughness | /CB | 35 | S.Jones IV |
| TE | E 8 | 37 | G.Swaim | FS | 31 | K.Byard | QB | 2 | M.Glennon | FS | 26 | J.Wilson |
| W | R 1 | 1 | A.Brown | CB | 21 | M.Butler | RB | 30 | J.Robinson | SS | 29 | J.Jones |
| QI | B 1 | 7 | R.Tannehill | S | 37 | A.Hooker | TE | 88 | T.Eifert | LCB | 37 | T.Herndon |
| RE | 3 2 | 22 | D.Henry | DB | 23 | T.Smith | WR | 10 | L.Shenault Jr | .LB | 43 | J.Giles-Harris |

Rushing

J.Robinson

| IIIAN | SINI | וועוט | DUP | IL S | IAIIS | HIC | S | |
|---------------|------|-------|------|------|-------|-----|-----|-------|
| Rushing | | Att | Y | ds | Avg | | Lg | TD |
| D.Henry | | 26 | 2 | 15 | 8.3 | | 47 | 2 |
| L.Woodside | | 1 | | 18 | 18.0 | | 18 | 0 |
| J.McNichols | | 11 | | 9 | 0.8 | | 6 | 0 |
| A.Hooker | | 1 | | 4 | 4.0 | | 4 | 0 |
| J.Smith | | 1 | | 3 | 3.0 | | 3 | 0 |
| Total | | 40 | 2 | 49 | 6.2 | | 47 | 2 |
| Passing | Att | Cm | ıp ' | Yds | TD | Lg | IN | Rt |
| R.Tannehill | 24 | 1 | 19 | 212 | 2 | 37 | 0 ′ | 131.3 |
| Total | 24 | 1 | 19 | 212 | 2 | 37 | 0 | 131.3 |
| Receiving | | No | Y | ds | Avg | | Lg | TD |
| A.Brown | | 7 | 1 | 12 | 16.0 | | 37 | 1 |
| G.Swaim | | 3 | ; | 34 | 11.3 | | 16 | 1 |
| C.Davis | | 3 | ; | 34 | 11.3 | | 19 | 0 |
| J.Smith | | 2 | : | 20 | 10.0 | | 11 | 0 |
| D.Henry | | 2 | | 7 | 3.5 | | 6 | 0 |
| A.Firkser | | 1 | | 5 | 5.0 | | 5 | 0 |
| J.McNichols | | 1 | | 0 | 0.0 | | 0 | 0 |
| Total | | 19 | 2 | 12 | 11.2 | | 37 | 2 |
| Interceptions | | No | Y | ds | Avg | | Lg | TD |
| M. Butler | | 1 | | 11 | 11.0 | | 11 | 0 |
| Total | | 1 | | 11 | 11.0 | | 11 | 0 |
| | | | | | | | | |

TITANS INDIVIDUAL STATISTICS

Sacks: None FF: None FR: None

Leading Tacklers (Press Box Totals)
K. Byard 11-8-3; R. Evans 8-6-2; A. Hooker 7-5-2

| JAGUARS | INDIVIDUAL | STATISTICS |
|---------|------------|------------|
| | | |

12

Yds

67

Avg

5.6

0

| G.Minsnew II | | 2 | 22 | 11.0 | | 13 | U |
|----------------|-----|-----|-------|------|----|----|------|
| L.Shenault Jr. | | 1 | 2 | 2.0 | | 2 | 0 |
| Total | | 15 | 91 | 6.1 | | 47 | 0 |
| | | | | | | | |
| Passing | Att | Cmp | Yds | TD | Lg | IN | Rt |
| G.Minshew II | 31 | 18 | 3 178 | 1 | 27 | 0 | 85.1 |
| M.Glennon | 23 | 13 | 85 | 0 | 22 | 1 | 46.5 |
| Total | 54 | 31 | 263 | 1 | 27 | 1 | 68.7 |
| | | | | | | | |
| Receiving | | No | Yds | Avg | | Lg | TD |
| K.Cole Sr. | | 7 | 67 | 9.6 | | 22 | 1 |
| L.Shenault Jr. | | 6 | 49 | 8.2 | | 22 | 0 |
| D.Ozigbo | | 4 | 30 | 7.5 | | 12 | 0 |
| J.Robinson | | 4 | 16 | 4.0 | | 9 | 0 |
| C.Johnson | | 2 | 33 | 16.5 | | 27 | 0 |
| T.Eifert | | 2 | 22 | 11.0 | | 18 | 0 |
| D.Chark Jr. | | 2 | 16 | 8.0 | | 11 | 0 |
| J.O'Shaughne | ssy | 2 | 14 | 7.0 | | 10 | 0 |
| D.Ogunbowale | 9 | 1 | 12 | 12.0 | | 12 | 0 |
| E.Saubert | | 1 | 4 | 4.0 | | 4 | 0 |
| Total | | 31 | 263 | 8.5 | | 27 | 1 |
| | | | | | | | |
| Interceptions | | No | Yds | Avg | | Lg | TD |

Leading Tacklers (Press Box Totals)

M. Jack 10-7-3; T. Herndon 9-7-2; J. Schobert 8-5-3

Sacks: J. Giles-Harris 1 FF: D. Smoot 1 FR: D. Costin 1

NOTES FROM LAST WEEK'S GAME

TEAM NOTES

- With their win at Jacksonville, the Titans improved their record to 9-4 and secured a <u>winning record for the fifth consecutive season</u>—every year since **Jon Robinson** was hired as general manager in 2016. The team's five consecutive winning seasons make up the second-longest such streak in franchise history, trailing only the Oilers' seven straight years above .500 from 1987 through 1993.
- The win kept the Titans in the lead for the AFC South title, as they hold the tiebreaker with the Indianapolis Colts, who also are 9-4. The Titans and Colts split their regular season series, but the Titans hold an edge based on their 4-1 division record. They are also 7-4 in conference games.
- The Titans improved to 5-1 in road contests in 2020.
- The Titans have earned three consecutive wins against the Jaguars and wins in seven of the last eight matchups.
- When offensive lineman **Marshall Newhouse** took the field against the Jaguars, he became the <u>71st member of the Titans to appear in a game in 2020</u>. Since the 1993 campaign, that is the club's highest number of total participants, topping the 70 players who saw playing time in 2014
- The Titans' 21-point margin of victory was their second-highest of the season behind the 26-point differential against the Buffalo Bills on Oct. 13, 2020.
- With 454 total yards and 31 total points, the Titans recorded their fourth consecutive game with at least 400 yards of offense and at least 30 points. It is the first time in franchise history that the team has accomplished the feat, beating the top two previous stretches of three such games in 1961 (Dec. 3-17) and from 1990 to 1991 (Dec. 30, 1990 to Sept. 8, 1991).
- The Titans' 454 yards on offense gave them <u>four consecutive games</u> <u>with at least 400 total net yards</u>. That ties for the second-longest streak in franchise history and the longest since a six-game streak from Dec. 3, 1961 to Sept. 23, 1962.
- The Titans registered their fourth consecutive game with at least 30 points. They have two-such streaks in 2020, having posted four 30-point games from Sept. 20 to Oct. 18. The team's eight 30-point games in 2020 tied for the third-highest total in franchise history. The only seasons in which they had as many were 1961 (nine) and 2003 (eight).
- The Titans scored a <u>touchdown on their opening possession for the fourth time in five weeks</u>. It was their sixth opening-drive touchdown of the season and their seventh opening-drive score (one field goal).
- With 249 team rushing yards on 40 attempts (6.2 avg.), the Titans logged their fourth game of the season with at least 200 rushing yards as a team. They are tied with the Cleveland Browns for the most such games in 2020.
- With A.J. Brown's 112 receiving yards at Jacksonville, the Titans have nine individual 100-yard receiving performances in 2020, the most in the NFL through the early afternoon games of Dec. 13.
- After tallying 25 first downs against the Jaguars, the Titans have a current streak of five consecutive games with at least 25 total first downs, which is the longest current streak in the NFL. Going back to the beginning of the 1991 campaign, it is the first time the Titans/Oilers have had more than three consecutive games with 25-plus first downs. Since 1991, the franchise's only other streak of three games with 25 or more first downs was Nov. 7-21, 1993.
- The Titans defense allowed three points, 96 total yards and five first downs in the first half. The Jaguars' <u>yardage was the lowest amount allowed by the Titans defense in the first half in 2020</u>, while the Jaguars' point and first-down totals were the second-lowest in the first half through 13 games.
- The <u>10 total points allowed</u> by the Titans at Jacksonville were the lowest by a Titans opponent in 2020.



WR A.J. BROWN

- Totaled seven receptions for 112 yards and one touchdown. It was his third 100-yard receiving game of 2020 and the eighth 100-yard game of his two-year career.
- Reached <u>100 career receptions</u> on a 13-yard reception in the second quarter.
- With a 37-yard touchdown reception in the first quarter, he notched his ninth touchdown catch of 2020 to eclipse his rookie total (eight) from 2019. He is the first Titans player with nine touchdown receptions in a season since Rishard Matthews reached the number in 2016.

CB MALCOLM BUTLER

Recorded his third interception of the season and the 16th interception of his career, picking off a Mike Glennon pass in the third quarter. It marks the third season of his career with at least three interceptions. He totaled three tackles and two passes defensed in the contest.

S KEVIN BYARD

Led the defense with 11 total tackles.

K STEPHEN GOSTKOWSKI

- Delivered a <u>53-yard field goal</u> as time expired in the first half. He also made all four of his extra point attempts.
- Improved his season totals to seven successful field goals in eight attempts from 50 yards and beyond in 2020. His previous career high the most field goals in a season of 50-plus yards was five in 2013 with the New England Patriots.
- Owns a current streak of <u>four consecutive games without missing a</u> <u>field goal or an extra point</u>.

RB DERRICK HENRY

- Totaled 26 rushing attempts for 215 yards and a pair of touchdowns, logging his fourth career game with at least 200 rushing yards and two touchdowns. He became the NFL's first player to record four such performances, breaking Jim Brown's NFL record of three games that was later matched by Barry Sanders and LaDainian Tomlinson.
- With <u>four career 200-yard rushing games</u>, Henry is tied with <u>Jim Brown</u>, <u>Earl Campbell</u>, <u>Barry Sanders</u> and <u>LaDainian Tomlinson</u> for fourth place in NFL history. Only <u>Adrian Peterson</u> (six), <u>O.J. Simpson</u> (six) and <u>Tiki Barber</u> (five) have had more 200-yard rushing

NOTES FROM LAST WEEK'S GAME



performances than Henry.

- Became the third player in NFL history with <u>four 200-yard rushing</u> games in his first five seasons. Only Earl Campbell and LaDainian Tomlinson have previously accomplished the feat.
- Became the NFL's fifth player to rush for at least 175 and two touchdowns three times in a season, joining Baltimore's Jamal Lewis (2003), the New York Giants' Joe Morris (1986), San Diego's LaDainian Tomlinson (2006) and Miami's Ricky Williams (2002).
- His 215 rushing yards ranked fifth in franchise history for a single game and were the second-most in his career. His only game with more rushing yards was his franchise-record-setting 238-yard performance against Jacksonville on Dec. 6, 2018. He now owns four of the top seven rushing performances in franchise history.
- Registered his <u>ninth consecutive road game with at least 100 rushing yards</u>, passing **Chris Johnson** (eight games from 2009-10) for the second-longest such streak in NFL history. Only Pro Football Hall of Famer **Barry Sanders** (10 games from 1996-97) has a longer streak.
- With two touchdown runs against the Jaguars, which went for 36 yards and one yard, he improved his season total to 14 rushing touchdowns, the second-highest number of his career (16 in 2019). In the process, he recorded his 51st and 52nd career rushing touchdowns, passing Chris Johnson (50) for third place on the franchise's all-time rushing touchdowns list. He sits behind only Earl Campbell (73) and Eddie George (64) in team annals.
- Leads the NFL with <u>1,532 rushing yards in 2020</u>, which is eight yards from the league-leading and career-high 1,540 rushing yards he generated in 2019. He has authored two of the six seasons in franchise history in which a player has rushed for at least 1,500 yards.
- Accounted for <u>five rushing attempts for 75 yards and one touchdown on a single drive</u> in the second quarter. He took a handoff on all five of the plays on the possession, which included a 22-yard carry and a 36-yard touchdown to cap the series.
- ➤ Had 15 rushing attempts for 122 yards and one touchdown in the first half alone. It marked his fourth career game and his second game of 2020 (Nov. 29 at Indianapolis) with at least 100 yards in the first half.
- Recorded a 47-yard rushing attempt in the third quarter to set up a Titans touchdown on the next play. It was his <u>ninth career rushing</u> <u>attempt of at least 47 yards</u> and his second of 2020.

DB AMANI HOOKER

Recorded his second career start at safety and also recorded his first career rushing attempt, gaining four yards and a first down on a fake punt in the first quarter. He ranked third on the team with seven tackles, including a tackle for loss.

DL DaQUAN JONES

Credited with a <u>blocked field goal</u> on **Aldrick Rosas**' 53-yard field goal attempt in the first quarter. It was Jones' first career blocked kick and the team's first blocked field goal since Dec. 1, 2019 at Indianapolis.

TE GEOFF SWAIM

- Totaled three receptions for 34 yards, including a <u>five-yard touchdown catch</u> in the third quarter. It was his second career touchdown and his first as a member of the Titans.
- Added a <u>16-yard reception to get the ball to Jacksonville's one-yard line</u> in the third quarter. It set up a touchdown on the next play.

QB RYAN TANNEHILL

- Completed 19 of 24 passes for 212 yards and two touchdowns without throwing an interception. His <u>131.2 passer rating was the sixth-highest</u> <u>mark of his career</u> in a qualifying game (minimum 20 attempts).
- Recorded his 10th consecutive game with at least one touchdown pass. He completed a 37-yard touchdown pass to A.J. Brown in the first quarter and a five-yard touchdown pass to Geoff Swaim in the third quarter.
- Registered his 19th performance in two seasons with the Titans in which he has had at least two touchdown passes. He has 10 multi-touchdown games in 2020, which tied for the third-highest total in the NFL through the afternoon games of Dec. 13.
- Improved his season total to <u>28 touchdown passes</u>, <u>which ranks third in franchise history and is the best in the team's "Titans era" (since 1999)</u>. Only **George Blanda** (36 in 1961) and **Warren Moon** (33 in 1990) have thrown more touchdown passes in a season for the franchise. Tannehill also set a career high for touchdown passes in a season, surpassing the 27 he threw in 2014 with the Miami Dolphins.
- ➤ Tied the franchise record he established last season (Nov. 10–Dec. 8, 2019) with <u>four consecutive starts with a 100.0 or better passer rating</u>. Additionally, his ninth start of the season in which he posted a triple-digit passer rating broke his own franchise record of eight such performances in 2019.
- On his first pass of the game, a 13-yard completion to tight end Geoff Swaim, he passed the 3,000-yard passing mark for the fifth time in his career and for the first time since 2015.





SELECT TITANS POSTGAME QUOTES

SUNDAY, DEC. 13, 2020

HEAD COACH MIKE VRABEL

(on if this is a workman-like bounce-back win for his team)

We didn't start the game in Cleveland particularly well and we talked all week just trying to recreate that sense of urgency in the second half, the belief we were going to win the football game, but we didn't and came up short. I felt like our team, to their credit, came back week of practice. Played the game exactly how we wanted to. (There) was a lot of great individual efforts and we were really just able to close it out there in the way that we

(on if there are lessons to be learned from this win)

Every time we come to work there is something to be learned from practice or game. Whether you win or lose, there is a lot to be learned from about where you execute the keys and do a good job. There are certain things in situations that we do and taking advantage of things they did, mistakes that we can clean up or fix. We will do that after a win and a loss.

(on how important is was to keep composure when the Titans were up only 7-3)

I think our team really settled down there. We went for it in the red zone and I thought we could catch them. To their credit, they made a really nice play and that falls on me and the ability not to get it. Defensively we came back and got stops. On the punt team, Amani (Hooker) did a great job executing the fake. Complementary football, getting the stop there at the end of the half, throwing our two passes and using our timeout. We got a grounding. All those things add up in helping you win football games. Coming out in the second half and doubling them up in the manner which we did.

(on the importance of the points in the second half and the later clock management at half)

Roby (Derick Roberson) I think forced the intentional grounding. Wanted to take the penalty, had the opportunity to decline the 10-second runoff that would come with it to give us 19 seconds. They hit a great punt. But then Corey (Davis) and Ryan (Tannehill) hooked up and Corey got out of bounds. We felt like we were right where we needed to be with five seconds, in a down, down, timeout situation. Got inside and got down on the ground and called timeout, then Stephen (Gostkowski) being able to execute it then come out in the second half and score. Those are tough to overcome. They chose to take the ball to start the game and converted a few third downs, but we got a stop and blocked a kick.

(on keeping the team motivated week-to-week)

I am not the best person for keeping things loose. But I think they come to work with an attitude to work and they understand it's a grind in this league to sustain. Each and every week we find out who is healthy, guys take advantage of their opportunities. I'm proud of Tye Smith and what he was able to do. We played a lot of guys in this football game and there were other guys who took advantage of their opportunity. The way we handle our meetings in the bubble now, the environment which we are working under, I'm proud of our guys the way they can come in each and every day to learn and prepare.

(on running back Derrick Henry asking to stay in and managing his workload)

The conversation with Derrick (Henry) and I went really well. 'I will do whatever for the team,' and that is what he will always do. There were others who brought it to my attention that he was close to 200 yards. I gave him one opportunity. He took advantage of it. He is about the team and cares about the team. He puts himself in a position each and every week to be ready to go, to carry this team, and we are thankful. I think you try to get a feel and look at possessions. We gave up the one score there early. We got some other stops, defensively, and I felt like that three-score game that we could get some guys some other work."

(on cornerback Malcolm Butler's play)

I don't think it has been perfect the entire year. I think Malcolm (Butler) has had some ups and downs that he would admit to, but he was focused, and he really bounced back well. He stays focused, he kept his eyes on his guy, he challenged, played by the rules, he found the ball on the deep ball and was able stay on top of the post and make a play when they threw it down there on him.

(on if he wanted be aggressive in playcalling today or if the defense allowed that to happen)

I think that's how we want to play the game. I think when you ask the players to come out and be ready to go, to play fast and aggressive, finish fast, finish strong, it kind of has to reflect that. We are trying not to be reckless. We got a favorable look on the punt team. Flea-flicker, two guys made a play. A.J. (Brown) made a play with plenty of protection because they were in man coverage. It's just two guys making a play.

(on how much Malcolm Butler did to help set the tone for the secondary)

I think it takes them off the rhythm a little bit when you can disrupt some passes and get them into some third-and-longer situations. That may change each and every week. They tried Tye (Smith) down there on a double move, we had pressure on, Tye (Smith) started square and on top and it was a big stop. Those were nice to see down there to get some stops in the red zone when they were gaining some yards in the extended twominute drill.

(on if today was the most complete effort of the season)

That's for you to decide. I really like how we came out and tried to execute some of the keys (to the game). I thought we would get some more funky formations in special teams with some reverses that we didn't get, but I thought we were ready for them. We got into drives offensively. Defensively, we did a nice job on third down to eliminate next plays for the most part had a run that was unfortunate and a couple of passes.

(on the ninth win of the season and the team's fifth straight winning

I think it just says we have nine wins and we have a long way to go. We're going to have to go back to work and try to get our 10th win and keep moving from there.

(on the blocked field goal and how important it was to get off the field with no points there)

Huge. The field was slippery, it was soft. We probably got some push and he slipped and kicked it low and we got a hand on it. Anytime you can force them to kick field goals and they miss them, or we block them, those are good things for us.

(on if it was his intention to get wide receiver A.J. Brown involved early after his performance last week)

He fumbled the ball twice. I mean, you come back and take care of the football. The quarterback has the ability to throw it to whomever he wants. The only thing he can control is if he can get open, and the quarterback picks and choses who he throws to. On that particular play he felt like everybody was singled up and he felt like A.J. (Brown) could go up and make a play, which he did. There was protection that was great. We got into some plays early and we just wanted to get that first, first down. Just happened to throw it there but Derrick (Henry) obviously is going to be a large part of what we're going to do going forward.





SELECT TITANS POSTGAME QUOTES

(on if he can appreciate when Derrick Henry is having a big performance or if he is caught up in the game)

I appreciate his attitude. I appreciate his leadership and his willingness to do what is best for the team. He cares a lot about everybody, coaches and players. He wants to try to please everybody. He puts himself in a position each and every week to be ready to carry that load. I couldn't be happier for anybody's success.

(on what needs to be done for the team to continue finishing games like it did today)

Every week is a different week. Every week is a new opponent and that is what makes this league great. It's competitive. It's just a challenge each and every week. Detroit is going to have really good plays and schemes that we will have to prepare for. You can really never take a lull. You can really never step back and feel like you have arrived. Nine games will not have won us anything in this league, so it will be important to get healthy and get back to it.

QUARTERBACK RYAN TANNEHILL

(on the offensive efficiency scoring 17 consecutive points)

It was big. I think we had been moving the ball, but we weren't finishing. We scored the first touchdown and then we moved the ball and weren't finishing. We had the turnover, we had a drive (where) we marched down the field and then didn't convert, so we needed to score. We needed to finish the drive and we were able to do that. Some guys made some big plays. Obviously, Derrick (Henry) running the football, A.J. (Brown) in the pass game. (We) just really put full drives together and we were able to score.

(on the aggressive play calling by Head Coach Mike Vrabel)

It was awesome. I had no idea the fake punt was coming up. I was over on the sideline and I looked on the scoreboard and saw – I think it was (Amani) Hooker running the ball. So, pretty cool to see that work. On fourth down, as soon as we got within short-yardage there, I think CD (Corey Davis) caught a slant and got into I think fourth-and-two. I look over at the sideline and was trying to convince (Mike) Vrabel to go for it. He was already saying we were going. I love the aggressiveness. I love the mentality to attack. I think we like playing that way as an offense, and when Coach Vrabel makes those type of calls, it definitely gives us a lot of juice.

(on when the trickery of a fake play isn't even needed)

It was huge. They end up playing man there. They keep disciplined eyes on their guys, so the fake didn't do a whole lot like you said. But you have a guy like A.J. (Brown), tight coverage, he got his hips in front of his guy. I was able to just put it up and he made a heck of a catch there holding off the defender and then bringing it in in the end zone.

(on the mentality to keep the team atop the division the rest of the season)

We have to keep building. We have to keep progressing, take advantage of every week. Obviously, (it's) getting here late in the season, we need to be playing our best football here in the end of the season. It's going to be our challenge to go out and prepare next week to beat Detroit, find a way to finish next week 1-0. Once we do that, we'll head to the next one.

(on keeping his composure after leaving points on the field)

We weren't finishing. We moved the ball, like I said, marched it down the field and then weren't able to convert inside the red zone. Then we had a turnover there on the fumble. We were moving the ball, we just weren't playing clean enough in order to finish drives in the end zone. We just kind of stuck with it, kept going. We were able to execute there at the end of the half, had a huge stop there by the defense backing them up, and then two plays getting in field goal range and then Stephen (Gostkowski) obviously with the kick. That was a huge play for us in order to come into half(time) getting that last few points.

(on seeing running back Derrick Henry put up big numbers every week)

I think we realize what Derrick (Henry) brings to the table each and every game. He plays hard, he plays physical. When I turn around and I can see a crease, a four-foot-wide crease in the D-line, I know that's going to be good for the Titans. Once Derrick gets going and he's clean through the D-line, obviously he's explosive and tough to bring down in the open field. The

more we can see that happen, the better off it's going to be.

(on having threats in both the running and passing game)

It's huge. Like you said, we have weapons all over. You mentioned Corey (Davis), A.J. (Brown), Derrick (Henry), Jonnu (Smith), Firk (Anthony Firkser) has been big for us, Geoff (Swaim) was big today. We've had a bunch of guys all over the offense step up and make plays consistently for us so teams can't really key in on one thing. If they want to throw the kitchen sink at stopping Derrick (Henry), then we have guys on the outside that can make plays. If they want to sit back and try to cover, then obviously Derrick can make them pay on the inside. Having that combination of guys across the offense is key for us.

Page 18 of 117

(on having tight end Geoff Swaim as another offensive threat)

I have a lot of confidence in (Geoff) Swaim. Ever since he came in late in training camp, you see his route running craft, his ability. He has a great feel for things on getting himself open, nuances within the route to get himself open. I have a ton of confidence in Geoff and obviously it showed off today.

(on building on the nine wins already this season)

It's a good thing, right? Obviously, you want to win as many games as fast as you can. Nine wins is good but that's nowhere near where we want to be. Need to keep progressing, need to keep taking advantage of opportunities, find a way to get better here late in the season, and play our best football.

(on being in the top tier of quarterbacks in the league and missing the Florida weather)

I do miss the Florida weather. I miss the water but there'll be time for that in the offseason. As far as quarterbacks, I just try to go out and play the best football I can each and every week. The guys around me are playing really good. Have a lot of fun being able to go throw the football with these guys and watch them work, so I'm going to continue just trying to do that.

(on having an efficient offense going into the last part of the season)

We've done some good things. I think we're heading in the right direction. We want to play clean and play our best football here late in December. I know we had some penalties today that really hurt us. We'll have to go back and look at those and see how we can fix that, but I feel like if we clean those things up then we would've scored a lot more points. So, we're heading in the right direction. We're doing some good things. We need to keep progressing and playing our best football in December.

(on the defense being able to get off the field)

Defense played huge. They gave up three, but that was really on the offense because we fumbled the ball right there in field goal range. They didn't really give up any yards and they just kicked it. Really defense pitched a shutout in the first half, so when the defense plays like that, it gives us a lot of confidence as an offense, as a team, to go out and win the game.

(On Derrick Henry setting records and potentially having a 2,000-yard season)

It's cool. I love playing with Derrick (Henry). I love watching him work. When you see him break into the open field and all that space and DBs trying to bring him down in the open field, I think that gets not only me excited but the whole team. He's had a great career so far. He's done some great things. I think he's already set a bunch of records and hopefully he can keep doing that.

RUNNING BACK DERRICK HENRY

(on if he heard his teammates lobby Head Coach Mike Vrabel to put him in the game to reach 200 yards and what does that mean to him)

I love my teammates. I appreciate those guys every day for what they do. The unselfishness that they have for me – I'm truly blessed to have teammates and the team that I have. Coach Vrabel was just trying to look out for me and take extra shots. My body feels good. I just love my teammates.

(on if he was able to have a lot of people from his hometown at the game)

It's a different time now, but my family was here. I could see a good bit of Titans fans. It's always good to come back home and play a division opponent. They know us, we know them, so it's always going to be a game against them. Their record, it is what it is, but I feel like they always play



hard. I had a good game, but those guys always play to the whistle. It's always fun coming back home and being able to play in front of my family.

(on if he can feel a buildup to a long run)

I think those guys get momentum moving guys off the ball, pushing forward, and I just had to go out there and get north and south and move the pile forward, fall forward and get yards so we could move down the field. I told those guys while the game was going on and we were out that I appreciate all of them - receivers, tight ends, fullback, O-Line - like I said, the unselfishness for them to have that excitement about the way the game is going for me, I always appreciate that. It doesn't come around too often, to have teammates like that. I love my teammates, and I'm happy we were able to go out there and have a good game as a team.

(on how key was it for the defense to make quick stops early in the

Defense did a great job. I think they played lights out. We stalled a couple times and definitely would've liked to finish better, but like I said the defense held it down, so we were able to leave out here with a win. That's the most important thing - leaving here with a W, and I'm glad we were able to do that as a team.

(on what it would mean to reach 2,000 yards this season)

If we could go 4-0 these last couple of weeks, I'd be most happy. Like I said earlier this week, I don't care about stats. Last week I was really pissed off about the way I played, thought I played poorly, and I didn't do my job to help my team so I'm still pissed off about last week. I just want to do my job to help my team and do anything I can to help us win. Stats really don't matter. You do what you need to do to help your team win then everything else takes care of itself. Really focusing on playing good team football and helping us win games.

(on if he's fully aware of how much the offense relies upon him and does that make it tougher to be successful)

Not at all. I pride myself on being a leader. I pride myself on being one of the guys that's able to help this team, able to help the offense by how I play in all aspects of the game when I'm in there to get opportunities. That comes with it, and I accept it and I love it. Sometimes this game will give you adversity, like I said, I don't mean to talk about last week, but last week was a hit in the face, and I need to step up and be a better leader, play better. Whatever I've got to do to help this team win, that's what I'm going to do.

TACKLE DENNIS KELLY

(on the performance of running back Derrick Henry)

Yeah, obviously we pride ourselves on being able to run the ball and wear people down. Derrick (Henry) is a special player and always runs hard and plays the way we like to run our offense, which is to wear people down. So, it's really cool to be a part of what he's doing.

(on getting an invitation to be seated at the end of the game)

Yeah, that's always kind of a cool feeling knowing that you're in a position where it should be a win and all the guys get to play. Obviously, I was sort of in that waiting position in the beginning of my career, so I always appreciated when I got a chance to go in even if it's late in the game. It's cool to be on the other side of it now too.

(on how critical the stretch at the end of the second quarter and beginning of the third quarter was)

Yeah, it was huge. We talk a lot about situational awareness and situational football and I think everyone on the offense and the whole team are very aware of the opportunity that we have to double up, so it was a really good showing by everyone in all three phases to play together and play complementary football and take advantage of the opportunity.

(on reaching nine wins for the fifth season in a row and how important it is to build on that)

Yeah, it's great. We've been consistent in winning but obviously the theme of this year is that we had a great end of the year last year, but it wasn't enough. So, it's just taking the next step and being able to build on it and put ourselves in the best position to play deep into the playoffs.

WIDE RECEIVER A.J. BROWN

(on his one-handed touchdown catch)

I didn't really see anything until I got to the sideline, that I caught the ball with one hand. We dream of catches like that, but we don't try to do that. Well, at least I don't. But he was holding my left hand and I just tried to make a play on the ball.

(on what changed for the Titans as an offensive unit to help carry them through the end of the game)

Just trying to put it together. We're just trying to put it together. During drives, keep the momentum and just put it all together, making plays here and there, keep converting on third downs.

(on how he approached this week to bounce back after a loss)

To be honest, none of us care what people think, what people say. We're not being mean. We really don't like it. It's highs and lows, so you're not going to go out and have 100-plus yards every week. You're going to do whatever, so I just don't care.

(on if he felt he was in store for a big day after his touchdown)

I mean, it definitely gave me the momentum and the confidence, after the catch. We're just trying to make the most of it, every opportunity I get. That's what I am thinking about.

(on what it would mean for him to reach 1,000 yards receiving for the second season)

To be honest, it doesn't really mean anything at this point. We're trying to get wins, we're trying to go to the playoffs. I'm just trying to answer the call when my number gets called to make plays. You get all these stats and stuff, they don't matter. That's my mindset about it.

(on what he's doing physically to hone in on his pass catching)

I'm catching balls every day. That's been since day one, you know. Even when I'm dropping balls, I'm still doing the same routine. I believe in my routine. Stuff happens, you're not going to catch every ball. I'm trying to catch every ball. I'm not going out there to drop. So, each and every opportunity, I'm just trying to make the most of it. (I've) been in my own head a lot, but that's it, I just stopped caring what people think.

(on focusing on the fundamentals first when making a catch)

Most definitely. I go back and watch my drops. I'm ready to run after the catch so that's what happens with most of my drops. Like the one today, I knew the guy was coming out, I knew the guy was breaking on me and I was just trying to catch the ball and then make sure I get the first down, but I have to do the little things. I have to make sure I secure the ball with my eyes first and then I can do everything else after.

(on seeing the offense play well in the run and the pass game)

Complementary football. It's definitely fun when we all hit it. Derrick (Henry)'s doing his thing, offense is doing its thing. It's definitely fun to get a win, period, already.



SELECT TITANS POSTGAME QUOTES

Week 15: Titans vs. Lions

(on wearing a Falcons wide receiver Julio Jones jersey during pregame warmups)

I just wanted to show him a little love today. It wasn't for something big or trying to be seen or anything like that. It was just to show love. He's the best dude in the game. I know I want to be (like him). That's who I'm chasing. I have to remind myself even before the game that's who I'm chasing to be

(on playing similar to his play at the end of last season)

I'm not going to jump the gun about anything too current. It's a tough league week to week. You have to show up every week. (We're) definitely going to try to use this as momentum going into the next week. Keep working every

(on keeping the defense guessing)

We're watching film just like they're watching film. We're watching things that they don't like, and we try to put it in our game, put in our arsenal. So, we're on film just like they're on film, too. It goes both ways.

CORNERBACK MALCOLM BUTLER

(on how important it was to end the first half with five consecutive third-down stops)

Most definitely. Once you can get off the field on third down, it changes the whole game. I know last time we played them they were 10-of-14 against us, and you can't really win a game if you're not getting off the field on third down. We won the last game, but we put more emphasis on getting off the field on third down and it was a big change.

(on what the attitude in the locker room is about being in first place in the AFC South)

Coach (Vrabel) just piggybacked on that second half that we had against Cleveland - that's the team we are. A team that fights, goes out there and plays hard and tries to make limited mistakes. The team that you got from the second half against Cleveland, that's what we hope to present throughout the rest of the season.

(On if a fast start will end up meaningless if they can't finish it off)

It's all about starting fast and finishing strong. That's the motto around here. That's what we've got to do. Ten games is not enough, nine games is not enough in this league, it's so competitive. We've got to keep grinding and keep working hard and believing in the team.

(on how much he enjoys the challenge of moving with a receiver and how he thought he fared against Jaguars wide receiver D.J. Chark Jr.) That's what I do. I like the challenge. I like to take on the best of the best, but whatever Coach (Vrabel) tells me to do, that's what I'm going to do. I know (D.J.) Chark from the past. Great player, great young player, but whatever Coach (Vrabel) tells me to do, that's what I'm going to do.

(on if he felt ready for Jaguars quarterback Mike Glennon to throw his

Most definitely. I kind of had some ups and downs against the Jaguars. I made it my business to come out here and compete and play the best I can, especially after the Cleveland game when we displayed a bad performance. I locked in a lot this week, wrote down a lot of notes, kept reminding myself what I need to go out here and do, what the team needs to do and be a leader and lead by action. It worked out this week.

(on if the Titans can get where they want to go with a productive offense and consistent defense)

Most definitely. You said the key word. We've just got to stay consistent, and we've got to find out who we are. You're going to have ups and downs, but for the most part we've got to find out who we are and stay rising, instead of going up and down like the stock market. We've got to set the tone on that, and we should be good to go, but you can't predict the future.

DEFENSIVE BACK AMANI HOOKER

(on the defense's strong start early in the game)

We just wanted to come out strong and play a full four quarters. Last week we gave up (points in) the first half, but we didn't like how we played, and we came out (better) in the second half. This game we wanted to make sure we played a full four quarters and play as a defense.

(on what changed defensively to allow for improvement this week on third downs)

I think guys were locking in this week. We didn't feel good about last week, so we wanted to come in, lock in and just do your job. If you just do your job, then plays will come your way and that's how defense works for each other. Guys this week just came out and did their thing and did their job.

(on how the communication of the Titans defense was today)

It was good. Obviously, we had some miscues here and there, but I mean, overall, we were just getting lined up and playing fast. We didn't want to have too much time talking, going back and forth with each other. We just wanted to get lined up and just play.

(on if the defensive communication is as simple as getting a call and then passing it along to teammates)

Yeah, definitely. Every play you should be talking to the guy next to you. That way you can help him out, regardless. You might know something that he doesn't know, and he might know something that you don't know, so it's good just to have that conversation quick and precise.

(on at what point he knew safety Kenny Vaccaro would be out)

It was Saturday morning, so I didn't have too much time, just like the Ravens game.

(on if he's gotten used to playing with or without Kenny Vaccaro)

I prepare as a starter. I mean, regardless, it's my job to prepare to play and (to) go in to a lot of positions if my name is called. I know a lot of guys, a lot of people, if their name is called, then they do the exact same thing.

(on what changes preparation-wise for him when he's preparing to play as a dime back and gets moved to safety)

Like I said, not much changes. I just try to prepare as if I'm going to be starting at safety. That way I can help out KB (Kevin Byard) and Kenny (Vaccaro), (that) if they don't see something, I can help them out on the sidelines. I just try to do my best to stay up to speed, try to stay neck-andneck with Kenny and KB during the week about first and second-down stuff, and not just the third-down stuff.

(on how the rest of the defense feeds off the energy of cornerback Malcolm Butler)

Yeah, he brings good energy. He's locked in. Every time he gets the pass breakup he's hyped, and I think that helps us get hyped as well. (When) he's playing well, we play well.



EVP/GENERAL MANAGER JON ROBINSON

Video: Titans GM Jon Robinson on Social Justice

Video: Titans All Access recaps the 2020 NFL Draft

Video: Jon Robinson from the 2020 NFL Scouting

<u>Video: Jaimie Robinson's Work with Diabetes</u> Nonprofit JDRF

JDRF Event a Success, with Help of Titans GM Jon Robinson

Jon Robinson was hired as Titans general manager on Jan. 14, 2016 after spending two years as director of player personnel for the Tampa Bay Buccaneers. Nearly one year later, on Jan. 5, 2017, he was promoted to executive vice president/general manager.

In his first four years on the job, the Titans finished with four consecutive 9-7 seasons. It marked the first time the organization produced at least four consecutive winning seasons since a seven-year run of winning records from 1987–1993. The Titans were one of four NFL teams to accomplish the feat from 2016–2019, joining New England, Seattle and Kansas City.

Robinson became only the second general manager in franchise history whose first four teams finished above the .500 mark, joining **Mike Holovak** (1989-92).

Robinson's work helped the team go from three wins in the season prior to his arrival (2015) to a divisional round playoff finish following the 2017 campaign. He became the fifth general manager in franchise history to have the team in the playoffs within his first two full seasons.

Then, in 2019, the team he constructed advanced to the AFC Championship game. It was the organization's first appearance in the conference title game in 17 seasons (2002).

When the Titans took the field for the 2019 postseason, only seven players remained on the 53-man roster from prior to Robinson's arrival—a turnover rate of 87 percent. That included 23 free agents, 18 draft picks, four players acquired via trade and one waiver pickup. An additional six players he acquired (four free agents, one draft pick and one waiver claim) ended 2019 on injured reserve.

The 2020 NFL Draft was Robinson's fifth draft as general manager. In those five drafts, he selected 35 total players, and 21 of those players remained with the club at the beginning of training camp in 2020. During that same time period (as of July 28, 2020), he engineered 20 trades and made 11 waiver claims.

<u>2020:</u> Prior to the 2020 free agent signing period, the Titans reached an agreement on a multi-year contract to keep quarterback **Ryan Tannehill** in Tennessee. The Titans also re-signed tackle **Dennis Kelly**, among others.

After initially placing the franchise tag on running back **Derrick Henry**, the Titans and Henry were able to come to an agreement on a multi-year contract extension in July 2020.

Robinson patiently waited to add two more significant free agents just prior to the beginning of the 2020 regular season, picking up kicker



The Titans used their first-round pick in 2018 on Rashaan Evans.

Stephen Gostkowski and outside linebacker Jadeveon Clowney during the first week of September. Gostkowski earned four Pro Bowl berths and three Super Bowl rings during 14 seasons with the Patriots, becoming the team's all-time leading scorer (1,775 points). Through 2019, he was the NFL's fifth-most accurate kicker in history (374 of 428). Clowney, a three-time Pro Bowl selection, joined Aaron Donald and Chandler Jones as the only NFL players with at least 60 tackles for loss, eight forced fumbles and 150 quarterback pressures from 2016 through 2019.

In the 2020 NFL Draft, the Titans had six total picks. The first of those was Georgia tackle **Isaiah Wilson** (first round, 29th overall), followed by Louisiana State cornerback **Kristian Fulton** (second round, 61st overall) and Appalachian State running back **Darrynton Evans** (third round, 93rd overall) in the first three rounds.

2019: Near the beginning of the 2019 free agent signing period, Robinson worked quickly to add several veterans from other teams who played key roles in 2019: Buccaneers wide receiver **Adam Humphries**, Rams guard **Rodger Saffold** and Tannehill in a trade with the Dolphins. Robinson also worked to re-sign starting safety **Kenny Vaccaro** and punter **Brett Kern**.

Then, in the 2019 NFL Draft, Robinson directed the selection of six total players, including Mississippi State defensive lineman **Jeffery Simmons** in the first round (19th overall), Ole Miss wide receiver **A.J. Brown** in the second round (51st overall) and Charlotte offensive lineman **Nate Davis** in the third round (82nd overall).

Tannehill, who proved to be one of the NFL's top acquisitions of 2019, started every game after Week 6, leading the team into the playoffs. He led the NFL and set franchise records with a 117.5 passer rating and a 9.6-yard passing average. In addition to being named to his first Pro Bowl, he earned Associated Press Comeback Player of the Year honors.

As a rookie, Brown led the Titans in every major receiving category. Among all rookies in 2019, he ranked first in receiving yards (1,051), tied for the rookie lead in touchdown receptions (eight) and placed fifth in receptions (52). Among all NFL players in 2019—rookies and veterans—Brown finished second in receiving average (20.2), behind only the Los Angeles Chargers' **Mike Williams** (20.4).

2018: The Titans' 2018 free agent class included Pro Bowl cornerback **Malcolm Butler**. In his first two seasons in Tennessee, Butler played in 25 games (20 starts) and totaled five interceptions. In early August, the Titans signed Vaccaro, who went on to start 13 games his first season in Tennessee and all 16 games in 2019.

Robinson's 2018 draft class was comprised of four players after he used multiple trades to go up and get his targets. It included first-round linebacker **Rashaan Evans** from Alabama (22nd overall pick) and second-round outside linebacker **Harold Landry III** from Boston College (41st overall). Evans started all 16 games in 2019 and led the team with 139 tackles. Landry appeared in 31 games (19 starts) in his first two seasons, and his 13.5 sacks from 2018–2019 (nine in 2019) ranked first on the team.

2017: During the 2017 offseason, Robinson used free agency to address needs on defense and special teams. Most notably, he spearheaded deals for cornerback **Logan Ryan** (New England) and special teams contributor and 2017 Pro Bowler **Brynden Trawick** (Oakland).

In the 2017 NFL Draft, Robinson spent first-round picks on wide receiver Corey Davis (fifth overall) and cornerback Adoree' Jackson (18th overall). It marked the first time the franchise had a pair of first-round draft selections since 1987. The Titans' 2017 draft haul also featured tight end Jonnu Smith in the third round and linebacker Jayon Brown in the fifth round.

The 2017 Titans advanced to the playoffs for the first time since 2008. Robinson became the fifth general manager in franchise history to have the team in the postseason within his first two full seasons.

2016: In his first year as an NFL general manager, Robinson's leadership and decision-making helped the Titans triple their win total from the previous season, finishing 9-7 in 2016 after a 3-13 finish in 2015. The sixwin improvement tied for the most in franchise history (1967 and 1974) and doubled the previous club benchmark for the most wins in the first year under a new general manager (three by **Bum Phillips** in 1975).

Within the first four months at his post, Robinson pulled the trigger on several key personnel decisions. On March 9, 2016, he made his first major acquisition, swapping fourth-round draft picks with the Philadelphia Eagles in exchange for running back **DeMarco Murray**. The trade provided major dividends in 2016, as Murray led the AFC and ranked third in the NFL with

Page 22 of 117

TITANS FOOTBALL ADMINISTRATION/ PLAYER PERSONNEL STAFF

Jon Robinson Executive Vice President/General Manager Vin Marino Vice President of Football Administration

Ryan Cowden Vice President of Player Personnel

Monti Ossenfort .. Director of Player Personnel Brian Gardner ... Director of Pro Scouting Jon Salge Director of College Scouting

Kevin Turks Assistant Director of Pro Scouting Jay Thomas Personnel Analyst

Mike Boni National Scout Dale Thompson .. National Scout Brandon Taylor .. Pro Scout Casey Callahan .. College Scout Patrick Callaway . College Scout T.J. Earley College Scout Tom Roth College Scout Wes Slay College Scout Rob Riederer Scouting Coordinator

TennesseeTitans.com/Media

Patrick Woo Scouting Coordinator Matt Miller Scouting Assistant Blaise Taylor Scouting Assistant

Max Curtis Executive Assistant to EVP & General Manager/

Football Administration Coordinator

1,287 rushing yards.

Around the same time, Robinson began to work the free agent market. Center Ben Jones and wide receiver Rishard Matthews highlighted the haul, and both were instrumental in helping to transform the Titans offense into the 11th-ranked unit in the NFL.

On April 14, 2016, two weeks before the NFL Draft, Robinson and the Titans dealt the first overall pick to the Los Angeles Rams in one of the biggest trades in recent NFL history. The Titans gave up the No. 1 pick and a fourth-rounder in order to receive the 15th overall pick, two secondrounders and a third-rounder in 2016, plus the Rams' first- and third-round picks in 2017. From 1990-2015, there were seven trades involving the No. 1 overall pick, but this was the first since 2004, when the San Diego Chargers selected Eli Manning with the first pick and dealt his rights to the

The Titans had their hands at one point or another on 17 selections in the 2016 draft due to five different trades (including one trade in 2015), and in the end, they ended up with a class of 10 players, including four of the top 45 picks. Robinson swung a draft-day trade with the Cleveland Browns to move back up to the eighth slot to choose Michigan State tackle Jack

All 10 members of Robinson's first draft class played in at least one game in 2016. They accumulated a total of 110 games played and 38 starts, including 16 starts at right tackle by Conklin. The eighth-overall pick capped his successful rookie campaign by being named first-team All-Pro

Henry, a second-rounder in 2016, led the Titans in rushing every season from 2017 through 2019. In 2019, he won the NFL's rushing crown with 1,540 yards and tied for the NFL lead with 16 rushing touchdowns.

Third-round safety Kevin Byard earned first-team All-Pro honors in his second campaign. He led the NFL from 2017-2019 with 17 total interceptions also was named to the Pro Bowl in 2017.

PRIOR HISTORY: Robinson arrived in Tennessee with a wide range of experience from working his way up on the personnel side of the NFL. From 2014–2015, he served as director of player personnel for the Buccaneers and oversaw both college and pro departments as the team rebuilt its roster. The 2015 Buccaneers draft class made a significant impact, including four

rookie starters: quarterback Jameis Winston, tackle Donovan Smith, guard Ali Marpet and linebacker Kwon Alexander.

Prior to joining Tampa Bay, Robinson spent 12 years with the New England Patriots, including his last five years (2009-13) as the director of college scouting. In the five years heading up their college scouting, the Patriots added a number of key components to their roster that won the Super Bowl in 2014, including wide receiver Julian Edelman, defensive back Devin McCourty, tight end Rob Gronkowski, tackle Nate Solder and defensive end Chandler Jones. He joined the Patriots as an area scout in 2002, a role he served for four seasons. Robinson then spent two years (2006-07) as a regional scout, before being promoted to assistant director of college scouting in 2008 and then director of college scouting in 2009. In his time scouting for the Patriots the team won 10 division titles, four conference titles and two Super Bowls (2003, 2004).

Robinson played three years at Southeast Missouri State as a defensive lineman after starting his college career at the Air Force Academy. Following his college career as a player, he spent one season (1998) coaching at his alma mater and three years (1999-2001) coaching at Nicholls State.

A native of Union City, Tenn., Robinson and his wife, Jaimie, have two daughters, Taylor and Bailey.

JON ROBINSON'S BACKGROUND:

Week 15: Titans vs. Lions

2017-20: Tennessee Titans - Executive Vice President/General Manager

Tennessee Titans - General Manager

2014-15: Tampa Bay Buccaneers - Director of Player Personnel 2009-13: New England Patriots - Director of College Scouting

2008: New England Patriots - Assistant Director of College Scouting

2006-07: New England Patriots - Regional Scout 2002-05: New England Patriots - Area Scout 1999-01: Nicholls State - Assistant Coach

Southeast Missouri State - Assistant Coach 1998:

FIVE WINNING SEASONS

Jon Robinson constructed a roster that produced five consecutive winning seasons in Robinson's first five years on the job, including 2020. The club went 9-7 in 2016, 2017, 2018 and 2019 with postseason berths following the 2017 and 2019 campaigns.

Robinson is only the second general manager in franchise history whose first five teams finished above the .500 mark, joining Mike Holovak (1989-93).

Most winning seasons in a general manager's first five seasons, franchise history:

| 1 | 1st 5 Seasons | Seasons | 5 | -Year | Total | |
|-----------------|---------------|-----------|----|-------|-------|------|
| New GM | (or fewer) | Over .500 | W | L | Т | Pct |
| Mike Holovak | 1989-93 | 5 | 51 | 29 | 0 | .638 |
| Jon Robinson | 2016-20 | 5 | 45 | 32 | 0 | .584 |
| Bum Phillips | 1975-79 | 4 | 44 | 30 | 0 | .595 |
| Mike Reinfeldt | 2007-11 | 3 | 46 | 34 | 0 | .575 |
| Don Suman | 1961-62 (2) | 2 | 21 | 6 | 1 | .768 |
| Don Klosterman | 1966-69 (4) | 1 | 25 | 28 | 3 | .473 |
| Floyd Reese | 1994-98 | 0 | 33 | 47 | 0 | .413 |
| Ruston Webster | 2012-15 (4) | 0 | 18 | 46 | 0 | .281 |
| Ladd Herzeg | 1981-85 | 0 | 18 | 55 | 0 | .247 |
| Sid Gillman | 1973-74 (2) | 0 | 8 | 20 | 0 | .286 |
| Carroll Martin | 1964-65 (2) | 0 | 8 | 20 | 0 | .286 |
| Frank "Pop" Ivy | 1963 (1) | 0 | 6 | 8 | 0 | .429 |
| John Breen | 1971-72 (2) | 0 | 5 | 22 | 1 | .196 |

ROBINSON TO THE PLAYOFFS IN YEAR 2

In January 2016, Titans controlling owner **Amy Adams Strunk** hired general manager **Jon Robinson**, who helped turn the Titans into a playoff team by his second season.

Robinson became the fifth general manager in franchise history to have the team in the playoffs within his first two full seasons.

Titans/Oilers general managers in the playoffs within their first two full seasons:

| | First Full Season | Postseason Berths | |
|----------------|--------------------|--------------------------|--|
| Head Coach | as General Manager | in First Two Seasons | |
| Jon Robinson | 2016 | 2017 (Year 2) | |
| Mike Reinfeldt | 2007 | 2007, 2008 (Years 1 & 2) | |
| Mike Holovak | 1989 | 1989, 1990 (Years 1 & 2) | |
| Don Klosterman | 1966 | 1967 (Year 2) | |
| Don Suman | 1961 | 1961, 1962 (Years 1 & 2) | |

FREE AGENCY UNDER ROBINSON

2020

| Free Agents Signed | Former Team |
|----------------------|---------------|
| OLB Vic Beasley Jr. | Atlanta |
| DB Ibraheim Campbell | Green Bay |
| DL Jack Crawford | Atlanta |
| LB Nick Dzubnar | L.A. Chargers |
| CB Johnathan Joseph | Houston |
| RB Senorise Perry | Buffalo |
| T Ty Sambrailo | Atlanta |

| Free Agents Lost | New Team |
|--------------------|---------------|
| T Jack Conklin | Cleveland |
| WR Darius Jennings | L.A. Chargers |
| DL Austin Johnson | N.Y. Giants |
| QB Marcus Mariota | Las Vegas |
| WR Tajaé Sharpe | Minnesota |
| CB LeShaun Sims | Cincinnati |

2019

| Free Agents Signed | Former Team |
|--------------------|-------------|
| WR Adam Humphries | Tampa Bay |
| G Rodger Saffold | L.A. Rams |
| DL Brent Urban | Baltimore |
| OLB Cameron Wake | Miami |
| Free Agents Lost | New Team |
| TE Luke Stocker | Atlanta |
| G Quinton Spain | Buffalo |

2018

| Former Team |
|-------------|
| New England |
| Baltimore |
| Washington |
| Arizona |
| New England |
| Baltimore |
| Kansas City |
| Tampa Bay |
| Houston |
| New Orleans |
| Atlanta |
| |



Malcolm Butler was signed as an unrestricted free agent in 2018.

| Free Agents Lost | New Team |
|---------------------|-------------|
| DB Curtis Riley | N.Y. Giants |
| QB Brandon Weeden | Houston |
| LB Avery Williamson | N.Y. Jets |
| G/C Brian Schwenke | New England |
| WR Eric Decker | New England |
| | |

2017

| Free Agents Signed | Former Team |
|-----------------------|--------------|
| LB Daren Bates | Oakland |
| S Johnathan Cyprien | Jacksonville |
| WR Eric Decker | N.Y. Jets |
| CB Demontre Hurst | Chicago |
| OL Tim Lelito | New Orleans |
| CB Logan Ryan | New England |
| S Brynden Trawick | Oakland |
| OLB Erik Walden | Indianapolis |
| KR/WR Eric Weems | Atlanta |
| NT Sylvester Williams | Denver |

| Free Agents Lost | New Team |
|--------------------|---|
| T/G Byron Bell | Dallas |
| CB Valentino Blake | N.Y. Giants |
| TE Anthony Fasano | Miami |
| C/G Brian Schwenke | Indianapolis (later re-signed in Tennessee) |
| LB Sean Spence | Indianapolis |
| G Chance Warmack | Philadelphia |
| WR Kendall Wright | Chicago |
| | |

2016

Los Angeles

| Free Agents Signed | Former Team |
|---------------------|-------------|
| CB Brice McCain | Miami |
| C Ben Jones | Houston |
| QB Matt Cassel | Dallas |
| WR Rishard Matthews | Miami |
| LB Sean Spence | Pittsburgh |
| CB Valentino Blake | Pittsburgh |
| S Rashad Johnson | Arizona |
| | |
| Free Agents Lost | New Team |
| LB Zach Brown | Buffalo |
| LB Steven Johnson | Pittsburgh |
| OL Joe Looney | Dallas |

CB Coty Sensabaugh

JON ROBINSON'S DRAFT CLASSES

Bold = currently on the Titans roster, practice squad or reserve lists

| | | 202 | 0 | |
|-----|------|-------------------|------|----------------------|
| Rd. | Pick | Player | Pos. | College |
| 1 | 29 | Isaiah Wilson | Т | Georgia |
| 2 | 61 | Kristian Fulton | CB | Louisiana State |
| 3 | 93 | Darrynton Evans | RB | Appalachian State |
| 5 | 174 | Larrell Murchison | DL | North Carolina State |
| 7 | 224 | Cole McDonald | QB | Hawaii |
| 7 | 243 | Chris Jackson | DB | Marshall |
| | | 201 | 9 | |
| Rd. | Pick | Player | Pos. | College |
| 1 | 19 | Jeffery Simmons | DT | Mississippi State |
| 2 | 51 | A.J. Brown | WR | Mississippi |
| 3 | 82 | Nate Davis | OL | Charlotte |
| 4 | 116 | Amani Hooker | DB | lowa |
| 5 | 168 | D'Andre Walker | OLB | Georgia |
| 6 | 188 | David Long Jr. | LB | West Virginia |
| | | 201 | 8 | |
| Rd. | Pick | Player | Pos. | College |
| 1 | 22 | Rashaan Evans | LB | Alabama |
| 2 | 41 | Harold Landry III | OLB | Boston College |
| 5 | 152 | Dane Cruikshank | DB | Arizona |
| 6 | 199 | Luke Falk | QB | Washington State |
| | | | | |

| | | 2017 | 7 | |
|--|---|--|---|--|
| Rd. | Pick | Player | Pos. | College |
| 1 | 5 | Corey Davis | WR | Western Michigan |
| 1 | 18 | Adoree' Jackson | CB | Southern California |
| 3 | 72 | Taywan Taylor | WR | Western Kentucky |
| 3 | 100 | Jonnu Smith | TE | Florida International |
| 5 | 155 | Jayon Brown | LB | UCLA |
| 6 | 217 | Corey Levin | OL | Chattanooga |
| 7 | 227 | Josh Carraway | OLB | Texas Christian |
| 7 | 236 | Brad Seaton | Т | Villanova |
| 7 | 241 | Khalfani Muhammad | RB | California |
| | | | | |
| | | 2016 | 6 | |
| Rd. | Diele | Diagram | D | O !! |
| 1101 | Pick | Player | Pos. | College |
| 1 | 8 8 | Jack Conklin | T | Michigan State |
| | | | | |
| 1 | 8 | Jack Conklin | Т | Michigan State |
| 1 2 | 8 33 | Jack Conklin Kevin Dodd | T OLB | Michigan State Clemson |
| 1 2 2 | 8 33 43 | Jack Conklin Kevin Dodd Austin Johnson | T OLB DL | Michigan State Clemson Penn State |
| 1 2 2 2 | 8 33 43 45 | Jack Conklin Kevin Dodd Austin Johnson Derrick Henry | T OLB DL RB | Michigan State Clemson Penn State Alabama |
| 1 2 2 2 3 | 8 33 43 45 64 | Jack Conklin Kevin Dodd Austin Johnson Derrick Henry Kevin Byard | T OLB DL RB S | Michigan State Clemson Penn State Alabama Middle Tennessee St. |
| 1 2 2 2 3 5 | 8 33 43 45 64 140 | Jack Conklin Kevin Dodd Austin Johnson Derrick Henry Kevin Byard Tajaé Sharpe | T OLB DL RB S WR | Michigan State Clemson Penn State Alabama Middle Tennessee St. Massachusetts |
| 1 2 2 2 3 5 | 8 33 43 45 64 140 157 | Jack Conklin Kevin Dodd Austin Johnson Derrick Henry Kevin Byard Tajaé Sharpe LeShaun Sims | T OLB DL RB S WR CB | Michigan State Clemson Penn State Alabama Middle Tennessee St. Massachusetts Southern Utah |

2020 TITANS DRAFT CLASS

OL ISAIAH WILSON | 6-6, 350, Georgia

1st round, 29th overall

College: Following a redshirt season, Wilson started 24 total games for the Bulldogs from 2018 to 2019. All of his starts came at right tackle. As a sophomore (2019), Wilson was named second-team Associated Press All-SEC and was the co-winner of the Offensive "Up Front" Award. Wilson was named to the Football Writers Association of America Freshman All-America team and the 2018 Coaches Freshman All-SEC Team his redshirt freshman year (2018)

CB KRISTIAN FULTON | 5-11, 197, Louisiana State

2nd round, 61st overall

College: In a three-year career at LSU (2016-19), Fulton appeared in 28 games and made 25 starts. He finished his career with 65 tackles, 25 passes defended, two interceptions, and one forced fumble. As a senior in 2019, Fulton started all 15 games and posted 38 tackles, one tackle for loss, 15 passes defensed and one interception. He also earned second-team All-SEC recognition by the Associated Press. During his junior season (2018), Fulton started 10 games and tallied 25 tackles, one tackle for loss, 10 passes defensed, one interception and one forced fumble.

RB DARRYNTON EVANS | 5-10, 203, Appalachian State

3rd round, 93rd overall

College: In three on-field seasons at Appalachian State (2016, 2018-19), Evans appeared in 39 games and made 22 starts. He was a two-time All-Sun Belt first-team selection and was the Sun Belt's Offensive Player of the Year in 2019. Evans was a two-time Sun Belt Championship Game MVP and MVP of the 2019 New Orleans Bowl. He finished his career with 2,884 rushing yards (ninth all-time at Appalachian State) despite being the primary running back for just 23 career games. Evans set school records for most career rushes without a fumble (482) and single-season rushes without a fumble (255 in 2019). Evans had 4,642 all-purpose yards, including 1,439 yards on kickoff returns and 319 yards as a receiver, plus 14 passing yards. Evans scored 34 total touchdowns with 25 rushing, six receiving and a program-record three as a kick returner. Evans totaled 11 runs of at least 50 yards in his final two seasons.

DL LARRELL MURCHISON | 6-2, 297, North Carolina State

5th round, 174th overall

College: During a two-year stint as a defensive tackle at North Carolina State, Murchison started all 25 contests. As a senior in 2019, Murchison started all 12 games at defensive tackle and registered 51 tackles. He led the Wolfpack with 12 tackles for loss and seven sacks. Murchison was named a second-team All-ACC choice by the league and an honorable mention All-ACC by Pro Football Focus. Murchison ranked sixth in the ACC in sacks with 0.58 per game. In 2018 as a reshirt junior, Murchison ranked second on the team with four sacks, earned the team's Cary Brewbaker Award for Defensive Lineman of the Year. He finished his Wolfpack career with 85 tackles, 11 sacks, 20 tackles for loss, five quarterback hits, an interception, three passes defensed and three fumble recoveries. He started his collegiate career at Louisburg College and was named a NJCAA junior-college honorable mention All-American.

QB COLE MCDONALD | 6-3, 215, Hawaii

7th round, 224th overall

Currently not on the roster

College: After redshirting in 2016, McDonald was a reserve in 2017 before taking control as the starter in 2018. In 33 career games, including 24 starts, he completed 616 of 1,004 passes for 8,032 yards, 70 touchdowns and 24 interceptions. He added 880 yards and 12 touchdowns on 251 career rushing attempts. He finished in Hawaii's top five in nearly a dozen career statistical categories, including finishing fourth in all-time passing yards, attempts, completions, touchdowns and total offense (8,912).

DB CHRIS JACKSON | 5-10, 193, Marshall

7th round, 243th overall

College: During a four-year career at Marshall, started 48 games and posted 189 tackles, 6.5 tackles for loss, two sacks, seven interceptions with one returned for a touchdown, 45 passes defensed and two fumble recoveries with one returned for a score on kickoff coverage for the Thundering Herd. Jackson's 45 passes defensed rank first in Marshall history and his 48 career starts rank 14th in program history. He earned all-conference recognition in all four of his collegiate seasons.

TRADES BY JON ROBINSON

2020 TRADES

| Trade Date/Teams | Compensation | | Overall | Player Selected | Note |
|-----------------------------|--------------------------|-----------------------------------|---------|--------------------|---|
| 1. March 19, 2020 | | | | | |
| Tennessee Receives: | Draft Choice: | Round 7, 2020 | #237 | CB Thakarius Keyes | Pick originally from New England |
| Denver Receives: | Player: | DT Jurrell Casey | | | |
| 2. April 25, 2020 (Draft Da | ay Trade) | | | | |
| Tennessee Receives: | Draft Choice: | Round 6, 2021 | | | |
| Kansas City Receives: | Draft Choice: | Round 7, 2020 | #237 | CB Thakarius Keyes | Pick originally from New England through Denver |
| 3. Oct. 14, 2020 | | | | | |
| Tennessee Receives: | Draft Choice: | Round 6, 2021 | | | |
| Jacksonville Receives: | Draft Choice: Player: | Round 7, 2021 OLB Kamalei Corr | ea | | |
| 4. Nov. 2, 2020 | | | | | |
| Tennessee Receives: | Player: | CB Desmond King | ı II | | |
| L.A. Chargers Receive: | Draft Choice: | Round 6, 2021 | | | Pick originally from Jacksonville |

2019 TRADES

| Trade Date/Teams | Compensation | | Overall | Player Selected | Note |
|------------------------------|---------------|-------------------|---------|--------------------|--|
| 1. March 15, 2019 | | | | | |
| Tennessee Receives: | Player: | QB Ryan Tannehill | | | |
| | Draft Choice: | Round 6, 2019 | #188 | LB David Long | |
| Miami Receives: | Draft Choice: | Round 7, 2019 | #233 | RB Chandler Cox | |
| | Draft Choice: | Round 4, 2020 | #135 | G Kevin Dotson | Pick traded to Pittsburgh |
| 2. April 27, 2019 (Draft Day | (Trada) | | | | |
| | | D 14 0040 | "110 | 554 | Did 11 11 6 141 141 1 1 1 1 1 1 1 1 1 1 1 1 |
| Tennessee Receives: | Draft Choice: | Round 4, 2019 | #116 | DB Amani Hooker | Pick originally from Miami through New Orleans |
| | Draft Choice: | Round 5, 2019 | #168 | OLB D'Andre Walker | Pick originally from New Orleans |
| N.Y. Jets Receive: | Draft Choice: | Round 4, 2019 | #121 | TE Trevon Wesco | |
| | Draft Choice: | Round 5, 2019 | #157 | LB Blake Cashman | |
| 3. August 29, 2019 | | | | | |
| Tennessee Receives: | Player: | OLB Reggie Gilber | t | | |
| Green Bay Receives: | Draft Choice: | Round 6, 2020 | #208 | C Jake Hanson | |
| Orcon Bay Neocives. | Drait Onoice. | 1104114 0, 2020 | 11200 | o dake Harison | |
| 4. August 31, 2019 | | | | | |
| Tennessee Receives: | Draft Choice: | Round 7, 2020 | #224 | QB Cole McDonald | |
| Cleveland Receives: | Plaver: | WR Tavwan Tavlor | | | |

2018 TRADES

| Trade Date/Teams | Compensation | | Overal | I Player Selected | Note |
|----------------------------|---------------|---------------|--------|-----------------------|--|
| 1. April 26, 2018 (Draft D | Day Trade) | | | | |
| Tennessee Receives: | Draft Choice: | Round 1, 2018 | #22 | LB Rashaan Evans | Pick originally from Kansas City through Buffalo |
| | Draft Choice: | Round 6, 2018 | #215 | C Bradley Bozeman | Pick traded back to Baltimore |
| Baltimore Receives: | Draft Choice: | Round 1, 2018 | #25 | TE Hayden Hurst | |
| | Draft Choice: | Round 4, 2018 | #125 | DB Avonte Maddox | Pick traded to Philadelphia |
| 2. April 27, 2018 (Draft D | Day Trade) | | | | |
| Tennessee Receives: | Draft Choice: | Round 2, 2018 | #41 | OLB Harold Landry III | |
| Oakland Receives: | Draft Choice: | Round 2, 2018 | #57 | DT P.J. Hall | |
| | Draft Choice: | Round 3, 2018 | #89 | T Joseph Noteboom | Pick traded to L.A. Rams |
| 3. April 28, 2018 (Draft D | Day Trade) | | | | |
| Tennessee Receives: | Draft Choice: | Round 5, 2018 | #152 | DB Dane Cruikshank | |
| Baltimore Receives: | Draft Choice: | Round 5, 2018 | #162 | WR Jordan Lasley | |
| | Draft Choice: | Round 6, 2018 | #215 | C Bradley Bozeman | Pick originally from Baltimore |
| 4. August 28, 2018 | | | | | |
| Tennessee Receives: | Player: | | | LB Kamalei Correa | |
| Baltimore Receives: | Draft Choice: | Round 6, 2019 | | DB Marcus Epps | Pick traded to Minnesota |
| | | | | | |

TRADES BY JON ROBINSON

Week 15: Titans vs. Lions

2017 TRADES

| Trade Date/Teams 1. April 28, 2017 (Draft Day | Compensation Trade) | | Overall | Player Selected | Note |
|---|--------------------------------|-----------------------------------|--------------|---|--|
| Tennessee Receives: | Draft Choice: Draft Choice: | Round 3, 2017 Round 6, 2017 | #72 #200 | WR Taywan Taylor T Adam Bisnowaty | Pick originally from Carolina Pick traded to N.Y. Giants; originally from Indianapolis |
| New England Receives: | Draft Choice: Draft Choice: | Round 3, 2017 Round 4, 2017 | #83 #124 | DE Derek Rivers LB Jalen Reeves-Maybin | Pick traded to Detroit |
| 2. April 29, 2017 (Draft Day | | | | | |
| Tennessee Receives: | Draft Choice: | Round 5, 2017 | #155 | LB Jayon Brown | D |
| Philadelphia Receives: | Draft Choice: Draft Choice: | Round 5, 2017 Round 6, 2017 | #164 #214 | G Isaac Asiata DT Elijah Qualls | Pick traded to Miami Pick originally from Atlanta |
| 3. April 29, 2017 (Draft Day | Trade) | | | | |
| Tennessee Receives: | Draft Choice: | Round 6, 2017 | #207 | DB Brandon Wilson | Pick traded to Cincinnati |
| | Draft Choice: | Round 7, 2017 | #241 | RB Khalfani Muhammad | |
| N.Y. Giants Receive: | Draft Choice: | Round 6, 2017 | #200 | T Adam Bisnowaty | Pick originally from Indianapolis through New England |
| 4. April 29, 2017 (Draft Day | Trade) | | | | |
| Tennessee Receives: | Draft Choice: | Round 6, 2017 | #217 | OL Corey Levin | Compensatory pick |
| | Draft Choice: | Round 7, 2017 | #227 | OLB Josh Carraway | |
| Cincinnati Receives: | Draft Choice: | Round 6, 2017 | #207 | DB Brandon Wilson | Pick originally from N.Y. Giants |
| 5. Sept. 1, 2017 | Di | DE D. LUC | | | |
| Tennessee Receives: | Player: | DE David King | 40.40 | DD Kaian On | Our different destination to 1.11 No. 5 |
| Kansas City Receives: | Draft Choice: | Round 7, 2018 | #243 | DB Keion Crossen | Conditional draft choice; traded to New England |
| | | | <u> 2016</u> | TRADES | |
| Trade Date/Teams | Compensation | | Overall | Player Selected | Note |
| 1. March 9, 2016 Tennessee Receives: | Dlavor: | DP DoMarco Murr | 0)/ | | |
| Tennessee Receives: | Player: Draft Choice: | RB DeMarco Murra Round 4, 2016 | #113 | LB Nick Kwiatkoski | Pick traded from Tennessee to Los Angeles to Chicago |
| Philadelphia Receives: | Draft Choice: | Round 4, 2016 | #100 | QB Connor Cook | Pick traded from Philadelphia to Cleveland to Oakland |
| 2. April 14, 2016 | | | | | |
| Tennessee Receives: | Draft Choice: | Round 1, 2016 | #15 | WR Corey Coleman | Pick traded from Tennessee to Cleveland |
| Termessee receives. | Draft Choice: | Round 2, 2016 | #43 | DL Austin Johnson | Pick originally from Philadelphia |
| | Draft Choice: | Round 2, 2016 | #45 | RB Derrick Henry | Tok originally from Timadolphia |
| | Draft Choice: | Round 3, 2016 | #76 | T Shon Coleman | Pick traded from Tennessee to Cleveland |
| | Draft Choice: | Round 1, 2017 | #5 | WR Corey Davis | |
| | Draft Choice: | Round 3, 2017 | #100 | TE Jonnu Smith | Compensatory pick |
| Los Angeles Receives: | Draft Choice: | Round 1, 2016 | #1 | QB Jared Goff | |
| | Draft Choice: | Round 4, 2016 | #113 | LB Nick Kwiatkoski | Pick originally from Philadelphia; traded from Los Angeles to Chicago |
| | Draft Choice: | Round 6, 2016 | #177 | TE Temarrick Hemingway | |
| 3. April 28, 2016 (Draft Day | | | | | |
| Tennessee Receives: | Draft Choice: | Round 1, 2016 | #8 | T Jack Conklin | Pick originally from Miami through Philadelphia |
| Olaveland Ba | Draft Choice: | Round 6, 2016 | #176 | RB Andy Janovich | Pick traded from Tennessee to Denver |
| Cleveland Receives: | Draft Choice: | Round 1, 2016 | #15 #76 | WR Corey Coleman | Pick originally from Los Angeles |
| | Draft Choice: Draft Choice: | Round 3, 2016 Round 2, 2017 | #76 #52 | T Shon Coleman QB DeShone Kizer | Pick originally from Los Angeles |
| 4. April 30, 2016 (Draft Day | Trade) | | | | |
| Tennessee Receives: | Draft Choice: | Round 5, 2016 | #157 | CB LeShaun Sims | Pick originally from N.Y. Jets |
| TOTALIOGGOOD TROUGHTUS. | Draft Choice: | Round 7, 2016 | #253 | CB Kalan Reed | Tok originally from 14. 1. 00to |
| Denver Receives: | Draft Choice: | Round 6, 2016 | #233 | RB Andy Janovich | Pick originally from Cleveland |
| | Draft Choice: | Round 6, 2017 | #203 | RB De'Angelo Henderson | g, 2 |
| 5. Aug. 16, 2016 | | | | | |
| Tennessee Receives: | Player: | G/T Dennis Kelly | | | |
| Philadelphia Receives: | Player: | WR Dorial Green-E | 3eckham | | |

Week 15: Titans vs. Lions **HEAD COACH MIKE VRABEL**

Click For Complete Online Bio

Video: Mike Vrabel Recaps Offseason Program, Looks Ahead to 2020 Season

Video: Watch "The Mike Vrabel Show"

Video: Watch Mike Vrabel's latest press conference

Video: Introducing Mike Vrabel's Second and Seven **Foundation**

Video: Igniting the Fire - Who is Mike Vrabel?

Mike Vrabel enters his third season as head coach in 2020. He was named to the position on Jan. 20, 2018, becoming the 19th head coach in franchise history.

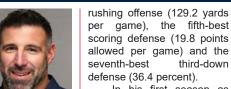
In Vrabel's first two years, he directed the Titans to a 20-15 record, including a 2-1 mark in the 2019 playoffs. His 20 wins made up the secondhighest total in franchise history for a head coach's first two seasons, behind only Jack Pardee's 21 wins from 1990-1991.

Vrabel became the first head coach in the organization's history to win multiple playoff games within his first two seasons. The Titans won a pair of road games—at New England in the wild card round and at Baltimore in the divisional round—to advance to the 2019 AFC championship game, falling at Kansas City to the eventual Super Bowl champion Chiefs.

The Titans began the 2019 campaign with two wins in their first six games but rallied to win seven of their final 10 games in the regular season. From the time the NFL went to its current playoff format in 1990 through 2019, 345 teams went 2-4 or worse in their first six games of a season. From that group, the Titans became only the third team to advance to a conference championship game, joining the 2002 Titans (2-4) and the 1996 Jacksonville Jaguars (2-4).

The 2019 Titans ranked in the NFL's top 10 in scoring margin (eighth, +71), turnover margin (sixth, +6), offensive yards per play (fourth, 6.12), rushing offense (third, 138.9 yards per game), red zone efficiency (first, 75.6 percent), total touchdowns (tied for third, 54) and third-down defense (eighth, 36.3 percent).

From 2018-2019, Vrabel's Titans were the second-least penalized NFL team (181). Over the same period of time, they were the fourth-best



In his first season as head coach, Vrabel directed the Titans to a 9-7 record. His nine wins tied for the fourthhighest total in franchise history by a first-year head coach.

rankings.

Vrabel arrived Tennessee with 18 years of

NFL experience, including four seasons as a coach and 14 seasons as a player. His distinguished playing career included three Super Bowl wins (2001, 2003 and 2004), one Pro Bowl selection (2007) and an All-Pro honor (2007). Vrabel played in 206 NFL games and totaled 57 sacks, 496 tackles, 11 interceptions, 20 forced fumbles, nine fumble recoveries and 10 touchdown receptions. Additionally, his teams advanced to the playoffs eight times (20 postseason games), with Vrabel recording eight postseason sacks and two postseason touchdown receptions.

Vrabel joined the Titans after four seasons with the Houston Texans, spending the first three seasons (2014-16) coaching linebackers and one year (2017) as the team's defensive coordinator. During his time in Houston, the Texans built one of the best defenses in the NFL and experienced tremendous success as a team – earning two division titles (2015, 2016).

Between 2014-16, the Texans defense ranked third in the NFL in yards allowed per game (319.9) and net passing yards (218.4). Houston also ranked first in third-down defense (33.6), fourth in opponent completion percentage (59.5) and sixth in points allowed per game (19.8). The 2016 defense ranked number one in the NFL, for the first time in franchise history, in yards allowed (301.3).

In 2017, his first year as a defensive coordinator, the Texans finished the campaign with 19 players on injured reserve. Despite the injuries, Vrabel led the defense to the fifth-best third-down percentage in the NFL and a franchise-record 3.97 yards per carry by opponents. Houston also





MIKE VRABEL AT A GLANCE


- Year as Titans head coach: 3
- Year as NFL head coach: 3
- Regular season record: 27-18
- Postseason record: 2-1
- Overall record: 29-19
- Regular season home record: 14-9
- Regular season road record: 13-9
- vs. Lions: 0-0
- At home vs. Lions: 0-0
- On the road vs. Lions: 0-0
- vs. Darrell Bevell: 0-0

Mike Vrabel's Career Coaching Ledger:

| Years | Team | Position |
|---------|-----------------------|------------------------------|
| 2018-20 | Tennessee Titans | Head Coach |
| 2017 | Houston Texans | Defensive Coordinator |
| 2014-16 | Houston Texans | Linebackers Coach |
| 2012-13 | Ohio State University | Defensive Line Coach |
| 2011 | Ohio State University | Linebackers Coach |

Mike Vrabel's Career Playing Ledger:

| Years | Team | Position |
|---------|----------------------|------------|
| 2009-10 | Kansas City Chiefs | Linebacker |
| 2001-08 | New England Patriots | Linebacker |
| 1997-00 | Pittsburgh Steelers | Linebacker |



enforced against the Titans in 2018, Vrabel's team led the NFL and set a franchise record (16-game season) for fewest penalties in a season. The 2018 Titans also placed third in points allowed (18.9 per game), eighth in total defense (333.4 yards per game), sixth in passing defense (216.9), second in red zone defense (44.7 percent touchdown rate) and seventh in rushing offense (126.4) in the league

TITANS 2020 **COACHING STAFF**

Mike Vrabel **Arthur Smith** Craig Aukerman **Brian Bell**

Scott Booker Shane Bowen **Keith Carter Ryan Crow Tony Dews Todd Downing Matt Edwards Mondray Gee**

Jim Haslett Chandler Henley Zak Kuhr **Anthony Midget Rob Moore** Pat O'Hara Frank Piraino **Luke Steckel** John Streicher

Mike Sullivan **Terrell Williams** **Head Coach** Offensive Coordinator Strength & Conditioning

Safeties Asst. Special Teams Running Backs Tight Ends Defensive Asst. Strength & Conditioning

Inside Linebackers Secondary Wide Receivers Quarterbacks Strength & Conditioning Offensive Assistant Coordinator of Football

Defensive Line

Week 15: Titans vs. Lions



had 18 different players record at least half a sack last year and 26 players tally at least one tackle for loss.

Vrabel spent his career playing and coaching with accomplished leaders, including Bill Belichick, Bill Cowher, Romeo Crennel, Urban Meyer, Bill O'Brien and Todd Haley.

As the Texans linebackers coach from 2014-16, Vrabel developed several players into top-notch performers, including Jadeveon Clowney (Pro Bowl, 2016), Whitney Mercilus, Benardrick McKinney (secondteam All-Pro, 2016) and Brian Cushing. The 2015 Texans defense had the top third-down defense in the NFL (28.5 percent), which was the lowest percentage in franchise history and the lowest by any NFL team since the 2003 Titans (27.7 percent). The 2015 defense also set a franchise mark for sacks in a season with 45 - 22.5 coming from Vrabel's linebacking corps.

Prior to joining the NFL coaching ranks, Vrabel transitioned immediately from an NFL player to college coach. He started as the linebacker coach at Ohio State in 2011 and coached the defensive line from 2012-2013. The 2012 Buckeyes finished the season undefeated at 12-0. He also was named Big Ten Recruiter of the Year by ESPN.com in 2012.

Vrabel was selected by the Pittsburgh Steelers in the third round (91st overall) of the 1997 NFL Draft, after his playing career at Ohio State, where he earned All-America honors and Big Ten Conference Defensive Lineman of the Year in both 1995 and 1996.

A native of Akron, Ohio, Vrabel attended Walsh Jesuit High School. He and his wife, Jennifer, have two sons: Tyler and Carter.

FASTEST TO 25 WINS

With the Titans' Oct. 18 overtime win against the Houston Texans, Titans head coach Mike Vrabel recorded his 25th win with the franchise, including playoffs.

Vrabel tied Jack Pardee as the fastest head coach in franchise history to 25 wins, reaching the number in only his 40th game since being hired in

The Titans went 9-7 in Vrabel's first two regular seasons, followed by a 2-1 record in the 2019 postseason.

Most wins in a head coach's first 40 games with the Titans/Oilers (regular season and playoffs):

| Head Coach | | Seasons | Wins | Losses | Ties | Win Pct |
|------------|-----------------|-----------------|------|--------|------|---------|
| 1. | Mike Vrabel | 2018-2020 | 25 | 15 | 0 | .625 |
| | Jack Pardee | 1990-1992 | 25 | 15 | 0 | .625 |
| 3. | Wally Lemm | 1961, 1966-1968 | 22 | 17 | 1 | .564* |
| 4. | Bum Phillips | 1975-1977 | 21 | 19 | 0 | .525 |
| 5. | Mike Munchak | 2011–2013 | 19 | 21 | 0 | .475 |
| | Mike Mularkey | 2015-2017 | 19 | 21 | 0 | .475 |
| 7. | Jerry Glanville | 1985-1988 | 18 | 22 | 0 | .450 |
| 8. | Jeff Fisher | 1994–1997 | 17 | 23 | 0 | .425 |
| | | | | | | |

^{*} Prior to 1972, ties were not included in computing team winning percentage. Note: Includes games as interim head coach.

VRABEL LEADS TITANS TO AFC TITLE GAME

Titans head coach Mike Vrabel became the franchise's sixth head coach in franchise annals to have the team in the playoffs within his first two full seasons

Vrabel is the fourth head coach in Titans/Oilers history to win at least one playoff game in his first two full seasons, joining Mike Mularkey (2017 playoff victory), Jack Pardee (1991) and Lou Rymkus (1960 and 1961). He is the first head coach in the team's history to win multiple playoff games within his first two seasons.

Titans/Oilers head coaches in the playoffs within their first two full seasons:

| | 1st Full Season | Postseason Berths | Playoff Wins in |
|-----------------|-----------------|--------------------------|-----------------|
| Head Coach | as Head Coach | in 1st 2 Seasons | 1st 2 Seasons |
| Mike Vrabel | 2018 | 2019 (Year 2) | 2 |
| Mike Mularkey | 2016* | 2017 (Year 2) | 1 |
| Jack Pardee | 1990 | 1990, 1991 (Years 1 & 2) |) 1 |
| Wally Lemm | 1966* | 1967 (Year 2) | 0 |
| Frank "Pop" Ivy | 1962 | 1962 (Year 1) | 0 |
| Lou Rymkus | 1960 | 1960 (Year 1) | 1 |

* Mularkey served as interim head coach for the final nine games of the 2015 season. Lemm was the head coach for the 1961 AFL Champion Oilers after taking over as head coach for the final nine games of the season. He left the team following the season and returned in 1966.

| TITANS/OI | LERS HEA | D CO | ACH | HISTOF | RY |
|---------------------|---------------|------|------|--------|------|
| COACH | YEARS | WON | LOST | TIED | PCT. |
| Lou Rymkus | 1960-61 | 12 | 7 | 1 | .625 |
| Wally Lemm | 1961, 1966-70 | 38 | 40 | 4 | .487 |
| Frank "Pop" Ivy | 1962-63 | 17 | 12 | 0 | .586 |
| Sammy Baugh | 1964 | 4 | 10 | 0 | .285 |
| Hugh "Bones" Taylor | 1965 | 4 | 10 | 0 | .285 |
| Ed Hughes | 1971 | 4 | 9 | 1 | .321 |
| Bill Peterson | 1972-73 | 1 | 18 | 0 | .052 |
| Sid Gillman | 1973-74 | 8 | 15 | 0 | .347 |
| O.A. "Bum" Phillips | 1975-80 | 59 | 38 | 0 | .608 |
| Ed Biles | 1981-83 | 8 | 23 | 0 | .258 |
| Chuck Studley | 1983 | 2 | 8 | 0 | .200 |
| Hugh Campbell | 1984-85 | 8 | 22 | 0 | .266 |
| Jerry Glanville | 1985-89 | 35 | 35 | 0 | .500 |
| Jack Pardee | 1990-94 | 44 | 35 | 0 | .556 |
| Jeff Fisher | 1994-2010 | 147 | 126 | 0 | .538 |
| Mike Munchak | 2011-13 | 22 | 26 | 0 | .458 |
| Ken Whisenhunt | 2014-15 | 3 | 20 | 0 | .130 |
| Mike Mularkey | 2015-17 | 21 | 22 | 0 | .488 |
| Mike Vrabel | 2018-20 | 29 | 19 | 0 | .604 |

Records include postseason



TITANS 2020 ASSISTANT COACHES

Week 15: Titans vs. Lions

ARTHUR SMITH OFFENSIVE COORDINATOR

Click For Complete Online Bio

- Smith was promoted to offensive coordinator on Jan. 21, 2019 after working his way up the coaching ladder under four different head coaches during his time at the Titans.
- In his first season as offensive coordinator, the Titans ranked third in the NFL in rushing, first in red zone efficiency and fourth in yards per play.
 - They had the NFL's leading rusher in Derrick Henry (1,540 yards) and the league's leading passer in Ryan Tannehill (117.5 passer rating).
- ➤ Seven games into the 2015 campaign, Smith was promoted from offensive assistant/tight ends to tight ends coach. From that point through 2018, the Titans ranked fifth in receiving yards by tight ends (3,779), sixth in receptions by tight ends (326), and tied for fifth in receiving touchdowns by tight ends (30).
- He was hired in 2011 as a defensive assistant/quality control coach, and from 2012–2013 he served as the offensive assistant/quality control coach.
- In 2010, he worked at Ole Miss as an administrative assistant/defensive intern and worked primarily with the linebackers.
- ➢ He spent two years (2007–2008) working for the Washington Redskins. He worked two years as defensive quality control coach after joining the organization as a college scouting assistant.
- The Memphis, Tenn., native graduated from North Carolina and played offensive line before joining the coaching staff for one season (2006) as a graduate assistant.

CRAIG AUKERMAN SPECIAL TEAMS

Click For Complete Online Bio

- Aukerman was promoted to special teams coach in 2018. He joined the Titans in January 2017 as the assistant special teams coach.
- In 2019, the Titans finished fourth in the NFL in net punting and tied for the NFL lead with four total blocked kicks. Brett Kern was named to his third consecutive Pro Bowl.
- The 2018 Titans set the NFL kickoff return average record (32.0).
- Prior to his arrival in Tennessee, he gained 17 years of coaching experience, including 10 seasons on the college level and seven years in the NFL.
- He spent four seasons (2013-16) with the San Diego Chargers working with their special teams, first as an assistant special teams coach (2013-15) and then as the special teams coordinator (2016).
- ➤ He also spent time in the NFL on the coaching staffs with the Jacksonville Jaquars (2011-12) and Denver Broncos (2010).
- In the college ranks, he coached at Findlay (2000), Miami (Ohio) (2001-02, 2005-08), Western Kentucky (2003-04), and Kent State (2009).
- Aukerman was a two-time NAIA All-American at the University of Findlay (Ohio), where he played defensive back and wide receiver from 1995-98.

BRIAN BELL STRENGTH & CONDITIONING ASSISTANT Click For Complete Online Bio

Bell joined the Titans in 2018 after spending three seasons with the Houston Texans as assistant strength and conditioning coach. He was a member of back-to-back AFC South Division Championships in his first two campaigns in Houston.



- ➢ Bell was an assistant strength and conditioning coach at Penn State from 2012-13 and the head football strength and conditioning coach at his high school alma mater, DeMatha Catholic, in Hyattsville, Md., from 2011-12.
- Bell was a tight end and fullback at Kent State from 2002-06. In 2007, Bell signed with the Washington Redskins as an undrafted free agent and served on the team's practice squad.

SCOTT BOOKER SAFETIES

Click For Complete Online Bio

- Booker joined the Titans in 2018 after spending 15 seasons in the college coaching ranks.
- After two seasons as a defensive assistant, he was promoted to safeties coach in 2020.
- He spent the 2017 season as the safeties coach/ special teams coordinator at Nebraska.
- Previously, Booker spent seven years (2010-16) at Notre Dame, as a tight ends/special teams coordinator (2012-16) and offensive intern (2010-11). He coached the secondary at Western Kentucky for one season (2009).
- ➤ Booker began his coaching career at his alma mater Kent State as a graduate assistant (2003-04) and secondary coach (2005-08).
- > The Pittsburgh, Pa., native played collegiately at Kent State.

SHANE BOWEN OUTSIDE LINEBACKERS

Click For Complete Online Bio

- Bowen joined the Titans in 2018 after spending two seasons (2016-17) as a defensive assistant for the Houston Texans. He arrived with nine years of coaching experience.
- In 2019, Harold Landry III (nine sacks) and Kamalei Correa (five) achieved career highs in sacks, while undrafted rookie Derick Roberson added three sacks.



- ➤ In 2018, the Titans defense ranked eighth overall (333.4 yards per game).
- In 2016, Bowen was part of a Texans staff that produced the NFL's number one defense (yards allowed) for the first time in franchise history. In 2017, the defense ranked fifth in third-down defense and set a franchise record for yards per carry by opponents (3.97).
- He also served at Kennesaw State as linebackers coach (2013-15), at Ohio State as a defensive graduate assistant (2012). He began his coaching career as an assistant at Georgia Tech (2009-11).
- A native of Pickerington, Ohio, Bowen was a three-year letter winner at Georgia Tech as an outside linebacker.

KEITH CARTER OFFENSIVE LINE

Click For Complete Online Bio

- Carter joined the Titans in 2018 with 13 years of prior coaching experience, including five seasons in the NFL.
- In 2019, the Titans finished third in the NFL in rushing offense with Derrick Henry leading the league in rushing yards (1,540). Rookie Nate Davis started 15 consecutive games (including playoffs) at right guard.



- In 2018, the Titans ranked seventh in the NFL in rushing, and left tackle Taylor Lewan was named to the Pro Bowl.
- ➤ Prior to arriving in Tennessee, he spent three seasons with the Atlanta Falcons as running backs coach (2017) and assistant offensive line coach (2015-16). The 2016 Falcons offensive line protected NFL MVP Matt Ryan and paved the way for the NFL's fifth-best rushing attack while also winning the NFC Championship.
- He tallied two seasons as the offensive quality control coach for the Seattle Seahawks (2012-13).
- In the college ranks, Carter has experience as the offensive line/run game coach at San Jose State (2014), tight ends (2009) and offensive line coach (2010-11) at the University of San Diego, offensive line coach at University of the Redlands (2007-08), tight ends coach at Wagner College (2006) and as an undergraduate assistant at UCLA (2005).
- > The Downington, Pa., native was a tight end, H-back and fullback at UCLA.

TITANS 2020 ASSISTANT COACHES

RYAN CROW ASSISTANT SPECIAL TEAMS

Click For Complete Online Bio

- Crow joined the Titans in 2018 with seven previous seasons of coaching experience in the college ranks
- After serving as a defensive assistant for two seasons, his title was changed to assistant special teams coach in 2020.
- Crow served as a graduate assistant at Ohio State (2017) and worked primarily with linebackers.
- ➤ Crow spent three seasons at Baldwin Wallace University as offensive coordinator/offensive line coach (2015-16) and offensive line coach (2014). He also spent three seasons at Purdue as a graduate assistant working with the offensive line (2012-13) and one season as assistant strength coach (2011).
- A native of Findlay, Ohio, Crow played linebacker at Bowling Green and earned a scholarship after initially walking on.

TONY DEWS RUNNING BACKS

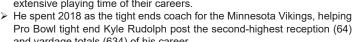
Click For Complete Online Bio

- Dews joined the Titans in 2018 with 20 previous years of coaching in the college ranks.
- ➤ In 2019, the Titans finished third in the NFL in rushing offense with Derrick Henry leading the league with 1,540 rushing yards.
- In 2018, the Titans finished with the NFL's seventhranked rushing offense, and Derrick Henry ranked second in the AFC with 1,059 rushing yards.
- Prior to his arrival in Tennessee, Dews coached running backs at West Virginia in 2017.
- ➤ Dews had stints coaching wide receivers at Arizona (2012-16), tight ends at Pittsburgh (2011), wide receivers at Michigan (2008-10), wide receivers at West Virginia (2007), linebackers at UNLV (2006), special teams (2005) and tackles/tight ends (2004) at Central Michigan, defensive line at Holy Cross (2002), offensive line at California (Pa.) and defensive line at Millersville (1998). He was a graduate assistant at West Virginia from 1999-2001.
- > A native of Clifton, Va., Dews played tight end at Liberty University, where he was the team's leading receiver in both of his final two seasons.

TODD DOWNING TIGHT ENDS

Click For Complete Online Bio

- Downing joined the Titans in 2019 with 18 years of previous NFL coaching experience.
- In his first season with the Titans, he helped Jonnu Smith set career highs in receptions (35) and yards (439). Anthony Firkser (15 games) and MyCole Pruitt (10 starts) also saw the most extensive playing time of their careers.



- and yardage totals (634) of his career.
 Downing spent three seasons (2015-17) with the Oakland Raiders, first as quarterbacks coach and then one season as offensive coordinator. In all three seasons with the Raiders, quarterback Derek Carr earned Pro Bowl invites.
- ➤ Downing coached the quarterbacks for one season (2014) in Buffalo and spent five seasons (2009-13) with the Detroit Lions. He originally joined the Lions as an offensive quality control coach and worked his way up to quarterbacks coach for the final three seasons.
- Downing began his NFL coaching career with the Minnesota Vikings (2001-05) and then the St. Louis Rams (2006-08).
- The Minneapolis, Minn., native attended the University of Minnesota.

MATT EDWARDS DEFENSIVE ASSISTANT Click For Complete Online Bio

> Edwards joined the Titans in 2018 with 15 previous years of collegiate coaching experience.

- After serving as assistant special teams coach for two seasons, his title was changed to defensive assistant in 2020.
- He spent four seasons (2014-17) as the defensive coordinator at Tiffin University.
- ➤ Edwards served as the defensive line/special teams coordinator at Florida Atlantic (2013), the linebackers/special teams coordinator (2012) and defensive ends coach (2011) at Miami (Ohio), and seven seasons (2004-10) at Kent State primarily coaching the defensive line. Edwards began his coaching career as linebackers coach at the College of Wooster.
- A native of Cincinnati, Ohio, Edwards played linebacker and defensive end at Miami (Ohio).

MONDRAY GEE STRENGTH & CONDITIONING ASSISTANT

Click For Complete Online Bio


- Gee (pronounced "jee") joined the Titans in 2019 after spending nine seasons with the Seattle Seahawks (2010-18), where he served as an assistant strength and conditioning coach.
- Prior to joining the Titans, Gee accrued 19 seasons in coaching, including 18 seasons in the NFL.
- The Seahawks earned playoff berths in seven of his nine seasons there, including a Super Bowl XLVII victory following the 2013 season and an NFC title the following year.
- From 2008-09, Gee was a strength and conditioning assistant with the Green Bay Packers. His stint in Green Bay followed seven seasons (2001-07) with the Detroit Lions as a strength and conditioning assistant.
- > Gee also worked at Michigan State (1996–2001), first as an intern as an undergrad and then as a strength and conditioning graduate assistant.
- > He is a native of Detroit, Mich.

JIM HASLETT INSIDE LINEBACKERS

Click For Complete Online Bio

- Haslett joined the Titans in 2020 with 24 years of NFL coaching experience and nine years of NFL playing experience.
- He arrived in Tennessee after spending three seasons (2016-18) as the linebackers coach for the Cincinnati Bengals.
- He holds the distinction as being the only person recognized as a College Football Hall of Fame member (as a player), an Associated Press NFL Defensive Rookie of the Year and an AP NFL Coach of the Year.
- His 12 total seasons as an NFL coordinator include stints with New Orleans (1996), Pittsburgh (1997-99), St. Louis (2006-08) and Washington (2010-14)
- > He coached Mike Vrabel during his stint as defensive coordinator in Pittsburgh.
- ➢ His experience includes six seasons (2000-05) as the head coach for the New Orleans Saints, where he earned AP Coach of the Years honors in 2000. He also had stints as a head coach in 2008 on an interim basis with the St. Louis Rams, and for the Florida Tuskers in the United Football League in 2009.
- A Pittsburgh native, Haslett was a four-time little All-America defensive player (LB and DE) at Indiana (Pa.) University. He was a second-round draft pick by the Buffalo Bills in 1979.







GAME PREVIEW

TITANS 2020 ASSISTANT COACHES

Week 15: Titans vs. Lions

CHANDLER HENLEY QUALITY CONTROL

Click For Complete Online Bio

- Chandler Henley joined the Titans in 2018 after spending the previous three years coaching tight ends at Yale, his alma mater.
- The 2019 Titans ranked third in the NFL in rushing, first in red zone efficiency and fourth in yards per
- ➤ The 2017 Yale squad earned its first outright lvy League title since 1980, and Henley helped starting tight end Jaeden Graham win first-team All-Ivy League honors.
- Henley spent three total seasons at Vanderbilt University, starting as an offensive/recruiting graduate assistant (2012-13) and adding assistant quarterback coach to his responsibilities in 2014.
- A native of Littleton, Colo., Henley played wide receiver for Yale (2002-06), recording 110 receptions for 1,609 yards and 11 touchdowns during his career.

ZAK KUHR QUALITY CONTROL

Click For Complete Online Bio

- Offensive analyst at the University of Texas in
- Spent two seasons at Texas State. In addition to coaching running backs for the Bobcats from 2017-18, he was the co-offensive coordinator in 2017 and the offensive coordinator/assistant head coach in 2018.

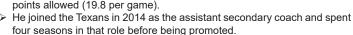


- Coached running backs at Rutgers in 2016.
- Spent two years on the coaching staff at James Madison, serving as cooffensive coordinator and running backs coach in 2015 after coaching the running backs during the previous season.
- Served as a graduate assistant at Old Dominion in 2013.
- Interned under Urban Meyer at Ohio State for two seasons after a twoyear stint as a special teams coordinator at Edward Waters College.
- He is a native of Jacksonville, Fla.

ANTHONY MIDGET SECONDARY

Click For Complete Online Bio

- Midget was hired by the Titans in 2020 to coach the Titans secondary. He arrived in Tennessee with 14 years of coaching experience, including six seasons (2014-19) with the Houston Texans.
- From 2018-19, he was the Texans secondary coach. In 2018, the Texans finished ninth in the NFL with 15 interceptions and ranked fourth in points allowed (19.8 per game).



- Before joining the NFL, he spent one season at Penn State coaching safeties (2013) and five seasons (2008-12) at Georgia State, including his final season there as defensive coordinator.
- His college coaching career started at his alma mater as a graduate assistant at Virginia Tech (2007) after entering coaching at Lake Worth (Fla.) High School from 2003-06.
- A Florida native, Midget was a three-year starter at cornerback for Virginia Tech and was a fifth-round selection by the Atlanta Falcons in 2000.

ROB MOORE WIDE RECEIVERS

Click For Complete Online Bio

among all AFC receivers.

- Moore joined the Titans in 2018 with 16 years of NFL experience as a player and coach.
- In 2019, A.J. Brown led the 2019 NFL rookie class in receiving yards (1,051), tied for the rookie lead in
 - touchdown receptions (eight), ranked fifth among rookies in receptions (52) and ranked second among all NFL players in receiving average (20.2). In 2018, Corey Davis, led the offense in his second season with 65 receptions, 891 receiving yards and four touchdowns, seeing dramatic

increases from his rookie campaign. Davis' yardage total ranked ninth



- Moore spent three seasons (2015-17) as the wide receivers coach for the Oakland Raiders and one year (2014) with the Buffalo Bills.
- During his three years in Oakland, he worked with Amari Cooper and Michael Crabtree, who totaled 435 receptions, 5,556 receiving yards and 43 touchdowns in that time.
- During his one year in Buffalo, he worked with Sammy Watkins, who set franchise records for a rookie with 65 receptions for 982 yards.
- Moore also spent time coaching at Syracuse (2010-13), Phoenix (Ariz.) Junior College (2009) and Montclair (N.J.) High School (2002-03).
- A native of Hempstead, N.Y., Moore had a 12-year NFL career playing for the New York Jets (1990-94) and Arizona Cardinals (1995-2001).

PAT O'HARA **QUARTERBACKS**

Click For Complete Online Bio

- > O'Hara joined the Titans in 2018 after spending three seasons (2015-17) with the Houston Texans as an offensive assistant who helped coach quarterbacks. He arrived in Tennessee with 19 previous seasons of coaching experience.
- In 2019, Ryan Tannehill led the NFL in passer rating (117.5—fourth in NFL history) and passing average (9.6). Tannehill set franchise records in both categories in addition to the team's completion percentage benchmark (70.3)
- In 2018, quarterback Marcus Mariota set a then-franchise record with a 68.9 completion percentage. He also finished with a career-best average of 7.64 yards per attempt and a career-low eight interceptions.
- O'Hara spent 10 years coaching in the Arena Football League, including stints as a head coach for the Los Angeles Avengers (2009), Tri-Cities Fever (AF2, 2009), Orlando Predators (2010-11) and New Orleans Voo-Doo (2012-14).
- O'Hara was an offensive coordinator for the AFL's Tampa Bay Storm for three seasons (2005, 2007-08).
- A native of Santa Monica, Calif., O'Hara was a 10th round selection for the Tampa Bay Buccaneers in the 1991 NFL Draft.

FRANK PIRAINO STRENGTH & CONDITIONING

Click For Complete Online Bio

- ➤ Piraino joined the Titans in 2019 after serving as head strength and conditioning coach for football at Boston College, where he spent six total seasons (2013-18).
- Piraino joined head coach Steve Addazio at Boston College after spending two seasons (2011-12) as his head strength and conditioning coach
 - at Temple and one year as the head strength and conditioning coach for football at Marshall (2010).
- He served on the strength and conditioning staff at the University of Florida for five years (2005-09), during a stretch when Florida won a pair of national championships (2006 and 2008) under head coach Urban Meyer.
- He also spent time at Notre Dame (2004), Michigan State (2003-04) and Walsh Jesuit (Cuyahoga Falls, Ohio) High School (2000-03), as well as an internship with the Cleveland Indians (2000-01).
- Piraino graduated from the University of Akron and later earned a master's degree from Michigan State.

LUKE STECKEL OFFENSIVE ASSISTANT

Click For Complete Online Bio

- > Steckel joined the Titans in 2013 as an assistant to the head coach and was promoted to offensive assistant the following season. He also served as assistant wide receivers coach in 2017
- The 2019 Titans ranked third in the NFL in rushing. first in red zone efficiency and fourth in yards per
- He joined the Titans after spending four seasons (2009-2012) with the Cleveland Browns as the assistant to the head coach.
- He spent three seasons as a linebacker at Princeton (2004-06), where he helped lead the Tigers to an Ivy League Championship.
- He is the son of former Titans offensive coordinator Les Steckel and attended Brentwood (Tenn.) High School.







TITANS 2020 ASSISTANT COACHES

JOHN STREICHER COORDINATOR OF FOOTBALL **DEVELOPMENT**

Click For Complete Online Bio

Streicher joined the Titans in 2018 after spending the previous two years (2016-17) as Texas State's director of football operations. There he managed the day-to-day operations of the program and oversaw recruiting under Bobcats head coach Everett Withers.



Week 15: Titans vs. Lions

- From 2014-15, Streicher served on James Madison's football staff. He was promoted to the director of football operations and player personnel in 2015 after originally joining JMU as special assistant to the head coach.
- A native of Cincinnati, Ohio, Streicher went to James Madison after spending six seasons on the football staff at Ohio State.

MIKE SULLIVAN ASSISTANT OFFENSIVE LINE

Click For Complete Online Bio

- Sullivan is in his 17th season coaching in the NFL in 2019. His resume includes eight years as an NFL offensive line coach and five campaigns with the Titans.
- > In 2019, the Titans finished third in the NFL in rushing offense with Derrick Henry leading the league in rushing yards (1,540). Rookie Nate

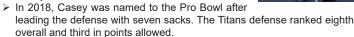


- Davis started 15 consecutive games (including playoffs) at right guard. He joined the Titans in 2014 after one season as offensive line coach for the Cleveland Browns (2013).
- Sullivan spent four seasons (2009-12) as offensive line coach for the San Diego Chargers. He had two other stints with the Browns as offensive line coach (2007-08) and assistant offensive line coach (2001-04).
- > He has three seasons of college experience, as offensive line coach for Western Michigan (2005-06) and as a graduate assistant for the University of Miami (Fla.) (2000).
- ➤ Sullivan began his coaching career in 1997, spending five seasons coaching in Europe.
- A native of Chicago, III., Sullivan played in 48 games for the Tampa Bay Buccaneers from 1992-95.

TERRELL WILLIAMS DEFENSIVE LINE

Click For Complete Online Bio

- Williams joined the Titans in 2018 with 20 previous years of coaching experience, including six seasons in the NFL.
- In 2019, he helped acclimate first-round rookie Jeffery Simmons to the NFL, while veteran Jurrell Casey earned his fifth consecutive Pro Bowl berth.



- > He spent three seasons coaching the defensive line with the Miami Dolphins (2015-17).
- During Williams' tenure with the Dolphins, Cameron Wake tallied 29 sacks, the eighth-highest total by a player, and Ndamukong Suh posted 15.5 sacks, the eighth-highest number of sacks among defensive tackles.
- > Williams also spent three seasons coaching the defensive line with the Oakland Raiders (2012-14).
- > Prior to joining the NFL coaching ranks, Williams spent time at Texas A&M (2010-11), Purdue (2006-09), Akron (2004-05), Youngstown State (2002-03), North Carolina A&T (1999-2001) and Fort Scott Community College (1998).
- > A native of Los Angeles, Calif., Williams played collegiately at East Carolina as a nose tackle.

KEY NUMBERS

Consecutive games in which the Titans have reached 400 total net yards of offense and at least 30 points. It is the first time in franchise history the team has accomplished the feat.

Consecutive winning seasons for the Titans from 2016 to 2020. It is the second-longest such streak in franchise history trailing only the Oilers' seven consecutive winning records from 1987 through 1993.

Successful field goals in 2020 by Stephen Gostkowski on eight attempts from 50 yards or beyond.

8

Game-winning drives from 2019 to 2020 by Ryan Tannehill, who is tied with Buffalo's Josh Allen for the most in the NFL in that period.

Turnovers by the Titans in 2020, tied with Green Bay for the fewest in the NFL through 14 weeks.

13

Total players who have scored at least one touchdown for the Titans in 2020.

Touchdown receptions by A.J. Brown since he entered the NFL in 2019. It is tied for the fifth-highest total in that time period.

Interceptions since the beginning of 2017 by fourth-year safety Kevin Byard, who ranks second in the NFL (Xavien Howard) in that time period.

28

Touchdown passes in 2020 by Ryan Tannehill, who has the third-best singleseason total in franchise history. The only players in team annals with more are George Blanda (36 in 1961) and Warren Moon (33 in 1990).

29

Total wins, including playoffs, by Mike Vrabel as a head coach. Earlier in the season he recorded his 25th win in his first 40 games as a head coach, which tied for the best mark in franchise history through 40 contests (Jack Pardee)

30.0

Points per game by the Titans in 2020. They rank fourth in the NFL behind the Green Bay Packers (31.5), the Kansas City Chiefs (31.0) and the Seattle Seahawks (30.2).

112.7

Passer rating by Ryan Tannehill since Week 7 of 2019, when he became the Titans starting quarterback. He ranks second in the NFL in the category during that time behind only Drew Brees (114.9).

394.5

Average offensive yards per game by the Titans in 2020. They rank third in the NFL in total offense behind the Kansas City Chiefs (429.2) and Green Bay Packers (397.6).

1.532

Rushing yards in 2020 by Derrick Henry, who leads the NFL through Week



WHAT TO LOOK FOR IN 2020

Week 15: Titans vs. Lions

WHAT TO LOOK FOR - TEAM

- With their third win of the season at Nissan Stadium (Oct. 18 vs. Houston), the Titans reached 100 all-time wins there, including postseason. They entered 2020 with a combined regular season and postseason record at Nissan Stadium (opened in 1999) of 97-75.
- > The Titans have recorded their fifth consecutive season with a winning record. It is the second-longest such streak in franchise history trailing only the Oilers' seven consecutive winning records from 1987 through 1993. Entering 2020, the Titans owned the fourth-longest active streak of winning seasons in the NFL behind only the New England Patriots (19), Seattle Seahawks (eight) and Kansas City Chiefs (seven).

WR A.J. BROWN

- Needs 1,000 receiving yards to become the 11th player to reach 1,000 receiving yards in each of his first two NFL seasons. He would be the first NFL player since Michael Thomas (2016-17) and the only player in Titans/Oilers history other than **Bill Groman** (1960-61) to accomplish the feat
- Needs 1,000 receiving yards, 50 receptions and five receiving touchdowns to become the ninth player in NFL history to accomplish the feat in each of his first two seasons.
- Needs five 100-yard receiving games to become the ninth NFL player with 10 such games through his first two seasons.

S KEVIN BYARD

- Needs three interceptions in 2020 (17 interceptions entering the season) to become the 15th player in franchise history to reach 20 career interceptions. The most recent Titans player to do so was safety Michael Griffin.
- Can record four or more interceptions for the fourth consecutive season. He would join Darryll Lewis (1994-98) as the only players to do so in
- Needs three interceptions and two sacks to become the sixth player with at least 20 interceptions and five sacks through his first five seasons in NFL history. He would join Kenny Easley, David Fulcher, Michael Downs, Erik McMillan and Greg Wesley.



RB DERRICK HENRY

- Became the ninth player in NFL history to reach 1,000 rushing yards and 12 rushing touchdowns in three consecutive seasons. The most recent player to do so prior to Henry was LaDainian Tomlinson (2002-07).
- Passed Lorenzo White (4,079 rushing yards) for fourth place on the franchise's all-time rushing list. He trails only Eddie George (10,009), Earl Campbell (8,574) and Chris Johnson (7,965).
- Became the fourth player in franchise history with three consecutive 1,000-yard rushing seasons, joining Earl Campbell (1978-1981), Eddie George (1996–2000) and Chris Johnson (2008–2013).
- Passed Chris Johnson (50 career rushing touchdowns) for third place on the franchise's all-time rushing touchdowns list. Henry trails only Earl Campbell (73) and Eddie George (64).



- > Needs 1,500 rushing yards and 15 rushing touchdowns to become the fourth player in NFL history to accomplish the feat in consecutive seasons. He would join Terrell Davis (1997-98), Shaun Alexander (2004-05) and Larry Johnson (2005-06).
- > With two games with at least 200 rushing yards, he became the third player in NFL history with four such games in his first five seasons. Only Earl Campbell and LaDainian Tomlinson have previously accomplished the feat.

P BRETT KERN

- > Can record his seventh total season and fourth consecutive campaign with a net punting average of at least 40.0 yards. No other punter in franchise history has had one such season.
- > Passed Craig Hentrich (861 career punts with the Titans) for the most career punts in franchise history.
- Became the seventh player in franchise history to play 12 seasons for the organization, joining Bruce Matthews (1983-2001), Elvin Bethea (1968-1983), Brad Hopkins (1993-2005), Gregg Bingham (1973-1983), Mike Munchak (1982–1993) and Craig Hentrich (1998–2009). Kern is the first to accomplish the feat exclusively in the "Titans era" (1999-present).
- Passed Gregg Bingham (173) for fifth place on the franchise's career games played list and later passed Craig Hentrich (177) for fourth place. He trails only Bruce Matthews (296), Elvin Bethea (210) and Brad Hopkins (194).

GM JON ROBINSON

Became the only Titans/Oilers general manager other than Mike Holovak (1989-1993) to oversee five consecutive winning seasons in his first five years on the job. Only two other general managers in franchise history have presided over five total winning seasons with the organization: Bum Phillips and Holovak.

QB RYAN TANNEHILL

- Produced his fifth career season with at least 3,000 passing yards. He also can register his third career season with at least 4,000 passing
- Can become the first player in franchise history to produce consecutive seasons with a passer rating of at least 100.0 (117.5 in 2019).
- Entered 2020 with a streak of seven consecutive regular season games with at least two touchdown passes and extended the streak to nine games, which is the best streak of his career (five in 2015) and the best streak in franchise history.
- Entered 2020 with a streak of 10 consecutive regular season games with at least one touchdown pass and extended the streak to 12 games, the longest streak by a Titans guarterback since Steve McNair's franchiserecord 23 straight games from 2001 to 2002.

HEAD COACH MIKE VRABEL

Became the second head coach in franchise history to produce winning seasons in each of his first three seasons as head coach, joining Jack Pardee (four seasons: 1990-1993).

TITANS ROSTER BREAKDOWN

Out of the 51 players on the Titans roster (as of Dec. 13), there are 25 offensive players, 24 defensive players and three specialists. Nineteen players were added to the roster since the end of the 2019 campaign.

The following is a closer breakdown of the roster (as of Dec. 13, 2020):

| Years in NFL (i | ncluding 2020): |
|-----------------|-----------------|
| 15th | 1 |
| 14th | 0 |
| 13th | 1 |
| 12th | 0 |
| 11th | 2 |
| 10th | 0 |
| 9th | 4 |
| 8th | 3 |
| 7th | 3 |
| 6th | 3 |
| 5th | 5 |
| 4th | 4 |
| 3rd | 8 |
| 2nd | 9 |
| 1st | 3 |
| Rookie | 6 |

By Age (53-man roster as of the first regular season game, Sept. 14, 2020):

20-24

17

| 25-28 | 22 |
|-----------------|----|
| 29-32 | 11 |
| 33+ | 3 |
| By Position: | |
| ILB | 5 |
| OLB | 2 |
| OL | 8 |
| СВ | 7 |
| DL | 6 |
| WR | 5 |
| S | 4 |
| TE | 4 |
| RB/FB | 5 |
| Specialists | 3 |
| QB | 2 |
| By Draft Round: | |

First Round Second Round

Third Round Fourth Round Fifth Round

Sixth Round

Undrafted

Seventh Round

First-Round Draft Picks:

DT Jefferv Simmons (2019) ILB Rashaan Evans (2018) WR Corey Davis (2017) CB Adoree' Jackson (2017) S Kenny Vaccaro (2013) QB Ryan Tannehill (2012)

Pro Bowl Seasons:

CB Malcolm Butler (2015-16) S Kevin Byard (2017) K Stephen Gostkowski (2008, 2013-15) RB Derrick Henry (2019) P Brett Kern (2017-19) LS Matt Overton (2013) QB Ryan Tannehill (2019)

Super Bowl Victories:

CB Malcolm Butler (2014, 2016) K Stephen Gostkowski (2014, 2016, 2018)

Drafted by the Titans: 16 New players in 2020: 19 Oldest player:

K Stephen Gostkowski (1/28/84)

Youngest player: T Isaiah Wilson (2/12/99) Tallest player:

OL Dennis Kelly (6-8) Shortest player:

WR Kalif Raymond (5-8), WR Cameron Batson (5-8)

States that produced the most current Titans (high school location):

California - 7 (Matt Dickerson, Jamil Douglas, Nick Dzubnar, Jeremy McNichols, Matt Overton, David Quessenberry, Geoff Swaim) Texas - 7 (Aaron Brewer, D'Onta Foreman, Joshua Kalu, Marshall

Newhouse, Derick Roberson, Ryan Tannehill, Kenny Vaccaro) Mississippi - 5 (Daren Bates, A.J. Brown, Malcolm Butler, Stephen Gostkowski, Jeffery Simmons)

Florida - 5 (Darrynton Evans, Derrick Henry, Chris Jackson, Jonnu Smith, Nick Westbrook-Ikhine)

Georgia - 4 (Kevin Byard, Chris Milton, Senorise Perry, Kalif Raymond)

Universities that produced the most current Titans:

5

8

2

3

19

Texas - 3 (Geoff Swaim, D'Onta Foreman, Kenny Vaccaro) Alabama, Florida International, Indiana, Iowa, Nebraska, Penn State, Toledo (tie) - 2

NISSAN STADIUM

In 2015, the Titans and Nissan North America announced the formation of a 20-year, exclusive namingpartnership rights that

Week 15: Titans vs. Lions



rebranded Nashville's downtown stadium as Nissan Stadium.

Nissan Stadium hosts all Titans home football games, Tennessee State University football games, the Music City Bowl, the CMA Music Festival and numerous other events.

The procurement of naming rights to Nissan Stadium fit the automotive company's 'Fewer, Bigger, Better' marketing strategy, which has included ongoing sponsorships of NBC's 'The Voice,' the Heisman House college football program and a major advertising presence in this year's Super Bowl. Nissan is also now the official automotive partner of the Tennessee Titans

Nissan's ever-growing footprint in Tennessee includes vehicle and powertrain manufacturing facilities in Smyrna and Decherd respectively, along with its North American headquarters in Franklin.

The Nissan Smyrna Plant began operations in 1983 and employs more than 8,400 people. In 2014, the Smyrna plant assembled more than 648,000 vehicles, making it the highest volume automotive assembly plant in North America. Nissan also has a major manufacturing presence in Canton, Miss., along with research and development groups in California, Arizona and Michigan. In total, the company employs more than 22,000 employees in the U.S.

One component of the Titans-Nissan partnership is assisting charitable organizations throughout Middle Tennessee in an array of community outreach programs. A centerpiece of this is the annual "Taste of Titans" charitable event, for which Nissan serves as presenting sponsor. During the course of a 20-year relationship, a total of more than \$1 million resulting from these annual events is anticipated to be distributed to local non-profit organizations.

Nissan Stadium is a city-owned venue that has housed the Titans since 1999. The naming rights agreement includes the opportunity for Nissan branding on the exterior of the stadium, as well as stadium signage and other unique displays inside the stadium. LP Building Products held the naming rights to the stadium from 2006 until the Nissan partnership was established in 2015.

Titans/Oilers all-time regular-season record by home venue:

| Stadium | Seasons | W-L-T | Pct. |
|-----------------------------------|-----------|-----------|------|
| Jeppesen Stadium | 1960-1964 | 25-11-0 | .694 |
| Rice Stadium | 1965-1967 | 11-10-0 | .524 |
| Astrodome | 1968-1996 | 113-103-2 | .523 |
| Liberty Bowl | 1997 | 6-2-0 | .750 |
| Dudley Field (Vanderbilt Stadium) | 1998 | 3-5-0 | .375 |
| Nissan Stadium | 1999-2020 | 99-76-0 | .566 |



Page 35 of 117

NISSAN STADIUM RECORD WHEN ..

The Titans at Nissan Stadium (1999-present):

| | Games | Record | Pct. | |
|----------------|-------|--------|------|--|
| Regular Season | 175 | 99-76 | .566 | |
| Postseason | 4 | 2-2 | .500 | |
| Combined | 179 | 101-78 | .564 | |

| Record When | Reg. Season | Playoffs | |
|--------------------------|-------------|----------|--|
| September | 20-15 | - | |
| October | 23-21 | | |
| November | 23-17 | | |
| December | 31-22 | | |
| January | 2-1 | 2-2 | |
| Thursday | 4-3 | | |
| Friday | 0-1 | | |
| Saturday | 2-1 | 2-1 | |
| Sunday | 86-68 | 0-1 | |
| Monday | 6-3 | | |
| Tuesday | 1-0 | | |
| Against own division | 41-31 | 0-1 | |
| Against AFC | 72-60 | 2-2 | |
| Against NFC | 27-16 | | |
| Overtime games | 7-6 | 1-0 | |
| In primetime | 12-11 | | |
| Temperature 80+ | 7-6 | | |
| Temperature <40 | 8-10 | 1-0 | |
| Titans score 20 points | 82-32 | 2-0 | |
| Titans score 30 points | 36-6 | 1-0 | |
| Titans allow <20 points | 64-13 | 1-1 | |
| Titans allow <10 points | 13-0 | | |
| Titans net 300 yards | 74-45 | 1-2 | |
| Opponents net <300 yard | ds 48-10 | 1-2 | |
| Titans commit 0 turnover | s 32-11 | | |
| Titans force 2 turnovers | 65-23 | | |

WINNING AT HOME

Since the midway point of the 2016 season, the Titans have been one of the NFL's most successful teams at home. In that time, the Titans have won 24 of their 35 games at Nissan Stadium.

In 2018, the Titans won six games and lost twice at Nissan Stadium. They followed that with a 4-4 home record in 2019.

Since the weekend of their 2016 home victory over the Jaguars (Oct. 27, 2016), the Titans' winning percentage in home games is one of the highest in the NFL.

Highest winning percentage in home games (regular season) since Week 8 of 2016 (Oct. 27, 2016):

| Tea | m | Wins | Losses | Ties | Win Pct |
|-----|----------------------|------|--------|------|---------|
| 1. | New England Patriots | 27 | 7 | 0 | .794 |
| 2. | New Orleans Saints | 27 | 8 | 0 | .771 |
| 3. | Kansas City Chiefs | 26 | 9 | 0 | .743 |
| | Baltimore Ravens | 26 | 9 | 0 | .743 |
| 5. | Green Bay Packers | 24 | 9 | 1 | .721 |
| 6. | Pittsburgh Steelers | 25 | 10 | 0 | .714 |
| 7. | Tennessee Titans | 24 | 11 | 0 | .686 |
| 8. | Seattle Seahawks | 24 | 12 | 0 | .667 |
| 9. | Philadelphia Eagles | 23 | 12 | 1 | .653 |
| 10. | Minnesota Vikings | 23 | 13 | 0 | .639 |

FANS RETURN TO NISSAN STADIUM

Week 15: Titans vs. Lions

On Sept. 17, the Titans announced that Nissan Stadium will open at limited capacity beginning with the Oct. 4 Titans home game against the Pittsburgh Steelers. The three October home games will gradually increase in capacity with the goal of reaching a fixed capacity for the remaining games in November and December.

The Oct. 4 game will be open to season ticket members up to 10 percent of the stadium's capacity, which is roughly 7,000 fans in the lower bowl and club levels. The next October home game (Oct. 11) will allow 12.5 percent and the third (Oct. 18) 15 percent. For November until the end of the season, capacity could reach 21 percent, which is the maximum capacity the facility can accommodate under current CDC guidelines. Outside of the seating bowl, suites will operate at a limited capacity.

"We are thrilled to welcome fans back to Nissan Stadium and can't thank Mayor Cooper and the Metro Nashville Public Health Department enough for their collaboration in making this possible," said Titans President and CEO Burke Nihill. "The health and safety of our fans, players and staff remains our top priority and we felt like a gradual capacity plan was the right call, knowing that we may need to be flexible as time goes on. We feel confident that our Safe Stadium Plan will give everyone a safe and comfortable experience as they return to our gates."

Detailed information on the Safe Stadium Plan can be found at www.tennesseetitans.com/safestadium. Key components include:

- Socially-distant seating pods accommodating parties of one to a maximum of six people
- Mobile ticketing and parking, to eliminate physical contact while scanning passes
- Mandatory face coverings at all times, except when actively eating or drinking
- · Over 300 hand sanitizing stations throughout the stadium
- Individually-wrapped food items at concession stands
- · Elimination of all smoking and vaping areas in the facility
- Health screenings and personal protective equipment for all Nissan Stadium employees
- A comprehensive cleaning plan during events for bathrooms and near concession areas

Fans will be asked to arrive early and head straight to the gates after they arrive. After consulting with local and national health experts, there will be no tailgating or pregame activities allowed outside of the stadium. The stadium will have dedicated security crews throughout Nissan Stadium to enforce all Safe Stadium policies.

TITANS/OILERS ALL-TIME RECORD

| | W | L | Т | |
|--------------------------|-----|-----|---|--|
| Regular Season: | 449 | 474 | 6 | |
| Home | 257 | 206 | 2 | |
| Road | 192 | 268 | 4 | |
| As Titans (1999-present) | 182 | 167 | 0 | |
| As Oilers (1960-1998) | 267 | 307 | 6 | |
| Postseason: | 17 | 21 | 0 | |
| Home | 6 | 5 | 0 | |
| Road | 11 | 15 | 0 | |
| Super Bowl (XXXIV) | 0 | 1 | 0 | |
| As Titans (1999-present) | 8 | 8 | 0 | |
| As Oilers (1960-1998) | 9 | 13 | 0 | |

All-time playoff appearances by the Oilers/Titans: 1960, 1961, 1962, 1967, 1969, 1978, 1979, 1980, 1987, 1988, 1989, 1990, 1991, 1992, 1993, 1999, 2000, 2002, 2003, 2007, 2008, 2017, 2019

All-time division titles by the Oilers/Titans: 1960, 1961, 1962, 1967, 1991, 1993, 2000, 2002, 2008

TennesseeTitans.com/Media

FIVE CONSECUTIVE WINNING SEASONS

The Titans have recorded their fifth season with a winning record in five seasons since Jon Robinson was hired as general manager.

In the "Titans era" (1999-present), it marks the first time the team has had as many as three consecutive winning campaigns.

With records that include 9-7 marks for every season from 2016 through 2019, the Titans have built one of the longest active streaks of winning seasons in the NFL, including 2020.

Most current consecutive winning seasons:

| Tea | m | Total | Seasons |
|-----|----------------------|-------|-----------|
| 1. | New England Patriots | 19 | 2001-2019 |
| 2. | Seattle Seahawks | 9 | 2012-2020 |
| 3. | Kansas City Chiefs | 8 | 2013-2020 |
| 4. | Tennessee Titans | 5 | 2016-2020 |
| 5. | New Orleans Saints | 4 | 2017-2020 |
| | Los Angeles Rams | 4 | 2017-2020 |
| 7. | Baltimore Ravens | 3 | 2017-2019 |
| | Philadelphia Eagles | 3 | 2017–2019 |

WINNING IN THE AFC SOUTH

From 2017 through 2019, the Titans were 11-7 in games versus AFC South opponents. Their .611 winning percentage was the best in the division during that time period.

The Titans finished the 2017 regular season with a 5-1 record in the AFC South, giving them their second-best divisional record since the formation of the AFC South in 2002. In 2018 and 2019, the Titans went 3-3 within the division.

Best division winning percentage in the AFC South from 2017-2020:

| Team | | Wins | Losses | Ties | Win % |
|------|----------------------|------|--------|------|-------|
| 1. | Tennessee Titans | 15 | 8 | 0 | .652 |
| 2. | Houston Texans | 11 | 11 | 0 | .500 |
| | Indianapolis Colts | 11 | 11 | 0 | .500 |
| 4. | Jacksonville Jaguars | 8 | 15 | 0 | .348 |

Best final division records for the Titans since the AFC South was formed in 2002:

| Season | | Wins | Losses | Win % |
|--------|------|------|--------|-------|
| 1. | 2002 | 6 | 0 | 1.000 |
| 2. | 2017 | 5 | 1 | .833 |
| 3. | 2008 | 4 | 2 | .667 |
| | 2003 | 4 | 2 | .667 |
| | 2006 | 4 | 2 | .667 |
| | 2007 | 4 | 2 | .667 |
| 7. | 2019 | 3 | 3 | .500 |
| | 2018 | 3 | 3 | .500 |
| | 2011 | 3 | 3 | .500 |

TOP OFFENSES IN 2020

The 2020 Titans currently rank among the NFL leaders in total offense (yards per game), rushing offense and scoring offense (points per game).

NFL's top-ranked total offenses in 2020 (yards per game):

| Tea | m | Tot Yards Per Game | |
|-----|----------------------|--------------------|--|
| 1. | Kansas City Chiefs | 429.2 | |
| 2. | Green Bay Packers | 397.6 | |
| 3. | Tennessee Titans | 394.5 | |
| 4. | Arizona Cardinals | 389.5 | |
| 5. | Los Angeles Rams | 389.4 | |
| 6. | Seattle Seahawks | 387.5 | |
| 7. | Minnesota Vikings | 385.6 | |
| 8. | Los Angeles Chargers | 383.0 | |
| 9. | Indianapolis Colts | 376.7 | |
| 10. | Buffalo Bills | 375.4 | |

NFL's top-ranked rushing offenses in 2020 (yards per game):

| Team | | Rush Yards Per Game |
|------|-----------------------------|---------------------|
| 1. | Baltimore Ravens | 169.0 |
| 2. | Tennessee Titans | 157.8 |
| | Cleveland Browns | 157.8 |
| 4. | Arizona Cardinals | 151.2 |
| 5. | New England Patriots | 147.5 |
| 6. | Minnesota Vikings | 146.9 |
| 7. | New Orleans Saints | 137.3 |
| 8. | Los Angeles Rams | 128.9 |
| 9. | Philadelphia Eagles | 126.2 |
| 10. | Green Bay Packers | 123.8 |

Most points per game in 2020:

Week 15: Titans vs. Lions

| Tea | m | Points Per Game | |
|-----|----------------------|-----------------|--|
| 1. | Green Bay Packers | 31.5 | |
| 2. | Kansas City Chiefs | 31.0 | |
| 3. | Seattle Seahawks | 30.2 | |
| 4. | Tennessee Titans | 30.0 | |
| 5. | Indianapolis Colts | 28.6 | |
| 6. | Tampa Bay Buccaneers | 28.5 | |
| 7. | New Orleans Saints | 28.3 | |
| 8. | Buffalo Bills | 27.6 | |
| 9. | Arizona Cardinals | 27.5 | |
| 10. | Las Vegas Raiders | 26.9 | |
| | | | |

YARDS PER PLAY, 2019-2020

Since the start of the 2019 season, the Titans rank as one of the top NFL teams in average net yards per offensive play.

The 2019 Titans finished the season with 5,805 total yards on 949 total plays. Their average of 6.12 yards per play was the fourth-best in the NFL.

Highest average yards per play since 2019:

| Tear | n | Yards Per Play | _ |
|------|---------------------|----------------|---|
| 1. | Kansas City Chiefs | 6.38 | |
| 2. | Tennessee Titans | 6.11 | |
| 3. | Minnesota Vikings | 5.95 | |
| 4. | Dallas Cowboys | 5.94 | |
| 5. | Baltimore Ravens | 5.89 | |
| 6. | Houston Texans | 5.86 | |
| 7. | Seattle Seahawks | 5.84 | |
| 8. | San Francisco 49ers | 5.83 | |
| 9. | Las Vegas Raiders | 5.82 | |
| 10. | Green Bay Packers | 5.81 | |

TOUCHDOWNS FROM 2019-2020

Since the beginning of the 2019 season, the Titans are at the top of the NFL in total touchdowns scored.

The Titans tied for third in the NFL in 2019 with 54 total touchdowns. That ranked second all-time for the franchise behind only the 1961 club, which had 66 touchdowns.

Most total touchdowns from 2019 to 2020:

| Team | | Total Touchdowns | |
|------|----------------------|-------------------------|--|
| 1. | Tennessee Titans | 103 | |
| 2. | Baltimore Ravens | 100 | |
| 3. | Kansas City Chiefs | 98 | |
| 4. | Seattle Seahawks | 97 | |
| | Tampa Bay Buccaneers | 97 | |
| 6. | New Orleans Saints | 96 | |
| | Green Bay Packers | 96 | |
| 8. | San Francisco 49ers | 92 | |
| 9. | Minnesota Vikings | 89 | |
| 10. | Los Angeles Rams | 86 | |

RED ZONE SUCCESS SINCE 2019

Since the start of the 2019 season, the Titans have had one of the NFL's most efficient offenses in the red zone.

During the 2019 campaign, they scored touchdowns on 75.6 percent (34 of 45) of their drives inside the opponent's 20-yard line to lead the league. That was the third-best figure in the NFL since 1991 and the highest since the 2013 Denver Broncos (76.1 percent).

Top red zone offenses (touchdown percentage) from 2019-2020:

| Team | | ouchdowns | Drives | TD Pct. |
|------|---------------------|-----------|--------|---------|
| 1. | Tennessee Titans | 72 | 97 | 74.2% |
| 2. | Green Bay Packers | 69 | 98 | 70.4% |
| 3. | Seattle Seahawks | 73 | 107 | 68.2% |
| 4. | Tampa Bay Buccanee | rs 69 | 102 | 67.6% |
| 5. | Minnesota Vikings | 66 | 100 | 66.0% |
| 6. | Los Angeles Rams | 69 | 107 | 64.5% |
| 7. | Philadelphia Eagles | 58 | 90 | 64.4% |
| 8. | New Orleans Saints | 70 | 110 | 63.6% |
| 9. | Cleveland Browns | 57 | 90 | 63.3% |
| 10. | Baltimore Ravens | 65 | 104 | 62.5% |

SCORING DEFENSE, 2018-20

The Titans defense allowed 18.9 points per game in 2018, which was the third-best average in the NFL. It was the Titans' lowest average points allowed since 2008 (14.6). The Titans surrendered 21 or fewer points in 10 of their 16 games in 2018, Mike Vrabel's first season as Titans head coach.

Since the beginning of the 2018 campaign, the Titans have allowed the seventh-fewest points in the NFL.

Fewest points allowed per game from 2018-2020:

| Team | | Points Allowed/Game |
|------|----------------------|---------------------|
| 1. | Baltimore Ravens | 18.2 |
| 2. | New England Patriots | 18.4 |
| 3. | Chicago Bears | 19.4 |
| 4. | Pittsburgh Steelers | 20.0 |
| 5. | Buffalo Bills | 21.2 |
| 6. | New Orleans Saints | 21.3 |
| 7. | Tennessee Titans | 21.6 |
| 8. | Los Angeles Rams | 22.1 |
| 9. | Minnesota Vikings | 22.2 |
| 10. | Kansas City Chiefs | 22.4 |

LEAST PENALIZED TEAMS FROM 2018-2020

Under head coach Mike Vrabel, who was named to his current post in 2018, the Titans have been one of the NFL's least penalized teams.

From 2018-19, the Titans were called for the second-fewest total penalties in the NFL-181 total infractions.

In 2018, the Titans were called for only 82 penalties, leading the NFL and setting a team record for the lowest number in a 16-game season (since 1978, excluding strike-shortened 1982 and 1987 seasons). They received no more than four penalties in nine of their 16 games. The previous franchise record for fewest penalties in a 16-game season was 84 by the 1983 Oilers.

Fewest total penalties from 2018-2020:

| rea | ım | Penalties |
|-----|----------------------|-----------|
| 1. | New England Patriots | 237 |
| 2. | Tennessee Titans | 255 |
| 3. | Miami Dolphins | 260 |
| 4. | Minnesota Vikings | 262 |
| 5. | Carolina Panthers | 263 |
| 6. | Los Angeles Rams | 270 |
| 7. | New York Giants | 272 |
| 8. | Chicago Bears | 279 |
| | Indianapolis Colts | 279 |
| | Houston Texans | 279 |
| | | |

TURNOVER DIFFERENTIAL

The Titans currently stand in fourth place in the NFL with a plus-nine turnover differential in 2020. They have a total of 18 takeaways and nine giveaways.

Highest turnover differential in 2020:

Week 15: Titans vs. Lions

| | | | | Turnover |
|-----|---------------------|-----------|-----------|--------------|
| Tea | m | Takeaways | Giveaways | Differential |
| 1. | Pittsburgh Steelers | 25 | 14 | +11 |
| 2. | Indianapolis Colts | 22 | 12 | +10 |
| | Miami Dolphins | 25 | 15 | +10 |
| 4. | Tennessee Titans | 18 | 9 | +9 |
| 5. | Kansas City Chiefs | 20 | 12 | +8 |
| 6. | Cleveland Browns | 20 | 13 | +7 |
| 7. | New Orleans Saints | 20 | 14 | +6 |
| 8. | Carolina Panthers | 18 | 13 | +5 |
| | Tampa Bay Buccanee | rs 21 | 16 | +5 |
| 10. | Green Bay Packers | 13 | 9 | +4 |
| | | | | |

LIMITING TURNOVERS

The Titans are off to the best start in franchise history in limiting turnovers and one of the best starts to a season in NFL history. They have only had nine turnovers through 13 games, which ties for the third-lowest number since 1960.

Fewest turnovers through 12 games, 1960-2020:

| Tea | ım | Season | Turnovers | |
|-----|----------------------|--------|-----------|--|
| 1. | New Orleans Saints | 2019 | 8 | |
| | Green Bay Packers | 2014 | 8 | |
| 3. | Tennessee Titans | 2020 | 9 | |
| | Green Bay Packers | 2020 | 9 | |
| | Green Bay Packers | 2019 | 9 | |
| | Kansas City Chiefs | 2017 | 9 | |
| | Oakland Raiders | 2016 | 9 | |
| | Buffalo Bills | 2016 | 9 | |
| | Green Bay Packers | 2015 | 9 | |
| | Kansas City Chiefs | 2010 | 9 | |
| | New England Patriots | 2010 | 9 | |
| | = | | | |

WINNING CLOSE GAMES

The Titans won their first three games of 2020 by a total of six points—a 16-14 victory at Denver followed by a 33-30 win against the Jaguars and a 31-30 win at Minnesota.

In 2019, with Ryan Tannehill piloting the offense, they earned a pair of three-point wins: 23-20 over the Los Angeles Chargers (Oct. 20) and 35-32 against the Kansas City Chiefs (Nov. 10).

Their five total wins in games decided by three points or less since the start of 2019 ties them for the third most in the NFL.

Most wins in games decided by three points or less, 2019-2020:

| Tear | m | Wins |
|------|---------------------|------|
| 1. | Houston Texans | 6 |
| | New Orleans Saints | 6 |
| 3. | Tennessee Titans | 5 |
| | Seattle Seahawks | 5 |
| | Detroit Lions | 5 |
| 6. | Kansas City Chiefs | 4 |
| | Indianapolis Colts | 4 |
| | Buffalo Bills | 4 |
| | San Francisco 49ers | 4 |
| | New York Giants | 4 |
| | Cleveland Browns | 4 |
| | Arizona Cardinals | 4 |





TITANS OUARTERBACKS

Week 15: Titans vs. Lions

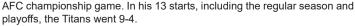
| NO. | Name | Ht | vvt | Exp | College |
|-----|-----------------|-----|-----|-----|-----------|
| 17 | Tannehill, Ryan | 6-4 | 217 | 9 | Texas A&M |
| 5 | Woodside, Logan | 6-1 | 213 | 1 | Toledo |

#17 - QB RYAN TANNEHILL

6-4, 207, 9th Year (2nd with Titans), Texas A&M Click for complete bio

Quarterback Ryan Tannehill is in his ninth NFL season and his second campaign with the Titans in 2020. He received a multi-year contract extension during the 2020 offseason.

In 2019, Tannehill took control as the team's starting quarterback in Week 7 and subsequently led the Titans to the playoffs and an appearance in the



Tannehill set single-season franchise records and led the NFL with a 117.5 passer rating and a passing average of 9.6 yards per attempt. His passer rating was the fourth-highest figure in NFL history among qualifiers. Additionally, he set a club record and placed third in the NFL with a 70.3 completion percentage.

Tannehill was named AFC Offensive Player of the Month for December 2019 and was named to his first career Pro Bowl. He also won the Associated Press Comeback Player of the Year Award.

Originally a first-round selection (eighth overall) by the Miami Dolphins in the 2012 NFL Draft, Tannehill was acquired by the Titans in a trade with the Dolphins on March 15, 2019. The Titans sent a 2019 seventh-round pick and a 2020 fourth-round selection to Miami in exchange for Tannehill and a 2019 sixth-rounder.

Over his seven seasons in Miami, he started 88 games, threw for 20,434 yards and 123 touchdowns, and rushed for 1,210 yards and six scores. When he left Miami, he ranked second in franchise history behind Chad Pennington in both career completion percentage (62.8) and career passer rating (87.0). He authored 13 game-winning drives for the Dolphins.

During the first four seasons of his career (2012-15), Tannehill's passing yardage total—15,460 yards—was the third highest mark in NFL history, behind only Peyton Manning and Dan Marino. Tannehill's two 4,000-yard passing seasons (2015 and 2014) were the only ones recorded by a Dolphins quarterback other than Marino (six times). The Dolphins reached the playoffs in 2016, breaking an eight-year postseason drought.

A native of Big Spring, Texas, Tannehill attended Texas A&M, where he earned honorable mention All-America honors as a senior. He played both quarterback and wide receiver, passing for 5,450 yards and 42 touchdowns and adding 112 receptions for 1,596 yards and 10 scores.

2020 Notes:

- > At Denver (9/14), opened the season on Monday Night Football with a 97.9 passer rating after completing 29 of 43 passes for 249 yards with two touchdowns and no interceptions. He also rushed for 14 yards on three attempts. He registered his 17th career game-winning drive and his fourth as a member of the Titans. On the team's final drive, which ended with the go-ahead 25-yard field goal by Stephen Gostkowski, Tannehill completed five of seven attempts for 40 yards. His two touchdown passes included a one-yard pass to tight end MyCole Pruitt in the second quarter and a one-yard touchdown toss to tight end Jonnu Smith in the fourth quarter. He extended his streak to 11 consecutive regular season games with at least one touchdown pass and extended his streak to eight consecutive regular season games with at least two touchdown passes. His 43 passing attempts were his most in a game since Sept. 18, 2016 (45 vs. New England).
- > Against Jacksonville (9/20), registered his 100th career start in the regular season and recorded a 145.7 passer rating—the seventh best single-game passer rating in franchise history (minimum 20 attempts)by completing 18 of 24 attempts for 239 yards with four touchdowns and

no interceptions. It was the best passer rating for the club since Marcus Mariota's 149.8 against Green Bay on Nov. 13, 2016. It was Tannehill's second-highest career passer rating in a game with a minimum of 20 attempts, topped only by his 155.3 against the Oakland Raiders on Sept. 23, 2018. He tied his career high with four touchdown passes, becoming the first Titans quarterback with four or more touchdown passes in a game since Mariota's 2016 performance against Green Bay. Tannehill's four touchdown passes against the Jaguars included a 13-yard pass to tight end Jonnu Smith and a nine-yard strike to wide receiver Corey Davis in the first quarter, a four-yard touchdown to Smith in the second quarter, and finally an 18-yard toss to wide receiver Adam Humphries in the third quarter. He registered his 18th career game with three or more touchdown passes and reached 150 career touchdown passes on his third touchdown pass of the day. He extended his career-best streak and set a franchise record with his ninth consecutive regular season game with at least two touchdown passes. Marcus Mariota established the previous team record with eight consecutive games in 2016 with two touchdown passes. He also extended his streak to 12 consecutive regular season games with at least one touchdown pass, the longest streak by a Titans quarterback since Steve McNair set the franchise record from 2001 to 2002 with 23 consecutive games with a touchdown pass. He posted his NFL-high 10th game with at least two touchdown passes and no interceptions since he stepped into the starting lineup for the Titans in Week 7 of 2019, including the regular season and postseason. Tannehill owns 27 such games in his career. He registered his 18th career game-winning drive and his fifth as a member of the Titans.

- > At Minnesota (9/27), completed 23 of 37 passes for 321 yards with one interception. He registered his 20th career 300-yard passing game and his first of 2020. He had three passes of more than 35 yards: a 44-yard completion to Kalif Raymond during the opening series, a 38-yard strike to Corey Davis in the third guarter and a 61-yard bomb to Raymond in the third quarter. He became the first NFL quarterback since Matt Ryan in 2015 with a game-winning drive in each of his team's first three games of a season, logging his 19th career game-winning drive and his sixth as a member of the Titans. He led the offense to eight total scoring drives, including five scoring drives in the second half.
- Against Buffalo (10/13), completed 21 of 28 passes (75.0 percent) for 195 yards with three touchdowns and no interceptions. His passer rating of 129.3 was the ninth-best single-game mark of his career (minimum 20 attempts). He added 42 rushing yards, including a 10-yard rushing touchdown in the second quarter and a 23-yard run for a first down in the fourth quarter. He recorded the second game of his career with at least three passing touchdowns and at least one rushing touchdown, matching what he achieved as a member of the Miami Dolphins against the Denver Broncos on Nov. 23, 2014. His three touchdown passes included a 16-yard pass to A.J. Brown on his first attempt of the game, a four-yard touchdown pass to Jonnu Smith in the third quarter and a seven-yard toss to Smith in the fourth quarter.
- > Against Houston (10/18), completed 30 of 41 passes for 366 yards with four touchdowns and one interception for a passer rating of 122.6. His yardage total was the fifth-highest number of his career and his secondhighest figure in a Titans uniform. His four touchdown passes tied a career high and included a seven-yard pass to tight end Anthony Firkser and a six-yard strike to wide receiver A.J. Brown in the first quarter, a 22-yard touchdown to wide receiver Adam Humphries in the second quarter, and finally a seven-yard toss to Brown in the fourth quarter. He helped lead the Titans back from a late deficit with his second touchdown pass to A.J. Brown with four seconds remaining in the fourth quarter. The extra point tied the score at 36-36. During the game-tying two-minute drive, he completed eight of nine attempts for 76 yards. The Titans' overtime scoring drive registered as his 20th career game-winning drive and his seventh in a Titans uniform. It was his fourth game-winning drive of 2020. He completed his final 10 passes of the game in the fourth quarter and overtime. His 13 touchdown passes through five games tied for the second-highest total in franchise history through the first five games of a season, trailing only George Blanda, who holds the top spot for the franchise with 14 in 1962 and also had 13 in 1966. Tannehill's 364 passing yards ranked 11th for the franchise in its "Titans era" (since 1999). He registered his third career game with three touchdown passes in the first half. He was named FedEx Air Player of the Week for his performance.
- > Against Pittsburgh (10/25), completed 18 of 30 passes for 220 yards with two touchdowns and no interceptions for a passer rating of 104.9. His two touchdown passes included a five-yarder to Corey Davis in the second quarter and a 73-yarder to A.J. Brown in the third quarter. The latter tied for his fourth-longest career pass and his second-longest pass in a Titans uniform. It was his third consecutive game with multiple touchdown passes

and his fifth such outing in six contests in 2020. He made his 16th regular season start with the Titans since first appearing in the starting lineup against the Los Angeles Chargers on Oct. 20, 2019. In that span of time, he was 327-of-473 passing (69.1 percent) for 4,188 yards, 37 touchdowns, seven interceptions and a NFL-best passer rating of 116.5. His 116.5 passer rating was the best in NFL history by a player in his first 16 starts with a team (starts only), topping the 111.8 passer rating by Kansas City's Patrick Mahomes in his first 16 starts from 2017-18. He reached 160 career touchdown passes against Pittsburgh.

> At Cincinnati (11/1), completed 18 of 30 passes for 233 yards and two touchdowns with one interception for a passer rating of 92.8. He recorded his fourth consecutive game with at least two touchdown passes and his sixth two-touchdown performance in 2020. His touchdowns included a nineyard pass to A.J. Brown and a 12-yarder to Corey Davis. He matched his career high with two touchdown passes in the fourth quarter, achieving the feat the feat for the second time as a Titans starter. He had four completions of more than 20 yards, including passes of 27, 24 and 23 yards to Corey Davis and 26 yards to Anthony Firkser. He added a pair of rushing first



downs, including a 15-yard run on third-and-five.

> Against Chicago (11/8), completed 10 of 21 passes for 158 yards and a pair of touchdowns for a passer rating of 104.9. He registered his fifth game of 2020 with a passer rating at or above 100.0. He reached the 25,000-yard career passing mark during the first quarter. In the first quarter,

| Tannehill's | <u> 2020</u> | <u>Game-by-Game</u> | Statistics: |
|-------------|--------------|---------------------|-------------|
| | | | |

| | | | • | | P | assing | | | | | | | | | | | R | ushing | | |
|---------------|-----|-----|-----|-----|------|--------|--------|----|------|-----|------|----|------|------|-------|-----|-----|--------|----|----|
| Date/Opp | W-L | G/S | Att | Cmp | Pct | Yds | Yd/Att | TD | TD% | Int | Int% | Lg | Sack | Lost | Rate | Att | Yds | Avg | Lg | TD |
| 9/14 at Den | W | QB | 43 | 29 | 67.4 | 249 | 5.8 | 2 | 4.7 | 0 | 0.0 | 23 | 1 | 2 | 97.9 | 3 | 14 | 4.4 | 11 | 0 |
| 9/20 vs. Jax | W | QB | 24 | 18 | 75.0 | 239 | 10.0 | 4 | 16.7 | 0 | 0.0 | 63 | 1 | 8 | 145.7 | 4 | 12 | 3.0 | 8 | 0 |
| 9/27 at Min | W | QB | 37 | 23 | 62.2 | 321 | 8.7 | 0 | 0.0 | 1 | 2.7 | 61 | 1 | 11 | 78.8 | 4 | 9 | 2.3 | 10 | 0 |
| 10/13 vs. Bu | f W | QB | 28 | 21 | 75.0 | 195 | 7.0 | 3 | 10.7 | 0 | 0.0 | 20 | 0 | 0 | 129.3 | 4 | 42 | 10.5 | 23 | 1 |
| 10/18 vs. Ho | u W | QB | 41 | 30 | 73.2 | 366 | 8.9 | 4 | 9.8 | 1 | 2.4 | 53 | 2 | 26 | 122.6 | 0 | 0 | - | - | 0 |
| 10/25 vs. Pit | L | QB | 30 | 18 | 60.0 | 220 | 7.3 | 2 | 6.7 | 0 | 0.0 | 73 | 2 | 10 | 104.9 | 2 | 5 | 2.5 | 4 | 0 |
| 11/1 at Cin | L | QB | 30 | 18 | 60.0 | 233 | 7.8 | 2 | 6.7 | 1 | 3.3 | 27 | 1 | 10 | 92.8 | 2 | 20 | 10.0 | 15 | 0 |
| 11/8 vs. Chi | W | QB | 21 | 10 | 47.6 | 158 | 7.5 | 2 | 9.5 | 0 | 0.0 | 40 | 3 | 22 | 104.9 | 3 | 3 | 1.0 | 5 | 0 |
| 11/12 vs. Ind | l L | QB | 27 | 15 | 55.6 | 147 | 5.4 | 1 | 3.7 | 0 | 0.0 | 21 | 1 | 10 | 83.4 | 2 | 9 | 4.5 | 5 | 0 |
| 11/22 at Bal | W | QB | 31 | 22 | 71.0 | 259 | 8.4 | 2 | 6.5 | 1 | 3.2 | 50 | 2 | 16 | 104.1 | 4 | 35 | 8.8 | 21 | 0 |
| 11/29 at Ind | W | QB | 22 | 13 | 59.1 | 221 | 10.0 | 1 | 4.5 | 0 | 0.0 | 69 | 1 | 1 | 108.3 | 2 | 3 | 1.5 | 2 | 1 |
| 12/6 vs. Cle | L | QB | 45 | 29 | 64.4 | 389 | 8.6 | 3 | 6.7 | 1 | 2.2 | 43 | 3 | 20 | 104.8 | 0 | 0 | - | - | 0 |
| 12/13 at Jax | W | QB | 24 | 19 | 79.2 | 212 | 8.8 | 2 | 8.3 | 0 | 0.0 | 37 | 1 | 7 | 131.3 | 0 | 0 | - | - | 0 |
| 12/20 vs. De | t | | | | | | | | | | | | | | | | | | | |

Week 15: Titans vs. Lions

12/27 at GB 1/3 at Hou

Tannehill's Career Regular Season Statistics (2012-18 with Miami):

| | | | | | F | Passing | | | , | | | | | | | | R | ushing | | |
|--------|-----|-------|-------|-------|------|---------|--------|-----|----------|--------|------|----|------|-------|-------|-----|-------|--------|----|----|
| Year | G | S | Att | Cmp | Pct | Yds | Yd/Att | TD | TD% | Int | Int% | Lg | Sack | Lost | Rate | Att | Yds | Avg | Lg | TD |
| 2012 | 16 | 16 | 484 | 282 | 58.3 | 3,294 | 6.8 | 12 | 2.5 | 13 | 2.7 | 80 | 35 | 234 | 76.1 | 49 | 211 | 4.3 | 31 | 2 |
| 2013 | 16 | 16 | 588 | 355 | 60.4 | 3,913 | 6.7 | 24 | 4.1 | 17 | 2.9 | 67 | 58 | 399 | 81.7 | 40 | 238 | 6.0 | 48 | 1 |
| 2014 | 16 | 16 | 590 | 392 | 66.4 | 4,045 | 6.9 | 27 | 4.6 | 12 | 2.0 | 50 | 46 | 337 | 92.8 | 56 | 311 | 5.6 | 40 | 1 |
| 2015 | 16 | 16 | 586 | 363 | 61.9 | 4,208 | 7.2 | 24 | 4.1 | 12 | 2.0 | 54 | 45 | 420 | 88.7 | 32 | 141 | 4.4 | 28 | 1 |
| 2016 | 13 | 13 | 389 | 261 | 67.1 | 2,995 | 7.7 | 19 | 4.9 | 12 | 3.1 | 74 | 29 | 216 | 93.5 | 39 | 164 | 4.2 | 18 | 1 |
| 2017 | 0 | 0 | | | | | | Ir | njured R | leser\ | /e | | | | | | | | | |
| 2018 | 11 | 11 | 274 | 176 | 64.2 | 1,979 | 7.2 | 17 | 6.2 | 9 | 3.3 | 75 | 35 | 279 | 92.7 | 32 | 145 | 4.5 | 20 | 0 |
| 2019 | 12 | 10 | 286 | 201 | 70.3 | 2,742 | 9.6 | 22 | 7.7 | 6 | 2.1 | 91 | 31 | 212 | 117.5 | 43 | 185 | 4.3 | 25 | 4 |
| 2020 | 13 | 13 | 403 | 265 | 65.8 | 3,209 | 8.0 | 28 | 6.9 | 5 | 1.2 | 73 | 19 | 139 | 108.0 | 30 | 152 | 5.1 | 23 | 2 |
| Totals | 113 | 111 : | 3,600 | 2,295 | 63.8 | 26,385 | 7.3 | 173 | 4.8 | 86 | 2.4 | 91 | 298 | 2,236 | 91.8 | 321 | 1,547 | 4.8 | 48 | 12 |

Tannehill's Career Postseason Statistics:

| | | | | | Pa | assing | | | | | | | | | | | R | ushing | | |
|--------|---|---|-----|-----|------|--------|--------|----|-----|-----|------|----|------|------|------|-----|-----|--------|----|----|
| Year | G | S | Att | Cmp | Pct | Yds | Yd/Att | TD | TD% | Int | Int% | Lg | Sack | Lost | Rate | Att | Yds | Avg | Lg | TD |
| 2016 | 0 | 0 | 0 | 0 | - | 0 | - | 0 | - | 0 | - | - | 0 | 0 | - | 0 | 0 | - | - | 0 |
| 2019 | 3 | 3 | 60 | 36 | 60.0 | 369 | 6.2 | 5 | 8.3 | 1 | 1.7 | 45 | 5 | 40 | 98.5 | 13 | 35 | 2.7 | 9 | 1 |
| Totals | 3 | 3 | 60 | 36 | 60.0 | 369 | 6.2 | 5 | 8.3 | 1 | 1.7 | 45 | 5 | 40 | 98.5 | 13 | 35 | 2.7 | 9 | 1 |

Tannehill's Regular Season Single-Game Highs:

Attempts - 58 at N.Y. Jets (11/29/15)

Completions - 35 vs. Minnesota (12/21/14)

Passing Yards - 431 at Arizona (9/30/12)

Touchdown Passes - 4 (Four times, last vs. Houston, 10/18/20)

Long Completion - 91t at Oakland (12/8/19)

Completion Percentage - 79.3 vs. L.A. Chargers (10/20/19)

Passer Rating - 155.3 vs. Oakland (9/23/18)

Rushing Attempts - 8 (Twice, last at N.Y. Jets 9/16/18)

Rushing Yards - 56 at Pittsburgh (12/8/13) Long Rush - 48 at Pittsburgh (12/8/13)

Rushing Touchdowns - 2 vs. Jacksonville (11/24/19)

Tannehill's Playoff Single-Game Highs:

Attempts - 31 at Kansas City (1/19/20) Completions - 21 at Kansas City (1/19/20)

Passing Yards - 209 at Kansas City (1/19/20)

Touchdown Passes - 2 (Twice, last at Kansas City, 1/19/20)

Long Completion - 45t at Baltimore (1/11/20)

Completion Percentage - 67.7 at Kansas City (1/19/20)

Passer Rating - 108.1 at Kansas City (1/19/20) Rushing Attempts - 6 at Baltimore (1/11/20)

Rushing Yards - 13 at Baltimore (1/11/20)

Long Rush - 9 at Baltimore (1/11/20) Rushing Touchdowns - 1 at Baltimore (1/11/20) he found A.J. Brown for a 38-yard gain and found Brown again for a 40yard touchdown in the second quarter. With a two-yard touchdown pass to Jonnu Smith, he notched his fifth consecutive game with at least two touchdown passes and his seventh two-touchdown performance in 2020. It was his 15th game passing for at least two touchdowns in 18 career starts with the Titans.

- ➤ Against Indianapolis (11/12), completed 15 of 27 passes for 147 yards with one touchdown and no interceptions (83.4 passer rating). It was his 12th regular season performance in 19 total starts with the Titans in which he completed at least one touchdown pass without throwing an interception. He tossed a five-yard touchdown pass to D'Onta Foreman in the first quarter for his 20th touchdown of 2020, which ranked second in franchise history by a quarterback in the first nine games of a season. The only Titans/ Oilers quarterback with more touchdown passes in the season's first nine games was George Blanda, who completed 21 in the Oilers' inaugural 1960 campaign. Tannehill joined Steve McNair (2003) as the only quarterbacks in franchise history to start each of the team's first nine games of a season and to have three or fewer interceptions in those games.
- > At Baltimore (11/22), completed 22 of 31 passes for 259 yards with two touchdowns and one interception in his 20th regular season start with the Titans. He was credited with his fifth game-winning drive of 2020 and his 21st career game-winning drive, completing all three of his passes for 36 total yards during the game-winning overtime series. He threw a one-yard touchdown pass to tight end Jonnu Smith in the first quarter and a 14yard touchdown pass to wide receiver A.J. Brown in the fourth quarter to register his 17th performance in two seasons with the Titans with at least two touchdown passes. He completed a 50-yard pass to wide receiver Corey Davis in the third guarter to notch his fifth pass in 2020 of at least 50 yards and the 33rd such pass of his career. Tannehill also had a 22yard completion to Davis and a 25-yard completion to A.J. Brown during a touchdown drive in the fourth quarter. He rushed for a two-point conversion late in the fourth quarter, registering his second career two-point conversion and his first since 2019. He added four rushing attempts for 35 yards, including a 21-yard run in the second quarter.
- > At Indianapolis (11/29), completed 13 of 22 passes for 221 yards and one touchdown. He completed a 69-yard touchdown pass to A.J. Brown in the first quarter, which tied for the ninth-longest pass of his career (eighthlongest touchdown pass). He rushed for a one-yard touchdown in the second quarter, recording his second touchdown run of the season and the 12th of his career. He registered his seventh career game (second in 2020) with at least one passing touchdown and at least one rushing touchdown. He converted a fourth-and-four and set up a touchdown on the next play with a 37-yard strike to Corey Davis in the second quarter.
- > Against Cleveland (12/6), completed 29 of 45 passes for 389 yards with three touchdowns and one interception for a passer rating of 104.8. He also rushed for his second two-point conversion of the season. He threw a 17-yard touchdown pass to Corey Davis in the second quarter, a 22yard touchdown pass to MyCole Pruitt in the third quarter and an eightyard touchdown pass to Cameron Batson in the fourth quarter. It was the 21st game of his career and his fourth game in 2020 with at least three touchdown passes. He registered his 18th performance in two seasons with the Titans with at least two touchdown passes (ninth of 2020). He tied for fourth place in franchise history with 26 touchdown passes in 2020. The only players in team annals with as many were George Blanda (36 in 1961; 27 in 1962), Warren Moon (33 in 1990) and Marcus Mariota (26 in 2016). His 389 passing yards accounted for the fourth-highest total of his career and his second-highest total with the Titans (391 at Oakland on Dec. 8, 2019).
- > At Jacksonville (12/13), completed 19 of 24 passes for 212 yards and two touchdowns without throwing an interception. His 131.2 passer rating was the sixth-highest mark of his career in a qualifying game (minimum 20 attempts). He recorded his 10th consecutive game with at least one touchdown pass, completing a 37-yard touchdown pass to A.J. Brown in the first quarter and a five-yard touchdown pass to Geoff Swaim in the third quarter. It was his 19th performance in two seasons with the Titans in which he had at least two touchdown passes. He posted his 10th multi-touchdown game of 2020. He improved his season total to 28 touchdown passes, a career high and the most by a player in the team's "Titans era" (since 1999). Tied the franchise record he established in 2019 (Nov. 10-Dec. 8, 2019) with four consecutive starts with a 100.0 or better passer rating. Additionally, his ninth start of the season in which he posted a triple-digit passer rating broke his own franchise record of eight such performances in 2019. On his first pass of the game, a 13-yard completion to tight end Geoff Swaim, he passed the 3,000-yard passing mark for the fifth time in his career and for the first time since 2015.

2020 NFL PASSING LEADERS

Ryan Tannehill ranks among the 2020 NFL passing leaders in passer rating and passing touchdowns.

Highest passer rating in 2020 (qualifiers only):

Week 15: Titans vs. Lions

| Play | /er | Team | Passer Rating |
|------|-----------------|--------------------|---------------|
| 1. | Aaron Rodgers | Green Bay Packers | 119.7 |
| 2. | Patrick Mahomes | Kansas City Chiefs | 112.3 |
| 3. | Drew Brees | New Orleans Saints | 110.0 |
| 4. | Deshaun Watson | Houston Texans | 109.4 |
| 5. | Russell Wilson | Seattle Seahawks | 109.0 |
| 6. | Ryan Tannehill | Tennessee Titans | 108.0 |
| 7. | Josh Allen | Buffalo Bills | 103.3 |
| 8. | Kirk Cousins | Minnesota Vikings | 102.7 |
| 9. | Derek Carr | Las Vegas Raiders | 102.1 |
| 10. | Dak Prescott | Dallas Cowboys | 99.6 |

Most touchdown passes in 2020:

| Play | /er | Team | TD Passes | |
|------|--------------------|----------------------|-----------|--|
| 1. | Aaron Rodgers | Green Bay Packers | 39 | |
| 2. | Russell Wilson | Seattle Seahawks | 36 | |
| 3. | Patrick Mahomes | Kansas City Chiefs | 33 | |
| 4. | Tom Brady | Tampa Bay Buccaneers | s 30 | |
| 5. | Ben Roethlisberger | Pittsburgh Steelers | 29 | |
| 6. | Ryan Tannehill | Tennessee Titans | 28 | |
| | Josh Allen | Buffalo Bills | 28 | |
| 8. | Kirk Cousins | Minnesota Vikings | 27 | |
| 9. | Justin Herbert | Los Angeles Chargers | 25 | |
| | Deshaun Watson | Houston Texans | 25 | |

A NEW START

Since Ryan Tannehill's first start with the Titans, which took place Oct. 20, 2019 against the Los Angeles Chargers, he has been one of the NFL's passing leaders in several categories. He ranks second in the NFL in that time period in passer rating.

Highest passer rating since Ryan Tannehill became the Titans starter in Week 7 of 2019 (minimum 224 attempts):

| Play | /er | Att | Cmp | Pct | Yds | TD | Int | Rating |
|------|-----------------|-----|-----|------|-------|----|-----|--------|
| 1. | Drew Brees | 628 | 465 | 74.0 | 4,767 | 43 | 5 | 114.9 |
| 2. | Ryan Tannehill | 673 | 453 | 67.3 | 5,807 | 50 | 10 | 112.7 |
| 3. | Aaron Rodgers | 798 | 528 | 66.2 | 6,097 | 57 | 6 | 109.7 |
| 4. | Lamar Jackson | 499 | 325 | 65.1 | 3,675 | 42 | 8 | 108.4 |
| 5. | Patrick Mahomes | 751 | 512 | 68.2 | 6,135 | 45 | 9 | 107.9 |
| 6. | Kirk Cousins | 689 | 469 | 68.1 | 5,527 | 44 | 15 | 104.4 |
| 7. | Russell Wilson | 790 | 530 | 67.1 | 6,091 | 53 | 17 | 103.5 |
| 8. | Derek Carr | 792 | 543 | 68.6 | 6,280 | 39 | 12 | 102.4 |
| 9. | Deshaun Watson | 725 | 490 | 67.6 | 5,969 | 39 | 15 | 102.0 |
| 10. | Jimmy Garoppolo | 470 | 321 | 68.3 | 3,911 | 27 | 13 | 101.3 |

TD PASSES IN A SEASON

Ryan Tannehill's 2020 totals include 28 touchdown passes. He is already among the franchise's single-season leaders.

Most touchdown passes in a season, franchise history:

| Pla | ıyer | Season | TD Passes | |
|-----|----------------|--------|-----------|--|
| 1. | George Blanda | 1961 | 36 | |
| 2. | Warren Moon | 1990 | 33 | |
| 3. | Ryan Tannehill | 2020 | 28 | |
| 4. | George Blanda | 1962 | 27 | |
| 5. | Marcus Mariota | 2016 | 26 | |
| 6. | Steve McNair | 2003 | 24 | |
| | George Blanda | 1963 | 24 | |
| | George Blanda | 1960 | 24 | |
| 9. | Warren Moon | 1991 | 23 | |
| | Warren Moon | 1989 | 23 | |

2019 NFL PASSING LEADERS

Rvan Tannehill led the NFL in 2019 with a 117.5 passer rating and a 9.6-yard passing average. He also placed third in completion percentage (70.3) and second in touchdown percentage (7.7).

Tannehill became the organization's only quarterback other than Steve McNair in 2003 to lead the NFL in passer rating. New Orleans' Drew Brees finished in second place behind Tannehill with a 116.3 passer rating.

Highest passer rating in 2019 (qualifiers only):

| Play | /er | Team | Passer Rating |
|------|------------------|---------------------|---------------|
| 1. | Ryan Tannehill | Tennessee Titans | 117.5 |
| 2. | Drew Brees | New Orleans Saints | 116.3 |
| 3. | Lamar Jackson | Baltimore Ravens | 113.3 |
| 4. | Kirk Cousins | Minnesota Vikings | 107.4 |
| 5. | Russell Wilson | Seattle Seahawks | 106.3 |
| 6. | Matthew Stafford | Detroit Lions | 106.0 |
| 7. | Patrick Mahomes | Kansas City Chiefs | 105.3 |
| 8. | Jimmy Garoppolo | San Francisco 49ers | 102.0 |
| 9. | Derek Carr | Oakland Raiders | 100.8 |
| 10. | Dak Prescott | Dallas Cowboys | 99.7 |
| | | | |

Highest completion percentage in 2019 (qualifiers only):

| Player | | Team | Comp. Pct. |
|--------|-----------------|----------------------|------------|
| 1. | Drew Brees | New Orleans Saints | 74.3 |
| 2. | Derek Carr | Oakland Raiders | 70.4 |
| 3. | Ryan Tannehill | Tennessee Titans | 70.3 |
| 4. | Kirk Cousins | Minnesota Vikings | 69.1 |
| | Jimmy Garoppolo | San Francisco 49ers | 69.1 |
| 6. | Deshaun Watson | Houston Texans | 67.3 |
| 7. | Matt Ryan | Atlanta Falcons | 66.2 |
| 8. | Russell Wilson | Seattle Seahawks | 66.1 |
| | Lamar Jackson | Baltimore Ravens | 66.1 |
| 10. | Philip Rivers | Los Angeles Chargers | 66.0 |

Highest passing average in 2019 (yards per attempt; qualifiers only):

| Pla | yer | Team | Yards/Att. | |
|-----|------------------|----------------------|------------|--|
| 1. | Ryan Tannehill | Tennessee Titans | 9.6 | |
| 2. | Matthew Stafford | Detroit Lions | 8.6 | |
| 3. | Jimmy Garoppolo | San Francisco 49ers | 8.4 | |
| 4. | Patrick Mahomes | Kansas City Chiefs | 8.3 | |
| 5. | Dak Prescott | Dallas Cowboys | 8.2 | |
| | Jameis Winston | Tampa Bay Buccaneers | 8.2 | |
| 7. | Kirk Cousins | Minnesota Vikings | 8.1 | |
| 8. | Russell Wilson | Seattle Seahawks | 8.0 | |
| 9. | Derek Carr | Oakland Raiders | 7.9 | |
| | Drew Brees | New Orleans Saints | 7.9 | |

Highest touchdown percentage in 2019 (qualifiers only):

| Player | | Team | TD Pct. | |
|--------|------------------|----------------------|---------|--|
| 1. | Lamar Jackson | Baltimore Ravens | 9.0 | |
| 2. | Ryan Tannehill | Tennessee Titans | 7.7 | |
| 3. | Drew Brees | New Orleans Saints | 7.1 | |
| 4. | Matthew Stafford | Detroit Lions | 6.5 | |
| 5. | Russell Wilson | Seattle Seahawks | 6.0 | |
| 6. | Kirk Cousins | Minnesota Vikings | 5.9 | |
| 7. | Jimmy Garoppolo | San Francisco 49ers | 5.7 | |
| 8. | Patrick Mahomes | Kansas City Chiefs | 5.4 | |
| 9. | Jameis Winston | Tampa Bay Buccaneers | 5.3 | |
| | Deshaun Watson | Houston Texans | 5.3 | |

SINGLE-SEASON FRANCHISE RECORDS

Ryan Tannehill's 2019 regular season totals included 2,742 yards, 22 touchdowns and six interceptions on 201-of-286 passing. His passer rating of 117.5 ranked first in the NFL.

Tannehill set three of the franchise's major single-season passing records. He established new benchmarks for passer rating, completion percentage (70.3) and passing average (9.6).

Steve McNair established the franchise's single-season record with a passer rating of 100.4 in 2003, his MVP season. Marcus Mariota set the completion percentage mark for the club in 2018, completing 68.9 percent of his passes. For passing average (yards per attempt), George Blanda held the team record since 1961, the franchise's second season, when he averaged 9.2 yards per pass.

Single-season passer rating leaders, franchise history:

Week 15: Titans vs. Lions

| Pla | yer | Season | Rating | |
|-----|----------------|--------|--------|--|
| 1. | Ryan Tannehill | 2019 | 117.5 | |
| 2. | Steve McNair | 2003 | 100.4 | |
| 3. | Warren Moon | 1990 | 96.8 | |
| 4. | Marcus Mariota | 2016 | 95.6 | |
| 5. | Marcus Mariota | 2018 | 92.3 | |

Single-season completion percentage leaders, franchise history:

| Play | /er | Season | Comp Pct | |
|------|----------------|--------|----------|--|
| 1. | Ryan Tannehill | 2019 | 70.3 | |
| 2. | Marcus Mariota | 2018 | 68.9 | |
| 3. | Cody Carlson | 1992 | 65.6 | |
| 4. | Warren Moon | 1992 | 64.7 | |
| 5. | Ken Stabler | 1980 | 64.1 | |

Single-season passing average leaders (yards per attempt), franchise history:

| Player | | Season | Yards/Att | |
|--------|----------------|--------|-----------|--|
| 1. | Ryan Tannehill | 2019 | 9.6 | |
| 2. | George Blanda | 1961 | 9.2 | |
| 3. | Steve McNair | 2003 | 8.0 | |
| | Warren Moon | 1990 | 8.0 | |
| 5. | Warren Moon | 1988 | 7.9 | |

<u>SEASON GAMES WITH A 130 RATING</u>

Ryan Tannehill registered a total of six single-game passer ratings of 130 or greater in only 10 starts during the 2019 regular season. He tied Seattle's Russell Wilson with the most such performances in 2019 and also tied for the most by any NFL starting quarterback in any season since 1960. Green Bay's Aaron Rodgers (2011) and Dallas' Tony Romo (2014) are the only other quarterbacks to accomplish the feat.

In franchise history, former Oilers quarterback Chris Chandler previously had the most season games with a 130-plus passer rating, with four in 1995.

Most starts by a quarterback with a passer rating of 130.0 or greater, 1960-2019:

| Pla | yer | Season | Team | Games |
|-----|----------------|--------|---------------------|-------|
| 1. | Ryan Tannehill | 2019 | Tennessee Titans | 6 |
| | Russell Wilson | 2019 | Seattle Seahawks | 6 |
| | Tony Romo | 2014 | Dallas Cowboys | 6 |
| | Aaron Rodgers | 2011 | Green Bay Packers | 6 |
| 5. | Lamar Jackson | 2019 | Baltimore Ravens | 5 |
| | Kirk Cousins | 2019 | Minnesota Vikings | 5 |
| | Matt Ryan | 2016 | Atlanta Falcons | 5 |
| | Aaron Rodgers | 2014 | Green Bay Packers | 5 |
| | Peyton Manning | 2013 | Denver Broncos | 5 |
| | Steve Young | 1993 | San Francisco 49ers | 5 |
| | Joe Montana | 1989 | San Francisco 49ers | 5 |



CONSECUTIVE GAMES WITH A 130 RATING

During the 2019 campaign, Ryan Tannehill produced a streak of four consecutive games with a passer rating greater than 130. The run included a 133.9 passer rating against the Kansas City Chiefs (Nov. 10), a 155.8 against the Jacksonville Jaguars (Nov. 24), a 131.2 at the Indianapolis Colts (Dec. 1) and a 140.4 at the Oakland Raiders (Dec. 8).

In franchise history, no quarterback prior to Tannehill had ever produced four consecutive starts with a passer rating of 100 or better (minimum 10 attempts per game). Marcus Mariota (2016) was the most recent of six Titans/Oilers signal callers to do so for three games before Tannehill.

Most consecutive games in a single season with a 100 passer rating, franchise history (minimum 10 attempts each game):

| Player | | Dates | Games | |
|--------|------------------|-----------------------|-------|--|
| 1. | Ryan Tannehill | Nov. 10-Dec. 8, 2019 | 4 | |
| 2. | Marcus Mariota | Nov. 13-Nov. 27, 2016 | 3 | |
| | Ryan Fitzpatrick | Nov. 10-Nov. 24, 2013 | 3 | |
| | Steve McNair | Dec. 2-Dec. 16, 2001 | 3 | |
| | Warren Moon | Oct. 22-Nov. 5, 1989 | 3 | |
| | Dan Pastorini | Nov. 11-Nov. 22, 1979 | 3 | |
| | George Blanda | Dec. 3-Dec. 17, 1961 | 3 | |

Tannehill joined Russell Wilson (2015) and John Hadl (1973) as the only players in NFL history to register four consecutive games with a minimum of 10 pass attempts and a passer rating of at least 130.

Most consecutive games in a single season with a 130 passer rating, NFL history (minimum 10 attempts each game):

| Pla | yer | Team | Dates | Games |
|-----|----------------|-----------|-----------------------|-------|
| 1. | Ryan Tannehill | Tennessee | Nov. 10-Dec. 8, 2019 | 4 |
| | Russell Wilson | Seattle | Nov. 22-Dec. 13, 2015 | 4 |
| | John Hadl | L.A. Rams | Sept. 16-Oct. 7, 1973 | 4 |
| 4. | (several tied) | | · | 3 |

SINGLE-SEASON NFL LEADERS

Ryan Tannehill established the fourth-highest single-season passer rating in NFL history in 2019. His 117.5 passer rating is surpassed in league annals by only Aaron Rodgers' 122.5 passer rating in 2011, Peyton Manning's 121.1 in 2004 and Nick Foles' 119.2 in 2013.

Meanwhile, his 9.6-yard passing average tied for eighth in NFL annals.

NFL all-time single-season passer rating leaders (through 2019):

| Player | | Team | Season | Rating |
|--------|-----------------|----------------------|--------|--------|
| 1. | Aaron Rodgers | Green Bay Packers | 2011 | 122.5 |
| 2. | Peyton Manning | Indianapolis Colts | 2004 | 121.1 |
| 3. | Nick Foles | Philadelphia Eagles | 2013 | 119.2 |
| 4. | Ryan Tannehill | Tennessee Titans | 2019 | 117.5 |
| 5. | Tom Brady | New England Patriots | 2007 | 117.2 |
| 6. | Matt Ryan | Atlanta Falcons | 2016 | 117.1 |
| 7. | Drew Brees | New Orleans Saints | 2019 | 116.3 |
| 8. | Drew Brees | New Orleans Saints | 2018 | 115.7 |
| 9. | Peyton Manning | Denver Broncos | 2013 | 115.1 |
| 10. | Patrick Mahomes | Kansas City Chiefs | 2018 | 113.8 |

NFL all-time single-season passing average leaders (through 2019):

| Play | yer | Team | Season | Yds/Att |
|------|-------------------|----------------------|--------|---------|
| 1. | Sid Luckman | Chicago Bears | 1943 | 10.9 |
| 2. | Otto Graham | Cleveland Browns | 1953 | 10.6 |
| 3. | Otto Graham | Cleveland Browns | 1947 | 10.2 |
| 4. | Norm Van Brocklin | Los Angeles Rams | 1954 | 10.1 |
| 5. | Ed Brown | Chicago Bears | 1956 | 9.9 |
| | Kurt Warner | St. Louis Rams | 2000 | 9.9 |
| 7. | Otto Graham | Cleveland Browns | 1949 | 9.8 |
| 8. | Chris Chandler | Atlanta Falcons | 1998 | 9.6 |
| | Ryan Fitzpatrick | Tampa Bay Buccaneers | 2018 | 9.6 |
| | Ryan Tannehill | Tennessee Titans | 2019 | 9.6 |



LEADING VETERAN QBS ON NEW TEAMS

In 2019, Ryan Tannehill set a new standard for veteran quarterbacks in their first year with a new team. Tannehill, who was acquired in a trade after seven years with the Miami Dolphins, had a passer rating of 117.5. No quarterback has ever finished with a passer rating that high in his first season with a new team after playing at least one year with another team.

Brett Favre held the distinction until 2019. In 2009, Favre's 107.2 passer rating with the Minnesota Vikings became the best figure in league annals by a veteran in his first campaign with a new club.

Highest passer rating in a veteran's first season with a new team:

| Player | | Season | New Team | Former Team | Rating |
|--------|------------------|--------|---------------|--------------|--------|
| 1. | Ryan Tannehill | 2019 | Tennessee | Miami | 117.5 |
| 2. | Brett Favre | 2009 | Minnesota | N.Y. Jets | 107.2 |
| 3. | Peyton Manning | 2012 | Denver | Indianapolis | 105.8 |
| 4. | Vinny Testaverde | 1998 | N.Y. Jets | Baltimore | 101.6 |
| 5. | Kirk Cousins | 2018 | Minnesota | Washington | 99.7 |
| 6. | Tyrod Taylor | 2015 | Buffalo | Baltimore | 99.4 |
| 7. | Sam Bradford | 2016 | Minnesota | Philadelphia | 99.3 |
| 8. | Len Dawson | 1962 | Dallas Texans | Cleveland | 98.3 |
| | Case Keenum | 2017 | Minnesota | L.A. Rams | 98.3 |
| 10. | Brian Griese | 2004 | Tampa Bay | Miami | 97.5 |

RYAN TANNEHILL'S STARTING RECORD WHEN ...

| | | Titans | Career | |
|-------------------------------|------|---------|---------|----------|
| | | Totals | Regular | Career |
| Record When Tannehill | 2020 | 2019-20 | Season | Playoffs |
| Starts at quarterback | 9-4 | 16-7 | 58-53 | 2-1 |
| Starts vs. division opponents | 4-1 | 7-2 | 20-21 | 0-0 |
| Passes for 300 or more yards | 2-1 | 4-2 | 10-12 | 0-0 |
| Completes 1 or more TD passes | 8-4 | 15-7 | 52-38 | 2-1 |
| Completes 2 or more TD passes | 7-3 | 14-5 | 41-17 | 1-1 |
| Completes 3 or more TD passes | 3-1 | 5-2 | 16-5 | 0-0 |
| Starts and passes for no INTs | 6-2 | 11-3 | 36-18 | 1-1 |
| Completes 70.0% of his passes | 5-0 | 9-0 | 28-5 | 0-0 |
| Has a passer rating of 80.0+ | 8-4 | 15-7 | 52-27 | 1-1 |
| Has a passer rating of 90.0+ | 8-3 | 15-5 | 47-13 | 1-1 |
| Has a passer rating of 100.0+ | 7-2 | 14-3 | 32-7 | 1-1 |
| Sacked 0 times | 1-0 | 3-0 | 6-3 | 0-0 |
| Rushes for 1 or more TDs | 2-0 | 3-2 | 5-6 | 1-0 |
| Rushes for 2 or more TDs | 0-0 | 1-0 | 1-0 | 0-0 |
| Rushes and Passes for 1 TD | 2-0 | 3-2 | 4-3 | 1-0 |



RYAN TANNEHILL'S GAME-WINNING DRIVES

Week 15: Titans vs. Lions

In his NFL career, quarterback **Ryan Tannehill** has led 21 game-winning drives in the fourth quarter or overtime, including the regular season and postseason. That includes three games in 2019, his first season with the Titans: a 23-20 win against the Los Angeles Chargers in his first start with the team (10/20), a 27-23 victory against the Tampa Bay Buccaneers (10/27) and a 35-32 win against the Kansas City Chiefs (11/10). He has five such performances in 2020—at Denver (9/14), against Jacksonville (9/20), at Minnesota (9/27), against Houston (10/18) and at Baltimore (11/22).

Per the Elias Sports Bureau, a game-winning drive is defined as when a quarterback's team scores on an offensive possession to put the team ahead (whether tied or from behind) for good in the fourth quarter or overtime.

Ryan Tannehill's game-winning drives:

| Date/Opp. | Largest 4th Qtr Deficit/Tie | Score, Sta | rt Drive Start | Tannehill's Drive Stats (Att-Cmp-Yds, TD, Rushing) | Drive Totals | Drive End | Game-Winning Scoring Play | Final Score |
|----------------|--------------------------------|------------|-------------------|---|-----------------|--------------|---|----------------|
| Dolphins Ca | | OI DIIVE | Start | State (Att-Onip-Tue, TD, Ruenning) | iotais | LIIG | Came-willing Scoring Flay | OCOIE |
| 11/25/12 at S | | 21-21 | 1:32 | 4-3-51, 0 TD, 1 rush for 15 yds | 7-65-1:32 | 0:00 | D. Carpenter 43-yard FG | 24-21 |
| 9/22/13 vs. A | | 20-23 | 4:46 | 12-9-69, 1 TD, 0 rushes | 13-75-4:08 | 0:38 | Tannehill 1-yard pass to D. Sims | 27-23 |
| 12/8/13 at Pit | | 24-28 | 4:31 | 3-3-25, 1 TD, 0 rushes | 4-80-1:38 | 2:53 | Tannehill 12-yard pass to C. Clay | 34-28 |
| 12/15/13 vs. | | 17-20 | 4:07 | 8-6-66, 1 TD, 0 rushes | 9-60-2:52 | 1:15 | Tannehill 14-yard pass to M. Thigpen | 24-20 |
| 12/1/14 at NY | 'J 6-13 | 13-13 | 5:42 | 5-4-43, 0 TD, 0 rushes | 9-57-3:45 | 1:57 | C. Sturgis 26-yard FG | 16-13 |
| 11/15/15 at P | hi 13-16 | 13-16 | 3:09 (3rd Q) | 3-3-62, 1 TD, 0 rushes | 7-87-3:14 | 14:55 | Tannehill 4-yard pass to J. Landry | 20-19 |
| 1/3/16 vs. NE | 10-10 | 10-10 | 9:50 | 4-4-77, 1 TD, 0 rushes | 6-82-2:52 | 6:58 | Tannehill 2-yard pass to J. Cameron | 20-10 |
| 9/25/16 vs. C | le 24-24 | 24-24 | 9:39 (OT) | 1-1-32, 0 TD, 0 rushes | 3-44-1:13 | 8:26 | J. Ajayi 11-yard run | 30-24 |
| 10/23/16 vs. l | Buf 14-17 | 14-17 | 7:45 | 1-1-18, 0 TD, 0 rushes | 6-64-3:49 | 3:56 | D. Williams 12-yard run | 28-25 |
| 11/20/16 at L | AR 0-10 | 7-10 | 2:11 | 5-5-53, 1 TD, 0 rushes | 7-75-1:35 | 0:36 | Tannehill 9-yard pass to D. Parker | 14-10 |
| 9/23/18 vs. O | ak 14-17 | 14-17 | 8:06 | 0-0-0, 0 TD, 1 rush for 18 yds | 2-70-0:48 | 7:18 | A. Wilson end around 52-yard pass to J. Grant | 28-20 |
| 12/2/18 vs. B | uf 14-17 | 14-17 | 12:00 | 3-3-25, 1 TD, 0 rushes | 6-75-3:18 | 8:42 | Tannehill 13-yard pass to K. Stllls | 21-17 |
| 12/9/18 vs. N | E 28-33 | 28-33 | 0:07 | 1-1-69, 1 TD, 0 rushes | 1-69-0:07 | 0:00 | K. Drake 69-yard pass play by R. Tannehill | 34-33 |
| Titans Caree | r: | | | | | | | |
| 10/20/19 vs. l | _AC 10-10 | 10-10 | 5:20 (3rd Q) | 8-6-76, 1 TD, 1 rush for 2 yds | 14-85-7:09 | 13:11 | Tannehill 5-yard pass to T. Sharpe | 23-20 |
| 10/27/19 vs. | ΓB 20-23 | 20-23 | 13:49 | 11-9-85, 1 TD, 0 rushes | 12-90-6:54 | 6:55 | Tannehill 8-yard pass to A. Brown | 27-23 |
| 11/10/19 vs. I | (C 20-29 | 27-32 | 1:21 | 3-2-43, 1 TD, 1 rush for 18 yds | 4-61-0:58 | 14:37 | Tannehill 23-yard pass to A. Humphries | 35-32 |
| 9/14/20 at De | n 13-14 | 13-14 | 3:05 | 7-5-40, 0 TD, 0 rushes | 12-83-2:48 | 0:17 | Gostkowski 25-yard FG | 16-14 |
| 9/20/20 vs. Ja | ax 30-30 | 30-30 | 3:29 | 2-4-10, 0 TD, 0 rushes | 8-29-1:53 | 1:36 | Gostkowski 49-yard FG | 33-30 |
| 9/27/20 at Mi | n 25-30 | 28-30 | 3:42 | 4-5-34, 0 TD, 0 rushes | 9-44-1:58 | 1:44 | Gostkowski 55-yard FG | 31-30 |
| 10/18/20 vs. | Hou 29-36 | 36-36 | 10:00 (OT) | 2-2-55, 0 TD, 0 rushes | 6-82-3:30 | 6:30 | Henry 5-yard run | 42-36 |
| 11/22/20 at B | al 13-21 | 24-24 | 7:58 (OT) | 3-3-36, 0 TD, 0 rushes | 6-73-2:37 | 5:21 | Henry 29-yard run | 30-24 |

2 TD PASSES W/ LESS THAN 2 INTS

To end the 2019 regular season, **Ryan Tannehill** completed multiple touchdown passes for seven consecutive games, one game shy of **Marcus Mariota's** 2016 franchise record of eight consecutive games with multiple touchdown passes.

However, Tannehill did establish a franchise benchmark in his final seven contests for most consecutive games with multiple touchdown passes and fewer than two interceptions. Over those seven games, he had two total interceptions—one each on Dec. 8 (at Oakland) and Dec. 15 (vs. Houston)—to go along with 19 touchdown passes and a 129.8 passer rating.

During Mariota's 2016 season, he registered the previous franchisebest streak of four straight games with at least two touchdown passes and fewer than two interceptions.

Most consecutive games in a season in franchise history with multiple touchdown passes and fewer than two interceptions:

| Play | /er | Season | Consec. Games | |
|------|----------------|--------|---------------|--|
| 1. | Ryan Tannehill | 2019 | 7 | |
| 2. | Marcus Mariota | 2016 | 4 | |
| | Warren Moon | 1990 | 4 | |
| 4. | Marcus Mariota | 2016 | 3 | |
| | Steve McNair | 2001 | 3 | |
| | Don Trull | 1968 | 3 | |
| | George Blanda | 1963 | 3 | |

Tannehill's streak was the best in the NFL in 2019. **Drew Brees, Kirk Cousins** and **Jacoby Brissett** had runs of four consecutive games with multiple touchdown passes and fewer than two interceptions, tying for second.

Most consecutive games in 2019 with multiple touchdown passes and fewer than two interceptions:

| Pla | yer | Team | Consec. Games |
|-----|-----------------|--------------------|---------------|
| 1. | Ryan Tannehill | Tennessee Titans | 7 |
| 2. | Drew Brees | New Orleans Saints | 4 |
| | Kirk Cousins | Minnesota Vikings | 4 |
| | Jacoby Brissett | Indianapolis Colts | 4 |
| 5. | (several tied) | | 3 |

TEAM SINGLE-GAME PASSER RATING

On Sept. 20, 2020, **Ryan Tannehill** recorded a 145.7 passer rating against the Jacksonville Jaguars. It qualified as the seventh best single-game passer rating in franchise history (minimum 20 attempts). He completed 18 of 24 attempts for 239 yards with four touchdowns and no interceptions. It was Tannehill's second-highest career passer rating in a game with a minimum of 20 attempts, topped only by his 155.3 as a member of the Miami Dolphins against the Raiders on Sept. 23, 2018.

Highest single-game passer ratings in franchise history (min. 20 attempts):

| Player | | Орр | Date | Att | Cmp | Yds | TD | Int | Rtg |
|--------|----------------|--------|----------|-----|-----|-----|----|-----|-------|
| 1. | Chris Chandler | at Cin | 9/24/95 | 26 | 23 | 352 | 4 | 0 | 158.3 |
| 2. | Marcus Mariota | GB | 11/13/16 | 26 | 19 | 295 | 4 | 0 | 149.8 |
| 3. | Marcus Mariota | Jax | 10/27/16 | 22 | 18 | 270 | 2 | 0 | 148.1 |
| 4. | Marcus Mariota | at Hou | 11/26/18 | 23 | 22 | 303 | 2 | 0 | 147.7 |
| 5. | Steve McNair | Hou | 10/12/03 | 27 | 18 | 421 | 3 | 0 | 146.8 |
| 6. | Warren Moon | at Cle | 11/18/90 | 32 | 24 | 322 | 5 | 0 | 146.1 |
| 7. | Ryan Tannehill | Jax | 9/20/20 | 24 | 18 | 239 | 4 | 0 | 145.7 |
| 8. | Warren Moon | Buf | 11/26/90 | 22 | 16 | 300 | 2 | 0 | 145.1 |
| 9. | Chris Chandler | Den | 11/26/95 | 26 | 18 | 280 | 3 | 0 | 143.1 |
| 10. | Warren Moon | Mia | 10/1/89 | 23 | 19 | 254 | 2 | 0 | 141.7 |

MOST TD PASSES IN A POSTSEASON

During the 2019 playoffs, **Ryan Tannehill** completed at least one touchdown pass in all three of the team's games and totaled five touchdown passes. Tannehill tied **Warren Moon's** 1991 franchise record for the most touchdown passes in a single postseason.

Most touchdown passes in a single postseason, franchise history:

| Pla | yer | Season | TD Passes | |
|-----|----------------|--------|-----------|--|
| 1. | Ryan Tannehill | 2019 | 5 | |
| | Warren Moon | 1991 | 5 | |
| 3. | Marcus Mariota | 2017 | 4 | |
| | Warren Moon | 1992 | 4 | |
| | Dan Pastorini | 1978 | 4 | |
| 6. | Steve McNair | 2002 | 3 | |
| | George Blanda | 1960 | 3 | |

BAUGH, MONTANA & TANNEHILL

During the 2019 season, Titans quarterback **Ryan Tannehill** accomplished a statistical feat only reached previously by a pair of Pro Football Hall of Fame quarterbacks.

Tannehill's season statistics included a 70.3 completion percentage and an average of 9.6 yards per passing attempt.

In the history of the NFL, only two previous qualifying passers have enjoyed a season in which they completed at least 70.0 percent of their passes and averaged at least 9.0 yards per attempt: **Sammy Baugh** and **Joe Montana**

Montana led the San Francisco 49ers to a Super Bowl XXIV title and won the NFL MVP award following a 1989 season in which he completed 70.2 percent of his passes (271 of 386) and averaged 9.1 yards per attempt (3,521 yards).

Baugh directed the Washington Redskins to the NFL Championship game in 1945, while completing 70.3 percent of his passes (128 of 182) and averaging 9.2 yards per attempt (1,669 yards).

Players in NFL history with a completion rate of at least 70.0 percent and a passing average of at least 9.0 yards per attempt (qualifiers only):

| Player | Team | Year | Comp % | Yards/Att | |
|----------------|---------------|------|--------|-----------|--|
| Ryan Tannehill | Tennessee | 2019 | 70.3 | 9.6 | |
| Joe Montana | San Francisco | 1989 | 70.2 | 9.1 | |
| Sammy Baugh | Washington | 1945 | 70.3 | 9.2 | |

MORE TITANS QUARTERBACKS

5 - QB LOGAN WOODSIDE 6-1, 213, 1st Year, Toledo

- ➤ Logan Woodside was re-signed by the Titans as a free agent on April 8, 2019 after spending three weeks on the Titans practice squad during the 2018 season.
- ➤ He spent the entire 2019 season on the Titans' practice squad/injured list.
- > Prior to rejoining the Titans during the 2019 offseason, he had a stint with the Alliance of American Football League's San Antonio Commanders. In seven AAF games, he completed 116-of-201 passes for 1,385 yards and seven touchdowns.
- > Woodside was originally selected by the Cincinnati Bengals in the seventh round (249th overall) of the 2018 NFL Draft.
- ➤ A native of Frankfort, Ky., he established program records at Toledo in passing yards (10,514), touchdowns (93), passing efficiency (162.87) and 300-yard games (17) during a four-year career. His 93 touchdown passes ranks fifth all-time in MAC history.
- ➤ As a senior for the Rockets in 2017, he led the MAC in completion percentage (64.2), passing efficiency (162.2), touchdowns (28), passing yards (3,882), yards per completion (14.7), and yards per attempt (9.45). He was named the MAC Offensive Player of the Year.
- ➤ Woodside attended Franklin County High School (Frankfort, Ky.) where he completed 138-of-212 passes for 2,951 yards and a school-record 41 touchdowns as a senior.

2020 Notes:

- > Against Indianapolis (11/12), made his NFL debut late in the fourth quarter but did not attempt a pass.
- > At Baltimore (11/22), completed his first NFL pass, a seven-yard strike to Nick Westbrook-Ikhine on a fake punt in the second quarter. The play resulted in a first down and ultimately led to a field goal.
- > At Jacksonville (12/13), saw action in the fourth quarter and recorded an 18-yard rushing attempt for a first down.



TITANS RUNNING BACKS

| No. | Name | Ht | Wt | Exp | College |
|-----|-------------------|------|-----|-----|-------------------|
| 41 | Blasingame, Khari | 6-0 | 233 | 2 | Vanderbilt |
| 32 | Evans, Darrynton | 5-10 | 203 | R | Appalachian State |
| 45 | Foreman, D'Onta | 6-1 | 236 | 3 | Texas |
| 22 | Henry, Derrick | 6-3 | 247 | 5 | Alabama |
| 28 | McNichols, Jeremy | 5-9 | 205 | 1 | Boise State |
| 20 | Perry, Senorise | 6-0 | 210 | 6 | Louisville |
| | | | | | |

#22 - RB DERRICK HENRY

6-3, 247, 5th Year, Alabama Click for complete bio

Running back **Derrick Henry** is in his fifth NFL season in 2020. He was selected by the Titans with the 45th overall pick in the second round of the 2016 NFL Draft and received a multi-year contract extension in 2020.



Page 44 of 117

In 2019, Henry was named to his first career Pro Bowl and added second-team Associated Press

All-Pro honors after leading the NFL in rushing in 2019. In 15 games, he totaled 1,540 yards on 303 carries (5.1 avg.), joining **Billy Cannon** (AFL, 1961), **Earl Campbell** (1978-80) and **Chris Johnson** (2009) as the only running backs in franchise history to lead their respective leagues in rushing. Henry's single-season total ranked fourth in franchise annals behind Johnson's 2009 total (2,006) and Campbell's 1979 (1,697) and 1980 (1,934) performances. He was named the FedEx Ground Player of the Year.

With 16 rushing touchdowns in 2019, Henry tied for the NFL lead (**Aaron Jones**) and finished second in team history (19 by Campbell in 1979). Adding his two receiving touchdowns, his 18 total touchdowns were third in the NFL and tied for second in franchise annals (19 by Campbell in 1979; 18 by **Bill Groman** in 1961).

Henry's performance late in the 2019 season was instrumental in the team's run to the AFC championship game. Over the final six games of the regular season plus three playoff appearances, Henry registered seven 100-yard games. During a three-game stretch (Dec. 29 at Houston, Jan. 4 at New England and Jan. 11 at Baltimore), he became the first player in NFL history to rush for at least 180 yards in three consecutive regular season and/or postseason games.

Henry authored his first career 1,000-yard season in 2018 and the 28th 1,000-yard rushing season in franchise history, totaling 1,059 yards and 12 touchdowns on 215 carries—all then-career highs.

His 2018 rushing yardage ranked second in the AFC to **Joe Mixon's** 1,168 yards, and he finished seventh in the NFL. Henry's 12 rushing touchdowns tied **James Connor** for third place in the NFL behind **Todd Gurley** (17) and **Alvin Kamara** (14).

Henry was named AFC Offensive Player of the Month for December 2018. His 625 rushing yards in the month were the most by any NFL player in any month during the season.

Against the Jacksonville Jaguars on Dec. 6, 2018, Henry recorded one of the greatest single games in franchise history in front of a national television audience. He broke Johnson's single-game franchise record (228) with 238 rushing yards, including a 99-yard touchdown run. He joined **Tony Dorsett** as the only two players in NFL history to rush for a 99-yard score.

In 2017, Henry shared time in the Titans backfield with **DeMarco Murray**. Henry led the team with 744 rushing yards on 176 carries, and he added 11 receptions for 136 yards and a touchdown. His five rushing touchdowns tied for second on the club.

As a rookie in 2016, Henry played in 15 games with one start, splitting reps in the backfield with Murray. He carried the ball 110 times for 490 yards and five touchdowns and added 137 yards on 13 receptions. Henry became the third rookie for the franchise in the "Titans era" to score at least five touchdowns in a season, joining **Vince Young** (seven rushing touchdowns in 2006) and Johnson (nine rushing and one receiving in 2008).

The Heisman Trophy winner played three seasons (2013-2015) at the

University of Alabama, where he set numerous school and SEC records while helping his team win a National Championship in 2015. He played in 39 games and totaled 602 carries for 3,591 yards and 42 rushing touchdowns and added 285 yards on 17 career receptions with three receiving scores. During Alabama's victory over Clemson in the 2016 College Football Playoff National Championship, he broke **Shaun Alexander's** record for most career rushing yards in Alabama history.

In his final collegiate season, Henry rushed for an Alabama and Southeastern Conference record 2,219 yards, which led the nation and ranked fifth in FBS history. He recorded 100-yard rushing games 10 times and had four 200-yard games during the season. His 28 rushing touchdowns were a national best and an SEC record, snapping **Tim Tebow** and **Tre Mason's** old mark of 23. In addition to the Heisman, he also won the Doak Walker Award, Walter Camp Award and Maxwell Award, among a multitude of other honors.

Henry is a native of Yulee, Fla.

2020 Notes:

- > At Denver (9/14), rushed for 116 yards on 31 carries on Monday Night Football to notch his 14th career 100-yard rushing game (regular season and playoffs). He extended his streak to 10 consecutive regular season games with at least 80 scrimmage yards. His 31 rushing attempts made up the third-highest total of his career in the regular season.
- ➤ Against Jacksonville (9/20), rushed for 84 yards on 25 carries and became the fifth player in franchise history to reach the 4,000-yard career rushing mark (4,033). He registered his third consecutive regular season game with at least 25 carries, dating back Dec. 29, 2019.
- > At Minnesota (9/27), rushed for 119 yards on 26 carries with two touchdowns, notching his 15th career 100-yard rushing game (regular season and playoffs). He became the fifth player in NFL history to have 25 or more rushing attempts in each of his team's first three games of a season, joining Buffalo's O.J. Simpson (1975), Dallas' Emmitt Smith (1994), Indianapolis' Edgerrin James (2002) and Houston's Arian Foster (2012). Henry passed Lorenzo White (4,079 career rushing yards) for fourth place on the franchise's all-time rushing list. He scored his first touchdown of the season on a one-yard plunge in the third quarter and added another one-yard touchdown run on the following series. He tallied his ninth career regular season game with at least two touchdown runs. It was his 11th career regular season game with at least two total touchdowns. He became the second player in franchise history to record 12 consecutive regular season games with at least 80 scrimmage yards, joining Chris Johnson (12 from 2009 to 2010) as the only Titans/Oilers to do so. Henry added 11 receiving yards on two catches to give him 130 total scrimmage yards, marking his 10th career regular season game with at least 130 scrimmage yards. He became the fourth player in franchise history to hit 40 career rushing touchdowns, joining Earl Campbell (73), Eddie George (64) and Chris Johnson (50).
- > Against Buffalo (10/13), rushed for 57 yards and two touchdowns on 19 attempts. It was his 10th career game with at least two rushing touchdowns. He registered a one-yard touchdown run in the second quarter and added a nine-yard score in the fourth quarter. He rushed for two touchdowns in consecutive games for the third time in his career.
- Against Houston (10/18), totaled 22 carries for 212 yards and two touchdowns, recording his third career 200-yard rushing game. It was his second-highest rushing total for a single game (238). His 212 rushing yards were fifth in franchise history and put him in ownership of three of the top six single-game rushing performances in team annals. He scored the game-winning touchdown in overtime on a five-yard run out of the Wildcat formation, registering the second "walk-off" overtime touchdown run in franchise history and the first since Vince Young's 39-yard run to win in overtime at Houston on Dec. 10, 2006. Henry added 52 receiving yards, including a 53-yard reception—the third-longest catch of his career—in overtime, to give him 264 scrimmage yards. The scrimmage yardage total placed fourth in franchise history, and it was the most scrimmage yards by a Titans player in a game since Chris Johnson's 284 on Sept. 20, 2009. Henry's total of 264 scrimmage yards was the most by any NFL player since the New York Giants' Saquon Barkley had 279 at Washington on Dec. 22, 2019. Henry scored on a 94-yard touchdown run in the fourth quarter, tying Chris Johnson for the second-longest run in franchise history behind Henry's own 99-yard touchdown run (Dec. 6, 2018 vs. Jacksonville). Henry became the fifth NFL player to record two career rushing touchdowns of 90 or more yards, joining Bo Jackson, Ahman Green, Chris Johnson and Lamar Miller. Henry joined Miller (two 97-yard touchdown runs) as the only players to ever record multiple touchdown runs of at least 94 yards. With five 70-yard (or longer) career rushing touchdowns, Henry tied Barry Sanders (five) and O.J. Simpson (five) for the third-most in NFL history



behind only Chris Johnson (seven) and Adrian Peterson (seven). Henry became the first player in NFL history to record a game with 200-plus rushing yards in three consecutive seasons. He previously accomplished the feat against Jacksonville on Dec. 6, 2018 (238) and at Houston on Dec. 29, 2019 (211). He became the NFL's 15th player since the 1970 AFL-NFL merger to record at least three career 200-yard rushing games and the first to reach the mark since Jay Ajayi had his third 200-yard rushing game in 2016. Henry joined Chris Johnson (Sept. 20, 2009 vs. Houston) as the only NFL players since 1975 with a rushing attempt of at least 90 yards and a reception of at least 50 yards in a game. He notched his 16th career 100yard rushing game, including regular season and playoffs, and his third of 2020. He recorded his third consecutive game with at least two rushing touchdowns, joining Earl Campbell (1980) and Chris Johnson (2009) as the franchise's only players to do so. Henry joined Eddie George (1996-2003) as the franchise's only players to begin their careers with at least five rushing touchdowns in five consecutive seasons. He was named the AFC Offensive Player of the Week and the FedEx Ground Player of the Week for his performance.

- ➤ Against Pittsburgh (10/25), totaled 20 rushing attempts for 75 yards and one touchdown. He scored on a one-yard plunge in the fourth quarter, reaching the end zone for the seventh time in 2020. It was his fourth consecutive game with at least one rushing touchdown. Reached 75 rushing yards for the fifth time in 2020 and for the 13th time in his last 15 games.
- ➤ At Cincinnati (11/1), totaled 112 yards and one touchdown on 18 rushing attempts, notching his fourth 100-yard rushing game of 2020 and his 17th career 100-yard rushing game (including regular season and playoff games). He scored his eighth rushing touchdown of the campaign on a three-yard run in the second quarter. On the scoring drive, he carried the ball seven times for 46 yards. It was his fifth consecutive game with at least one rushing touchdown. It marks the fifth such streak in franchise history, matching a feat he achieved in 2019 to tie Earl Campbell (1979) and DeMarco Murray (2016) for the second-longest streak in team annals.
- ➤ Against Chicago (11/8), led the team with 21 rushing attempts for 68 yards, including a 26-yard run on a touchdown drive in the fourth quarter.
- ➤ Against Indianapolis (11/12), totaled 103 yards on 19 rushing attempts and added a six-yard reception. He registered his fifth 100-yard rushing game of 2020 and his 18th career 100-yard rushing game (including regular season and playoffs).
- ➤ At Baltimore (11/22), rushed for 133 yards and a touchdown on 28 attempts, registering his 19th career 100-yard rushing game (including regular season and playoffs) and his sixth 100-yard rushing game of 2020. He scored the game-winning touchdown in overtime on a 29-yard run. It was his second "walk-off" overtime touchdown run of the season and only the third touchdown of its kind in franchise history. He accomplished the feat earlier in the season on Oct. 18 against Houston on a five-yard run. The franchise's only other game-winning rushing touchdown in overtime came on Vince Young's 39-yard run at Houston on Dec. 10, 2006. Henry became the first player in NFL history to produce more than one overtime touchdown run in a season. He joined LaDainian Tomlinson as the NFL's only players

with multiple career touchdown runs in overtime. Tomlinson had three during his career. Henry's 24-yard rushing attempt in the fourth quarter put him over the 1,000-yard mark for the third consecutive season and made him the fourth player in franchise history to record three consecutive 1,000-yard rushing seasons, along with Earl Campbell (1978–1981), Eddie George (1996–2000) and Chris Johnson (2008–2013). Henry's overtime touchdown improved his career total to 50 touchdowns (rushing and receiving), becoming the fifth player in franchise history to score at least 50 career touchdowns of any kind (Eddie George, Earl Campbell, Chris Johnson and Charlie Hennigan). Henry was named the FedEx Ground Player of the Week.

At Indianapolis (11/29), totaled 27 rushing attempts for 178 yards and three touchdowns. He hit the 100-yard mark on his 31-yard carry in the second quarter to notch his third consecutive 100-yard game. He registered his third career game with at least three rushing touchdowns with a 12-yard touchdown run in the first quarter and scoring runs of one yard and 11 yards in the second quarter. It was his 12th career game with two or more rushing touchdowns. He joined Earl Campbell (73), Eddie George (64) and Chris Johnson (50) as the only players in franchise history with 50 rushing touchdowns. On his second touchdown of the day, he passed Charlie Hennigan (51) for fourth place on the franchise's all-time touchdowns list (53) to trail only George (74), Campbell (73) and Johnson (58) on the franchise list. He went over the 5,000-yard career rushing mark on his 31-yard carry in the second quarter, becoming the fourth player in franchise history to reach the plateau, joining George (10,009), Campbell (8,574) and Johnson (7,965). In the first half alone, he totaled 17 rushing attempts for 140 yards and three touchdowns to surpass his previous first-half career high of 129 rushing yards against Jacksonville on Dec. 6, 2018. Henry became the third player in franchise history to rush for 1,200 yards and 10 touchdowns in at least two consecutive seasons, joining Campbell (1978–1981) and Johnson (2009–2010). He recorded his 20th consecutive game in the regular season and playoffs with at least 18 rushing attempts, the second-longest streak of its kind in the NFL since 1948. The only player with more consecutive 18-carry games in the regular season and postseason was Emmitt Smith, whose streak was 23 games with the Dallas Cowboys from 1995 to 1996. Henry extended his streak to eight consecutive regular season road games with at least 100 rushing yards. Going back to 1960, the streak is tied for the second-longest continuous stretch of its kind, trailing Barry Sanders' 10-game streak from 1996 to 1997 and tying Johnson's eight-game streak from 2009 to 2010. With 178 rushing yards and seven receiving yards (two receptions), his 185 scrimmage yards ranked fifth in his career. Additionally, Henry became the fourth player in NFL history with three games with at least 175 rushing yards and three rushing touchdowns in their first five seasons, joining Jim Brown (five games), LaDainian Tomlinson (three) and Adrian Peterson (three). Henry was named the FedEx Ground Player of the Week for the second consecutive week.

- ➤ **Against Cleveland (12/6),** totaled 60 yards on 15 rushing attempts (4.0 avg.) and added a nine-yard reception. He had his streak of 14 consecutive games without a fumble ended in the first quarter.
- > At Jacksonville (12/13), totaled 26 rushing attempts for 215 yards and a pair of touchdowns, logging his fourth career game with at least 200 rushing yards and two touchdowns. He became the NFL's first player to record four such performances, breaking Jim Brown's NFL record of three games that was later matched by Barry Sanders and LaDainian Tomlinson. With four career 200-yard rushing games, he tied Brown, Earl Campbell, Sanders and Tomlinson for fourth place in NFL history behind Adrian Peterson (six), O.J. Simpson (six) and Tiki Barber (five). He became the third player in NFL history with four 200-yard rushing games in his first five seasons, joining Campbell and Tomlinson. He also became the NFL's fifth player to rush for at least 175 and two touchdowns three times in a season, joining Jamal Lewis (2003), Joe Morris (1986), Tomlinson (2006) and Ricky Williams (2002). Henry's 215 rushing yards ranked fifth in franchise history for a single game and were the second-most in his career. He registered his ninth consecutive road game with at least 100 rushing yards, passing Chris Johnson (eight games from 2009-10) for the second-longest such streak in NFL history and trailing only Sanders (10 games from 1996-97). With two touchdown runs against the Jaguars, which went for 36 yards and one yard, Henry recorded his 51st and 52nd career rushing touchdowns, passing Johnson (50) for third place on the franchise's all-time rushing touchdowns list. Against the Jaguars he accounted for five rushing attempts for 75 yards and one touchdown on a single drive in the second quarter. He took a handoff on all five of the plays on the possession, which included a 22-yard carry and a 36-yard touchdown to cap the series. He had 15 rushing attempts for 122 yards and one touchdown in the first half alone. It marked his fourth career game and his second game of 2020 (Nov. 29 at Indianapolis) with at least 100 yards in the first half. His 47-yard rushing attempt in the third quarter set up a Titans touchdown on the next play and

was his ninth career rushing attempt of at least 47 yards (second of 2020).

Henry's Career Regular Season Statistics:

| Year | GP | GS | Att | Yds | Avg | Lg | TD | Rec | Yds | Avg | Lg | TD |
|---------------|----|----|-------|-------|-----|-----|----|-----|-----|------|-----|----|
| 2016 | 15 | 2 | 110 | 490 | 4.5 | 22 | 5 | 13 | 137 | 10.5 | 29 | 0 |
| 2017 | 16 | 2 | 176 | 744 | 4.2 | 75t | 5 | 11 | 136 | 12.4 | 66t | 1 |
| 2018 | 16 | 12 | 215 | 1,059 | 4.9 | 99t | 12 | 15 | 99 | 6.6 | 21 | 0 |
| 2019 | 15 | 15 | 303 | 1,540 | 5.1 | 74t | 16 | 18 | 206 | 11.4 | 75t | 2 |
| 2020 | 13 | 13 | 297 | 1,532 | 5.2 | 94t | 14 | 17 | 109 | 6.4 | 53 | 0 |
| Totals | 75 | 44 | 1.101 | 5.365 | 4.9 | 99t | 52 | 74 | 687 | 9.3 | 75t | 3 |

Henry's Career Postseason Statistics:

| Year | GP | GS | Att | Yds | Avg | Lg | TD | Rec | Yds | Avg | Lg | TD |
|--------|----|----|-----|-----|-----|-----|----|-----|-----|------|----|----|
| 2017 | 2 | 2 | 35 | 184 | 5.3 | 35t | 1 | 5 | 56 | 11.2 | 29 | 0 |
| 2019 | 3 | 3 | 83 | 446 | 5.4 | 66 | 2 | 5 | 21 | 4.2 | 22 | 0 |
| Totals | 5 | 5 | 118 | 630 | 5.3 | 66 | 3 | 10 | 77 | 7.7 | 29 | 0 |

Henry's Regular Season Single-Game Highs:

Rushing Attempts - 33 at N.Y. Giants (12/16/18)

Rushing Yards - 238 vs. Jacksonville (12/6/18)

Long Rush - 99t vs. Jacksonville (12/6/18)

Rushing Touchdowns - 4 vs. Jacksonville (12/6/18)

Receptions - 4 vs. Jacksonville (10/27/16)

Receiving Yards - 75 at Cleveland (9/8/19)

Long Reception - 75t at Cleveland (9/8/19)

Receiving Touchdowns - 1 (Three times, last at Carolina, 11/3/19)

Henry's Playoff Single-Game Highs:

Rushing Attempts - 34 at New England (1/4/20)

Rushing Yards - 195 at Baltimore (1/11/20)

Long Rush - 66 at Baltimore (1/11/20)

Rushing Touchdowns - 1 (Three times, last at Kansas City, 1/19/20)

Receptions - 3 at New England (1/13/18)

Receiving Yards - 35 at Kansas City (1/6/18)

Long Reception - 29 at Kansas City (1/6/18)

Receiving Touchdowns - (none)

2020 NFL RUSHING LEADERS

Titans running back **Derrick Henry** is currently in the lead for the NFL's 2020 rushing title.

NFL rushing leaders in 2020:

| l | Play | /er | Team | Rushing Yards | | |
|---|------|------------------|----------------------|---------------|--|--|
| l | 1. | Derrick Henry | Tennessee Titans | 1,532 | | |
| l | 2. | Dalvin Cook | Minnesota Vikings | 1,352 | | |
| l | 3. | James Robinson | Jacksonville Jaguars | 1,035 | | |
| l | 4. | Ronald Jones | Tampa Bay Buccanee | rs 900 | | |
| l | 5. | Kenyan Drake | Arizona Cardinals | 848 | | |
| l | 6. | Ezekiel Elliott | Dallas Cowboys | 832 | | |
| l | 7. | Josh Jacobs | Las Vegas Raiders | 831 | | |
| l | 8. | Aaron Jones | Green Bay Packers | 823 | | |
| l | 9. | Nick Chubb | Cleveland Browns | 799 | | |
| ١ | 10. | David Montgomery | Chicago Bears | 760 | | |
| ı | | | | | | |



GAME PREVIEW

2019 NFL RUSHING LEADERS

Week 15: Titans vs. Lions

Titans running back Derrick Henry claimed the NFL's 2019 rushing title with 1,540 yards on 303 carries (5.1 avg.). The next-closest finisher was Cleveland's Nick Chubb, who had 1,494 rushing yards.

Henry joined Billy Cannon (AFL, 1961), Earl Campbell (1978-80) and Chris Johnson (2009) as the only running backs in franchise history to lead their respective leagues in rushing.

NFL rushing leaders in 2019:

| Play | yer | Team | Rushing Yards | | |
|------|---------------------|----------------------|---------------|--|--|
| 1. | Derrick Henry | Tennessee Titans | 1,540 | | |
| 2. | Nick Chubb | Cleveland Browns | 1,494 | | |
| 3. | Christian McCaffrey | Carolina Panthers | 1,387 | | |
| 4. | Ezekiel Elliott | Dallas Cowboys | 1,357 | | |
| 5. | Chris Carson | Seattle Seahawks | 1,230 | | |
| 6. | Lamar Jackson | Baltimore Ravens | 1,206 | | |
| 7. | Leonard Fournette | Jacksonville Jaguars | 1,152 | | |
| 8. | Josh Jacobs | Oakland Raiders | 1,150 | | |
| 9. | Joe Mixon | Cincinnati Bengals | 1,137 | | |
| 10. | Dalvin Cook | Minnesota Vikings | 1,135 | | |

SINGLE-SEASON FRANCHISE RUSHING LEADERS

Derrick Henry has again recorded one of the top rushing seasons in franchise history. His current rushing yardage total ranks in the top five in Titans/Oilers annals.

In 2019, Henry led the NFL with 1,540 yards on 303 rushing attempts in 2019 (5.1 avg.). His rushing yardage total ranked fourth for a single season for the organization. Only Chris Johnson (2,006 rushing yards in 2009) and Earl Campbell (1,934 in 1980; 1,697 in 1979) have rushed for more yards than Henry for the team in a season.

Most rushing yards in a season, franchise history:

| Play | /er | Season | Att | Yds | Avg | Long | TD |
|------|---------------|--------|-----|-------|-----|------|----|
| 1. | Chris Johnson | 2009 | 358 | 2,006 | 5.6 | 91 | 14 |
| 2. | Earl Campbell | 1980 | 373 | 1,934 | 5.2 | 55 | 13 |
| 3. | Earl Campbell | 1979 | 368 | 1,697 | 4.6 | 61 | 19 |
| 4. | Derrick Henry | 2019 | 303 | 1,540 | 5.1 | 74 | 16 |
| 5. | Derrick Henry | 2020 | 297 | 1,532 | 5.2 | 94 | 14 |
| 6. | Eddie George | 2000 | 403 | 1,509 | 3.7 | 35 | 14 |
| 7. | Earl Campbell | 1978 | 302 | 1,450 | 4.8 | 81 | 13 |
| 8. | Eddie George | 1997 | 357 | 1,399 | 3.9 | 30 | 6 |
| 9. | Earl Campbell | 1981 | 361 | 1,376 | 3.8 | 43 | 10 |
| 10. | Eddie George | 1996 | 335 | 1,368 | 4.1 | 76 | 8 |
| | | | | | | | |

FRANCHISE ALL-TIME RUSHING LEADERS

On Sept. 27, 2020, Titans running back Derrick Henry passed Lorenzo White (4,079 career rushing yards) for fourth place on the franchise's all-time rushing list. Henry trails only Eddie George (10,009), Earl Campbell (8,574) and Chris Johnson (7,965) on the list.

Franchise all-time rushing leaders:

| Player | | Seasons | Rushing Yards |
|--------|-------------------|----------------|---------------|
| 1. | Eddie George | 1996-2003 | 10,009 |
| 2. | Earl Campbell | 1978-1984 | 8,574 |
| 3. | Chris Johnson | 2008-2013 | 7,965 |
| 4. | Derrick Henry | 2016-2020 | 5,365 |
| 5. | Lorenzo White | 1988–1994 | 4,079 |
| 6. | Hoyle Granger | 1966-1970,1972 | 3,514 |
| 7. | Steve McNair (QB) | 1995-2005 | 3,439 |
| 8. | Mike Rozier | 1985–1990 | 3,426 |
| 9. | Charles Tolar | 1960-1966 | 3,277 |
| 10. | Ronnie Coleman | 1974–1981 | 2,769 |
| | | | |



CARRIES/15 TOUCHDOWNS/5

Derrick Henry won the NFL's rushing title with 303 carries for 1,540 yards and 16 touchdowns in 2019.

He became the first player in franchise history and the ninth player in NFL history to produce a season with a minimum of 300 rushing attempts. a rushing average of at least 5.0 yards per carry and a minimum of 15 rushing touchdowns. The other players on the list are O.J. Simpson (1975), Terrell Davis (1998), Priest Holmes (2002), Ahman Green (2003), Larry Johnson (2005), Shaun Alexander (2005), LaDainian Tomlinson (2016) and Ezekiel Elliott (2016).

Players in NFL history with a minimum of 300 rushing attempts, 15 rushing touchdowns and a 5.0 rushing average in a single season:

| Player | Team | Season | Att | Yards | Avg | TD |
|---------------------|-------------|--------|-----|-------|-----|----|
| Derrick Henry | Tennessee | 2019 | 303 | 1,540 | 5.1 | 16 |
| Ezekiel Elliott | Dallas | 2016 | 322 | 1,631 | 5.1 | 15 |
| LaDainian Tomlinson | San Diego | 2006 | 348 | 1,815 | 5.2 | 28 |
| Shaun Alexander | Seattle | 2005 | 370 | 1,880 | 5.1 | 27 |
| Larry Johnson | Kansas City | 2005 | 336 | 1,750 | 5.2 | 20 |
| Ahman Green | Green Bay | 2003 | 355 | 1,883 | 5.3 | 15 |
| Priest Holmes | Kansas City | 2002 | 313 | 1,615 | 5.2 | 21 |
| Terrell Davis | Denver | 1998 | 392 | 2,008 | 5.1 | 21 |
| O.J. Simpson | Buffalo | 1975 | 329 | 1,817 | 5.5 | 16 |

SINGLE-SEASON RUSHING TDS, TEAM HISTORY

Derrick Henry's 16 rushing touchdowns in 2019 gave him the secondhighest single-season total in team history. Only Earl Campbell—with 19 rushing touchdowns in 1979—had more.

Most rushing touchdowns in a season, franchise history:

| Pla | yer | Season | Rushing TDs |
|-----|---------------|--------|-------------|
| 1. | Earl Campbell | 1979 | 19 |
| 2. | Derrick Henry | 2019 | 16 |
| 3. | LenDale White | 2008 | 15 |
| 4. | Derrick Henry | 2020 | 14 |
| | Eddie George | 2000 | 14 |
| | Chris Johnson | 2009 | 14 |
| 7. | Earl Campbell | 1978 | 13 |
| | Earl Campbell | 1980 | 13 |
| 9. | Derrick Henry | 2018 | 12 |
| | Earl Campbell | 1983 | 12 |
| | Eddie George | 2002 | 12 |

GAME PREVIEW

2019 TOUCHDOWN LEADERS

Titans running back Derrick Henry tied Green Bay's Aaron Jones for the NFL lead with 16 rushing touchdowns in 2019.

Additionally, Henry ranked third in the NFL with 18 total touchdowns behind Carolina's Christian McCaffrey and Jones, who each scored 19 total touchdowns.

NFL leaders in rushing touchdowns in 2019:

| Pla | yer | Team | Rushing TDs |
|-----|---------------------|-------------------|-------------|
| 1. | Derrick Henry | Tennessee Titans | 16 |
| | Aaron Jones | Green Bay Packers | 16 |
| 3. | Christian McCaffrey | Carolina Panthers | 15 |
| 4. | Dalvin Cook | Minnesota Vikings | 13 |
| 5. | Todd Gurley | Los Angeles Rams | 12 |
| | Ezekiel Elliott | Dallas Cowboys | 12 |
| 7. | Mark Ingram | Baltimore Ravens | 10 |
| 8. | Josh Allen | Buffalo Bills | 9 |
| 9. | (five tied) | | 8 |

NFL leaders in total touchdowns in 2019:

| Play | yer | Team | Total TDs |
|------|---------------------|----------------------|-----------|
| 1. | Christian McCaffrey | Carolina Panthers | 19 |
| | Aaron Jones | Green Bay Packers | 19 |
| 3. | Derrick Henry | Tennessee Titans | 18 |
| 4. | Mark Ingram | Baltimore Ravens | 15 |
| 5. | Ezekiel Elliott | Dallas Cowboys | 14 |
| | Todd Gurley | Los Angeles Rams | 14 |
| 7. | Dalvin Cook | Minnesota Vikings | 13 |
| 8. | Kenny Golladay | Detroit Lions | 11 |
| | Austin Ekeler | Los Angeles Chargers | 11 |
| 10. | (three tied) | - | 10 |
| | | | |

ACTIVE RUSHING AVERAGE LEADERS BY RBS

In passing 750 career rushing attempts on Dec. 8, 2019, Derrick Henry reached the minimum number of carries to qualify for franchise and NFL career rushing average records.

Among all active NFL running backs, Henry is at the top in career rushing average.

Best career rushing average (yards per carry) among all active NFL running backs (minimum 750 career attempts):

| Pla | yer | Rushing Average | |
|-----|-----------------|-----------------|--|
| 1. | Derrick Henry | 4.87 | |
| 2. | Adrian Peterson | 4.64 | |
| 3. | Mark Ingram | 4.59 | |
| 4. | Ezekiel Elliott | 4.52 | |
| | LeSean McCoy | 4.52 | |
| 6. | Lamar Miller | 4.33 | |
| | Alfred Morris | 4.33 | |
| 8. | Frank Gore | 4.30 | |
| 9. | Jordan Howard | 4.25 | |
| 10. | Latavius Murray | 4.18 | |
| | | | |

RUSHING YARDS SINCE WEEK 14 OF 2018

Since Dec. 6, 2018, when **Derrick Henry** set the franchise record with 238 rushing yards in a game, he has been the NFL's rushing leader. He has more rushing yards than any other player since that time.

NFL rushing yards leaders since Week 14 of 2018:

| Play | /er | Rushing Yards | |
|------|---------------------|---------------|---|
| 1. | Derrick Henry | 3,657 | _ |
| 2. | Dalvin Cook | 2,790 | |
| 3. | Nick Chubb | 2,595 | |
| 4. | Ezekiel Elliott | 2,474 | |
| 5. | Chris Carson | 2,182 | |
| 6. | Lamar Jackson | 2,166 | |
| 7. | Aaron Jones | 1,993 | |
| 8. | Josh Jacobs | 1,981 | |
| 9. | Joe Mixon | 1,978 | |
| 10. | Christian McCaffrey | 1,847 | |
| | | | |

HENRY'S CAREER 100-YARD RUSHING GAMES

| Date | Орр | VV/L | NO. | rus. | Avy. | <u>Ly</u> | <u> </u> |
|----------|-----------------|------|-----|------|------|-----------|----------|
| 12/6/18 | Jacksonville | W | 17 | 238 | 14.0 | 99t | 4 |
| 12/13/20 | at Jacksonville | W | 26 | 215 | 8.3 | 47 | 2 |
| 10/18/20 | Houston | W | 22 | 212 | 9.6 | 94t | 2 |
| 12/29/19 | at Houston | W | 32 | 211 | 6.6 | 53t | 3 |
| 1/11/20 | at Baltimore* | W | 30 | 195 | 6.5 | 66 | 0 |
| 11/10/19 | Kansas City | W | 23 | 188 | 8.2 | 68t | 2 |
| 1/4/20 | at New England | * W | 34 | 182 | 5.4 | 29 | 1 |
| 11/29/20 | at Indianapolis | W | 27 | 178 | 6.6 | 31 | 3 |
| 12/16/18 | at N.Y. Giants | W | 33 | 170 | 5.2 | 22 | 2 |
| 11/24/19 | Jacksonville | W | 19 | 159 | 8.4 | 74t | 2 |
| 1/6/18 | at Kansas City* | W | 23 | 156 | 6.8 | 35t | 1 |
| 12/1/19 | at Indianapolis | W | 26 | 149 | 5.7 | 34 | 1 |
| 11/22/20 | at Baltimore | W | 28 | 133 | 4.8 | 29t | 1 |
| 10/16/17 | Indianapolis | W | 19 | 131 | 6.9 | 72t | 1 |
| 9/27/20 | at Minnesota | W | 26 | 119 | 4.6 | 16 | 2 |
| 9/14/20 | at Denver | W | 31 | 116 | 3.7 | 13 | 0 |
| 11/1/20 | at Cincinnati | L | 18 | 112 | 6.2 | 21 | 1 |
| 12/3/17 | Houston | W | 11 | 109 | 9.9 | 75t | 1 |
| 11/12/20 | Indianapolis | L | 19 | 103 | 5.4 | 20 | 0 |
| 12/8/19 | at Oakland | W | 18 | 103 | 5.7 | 24 | 2 |
| 9/29/19 | at Atlanta | W | 27 | 100 | 3.7 | 16 | 0 |
| | | | | | | | |

* Playoffs

Week 15: Titans vs. Lions

65+ YARD SCRIMMAGE TOUCHDOWNS

Since the beginning of the 2017 campaign, Derrick Henry has scored eight total touchdowns—six rushing and two receiving—that have gone for 65 yards or more. He leads the NFL in that time period.

Most scrimmage touchdowns of 65-plus yards, 2017-20:

65+ Yard Scrimmage **Touchdowns** Player **Derrick Henry** 1. 8 Tyreek Hill 6 2. 3. Robby Anderson 4 Saquon Barkley 4 A.J. Brown Kenyan Drake JuJu Smith-Schuster Amari Cooper 3 Kareem Hunt 3 Aaron Jones 3 Christian Kirk 3 Terry McLaurin 3 Miles Sanders 3 Tyrell Williams 3

Derrick Henry's career scrimmage touchdowns of 65-plus yards:

RUSHING TDS OF 50+ YARDS

Since he entered the NFL as a second-round draft pick in 2016, Derrick Henry has had a league-high eight touchdown runs of at least 50 yards, including three such runs in 2019 and one in 2020.

Chris Johnson (11) and DeMarco Murray (two) are the only other Tennessee players in the "Titans era" (1999-present) with more than one total rushing touchdown of at least 50 yards.

Most rushing touchdowns of 50 yards or more from 2016-2020:

| Player | | Rushing TDs | |
|--------|---------------------|-------------|--|
| 1. | Derrick Henry | 8 | |
| 2. | Saquon Barkley | 6 | |
| 3. | Kenyan Drake | 4 | |
| 4. | Nick Chubb | 3 | |
| | Isaiah Crowell | 3 | |
| | Aaron Jones | 3 | |
| | Christian McCaffrey | 3 | |
| | Miles Sanders | 3 | |
| 9. | (several tied) | 2 | |
| | | | |

RUSHING IN THE FOURTH QUARTER

Since 2017, running back Derrick Henry has accumulated more rushing yards in the fourth quarter than any other NFL running back.

In 2019, 328 of Henry's 1,540 rushing yards came in the fourth quarter, which ranked third in the NFL.

In 2017, Henry accumulated 390 of his 744 rushing yards in the fourth guarter. The only player with more rushing yards in the fourth guarter that season was Kansas City's league-leading rusher, Kareem Hunt.

Most fourth-quarter rushing yards from 2017-2020:

| Player | | Att | Yds | Avg | Lg | TD | |
|--------|-------------------|-----|-------|-----|----|----|--|
| 1. | Derrick Henry | 264 | 1,414 | 5.4 | 94 | 11 | |
| 2. | Kareem Hunt | 227 | 1,033 | 4.6 | 69 | 8 | |
| 3. | Ezekiel Elliott | 239 | 1,026 | 4.3 | 27 | 10 | |
| 4. | Todd Gurley | 237 | 1,009 | 4.3 | 36 | 12 | |
| 5. | Nick Chubb | 137 | 927 | 6.8 | 88 | 9 | |
| 6. | Kenyan Drake | 171 | 860 | 5.0 | 69 | 9 | |
| 7. | Melvin Gordon | 174 | 770 | 4.4 | 43 | 4 | |
| 8. | Alvin Kamara | 168 | 769 | 4.6 | 49 | 9 | |
| 9. | Leonard Fournette | 155 | 754 | 4.9 | 90 | 5 | |
| 10. | Dalvin Cook | 153 | 748 | 4.9 | 70 | 8 | |
| | | | | | | | |

FIVE CONSEC. TEAM GAMES WITH RUSHING TD

Derrick Henry recorded a streak in 2020 of at least one rushing touchdown in five consecutive team games. It was his second such streak in as many seasons and tied for the longest such streak in franchise history. DeMarco Murray (2016) and Earl Campbell (twice—1979 and 1983) are the only other franchise players with five consecutive team games with a rushing touchdown.

Most consecutive team games with a rushing touchdown, franchise history: Consoc Toam Games

| | | | Consec. ream Games |
|-----|------------------|--------|--------------------|
| Pla | yer | Season | with a Rushing TD |
| 1. | Derrick Henry | 2020 | 5 |
| | Derrick Henry | 2019 | 5 |
| | DeMarco Murray | 2016 | 5 |
| | Earl Campbell | 1983 | 5 |
| | Earl Campbell | 1979 | 5 |
| 6. | Derrick Henry | 2018 | 4 |
| | LenDale White | 2008 | 4 |
| | Eddie George | 2000 | 4 |
| | Gary Brown | 1993 | 4 |
| | Alonzo Highsmith | 1989 | 4 |
| | Earl Campbell | 1981 | 4 |
| | Earl Campbell | 1979 | 4 |
| | · | | |

3 CONSEC. GAMES W/ 200 SCRIMMAGE YDS

From the final week of the 2019 regular season (Dec. 29 at Houston) through the Titans' first two playoff games (Jan. 4 at New England and Jan. 11 at Baltimore), Derrick Henry became the first player in NFL history to rush for at least 180 yards in three consecutive regular season or postseason games.

He also became only the third player since the 1970 NFL-AFL merger to have 200 scrimmage yards in three consecutive games. The other two players to accomplish the feat were Chicago Bears running back Walter Payton (1977) and Pittsburgh Steelers running back Le'Veon Bell (2014).

During the 2019 regular season and playoffs, Henry and Carolina Panthers running back Christian McCaffrey (two) were the only two players with multiple 200-yard scrimmage games. Together they accounted for five of the 14 such individual performances.

Most consecutive games with at least 200 scrimmage yards in the regular season and/or postseason, 1970-present:

| Player | | Team Dates | | Games | |
|--------|----------------|------------|-----------------------------|-------|--|
| 1. | Derrick Henry | Tennessee | Dec. 29, 2019-Jan. 11, 2020 | 3 | |
| | Le'Veon Bell | Pittsburgh | Nov. 17-Dec. 7, 2014 | 3 | |
| | Walter Payton | Chicago | Nov. 13-Nov. 24, 1977 | 3 | |
| 4. | (several tied) | Ü | | 2 | |

RUSHING YARDS IN A TITANS PLAYOFF GAME

On Jan. 4, 2020, Derrick Henry rushed for 182 yards and one touchdown on 34 attempts in a wild card playoff victory at New England. In doing so, he set a new franchise single-game postseason record for rushing yards in a game, surpassing Eddie George's 162 yards at Indianapolis on Jan. 16, 2000.

One week later, on Jan. 11, 2020, Henry broke his own record, going for 195 rushing yards on 30 carries at Baltimore.

Henry now owns two of the top three rushing games in franchise postseason history.

Most single-game rushing yards in franchise postseason history:

| Pla | yer | Date | Орр | Att | Yds | Avg | TD |
|-----|---------------|----------|----------|-----|-----|-----|----|
| 1. | Derrick Henry | 1/11/20 | at Bal | 30 | 195 | 6.5 | 0 |
| 2. | Derrick Henry | 1/4/20 | at NE | 34 | 182 | 5.4 | 1 |
| 3. | Eddie George | 1/16/00 | at Ind | 26 | 162 | 6.2 | 1 |
| 4. | Derrick Henry | 1/6/18 | at KC | 23 | 156 | 6.8 | 1 |
| 5. | Earl Campbell | 12/31/78 | at NE | 27 | 118 | 4.4 | 1 |
| 6. | Eddie George | 1/8/00 | Buf | 29 | 106 | 3.7 | 0 |
| 7. | Eddie George | 1/30/00 | StL (SB) | 28 | 95 | 3.4 | 2 |
| | | | | | | | |

SCRIMMAGE YARDS IN A TITANS PLAYOFF GAME

Derrick Henry's 182 rushing yards and 22 receiving yards in the team's wild card playoff victory at New England on Jan. 4, 2020 gave him a franchise-record 204 scrimmage yards.

Henry broke his own record of 191 scrimmage yards in a wild card playoff contest at Kansas City on Jan. 6, 2018 (156 rushing, 35 receiving).

On Jan. 11, 2020, one week after establishing the current record, Henry had 202 scrimmage yards (195 rushing, seven receiving) at Baltimore, giving him the three biggest scrimmage yards totals in franchise postseason history.

Prior to Henry, the organization record stood for 57 years. It was set on Jan. 1, 1961, when Billy Cannon had 178 scrimmage yards against the Los Angeles Chargers.

Most single-game scrimmage yards in franchise postseason history:

| | | | | Rush | Rec | Scrim | |
|------|---------------|----------|--------|-------|-------|-------|--|
| Play | /er | Date | Орр | Yards | Yards | Yards | |
| 1. | Derrick Henry | 1/4/20 | at NE | 182 | 22 | 204 | |
| 2. | Derrick Henry | 1/11/20 | at Bal | 195 | 7 | 202 | |
| 3. | Derrick Henry | 1/6/18 | at KC | 156 | 35 | 191 | |
| 4. | Billy Cannon | 1/1/61 | LAC | 50 | 128 | 178 | |
| 5. | Eddie George | 1/16/00 | at Ind | 162 | 14 | 176 | |
| 6. | Eddie George | 1/7/01 | Bal | 91 | 52 | 143 | |
| 7. | Ernest Givins | 12/31/89 | at Pit | 0 | 136 | 136 | |

RUSHING YARDS IN A SINGLE POSTSEASON

Derrick Henry accumulated 446 rushing yards during the 2019 playoffs. He had 182 yards on 34 carries in the wild card round at New England, followed by 195 yards on 30 attempts in the divisional round at Baltimore. In the AFC championship game, he had 69 yards on 19 rushing attempts.

Henry's average of 148.7 rushing yards per game ranked fourth in NFL history for players with at least two games played. Only a trio of Pro Football Hall of Fame members—Denver Broncos running back **Terrell Davis** (156.0 in 1998), Los Angeles Raiders running back **Marcus Allen** (155.3 in 1983) and Washington Redskins running back **John Riggins** (152.5 in 1982) have averaged more rushing yards in a single postseason than Henry.

In Titans/Oilers history, **Eddie George** established the previous record for average rushing yards in a single postseason during the 1999 playoffs. In four games, George carried the ball 108 times for 449 yards, or an average of 112.3 yards per contest.

Most rushing yards per game in a single NFL postseason (minimum two games):

| | | | | | Rush | Per |
|------|-----------------|--------------|--------|-------|-------|-------|
| Play | /er | Team | Season | Games | Yards | Game |
| 1. | Terrell Davis | Denver | 1998 | 3 | 468 | 156.0 |
| 2. | Marcus Allen | L.A. Raiders | 1983 | 3 | 466 | 155.3 |
| 3. | John Riggins | Washington | 1982 | 4 | 610 | 152.5 |
| 4. | Derrick Henry | Tennessee | 2019 | 3 | 446 | 148.7 |
| 5. | Eric Dickerson | L.A. Rams | 1985 | 2 | 294 | 147.0 |
| 6. | Terrell Davis | Denver | 1997 | 4 | 581 | 145.3 |
| 7. | Arian Foster | Houston | 2011 | 2 | 285 | 142.5 |
| 8. | Thurman Thomas | Buffalo | 1990 | 3 | 390 | 130.0 |
| 9. | Brian Westbrook | Philadelphia | 2006 | 2 | 257 | 128.5 |
| 10. | Fred Taylor | Jacksonville | 1998 | 2 | 248 | 124.0 |
| | | | | | | |

George's 449 yards during the team's run to Super Bowl XXXIV also established the franchise benchmark for most total rushing yards in a single postseason. Henry came within three yards of the mark in one fewer game.

Most rushing yards in a single postseason, franchise history:

| Player | | Season | Games | Rush Yards | |
|--------|----------------------|--------|-------|------------|--|
| 1. | Eddie George | 1999 | 4 | 449 | |
| 2. | Derrick Henry | 2019 | 3 | 446 | |
| 3. | Earl Campbell | 1978 | 3 | 264 | |
| 4. | Steve McNair | 1999 | 4 | 209 | |
| 5. | Derrick Henry | 2017 | 2 | 184 | |

Henry's 2019 playoff rushing yardage total ranked sixth in NFL history. It was the most by any NFL player since George's 1999 postseason.

Most total rushing yards in a single NFL postseason:

| | | | | Rush | |
|----------------|--|--|---|---|---|
| yer | Team | Season | Games | Yards | |
| John Riggins | Washington | 1982 | 4 | 610 | |
| Terrell Davis | Denver | 1997 | 4 | 581 | |
| Terrell Davis | Denver | 1998 | 3 | 468 | |
| Marcus Allen | L.A. Raiders | 1983 | 3 | 466 | |
| Eddie George | Tennessee | 1999 | 4 | 449 | |
| Derrick Henry | Tennessee | 2019 | 3 | 446 | |
| Thurman Thomas | Buffalo | 1990 | 3 | 390 | |
| Natrone Means | Jacksonville | 1996 | 3 | 358 | |
| Le'Veon Bell | Pittsburgh | 2016 | 3 | 357 | |
| Freeman McNeil | N.Y. Jets | 1982 | 3 | 349 | |
| | John Riggins Terrell Davis Terrell Davis Marcus Allen Eddie George Derrick Henry Thurman Thomas Natrone Means Le'Veon Bell | John Riggins Terrell Davis Terrell Davis Terrell Davis Marcus Allen Eddie George Derrick Henry Thurman Thomas Natrone Means Le'Veon Bell Venture Denver L.A. Raiders Tennessee Tennessee Buffalo Jacksonville Pittsburgh | John Riggins Washington 1982 Terrell Davis Denver 1997 Terrell Davis Denver 1998 Marcus Allen L.A. Raiders 1983 Eddie George Tennessee 1999 Derrick Henry Tennessee 2019 Thurman Thomas Buffalo 1990 Natrone Means Jacksonville 1996 Le'Veon Bell Pittsburgh 2016 | John Riggins Washington 1982 4 Terrell Davis Denver 1997 4 Terrell Davis Denver 1998 3 Marcus Allen L.A. Raiders 1983 3 Eddie George Tennessee 1999 4 Derrick Henry Tennessee 2019 3 Thurman Thomas Buffalo 1990 3 Natrone Means Jacksonville 1996 3 Le'Veon Bell Pittsburgh 2016 3 | yer Team Season Games Yards John Riggins Washington 1982 4 610 Terrell Davis Denver 1997 4 581 Terrell Davis Denver 1998 3 468 Marcus Allen L.A. Raiders 1983 3 466 Eddie George Tennessee 1999 4 449 Derrick Henry Tennessee 2019 3 446 Thurman Thomas Buffalo 1990 3 390 Natrone Means Jacksonville 1996 3 358 Le'Veon Bell Pittsburgh 2016 3 357 |



FRANCHISE PLAYOFF RUSHING LEADERS

By improving his career playoff totals to 630 rushing yards on 118 attempts, **Derrick Henry** vaulted up the franchise's all-time postseason rushing list in 2019.

On Jan. 11, 2020, he passed **Earl Campbell** (420 career postseason rushing yards) for second place on the list, and he now trails only **Eddie George** (776).

Franchise career postseason rushing leaders:

| Player | | Games | Att | Yards | Avg | TD | |
|--------|----------------------|-------|-----|-------|-----|----|--|
| 1. | Eddie George | 9 | 206 | 776 | 3.8 | 5 | |
| 2. | Derrick Henry | 5 | 118 | 630 | 5.3 | 3 | |
| 3. | Earl Campbell | 6 | 135 | 420 | 3.1 | 4 | |
| 4. | Steve McNair | 9 | 54 | 349 | 6.5 | 6 | |
| 5. | Lorenzo White | 7 | 76 | 264 | 3.5 | 1 | |

2018-20 RUSHING TOUCHDOWN LEADERS

Since **Derrick Henry** became the team's primary ball carrier in 2018, his 40 rushing touchdowns are the most in the NFL.

NFL leaders in rushing touchdowns from 2018 to 2020:

| Player | | Rushing Touchdowns | |
|--------|---------------------|--------------------|--|
| 1. | Derrick Henry | 42 | |
| 2. | Todd Gurley | 38 | |
| 3. | Aaron Jones | 31 | |
| 4. | Alvin Kamara | 29 | |
| | Dalvin Cook | 29 | |
| 6. | Christian McCaffrey | 27 | |
| 7. | Melvin Gordon | 24 | |
| 8. | Ezekiel Elliott | 23 | |
| | Nick Chubb | 23 | |
| | Josh Allen | 23 | |

2018 NFL RUSHING LEADERS

Derrick Henry recorded 215 carries in 2018 for 1,059 yards. He ranked second in the AFC in rushing yardage behind Cincinnati's **Joe Mixon** (1,168) and ranked seventh overall in the NFL.

NFL rushing leaders in 2018 (rushing yards):

| | Play | /er | Team | Rushing Yards |
|---|------|---------------------|---------------------|---------------|
| | 1. | Ezekiel Elliott | Dallas Cowboys | 1,434 |
| | 2. | Saquon Barkley | New York Giants | 1,307 |
| | 3. | Todd Gurley | Los Angeles Rams | 1,251 |
| | 4. | Joe Mixon | Cincinnati Bengals | 1,168 |
| | 5. | Chris Carson | Seattle Seahawks | 1,151 |
| | 6. | Christian McCaffrey | Carolina Panthers | 1,098 |
| | 7. | Derrick Henry | Tennessee Titans | 1,059 |
| | 8. | Adrian Peterson | Washington Redskins | 1,042 |
| 1 | 9. | Phillip Lindsay | Denver Broncos | 1,037 |
| | 10. | Nick Chubb | Cleveland Browns | 996 |

2018 RUSHING TOUCHDOWN LEADERS

Derrick Henry's scored a career-high 12 rushing touchdowns in 2018. He tied for the third-highest rushing touchdown total in the NFL.

Henry became the first Titans player with 12 rushing touchdowns in a season since **Chris Johnson** had 14 rushing touchdowns in 2009.

Most rushing touchdowns in 2018:

| Player | | Team | Rushing TDs |
|--------|-----------------|----------------------|-------------|
| 1. | Todd Gurley | Los Angeles Rams | 17 |
| 2. | Alvin Kamara | New Orleans Saints | 14 |
| 3. | Derrick Henry | Tennessee Titans | 12 |
| 4. | James Conner | Pittsburgh Steelers | 12 |
| 5. | Saquon Barkley | New York Giants | 11 |
| 6. | Melvin Gordon | Los Angeles Chargers | 10 |
| 7. | Phillip Lindsay | Denver Broncos | 9 |
| 8. | Chris Carson | Seattle Seahawks | 9 |
| 9. | Marlon Mack | Indianapolis Colts | 9 |
| 10. | Jordan Howard | Chicago Bears | 9 |
| | | | |

DECEMBER TO REMEMBER

In five games in the month of December 2018, **Derrick Henry's** rushing totals included 97 carries for 625 yards and eight touchdowns. His 625 yards were the most by any NFL player in any calendar month in 2018.

Additionally, Henry authored one of only four calendar months for the franchise since 1970 in which a player rushed for at least 600 yards. **Chris Johnson** (800 rushing yards in November 2009) and **Earl Campbell** (633 in October 1980; 662 in November 1980) were the organization's only other players to accomplish the feat in that timespan.

Henry's December rushing totals included 40 yards against the New York Jets (Dec. 2), a franchise-record 238 yards against the Jacksonville Jaguars (Dec. 6), 170 yards at the New York Giants (Dec. 16), 84 yards against the Washington Redskins (Dec. 22) and 93 yards against the Indianapolis Colts (Dec. 30).

For his efforts, Henry was named AFC Offensive Player of the Month.

Titans/Oilers with 500 rushing yards in any calendar month from 1970-2019 (includes playoffs):

| Play | /er | Season | Month | Rushing Yards |
|------|----------------|--------|-----------|---------------|
| 1. | Chris Johnson | 2009 | November | 800 |
| 2. | Earl Campbell | 1980 | November | 662 |
| 3. | Earl Campbell | 1980 | October | 633 |
| 4. | Derrick Henry | 2018 | December | 625 |
| 5. | Earl Campbell | 1979 | September | 569 |
| 6. | Derrick Henry | 2019 | December | 549 |
| 7. | Eddie George | 2000 | October | 548 |
| 8. | Earl Campbell | 1979 | November | 534 |
| 9. | DeMarco Murray | 2016 | October | 511 |
| 10. | Earl Campbell | 1981 | October | 510 |

RUSHING YARDS IN A TWO-GAME SPAN

Following a franchise-record 238 rushing yards against the Jackson-ville Jaguars on Dec. 6, 2018, **Derrick Henry** then totaled 170 rushing yards at the New York Giants on Dec. 16 to give him a franchise record of 408 rushing yards in a two-game span.

The previous record of 405 rushing yards in two games was set by **Earl Campbell** in 1980, when Campbell posted 203 yards against Tampa Bay (Oct. 19) and 202 yards against Cincinnati (Oct. 26).

Most total rushing yards in two consecutive games, franchise history:

| Player | Game 1 | Yds | Game 2 | Yds | Total |
|-------------|---------------------|-----|------------------|-----|-------|
| Derrick Hei | nry 12/6/18 vs. Jax | 238 | 12/16/18 at NYG | 170 | 408 |
| Farl Campb | ell 10/19/80 vs TB | 203 | 10/26/80 vs. Cin | 202 | 405 |

RECORD-SETTING NIGHT

On Dec. 6, 2018, **Derrick Henry** had one of the most memorable rushing performances in NFL history on Thursday Night Football. He rushed for a team-record 238 yards and four touchdowns (tied), including a 99-yard touchdown run.

WATCH: Highlights from Derrick Henry's performance on 12/6/18

Henry's 238 rushing yards set a new franchise record, breaking **Chris Johnson's** mark of 228 yards against the Jaguars on Nov. 1, 2009. It was the highest single-game rushing total in the NFL in 2018 and the league's highest total since **Doug Martin's** 251 rushing yards for the Tampa Bay Buccaneers against the Oakland Raiders on Nov. 4, 2012.

Most rushing yards in a game, franchise history:

Week 15: Titans vs. Lions

| | | | F | Rushing | |
|------|---------------|----------|-----------------|---------|--|
| Play | /er | Date | Opponent | Yards | |
| 1. | Derrick Henry | 12/6/18 | Jacksonville | 238 | |
| 2. | Chris Johnson | 11/1/09 | Jacksonville | 228 | |
| 3. | Eddie George | 8/31/97 | Oakland | 216 | |
| | Billy Cannon | 12/10/61 | at New York | 216 | |
| 5. | Derrick Henry | 12/13/20 | at Jacksonville | 215 | |
| 6. | Derrick Henry | 10/18/20 | Houston | 212 | |
| 7. | Derrick Henry | 12/29/19 | at Houston | 211 | |
| 8. | Earl Campbell | 11/16/80 | at Chicago | 203 | |
| | Earl Campbell | 10/19/80 | Tampa Bay | 203 | |
| 10. | Earl Campbell | 10/26/80 | Cincinnati | 202 | |

In the second quarter, Henry took a handoff from **Marcus Mariota** inside his own one-yard line and raced 99 yards for a touchdown. It was the second 99-yard run in NFL history, tying **Tony Dorsett's** record-setting touchdown run for the Dallas Cowboys against the Minnesota Vikings on Jan. 3, 1983. It was also the team record, topping Johnson's 94-yard touchdown run against the New York Jets on Dec. 17, 2012. The only other runs in franchise history of at least 90 yards were Johnson's 91-yard rush against the Houston Texans on Sept. 20, 2009 and a 91-yarder by Sid Blanks against the Jets on Dec. 13, 1964.

Henry's 99-yard touchdown run tied for the longest scrimmage play in NFL history. It was the 15th such play, including his and Dorsett's runs and 13 passing plays. The last 99-yard scrimmage play before Henry's was New York Giants wide receiver **Victor Cruz's** 99-yard reception from **Eli Manning** against the New York Jets on Dec. 24, 2011.

Longest runs from scrimmage in NFL history:

| | | | | | Rusning |
|--------|---------------|------------|----------|----------------|---------|
| Player | | Team | Date | Opponent | Yards |
| 1. | Derrick Henry | Tennessee | 12/6/18 | Jacksonville | 99t |
| | Tony Dorsett | Dallas | 1/3/83 | Minnesota | 99t |
| 3. | Ronald Jones | Tampa Bay | 11/15/20 | Carolina | 98t |
| | Ahman Green | Green Bay | 12/28/03 | Denver | 98t |
| 5. | Lamar Miller | Houston | 11/26/18 | Tennessee | 97t |
| | Lamar Miller | Miami | 12/28/14 | N.Y. Jets | 97t |
| | Andy Uram | Green Bay | 10/8/39 | Chi. Cardinals | 97t |
| | Bob Gage | Pittsburgh | 12/4/49 | Chi. Bears | 97t |

Henry scored on a three-yard run in the first quarter, a 99-yard run in the second quarter, a 16-yard run in the third quarter, and finally a 54-yard run in the third quarter. He tied the franchise record and became the third player in franchise history to rush for four touchdowns in a game, joining Earl Campbell (against Miami on Nov. 20, 1978) and Lorenzo White (against Cleveland on Dec. 9, 1990).

The only franchise player with more overall touchdowns in a game than Henry was Oilers running back **Billy Cannon**, who had five total touchdowns (three rushing, two receiving) at the New York Titans on Dec. 10, 1961. Henry became the first NFL player with four rushing touchdowns in a game since New England Patriots running back **Jonas Gray** at Indianapolis on Nov. 16, 2014.

Most rushing touchdowns in a game, franchise history:

| Pla | yer | Date | Opponent | Rushing Touchdowns |
|-----|----------------|----------|--------------|-----------------------|
| 1. | Derrick Henry | 12/6/18 | Jacksonville | 4 |
| | Lorenzo White | 12/9/90 | Cleveland | 4 |
| | Earl Campbell | 11/20/78 | Miami | 4 |
| 4. | (several tied) | | | 3 |

Additionally, Henry's rushing performance against the Jaguars accomplished the following:

- > He became the ninth NFL player since 1975 with at least one 90-yard run and at least one 60-yard reception in his career. The others were Tony Dorsett, Garrison Hearst, Tiki Barber, Chris Johnson, Jamaal Charles, Herschel Walker, Warrick Dunn and Adrian Peterson.
- ➤ Henry became the seventh NFL player since the 1970 AFL-NFL merger with at least four rushing touchdowns and at least 200 rushing yards in a game, joining Clinton Portis, Barry Sanders, Doug Martin, Jonas Gray, Mike Anderson and Corey Dillon. Henry became the first to accomplish the feat in fewer than 20 carries (17).
- > Henry recorded his NFL-high three rushing attempts of at least 70 yards since the beginning of the 2017. Leonard Fournette (two) was the only other player with more than one through 14 weeks of the 2018 campaign.
- He matched former Titans running back Chris Johnson as the only players in NFL history with a rushing touchdown of at least 90 yards and a rushing touchdown of at least 50 yards in the same game. Johnson accomplished the feat against the Houston Texans on Sept. 20, 2009.
- His 24 points tied for the fourth-highest single-game total in franchise history, trailing only Billy Cannon (30 on Dec. 10, 1961), Rob Bironas (26 on Oct. 21, 2007) and George Blanda (26 on Sept. 18, 1960). Earl Campbell (Nov. 20, 1978) and Lorenzo White (Dec. 9, 1990) also had 24 points on four touchdowns in a single game.
- ➤ His 238 rushing yards and four rushing touchdowns were each the most in any Thursday Night Football game in history.

34 total touchdowns with 25 rushing, six receiving and a program-record three as a kick returner. Totaled 11 runs of at least 50 yards in his final two seasons.

2020 Notes:

Week 15: Titans vs. Lions

- > At Minnesota (9/27), made his NFL debut and recorded three rushing attempts for nine vards.
- Placed on injured reserve on Oct. 15 and activated on Dec. 7.

45 - RB D'ONTA FOREMAN

6-1, 236, 3rd Year, Texas

- > Joined the Titans practice squad on Sept. 29, 2020 and promoted to the 53-man roster on Nov. 7.
- > Originally entered the NFL as a third-round pick (89th overall) of the Houston Texans in the 2017 NFL Draft.
- > Prior to his arrival in Tennessee, the University of Texas product appeared in 11 NFL contests with one start over two seasons (2017-18) with the Texans.

He posted 326 rushing yards on 85 carries with two rushing touchdowns and added eight catches for 111 yards with a receiving score.

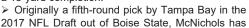
> Foreman was released by the Texans during the 2019 preseason and was claimed off waivers by the Indianapolis Colts. He did not see any game action in 2019 after being waived injured by the Colts prior to the regular season.

2020 Notes:

- > At Cincinnati (11/1), made his first appearance in a Titans uniform and totaled five rushing attempts for 37 yards, including a 15-yard rushing attempt in the third quarter.
- > Against Indianapolis (11/12), caught a five-yard touchdown pass from Ryan Tannehill in the first quarter to register his second career touchdown reception (first of 2020). He totaled 18 yards on seven rushing attempts in addition to his touchdown catch.
- > At Indianapolis (11/29), recorded 28 yards on four carries.

28 - RB JEREMY McNICHOLS 5-9, 205, 1st Year, Boise State

> The Long Beach, Calif. native was re-signed by the Titans on August 26, 2020. He previously spent time on the Titans practice squad in 2018 and played the 2019 preseason with Tennessee, rushing for 108 yards on 26 carries. He also scored a touchdown on a 15-yard completion.



also spent time with the Jaguars, Bears, Broncos, Colts, and 49ers, playing in five games and registering four carries for eight yards.

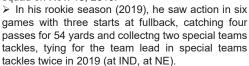
- ➤ His junior year at Boise State (2016), he finished with 1,709 rushing yards (third in Boise State single-season history) and 23 rushing touchdowns (fourth) on 314 attempts (second). McNichols also caught 37 passes for 474 yards and four touchdowns. His 27 total touchdowns ranked second in the nation and third all-time in a single season at Boise State, while his 2,255 all-purpose yards were the second-most in a season in Boise State history.
- ➤ He set a Boise State record with 40 carries against Colorado State and posted just the fifth 100-100 game (100 rushing yards and 100 receiving yards) in Boise State history against BYU.

- > Spent the first two weeks of the 2020 season on the practice squad but played in each of the first two games after being elevated to the active roster (standard elevation).
- Signed to the 53-man roster from the practice squad on Sept. 23.
- > Against Buffalo (10/13), set career highs with nine carries and 28 rushing yards.
- > Against Houston (10/18), set a career high with 51 rushing yards on five attempts, including a career-long 20-yard run in the third quarter. He helped set up the game-winning touchdown in overtime with a 17-yard run.
- > At Cincinnati (11/1), rushed for 49 yards on four attempts, including a
- > Against Indianapolis (11/12), rushed for 26 yards on three attempts, including a 16-yard run in the fourth quarter. He added an eight-yard reception.
- At Indianapolis (11/29), rushed for 20 yards on eight attempts.
- Against Cleveland (12/6), caught three passes for 15 yards and totaled two rushing attempts for two yards, including his first career touchdown. He scored on a one-yard run in the fourth quarter.

MORE TITANS RUNNING BACKS

41 - RB/FB KHARI BLASINGAME 6-0, 233, 2nd Year, Vanderbilt

> Blasingame was signed by the Titans to their active roster from the Minnesota Vikings' practice squad on Nov. 13, 2019.





- > The former Vanderbilt product played in all three postseason contests with a start at fullback and notched two special teams tackles and a forced fumble on coverage units.
- Made his first career start in his NFL debut against Jacksonville (11/24/19)
- Amassed 997 rushing yards and 15 rushing scores as well as 35 catches for 380 yards and two receiving touchdowns during his collegiate career at
- > The New Market, Ala., native was originally signed by the Minnesota Vikings as a rookie free agent on May 3, 2019.

2020 Notes:

- > Placed on the reserve/COVID-19 list on Oct. 5 and removed from the list on Oct. 16.
- > At Indianapolis (11/29), recorded a 16-yard reception and helped block for Titans' ball carriers to gain 229 rushing yards, including 178 rushing yards by Derrick Henry.


32 - RB DARRYNTON EVANS

5-10, 203, Rookie, Appalachian State

- > The Oak Hill, Fla., native was selected by the Titans in the third round (93rd overall) of the 2020 NFL Draft.
- In three on-field seasons at Appalachian State (2016, 2018-19), Evans appeared in 39 games and made 22 starts.
- ➤ He was a two-time All-Sun Belt first-team selection and was the Sun Belt's Offensive Player of the Year
- in 2019. Evans was a two-time Sun Belt Championship Game MVP and MVP of the 2019 New Orleans Bowl.
- > He finished his career with 2,884 rushing yards (ninth all-time at Appalachian State) despite being the primary running back for just 23 career games. Set school records for most career rushes without a fumble (482) and single-season rushes without a fumble (255 in 2019). Had 4,642 all-purpose yards, including 1,439 yards on kickoff returns and 319 yards as a receiver, plus 14 passing yards on a forward-flipped jet sweep. Scored







- > Perry was signed by the Titans as a free agent on April 30, 2020 after originally signing as a rookie free agent with the Chicago Bears in 2014 and later spending time with the Dolphins and Bills.
- Prior to joining the Titans, his totals included 11 rushing attempts for 33 yards and three receptions for three yards in 59 career games. He also returned 23 career kickoffs for 456 yards (19.8 avg.).



- In 2019, he appeared in 11 games for the Bills, totaling three carriers for three yards. He added six special teams tackles, which ranked second on the team
- In four seasons (2010-13) at Louisville, he played in 46 games with six starts and posted 289 carries for 1,409 yards and 18 touchdowns to go along with 36 receptions for 359 yards and a score. Tallied 22 kickoff returns for 513 yards. Collected 30 tackles and a forced fumble on special teams. 2020 Notes:
- > Against Jacksonville (9/20), totaled two carries for nine yards, including a six-yard run for a first down during a third-quarter touchdown drive. They were his first two rushing attempts with the Titans.
- Placed on injured reserve on Sept. 23.
- Activated from injured reserve on Nov. 18.



TITANS TIGHT ENDS


| <u>No.</u> | Name | Ht | Wt | Exp | College |
|------------|------------------|-----|-----|-----|-----------------------|
| 86 | Firkser, Anthony | 6-2 | 246 | 3 | Harvard |
| 85 | Pruitt, MyCole | 6-2 | 245 | 5 | Southern Illinois |
| 81 | Smith, Jonnu | 6-3 | 248 | 4 | Florida International |
| 87 | Swaim, Geoff | 6-4 | 260 | 6 | Texas |

#81 - TE JONNU SMITH

6-3, 248, 4th Year, Florida International Click for complete bio

Tight end Jonnu Smith is in his fourth NFL season in 2020. He was selected by the Titans in the third round (100th overall) of the 2017 NFL Draft.

In 2019, Smith returned from a serious knee injury in 2018 to play in all 16 games with a careerhigh 14 starts. He set career highs with 35 receptions and 439 receiving yards and tied his career high with



three touchdown catches. In the playoffs, he started all three games and contributed six receptions for 59 yards and one touchdown. He was named the team's 2019 Ed Block Courage Award recipient.

Smith's 2018 campaign came to a premature end when he suffered a knee injury against the Jacksonville Jaguars on Dec. 6 and was subsequently placed on injured reserve on Dec. 11. Prior to the injury, he played in 13 games with 12 starts and achieved then-career highs with 20 receptions, 258 receiving yards and three touchdowns. He led the club's tight ends in all three categories at the time of his injury.

During the 2017 regular season, Smith was one of three rookie tight ends to appear in all 16 games (Gerald Everett and David Njoku) and one of two rookie tight ends with at least 13 starts (O.J. Howard). He caught 18 passes for 157 yards and two touchdowns, ranking fifth among all rookie tight end in receptions. He also caught three passes for 19 yards in two postseason games.

Smith concluded his four-year career at Florida International University's all-time leader among tight ends in receptions and receiving yards, totaling 178 receptions for 2,001 yards and 18 touchdowns. On the school's all-time receiving list, regardless of position, Smith finished fourth in receptions, fifth in receiving yards and third in receiving touchdowns.

Smith finished his collegiate career registering at least one reception in

every game he played. The 43-game streak was the second-longest streak of its kind in school annals.

During his senior campaign, he started 11 games and earned secondteam All-Conference USA honors. He registered 42 receptions for 506 yards and four touchdowns.

As a sophomore (2014), led all college tight ends with 61 receptions. 710 receiving yards and eight touchdown catches.

Smith is a native of Philadelphia, Pa.

- > At Denver (9/14), totaled four receptions for 36 yards, including a oneyard touchdown reception on a pass from Ryan Tannehill in the fourth quarter. It was his ninth career touchdown reception. He also recorded a 22-yard reception on a screen play in the first quarter.
- > Against Jacksonville (9/20), led the team with a career-high 84 receiving yards on four receptions, including a pair of touchdown catches. He set a career long with a 63-yard reception on the first play from scrimmage. His touchdowns included a 13-yard grab in the first quarter and a fouryard reception in the second quarter. It marked his first career game with multiple touchdowns. He improved his season total to three touchdown receptions after also posting a one-yard touchdown catch in the season opener at Denver, and it marked the third time in his career with at least one touchdown in back-to-back games. He improved his career total to 11 touchdown receptions. Additionally, he drew a 22-yard pass interference penalty in the second quarter on third down.
- > At Minnesota (9/27), tied for the team lead with five receptions for a total of 61 yards. He went over the 1,000-yard career receiving mark with his 21yard grab in the third guarter.
- > Against Buffalo (10/13), registered five receptions for 40 yards and a team-high two touchdowns. His two touchdowns tied his career high, established two games earlier against Jacksonville (Sept. 20). His touchdown grabs against the Bills included a four-yard catch in the third guarter and a seven-yarder in the fourth guarter. He surpassed his previous career high for a season of three touchdown catches (2018 and 2019).
- Against Houston (10/18), logged his 50th career regular season game and recorded one reception for 13 yards before leaving the game with an injury.
- Against Pittsburgh (10/25), caught one pass for nine yards.
- > At Cincinnati (11/1), caught two passes for 29 yards, including a long reception of 19 yards.
- > Against Chicago (11/8), caught two passes for 32 yards and a touchdown. He helped extend the Titans' lead in the fourth quarter with a 30-yard reception and a two-yard touchdown catch on the next play. It gave him six touchdown receptions in 2020 to extend his career high, and it made him the first Titans tight end with at least six touchdown receptions in a season since Delanie Walker (seven) in 2016.
- > Against Indianapolis (11/12), posted two receptions for 14 yards and also recorded his first career rushing touchdown on a one-yard run in the second quarter. He became the fourth NFL tight end with a rushing touchdown in 2020, joining Indianapolis' Trey Burton, the L.A. Rams' Gerald Everett and the N.Y. Giants' Evan Engram. Smith became the first Titans tight end with a rushing touchdown since Delanie Walker at Jacksonville on
- > At Baltimore (11/22), totaled four receptions for 20 yards with one







touchdown. On a one-yard touchdown catch on a pass from Ryan Tannehill in the first quarter, he established his first career three-game streak with at least one touchdown in each contest (rushing or receiving). With his seventh touchdown catch of 2020, he tied Delanie Walker (seven touchdown receptions in 2016) for the most single-season touchdown receptions by a tight end in the franchise's "Titans era" (1999–present). On his first catch, an eight-yarder in the first quarter, he notched his 100th career reception. He became the 12th tight end in franchise history to reach the mark.

- > Against Cleveland (12/6), he was inactive with a knee injury.
- > At Jacksonville (12/13), caught two passes for 20 yards.

Smith's Career Regular Season Statistics:

| Year | GP | GS | Rec | Yds | Avg | Lg | TD |
|--------|----|----|-----|-------|------|-----|----|
| 2017 | 16 | 13 | 18 | 157 | 8.7 | 32t | 2 |
| 2018 | 13 | 12 | 20 | 258 | 12.9 | 61t | 3 |
| 2019 | 16 | 14 | 35 | 439 | 12.5 | 57 | 3 |
| 2020 | 12 | 11 | 32 | 358 | 11.2 | 63 | 7 |
| Totals | 57 | 50 | 105 | 1,212 | 11.5 | 63 | 15 |

Smith's Career Postseason Statistics:

| Year | GP | GS | Rec | Yds | Avg | Lg | TD |
|--------|----|----|-----|-----|-----|----|----|
| 2017 | 2 | 1 | 3 | 19 | 6.3 | 10 | 0 |
| 2019 | 3 | 3 | 6 | 59 | 9.8 | 22 | 1 |
| Totals | 5 | 4 | 9 | 78 | 8.7 | 22 | 1 |

Smith's NFL Regular Season Single-Game Highs:

Receptions - 6 (Twice, last vs. Tampa Bay, 10/27/19)

Receiving Yards - 84 vs. Jacksonville (9/20/20)

Long Reception - 63 vs. Jacksonville (9/20/20)

Touchdowns - 2 (Twice, last vs. Buffalo, 10/13/20)

Smith's NFL Playoff Single-Game Highs:

Receptions - 3 at Kansas City (1/19/20)

Receiving Yards - 38 at Kansas City (1/19/20)

Long Reception - 22 at Kansas City (1/19/20)

Receiving Touchdowns - 1 at Baltimore (1/11/20)

TOUCHDOWNS BY TIGHT ENDS

Tight end **Jonnu Smith** ranks third among NFL tight ends in total touchdowns in 2020. He has reached the end zone on seven receptions and once on a rushing play.

Most total touchdowns among NFL tight ends in 2020:

| | | | Rec | Rush | Total | |
|------|----------------|--------------------|-----|------|-------|--|
| Play | yer | Team | TDs | TDs | Tds | |
| 1. | Robert Tonyan | Green Bay Packers | 9 | 0 | 9 | |
| | Travis Kelce | Kansas City Chiefs | 9 | 0 | 9 | |
| 3. | Jonnu Smith | Tennessee Titans | 7 | 1 | 8 | |
| 4. | Darren Waller | Las Vegas Raiders | 7 | 0 | 7 | |
| 5. | Mark Andrews | Baltimore Ravens | 6 | 0 | 6 | |
| | T.J. Hockenson | Detroit Lions | 6 | 0 | 6 | |
| | Jimmy Graham | Chicago Bears | 6 | 0 | 6 | |
| | Mike Gesicki | Miami Dolphins | 6 | 0 | 6 | |
| | Jared Cook | New Orleans Saints | 6 | 0 | 6 | |
| 10. | (three tied) | | | | 5 | |

YARDS AFTER CATCH

Tight end **Jonnu Smith** emerged in 2019 as one of the team's top playmakers and one of the NFL's most capable tight ends in production after the catch. He had 35 receptions for 439 yards during the season, and according to Sportradar, 273 of his receiving yards came after the catch—an average of 7.8 yards after each reception.

Among all qualifying NFL tight ends in 2019 (minimum 32 receptions), Smith's 7.8 average yards after catch ranked second. Only Denver Broncos first-round pick **Noah Fant** (8.3) averaged more YAC than Smith.

Per Sportradar, tight ends with the highest average yards after catch per reception in 2019 (minimum 32 receptions):

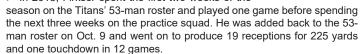
| | | | | Rec | | Avg |
|------|----------------|---------------------|-----|-------|-----|-----|
| Play | yer | Team | Rec | Yds | YAC | YAC |
| 1. | Noah Fant | Denver Broncos | 40 | 562 | 330 | 8.3 |
| 2. | Jonnu Smith | Tennessee Titans | 35 | 439 | 273 | 7.8 |
| 3. | George Kittle | San Francisco 49ers | 85 | 1,053 | 599 | 7.0 |
| 4. | Jordan Akins | Houston Texans | 36 | 418 | 246 | 6.8 |
| 5. | Darren Waller | Oakland Raiders | 90 | 1,145 | 570 | 6.3 |
| | T.J. Hockenson | Detroit Lions | 32 | 367 | 200 | 6.3 |
| 7. | Jimmy Graham | Green Bay Packers | 38 | 447 | 226 | 5.9 |
| | Jared Cook | New Orleans Saints | 43 | 705 | 254 | 5.9 |
| 9. | Tyler Higbee | Los Angeles Rams | 69 | 734 | 396 | 5.7 |
| | Evan Engram | New York Giants | 44 | 467 | 252 | 5.7 |

MORE TITANS TIGHT ENDS

86 - TE ANTHONY FIRKSER 6-2, 246, 3rd Year, Harvard

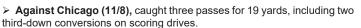
Week 15: Titans vs. Lions

- > Anthony Firkser was signed by the Titans during the 2018 offseason.
- ➤ In 2019, he set career highs with 15 games played and one start and contributed 14 receptions for 204 yards and one touchdown. He added three catches for 45 yards and a team-high two touchdowns in three playoff games.
- In 2018, Firkser spent the first two weeks of the



- ➤ He was originally signed by the New York Jets as an undrafted free agent on May 5, 2017. After his release from the Jets, he spent time as a rookie on the practice squad of the Kansas City Chiefs and stayed with the Chiefs for part of the 2018 offseason.
- ➤ Firkser appeared in 29 games with 24 starts over four seasons at Harvard (2013-16) and caught 99 passes for 1,559 yards and 14 touchdowns. He finished his career ranked 12th all-time in school history in receptions, ninth all-time in receiving yards and sixth all-time in touchdown receptions. He was named to the All-Ivy League second team as both a junior and sophomore.
- ➤ He is a native of Manalapan, N.J.

- > Against Jacksonville (9/20), contributed four receptions for 45 yards and forced a crucial pass interference penalty on third down during the game-winning drive in the fourth quarter.
- > Against Buffalo (10/13), recorded three catches for 19 yards.
- ➤ Against Houston (10/18), led the team and registered career highs with eight receptions and 113 receiving yards. He notched his first touchdown reception of the season and the third touchdown catch of his career on a seven-yard pass from Ryan Tannehill in the first quarter. He posted a career-long 45-yard catch in the third quarter, topping his previous long of 39 yards (Dec. 8, 2019 at Oakland). During the game-tying drive late in the fourth quarter, he totaled two catches for 30 yards. His 113 receiving yards ranked 13th in franchise history among tight ends and were the most by a Titans tight end since Delanie Walker's 124 yards against the Green Bay Packers on Nov. 13, 2016. Firkser reached 50 career receptions on his final catch of the game.
- > At Cincinnati (11/1), posted two receptions for 36 yards, including a 26-yard grab in the fourth quarter.



- > At Baltimore (11/22), tallied four receptions for 33 yards.
- > Against Cleveland (12/6), totaled 51 yards on five receptions. It was the second-highest reception total of his career and the third-highest yardage total of his career.

85 - TE MyCOLE PRUITT 6-2, 245, 5th Year, Southern Illinois

- > MyCole Pruitt was signed by the Titans off the Houston Texans practice squad on Sept. 10, 2018, one day after the season opener.
- ➤ In 2019, he played in all 16 games for the second time in his career and set a career high with 10 starts. He posted six receptions for 90 yards and one touchdown, and he added four catches for 28 yards in three playoff games (one start).



- His 2018 totals included nine receptions for 102 yards and one touchdown in 15 games (one start).
- ➤ He arrived in Tennessee with 21 games of NFL experience with the Texans, Chicago Bears and Minnesota Vikings. His statistics prior to joining the Titans included 12 receptions for 102 yards.
- > Pruitt was a fifth-round selection by the Vikings in the 2015 NFL Draft.
- > A native of South Bend, Ind., he amassed multiple school records for tight ends during a four-year career at Southern Illinois, where he tallied 211 career receptions for 2,601 yards and 25 touchdowns. He earned All-America honors for both his junior and senior seasons. Pruitt also was named the best tight end in the 30-year history of Missouri Valley Conference.

2020 Notes:

- > At Denver (9/14), caught a one-yard touchdown pass from Ryan Tannehill in the second quarter on his only reception of the game. It was his third career touchdown reception.
- > Placed on the reserve/COVID-19 list on Oct. 8 and removed from the list on Oct. 20.
- > Against Cleveland (12/6), scored two touchdowns in a game for the first time in his career. He recorded a 22-yard touchdown reception in the third quarter for the longest touchdown catch of his career. On the play, he established a new career high with his second touchdown reception of the season. He also recovered an offensive fumble at the three-yard line and plunged into the end zone for a touchdown in the third quarter. It was the third offensive fumble recovery for a touchdown in franchise history and the team's first since Dec. 28, 2003, when Erron Kinney accomplished the feat.

87 - TE GEOFF SWAIM 6-4, 260, 6th Year, Texas

- > Swaim was signed by the Titans prior to the start of the 2020 season.
- ➤ Originally a seventh-round pick by the Cowboys in the 2015 NFL Draft, Swaim played in 43 total games over five seasons with the Cowboys (2015-18) and the Jaguars (2019). His career totals in that time included 48 catches for 401 yards and a touchdown in his career.



- ➤ In 2019, Swaim appeared in six games with two starts for the Jaguars, totaling 13 receptions for 65 yards.
- > As a senior at the University of Texas, he started all 13 games, spending most of his time helping block for a running game that rushed for 1,786 yards and seven touchdowns. He totaled 13 catches for 84 yards.
- > A native of Chico, Calif., Swaim played at Butte College in Oroville, Calif., for two years prior to transferring to Texas.

2020 Notes:

- > Against Buffalo (10/13), saw his first action of the season and registered his first start in a Titans uniform (21st career start).
- > Against Houston (10/18), registered his first two catches in a Titans uniform for 10 total yards.
- > At Baltimore (11/22), caught one pass for nine yards.
- > At Indianapolis (11/29), caught three passes for 30 yards, setting season highs. The last time he had three receptions was Sept. 29, 2019 at Denver as a member of the Jacksonville Jaguars.
- ➤ At Jacksonville (12/13), totaled three receptions for 34 yards, including a five-yard touchdown catch in the third quarter. It was his second career touchdown and his first as a member of the Titans. He added a 16-yard reception to get the ball to Jacksonville's one-yard line in the third quarter. It set up a touchdown on the next play.



TITANS WIDE RECEIVERS

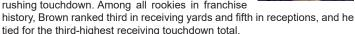
| No. | Name | Ht | Wt | Exp | College |
|-----|------------------------|------|-----|-----|------------------|
| 13 | Batson, Cameron | 5-8 | 175 | 3 | Texas Tech |
| 11 | Brown, A.J. | 6-1 | 226 | 2 | Mississippi |
| 84 | Davis, Corey | 6-3 | 209 | 4 | Western Michigan |
| 10 | Humphries, Adam (IR) | 5-11 | 195 | 6 | Clemson |
| 14 | Raymond, Kalif | 5-8 | 182 | 3 | Holy Cross |
| 15 | Westbrook-Ikhine, Nick | 6-2 | 211 | R | Indiana |
| | | | | | |

#11 = WR A.J. BROWN

6-1, 226, 2nd Year, Mississippi Click for complete bio

Wide receiver **A.J. Brown** is in his second NFL season in 2020. He was selected by the Titans in the second round (51st overall) of the 2019 NFL Draft.

As a rookie, Brown led the Titans in every major receiving category, totaling 52 catches for 1,051 yards and eight touchdowns. He added a 49-yard rushing touchdown. Among all rookies in franchise



Brown led the 2019 NFL rookie class in receiving yards and total touchdowns, and he tied for the rookie lead in touchdown receptions. He also placed fifth among rookies in receptions. Among all NFL players in 2019—rookies and veterans—Brown finished second in receiving average (20.2), behind only the Los Angeles Chargers' **Mike Williams** (20.4).

During a three-year career at Mississippi (2016-18), Brown became the program's all-time leading receiver with 2,984 yards. He ranked third in school history with 189 receptions and fifth all-time with 19 touchdowns. Brown averaged 15.8 yards per catch and 82.9 yards per game, and he tallied the most 100-yard receiving games in Ole Miss history with 12. He became the only receiver in Ole Miss history to tally 60 or more receptions in back-to-back seasons.

In 2018, Brown started all 12 games and set Ole Miss' single-season receiving records in yards (1,320) and catches (85), leading the SEC in both categories. His 1,320 receiving yards ranked seventh in the nation. Brown caught six touchdowns, averaging 110.0 yards per game, and he topped the 100-yard receiving mark in six contests. He earned AP first-team All-SEC and third-team All-American honors for the second consecutive season.

Brown was selected in the 19th round of the 2016 Major League Baseball Draft by the San Diego Padres as a centerfielder and he participated in the team's extended spring training program each summer from 2016-18.

He is a native of Starkville, Miss.

- > At Denver (9/14), posted five receptions for 39 yards. It was his 17th consecutive regular season game with at least one reception to begin his career. On the game-winning drive late in the fourth quarter, he drew a key 16-yard pass interference penalty.
- > Against Jacksonville (9/20) and at Minnesota (9/27), he was inactive with a knee injury.
- > Against Buffalo (10/13), returned to the lineup and led the team with seven receptions and 82 receiving yards, including a touchdown reception. It was the second-highest reception total of his career (eight vs. Houston on Dec. 15, 2019) and his seventh-highest receiving yardage total. He recorded his first touchdown of the season and the ninth touchdown reception of his career on a 16-yard pass from Ryan Tannehill in the first quarter.
- ➤ Against Houston (10/18), totaled five receptions for 58 yards and two touchdowns. He scored on a six-yard grab in the first quarter and a seven-yard reception late in the fourth quarter. His two touchdown receptions tied his career high, matching a feat he most recently accomplished at Oakland on Dec. 8, 2019. He registered the 10th and 11th touchdown receptions of his 19-game career, and in doing so, he became the franchise's first player since the 1970 AFL-NFL merger to reach 10 career touchdown receptions in less than 20 career games. Former wide receiver Chris Sanders held

the previous franchise mark since 1970 with nine touchdown receptions in his first 20 games. With four seconds remaining in the fourth quarter, his seven-yard touchdown reception on a pass from Ryan Tannehill gave the Titans a chance to tie the score at 36-36 with the extra point and eventually win the game in overtime.

- > Against Pittsburgh (10/25), led the team and tied his career high with 153 receiving yards on six receptions with one touchdown. He matched the 153 yards he posted at Oakland on Dec. 8, 2019. He recorded a 73yard touchdown reception in the third quarter to notch the second-longest reception of his career (91 yards at Oakland on Dec. 8, 2019). The play gave him four touchdown receptions in 2020 and 12 career touchdown catches. He joined Robby Anderson (two) as the only NFL players with multiple touchdown receptions of at least 73 yards since the start of the 2019 season, and he joined Kenny Britt (two) and Nate Washington (two) as the only players in the franchise's "Titans era" (since 1999) with multiple career touchdown receptions of at least 73 yards. Brown became the first Titans player with a streak of three consecutive games catching a touchdown pass since Rishard Matthews accomplished the feat in 2016. His 153 receiving yards tied for the 10th-highest total by a player in the franchise's "Titans era" (since 1999). He recorded his sixth career game with at least 100 receiving yards (first of 2020), going over the 100-yard mark on a 20-yard grab in the fourth quarter.
- > At Cincinnati (11/1), totaled four receptions for 24 yards and one touchdown, giving him his fourth consecutive game with at least one touchdown reception. He became the team's first player to do so since Kenny Britt's four-game streak from 2010 to 2011 and the team's first player to do so in a single season since Britt had a separate five-game streak in 2010.
- > Against Chicago (11/8), led the team with four receptions and 101 receiving yards with one touchdown. He registered his seventh career 100-yard receiving game and his second 100-yard performance of 2020. At 23 years and 131 days old, he became the franchise's third player to eclipse 1,500 career receiving yards before his 24th birthday, joining Kenny Britt (22 years, 357 days) and Ernest Givins (23 years, 80 days). With his fifth consecutive game with at least one touchdown reception, he became the team's first player to do so since Kenny Britt's five-game streak in 2010, and his streak tied for the third-longest streak of its kind in franchise history. After recording a 38-yard reception in the first quarter, he posted a 40-yard touchdown reception in the second quarter.
- > Against Indianapolis (11/12), recorded a 21-yard reception in the first quarter.
- ➤ At Baltimore (11/22), caught four passes for 62 yards, including a 14-yard touchdown with 2 minutes and 18 seconds remaining in the fourth quarter. He delivered the touchdown on third-and-10 and broke multiple tackles to reach the end zone. It was his seventh touchdown reception of the season and the 15th touchdown catch of his career. He also drew a 39-yard pass interference penalty on the offense's first play from scrimmage.
- > At Indianapolis (11/29), led the team with four receptions for 98 yards and one touchdown. His 69-yard touchdown catch in the first quarter was the third-longest reception of his career and gave him more touchdown catches of 69-plus yards than any other player since the beginning of the 2019 campaign. He tied his rookie total with his eighth touchdown reception of the season and became the fourth player in franchise history with at least eight touchdown receptions in back-to-back seasons, joining Bill Groman (1960-61), Charlie Hennigan (1961-64) and Drew Hill (1988-89). Brown added a 42-yard kickoff return for a touchdown on an onside attempt by the Colts in the fourth quarter. He was credited with the team's first kickoff return for a touchdown since Sept. 9, 2018, when Darius Jennings had a 94-yarder at Miami. Brown became the first player in franchise history with a receiving touchdown and a kickoff return touchdown in the same game and was the first NFL player to accomplish the feat since Dec. 31, 2017, when Pittsburgh's JuJu Smith-Schuster had a touchdown catch and a kickoff return for a score against Cleveland. Since 1948, Brown was the 27th NFL player to do so, and from that group, he was the third player to have a kickoff return touchdown and a receiving touchdown of at least 69 yards, joining Washington's Bobby Mitchell (Sept. 16, 1962) and the Dallas Texans' Abner Haynes (Oct. 15, 1961).
- ➤ Against Cleveland (12/6), totaled 87 yards on four receptions, including a 40-yard reception in the second quarter. It was his NFL-leading 12th reception of at least 40 yards since the beginning of his 2019 rookie season.
- > At Jacksonville (12/13), totaled seven receptions for 112 yards and one touchdown. It was his third 100-yard receiving game of 2020 and the eighth 100-yard game of his two-year career. He reached 100 career receptions on a 13-yard catch in the second quarter. With a 37-yard touchdown reception in the first quarter, he notched his ninth touchdown catch of 2020 to eclipse his rookie total (eight) from 2019. He became the first Titans player with

nine touchdown receptions in a season since Rishard Matthews reached the number in 2016.

Brown's Career Regular Season Statistics:

| <u>Year</u> | Team | GP | GS | Rec | Yds | Avg | Lg | <u>TD</u> |
|-------------|------|----|----|-----|-------|------|-----|-----------|
| 2019 | Ten | 16 | 11 | 52 | 1,051 | 20.2 | 91t | 8 |
| 2020 | Ten | 11 | 9 | 51 | 837 | 16.4 | 73 | 9 |
| Totals | | 27 | 20 | 103 | 1,888 | 18.3 | 91 | 17 |

Brown's 2019/Career Postseason Statistics:

| Year | Team | GP | GS | Rec | Yds | Avg | Lg | TD |
|------|------|----|----|-----|-----|------|----|----|
| 2019 | Ten | 3 | 3 | 5 | 64 | 12.8 | 37 | 0 |

Brown's Regular Season Single-Game Highs:

Receptions - 8 vs. Houston (12/15/19)

Receiving Yards - 153 (twice, last vs. Pittsburgh, 10/25/20)

Long Reception - 91t at Oakland (12/8/19)

Touchdown Receptions - 2 (three times, last vs. Houston, 10/18/20)

Brown's Playoff Single-Game Highs:

Receptions - 3 at Kansas City (1/19/20)

Receiving Yards - 51 at Kansas City (1/19/20)

Long Reception - 37 at Kansas City (1/19/20)

Touchdown Receptions - (none)

BROWN'S RECEIVING PACE

Wide receiver **A.J. Brown** is off to one of the best beginnings to a career in franchise history. Since 1970, his pace to this point in his career ranks among the franchise's top players in both receiving yards and receiving touchdowns

Most touchdown receptions for the Titans/Oilers during a player's first 27 games with the team, 1970–present:

| Play | yer | Games | Rec TD | |
|------|------------------|-------|--------|--|
| 1. | A.J. Brown | 27 | 17 | |
| 2. | Drew Hill | 27 | 13 | |
| 3. | Chris Sanders | 27 | 12 | |
| | Rishard Matthews | 27 | 12 | |
| 5. | Dave Casper | 27 | 11 | |
| | Charlie Joiner | 27 | 11 | |
| | Nate Washington | 27 | 11 | |
| | Kenny Britt | 27 | 11 | |
| 9. | Delanie Walker | 27 | 10 | |
| 10. | (three tied) | | 9 | |

Most <u>receiving yards</u> for the Titans/Oilers during a player's first <u>27 games</u> with the team, 1970–present:

| Play | yer | Games | Rec Yards |
|------|-------------------|-------|-----------|
| 1. | Ernest Givins | 27 | 1,995 |
| 2. | Drew Hill | 27 | 1,970 |
| 3. | A.J. Brown | 27 | 1,888 |
| 4. | Rishard Matthews | 27 | 1,590 |
| 5. | Webster Slaughter | 27 | 1,467 |
| 6. | Kendall Wright | 27 | 1,466 |
| 7. | Kenny Britt | 27 | 1,391 |
| 8. | Chris Sanders | 27 | 1,327 |
| 9. | Charlie Joiner | 27 | 1,304 |
| 10. | Justin Gage | 27 | 1,297 |
| | | | |



Week 15: Titans vs. Lions



BROWN'S FIRST 20 GAMES

Against the Pittsburgh Steelers on Oct. 25, A.J. Brown participated in his 20th career game. Brown's statistics in his first 20 games placed him in distinguished company. His totals included 75 receptions for 1,383 receiving yards—an 18.4-yard average—and 12 touchdown catches.

In the last 50 years (since 1970), Brown and Randy Moss are the only players to enter the NFL and reach 75 receptions and 12 touchdown catches while averaging at least 18.0 yards per reception in their first 20 career games.

NFL players since 1970 with 75 receptions, 12 touchdown receptions and an 18.0-yard receiving average through 20 career games (as of 2020 Week 7):

| Player | Seasons | Team | Rec | Yards | Avg | Rec TD |
|------------|-----------|-----------|-----|-------|------|--------|
| Randy Moss | 1998-1999 | Minnesota | 82 | 1,556 | 19.0 | 20 |
| A.J. Brown | 2019-2020 | Tennessee | 75 | 1,383 | 18.4 | 12 |

In his first 20 games, Brown had five performances in which he registered at least 100 receiving yards with one or more touchdown catches. Since 1970, only two players—Odell Beckham Jr. (eight) and Victor Cruz (six)—had more performances within their first 20 games in which they had 100 or more receiving yards and reached the end zone at least once. The others tied on the list with Brown are Martavis Bryant, T.Y. Hilton, Julio Jones, Anguan Boldin, Marcus Robinson and Moss.

Most receiving performances with a minimum of 100 yards and one touchdown in a player's first 20 career games, 1970-2020 (as of 2020 Week 7):

| | | G | Sames w/ 100 Rec |
|-------------------|--|---|--|
| ver er | Seasons | Team | Yards + Rec TD |
| Odell Beckham Jr. | 2014-2015 | N.Y. Giants | 8 |
| Victor Cruz | 2010-2012 | N.Y. Giants | 6 |
| A.J. Brown | 2019-2020 | Tennessee | 5 |
| Martavis Bryant | 2014-2015 | Pittsburgh | 5 |
| T.Y. Hilton | 2012-2013 | Indianapolis | 5 |
| Julio Jones | 2011-2012 | Atlanta | 5 |
| Anquan Boldin | 2003-2004 | Arizona | 5 |
| Randy Moss | 1998-1999 | Minnesota | 5 |
| Marcus Robinson | 1998-2000 | Chicago | 5 |
| (several tied) | | | 4 |
| | Odell Beckham Jr. Victor Cruz A.J. Brown Martavis Bryant T.Y. Hilton Julio Jones Anquan Boldin Randy Moss Marcus Robinson | Odell Beckham Jr. 2014–2015 Victor Cruz 2010–2012 A.J. Brown 2019–2020 Martavis Bryant 2014–2015 T.Y. Hilton 2012–2013 Julio Jones 2011–2012 Anquan Boldin 2003–2004 Randy Moss 1998–1999 Marcus Robinson 1998–2000 | ger Seasons Team Odell Beckham Jr. 2014–2015 N.Y. Giants Victor Cruz 2010–2012 N.Y. Giants A.J. Brown 2019–2020 Tennessee Martavis Bryant 2014–2015 Pittsburgh T.Y. Hilton 2012–2013 Indianapolis Julio Jones 2011–2012 Atlanta Anquan Boldin 2003–2004 Arizona Randy Moss 1998–1999 Minnesota Marcus Robinson 1998–2000 Chicago |

FRANCHISE ROOKIE RECEIVING

Wide receiver A.J. Brown was the team's leading receiver in every major category during the 2019 regular season, and he vaulted high up the franchise's all-time rookie receiving charts.

Brown had 52 receptions for 1,051 yards for an average of 20.2 yards per catch, and he scored on eight touchdown receptions. He added a 49vard rushing touchdown.

Among rookies in the history of the organization, Brown ranked third in receiving yards and fifth in receptions, and he tied for the third-highest receiving touchdown total.

Most receiving yards by a rookie in franchise history:

| Play | yer | Season | Rec Yds | |
|------|----------------------|--------|---------|--|
| 1. | Bill Groman | 1960 | 1,473 | |
| 2. | Ernest Givins | 1986 | 1,062 | |
| 3. | A.J. Brown | 2019 | 1,051 | |
| 3. | Chris Sanders | 1995 | 823 | |
| 5. | Charlie Hennigan | 1960 | 722 | |
| 6. | Kenny Britt | 2009 | 701 | |
| 7. | Jerry LeVias | 1969 | 696 | |
| 8. | Kendall Wright | 2012 | 626 | |
| 9. | Mac Haik | 1968 | 584 | |
| 10. | Dorial Green-Beckham | 2015 | 549 | |
| | | | | |



Most receptions by a rookie in franchise history:

| Play | ver . | Season | Receptions | |
|------|------------------|--------|------------|--|
| 1. | Bill Groman | 1960 | 72 | |
| 2. | Kendall Wright | 2012 | 64 | |
| 3. | Ernest Givins | 1986 | 61 | |
| 4. | Sid Blanks | 1964 | 56 | |
| 5. | A.J. Brown | 2019 | 52 | |
| 6. | Charlie Hennigan | 1960 | 44 | |
| 7. | Chris Johnson | 2008 | 43 | |
| 8. | Kenny Britt | 2009 | 42 | |
| | Jerry LeVias | 1969 | 42 | |
| 10. | Tajaé Sharpe | 2016 | 41 | |

Most touchdown receptions by a rookie in franchise history:

| Play | /er | Season | Rec TD | |
|------|------------------|--------|--------|--|
| 1. | Bill Groman | 1960 | 12 | |
| 2. | Chris Sanders | 1995 | 9 | |
| 3. | A.J. Brown | 2019 | 8 | |
| | Mac Haik | 1968 | 8 | |
| 5. | Charlie Hennigan | 1960 | 6 | |
| | Tony Jones | 1990 | 6 | |
| 7. | Billy Cannon | 1960 | 5 | |
| | Curtis Duncan | 1987 | 5 | |
| | Jerry LeVias | 1969 | 5 | |
| 10. | (several tied) | | 4 | |

2019 RECEIVING LEADERS, FINAL 6 GAMES

Over the final six regular season games of 2019, Titans second-round pick A.J. Brown not only led all rookies but also led all NFL players with 605 receiving yards and a remarkable average of 24.2 yards per catch. His five touchdown receptions in the final six games tied for the second-most in the NFL.

Most receiving yards in the final six games (team games) of 2019:

| Play | /er | Team | Rec | Yds | Avg | TD |
|------|---------------------|---------------|-----|-----|------|----|
| 1. | A.J. Brown | Tennessee | 25 | 605 | 24.2 | 5 |
| 2. | DeVante Parker | Miami | 32 | 598 | 18.7 | 5 |
| 3. | Michael Thomas | New Orleans | 55 | 584 | 10.6 | 4 |
| 4. | Robert Woods | L.A. Rams | 45 | 568 | 12.6 | 2 |
| 5. | Breshad Perriman | Tampa Bay | 26 | 550 | 21.2 | 5 |
| 6. | Tyler Higbee | L.A. Rams | 48 | 542 | 11.3 | 2 |
| 7. | Allen Robinson | Chicago | 41 | 514 | 12.5 | 4 |
| 8. | George Kittle | San Francisco | 39 | 512 | 13.1 | 3 |
| | Julio Jones | Atlanta | 40 | 512 | 12.8 | 2 |
| 10. | Travis Kelce | Kansas City | 41 | 488 | 11.9 | 2 |
| | Christian McCaffrey | Carolina | 57 | 488 | 8.6 | 1 |

TennesseeTitans.com/Media

GAME PREVIEW

BROWN'S CAREER 100-YARD **RECEIVING GAMES**

| Date | Орр | No. | Yds. | Avg. | Lg | <u>TD</u> |
|------------|-----------------|-----|------|------|-----|-----------|
| 12/08/2019 | at Oakland | 5 | 153 | 30.6 | 91t | 2 |
| 10/25/2020 | Pittsburgh | 6 | 153 | 25.5 | 73t | 1 |
| 11/24/2019 | Jacksonville | 4 | 135 | 33.8 | 65t | 1 |
| 12/29/2019 | at Houston | 4 | 124 | 31.0 | 51t | 1 |
| 12/15/2019 | Houston | 8 | 114 | 14.3 | 60 | 1 |
| 12/13/2020 | at Jacksonville | e 7 | 112 | 16.0 | 37t | 1 |
| 11/08/2020 | Chicago | 4 | 101 | 25.3 | 40t | 1 |
| 09/08/2019 | at Cleveland | 3 | 100 | 33.3 | 51 | 0 |

* Playoffs

ROOKIE & 1ST-YEAR RECEIVING LEADERS

Titans wide receiver A.J. Brown, a second-round pick in the 2019 NFL Draft (51st overall), led the 2019 rookie class in receiving yards (1,051), and he tied for the rookie lead in touchdown receptions (eight). He also placed

Most receiving yardage in 2019 by NFL rookies and first-year players:

| Play | yer | Team | Position | Rec Yds | |
|------|-----------------|---------------------|----------|---------|--|
| 1. | A.J. Brown | Tennessee Titans | WR | 1,051 | |
| 2. | Terry McLaurin | Washington Redskins | WR | 919 | |
| 3. | DK Metcalf | Seattle Seahawks | WR | 900 | |
| 4. | Deebo Samuel | San Francisco 49ers | WR | 802 | |
| 5. | Darius Slayton | New York Giants | WR | 740 | |
| 6. | Diontae Johnson | Pittsburgh Steelers | WR | 680 | |
| 7. | Hunter Renfrow | Oakland Raiders | WR | 605 | |
| 8. | Marquise Brown | Baltimore Ravens | WR | 584 | |
| 9. | Noah Fant | Denver Broncos | TE | 562 | |
| 10. | Mecole Hardman | Kansas City Chiefs | WR | 538 | |

Most receptions in 2019 by NFL rookies and first-year players:

| Play | yer | Team | Position | Rec | |
|------|-----------------|---------------------|----------|-----|--|
| 1. | Diontae Johnson | Pittsburgh Steelers | WR | 59 | |
| 2. | Terry McLaurin | Washington Redskins | WR | 58 | |
| | DK Metcalf | Seattle Seahawks | WR | 58 | |
| 4. | Deebo Samuel | San Francisco 49ers | WR | 57 | |
| 5. | A.J. Brown | Tennessee Titans | WR | 52 | |
| 6. | Miles Sanders | Philadelphia Eagles | RB | 50 | |
| 7. | Hunter Renfrow | Oakland Raiders | WR | 49 | |
| 8. | Darius Slayton | New York Giants | WR | 48 | |
| 9. | Marquise Brown | Baltimore Ravens | WR | 46 | |
| 10. | Noah Fant | Denver Broncos | TE | 40 | |

Most touchdown receptions in 2019 by NFL rookies and first-year players:

| Pla | yer | Team | Position | TD | |
|-----|-----------------|---------------------|----------|----|--|
| 1. | A.J. Brown | Tennessee Titans | WR | 8 | |
| | Darius Slayton | New York Giants | WR | 8 | |
| 3. | DK Metcalf | Seattle Seahawks | WR | 7 | |
| | Terry McLaurin | Washington Redskins | WR | 7 | |
| | Marquise Brown | Baltimore Ravens | WR | 7 | |
| 6. | Mecole Hardman | Kansas City Chiefs | WR | 6 | |
| 7. | Diontae Johnson | Pittsburgh Steelers | WR | 5 | |
| | Foster Moreau | Oakland Raiders | TE | 5 | |
| 9. | Hunter Renfrow | Oakland Raiders | WR | 4 | |
| | Steven Sims | Washington Redskins | WR | 4 | |

2019 RECEIVING AVERAGE LEADERS

Week 15: Titans vs. Lions

Titans rookie wide receiver A.J. Brown finished second among all qualifying NFL players in 2019 in receiving average. Only the Chargers' Mike Williams (20.4) averaged more yards per reception than Brown.

Highest receiving average in 2019 (all players; minimum 16 receptions):

| Play | yer | Rec | Rec Yds | Rec Avg | |
|------|------------------|-----|---------|---------|--|
| 1. | Mike Williams | 49 | 1,001 | 20.4 | |
| 2. | A.J. Brown | 52 | 1,051 | 20.2 | |
| 3. | Kenny Golladay | 65 | 1,190 | 18.3 | |
| 4. | Stefon Diggs | 63 | 1,130 | 17.9 | |
| | Breshad Perriman | 36 | 645 | 17.9 | |
| 6. | Mike Evans | 67 | 1,157 | 17.3 | |
| 7. | Michael Gallup | 66 | 1,107 | 16.8 | |
| 8. | James Washington | 44 | 735 | 16.7 | |
| | DeVante Parker | 72 | 1,202 | 16.7 | |
| 10. | Chris Conley | 47 | 775 | 16.5 | |

45+ YARD SCRIMMAGE PLAYS

A.J. Brown had a league-leading total among all players of nine scrimmage plays of at least 45 yards during the 2019 regular season. He had eight receptions that went for a minimum of 45 yards and added a 49yard rushing attempt for a touchdown.

Wide receivers Mike Williams of the Los Angeles Chargers and Stefon Diggs of the Minnesota Vikings tied for second in the NFL with six scrimmage plays of at least 45 yards in 2019.

Most scrimmage plays of 45 yards or more in 2019:

| Plav | /er | Team | 45+ Yard Scrimmage Plays |
|------|--------------------------|-------------------------|-----------------------------|
| 1. | A.J. Brown | Tennessee Titans | 9 |
| 2. | Mike Williams | Los Angeles Charge | ers 6 |
| | Stefon Diggs | Minnesota Vikings | 6 |
| 4. | Amari Cooper | Dallas Cowboys | 5 |
| | Saquon Barkley | New York Giants | 5 |
| 6. | Derrick Henry | Tennessee Titans | 4 |
| | D.J. Moore | Carolina Panthers | 4 |
| | DeVante Parker | Miami Dolphins | 4 |
| | Kenny Golladay | Detroit Lions | 4 |
| | Leonard Fournette | Jacksonville Jaguar | rs 4 |
| | Marquez Valdes-Scantling | Green Bay Packers | 4 |
| | Mike Evans | Tampa Bay Buccan | |

45+ YARD RUN & 90+ YARD CATCH

A.J. Brown's longest scrimmage play of his rookie season was a 91yard touchdown reception at Oakland on Dec. 8. That play in combination with his 49-yard touchdown run on Dec. 22 against New Orleans made him only the fifth NFL player since 1948 with at least one touchdown catch of 90-plus yards and at least one touchdown run of 45-plus yards in the same season.

Prior to Brown, the last time a player did so was 1985, when New England Patriots running back Craig James had a 90-yard touchdown reception to go with touchdown runs of 65 and 57 yards.

NFL players since 1948 with a touchdown reception of at least 90 yards and a rushing touchdown of at least 45 yards in the same season:

| | | Long | Long |
|-------------------|--|--|--|
| Team | Year | TD Rec | TD Run |
| Tennessee | 2019 | 91 | 49 |
| New England | 1985 | 90 | 65 |
| L.A. Rams | 1961 | 96 | 69 |
| Chicago Cardinals | 1958 | 91 | 83 |
| Green Bay | 1950 | 96 | 73 |
| | Tennessee New England L.A. Rams Chicago Cardinals | Tennessee2019New England1985L.A. Rams1961Chicago Cardinals1958 | Team Year TD Rec Tennessee 2019 91 New England 1985 90 L.A. Rams 1961 96 Chicago Cardinals 1958 91 |

50 RECEPTIONS, 1,000 YARDS

A.J. Brown enjoyed one of the finest seasons in franchise history by a rookie wide receiver. His 2019 regular season totals included 52 receptions, 1,051 receiving yards and eight touchdown catches, and his 20.2-yard receiving average ranked second in the NFL.

Brown achieved a rare statistical combination matched by only three other NFL rookies since 1970. Since then, **John Jefferson** (1978), **Bill Brooks** (1986), **Randy Moss** (1998) and Brown are the league's only rookies to have a minimum of 50 receptions, 1,000 receiving yards and five receiving touchdowns while averaging at least 17.0 yards per catch.

NFL rookies since 1970 with 50 receptions, 1,000 receiving yards, five touchdown receptions and a 17.0-yard receiving average:

| Player | Year | Team | Rec | Yards | TD | Avg |
|----------------|------|--------------|-----|-------|----|------|
| A.J. Brown | 2019 | Tennessee | 52 | 1,051 | 8 | 20.2 |
| Randy Moss | 1998 | Minnesota | 69 | 1,313 | 17 | 19.0 |
| Bill Brooks | 1986 | Indianapolis | 65 | 1,131 | 8 | 17.4 |
| John Jefferson | 1978 | San Diego | 56 | 1,001 | 13 | 17.9 |

#84 • WR COREY DAVIS

6-3, 209, 4th Year, Western Michigan Click for complete bio

Wide receiver **Corey Davis** is in his fourth NFL season in 2020. He was selected by the Titans with the fifth overall pick in the 2017 NFL Draft.

During his first three seasons, Davis led the Titans in total receptions (142), receiving yards (1,867) and receiving first downs (97), and his six touchdown catches tied for third place on the club.



Davis' 2019 statistics included 43 receptions for 601 yards and a pair of touchdowns in 15 games (11 starts). He added 68 yards and a touchdown on six receptions during the playoffs.

Davis led the Titans offense in 2018 with 65 receptions, 891 receiving yards and four touchdowns. His yardage total ranked ninth among all AFC

As a rookie, Davis totaled 34 receptions for 375 yards in 11 games (nine starts). He started both postseason contests and contributed nine receptions for 98 yards and a team-high two touchdowns.

In four seasons at Western Michigan (2013–2016), Davis played and started 50 games. He registered 332 career receptions for 5,285 yards and 52 touchdowns, setting the Mid-American Conference record in each category and becoming the only player in FBS history with 300 catches, 5,000 yards and 50 touchdowns. His 5,285 career receiving yards were the most in FBS history, and he ended his career ranked second all-time in FBS history with 52 career receiving touchdowns (60 by Jarett Dillard). Davis' 332 career receptions ranked fourth all-time in FBS annals.

As a senior, he set career highs with 97 receptions, 1,500 receiving yards and 19 touchdowns, ranking eighth, seventh and first (tied) in the FBS, respectively. He helped the Broncos win the MAC and go undefeated until



suffering their first loss in the Cotton Bowl. Davis' record-setting, All-American campaign included five games of 100-plus yards and six games of two or more receiving touchdowns.

Davis is a native of Wheaton, III.

- > At Denver (9/14), led the team on Monday Night Football with seven receptions and 101 receiving yards, including a long reception of 23 yards in the second quarter. His reception total tied for the second-highest number of his career, and his yardage total ranked third in his career. He contributed a nine-yard catch for a first down during the game-winning scoring drive late in the fourth quarter. It was the eighth 100-yard receiving game in franchise history by a player in a Week 1 road game, most recently by A.J. Brown at Cleveland in 2019.
- ➤ Against Jacksonville (9/20), totaled three receptions for 36 yards, including a touchdown on a nine-yard pass from Ryan Tannehill in the first quarter. It was his first touchdown of 2020 and the seventh touchdown of his four-year career. He reached 150 career receptions on his nine-yard touchdown catch and reached the 2,000-yard career receiving mark on his 17-yard catch in the third quarter.
- ➤ At Minnesota (9/27), tied for the team lead with five receptions for 69 receiving yards. On his first reception, he extended his streak to 25 consecutive receptions resulting in a first down. The streak ended on his next catch. It was the longest active streak in the NFL at the time. He turned a pass from Ryan Tannehill into a 38-yard gain in the third quarter, leading to a Titans touchdown three plays later.
- > Placed on reserve/COVID-19 on Oct. 7 and activated from the list on Oct. 19.
- ➤ Against Pittsburgh (10/25), tied for the team lead with six receptions for 35 yards and a touchdown. He registered a five-yard touchdown reception in the second quarter. It was his second touchdown reception of 2020 and his eighth career touchdown catch.
- ➤ At Cincinnati (11/1), led the team with eight receptions for 128 yards, including a touchdown catch. His reception and yardage totals were each the second-best numbers of his career behind his nine-catch, 161-yard effort against Philadelphia on Sept. 30, 2018. That was also the last time before his performance at Cincinnati that the Titans had a player with at least eight receptions and at least 120 receiving yards in a single game. He became the franchise's fourth player in the "Titans era" (since 1999) to have multiple career games with at least eight receptions, at least 120 receiving yards and at least one touchdown catch. The only others to accomplish the feat were Delanie Walker (two games), Derrick Mason (three games) and Drew Bennett (two games). He posted three receptions of 20-plus yards: 27- and 24-yard catches in the first quarter and a 23-yard reception in the third quarter. It was his second consecutive game with a touchdown catch.
- > Against Indianapolis (11/8), led the team with five receptions and 67 receiving yards, including a 20-yard catch. It was his fifth game of 2020 with at least five receptions.
- ➤ At Baltimore (11/22), appeared in his 50th career regular season game. He led the team with 113 yards on five receptions (22.6 avg.), logging his fifth career 100-yard game and his career-high third 100-yard effort of 2020. He recorded a 50-yard catch in the third quarter, which was the second-longest reception of his career behind only a 51-yarder against Philadelphia on Sept. 30, 2018.
- > At Indianapolis (11/29), totaled three receptions for 70 yards. All three of his catches resulted in first downs, giving him 34 first downs on 42 receptions in 2020. He converted a fourth-and-four with a 37-yard reception in the second quarter. The reception, which ended at the one-yard line, set up a Titans touchdown on the next play.
- > Against Cleveland (12/6), led the team and set career highs with 11 receptions and 182 receiving yards. His previous highs were nine catches and 161 receiving yards against Philadelphia on Sept. 30, 2018. He became the third player in franchise history and the first since Drew Bennett on Dec. 13, 2004 against Kansas City to post at least 11 receptions, 180 receiving yards and one touchdown in a game. The only player other than Davis and Bennett to accomplish the feat for the organization was Charlie Hennigan (13-272-1) at the Boston Patriots on Oct. 13, 1961. Davis became the first Titans player with 11 or more receptions in a game since on Dec. 15, 2013, when Kendall Wright had 12 catches against the Arizona Cardinals. He also recorded the fourth-most receiving yards in a game in the franchise's "Titans era" (since 1999). Davis' 182 receiving yards were the most by any Titans player in a game since Oct. 24, 2010, when Kenny Britt totaled 225 yards against the Philadelphia Eagles. In the second quarter, he scored a touchdown on a 17-yard grab. He tied his career high, originally set in 2018, with his fourth touchdown catch of the season. It was his 10th career touchdown reception. He reached the 2,500-yard career receiving mark on his first reception. He became the 18th player in franchise history to hit the



number. He contributed receptions of 43 yards and 22 yards in the third quarter, each of which set up Titans touchdowns. On an 18-yard reception in the third quarter, he went over the 100-yard mark in a game for the sixth time in his career and for the fourth time in 2020, extending his career high. > At Jacksonville (12/13), caught three passes for 34 yards.

Davis' Career Regular Season Statistics:

| Year | Team | GP | GS | Rec | Yds | Avg | Lg | TD |
|--------|------|----|----|-----|-------|------|----|----|
| 2017 | Ten | 11 | 9 | 34 | 375 | 11.0 | 37 | 0 |
| 2018 | Ten | 16 | 16 | 65 | 891 | 13.7 | 51 | 4 |
| 2019 | Ten | 15 | 11 | 43 | 601 | 14.0 | 38 | 2 |
| 2020 | Ten | 11 | 9 | 56 | 835 | 14.9 | 50 | 4 |
| Totals | | 53 | 45 | 198 | 2,702 | 13.6 | 51 | 10 |

Davis' Career Postseason Statistics:

| Year | Team | GP | GS | Rec | Yds | Avg | Lg | TD |
|--------|----------|----|----|-----|-----|------|----|----|
| 2017 | Ten | 2 | 2 | 9 | 98 | 10.9 | 17 | 2 |
| 2019 | Ten | 3 | 3 | 6 | 68 | 11.3 | 22 | 1 |
| Playof | f Totals | 5 | 5 | 15 | 166 | 11.1 | 22 | 3 |

Davis' Regular Season Single-Game Highs:

Receptions - 11 vs. Cleveland (12/6/20)

Receiving Yards - 182 vs. Cleveland (12/6/20)

Long Reception - 51 vs. Philadelphia (9/30/18)

Receiving Touchdowns - 1 (10 times, last vs. Cleveland, 12/6/20)

Davis' Playoff Single-Game Highs:

Receptions - 5 (Twice, last at Kansas City, 1/19/20)

Receiving Yards - 65 at Kansas City (1/19/20)

Long Reception - 22 at Kansas City, 1/19/20)

Receiving Touchdowns - 2 at New England (1/13/18)

PCT. OF RECEPTIONS FOR FIRST DOWNS

Since the beginning of the 2019 season, **Corey Davis** and teammate **A.J. Brown** been two of the NFL's most efficient receivers when it comes to catching passes for first downs.

Highest percentage of receptions for first downs from 2019–2020 (min. 50 receptions):

| | | | Receiving | | |
|------|------------------|------------|-----------|------------|--|
| Play | yer | Receptions | 1st Downs | Percentage | |
| 1. | Kenny Golladay | 85 | 68 | 80.0 | |
| 2. | Mike Evans | 118 | 94 | 79.7 | |
| 3. | Mike Williams | 85 | 67 | 78.8 | |
| 4. | Corey Davis | 99 | 76 | 76.8 | |
| 5. | D.J. Moore | 137 | 105 | 76.6 | |
| 6. | Preston Williams | 50 | 38 | 76.0 | |
| 7. | Tee Higgins | 58 | 44 | 75.9 | |
| 8. | DeVante Parker | 128 | 97 | 75.8 | |
| 9. | A.J. Brown | 103 | 78 | 75.7 | |
| 10. | Julio Jones | 150 | 113 | 75.3 | |
| | | | | | |



CONVERTING THIRD DOWNS

Corey Davis led the team in overall receiving in 2018, and he also became a favorite target on third down.

Twenty-three of his 65 catches came on third down, and of those plays, 20 resulted in first downs. His 20 receptions to convert third downs tied for the eighth-highest total in the NFL and were the most by a Titans player since tight end **Delanie Walker's** 21 such catches in 2015.

Most third-down conversions on receptions in 2018:

| | | 3rd Down | Converted |
|------|-----------------|------------|--------------|
| Play | /er | Receptions | for 1st Down |
| 1. | Julio Jones | 32 | 24 |
| 2. | Tyler Boyd | 24 | 22 |
| | Michael Thomas | 30 | 22 |
| | DeAndre Hopkins | 30 | 22 |
| 5. | Adam Thielen | 29 | 21 |
| | Travis Kelce | 24 | 21 |
| | T.Y. Hilton | 24 | 21 |
| 8. | Corey Davis | 23 | 20 |
| | Mike Evans | 21 | 20 |
| 10. | Davante Adams | 27 | 19 |
| | Dede Westbrook | 22 | 19 |

100 RECEPTIONS IN 29 GAMES

Against Indianapolis on Sept. 15, 2019, **Corey Davis** reached 100 career receptions. In doing so, he became one of the franchise's fastest players to 100 receptions.

Since the 1970 AFL-NFL merger, only wide receivers **Kendall Wright** (22 games) and **Ernest Givins** (24) hit 100 receptions with the Titans/Oilers within their first 30 games prior to Davis.

Fewest career NFL games needed to reach 100 receptions with the franchise, 1970–2019:

| | | | Games to Reach | |
|-----|------------------|-----|----------------|--|
| Pla | yer | Pos | 100 Receptions | |
| 1. | Kendall Wright | WR | 22 | |
| 2. | Ernest Givins | WR | 24 | |
| 3. | Corey Davis | WR | 29 | |
| 4. | Kenny Britt | WR | 31 | |
| 5. | Chris Johnson | RB | 33 | |
| 6. | Haywood Jeffires | WR | 37 | |
| | Ben Troupe | TE | 37 | |
| 8. | Kevin Dyson | WR | 38 | |
| 9. | Billy Johnson | WR | 39 | |
| 10. | Chris Sanders | WR | 40 | |
| | | | | |

AMONG FASTEST TO 1,000 REC YARDS

On Nov. 26, 2018 at Houston, Titans wide receiver **Corey Davis** hit the 1,000-yard career receiving mark in his 22nd NFL game.

Davis reached the 1,000-yard mark in fewer career games than all but two players for the franchise since 1970. In that time period, only **Ernest Givins** and **Chris Sanders** hit the mark in fewer games. Givins reached 1,000 receiving yards in his 14th career game in 1985, and Sanders took 21 games from 1995–1996 to reach the plateau. Davis tied **Kendall Wright**, who also hit 1,000 receiving yards in his 22nd game (2012–2013).

Titans/Oilers to reach 1,000 receiving yards in the fewest games at the beginning of a career from 1970 to 2018:

| | | | Games to | |
|------|----------------|-----------|-----------------|--|
| Play | yer | Season(s) | 1,000 Rec Yards | |
| 1. | Ernest Givins | 1985 | 14 | |
| 2. | Chris Sanders | 1995-1996 | 21 | |
| 3. | Corey Davis | 2017-2018 | 22 | |
| | Kendall Wright | 2012-2013 | 22 | |
| 5. | Kenny Britt | 2009–2010 | 23 | |



5-11, 195, 6th Year, Clemson Click for complete bio

Wide receiver **Adam Humphries** is in his sixth NFL season and his second campaign with the Titans in 2020. He was signed as an unrestricted free agent on March 15, 2019 after spending the first four years of his career (2015-18) with the Tampa Bay Buccaneers.



Humphries appeared in the first 12 games of

the regular season before suffering an ankle injury, which caused him to be inactive for the final four games in December. His regular season totals included 37 receptions for 374 yards and a pair of touchdowns. He returned for the AFC Championship Game and registered four catches for 25 yards.

#10 - WR ADAM HUMPHRIES

In 60 career games with the Buccaneers (17 starts), Humphries totaled 219 receptions for 2,329 yards and nine touchdowns, increasing his reception and yardage totals every season. He also returned 51 punts for 425 yards.

In 2018, Humphries set career highs with 76 receptions, 816 receiving yards and five touchdowns. Aligned in the slot (per Sportradar and Next Gen Stats), he ranked first in the NFL in receiving first downs (42), tied for second in receptions (59), and finished second in total yards after catch (319).

A native of Spartanburg, S.C., Humphries played four seasons at Clemson, where he accumulated 127 catches for 1,097 yards and three touchdowns in 53 career games.

He entered the NFL by signing with the Buccaneers as an undrafted free agent on May 11, 2015.

2020 Notes:

- > At Denver (9/14), finished second on the team with six receptions and 47 receiving yards. He had two receptions for 14 yards during the gamewinning drive in the fourth quarter. His six catches tied his high mark for number of receptions in a Titans uniform.
- ➤ Against Jacksonville (9/20), posted a team-high five receptions for 48 yards and one touchdown. He scored on an 18-yard pass from Ryan Tannehill in the third quarter to register his first touchdown of 2020 and the 12th touchdown catch of his career.
- > At Minnesota (9/27), recorded four receptions for 41 yards, including a 23-yard catch.
- > Placed on reserve/COVID-19 on Oct. 2 and removed from the list on Oct. 14, 2020
- > Against Houston (10/18), finished second on the club with six receptions and 64 receiving yards. It was his third game of the season with at least five receptions. His 22-yard touchdown reception in the second quarter was his second touchdown catch of 2020 and his 13th career touchdown reception. He had three receptions for 24 yards during the game-tying drive late in the fourth quarter.
- > Against Pittsburgh (10/25), recorded a 19-yard reception during a



second-quarter scoring drive.

- ➤ Against Chicago (11/8), against Indianapolis (11/12), at Baltimore (11/22) and at Indianapolis (11/29), he was inactive with a concussion.
- > Against Cleveland (12/6), returned from injury to record one catch for nine vards.
- Placed on injured reserve on Dec. 8.

Humphries' Career Regular Season Receiving Statistics:

| Year | Team | GP | GS | Rec | Yds | Avg | Lg | TD |
|--------|------|----|----|-----|-------|------|-----|----|
| 2015 | TB | 13 | 0 | 27 | 260 | 9.6 | 27 | 1 |
| 2016 | TB | 15 | 4 | 55 | 622 | 11.3 | 42t | 2 |
| 2017 | TB | 16 | 3 | 61 | 631 | 10.3 | 43 | 1 |
| 2018 | TB | 16 | 10 | 76 | 816 | 10.7 | 51 | 5 |
| 2019 | Ten | 12 | 3 | 37 | 374 | 10.1 | 30 | 2 |
| 2020 | Ten | 7 | 1 | 23 | 228 | 9.9 | 23 | 2 |
| Totals | | 79 | 21 | 279 | 2,931 | 10.5 | 51 | 13 |

Humphries' Career Regular Season Punt/Kickoff Return Statistics:

| Year | Team | PR | Yds | Avg | Lg | TD | KR | Yds | Avg | Lg | TD |
|--------|------|----|-----|-----|----|----|----|-----|------|----|----|
| 2015 | TB | 0 | 0 | - | - | 0 | 0 | 0 | - | - | 0 |
| 2016 | TB | 24 | 237 | 9.9 | 25 | 0 | 4 | 47 | 11.8 | 17 | 0 |
| 2017 | TB | 6 | 49 | 8.2 | 19 | 0 | 0 | 0 | - | 0 | 0 |
| 2018 | TB | 21 | 139 | 6.6 | 16 | 0 | 2 | 17 | 8.5 | 13 | 0 |
| 2019 | Ten | 12 | 78 | 6.5 | 21 | 0 | 0 | 0 | - | - | 0 |
| 2020 | Ten | 0 | 0 | - | - | 0 | 0 | 0 | - | - | 0 |
| Totals | | 63 | 503 | 8.0 | 25 | 0 | 6 | 64 | 10.7 | 17 | 0 |

Humphries' 2019/Career Postseason Receiving Statistics:

| Year | Team | GP | GS | Rec | Yds | Avg | Lg | TD |
|------|------|----|----|-----|-----|-----|----|----|
| 2019 | Ten | 1 | 0 | 4 | 25 | 6.3 | 9 | 0 |

Humphries' Regular Season Single-Game Highs:

Receptions - 10 vs. Carolina (1/1/17)

Receiving Yards - 102 vs. New Orleans (12/31/17)

Long Reception - 51 at Atlanta (10/14/18)

Receiving Touchdowns - 2 at Carolina (11/4/18)

Punt Returns - 5 at Arizona (9/18/16)

Punt Return Yards - 48 vs. Seattle (11/2716)

Punt Return Long - 25 at Arizona (9/18/16)

Kickoff Retuns - 1 (Six times, last vs. Philadelphia 9/16/18)

Kick Return Yards - 17 at San Francisco (10/23/16)

Kickoff Return Long - 17 at San Francisco (10/23/16)

Humphries' Playoff Single-Game Highs:

Receptions - 4 at Kansas City (1/19/20)

Receiving Yards - 25 at Kansas City (1/19/20)

Long Reception - 9 at Kansas City (1/19/20)

Receiving Touchdowns - (none)

2018 RECEIVING FROM THE SLOT

While playing for the Tampa Bay Buccaneers in 2018, **Adam Humphries** totaled 76 receptions for 816 yards and five touchdowns.

When he was aligned in the slot, Humphries was among the NFL's most productive players. Per Sportradar and Next Gen Stats, among all NFL wide receivers in the slot, Humphries ranked first in receiving first downs (42), tied for second in receptions (59), and finished second in total yards after catch (319).

Most first-down receptions from the slot among wide receivers in 2018:

| Wic | de Receiver | 1st Downs | |
|-----|---------------------|-----------|--|
| 1. | Adam Humphries | 42 | |
| 2. | Adam Thielen | 38 | |
| 3. | Cole Beasley | 36 | |
| 4. | JuJu Smith-Schuster | 35 | |
| 5. | Tyler Boyd | 33 | |
| | | | |

Most receptions from the slot among wide receivers in 2018:

| Wid | e Receiver | Receptions | |
|-----|---------------------|------------|--|
| 1. | Adam Thielen | 69 | |
| 2. | Adam Humphries | 59 | |
| | JuJu Smith-Schuster | 59 | |
| 4. | Dede Westbrook | 55 | |
| 5. | Cole Beasley | 54 | |

Most receiving yards from the slot among wide receivers in 2018:

| Wic | le Receiver | Rec Yards |
|-----|---------------------|-----------|
| 1. | Tyreek Hill | 858 |
| 2. | JuJu Smith-Schuster | 788 |
| 3. | Tyler Boyd | 722 |
| 4. | Adam Thielen | 718 |
| 5. | Adam Humphries | 666 |

Most yards after catch from the slot among wide receivers in 2018:

| Wic | le Receiver | Yards After Catch |
|-----|--------------------|-------------------|
| 1. | JuJu Smith-Schuste | r 349 |
| 2. | Adam Humphries | 319 |
| 3. | Dede Westbrook | 313 |
| 4. | Tyreek Hill | 301 |
| 5. | Tyler Boyd | 298 |

MORE TITANS WIDE RECEIVERS

13 - WR CAMERON BATSON

- 5-8, 175, 3rd Year, Texas Tech
- > Promoted from the practice squad to the 53-man roster on Nov. 7, 2020.
- > Originally signed with the Titans as an undrafted free agent following the 2018 NFL Draft.
- > In 2019, he spent the entire season on injured reserve after suffering an injury during training camp.
- > As a rookie, appeared in 11 games with two starts at wide receiver and posted eight catches for 82 vards.



- A native of Oklahoma City, Okla., he appeared in 50 games over four seasons at Texas Tech and totaled 157 receptions for 1,499 yards and 14 touchdowns. He also returned 22 kickoffs for 417 yards and returned 65 punts for 394 yards. Batson was roommates with Kansas City Chiefs quarterback Patrick Mahomes at Texas Tech.
- ➢ He was the valedictorian of his class at Millwood (Okla.) High School. 2020 Notes:
- > Against Jacksonville (9/20), returned to the lineup for the first time since 2018 and snared two passes for 26 yards. Rushed once for 11 yards on a jet sweep.
- > Placed on reserve/practice squad COVID-19 on Oct. 2 and removed from the list on Oct. 14, 2020.
- > Against Chicago (11/8), registered his first career kickoff return for 23 yards in the fourth quarter. He added a six-yard reception.
- > Against Indianapolis (11/12), recorded a career-long 35-yard kickoff return on the opening kickoff. He totaled 60 yards on two kickoff returns and added two receptions for eight yards.
- > At Baltimore (11/22), tied his career high with two receptions for 21 total yards, including a 14-yard catch. He added three kickoff returns for 47 yards and one rushing attempt for four yards.
- > At Indianapolis (11/29), rushed for five yards and added an 18-yard kickoff return.
- ➤ Against Cleveland (12/6), totaled three receptions for 14 yards and one touchdown, and he added four kickoff returns for 83 yards. He scored his first career touchdown on an eight-yard pass from Ryan Tannehill in the fourth quarter.

14 - WR KALIF RAYMOND 5-8, 182, 3rd Year, Holy Cross

- > Raymond joined the Titans as a member of the practice squad on Dec. 24, 2018. He was first promoted to the active roster from the practice squad on Oct. 26, 2019.
- ➤ In eight games in 2019, he produced nine receptions for 170 yards and one touchdown, four punt returns for 45 yards (11.3 avg.) and 18 kickoff returns for 403 yards (22.4 avg.). Additionally, he appeared in



- two playoff games and totaled one reception for a 45-yard touchdown, one punt return for nine yards and four kickoff returns for 68 yards (17.0 avg.). > In 2018, Raymond spent a total of three games on the Titans practice
- squad, as well as one game on the New York Giants practice squad.

 > Raymond arrived in Tennessee with 12 games of NFL experience with the Denver Broncos, New York Jets and Giants. His statistics prior to joining

- the Titans included 29 punt returns for 210 yards and 20 kick returns for 408 yards
- Raymond originally signed with the Broncos as a rookie free agent on May 6, 2016. He spent the majority of his rookie season on the Broncos practice squad before being elevated to the active roster and appearing in four contests. He tallied 11 punt returns for 111 yards and six kick returns for 137 yards.
- ➤ In 2017, Raymond spent time on the practice squads and active rosters of both the New York Jets and New York Giants. He appeared in two games for the Jets (Weeks 1-2) and returned five punts for 38 yards and three kicks for 85 yards. He was re-signed to the Jets practice squad for Weeks 3-4 before being waived and signed to the Giants' practice squad on Oct. 11, 2017. He was elevated to the active roster and saw action in six total contests for the Giants, returning 13 punts for six yards and 11 kicks for 186 yards.
- > Raymond played in 40 games with 23 starts over four seasons (2012-15) as a wide receiver and return specialist for Holy Cross. He totaled 155 receptions for 1,683 yards and 14 touchdowns, returned 62 punts for 464 yards and a score, as well as 80 kick returns for 1,809 yards and two touchdowns.
- > He is a native of Lawrenceville, Ga.

2020 Notes:

- > At Minnesota (9/27), led the team with a career-high 118 receiving yards on three receptions, logging his first career 100-yard game. He recorded a 44-yard reception during the first series of the game and then posted a career-long 61-yard catch in the third quarter, leading to a Titans touchdown two plays later. His receiving yardage total was the most by a Titans player on three or fewer receptions since Dec. 5, 2004, when Drew Bennett had 124 yards on three catches at Indianapolis. Raymond added a 30-yard kickoff return and two punt returns for five yards.
- > Against Buffalo (10/13), recorded his second start of the season to set a career high. He totaled two receptions for 26 yards, two punt returns for 40 yards and two kickoff returns for 35 yards. He produced a career-long 40-yard punt return in the first quarter, beating his previous long of 25 yards (twice, last at Buffalo on Sept. 10, 2017). It was the longest punt return for the Titans since Adoree' Jackson's 46-yarder at Jacksonville on Sept. 17, 2017. He also caught a 20-yard pass to convert a third-and-20 in the first quarter.
- > Against Houston (10/18), caught three passes for 32 yards (long of 20). He added three punt returns for 20 yards (long of 16) and three kickoff returns for 63 yards (long of 23).
- > Against Pittsburgh (10/25), returned one punt five yards and returned three kickoffs 43 yards (long of 23).
- ➤ **Against Chicago (11/8),** returned three punts for a total of 49 yards. His 16.3-yard punt return average was the best of his career in a game with at least three returns. He returned three consecutive punts in the first quarter for 21, 16 and 12 yards, respectively.
- > At Indianapolis (11/29), returned four punts for a career-high 52 yards, including a 17-yard return.

15 - WR NICK WESTBROOK-IKHINE (pronounced uh-KEEN-uh)

6-2, 211, Rookie, Indiana

- ➤ The Lake Mary, Fla., native was originally signed by the Titans as an undrafted free agent on May 7, 2020. He was promoted to the Titans active roster on Sept. 16, 2020.
- The former Indiana product appeared in 52 games with 36 starts and totaled 144 receptions for 2,226 yards with 16 touchdowns over four collegiate seasons.
- > Westbrook-Ikhine ranked sixth in school history in catches, seventh in yardage and touchdowns, and tied for seventh in 100-yard receiving games (six). He became the seventh Hoosier to reach 125 receptions and 2,000 yards.
- > As a senior (2019), caught 42 passes for 572 yards and five touchdowns. His touchdowns total tied for the team lead.
- > As a junior (2018), recorded 42 catches for a team-leading 590 yards and four touchdowns. He averaged 49.2 yards per game and 14.0 yards per catch, which both ranked first on the team
- As a sophomore (2016), totaled 995 receiving yards to lead the team and ranked seventh on Indiana's single-season list.

- > Against Jacksonville (9/20), made his NFL debut at wide receiver and on special teams.
- ➤ **Against Buffalo (10/13),** registered his first NFL reception in the second quarter, picking up seven yards and a first down.
- > Against Houston (10/18), registered his first career start. He scored his

first career points in the fourth quarter, catching a pass from Ryan Tannehill for a two-point conversion.

> At Baltimore (11/22), caught a seven-yard pass from Logan Woodside for a first down on a fake punt in the second quarter.



TITANS OFFENSIVE LINEMEN

CENTERS

| No. | Name | Ht | vvt | Exp | College |
|-----|---------------|-----|-----|-----|-------------|
| 62 | Brewer, Aaron | 6-1 | 274 | R | Texas State |
| 60 | Jones, Ben | 6-3 | 308 | 9 | Georgia |

GUARDS

| No. | Name | Ht | Wt | Exp | College |
|-----|---------------------|-----|-----|-----|---------------|
| 64 | Davis, Nate | 6-3 | 316 | 2 | Charlotte |
| 75 | Douglas, Jamil | 6-4 | 309 | 3 | Arizona State |
| 76 | Saffold III, Rodger | 6-5 | 325 | 11 | Indiana |

TACKLES

| No. | Name | Ht | Wt | Exp | College |
|-----|----------------------|-----|-----|-----|-----------------|
| 71 | Kelly, Dennis | 6-8 | 321 | 9 | Purdue |
| 77 | Lewan, Taylor (IR) | 6-7 | 309 | 7 | Michigan |
| 78 | Newhouse, Marshall | 6-4 | 330 | 11 | Texas Christian |
| 72 | Quessenberry, David | 6-5 | 310 | 2 | San Jose State |
| 70 | Sambrailo, Ty (IR) | 6-5 | 311 | 6 | Colorado State |
| 79 | Wilson, Isaiah (NFI) | 6-6 | 350 | R | Georgia |
| | | | | | |

#64 - G NATE DAVIS

6-3, 316, 2nd Year, Charlotte Click for complete bio

Nate Davis is in his second NFL season in 2020. He was selected by the Titans in the third round (82nd overall) of the 2019 NFL Draft.

As a rookie in 2019, Davis played in 13 games with 12 starts at right guard. It was the highest number of starts at guard by a Titans rookie since Chance Warmack's 16 starts in 2013. He also started all three of the team's postseason games.



In four seasons at Charlotte (2015-18), Davis appeared in 41 career games with 37 starts. A four-year starter on the offensive line, Davis started at guard from 2015-17 before switching to right tackle for his senior season in 2018.

He is a native of Ashburn, Va.

Davis' Career Regular Season Games Played/Games Started:

| Year | Team | GP | GS | Starts by Position |
|--------|------|----|----|--------------------|
| 2019 | Ten | 13 | 12 | RG-12 |
| 2020 | Ten | 13 | 13 | RG-13 |
| NFL To | tals | 26 | 25 | RG-25 |

Davis' Career Postseason Games Played/Games Started:

| Year | Team | GP | GS | Starts by Position |
|--------|--------|----|----|--------------------|
| 2019 | Ten | 3 | 3 | RG-3 |
| Playof | Totals | 3 | 3 | RG-3 |

#60 - C BEN JONES

6-3, 303, 9th Year, Georgia Click for complete bio

Center **Ben Jones** is in his ninth NFL season and his fifth campaign with the Titans in 2020. He was signed as an unrestricted free agent on March 10, 2016.

From 2012 through 2019, Jones appeared in 127 of 128 possible regular season games, including starts in all but one game during his first four seasons in Tennessee.



In 2019, Jones captained an offensive line that helped running back **Derrick Henry** win the NFL's rushing title (1,540 yards). He started all three playoff games en route to an AFC Championship Game appearance.

On Dec. 12, 2019, Jones was named the Titans nominee for the Walter Payton NFL Man of the Year Award. Considered one of the league's most prestigious honors, the award recognizes an NFL player for outstanding community service activities off the field, as well as excellence on the field.

On Nov. 3, 2019, Jones' streak of 120 consecutive games played and 88 consecutive starts came to an end when he was deactivated with a concussion. At the time, Jones' consecutive games streak tied Kansas City's **Mitchell Schwartz** for the longest active streak in the NFL among offensive linemen, and his starting streak ranked first in the NFL among all centers.

Jones started all 16 games at center in 2018, registering a start in every contest for the fifth consecutive season, dating back to his third year in Houston (2014).

In his first year in Tennessee, Jones played a key role in an offensive turnaround. The veteran was a key cog in a line that helped the Titans finish 11th overall in offense, third in rushing and tied for seventh in fewest sacks allowed.

Jones was originally selected by the Houston Texans in the fourth round (99th overall) of the 2012 NFL Draft. Over the following four seasons, he started contests at center and both guard spots. He was a starter on two playoff teams in Houston (2012 and 2015).

In 2015, Jones started every game at center, extending his streak of consecutive regular season games played to 64, which was the second-longest active streak among NFL centers at the conclusion of the season.

A native of Centreville, Ala., Jones attended the University of Georgia, where his 49 total starts ranked third in school annals. He was a two-time All-SEC selection by the league's coaches and was named to Georgia's Team of the Decade. As a senior (2011), the team captain earned All-SEC first-team honors.

Jones' Career Regular Season Games Played/Games Started:

| Year | Team | GP | GS | Starts by Position |
|--------|------|-----|-----|--------------------|
| 2012 | Hou | 16 | 10 | RG-10 |
| 2013 | Hou | 16 | 1 | RG-1 |
| 2014 | Hou | 16 | 16 | LG-16 |
| 2015 | Hou | 16 | 16 | C-16 |
| 2016 | Ten | 16 | 16 | C-16 |
| 2017 | Ten | 16 | 16 | C-16 |
| 2018 | Ten | 16 | 16 | C-16 |
| 2019 | Ten | 15 | 15 | C-15 |
| 2020 | Ten | 13 | 13 | C-13 |
| NFL To | tals | 140 | 119 | C-92. LG-16. RG-11 |

Jones' Career Postseason Games Played/Games Started:

| Year | Team | GP | GS | Starts by Position |
|----------------|------|----|----|--------------------|
| 2012 | Hou | 2 | 2 | RG-2 |
| 2015 | Hou | 1 | 1 | C-1 |
| 2017 | Ten | 2 | 2 | C-2 |
| 2019 | Ten | 3 | 3 | C-3 |
| Playoff Totals | | 8 | 8 | C6, RG-2 |

#71 - T DENNIS KELLY

6-8, 321, 9th Year, Purdue Click for complete bio

Dennis Kelly is in his ninth NFL season and his fifth campaign with the Titans in 2020. He was acquired in a trade with the Philadelphia Eagles on Aug. 16, 2016. In exchange for Kelly, the Titans dealt wide receiver Dorial Green-Beckham to the Eagles.

Kelly appeared in 15 games during the 2019 regular season, including starts at left tackle in

each of the team's first four games. He caught a touchdown pass against Jacksonville on Nov. 24 and added another touchdown catch in the AFC Championship Game at Kansas City on Jan. 19.

Kelly played in 11 games in 2018 with five starts at right tackle. It was the third-highest start total of his career.

Kelly played in all 16 games in both 2016 and 2017. During that time he had a regular role in the team's "heavy" personnel package and earned six total starts—six in 2016 and one in 2017. He helped the Titans rush for an average of 136.7 yards per game in 2016, which ranked third in the NFL.

Kelly entered the NFL as a fifth-round selection by the Eagles in the 2012 NFL Draft. In four seasons with the Eagles, he recorded 15 starts and 30 games played. He recorded nine starts with the Eagles at right tackle, four starts at right guard and two starts at left guard.

A native of Chicago Heights, Ill., Kelly was a team captain and a twotime offensive MVP at Purdue. He started his final three seasons at left tackle for the Boilermakers.

Kelly's Career Regular Season Games Played/Games Started:

| Year | Team | GP | GS | Starts by Position | |
|--------|------|-----|----|--------------------------|------|
| 2012 | Phi | 13 | 10 | RG-3, RT-7 | |
| 2013 | Phi | 0 | 0 | | |
| 2014 | Phi | 3 | 3 | LG-2, RG-1 | |
| 2015 | Phi | 14 | 2 | RT-2 | |
| 2016 | Ten | 16 | 6 | TE-6 | |
| 2017 | Ten | 16 | 1 | TE-1 | |
| 2018 | Ten | 11 | 5 | RT-5 | |
| 2019 | Ten | 15 | 4 | LT-4 | |
| 2020 | Ten | 13 | 13 | RT-13 | |
| NFL To | tals | 101 | 44 | LT-4, LG-2, RG-4, RT-27, | TE-7 |

Kelly's Career Postseason Games Played/Games Started:

| Year | Team | GP | GS | Starts by Position |
|---------|--------|----|----|--------------------|
| 2017 | Ten | 2 | 0 | - |
| 2019 | Ten | 3 | 0 | |
| Playoff | Totals | 5 | 0 | - |

#77 - T TAYLOR LEWAN

6-7, 309, 7th Year, Michigan Click for complete bio

Tackle Taylor Lewan is in his seventh NFL season in 2020. He was selected by the Titans with the 11th overall pick of the 2014 NFL Draft and received a multi-year contract extension in 2018.

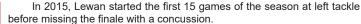
Lewan was placed on injured reserve on Oct. 19, 2020, one day after suffering a knee injury against the Houston Texans. He started each of the team's first five games of the season.

In 2019, Lewan registered 12 starts during the regular season, anchoring an offensive line that helped running back Derrick Henry win the NFL's rushing title (1,540 yards). He started all three playoff games, including the AFC Championship Game.

Lewan was named to the Pro Bowl for the third consecutive season in 2018. He played and started in 15 of the team's 16 games at left tackle, marking his fourth consecutive season with at least 15 starts.

In 2017, Lewan became the team's first offensive lineman to make multiple Pro Bowls since center Kevin Mawae from 2008-2009. Lewan started all 16 games for the second consecutive season in 2017 and added starts in both postseason contests.

In 2016, Lewan started all 16 games for the first time. The left tackle was the anchor a line that helped the Titans finish 11th overall in offense, third in rushing and tied for seventh in fewest sacks allowed.



Week 15: Titans vs. Lions

As a rookie in 2014, Lewan played in 11 games with six starts before suffering an ankle injury. He played as a reserve for the first five games and then started in six consecutive contests before the injury caused him to be inactive the final five weeks. For his efforts. Lewan was named to the Pro Football Writers of America All-Rookie Team.

In four seasons at Michigan, Lewan appeared in 50 games with 48 starts at left tackle. He started the final 41 games of his career and was named the Big Ten Conference Offensive Lineman of the Year in 2012 and 2013. As a senior in 2013, he started all 13 games at left tackle for the third consecutive season and was named second-team Associated Press All-American.

At the 2014 NFL Scouting Combine, he ran the 40-yard dash in 4.87 seconds, beating all other offensive linemen in his class and clocking the fourth-fastest time among offensive linemen in the last five years (2010-14). He also ranked among the top offensive linemen at the 2014 combine in the broad jump (first at nine feet, nine inches), vertical jump (tied for third at 30.5 inches) and three-cone drill (fourth at 7.39 seconds).

A native of Cave Creek, Ariz., Lewan became the first offensive tackle selected by the Titans/Oilers in the first round since tackle Brad Hopkins (13th overall) in 1993.

Lewan's Career Regular Season Games Played/Games Started:

| Year | Team | GP | GS | Starts by Position | _ |
|--------|------|----|----|--------------------|---|
| 2014 | Ten | 11 | 6 | LT-6 | |
| 2015 | Ten | 15 | 15 | LT-15 | |
| 2016 | Ten | 16 | 16 | LT-16 | |
| 2017 | Ten | 16 | 16 | LT-16 | |
| 2018 | Ten | 15 | 15 | LT-15 | |
| 2019 | Ten | 12 | 12 | LT-12 | |
| 2020 | Ten | 5 | 5 | LT-5 | |
| NFL To | tals | 90 | 85 | LT-85 | |

Lewan's Career Postseason Games Played/Games Started:

| Year | Team | GP | GS | Starts by Position |
|--------|----------|----|----|--------------------|
| 2017 | Ten | 2 | 2 | LT-2 |
| 2019 | Ten | 3 | 3 | LT-3 |
| Plavof | f Totals | 5 | 5 | LT-5 |

#76 • G RODGER SAFFOLD III

6-5, 325, 11th Year, Indiana Click for complete bio

Guard Rodger Saffold III is in his 11th NFL season and his second campaign with the Titans in 2020. He was signed by the Titans as an unrestricted free agent from the Los Angeles Rams on March 15,

In 2019, Saffold started all 16 games for the second consecutive season and for the fourth time

in his career. He was a key member of an offensive line that helped running back Derrick Henry win the NFL's rushing title (1,540 yards). He started all three playoff games, including the AFC Championship Game.

During the first nine seasons of his career (2010-18), Saffold appeared in 114 regular season games with 111 starts. He also gained experience in the postseason, starting four career playoff games, including all three postseason contests on the Rams' run to Super Bowl LIII at the conclusion of 2018.

From 2017-18, Saffold played an integral role in one of the NFL's topranked offenses. According to STATS Inc., he allowed only two sacks during

Saffold is extremely versatile, having started with the Rams at right tackle (three games), left tackle (36), right guard (13) and left guard (43).

A native of Bedford, Ohio, he spent four seasons at Indiana University (2006-09), where he started 41 career games and earned All-Big Ten honors as a senior.

Saffold was originally selected by the Rams in the second round (33rd overall) of the 2010 NFL Draft.





Saffold's Career Regular Season Games Played/Games Started:

| Ganoic | o oaree | ı <u>ixegt</u> | ilai Occ | <u>ison</u> Cames i layeu/Cames Clarted |
|--------|---------|----------------|----------|---|
| Year | Team | GP | GS | Starts by Position |
| 2010 | StL | 16 | 16 | LT-16 |
| 2011 | StL | 9 | 9 | LT-9 |
| 2012 | StL | 10 | 10 | LT-10 |
| 2013 | StL | 12 | 9 | RG-5, RT-3, LT-1 |
| 2014 | StL | 16 | 16 | LG-13, RG-3 |
| 2015 | StL | 5 | 5 | RG-5 |
| 2016 | LAR | 15 | 15 | LG-12, LT-2, RT-1 |
| 2017 | LAR | 15 | 15 | LG-15 |
| 2018 | LAR | 16 | 16 | LG-16 |
| 2019 | Ten | 16 | 16 | LG-16 |
| 2020 | Ten | 12 | 12 | LG-12 |
| NFL To | tals | 142 | 139 | LG-84, LT-38, RG-13, RT-4 |

Saffold's Career Postseason Games Played/Games Started:

| Year | Team | GP | GS | Starts by Position | |
|--------|----------|----|----|--------------------|--|
| 2017 | LAR | 1 | 1 | LG-1 | |
| 2018 | LAR | 3 | 3 | LG-3 | |
| 2019 | Ten | 3 | 3 | LG-3 | |
| Playof | f Totals | 7 | 7 | LG-7 | |

MORE TITANS OFFENSIVE LINEMEN

62 - G/C AARON BREWER

6-1, 274, Rookie, Texas State

- > Brewer was signed by the Titans as an undrafted free agent on May 7, 2020.
- ➤ The Dallas, Texas, native appeared in 48 games with 47 consecutive starts in four seasons at Texas State.
- > He started at least five games at every position on the offensive line. He totaled eight starts at left tackle, seven starts at left guard, 15 starts at center, five starts at right guard and 12 starts at right tackle.
- As a senior, he started all 12 contests at right tackle and earned All-Sun Belt second-team recognition. He was the highest-graded offensive lineman in the Sun Belt Conference (82.8) by Pro Football Focus, surrendering just three combined sacks and hits in 496 snaps in pass protection.

75 - G/C JAMIL DOUGLAS 6-4, 309, 3rd Year, Arizona State

- > Douglas was signed by the Titans to the practice squad on Oct. 3, 2018.
- > The 6-foot-4-inch, 309-pounder was originally drafted by the Miami Dolphins in the fourth round (114th overall) of the 2015 NFL Draft and has also spent time with the New England Patriots, Atlanta Falcons and Indianapolis Colts.
- ➤ In 2019, Douglas appeared in 15 games for the
- Titans and made four starts at right guard and one start at center. Made his postseason debut and saw action in all three playoff contests.
- Douglas helped open holes for Derrick Henry to lead the NFL with 1,540 rushing yards in 2019.
- ➤ In 2015, rookie Douglas saw action in a career-high 16 games for the Dolphins and made a career-high six starts with four at right guard and two
- ➤ In four seasons at Arizona State (2011-14), Douglas appeared in 53 games and made 40 consecutive starts. A three-year starter, Douglas made 27 starts at guard and 13 at tackle.

78 - T MARSHALL NEWHOUSE 6-4, 330, 11th Year, Texas Christian

- > Newhouse was signed by the Titans to the practice squad on Nov. 27, 2020 and added to the active roster on Dec. 11.
- > Prior to joining the Titans, he logged 10 NFL seasons, appearing in 129 games with 81 starts. Over his NFL career, he has played both tackle spots
- ➤ In 2019, he played 15 games for the New England

Patriots, including nine starts—eight at left tackle and one at right tackle.

> Prior to joining the Patriots, he spent time with the Green Bay Packers (2011-12), Cincinnati Bengals (2014), New York Giants (2015-16), Oakland

MORE TITANS OFFENSIVE LINEMEN

Raiders (2017), Buffalo Bills (2018) and Carolina Panthers (2018).

- > Newhouse was originally drafted by the Green Bay Packers in the fifth round of the 2010 NFL Draft.
- A native of Dallas, Texas, Newhouse was a three-year starter at left tackle during his collegiate career at TCU.

72 - OL DAVID QUESSENBERRY 6-5, 305, 2nd Year, San Jose State

Week 15: Titans vs. Lions

- > Quessenberry was promoted from the practice squad to the 53-man roster on Oct. 27, 2020. He spent the season's first seven weeks on the practice squad and appeared in two contests-one game as a COVID-19 replacement and one game as a standard elevation.
- ➤ The 6-foot-5-inch, 305-pounder was originally drafted by the Houston Texans in the sixth round (176th overall) of the 2013 NFL Draft.
- He spent his rookie season on injured reserve and then spent the 2014-16 seasons on reserve/non-football illness list after being diagnosed with non-Hodgkin's lymphoma in June 2014. He was medically cleared and returned to action in 2017 as a member of the Texans practice squad. He was signed to the active roster on Dec. 19, 2017 and appeared in two contests for Houston.
- ➤ The La Jolla, Calif., native appeared in a career-high four games in 2019 with the Titans and recorded his first career touchdown catch.
- In four seasons at San Jose State (2009-12), Quessenberry appeared in 49 games, starting the final 37 contests he appeared in at left tackle.

70 - T TY SAMBRAILO 6-5, 311, 6th Year, Colorado State

- Sambrailo was signed by the Titans as a free agent on March 25, 2020.
- ➤ In 2020, he appeared in 10 games with five starts at left tackle after original starter Taylor Lewan was placed on injured reserve. However, he suffered an injury on Nov. 22 at Baltimore that forced him to injured reserve two days later.
- > The 6-foot-5-inch, 311-pounder was originally
- drafted by the Denver Broncos in the second round (59th overall) of the 2015 NFL Draft. He appeared in 57 games with 13 starts during his first five NFL seasons with the Broncos (2015-16) and the Atlanta Falcons (2017-19).
- > He started 42 of 48 games during his career at Colorado State, seeing time at all five positions along the offensive line in four seasons with the Rams.
- > He helped lead the Rams to their best record (10-3) since 2000 and blocked for a 4,000-yard passer (Grayson - 4,006) and 1,200-yard rusher (Hart - 1.275).
- > He is a native of Watsonville, Calif.

79 - T ISAIAH WILSON 6-6, 350, Rookie, Georgia

- > The Brooklyn, N.Y., native was selected by the Titans in the first round (29th overall) of the 2020 NFL Draft.
- > After redshirting in 2017, Wilson played two seasons at Georgia (2018-19), appearing in 25 total games with 24 starts. All of his starts came at right tackle. The Bulldogs finished 11-3 in 2018 and 12-2 in 2019 in his two playing seasons in Athens.
- > As a senior, Wilson played in 11 games, starting in 10. He played every offensive snap vs. Kentucky, Florida, Auburn and Texas A&M and over 95 percent of offensive snaps in three others: Vanderbilt, Tennessee and Missouri.









| No. | Name | Ht | Wt | Exp | College |
|-----|------------------|-----|-----|-----|-----------------------|
| 94 | Crawford, Jack | 6-5 | 274 | 9 | Penn State |
| 92 | Dickerson, Matt | 6-5 | 292 | 3 | UCLA |
| 90 | Jones, DaQuan | 6-4 | 322 | 7 | Penn State |
| 98 | Simmons, Jeffery | 6-4 | 305 | 2 | Mississippi State |
| 93 | Tart, Teair | 6-2 | 304 | R | Florida International |

#90 - DL DAQUAN JONES

6-4, 322, 7th Year, Penn State Click for complete bio

Defensive lineman **DaQuan Jones** is in his seventh NFL season in 2020. He was selected by the Titans in the fourth round (112th overall) of the 2014 NFL Draft.



consecutive season. He achieved career highs with 21 quarterback pressures and three passes defensed, and his totals also

included 50 tackles, one sack and one tackle for loss.

In 2018, Jones started all 16 games and tallied 39 tackles on the season. He added 14 quarterback pressures, a career-high four tackles for

loss and one pass defensed.

Jones was placed on injured reserve on Dec. 4, 2017 due to a bicep injury he suffered the previous day against the Houston Texans. It concluded a season in which he totaled a career-high 3.5 sacks. The injury put an end

to his streak of 45 consecutive starts.

Jones was one of two Titans who started every game from 2015–2016, holding down a spot at defensive end for consecutive seasons. Outside linebacker **Brian Orakpo** was the other member of the team to start every game in that time period.

As a rookie, Jones appeared in seven games with one start. He registered 13 tackles, a sack, three quarterback pressures, two tackles for loss and a forced fumble.

A leader at Penn State during a time of turmoil, Jones started 23 of 46 college games, with all of his starting assignments coming during the last two seasons. Jones finished his career with 92 tackles, adding 4.5 sacks for minus 28 yards, 15.5 stops for losses totaling 55 yards, two fumble recoveries and a pass deflection.

As a senior in 2013, he started all 12 games at defensive tackle, finishing fifth on the team with a career-high 56 tackles (33 solos). His tackle total was the most for any interior defensive lineman in the Big Ten during the 2013 campaign. Jones was named first-team All-Big Ten by the league's coaches and second-team All-Conference by the media. He was named Penn State's Outstanding Senior Player and the recipient of the team's Reid-Robinson Award.



Jones is a native of Johnson City, N.Y.

2020 Notes

Week 15: Titans vs. Lions

- > At Denver (9/14), registered two tackles on Monday Night Football.
- > Against Jacksonville (9/20), tallied four tackles.
- > At Minnesota (9/27), collected a pair of tackles and two quarterback pressures.
- > Placed on reserve/COVID-19 on Sept. 29 and removed from the list on Oct. 11.
- > Against Buffalo (10/13), posted a pair of tackles.
- > Against Houston (10/18), recorded his first half sack of the season (7.5 career sacks) in the first quarter, teaming with Harold Landry III to drop Deshaun Watson for a three-yard loss. He totaled two tackles for loss in the contest.
- > Against Pittsburgh (10/25), posted three tackles.
- > Against Chicago (11/8), tied his career high with seven tackles and added a half sack and two tackles for loss. He split a one-yard sack of Nick Foles with linebacker Rashaan Evans in the fourth quarter.
- > Against Indianapolis (11/12), totaled five tackles and registered an 11-yard sack of Philip Rivers in the second quarter to give him 1.5 sacks in two games. It was his ninth career sack.
- > At Indianapolis (11/29), registered four tackles.
- > Against Cleveland (12/6), posted three tackles.
- > At Jacksonville (12/13), credited with a blocked field goal on Aldrick Rosas' 53-yard field goal attempt in the first quarter. It was Jones' first career blocked kick and the team's first blocked field goal since Dec. 1, 2019 at Indianapolis.

Jones' Career Regular Season Statistics:

| Year | GP | GS | Tackle | Sack | QBP | TFL | Int | PD | FF | FR |
|--------|----|----|--------|------|-----|-----|-----|----|----|----|
| 2014 | 7 | 1 | 13 | 1.0 | 3 | 2 | 0 | 0 | 1 | 0 |
| 2015 | 16 | 16 | 67 | 0.0 | 15 | 2 | 0 | 0 | 0 | 1 |
| 2016 | 16 | 16 | 29 | 1.5 | 8 | 1 | 0 | 0 | 0 | 1 |
| 2017 | 12 | 12 | 36 | 3.5 | 9 | 1 | 0 | 0 | 0 | 0 |
| 2018 | 16 | 16 | 39 | 0.0 | 14 | 4 | 0 | 1 | 0 | 0 |
| 2019 | 16 | 16 | 50 | 1.0 | 21 | 1 | 0 | 3 | 0 | 0 |
| 2020 | 13 | 13 | 40 | 2.0 | 8 | 6 | 0 | 0 | 0 | 0 |
| Totals | 96 | 90 | 274 | 9.0 | 78 | 17 | 0 | 4 | 1 | 2 |

Jones' Career Postseason Statistics:

| Year | GP | GS | Tackle | Sack | QBP | TFL | Int | PD | FF | FR |
|------|----|----|--------|------|-----|-----|-----|----|----|----|
| 2019 | 3 | 3 | 9 | 0.5 | 3 | 0 | 0 | 0 | 0 | 0 |

Jones' Regular Season Single-Game Highs:

Tackles - 7 (Four times, last vs. Chicago, 11/8/20)

Sacks - 2 at Indianapolis (11/26/17)

Quarterback Pressures - 4 (Twice, last vs. L.A. Chargers, 10/20/19)

Forced Fumble - 1 vs. Indianapolis (12/28/14)

Fumble Recovery - 1 (Twice, last vs. Houston, 1/1/17)

Jones' Playoff Single-Game Highs:

Tackles - 4 at Kansas City (1/19/20)

Sacks - 0.5 at Kansas City (1/19/20)

#98 • DT JEFFERY SIMMONS

6-4, 305, 2nd Year, Mississippi State Click for complete bio

Defensive lineman **Jeffery Simmons** is in his second NFL season. He was selected by the Titans in the first round (19th overall) of the 2019 NFL Draft.

Simmons began his rookie season on the nonfootball injury list due to a knee injury he suffered during training in February 2019. He missed the first six games of the season before joining the 53-man roster in Week 7.



His rookie totals included 40 tackles, two sacks, two tackles for loss, 14 quarterback pressures and one pass defensed in nine games (seven starts). He added four tackles, three quarterback pressures and a fumble recovery in three playoff contests.

During a three-year career as a defensive tackle at Mississippi State, Simmons appeared in 38 contests with 28 starts. He finished his career ranked sixth in school history with 32.5 in tackles for loss. He also tied for sixth in MSU annals with five forced fumbles and tied for fourth with three blocked kicks. His totals also included 163 tackles, seven sacks, seven



passes defensed and two defensive touchdowns.

He was a first-team All-SEC selection as a sophomore and junior and was one of two players in the nation to be named a Bednarik Award Semifinalist in both 2017 and 2018.

As a junior in 2018, Simmons was named second-team All-American after totaling 63 tackles, 17 tackles for loss and two sacks. His 17 tackles for loss led the team, ranked fourth in the SEC and were the third-most in single-season school history.

During his sophomore season (2017), he set a career high with five sacks and added 12 tackles for loss. With three total blocked kicks and punts, he became the first SEC player since 2004 to lead the nation in the category.

Simmons is a native of Macon, Miss.

2020 Notes:

- > At Denver (9/14), tallied four tackles and a fumble recovery on Monday Night Football. He notched his first career fumble recovery in the second quarter on a reception by Melvin Gordon III (fumble forced by Kevin Byard). He recovered the ball at Denver's 23-yard line, and the offense scored a touchdown on the ensuing drive.
- ➤ Against Jacksonville (9/20), helped clinch the victory by batting a pass at the line of scrimmage that was then picked off by outside linebacker Harold Landry III on the Jaguars' final possession. It was the second consecutive game in which Simmons was involved in a takeaway after recovering a fumble in the season opener at Denver. He added three tackles against the Jaguars.
- ➤ At Minnesota (9/27), produced five total tackles, one sack, one tackle for loss and a career-high five quarterback pressures. He forced the Vikings to punt with a six-yard sack of Kirk Cousins on third down in the first quarter. It was his first sack of 2020 and the third sack of his career.
- > Placed on reserve/COVID-19 on Oct. 3 and removed from the list on Oct. 15.
- ➤ Against Houston (10/18), registered his second sack of the season and the fourth sack of his career in the fourth quarter, taking down Deshaun Watson for a 12-yard loss on third down. He tied his career high with six tackles and also batted down a pass by Watson on a two-point conversion attempt with less than two minutes remaining in the fourth quarter. The play kept the Titans' deficit to seven points (36-29), and the Titans offense subsequently drove to tie the score and force overtime.
- ➤ Against Pittsburgh (10/25), registered three tackles and a pass defensed. He deflected a Ben Roethlisberger pass in the third quarter that was subsequently intercepted by linebacker Jayon Brown. It was the second time in 2020 that Simmons tipped a pass that was then intercepted (Sept. 20 vs. Jacksonville).
- > At Cincinnati (11/1), contributed four tackles.
- > Against Chicago (11/8), totaled three tackles, one pass defensed, one forced fumble and one fumble recovery to earn AFC Defensive Player of the Week honors. He was credited with his first career forced fumble in the third quarter, leading to a Titans touchdown. After he knocked the ball out of the hands of running back David Montgomery, cornerback Desmond King II scooped it up and raced 63 yards for a touchdown. In the fourth quarter, after Jayon Brown stripped the ball from Anthony Miller, he recovered the

ball for the takeaway. It was his first career game with a fumble recovery and a forced fumble. He became the team's first defensive lineman to record a fumble recovery and a forced fumble in the same game since Jurrell Casey at Atlanta on Sept. 29, 2019.

- > Against Indianapolis (11/12), posted two tackles and one pass defensed.
- At Baltimore (11/22), contributed three tackles.
- ➤ At Indianapolis (11/29), sacked Philip Rivers for a six-yard loss in the third quarter, registering his third sack of the season to surpass his rookie total of two sacks. He totaled four tackles and added a pass defensed.
- > Against Cleveland (12/6), set a career high with seven tackles.
- > At Jacksonville (12/13), credited with one tackle.

Simmons' Career Regular Season Statistics:

| Year | GP | GS | Tackle | Sack | QBP | TFL | Int | PD | FF | <u>FR</u> |
|--------|----|----|--------|------|-----|-----|-----|----|----|-----------|
| 2019 | 9 | 7 | 40 | 2.0 | 14 | 2 | 0 | 1 | 0 | 0 |
| 2020 | 12 | 12 | 45 | 3.0 | 14 | 3 | 0 | 5 | 1 | 2 |
| Totals | 21 | 19 | 85 | 5.0 | 28 | 5 | 0 | 6 | 1 | 2 |

Simmons' 2019/Career Postseason Statistics:

| Year | GP | GS | Tackle | Sack | QBP | TFL | Int | PD | FF | FR |
|------|----|----|--------|------|-----|-----|-----|----|----|----|
| 2019 | 3 | 0 | 4 | 0.0 | 3 | 0 | 0 | 0 | 0 | 1 |

Simmons' Regular Season Single-Game Highs:

Tackles - 7 vs. Cleveland (12/6/20)

Sacks - 1 (Five times, last at Indianapolis, 11/29/20)

Quarterback Pressures - 5 at Minnesota (9/27/20)

Forced Fumbles - 1 vs. Chicago (11/8/20)

Fumble Recoveries - 1 (Twice, last vs. Chicago, 11/8/20)

Simmons' Playoff Single-Game Highs:

Tackles - 2 (Twice, last at Baltimore, 1/11/20)

Fumble Recoveries - 1 at Baltimore (1/11/20)

MORE TITANS DEFENSIVE LINEMEN

94 - DL JACK CRAWFORD 6-5, 274, 9th Year, Penn State

- > Crawford was signed by the Titans as an unrestricted free agent on April 8, 2020.
- ➤ The London, United Kingdom, native was originally selected by the Oakland Raiders in the fifth round (158th overall) of the 2012 NFL Draft and was spent his first two seasons with the Raiders. He then played three seasons with the Dallas Cowboys (2014-16) and three seasons with the Atlanta Falcons (2017-2019).



- ➤ In 2019, he played in all 16 games with four starts for the Falcons and totaled 27 tackles, one tackle for loss and a half sack.
- > In 2018, Crawford played in all 16 games with a career-best 11 starts for the Falcons and recorded career-bests with 35 tackles and six sacks.
- ➤ In 2016, his final season in Dallas, Crawford saw action in all 16 games and posted 27 tackles, 3.5 sacks, and 12 quarterback pressures.
- ➤ In 2015, Crawford played in all 16 games for the first time in his career and registered 18 tackles, four sacks which ranked fourth on the team, 10 quarterback pressures and three tackles for loss.
- ➤ In four seasons at Penn State, he saw action in 49 games with 33 starts and tallied 89 tackles, 14 sacks, 26.5 stops for loss, 11 passes defensed, three fumble recoveries and a forced fumble.

- > At Denver (9/14), made his Titans debut on Monday Night Football.
- > Against Jacksonville (9/20), recorded a 20-yard sack of quarterback Gardner Minshew in the second quarter. It was his first sack as a member of the Titans and the 17th sack of his career. It was the most sack yards recorded on a single play by the Titans since William Hayes registered a 21-yard sack at San Francisco on Nov. 8, 2009.
- ➤ Against Indianapolis (11/12), registered a career-high five tackles.
- ➤ Against Cleveland (12/6), set a career high with seven tackles, including a tackle for loss. He added his third career forced fumble by stripping the ball from quarterback Baker Mayfield in the fourth quarter. Kenny Vaccaro recovered the ball and returned it 53 yards to set up a Titans touchdown.

92 - DE MATT DICKERSON 6-5, 292, 3rd Year, UCLA

- ➤ Matt Dickerson was signed by the Titans as an undrafted free agent on May 11, 2018.
- > His 2019 totals included two tackles, one quarterback pressure and one tackle for loss in five games. He added one tackle in three playoff contests.
- > As a rookie in 2018, he totaled three tackles in three games.
- > Dickerson appeared in 44 games with 16 starts over four seasons at UCLA. He totaled 97 tackles, seven tackles for loss, four passes defensed and 1.5 sacks as a Bruin.
- > As a senior in 2017, he started seven games before missing the remainder of the season due to injury. Prior to the injury he recorded 21 tackles and a tackle for loss.
- Dickerson is a native of San Mateo, Calif.

2020 Notes:

> At Jacksonville (12/13), established a career high with three tackles.

91 - DL LARRELL MURCHISON 6-2, 297, Rookie, North Carolina State

- > Murchison was selected by the Titans in the fifth round (174th overall) of the 2020 NFL Draft.
- ➤ During a two-year stint as a defensive tackle at North Carolina State, Murchison started in all 25 contests. He finished his Wolfpack career with 85 tackles, 11 sacks, 20 tackles for loss, five quarterback hits, an interception, three passes defensed and three fumble recoveries.



- > In 2019, Murchison was named second-team All-ACC after leading the Wolfpack with a 12 tackles for loss and seven sacks as a senior.
- ➤ In 2018, Murchison received N.C. State's Cary Brewbaker Award for Defensive Lineman of the Year, as well as the Alpha Wolf Rising Award, which is given to the Most Improved Player.
- > The Elizabethtown, N.C., native started his collegiate career at Louisburg (N.C.) College and was named a NJCAA junior-college honorable mention All-American.

2020 Notes:

> Against Jacksonville (9/20), made his NFL debut and was credited with one tackle

93 - DT TEAIR TART

6-2, 304, Rookie, Florida International

- > Signed by the Titans as an undrafted free agent on May 7, 2020.
- The Philadelphia, Pa., native appeared in 23 games with 10 starts over two seasons at Florida International, totaling 51 tackles, 19.0 tackles for loss, six sacks, one pass defensed, five quarterback pressures and two forced fumbles.



- > Tart also played at Ellsworth (Iowa) Community College in 2017 and ASA (N.Y.) College in 2016.
- His first name is pronounced "tee-AIR."

2020 Notes:

> Against Chicago (11/8), made his NFL debut as a reserve and registered a quarterback pressure.



TITANS INSIDE LINEBACKERS

| No. | Name | Ht | Wt | Exp | College |
|-----|-------------------|------|-----|-----|--------------------------|
| 56 | Bates, Daren | 5-11 | 225 | 8 | Auburn |
| 55 | Brown, Jayon (IR) | 6-0 | 226 | 4 | UCLA |
| 53 | Compton, Will | 6-1 | 235 | 7 | Nebraska |
| 49 | Dzubnar, Nick | 6-1 | 240 | 6 | Cal Poly-San Luis Obispo |
| 54 | Evans, Rashaan | 6-2 | 232 | 3 | Alabama |
| 51 | Long Jr., David | 5-11 | 227 | 2 | West Virginia |
| | | | | | |

#55 - ILB JAYON BROWN

6-0, 226, 4th Year, UCLA Click for complete bio

Linebacker **Jayon Brown** is in his fourth NFL season in 2020. He was selected by the Titans in the fifth round (155th overall) of the 2017 NFL Draft.

Brown was placed on injured reserve on Nov. 24, 2020 after starting the season's first 10 games. At the time, he led the team with 76 total tackles. His season statistics also included one sack, five



tackles for loss, four quarterback pressures, one interception, eight passes defensed and two forced fumbles.

Brown appeared in 14 contests in 2019 with a career-high 14 starts. He finished third on the team and set a career high with 117 tackles while adding one sack, four tackles for loss, seven quarterback pressures, one interception, nine passes defensed and one fumble return for a touchdown. He added eight tackles and one pass defensed in two postseason contests.

Brown played in all 16 games with nine starts in 2018. He finished second on the defense with 107 tackles and six sacks, and his 18 quarterback pressures tied for the second-highest total on the team. He was one of only six NFL linebackers with at least six sacks, one interception, one forced fumble and one fumble recovery during the season.

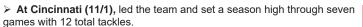
As a rookie, Brown appeared in all 16 regular season games and both postseason games as the team's nickel linebacker. He registered 67 tackles, which tied for the 10th-highest total by a "Titans era" rookie (1999–present) and ranked fifth among the team's rookie linebackers in that span.

In four seasons at UCLA (2013-16), Brown appeared in 49 games with 21 starts and totaled 220 tackles, three sacks, nine tackles for loss, three interceptions, 15 passes defensed, one forced fumble and four fumble recoveries. He started 21 games over his final two seasons and totaled nine games with double-digit tackles.

As a senior in 2016, he earned first-team All-Pac-12 honors after leading the Bruins with 119 tackles, which tied for 16th on the all-time school single-season list. He added 2.5 sacks, seven tackles for loss, three interceptions, 23 passes defensed and two fumble recoveries.

Brown is a native of Long Beach, Calif.

- > At Denver (9/14), registered five tackles and a tackle for loss on Monday Night Football
- > Against Jacksonville (9/20), totaled seven tackles, one tackle for loss, one quarterback pressure and one pass defensed.
- > At Minnesota (9/27), led the defense with eight tackles and added a pass defensed and two quarterback pressures.
- > Against Buffalo (10/13), recorded five tackles and forced fumble (recovered by Buffalo) in his 50th career game.
- > Against Houston (10/18), credited with a team-high 10 tackles, including a tackle for loss.
- ➤ Against Pittsburgh (10/25), credited with an interception, a team-high and career-high four passes defensed, and tied for the team lead with eight tackles. He intercepted a Ben Roethlisberger pass in the third quarter for his first interception of 2020 on a pass that was deflected by Jeffery Simmons. The play gave Brown three career interceptions. He also helped cause an interception in the fourth quarter when he defended a pass from Ben Roethlisberger to JuJu Smith-Schuster that was then picked off by Amani Hooker.



- > Against Chicago (11/8), credited with a team-high 11 tackles in the contest along with one sack, one pass defensed and one forced fumble. He dropped Nick Foles for a six-yard sack in the second quarter. In the fourth quarter, he created a turnover when he registered his second forced fumble of the season. He knocked the ball out of the hands of wide receiver Anthony Miller, and defensive tackle Jeffery Simmons recovered it for the Titans. The play gave Brown four career forced fumbles.
- ➤ Against Indianapolis (11/12), tallied seven tackles and one pass defensed
- > At Baltimore (11/22), posted three tackles, including a tackle for loss, before exiting the contest in the second quarter with an elbow injury.
- > Placed on injured reserve on Nov. 24.

Brown's Career Regular Season Statistics:

| Year | GP | GS | Tackle | Sack | QBP | TFL | Int | PD | FF | FR |
|--------|----|----|--------|------|-----|-----|-----|----|----|----|
| 2017 | 16 | 0 | 67 | 1.5 | 6 | 2 | 0 | 4 | 0 | 1 |
| 2018 | 16 | 9 | 107 | 6.0 | 18 | 6 | 1 | 7 | 2 | 1 |
| 2019 | 14 | 14 | 117 | 1.0 | 7 | 4 | 1 | 9 | 0 | 1 |
| 2020 | 10 | 10 | 76 | 1.0 | 4 | 5 | 1 | 8 | 2 | 0 |
| Totals | 56 | 33 | 367 | 9.5 | 35 | 17 | 3 | 28 | 4 | 3 |

Brown's Career Postseason Statistics:

| Year | GP | GS | Tackle | Sack | QBP | TFL | Int | PD | FF | FR |
|--------|----|----|--------|------|-----|-----|-----|----|----|----|
| 2017 | 2 | 0 | 5 | 0.0 | 0 | 0 | 0 | 1 | 0 | 0 |
| 2019 | 2 | 2 | 8 | 0.0 | 0 | 0 | 0 | 1 | 0 | 0 |
| Totals | 4 | 2 | 13 | 0.0 | 0 | 0 | 0 | 2 | 0 | 0 |

Brown's NFL Regular Season Single-Game Highs:

Tackles - 16 vs. Jacksonville (11/24/19)

Sacks - 1 (Eight times, last vs. Chicago, 11/8/20)

Interceptions - 1 (Three times, last vs. Pittsburgh, 10/25/20)

Pass Defensed - 4 vs. Pittsburgh (10/25/20)

Forced Fumbles - 1 (Four times, last vs. Chicago, 11/8/20)

Fumble Recoveries - 1 (Three times, last at Oakland, 12/8/19)

Brown's NFL Playoff Single-Game Highs:

Tackles - 5 at Kansas City (1/19/20)

BROWN IN ELITE GROUP IN 2018

Jayon Brown emerged in 2018 as one of the top playmakers on the Titans defense. He was one of only six NFL linebackers during the season to accumulate at least six sacks, one interception, one forced fumble and one opponent fumble recovery, joining Denver's Von Miller, Chicago's Khalil Mack, Kansas City's Justin Houston, Indianapolis' Darius Leonard and Buffalo's Lorenzo Alexander.

NFL linebackers in 2018 with at least six sacks, one interception, one forced fumble and one opponent fumble recovery:

| | | | | rorcea | Opp |
|-------------------|--------------------|-------|-----|--------|---------|
| Player | Team | Sacks | Int | Fum | Fum Rec |
| Von Miller | Denver Broncos | 14.5 | 1 | 4 | 3 |
| Khalil Mack | Chicago Bears | 12.5 | 1 | 6 | 2 |
| Justin Houston | Kansas City Chiefs | 9.0 | 1 | 5 | 3 |
| Darius Leonard | Indianapolis Colts | 7.0 | 2 | 4 | 2 |
| Lorenzo Alexander | Buffalo Bills | 6.5 | 2 | 2 | 1 |
| Jayon Brown | Tennessee Titans | 6.0 | 1 | 2 | 1 |



SACKS AMONG YOUNG NFL LINEBACKERS

Inside linebacker Jayon Brown was one of the Titans' top pass rushers in 2018, his second NFL season. He finished second on the team with six sacks and also tied for second place on the defense with 18 quarterback pressures.

Brown was one of the NFL's top pass rushers among young linebackers. Counting both inside and outside linebackers in their rookie, first or second seasons, only three players ranked ahead of Brown in sacks-Pittsburgh Steelers 3-4 outside linebacker T.J. Watt (13.0), Denver Broncos 3-4 outside linebacker Bradley Chubb (12.0) and Indianapolis Colts 4-3 outside linebacker **Darius Leonard** (7.0). Brown tied with Detroit Lions 4-3 middle linebacker Jarrad Davis (6.0).

Most sacks in 2018 among rookie, first- or second-year linebackers:

| Play | er | Team | Position | Year | Sacks | |
|------|----------------|---------------------|----------|------|-------|--|
| 1. | T.J. Watt | Pittsburgh Steelers | OLB | 2 | 13.0 | |
| 2. | Bradley Chubb | Denver Broncos | OLB | R | 12.0 | |
| 3. | Darius Leonard | Indianapolis Colts | OLB | R | 7.0 | |
| 4. | Jayon Brown | Tennessee Titans | ILB | 2 | 6.0 | |
| | Jarrad Davis | Detroit Lions | MLB | 2 | 6.0 | |
| 6. | Roquan Smith | Chicago Bears | ILB | R | 5.0 | |
| 7. | Harold Landry | Tennessee Titans | OLB | R | 4.5 | |
| | Genard Avery | Cleveland Browns | OLB | R | 4.5 | |
| 9. | Lorenzo Carter | New York Giants | OLB | R | 4.0 | |
| | Haason Reddick | Arizona Cardinals | OLB | 2 | 4.0 | |

#54 - ILB RASHAAN EVANS

6-2, 232, 3rd Year, Alabama

Click for complete bio

Week 15: Titans vs. Lions

Linebacker Rashaan Evans is in his third NFL season in 2020. He was selected by the Titans with the 22nd pick in the first round of the 2018 NFL Draft. The Titans traded up from the 25th spot in order to take the former Alabama standout.



11 tackles for loss. He added 2.5 sacks, 11 quarterback pressures, one pass defensed and one fumble return for a touchdown. He started all three postseason games and finished second on the squad with 22 tackles, including a team-high three tackles for loss.

During his rookie season, Evans overcame an injury that kept him out of the preseason. He played in 15 games with seven starts at inside linebacker and totaled 63 tackles, six quarterback pressures, two tackles for loss and three passes defensed.

In four seasons with the Crimson Tide (2014-2017), Evans appeared in 53 games with 14 starts and totaled 152 tackles, 15.0 sacks, 23.5 tackles for loss, five passes defensed, 19 quarterback hurries, two forced fumbles and two fumble recoveries. During his four years there, he appeared in three CFP National Championship contests with two victories.

As a senior in 2017, Evans started 12 games and tied for the team lead with 74 tackles. He led the Crimson Tide with 13 tackles for loss despite missing a pair of games due to injury and also posted seven quarterback hurries, six sacks, three passes defensed, one forced fumble and one fumble recovery.

Following his senior campaign, he was named a first-team All-American by the AFCA, earned first-team All-SEC honors from Associated Press and second-team All-SEC honors from the conference coaches.

Evans is a native of Auburn, Ala.

- > Against Jacksonville (9/20), totaled seven tackles.
- > At Minnesota (9/27), recovered a fumble by Dalvin Cook in the first quarter and returned the ball 25 yards to help set up a field goal on the ensuing drive. It was his second career fumble recovery (first of 2020). He also tied for the team lead with seven tackles.
- > Against Buffalo (10/13), led the defense with nine tackles.
- Against Houston (10/18), posted seven tackles and a quarterback
- > Against Pittsburgh (10/25), totaled five tackles and one pass defensed.
- > At Cincinnati (11/1), notched six tackles.
- > Against Chicago (11/8), tallied four tackles and split a one-yard sack of





MORE TITANS INSIDE LINEBACKERS

56 - LB DAREN BATES

Week 15: Titans vs. Lions

5-11, 225, 8th Year, Auburn

➤ Bates was promoted from the practice squad to the 53-man roster on Oct. 27. He spent the first seven weeks of the season on the practice squad, during which time he appeared in three games—two games as a COVID-19 replacement and one game as a standard elevation.



➤ Bates originally joined the Titans in 2017 after spending time with the St. Louis Rams (2013-15) and Oakland Raiders (2016).

- ➤ In 2019, he appeared in 13 games and led the team with 11 special teams tackles. He added a pair of special teams stops in three postseason games.
- ➤ He was named a team captain (special teams) for the first time in his career prior to the 2018 campaign. He played in all 16 games and finished second on the squad with 10 special teams tackles.
- > In 2017, Bates set a career high and ranked second on the team with 16 special teams tackles.
- ➤ Bates registered back-to-back seasons (2014-2015) of double-digit special teams tackles as a member of the St. Louis Rams.
- The Memphis, Tenn., native appeared in 49 games during his career at Auburn, totaling 316 tackles, registering six double-digit tackle games in his collegiate career.

Nick Foles with defensive lineman DaQuan Jones in the fourth quarter. The play gave Evans three career sacks.

- Against Indianapolis (11/12), notched six tackles.
- > At Baltimore (11/22), credited with a team-high nine tackles.
- At Indianapolis (11/29), posted four tackles and one pass defensed.
- > Against Cleveland (12/6), credited with six tackles, one quarterback pressure and one tackle for loss.
- > At Jacksonville (12/13), tallied eight tackles and a career-high two passes defensed.

Evans' Career Regular Season Statistics:

| Year | GP | GS | Tackle | Sack | QBP | TFL | Int | PD | FF | FR |
|--------|----|----|--------|------|-----|-----|-----|----|----|----|
| 2018 | 15 | 7 | 63 | 0.0 | 6 | 2 | 0 | 3 | 0 | 0 |
| 2019 | 16 | 16 | 139 | 2.5 | 11 | 11 | 0 | 1 | 0 | 1 |
| 2020 | 13 | 13 | 79 | 0.5 | 4 | 1 | 0 | 4 | 0 | 1 |
| Totals | 44 | 36 | 281 | 3.0 | 21 | 14 | 0 | 8 | 0 | 2 |

Evans' 2019/Career Postseason Statistics:

| Year | GP | GS | Tackle | Sack | QBP | TFL | Int | PD | FF | FR |
|------|----|----|--------|------|-----|-----|-----|----|----|----|
| 2019 | 3 | 3 | 22 | 0.0 | 2 | 3 | 0 | 0 | 0 | 0 |

Evans' Regular Season Single-Game Highs:

Tackles - 14 vs. Tampa Bay (10/27/19)

Sacks - 1 (Twice, last vs. Jacksonville, 11/24/19)

Fumble Recoveries - 1 (Twice, last at Minnesota, 9/27/20)

Evans' Playoff Single-Game Highs:

Tackles - 12 at New England (1/4/20)

Tackles for Loss - 3 at New England (1/4/20)

2019 TITANS TACKLE LEADERS

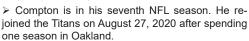
Linebacker **Rashaan Evans** set a career high and led the Titans defense with 139 tackles during the 2019 regular season, according to the Titans coaches' film review. It was his first season to lead the team in tackles.

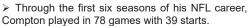
Titans tackle leaders in 2019 (by total tackles)*:

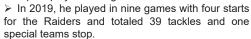
| Play | yer | Pos | Total | Solo | Assist |
|------|-------------------|-----|-------|------|--------|
| 1. | Rashaan Evans | ILB | 139 | 84 | 55 |
| 2. | Logan Ryan | CB | 120 | 76 | 44 |
| 3. | Jayon Brown | ILB | 117 | 89 | 28 |
| 4. | Kenny Vaccaro | S | 104 | 62 | 42 |
| 5. | Kevin Byard | S | 91 | 57 | 34 |
| 6. | Harold Landry III | OLB | 81 | 56 | 25 |
| 7. | Jurrell Casey | DT | 61 | 41 | 20 |
| 8. | DaQuan Jones | DL | 50 | 34 | 16 |
| 9. | Wesley Woodyard | ILB | 46 | 32 | 14 |
| 10. | Adoree' Jackson | CB | 40 | 36 | 4 |

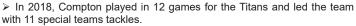
^{*} Titans tackle statistics from coaches' tally

53 - LB WILL COMPTON 6-1, 235, 7th Year, Nebraska









- ➤ He entered the NFL as an undrafted college free agent with Washington in 2013, where he played five seasons (2013-17).
- ➤ A native of Bonne Terre, Mo., Compton was a three-year starter at the University of Nebraska (2010-12) and finished his career with 247 tackles to rank 12th on the Nebraska all-time tackles chart, including 110 tackles in his senior season

2020 Notes:

- > At Denver (9/14), registered three tackles on Monday Night Football.
- > Released from the 53-man roster on Oct. 26 and re-signed to the practice squad the following day.
- > Promoted from the practice squad to the 53-man roster on Dec. 1.

49 - LB NICK DZUBNAR 6-1, 240, 6th Year, Cal Poly-San Luis Obispo

- > Dzubnar (pronounced duh-ZOOB-nar) was signed by the Titans as an unrestricted free agent on March 26, 2020.
- ➤ The Mission Viejo, Calif., native was originally signed by the San Diego Chargers as undrafted free agent on May 12, 2015.
- > In five seasons with the Chargers, he produced 61 special teams tackles in 65 games.
- > In 2019, Dzubnar appeared in all 16 games for the third time in his career, posting 12 special teams tackles.
- > In 2018, Dzubnar collected 15 special teams tackles on coverage units and tied for the team lead with three special teams tackles in the 2018 postseason.
- ➤ In 2017, Dzubnar led the Chargers with a career-best 21 special teams tackles
- ➤ Played four seasons (2011-14) at Cal Poly-San Luis Obispo, ending his Mustang career as the second-leading tackler in school history with 414 stops.

2020 Notes:

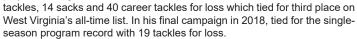
> At Denver (9/14), made his Titans debut on Monday Night Football and registered a tackle.



Against Buffalo (10/13), led the team with three special teams tackles.

51 - LB DAVID LONG JR. 5-11, 227, 2nd Year, West Virginia

- > The Cincinnati, Ohio, native was selected by the Titans in the sixth round (188th overall) of the 2019 NFL Draft.
- > As a rookie in 2019, Long appeared in 14 games during the regular season. He also played in all three playoff contests with one start.
- During a three-year career at West Virginia, he played in 34 games with 31 starts and totaled 252



- > As a junior at West Virginia in 2018, he was selected Big 12 Defensive Player of the Year by the coaches and the Associated Press. He also received second-team All-America honors by the Associated Press and first-team All-Big 12 accolades by the Associated Press.
- > Attended Winton Woods High School (Cincinnati, Ohio) where he finished with 283 career tackles, six sacks and six interceptions.

- > At Denver (9/14), posted three tackles and a tackle for loss on Monday Night Football.
- Against Buffalo (10/13), forced a fumble on Andre Roberts' kickoff return in the fourth quarter, leading to a recovery by Kareem Orr and a Titans touchdown on the ensuing possession. He added two tackles on
- > Placed on the reserve/COVID-19 list on Nov. 16 and activated on Nov. 28.
- ➤ At Indianapolis (11/29), posted three tackles and one pass defensed.
- Against Cleveland (12/6), recorded his first career start in the regular season and was credited with six tackles.
- At Jacksonville (12/13), started and tallied five tackles.



Week 15: Titans vs. Lions

TITANS OUTSIDE LINEBACKERS

| No. | Name | Ht | Wt | Exp | College |
|-----|------------------------|-----|-----|-----|-----------------|
| 99 | Clowney, Jadeveon (IR) | 6-5 | 255 | 7 | South Carolina |
| 58 | Landry III, Harold | 6-2 | 252 | 3 | Boston College |
| 50 | Roberson, Derick | 6-3 | 250 | 2 | Sam Houston St. |
| | | | | | |

#58 - OLB HAROLD LANDRY III

6-2, 252, 3rd Year, Boston College Click for complete bio

Outside linebacker Harold Landry III is in his third NFL season in 2020. He was selected by the Titans in the second round (41st overall) of the 2018 NFL Draft. The Titans traded up 16 spots in the second round (57 to 41) in order to take the former Boston College standout.



Titans with nine sacks. His 28 quarterback pressures ranked second, and he added 81 tackles, four tackles for loss, one pass defensed, one forced fumble and two fumble recoveries. He also started all three postseason games and registered a sack and a team-high eight quarterback pressures.

As a rookie in 2018, he played in 15 games with three starts. His 4.5 sacks tied for third place on the team, and he also tied for second on the defense with 18 quarterback pressures.

In 46 career games playing defensive end for Boston College, Landry totaled 160 tackles, 26 sacks, 47.5 tackles for loss, seven passes defensed, 10 forced fumbles, one fumble recovery and one interception. His 26 career sacks were exceeded in school history by only Mathias Kiwanuka (37.5

As a senior in 2017, Landry played and started eight games before a season-ending ankle injury ended his year. He finished second on the team with five sacks and totaled 38 tackles, 8.5 tackles for loss and two passes defensed

In 2016, Landry set the school's single-season record with 16.5 sacks, which led the nation. He added seven forced fumbles, which also led the country, while his 22 tackles for loss ranked fifth nationally and ranked second all-time for the Eagles. His numerous honors included Walter Camp second-team All-America, AP second-team All-America and second-team All-ACC by the Atlantic Coast Sports Media Association and the league's

He is a native of Spring Lake, N.C.



- > At Denver (9/14), registered four tackles, three quarterback pressures and a tackle for loss on Monday Night Football.
- > Against Jacksonville (9/20), credited with five tackles, three quarterback pressures and his second career interception. With less than a minute remaining in the fourth guarter, he sealed the victory with an interception of a Gardner Minshew II pass that was deflected at the line of scrimmage.
- > At Minnesota (9/27), collected five tackles, three quarterback pressures and one pass defensed.
- > Against Buffalo (10/13), produced his first sack of the season in the second quarter, dropping Josh Allen for a 10-yard loss. He totaled three
- > Against Houston (10/18), registered five tackles, one tackle for loss and a half sack. In the first quarter, he teamed with DaQuan Jones to drop Deshaun Watson for a three-yard loss.
- > Against Pittsburgh (10/25), totaled three tackles, one quarterback pressure and one tackle for loss.
- At Cincinnati (11/1), registered five tackles.
- > Against Chicago (11/8), credited with four tackles, one sack, one pass defensed and a team-best four quarterback pressures. He dropped Nick Foles for a nine-yard sack in the third quarter, and two plays later, he forced an intentional grounding penalty on Foles.
- > Against Indianapolis (11/12), totaled five tackles, including a tackle for loss
- > At Baltimore (11/22), registered a nine-yard sack of Lamar Jackson in overtime to help force a three-and-out, which preceded the Titans' gamewinning drive. He added seven tackles in the contest.
- > At Indianapolis (11/29), registered a nine-yard sack of Philip Rivers in the fourth quarter to give him his second consecutive game with a sack. It gave him 18 sacks in his three-year career.
- > Against Cleveland (12/6), contributed three tackles and one pass defensed.
- At Jacksonville (12/13), credited with two tackles.

Landry's Career Regular Season Statistics:

| Year | GP | GS | Tackle | Sack | QBP | TFL | Int | PD | FF | FR |
|--------|----|----|--------|------|-----|-----|-----|----|----|----|
| 2018 | 15 | 3 | 46 | 4.5 | 18 | 2 | 0 | 2 | 1 | 0 |
| 2019 | 16 | 16 | 81 | 9.0 | 28 | 4 | 1 | 1 | 1 | 2 |
| 2020 | 13 | 13 | 53 | 4.5 | 21 | 8 | 1 | 5 | 0 | 0 |
| Totals | 44 | 32 | 180 | 18.0 | 67 | 14 | 2 | 8 | 2 | 2 |

Landry's 2019/Career Postseason Statistics:

| Year | GP | GS | Tackle | Sack | QBP | TFL | Int | PD | FF | FR |
|------|----|----|--------|------|-----|-----|-----|----|----|----|
| 2019 | 3 | 3 | 8 | 1.0 | 8 | 1 | 0 | 1 | 0 | 0 |

Landry's Regular Season Single-Game Highs:

Tackles - 8 vs. Jacksonville (11/24/19)

Sacks - 2 at Atlanta (9/29/19)

Quarterback Pressures - 9 at N.Y. Giants (12/16/18)

Interceptions - 1 (Twice, last vs. Jacksonville, 9/20/20)

Forced Fumbles - 1 (Twice, last vs. Tampa Bay, 10/27/19)

Fumble Recovery - 1 (Twice, last vs. Tampa Bay, 10/27/19)

Landry's Playoff Season Single-Game Highs:

Tackles - 5 at Baltimore (1/11/20)

Sacks - 1 at Baltimore (1/11/20)

Quarterback Pressures - 3 (Twice, last at Baltimore, 1/11/20)



2019 AFC SACK LEADERS

Titans second-year outside linebacker Harold Landry III tied for 10th place in the AFC with nine sacks during the 2019 regular season.

Most sacks in 2019 among AFC players:

Week 15: Titans vs. Lions

| yer | Team | Pos | Sacks |
|-----------------|---|--|--|
| T.J. Watt | Pittsburgh Steelers | LB | 14.5 |
| Bud Dupree | Pittsburgh Steelers | LB | 11.5 |
| Joey Bosa | Los Angeles Chargers | DE | 11.5 |
| Justin Houston | Indianapolis Colts | DE | 11.0 |
| Josh Allen | Jacksonville Jaguars | DE | 10.5 |
| Maxx Crosby | Oakland Raiders | DE | 10.0 |
| Myles Garrett | Cleveland Browns | DE | 10.0 |
| Jordan Phillips | Buffalo Bills | DT | 9.5 |
| Matt Judon | Baltimore Ravens | LB | 9.5 |
| Harold Landry | Tennessee Titans | LB | 9.0 |
| Cameron Heyward | Pittsburgh Steelers | DT | 9.0 |
| Chris Jones | Kansas City Chiefs | DT | 9.0 |
| Carlos Dunlap | Cincinnati Bengals | DE | 9.0 |
| | Bud Dupree Joey Bosa Justin Houston Josh Allen Maxx Crosby Myles Garrett Jordan Phillips Matt Judon Harold Landry Cameron Heyward Chris Jones | T.J. Watt Bud Dupree Joey Bosa Justin Houston Josh Allen Maxx Crosby Myles Garrett Jordan Phillips Matt Judon Harold Landry Cameron Heyward Chris Jones Pittsburgh Steelers Pittsburgh Steelers Los Angeles Chargers Indianapolis Colts Jacksonville Jaguars Oakland Raiders Cleveland Browns Buffalo Bills Baltimore Ravens Tennessee Titans Pittsburgh Steelers Kansas City Chiefs | T.J. Watt Pittsburgh Steelers LB Bud Dupree Pittsburgh Steelers LB Joey Bosa Los Angeles Chargers DE Justin Houston Indianapolis Colts DE Josh Allen Jacksonville Jaguars DE Maxx Crosby Oakland Raiders DE Myles Garrett Cleveland Browns DE Jordan Phillips Buffalo Bills DT Matt Judon Baltimore Ravens LB Harold Landry Tennessee Titans LB Cameron Heyward Chris Jones Kansas City Chiefs |

SACKS IN FIRST 25 GAMES

Titans outside linebacker Harold Landry III produced 11.5 career sacks in his first 25 career games, placing him in select company for defensive performance in the early stages of a career.

Since individual sacks became an official statistic in 1982, his sack total ranks third for the club among players in their first 25 NFL games.

The only previous Titans/Oilers players to record more sacks than Landry in their initial 25 NFL outings were former defensive end Jevon Kearse (17.5) and defensive lineman Anthony Cook (12.0).

Most sacks for the Titans/Oilers in a player's first 25 NFL games (1982-present):

| Play | /er | Seasons | Sacks | |
|------|-------------------|-----------|-------|--|
| 1. | Jevon Kearse | 1999-2000 | 17.5 | |
| 2. | Anthony Cook | 1995-1997 | 12.0 | |
| 3. | Harold Landry III | 2018-2019 | 11.5 | |
| 4. | Jason Jones | 2008-2010 | 11.0 | |
| 5. | Jacob Ford | 2008-2009 | 10.5 | |
| 6. | Carlos Hall | 2002-2003 | 10.0 | |
| 7. | Zach Brown | 2012-2013 | 8.5 | |
| | Kenny Holmes | 1997-1998 | 8.5 | |
| | Travis LaBoy | 2004-2005 | 8.5 | |
| 10. | Gary Walker | 1995–1996 | 8.0 | |

MORE TITANS OUTSIDE LINEBACKERS

99 - JADEVEON CLOWNEY

6-5, 255, 7th Year, South Carolina

- Clowney (first name pronounced juh-DEV-eeon) joined the Titans as an unrestricted free agent in September 2020.
- ➤ His 2020 season came to a premature end after he was placed on injured reserve on November 21. His totals in his first season with the team included 19 tackles, four tackles for loss, nine quarterback pressures, four passes defensed and one forced fumble in eight games (eight starts).



- Clowney played his first five NFL seasons with the Houston Texans after he was the first overall pick in the 2014 NFL Draft. He was traded to the Seattle Seahawks in 2019.
- In his first six NFL seasons, he played in 75 games and tallied 236 tackles, 32 sacks, 71 tackles for loss, 14 passes defensed, nine forced fumbles and seven fumble recoveries. He also scored four total touchdowns—three on fumble recoveries and one on an interception return. Clowney was named to the Pro Bowl each season from 2016 through 2018, and he added second-team Associated Press All-Pro honors in 2016.
- Over a four-season span from 2016 through 2019, Clowney was one of only three NFL players with at least 60 tackles for loss, eight forced fumbles and 150 quarterback pressures, per Sportradar. The others on the list were

Aaron Donald and Chandler Jones. Clowney ranked fourth in the NFL over those four seasons with 60 tackles for loss.

- In 2019, Clowney played for the Seattle Seahawks and tallied 31 tackles, three sacks, seven tackles for loss, a career-best four forced fumbles and two fumble recoveries in 13 games.
- Before being traded to the Seahawks just prior to the 2019 season kicking off, Clowney played five seasons (2014-18) for the Texans. His best statistical output came in 2017, when he started 16 games and recorded 9.5 sacks, 21 quarterback hits, 21 tackles for loss, two forced fumbles and two fumble recoveries. He joined Jones as the only NFL players to register 20 or more tackles for loss and 20 or more quarterback hits.
- A native of Rock Hill, S.C., Clowney had a three-year (2011-13) career at the University of South Carolina and became the third Gamecock to earn All-American honors twice during their career. His college career stats included 130 tackles, 24 sacks, 47 tackles for loss, a school-record nine forced fumbles and one fumble recovery in 36 games played. 2020 Notes:
- > At Denver (9/14), started in his Titans debut on Monday Night Football. He totaled three tackles, including a tackle for loss, and one quarterback
- Against Jacksonville (9/20), tallied a pair of tackles and three quarterback pressures.
- > At Minnesota (9/27), collected two tackles, one tackle for loss and one pass defensed.
- > Against Buffalo (10/13), posted a tackle and two passes defensed.
- Against Houston (10/18), credited with two tackles and a tackle for loss against his former team.
- > Against Pittsburgh (10/25), totaled four tackles, one pass defensed and one forced fumble. In the second quarter, his forced fumble (recovered by the Steelers) gave him his first forced fumble of 2020 and the 10th forced fumble of his career.
- > At Cincinnati (11/1), contributed one tackle.
- Against Chicago (11/8), he was inactive with a knee injury.
- Against Indianapolis (11/12), totaled four tackles, including a tackle for loss
- > Placed on injured reserve on Nov. 21.

50 - DERICK ROBERSON 6-3, 250, 2nd Year, Sam Houston State

- > Roberson signed with the Titans as a rookie free agent on May 10, 2019.
- ➤ In 2019, Roberson played in three regular season games and totaled four tackles and three sacks. He also played in all three playoff games, adding two tackles, three quarterback pressures and one tackle for loss.



- ➤ He spent the first six games of his rookie season
- on the practice squad before being elevated to the 53-man roster on Oct. 19. He then spent the next four weeks on the practice squad before being re-signed to the 53-man roster on Nov. 26.
- > Roberson appeared in 32 games with 20 starts over three seasons at Sam Houston State (2016-18) and totaled 123 tackles, 23 sacks, eight passes defensed, one interception and seven forced fumbles.
- > Transferred to Sam Houston State from Texas where he played one season as a redshirt freshman. He saw action in 10 contests at Texas and registered six tackles, two sacks and one forced fumble.
- He is a native of San Antonio, Texas.

2020 Notes:

> Against Chicago (11/8), registered three tackles, one pass defensed and one stop on special teams.



Week 15: Titans vs. Lions

TITANS CORNERBACKS

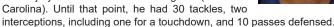
| No. | Name | Ht | Wt | Exp | College |
|-----|-----------------------|------|-----|-----|---------------------|
| 39 | Borders, Breon (IR) | 6-0 | 189 | 2 | Duke |
| 21 | Butler, Malcolm | 5-11 | 190 | 7 | West Alabama |
| 26 | Fulton, Kristian (IR) | 5-11 | 197 | R | Louisiana State |
| 25 | Jackson, Adoree' | 5-11 | 185 | 4 | Southern California |
| 35 | Jackson, Chris | 5-10 | 193 | R | Marshall |
| 33 | King II, Desmond | 5-10 | 201 | 4 | lowa |
| 30 | Milton, Chris | 5-11 | 190 | 5 | Georgia Tech |
| 36 | Orr, Kareem | 5-11 | 195 | 1 | Chattanooga |
| 23 | Smith, Tye | 6-0 | 195 | 5 | Towson |
| | | | | | |

#21 - CB MALCOLM BUTLER

5-11, 190, 7th Year, West Alabama Click for complete bio

Cornerback Malcolm Butler is in his seventh NFL season and his third campaign with the Titans in 2020. He was signed by the Titans as an unrestricted free agent on March 16, 2018.

Butler's 2019 season was cut short due to a wrist injury he suffered in the ninth game (Nov. 3 at Carolina). Until that point, he had 30 tackles, two



In 2018, Butler led the Titans with 13 passes defensed in his first season as a Titan and was second on the team with three interceptions, which included an interception return for a touchdown. He added 56 tackles, one sack, one quarterback pressure, three tackles for loss and one forced fumble in 16 games (11 starts).

Prior to his arrival in Tennessee, Butler spent the first four seasons of his career with the New England Patriots. During his time in New England, he appeared in 59 career regular season games with 48 starts and amassed 204 tackles, eight interceptions, 47 passes defensed, four forced fumbles and two fumble recoveries.

Butler appeared in 11 career playoff games with seven starts with the Patriots. He started all three postseason contests on the Patriots' run to the Super Bowl LI title in 2016 and made the crucial, game-winning interception at the goal line in New England's Super Bowl XLIX victory over the Seattle Seahawks to conclude the 2014 campaign.

In 2017, he played in all 16 games during the regular season with 15 starts and amassed 60 tackles, two interceptions, a sack, 12 passes defensed and three forced fumbles. He saw action in all three postseason games (two starts) and posted four tackles.

In 2016, Butler earned his second consecutive Pro Bowl invitation and was named Associated Press second-team All-Pro after starting all 16 regular season games and recording 63 tackles, one sack, a career-high four interceptions and 17 passes defensed.

As a rookie free agent in 2014, Butler was involved in one of the most memorable plays in Super Bowl history. With 26 seconds remaining against the Seattle Seahawks in Super Bowl XLIX, he intercepted a pass intended for Ricardo Lockette at the goal line, preventing a go-ahead touchdown by the Seahawks and sealing New England's championship victory.

The Vicksburg, Miss., native was originally signed by the New England Patriots on May 19, 2014, following two seasons at the University of West Alabama, where he was a two-time first team All-Gulf South Conference selection at cornerback. He transferred to West Alabama from Hinds (Miss.) Community College.

2020 Notes:

- > At Denver (9/14), notched three tackles on Monday Night Football in his first action since being injured in Week 9 of the 2019 season.
- > Against Jacksonville (9/20), tied for the team lead with a career-high 11 total tackles and added two passes defensed.
- > At Minnesota (9/27), totaled four tackles and a team-best two passes defensed.





➤ Against Buffalo (10/13), registered his second career game with two interceptions and his first since he played the New York Jets as a member of the New England Patriots on Dec. 24, 2016. Butler ended the Bills' first possession with an interception of a Josh Allen pass. He returned the ball 29 yards to help set up a Titans touchdown on the ensuing drive. It was Butler's first interception of the season. In the third quarter, he intercepted Allen and raced 68 yards on the return to set up a touchdown. It was his longest career interception return, topping his 56-yard touchdown return against Washington on Dec. 22, 2018. It was the longest interception return by a Titans player since Zach Brown's 79-yarder against Jacksonville on Dec. 30, 2012. His 97 total interception return yards were the most by an NFL player in 2020 through five weeks and the most by a Titans player since Brown's 109 yards against Jacksonville (Dec. 30, 2012). Butler registered his sixth consecutive season with at least two interceptions. He added seven tackles against the Bills, including a tackle for loss.

- > Against Houston (10/18), tallied eight tackles and a pass defensed.
- > Against Pittsburgh (10/25), shared the team lead with eight total tackles in the game.
- At Cincinnati (11/1), produced eight tackles and two passes defensed.
 Against Chicago (11/8), credited with four tackles and two passes
- ➤ Against Chicago (11/8), credited with four tackles and two passe defensed.
- > Against Indianapolis (11/12), totaled six tackles and one pass defensed.
- > At Baltimore (11/22), contributed four tackles.
- > At Indianapolis (11/29), registered four tackles.
- Against Cleveland (12/6), credited with a team-high eight tackles.
- > At Jacksonville (12/13), recorded his third interception of the season and the 16th interception of his career, picking off a Mike Glennon pass in the third quarter. He registered his third career season with at least three interceptions. He totaled three tackles and two passes defensed in the contest

Butler's Career Regular Season Statistics:

| Year | Team | GP | GS | Tackle | Sack | QBP | TFL | Int | PD | FF | FR |
|--------|------|----|----|--------|------|-----|-----|-----|----|----|----|
| 2014 | NE | 11 | 1 | 14 | 0.0 | NA | NA | 0 | 3 | 0 | 0 |
| 2015 | NE | 16 | 16 | 67 | 0.0 | NA | NA | 2 | 15 | 0 | 0 |
| 2016 | NE | 16 | 16 | 63 | 1.0 | NA | NA | 4 | 17 | 1 | 2 |
| 2017 | NE | 16 | 15 | 60 | 1.0 | NA | NA | 2 | 12 | 3 | 0 |
| 2018 | Ten | 16 | 11 | 56 | 1.0 | 1 | 3 | 3 | 13 | 1 | 0 |
| 2019 | Ten | 9 | 9 | 30 | 0.0 | 0 | 0 | 2 | 10 | 0 | 0 |
| 2020 | Ten | 13 | 13 | 79 | 0.0 | 0 | 1 | 3 | 13 | 0 | 0 |
| Totals | | 97 | 81 | 369 | 3.0 | 1 | 4 | 16 | 83 | 5 | 2 |

Butler's Career Postseason Statistics:

| Year | Team | GP | GS | <u>Tackle</u> | Sack | QBP | TFL | Int | PD | FF | FR |
|--------|------|----|----|---------------|------|--------|--------|-----|----|----|----|
| 2014 | NE | 3 | 0 | 4 | 0.0 | NA | NA | 1 | 3 | 0 | 0 |
| 2015 | NE | 2 | 2 | 12 | 0.0 | NA | NA | 0 | 3 | 0 | 0 |
| 2016 | NE | 3 | 3 | 11 | 0.0 | NA | NA | 0 | 1 | 0 | 0 |
| 2017 | NE | 3 | 2 | 10 | 0.0 | NA | NA | 0 | 1 | 0 | 0 |
| 2019 | Ten | 0 | 0 | | I | njured | Reserv | е | | | |
| Totals | | 11 | 7 | 37 | 0.0 | NA | NA | 1 | 8 | 0 | 0 |

Butler's Regular Season Single-Game Highs:

Tackles - 11 vs. Jacksonville (9/20/20)

Interceptions - 2 (Twice, last vs. Buffalo, 10/13/20)

Sacks - 1 (Twice, last vs. Buffalo 12/24/17)

Passes Defensed - 4 vs. Cincinnati (10/16/16)
Forced Fumble - 1 (Five times, last vs. Philadelphia, 9/30/18)

Fumble Recoveries - 1 (Twice, last vs. N.Y. Jets 12/24/16)

Butler's Playoff Single-Game Highs:

Tackles - 7 at Denver (1/24/15)

Interceptions - 1 vs. Seattle (2/1/15)

Interception Long - 3 vs. Seattle (2/1/15)

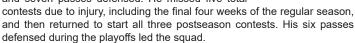
Passes Defensed - 3 vs. Seattle (2/1/15)

#25 - CB ADOREE' JACKSON

5-11, 185, 4th Year, Southern California Click for complete bio

Cornerback **Adoree' Jackson** is in his fourth NFL season in 2020. He was selected by the Titans with the 18th overall pick in the first round of the 2017 NFL Draft.

Jackson played in 11 games with 10 starts in 2019 and totaled 40 tackles, two tackles for loss and seven passes defensed. He missed five total



In 2018, Jackson appeared in all 16 games for the second consecutive season with 13 starts. He set single-season career highs with 69 tackles and two interceptions. His 11 passes defensed ranked second on the squad, and he added one quarterback pressure and three tackles for loss. He also handled the team's punt return duties, averaging 9.3 yards on 16 returns.

In 2017, Jackson was the first rookie cornerback for the team in the "Titans era" (1999–present) to record 16 starts. His 1,260 total plays (1,017 defensive snaps, 231 special teams snaps and 12 offensive snaps) ranked second in the NFL among all players behind only Arizona Cardinals safety **Tyrann Mathieu** (1,261).

Jackson's rookie defensive totals included a team-high 23 passes defensed, 67 tackles, four tackles for loss, one quarterback pressures and three forced fumbles (tied for team lead). He ranked fifth in the NFL with 290 punt return yards (34 returns), ranked sixth in the NFL with a 23.1-yard kickoff return average (25 returns), and finished sixth with 868 combined kickoff return and punt return yards. He added 55 yards on five rushing attempts.

In three seasons at Southern California, Jackson appeared in 39 games with 36 starts. Although he was a starter at cornerback, he was a three-way threat, contributing as a returner and on offense. He scored 15 total touchdowns during his career in four different ways: via reception (6), interception (1), punt return (4) and kickoff return (4).

Jackson's career defensive totals with the Trojans included 139 tackles, 29 passes defensed, six interceptions, six stops for loss, three fumble recoveries and two forced fumbles.

As a return specialist, Jackson notched 79 kickoff returns for 2,141 yards with four touchdowns and 46 punt returns for 578 yards with four touchdowns. He tied two NCAA records with his eight career touchdowns on kick/punt returns and nine touchdowns on all runbacks. He also set Southern California career records for kickoff returns and kickoff return yards.

As a junior in 2016, Jackson was awarded the Jim Thorpe Award as the nation's top defensive back. Additionally, he was a consensus All-American, the 2016 Pac-12 Defensive Player of the Year, a team captain and the team MVP (the first Trojan to repeat as team MVP since 2004-05), and he earned first-team All-Pac-12 honors at two different positions (defensive back and return specialist). He started all 13 games at cornerback and led the team with five interceptions, 11 passes defensed and two fumble recoveries. He scored twice on kickoff returns, twice on punt returns and once on offense

A native of East St. Louis, Ill., Jackson also made his name as a world-class track athlete. He was a long jumper and sprinter on USC's track team in 2015 and 2016, winning the Pac-12 outdoor long jump title both years (and placing second in the Pac-12 100 meters in 2016) and earning All-American status both years after twice placing fifth in the NCAA long jump. He also placed 10th in the long jump in the U.S. Olympic Trials.



2020 Notes:

- Placed on injured reserve on Sept. 14 due to a knee injury.
- > Activated from injured reserve on Nov. 11.

Jackson's Career Regular Season Defensive Statistics:

| Year | Team | GP | GS | Tackle | Sack | QBP | TFL | Int | PD | FF | FR |
|--------|------|----|----|--------|------|-----|-----|-----|----|----|----|
| 2017 | Ten | 16 | 16 | 67 | 0.0 | 1 | 4 | 0 | 23 | 3 | 0 |
| 2018 | Ten | 16 | 13 | 69 | 0.0 | 1 | 3 | 2 | 11 | 0 | 0 |
| 2019 | Ten | 11 | 10 | 40 | 0.0 | 0 | 2 | 0 | 7 | 0 | 0 |
| 2020 | Ten | 0 | 0 | 0 | 0.0 | 0 | 0 | 0 | 0 | 0 | 0 |
| Totals | | 43 | 39 | 176 | 0.0 | 2 | 9 | 2 | 41 | 3 | 0 |

Jackson's Career Regular Season Punt/Kickoff Return Statistics:

| Year | Team | PR | Yds | Avg | Lg | TD | KR | Yds | Avg | Lg | <u>TD</u> |
|--------|------|----|-----|-----|----|----|----|-----|------|----|-----------|
| 2017 | Ten | 34 | 290 | 8.5 | 46 | 0 | 25 | 578 | 23.1 | 57 | 0 |
| 2018 | Ten | 16 | 148 | 9.3 | 26 | 0 | 0 | 0 | 0.0 | 0 | 0 |
| 2019 | Ten | 3 | 26 | 8.7 | 17 | 0 | 2 | 23 | 11.5 | 23 | 0 |
| 2020 | Ten | 0 | 0 | - | - | 0 | 0 | 0 | - | - | 0 |
| Totals | | 53 | 464 | 8.8 | 46 | 0 | 27 | 601 | 22.3 | 57 | 0 |

Jackson's Career Postseason Defensive Statistics:

| Year | Team | GP | GS | Tackle | Sack | QBP | TFL | Int | PD | FF | FR |
|-------|-----------|----|----|--------|------|-----|-----|-----|----|----|----|
| 2017 | Ten | 2 | 2 | 7 | 0.0 | 0 | 0 | 0 | 3 | 0 | 0 |
| 2019 | Ten | 3 | 3 | 9 | 0.0 | 0 | 0 | 0 | 6 | 0 | 0 |
| Playo | ff Totals | 5 | 5 | 16 | 0.0 | 0 | 0 | 0 | 9 | 0 | 0 |

Jackson's Career Postseason Punt/Kickoff Return Statistics:

| Year | Team | PR | Yds | Avg | Lg | TD | KR | Yds | Avg | Lg | TD |
|--------|----------|----|-----|-----|----|----|----|-----|------|----|----|
| 2017 | Ten | 4 | 18 | 4.5 | 13 | 0 | 6 | 126 | 21.0 | 25 | 0 |
| 2019 | Ten | 0 | 0 | - | - | 0 | 0 | 0 | - | - | 0 |
| Playof | f Totals | 4 | 18 | 4.5 | 13 | 0 | 6 | 126 | 21.0 | 25 | 0 |

Jackson's NFL Regular Season Single-Game Highs:

Tackles - 10 vs. Jacksonville (11/24/19)

Interceptions - 1 (Twice, last at Buffalo, 10/7/18)

Pass Defensed - 4 vs. Baltimore (11/5/17)

Punt returns - 5 vs. Seattle (9/24/17)

Punt return yards - 55 at Jacksonville (9/17/17)

Long punt return - 46 at Jacksonville (9/17/17)

Kickoff returns - 5 at Pittsburgh (11/16/17)

Kickoff return yards - 109 vs. L.A. Rams (12/24/17)

Long kickoff return - 57 vs. L.A. Rams (12/24/17)

Jackson's NFL Playoff Single-Game Highs:

Tackles - 4 (Twice, last at Kansas City, 1/19/20)

Pass Defensed - 4 at Baltimore (1/11/20)

Punt returns - 3 at Kansas City (1/6/18)

Punt return yards - 18 at Kansas City (1/6/18)

Long punt return - 13 at Kansas City (1/6/18) Kickoff returns - 4 at New England (1/13/18)

Kickoff return yards - 83 at New England (1/13/18)

Long kickoff return - 25 at New England (1/13/18)

#33 - CB DESMOND KING II

5-10, 201, 4th Year, Iowa Click for complete bio

Cornerback Desmond King II is in his fourth NFL season and his first campaign with the Titans in 2020. He was acquired in a trade with the Los Angeles Chargers on Nov. 2, 2020 in exchange for a sixth-round draft choice in 2021.

In his time with the Chargers, he tallied 213 tackles, four interceptions, two forced fumbles, four

fumble recoveries and 7.5 sacks in 53 games played (23 starts).

He earned AP All-Pro honors at cornerback and second-team All-Pro as a punt returner in 2018 for the Chargers. His 2018 totals included 60 tackles, three interceptions, one forced fumble, two fumble recoveries and an 13.8-yard average as a punt returner.

During a four-year career at Iowa (2013-16), he was a four-year starter and earned the Jim Thorpe Award, which is given to the nation's best defensive back. He also earned lowa's MVP $\bar{\text{award}}$ on defense and on special teams. His collegiate totals included 14 interceptions, including eight in his junior season, and three interceptions returned for touchdowns. He also posted a career punt return average of 11.2 yards.

He is a native of Detroit, Mich.

2020 Notes:

- > Against Chicago (11/8), recorded his first start with the Titans after being acquired during the week leading up to the game in a trade with the Los Angeles Chargers. He totaled two tackles and returned a David Montgomery fumble 63 yards in the third quarter to score his first career fumble return touchdown. It gave him five career touchdowns, which also includes two touchdowns on interceptions and two scores on punt returns. He recorded the Titans' first fumble return for a touchdown since Jayon Brown at Oakland on Dec. 8, 2019. It was the Titans' longest fumble return since Oct. 13, 2013, when Jason McCourty scored on a 77-yard fumble return at Seattle.
- > Against Indianapolis (11/12), posted five tackles.
- > At Baltimore (11/22), credited with four tackles and two passes defensed
- > At Indianapolis (11/29), posted three tackles.
- Against Cleveland (12/6), credited with six tackles.
- > At Jacksonville (12/13), registered three tackles, including a tackle for

King II's Career Regular Season Defensive Statistics:

| Year | Team | GP | GS 1 | Tackle | Sack | QBP | TFL | Int | PD | FF | FR |
|--------|--------|-------|------|---------------|------|-----|-----|-----|----|----|----|
| 2017 | LAC | 16 | 4 | 71 | 4.0 | NA | 6 | 1 | 6 | 0 | 0 |
| 2018 | LAC | 16 | 8 | 60 | 0.0 | NA | 4 | 3 | 13 | 1 | 1 |
| 2019 | LAC | 15 | 8 | 54 | 2.5 | NA | 4 | 0 | 1 | 1 | 1 |
| 2020 | LAC/Te | en 12 | 6 | 46 | 1.0 | 2 | 1 | 0 | 2 | 0 | 1 |
| Totals | | 59 | 26 | 231 | 7.5 | 2 | 15 | 4 | 22 | 2 | 3 |

King II's Career Postseason Defensive Statistics:

| Year | Team | GP | GS | Tackle | Sack | QBP | TFL | Int | PD | FF | FR |
|--------|----------|----|----|--------|------|-----|-----|-----|----|----|----|
| 2018 | LAC | 2 | 2 | 10 | 1.0 | NA | 1 | 0 | 0 | 0 | 0 |
| Plavot | f Totals | 2 | 2 | 10 | 1.0 | NA | 1 | 0 | 0 | 0 | 0 |



King II's Career Regular Season Punt/Kickoff Return Statistics:

| Year | Team | PR | Yds | Avg | Lg | TD | KR | Yds | Avg | Lg | TD |
|--------|--------|------|-----|------|-----|----|----|-------|------|----|----|
| 2017 | LAC | 1 | 2 | 2.0 | 2 | 0 | 17 | 353 | 20.8 | 44 | 0 |
| 2018 | LAC | 23 | 318 | 13.8 | 73t | 1 | 22 | 522 | 23.7 | 40 | 0 |
| 2019 | LAC | 21 | 118 | 5.6 | 68t | 1 | 16 | 331 | 20.7 | 43 | 0 |
| 2020 | LAC/Te | en 6 | 17 | 2.8 | 7 | 0 | 0 | 0 | 0.0 | 0 | 0 |
| Totals | | 51 | 24 | 8.9 | 73t | 2 | 55 | 1,206 | 21.9 | 44 | 0 |

King II's Career Postseason Punt/Kickoff Return Statistics:

| Year | Team | PR | Yds | Avg | Lg | TD | KR | Yds | Avg | Lg | TD |
|--------|----------|----|-----|-----|----|----|----|-----|------|----|----|
| 2018 | LAC | 5 | 46 | 9.2 | 33 | 0 | 6 | 179 | 29.8 | 72 | 0 |
| Playof | f Totals | 5 | 46 | 9.2 | 33 | 0 | 6 | 179 | 29.8 | 72 | 0 |

King II's NFL Regular Season Single-Game Highs:

Tackles - 10 (Twice, last at Pittsburgh, 12/2/18)

Interceptions - 2 at Cleveland (10/14/18)

Pass Defensed - 3 at Cleveland (10/14/18)

Sacks - 2.5 at Miami (9/29/19)

Punt returns - 4 (Three times, last at Seattle, 11/4/18)

Punt return yards - 82 vs. San Francisco (9/30/18)

Long punt return - 73t at Pittsburgh (12/2/18)

Punt return touchdowns - 1 (Twice, last vs. Denver, 10/6/19)

Kickoff returns - 3 (Five times, last vs. Arizona, 11/25/18)

Kickoff return yards - 87 vs.Arizona (11/25/18) Long kickoff return - 44 vs. Cleveland (12/3/17)

King II's NFL Playoff Single-Game Highs:

Tackles - 7 at New England (1/13/19)

Sacks - 1 at Baltimore (1/6/19)

Punt returns - 4 at Baltimore (1/6/19)

Punt return yards - 46 at Baltimore (1/6/19)

Long punt return - 33 at Baltimore (1/6/19)

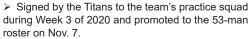
Kickoff returns - 5 at New England (1/13/19)

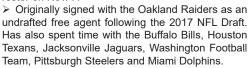
Kickoff return yards - 107 at New England (1/13/19)

Long kickoff return - 72 at Baltimore (1/6/19)

MORE TITANS CORNERBACKS

39 - CB BREON BORDERS 6-0, 189, 2nd Year, Duke







- > In 2019, saw action in 12 games with one start, including 11 contests and one start for Jacksonville and one game for Washington. Recorded seven tackles and one fumble recovery.
- ➤ In 2018, played in one game for Jacksonville.
- ➤ A three-year starter for Duke, Borders played in 49 games with 35 starts over four seasons (2013-16). He finished his career ranked third in passes defensed (46) and tied for sixth in interceptions (12) in program history. **2020 Notes:**
- > Placed on reserve/practice squad COVID-19 on Oct. 8 and removed from the list on Oct. 20.
- > At Cincinnati (11/1), activated from the practice squad as a standard elevation and recorded three tackles in his Titans debut.
- ➤ Against Chicago (11/8), recorded his second career start and his first start in a Titans uniform. He ranked second on the defense and set a new career high with nine total tackles.
- > Against Indianapolis (11/12), registered his second consecutive start and contributed five tackles.
- > At Indianapolis (11/29), totaled a pair of tackles and recorded his first career interception by picking off a Philp Rivers pass in the third quarter.
- > Against Cleveland (12/6), credited with six tackles, one tackle for loss and two passes defensed.
- Placed on injured reserve on Dec. 12.

26 - CB KRISTIAN FULTON

5-11, 197, Rookie, Louisiana State

- > The Titans selected Kristian Fulton with the 61st overall pick in the second round of the 2020 NFL Draft
- ➤ The New Orleans, La., native was a two-year starter at Louisiana State. He appeared in 28 games with 25 starts and finished his career with 65 tackles, 25 passes defensed and two interceptions.
- As a senior in 2019, he started all 15 games
- and posted 38 tackles, one tackle for loss, 15 passes defensed and one interception. He was recognized with second-team All-SEC honors from the Associated Press.
- > In his final collegiate game, Fulton helped LSU secure a National Championship victory over Clemson with a career-high six tackles and one pass defensed.

2020 Notes:

- > At Denver (9/14), totaled four tackles in his NFL debut on Monday Night Football.
- > Against Jacksonville (9/20), recorded his first career interception in the first quarter on a pass by Gardner Minshew. The second-round pick returned the ball 44 yards to Jacksonville's 30-yard line to help set up a touchdown on the ensuing drive. He added three tackles in the contest.
- > At Minnesota (9/27), registered two tackles, including his first career sack. In the fourth quarter, he blitzed and dropped quarterback Kirk Cousins for a seven-yard loss.
- > Placed on reserve/COVID-19 on Oct. 1 and removed from the list on Oct. 13.
- > Placed on injured reserve on Oct. 31.

35 - DB CHRIS JACKSON

5-10, 193, Rookie, Marshall

- > The Tallahassee, Fla., native was selected by the Titans in the seventh round (243rd overall) of the 2020 NFL Draft.
- > During a four-year career at Marshall, he started 48 games and posted 189 tackles, 6.5 tackles for loss, two sacks, seven interceptions with one returned for a touchdown, 45 passes defensed and two fumble recoveries with one returned for a score for the Thundering Herd.



- > Jackson's 45 passes defensed rank first in Marshall history and his 48 career starts rank 14th in program history. He earned all-conference recognition in all four of his collegiate seasons.
- > Jackson earned all-Conference USA recognition each year of his collegiate career, including first-team all-conference as a senior in 2019 after recording a team-high 11 passes defensed.

2020 Notes:

- > At Denver (9/14), started and registered a tackle in his NFL debut on Monday Night Football. He became the franchise's first rookie drafted in the seventh round or later to start a Week 1 game since Sept. 10, 1989, when Oilers ninth-round rookie tight end Bob Mrosko started at Minnesota. In the seventh-round draft era (since 1994), only four players who were chosen later in the draft than Jackson (243rd) started the season opener (Marques Colston, Bill Nagy, Chris Carson and Will Whitticker). Among all NFL defensive backs drafted in the seventh round since 1994, Jackson became the third player to start his season opener (Marlon McCree and Jimmy Moreland).
- > Against Jacksonville (9/20), registered six tackles.
- > Against Buffalo (10/13), started and totaled four tackles and one pass defensed.
- > At Cincinnati (11/1), started and produced four tackles, one tackle for loss and a team-high two stops on special teams.
- ➤ Placed on reserve/COVID-19 on Nov. 28 and removed from the list on Dec. 10.

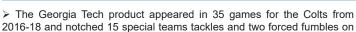
30 - CB CHRIS MILTON

5-11, 190, 5th Year, Georgia Tech

- > Milton was claimed by the Titans off waivers from the Colts on Sept. 2, 2019.
- > The Folkstown, Ga., native excelled on special teams during his first four NFL campaigns.
- ➤ He was limited to six games during his first season in Tennessee (2019) due to injuries. He totaled five special teams tackles before being placed on injured



GAME PREVIEW



- ➤ In 2018, Milton played in 15 games for the Colts and posted three tackles,
- seven special teams stops and one fumble recovery. He saw action in both postseason games and contributed on special teams with two tackles and one forced fumble.
- > In 2017, Milton appeared in 14 games and recorded four tackles and one fumble recovery while adding five special teams tackles.
- Milton was originally signed by the Indianapolis Colts as a rookie free agent on May 3, 2016 and spent time on the practice squad and active
- > He played in 53 games with 33 starts at Georgia Tech and collected 96 tackles, three tackles for loss, a forced fumble, 14 passes defensed and five interceptions with two returned for touchdowns. He finished his career with seven blocked kicks. Also recorded four kickoff returns for 44 yards and two punt returns for 39 yards.

2020 Notes:

> Against Buffalo (10/13), tackled punt returner Andre Roberts for a oneyard loss on Buffalo's nine-yard line in the first quarter. In the third quarter, he downed a punt on Buffalo's three-yard line.

36 - CB KAREEM ORR

5-11, 195, 1st Year, Chattanooga

- > Promoted from the practice squad to the 53-man roster on Oct. 31, 2020.
- > The Chattanooga, Tenn., native was originally signed by the Titans as a rookie free agent on May 13 2019
- As a rookie in 2019, he spent time on the practice squad and the 53-man active roster. He saw action in two games and totaled nine tackles and a special



defensed, one forced fumble and three fumble recoveries. > Orr played his first two seasons at Arizona State prior to transferring to Chattanooga, and was a consensus Freshman All-American after collecting six interceptions in 2015.

2020 Notes:

Placed on injured reserve on Nov. 21 and activated on Dec. 12.

23 - CB TYE SMITH

6-0, 195, 5th Year, Towson

> Signed as a free agent on Jan. 1, 2017. The Raleigh, N.C. native made the Titans' roster out of training camp in 2017.

In 2019, he played in nine games during the regular season and set career highs with three starts, 24 tackles and two forced fumbles. He added four stops on special teams and a 63-yard touchdown return of a blocked field goal at Indianapolis (12/1).



In the playoffs, he appeared in all three games and generated two special teams tackles.

- In 2019, Smith saw action in nine games and collected a career-best 24 tackles. He produced and a forced fumble that was returned 47 yards for a score by Jayon Brown at Oakland.
- In 2018, he was placed on injured reserve on July 31 after suffering an injury during training camp.
- In 2017, Smith played in a career-high 15 games in his first season with the Titans and posted 11 tackles, an interception and eight special teams stops.
- > Spent the 2016 season as a member of the Seattle Seahawks and Washington Redskins practice squads.
- > The Raleigh, N.C., native was originally selected by the Seattle Seahawks in the fifth round (170th overall) of the 2015 NFL Draft. He appeared in four games as a rookie for Seattle.
- > He played four years at Towson, where he recorded five career interceptions and earned AP FCS All-America honors.

2020 Notes:

- Placed on injured reserve on Nov. 7 and activated on Nov. 28.
- > At Jacksonville (12/13), started and produced three tackles, one tackle for loss and one pass defensed.



Week 15: Titans vs. Lions

TITANS SAFETIES

| No. | Name | Ht | Wt | Exp | College |
|-----|-----------------------|------|-----|-----|----------------------|
| 31 | Byard, Kevin | 5-11 | 212 | 5 | Middle Tennessee St. |
| 29 | Cruikshank, Dane (IR) | 6-1 | 209 | 3 | Arizona |
| 37 | Hooker, Amani | 5-11 | 210 | 2 | Iowa |
| 46 | Kalu, Joshua | 6-0 | 203 | 2 | Nebraska |
| 24 | Vaccaro, Kenny | 6-0 | 214 | 8 | Texas |
| | | | | | |

#31 - S KEVIN BYARD

5-11, 212, 5th Year, Middle Tennessee State Click for complete bio

Safety Kevin Byard is in his fifth NFL season in 2020. He was selected by the Titans in the third

round (64th overall) of the 2016 NFL Draft. From 2017 through 2019, no NFL player had more interceptions than Byard, who had 17. His 2019



pressure and two tackles for loss. He started all 16 regular season games for the third consecutive season. In three postseason games, he added 20 tackles and one interception.

In 2018, Byard finished with a team-leading four interceptions, 10 passes defensed, 96 tackles and two sacks in 16 games (all starts). He also completed a touchdown pass on a memorable fake punt to help defeat the Houston Texans (Sept. 16).

Byard experienced a breakthrough second-year season in 2017. He was named to the Pro Bowl and earned first-team Associated Press All-Pro honors after tying Detroit's Darius Slay for the NFL lead with eight interceptions. He added a pair of fumble recoveries to pace the league with 10 total takeaways.

As a rookie in 2016, Byard played in every game, starting the final seven contests at free safety. His 63 tackles were the most by a Titans rookie safety since Tank Williams' 69 tackles in 2002. He also ranked second on the squad with 10 special teams tackles.

During a four-year career at Middle Tennessee State University, he appeared in 49 games and notched 46 starts at safety while becoming one of the most prolific defenders in school history. He set school records with 19 career interceptions, 377 interception return yards and four interception returns for touchdowns, and he finished sixth in MTSU history with 312 career tackles. In total, he had a hand in 25 turnovers (19 interceptions. five forced fumbles and one fumble recovery) during his career and added



17 career passes defensed and five tackles for loss. He was twice named first-team All-Conference USA.

As a senior in 2015, Byard appeared in 12 games with nine starts as a permanent team captain and was named first-team All-Conference USA for the second consecutive year. He ranked fourth on the team with 66 tackles and led the squad with four interceptions and six additional pass breakups.

The Lithonia, Ga., native set a career high in college with six interceptions as a junior and forced to fumbles the same season.

2020 Notes:

- > At Denver (9/14), recorded his first career forced fumble in the second quarter on a reception by Melvin Gordon III. The ball was recovered at Denver's 23-yard line by defensive tackle Jeffery Simmons, and the offense scored a touchdown on the ensuing drive. Byard also led the defense with nine tackles and added a pass defensed.
- > Against Jacksonville (9/20), posted three tackles.
- At Minnesota (9/27), totaled four tackles and one pass defensed.
- Against Buffalo (10/13), posted two tackles and one pass defensed.
- Against Houston (10/18), credited with eight tackles.
- Against Pittsburgh (10/25), totaled six tackles.
- > At Cincinnati (11/1), produced seven tackles and one pass defensed.
- Against Chicago (11/8), registered seven tackles
- Against Indianapolis (11/12), credited with a team-high 10 tackles.
- At Baltimore (11/22), posted seven tackles and one pass defensed. He reached 400 career tackles in the contest.
- At Indianapolis (11/29), credited with seven tackles.
- > Against Cleveland (12/6), contributed six tackles.
- > At Jacksonville (12/13), led the defense with 11 total tackles.

Byard's Career Regular Season Statistics:

| Year | GP | GS | Tackle | Sack | QBP | TFL | Int | PD | FF | FR |
|--------|----|----|--------|------|-----|-----|-----|----|----|----|
| 2016 | 16 | 7 | 63 | 1.0 | 3 | 5 | 0 | 4 | 0 | 0 |
| 2017 | 16 | 16 | 87 | 0.0 | 3 | 4 | 8 | 18 | 0 | 2 |
| 2018 | 16 | 16 | 96 | 2.0 | 4 | 0 | 4 | 10 | 0 | 0 |
| 2019 | 16 | 16 | 91 | 0.0 | 1 | 2 | 5 | 10 | 0 | 0 |
| 2020 | 13 | 13 | 87 | 0.0 | 2 | 0 | 0 | 5 | 1 | 0 |
| Totals | 77 | 68 | 424 | 3.0 | 13 | 11 | 17 | 47 | 1 | 2 |

Byard's Career Postseason Statistics:

| Year | GP | GS | Tackle | Sack | QBP | TFL | Int | PD | FF | FR |
|--------|----|----|--------|------|-----|-----|-----|----|----|----|
| 2017 | 2 | 2 | 16 | 0.0 | 0 | 0 | 0 | 0 | 0 | 0 |
| 2019 | 3 | 3 | 20 | 0.0 | 0 | 0 | 1 | 1 | 0 | 0 |
| Totals | 5 | 5 | 36 | 0.0 | 0 | 0 | 1 | 1 | 0 | 0 |

Byard's Regular Season Single-Game Highs:

Tackles - 16 vs. Washington (12/22/18)

Sacks - 1 (Three times, last at N.Y. Giants, 12/16/18)

Tackles For Loss - 2 (Twice, last at Miami, 10/8/17)

Interceptions - 3 at Cleveland (10/22/17)

Passes Defensed - 3 (Twice, vs. Baltimore, 11/5/17)

Forced Fumbles - 1 at Denver (9/14/20)

Byard's Playoff Single-Game Highs:

Tackles - 11 at Baltimore (1/11/20)

Interceptions - 1 at Baltimore (1/11/20)

MOST INTERCEPTIONS FROM 2017-2020

Since the beginning of the 2017 campaign, Titans safety Kevin Byard ranks second in the NFL with 17 interceptions.

Most interceptions from 2017-2020:

| Pla | yer | Interceptions | | | | |
|-----|-------------------|---------------|--|--|--|--|
| 1. | Xavien Howard | 21 | | | | |
| 2. | Kevin Byard | 17 | | | | |
| 3. | Marcus Peters | 16 | | | | |
| 4. | J.C. Jackson | 15 | | | | |
| | Tre'Davious White | 15 | | | | |
| | Harrison Smith | 15 | | | | |
| 7. | Tyrann Mathieu | 14 | | | | |
| 8. | (seven tied) | 13 | | | | |
| | | | | | | |

2019 NFL INTERCEPTION LEADERS

Titans safety Kevin Byard tied for fourth place in the NFL with five interceptions in 2019.

Most interceptions in 2019:

Week 15: Titans vs. Lions

| Pla | yer | Interceptions | | | | |
|-----|--------------------|---------------|--|--|--|--|
| 1. | Stephon Gilmore | 6 | | | | |
| | Anthony Harris | 6 | | | | |
| | Tre'Davious White | 6 | | | | |
| 4. | Kevin Byard | 5 | | | | |
| | J.C. Jackson | 5 | | | | |
| | Devin McCourty | 5 | | | | |
| | Janoris Jenkins | 5 | | | | |
| | Marcus Peters | 5 | | | | |
| | Minkah Fitzpatrick | 5 | | | | |
| | Darius Leonard | 5 | | | | |
| | Kevin King | 5 | | | | |
| | Joe Haden | 5 | | | | |
| | | | | | | |

INTERCEPTIONS IN FIRST FOUR SEASONS

Titans safety Kevin Byard totaled 17 interceptions from the time he entered the NFL in 2016 as a third-round draft pick through 2019. Since the 1970 NFL-AFL merger, his total ranked second among all franchise players in their first four seasons.

Most interceptions in a Titans/Oilers player's first four seasons, 1970-

| | First Four | | |
|---------------------|---|--|---|
| yer (Position) | Seasons | Interceptions | |
| Mike Reinfeldt (S) | 1976-1979 | 19 | |
| Kevin Byard (S) | 2016-2019 | 17 | |
| Andre Dyson (CB) | 2001-2004 | 16 | |
| Michael Griffin (S) | 2007-2010 | 15 | |
| Cris Dishman (CB) | 1988-1991 | 14 | |
| Samari Rolle (CB) | 1998-2001 | 14 | |
| | Mike Reinfeldt (S) Kevin Byard (S) Andre Dyson (CB) Michael Griffin (S) Cris Dishman (CB) | yer (Position) Seasons Mike Reinfeldt (S) 1976-1979 Kevin Byard (S) 2016-2019 Andre Dyson (CB) 2001-2004 Michael Griffin (S) 2007-2010 Cris Dishman (CB) 1988-1991 | yer (Position) Seasons Interceptions Mike Reinfeldt (S) 1976-1979 19 Kevin Byard (S) 2016-2019 17 Andre Dyson (CB) 2001-2004 16 Michael Griffin (S) 2007-2010 15 Cris Dishman (CB) 1988-1991 14 |

Among all active NFL players in 2019, only two had more interceptions than Byard in their first four NFL seasons: Richard Sherman and Marcus

Active NFL players with the most interceptions their first four NFL seasons (through 2019):

| | | First Four | | |
|-----|-----------------------|------------|---------------|--|
| Pla | yer (Position) | Seasons | Interceptions | |
| 1. | Richard Sherman (CB) | 2011-2014 | 24 | |
| 2. | Marcus Peters (CB) | 2015-2018 | 22 | |
| 3. | Kevin Byard (S) | 2016-2019 | 17 | |
| | Aqib Talib (CB) | 2008-2011 | 17 | |
| 5. | Devin McCourty (S) | 2010-2013 | 15 | |
| | Earl Thomas (S) | 2010-2013 | 15 | |
| | Patrick Peterson (CB) | 2011-2014 | 15 | |
| | Trumaine Johnson (CB) | 2012-2015 | 15 | |

SEASON INTERCEPTIONS, TEAM HISTORY

Kevin Byard recorded a team-high eight interceptions in 2017. His total tied for seventh in franchise history and was the highest by any franchise player since Oilers cornerback Rishard Johnson picked off eight passes in

Most interceptions in a season, franchise history:

| Pla | yer | Season | Position | Interceptions |
|-----|-----------------|--------|----------|---------------|
| 1. | Mike Reinfeldt | 1979 | S | 12 |
| | Fred Glick | 1963 | S | 12 |
| 3. | Miller Farr | 1967 | CB | 10 |
| 4. | Ken Houston | 1971 | S | 9 |
| | W.K. Hicks | 1965 | CB | 9 |
| | Jim Norton | 1961 | S | 9 |
| 7. | Kevin Byard | 2017 | S | 8 |
| | Richard Johnson | 1990 | CB | 8 |
| | Pete Jaquess | 1964 | CB | 8 |
| | Jim Norton | 1962 | S | 8 |
| | Tony Banfield | 1961 | CB | 8 |

GAME PREVIEW

2017 NFL INTERCEPTION LEADERS

Titans safety **Kevin Byard** tied for the NFL lead with eight interceptions in 2017, his second NFL season. He shared the top of the leaderboard with Detroit Lions cornerback **Darius Slay**.

Most interceptions in 2017:

| /er | Team | Position | Interceptions |
|-------------------|--|--|--|
| Kevin Byard | Tennessee | S | 8 |
| Darius Slay | Detroit | CB | 8 |
| Eric Weddle | Baltimore | S | 6 |
| A.J. Bouye | Jacksonville | CB | 6 |
| Micah Hyde | Buffalo | S | 5 |
| Jordan Poyer | Buffalo | S | 5 |
| Antoine Bethea | Arizona | S | 5 |
| Marcus Peters | Kansas City | CB | 5 |
| Marshon Lattimore | New Orleans | CB | 5 |
| Tre Boston | LA Chargers | S | 5 |
| Harrison Smith | Minnesota | S | 5 |
| | Kevin Byard Darius Slay Eric Weddle A.J. Bouye Micah Hyde Jordan Poyer Antoine Bethea Marcus Peters Marshon Lattimore Tre Boston | Kevin ByardTennesseeDarius SlayDetroitEric WeddleBaltimoreA.J. BouyeJacksonvilleMicah HydeBuffaloJordan PoyerBuffaloAntoine BetheaArizonaMarcus PetersKansas CityMarshon LattimoreNew OrleansTre BostonLA Chargers | Kevin ByardTennesseeSDarius SlayDetroitCBEric WeddleBaltimoreSA.J. BouyeJacksonvilleCBMicah HydeBuffaloSJordan PoyerBuffaloSAntoine BetheaArizonaSMarcus PetersKansas CityCBMarshon LattimoreNew OrleansCBTre BostonLA ChargersS |

2017 TAKEAWAY LEADERS

Kevin Byard tied for the NFL interception lead in 2017. His eight interceptions matched Detroit cornerback **Darius Slay's** total for the most in the league.

Additionally, Byard recorded two fumble recoveries on defense. His 10 total defensive takeaways were the most in the NFL.

Slay ranked second with nine takeaways, while Kansas City cornerback **Marcus Peters** tied Baltimore safety **Eric Weddle** for third place with seven takeaways.

Most total defensive takeaways in 2017:

| | | | | Def. Fumble | Total |
|------|-------------------|------|---------------|-------------|-----------|
| Play | yer | Team | Interceptions | Recoveries | Takeaways |
| 1. | Kevin Byard | Ten | 8 | 2 | 10 |
| 2. | Darius Slay | DeT | 8 | 1 | 9 |
| 3. | Marcus Peters | KC | 5 | 2 | 7 |
| | Eric Weddle | Bal | 6 | 1 | 7 |
| 5. | A.J. Bouye | Jax | 6 | 0 | 6 |
| | Jordan Poyer | Buf | 5 | 1 | 6 |
| | Casey Hayward | LAC | 4 | 2 | 6 |
| | Tre'Davious White | Buf | 4 | 2 | 6 |
| 9. | (14 tied) | | | | 5 |



INTERCEPTIONS IN A GAME, TEAM HISTORY

With three interceptions at Cleveland on Oct. 22, 2017, safety **Kevin Byard** tied a franchise record and became the ninth player in franchise history to record three interceptions in a regular season game.

Byard became the first NFL player in 2017 to record three interceptions in a game and the first NFL player to do so since Philadelphia Eagles safety **Kurt Coleman** at Washington on Oct. 16, 2011. He was the first Titans player to record three interceptions in a game since linebacker **Keith Bulluck** accomplished the feat at New Orleans on Monday night, Sept. 24, 2007.

Most interceptions in a game, franchise history:

| Pla | yer (Pos) | Date | Орр | Int | Yds | Avg | TD |
|-----|-----------------------|------------|-----|-----|-----|------|----|
| 1. | Kevin Byard (S) | 10/22/17 | Cle | 3 | 60 | 20.0 | 0 |
| | Keith Bulluck (LB) | 9/24/07 | NO | 3 | 51 | 17.0 | 0 |
| | Samari Rolle (CB) | 12/26/99 | Jac | 3 | 66 | 22.0 | 0 |
| | Marcus Robertson (S |) 11/21/93 | Cle | 3 | 69 | 23.0 | 0 |
| | Willie Alexander (CB) | 11/14/71 | Oak | 3 | 40 | 13.3 | 0 |
| | Ken Houston (S) | 10/24/71 | Pit | 3 | 28 | 9.3 | 0 |
| | Miller Farr (CB) | 10/15/67 | NYJ | 3 | 128 | 42.7 | 1 |
| | W.K. Hicks (CB) | 10/31/65 | Buf | 3 | 50 | 16.7 | 0 |
| | Jim Norton (S) | 12/2/62 | Den | 3 | 22 | 7.3 | 0 |

PLAYERS WITH INTERCEPTION & TD PASS

In a victory over the Houston Texans on Sept. 16, 2018, **Kevin Byard** completed a 66-yard touchdown pass to defensive back **Dane Cruikshank**.

Byard became the first defensive player in franchise history to record a touchdown pass, while Cruikshank became the first defensive player in team annals to record a touchdown reception. Additionally, Byard's touchdown pass was the longest by a defensive player in the Super Bowl era. The previous long was held by Los Angeles Rams defensive back **Ed Meador**, who had an 18-yard touchdown pass at Atlanta on Nov. 19, 1967.

Byard, who tied for the NFL lead in 2017 with eight interceptions, also became only the fifth player in the Super Bowl era to throw at least one touchdown pass and record at least one career interception.

NFL players in the Super Bowl era with at least one career interception and one career touchdown pass (1966 through 2018):

| | | Career | Career |
|--------------|-------------|----------|---------------|
| Player | NFL Seasons | Pass TDs | Interceptions |
| Kevin Byard | 2016-2018 | 1 | 12 |
| Randy Moss | 1998-2012 | 2 | 1 |
| Tom Myers | 1972-1981 | 1 | 36 |
| Eddie Meador | 1966*-1970 | 1 | 26 |
| Paul Krause | 1966*-1979 | 1 | 63 |

^{*} Meador played from 1959-1970; Krause played from 1964-1979

FIVE INTERCEPTIONS IN TWO GAMES

On Oct. 22, 2017 at Cleveland, Titans safety **Kevin Byard** registered three interceptions. The following game, on Nov. 5, 2017 against Baltimore, Byard tallied two interceptions to become the first player in franchise history to record five interceptions in a two-game span.

Prior to Byard, the last NFL player to accomplish the feat was Washington Redskins cornerback **DeAngelo Hall** in 2010. On Oct. 24, 2010, Hall intercepted four passes at Chicago, and seven days later at Detroit, Hall picked off another pass.

Byard became only the fifth player since the 1970 AFL-NFL merger with five interceptions over two games. In addition to Byard and Hall, the others were Patriots cornerback **Mike Haynes** in 1976, Packers cornerback **Willie Buchanon** in 1978 and Chiefs cornerback **Albert Lewis** in 1985.

Most interceptions in a two-game span, 1970-2017:

| Play | /er | Team | Season | Interceptions in Two Games |
|------|-----------------|------|--------|----------------------------|
| 1. | Kevin Byard | Ten | 2017 | 5 |
| | DeAngelo Hall | Was | 2010 | 5 |
| | Albert Lewis | KC | 1985 | 5 |
| | Willie Buchanon | GB | 1978 | 5 |
| | Mike Haynes | NE | 1976 | 5 |



6-0, 214, 8th Year, Texas Click for complete bio

Safety Kenny Vaccaro is in his eighth NFL season and his third campaign with the Titans in 2020. He was signed as a free agent on Aug. 4,

In 2019, Vaccaro started all 16 regular season games for the second time in his career and for the first time since 2015. He ranked fourth on the Titans

with 104 tackles and added one sack, one quarterback pressure, one tackle for loss, one interception, five passes defensed and seven special teams tackles. He also started all three postseason games and tallied 19 tackles and an interception.

Vaccaro recorded 13 starts in 13 games during his first year in Tennessee. He finished with 70 tackles, two sacks, three quarterback pressures, four tackles for loss, one interception and five passes defensed.

Vaccaro (6-0, 214) joined the Titans after five years as a starter with the New Orleans Saints. In 68 career games with 67 starts in New Orleans, he totaled 482 tackles, eight interceptions, 7.5 sacks, five forced fumbles and three fumble recoveries.

In 2017, Vaccaro started 12 games at strong safety and recorded three interceptions, seven passes defensed, 60 tackles, 1.5 sacks and one fumble recovery. He tallied three total interceptions in a three-game stretch from Weeks 3-6. He missed four total games due to injury, including spending the final two weeks of the campaign on injured reserve.

In 2016, Vaccaro started 11 games at strong safety and totaled 80 tackles (56 solo), one sack, six passes defensed, two forced fumbles, one fumble recovery, two interceptions and a special teams stop.

Vaccaro was named to the PFWA and Bleacher Report All-Rookie teams in 2013, and in 2014 he won the Jim Finks Good Guy Award for cooperation with the New Orleans media.

The Brownwood, Texas, native was selected by the Saints in the first round (15th overall) of the 2013 NFL Draft.

During his time at the University of Texas, Vaccaro appeared in 51 games with 32 starts and totaled 264 tackles and five interceptions. He earned first-team All-American honors as a senior and All-Big 12 first-team recognition from league coaches in each of his final two years. The versatile defender played four different positions including both safety spots for the Longhorns.

2020 Notes:

- > At Denver (9/14), finished second on the team with six tackles to go with one tackle for loss and one pass defensed.
- > Against Jacksonville (9/20), notched his first sack of the season in the fourth quarter, dropping quarterback Gardner Minshew II for a four-yard loss. It gave Vaccaro 11.5 career sacks. He also tied for the team lead with 11 total tackles and added two tackles for loss, one quarterback pressure and two passes defensed.
- > At Minnesota (9/27), appeared in his 100th NFL regular season game and posted five tackles.



- Against Buffalo (10/13), recorded his 100th NFL regular season start and posted four tackles, including a tackle for loss.
- Against Houston (10/18), posted eight tackles and one pass defensed.
- Against Pittsburgh (10/25), produced four tackles.
- At Cincinnati (11/1), tallied four tackles.

Week 15: Titans vs. Lions

- Against Chicago (11/8), credited with six tackles.
- Against Indianapolis (11/12), totaled eight tackles.
- At Baltimore (11/22), he was inactive with a concussion.
- At Indianapolis (11/29), credited with a team-best nine tackles.
- > Against Cleveland (12/6), recovered a fumble and raced 53 yards on the return to help set up a touchdown late in the fourth quarter. It was his fourth career fumble recovery and his first since Oct. 15, 2017 against the Detroit Lions as a member of the New Orleans Saints. He added six tackles in the contest.
- At Jacksonville (12/13), inactive with an illness.

Vaccaro's Career Regular Season Statistics:

| | _ | | | | | | | | | | |
|--------|------|-----|-----|--------|------|-----|-----|-----|----|----|-----------|
| Year | Team | GP | GS | Tackle | Sack | QBP | TFL | Int | PD | FF | <u>FR</u> |
| 2013 | NO | 14 | 14 | 93 | 1.0 | NA | NA | 1 | 6 | 1 | 0 |
| 2014 | NO | 15 | 14 | 113 | 1.0 | NA | NA | 2 | 5 | 0 | 0 |
| 2015 | NO | 16 | 16 | 136 | 3.0 | NA | NA | 0 | 5 | 2 | 1 |
| 2016 | NO | 11 | 11 | 80 | 1.0 | NA | NA | 2 | 6 | 2 | 1 |
| 2017 | NO | 12 | 12 | 60 | 1.5 | NA | NA | 3 | 7 | 0 | 1 |
| 2018 | Ten | 13 | 13 | 70 | 2.0 | 3 | 4 | 1 | 5 | 0 | 0 |
| 2019 | Ten | 16 | 16 | 104 | 1.0 | 1 | 1 | 1 | 5 | 0 | 0 |
| 2020 | Ten | 11 | 11 | 71 | 1.0 | 4 | 4 | 0 | 4 | 0 | 1 |
| Totals | | 108 | 107 | 727 | 11.5 | 8 | 9 | 10 | 43 | 5 | 4 |

Vaccaro's Career Postseason Statistics:

| Year | Team | GP | GS | Tackle | Sack (| <u>QBP</u> | TFL | Int | PD | FF | <u>FR</u> |
|--------|------|----|----|--------|--------|------------|-------|-----|----|----|-----------|
| 2013 | NO | 0 | 0 | | In | jured | Reser | ve | | | |
| 2019 | Ten | 3 | 3 | 19 | 0.0 | 0 | 1 | 1 | 2 | 0 | 0 |
| Totals | | 3 | 3 | 19 | 0.0 | 0 | 1 | 1 | 2 | 0 | 0 |

Vaccaro's Regular Season Single-Game Highs:

Tackles - 16 (Twice, last at Houston, 11/29/15)

Interceptions - 1 (10 times, last vs. Houston, 12/15/19)

Sacks - 2 vs. Jacksonville (12/27/15)

Forced Fumble - 1 (Five times, last at San Francisco, 11/6/16)

Fumble Recovery - 1 (Four times, last vs. Cleveland, 12/6/20)

Passes Defensed - 3 vs. Detroit (10/15/17)

Vaccaro's Playoff Single-Game Highs:

Tackles - 7 (Twice, last at Baltimore, 1/11/20)

Interceptions - 1 at Baltimore (1/11/20)

MORE TITANS SAFETIES

29 - DB DANE CRUIKSHANK

6-1, 209, 3rd Year, Arizona

> The Chino Hills, Calif., native was selected by the Titans in the fifth round (152nd overall) of the 2018

From 2018-19, Cruikshank tallied 18 special teams tackles which ranked second on the squad.

In 2019, Cruikshank totaled a career-high 10 special teams tackles, which ranked second on the team, and blocked one extra point and one field goal.

He saw action as a reserve in all 16 games and all three postseason contests. He tied for the team lead in special teams tackles four times in 2019. ➤ In 2018, he scored his first career touchdown with a 66-yard reception on a fake punt against Houston (9/16) and was named AFC Special Teams Player of the Week.

During a two-year career at Arizona (2016-2017), he started all 25 games at 'spur' safety and cornerback. Cruikshank recorded 135 tackles, 1.5 sacks, seven tackles for loss, 17 passes defensed, one forced fumble and intercepted five passes for 68 yards

2020 Notes:

- Placed on injured reserve on Sept. 6.
- Activated off injured reserve to the 53-man roster on Oct. 24.
- > Against Pittsburgh (10/25), returned from injured reserve to play in his first game of the season. He recorded his first career interception, picking off a Ben Roethlisberger pass in the end zone on the final play of the first half
- > Placed on injured reserve for a second time on Nov. 11.

37 - DB AMANI HOOKER 5-11, 210, 2nd Year, Iowa


- > The Minneapolis, Minn., native was selected by the Titans in the fourth round (116th overall) of the 2019 NFL Draft.
- In 2019, Hooker played as a reserve safety in all 16 games as a rookie and collected 13 tackles while ranking third on the team with eight special teams
- > During a three-year career at Iowa, he played in
- 36 games with 19 starts and totaled 125 tackles, six interceptions, a sack, 3.5 tackles for loss and nine passes defensed. He declared for the NFL Draft following his junior campaign.
- As a junior in 2018, Hooker received the Tatum-Woodson award given to the best defensive back in the Big Ten.

2020 Notes:

- > At Minnesota (9/27), clinched the victory with his first career interception. With 1 minute and 9 seconds remaining in the fourth quarter, the Minneapolis native intercepted a pass from Kirk Cousins to Adam Thielen on fourth down.
- > Against Pittsburgh (10/25), registered his second interception of 2020 and his second career interception, picking off a Ben Roethlisberger pass in the end zone in the fourth quarter. He totaled three tackles, two passes defensed and one special teams stop in the contest.
- > Against Chicago (11/8), established a career high with seven tackles and added two stops on special teams.
- > At Baltimore (11/22), registered his first career start at safety. He picked off a Lamar Jackson pass in the third quarter to register his team-high third interception of 2020 and the third interception of his career. He also was credited with seven tackles and two passes defensed in the contest.
- > At Jacksonville (12/13), recorded his second career start at safety and also recorded his first career rushing attempt, gaining four yards and a first down on a fake punt in the first quarter. He ranked third on the team with seven tackles, including a tackle for loss.

46 - DB JOSHUA KALU 6-0, 203, 2nd Year, Nebraska

- > The Houston, Texas, native was signed by the Titans as an undrafted free agent on May 11, 2018 and has spent time on the practice squad and active roster.
- > In Week 10 of 2019 against Kansas City, Kalu secured the victory by coming off the edge and blocking Harrison Butker's potential game-tying 52-yard field goal as time expired.
- In 2018, made his NFL debut and appeared in five games during his rookie season.
- > Played in 48 games with 37 starts at cornerback and safety over four seasons at Nebraska. Totaled 215 tackles, two sacks, 27 passes defensed, seven interceptions for 78 yards and a score, three forced fumbles and one fumble recovery. His 27 passes defensed rank tied for seventh in Cornhusker history and his 215 career tackles rank fifth all-time among Nebraska defensive backs and among the top 30 overall tacklers in Cornhusker history. 2020 Notes:
- > At Denver (9/14), credited with a forced fumble on the final play of the first half. He also registered a tackle in the contest.
- > Against Jacksonville (9/20), credited with a two-yard kickoff return on one of the key plays of the game. With the Jaguars kicking off with 12 seconds remaining in the second quarter, he got in front of Josh Lambo's attempted squib kick at Tennessee's 49-yard line and moved the ball to the opposite 49. Two plays later, the Titans made a 51-yard field goal as the clock expired
- > Against Chicago (11/8), credited with a team-high three special teams
- > At Baltimore (11/22), collected a career-best four tackles as a reserve at safety.



Week 15: Titans vs. Lions

TITANS SPECIALISTS

| No. | Name | Ht | Wt | Exp | College | | | |
|---------|---------------------|-----|------|-----|--------------------|--|--|--|
| 6 | Kern, Brett | 6-2 | 214 | 13 | Toledo | | | |
| | | | | | | | | |
| KICKERS | | | | | | | | |
| No. | Name | Ht | Wt | Exp | College | | | |
| 3 | Gostkowski, Stephen | 6-1 | 215 | 15 | Memphis | | | |
| | | | | | | | | |
| LON | LONG SNAPPERS | | | | | | | |
| No. | Name | Ht | Wt | Exp | College | | | |
| 17 | Overton Matt | 6-1 | 2/13 | ρ | Western Washington | | | |

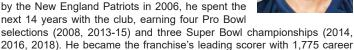
#3 • K STEPHEN GOSTKOWSKI

6-1, 215, 15th Year, Memphis

Click for complete bio

Kicker Stephen Gostkowski (pronounced gost-COW-ski) is in his 15th NFL season and his first campaign with the Titans in 2020. He was signed by the Titans as a free agent on Sept. 3, 2020.

After entering the NFL as a fourth-round pick by the New England Patriots in 2006, he spent the next 14 years with the club, earning four Pro Bowl



points over 204 games. In his first 14 seasons, he made 374 of his 428 field goal attempts. At the end of the 2019 season, his 87.4 percent success rate on field goals

made him the fifth-most accurate kicker in NFL history. Gostkowski also scored 205 points in the postseason for the Patriots to rank second in NFL history in playoff scoring.

One of his finest statistical seasons came in 2017, when he scored 156 points, made 37 of 40 field goal attempts and made a career-long 62yard field goal.

In 2019, he was limited to four games before being placed on injured reserve. He made seven of his eight field goal attempts in his final season in New England.

Gostkowski finished his collegiate career at the University of Memphis ranked 13th in NCAA Division 1-A history with 369 points and ranked 14th with 70 career field goals. He also played baseball at Memphis.

2020 Notes:

- > At Denver (9/14), made his debut in a Titans uniform on Monday Night Football and connected on the game-winning 25-yard field goal with 17 seconds remaining in the fourth quarter. It was his 10th career gamewinning field goal (ninth in the regular season).
- > Against Jacksonville (9/20), made a 51-yard field goal as time expired in the second quarter and the game-winning 49-yard field goal with 1 minute and 36 seconds remaining in the fourth quarter. He added three extra points on four attempts. He hit a game-winning field goal for the second consecutive week, marking the second time in his career he made a game-winner in back-to-back games (Nov. 24-Dec. 1, 2013). His kick to beat the Jaguars was his 11th career game-winning field goal (10th in the regular season). He became the first kicker since Adam Vinatieri with New England in 1999 to make a game-winning field goal in the final two minutes of regulation in each of his team's first two games of a season.
- At Minnesota (9/27), set a career high with six total field goals, including the game-winning field goal from 55 yards with 1 minute and 44 seconds remaining in the fourth quarter. In his 15-year career, he previously made five total field goals on two occasions, most recently against Kansas City on Oct. 14, 2018. In addition to his game-winner, he also connected on field goals of 39 and 31 yards in the first quarter, 30 yards in the second quarter, 51 yards in the third quarter and 54 yards in the fourth quarter. His



55-yard field goal tied for the fourth-longest field goal in franchise history and the second-longest game-winning field goal in team annals behind Rob Bironas' 60-yarder to beat Indianapolis on Dec. 3, 2006. His 54-yarder at Minnesota ranked as the eighth-longest field goal in team annals. He became the second player in franchise history to make at least six field goals in a game. The other is Rob Bironas, who set the team and NFL record with eight field goals at Houston on Oct. 21, 2007. Gostkowski became the first player in franchise history to record game-winning field goals in three consecutive games, as well as the first NFL player since the 1970 merger to kick a game-winning field goal in the final two minutes of regulation in each of his team's first three games of the season. He hit three field goals of at least 50 yards in distance for the first time in his career and was the first NFL player since Baltimore's Justin Tucker on Nov. 27, 2016 (vs. Cincinnati) to accomplish the feat. He extended his streak to a career-best 28 consecutive games with at least one field goal, which tied for the fifth-longest streak in NFL history (Jim Turner, 1970-72; Chip Lohmiller, 1988-90). He tied his career high with 19 total points in the contest. He was named AFC Offensive Player of the Week.

- Named AFC Offensive Player of the Month for September. It was his fifth career AFC Special Teams Player of the Month award.
- Against Buffalo (10/13), made all six extra point attempts.
- Against Houston (10/18), made all four extra point attempts, had a 27yard field goal blocked, and missed from 37 yards.
- Against Pittsburgh (10/25), made one of two field goal attempts, including a successful field goal from 51 yards. He also made all three extra
- > At Cincinnati (11/1), made both extra point attempts and missed a field goal from 53 yards.
- Against Chicago (11/8), made his only field goal attempt from 40 yards and hit all three of his extra point attempts.
- > Against Indianapolis (11/12), made a 50-yard field goal and missed from 44 yards. His 50-yarder in the second quarter gave him six field goals on seven attempts of 50-plus yards in 2020. His previous career high for 50yard field goals in season was five in 2013 with the New England Patriots.
- At Baltimore (11/22), made all three field goal attempts and his only extra point attempt. He connected on a pair of 40-yard field goals and added a 22-yarder. It was his second game of 2020 with at least three field goals.
- > At Indianapolis (11/29), connected on a 49-yard field goal in the third quarter and made all six of his extra point attempts.
- > Against Cleveland (12/6), connected on all three of his extra point attempts
- At Jacksonville (12/13), made a 53-yard field goal as time expired in the first half. He also made all four of his extra point attempts. He improved his season totals to seven successful field goals in eight attempts from 50 yards and beyond. His previous career high for most field goals in a season of 50-plus yards was five in 2013 with the New England Patriots.

Gostkowski's Career Regular Season Statistics:

| Team | GP | FGM | FGA | Pct | Lg | XPM | XPA | <u>Pts</u> |
|-------|--|---|---|--|---|---|---|--|
| NE | 16 | 20 | 26 | 76.9 | 52 | 43 | 44 | 103 |
| NE | 16 | 21 | 24 | 87.5 | 45 | 74 | 74 | 137 |
| NE | 16 | 36 | 40 | 90.0 | 50 | 40 | 40 | 148 |
| NE | 16 | 26 | 31 | 83.9 | 53 | 47 | 47 | 125 |
| NE | 8 | 10 | 13 | 76.9 | 43 | 26 | 26 | 56 |
| NE | 16 | 28 | 33 | 84.8 | 50 | 59 | 59 | 143 |
| NE | 16 | 29 | 35 | 82.9 | 53 | 66 | 66 | 153 |
| NE | 16 | 38 | 41 | 92.7 | 54 | 44 | 44 | 158 |
| NE | 16 | 35 | 37 | 94.6 | 53 | 51 | 51 | 156 |
| NE | 16 | 33 | 36 | 91.7 | 57 | 52 | 52 | 151 |
| NE | 16 | 27 | 32 | 84.4 | 53 | 46 | 49 | 127 |
| NE | 16 | 37 | 40 | 92.5 | 62 | 45 | 47 | 156 |
| NE | 16 | 27 | 32 | 84.4 | 52 | 49 | 50 | 130 |
| NE | 4 | 7 | 8 | 87.5 | 41 | 11 | 15 | 32 |
| Ten | 13 | 17 | 25 | 68.0 | 55 | 39 | 41 | 90 |
| otals | 217 | 391 | 453 | 86.3 | 62 | 692 | 705 | 1,865 |
| | NE N | NE 16 NE 17 NE 18 | NE 16 20 NE 16 21 NE 16 36 NE 16 26 NE 8 10 NE 16 28 NE 16 38 NE 16 35 NE 16 33 NE 16 27 NE 16 27 NE 16 27 NE 4 7 Ten 13 17 | NE 16 20 26 NE 16 21 24 NE 16 36 40 NE 16 26 31 NE 8 10 13 NE 16 28 33 NE 16 29 35 NE 16 38 41 NE 16 35 37 NE 16 33 36 NE 16 27 32 NE 16 37 40 NE 16 27 32 NE 4 7 8 Ten 13 17 25 | NE 16 20 26 76.9 NE 16 21 24 87.5 NE 16 36 40 90.0 NE 16 26 31 83.9 NE 8 10 13 76.9 NE 16 28 33 84.8 NE 16 29 35 82.9 NE 16 38 41 92.7 NE 16 35 37 94.6 NE 16 33 36 91.7 NE 16 27 32 84.4 NE 16 37 40 92.5 NE 16 27 32 84.4 NE 4 7 8 87.5 Ten 13 17 25 68.0 | NE 16 20 26 76.9 52 NE 16 21 24 87.5 45 NE 16 36 40 90.0 50 NE 16 26 31 83.9 53 NE 8 10 13 76.9 43 NE 16 28 33 84.8 50 NE 16 29 35 82.9 53 NE 16 38 41 92.7 54 NE 16 35 37 94.6 53 NE 16 33 36 91.7 57 NE 16 27 32 84.4 53 NE 16 37 40 92.5 62 NE 16 27 32 84.4 52 NE 4 7 8 87.5 41 Ten 13 17 | NE 16 20 26 76.9 52 43 NE 16 21 24 87.5 45 74 NE 16 36 40 90.0 50 40 NE 16 26 31 83.9 53 47 NE 8 10 13 76.9 43 26 NE 16 28 33 84.8 50 59 NE 16 29 35 82.9 53 66 NE 16 38 41 92.7 54 44 NE 16 35 37 94.6 53 51 NE 16 33 36 91.7 57 52 NE 16 27 32 84.4 53 46 NE 16 37 40 92.5 62 45 NE 16 27 32 84.4 | NE 16 20 26 76.9 52 43 44 NE 16 21 24 87.5 45 74 74 NE 16 36 40 90.0 50 40 40 NE 16 26 31 83.9 53 47 47 NE 8 10 13 76.9 43 26 26 NE 16 28 33 84.8 50 59 59 NE 16 29 35 82.9 53 66 66 NE 16 38 41 92.7 54 44 44 NE 16 35 37 94.6 53 51 51 NE 16 33 36 91.7 57 52 52 NE 16 27 32 84.4 53 46 49 NE 16 |

| | _ | | |
|--------------|--------|--------------|-------------|
| oetkoweki'e | Caroor | Postseason | Statistics: |
| IUSINUWSNI S | Career | r usiseasuii | Statistics. |

Week 15: Titans vs. Lions

| Year | Team | GP | FGM | FGA | Pct | Lg | XPM | XPA | Pts Pts |
|-------|-----------|------|-----|-----|----------|--------|-----|-----|---------|
| 2006 | NE | 3 | 8 | 8 | 100.0 | 50 | 9 | 9 | 33 |
| 2007 | NE | 3 | 1 | 2 | 50.0 | 35 | 9 | 9 | 12 |
| 2009 | NE | 1 | 0 | 1 | 0.0 | 0 | 2 | 2 | 2 |
| 2011 | NE | 3 | 5 | 5 | 100.0 | 35 | 10 | 10 | 25 |
| 2012 | NE | 2 | 4 | 4 | 100.0 | 38 | 6 | 6 | 18 |
| 2013 | NE | 2 | 1 | 1 | 100.0 | 47 | 6 | 6 | 9 |
| 2014 | NE | 3 | 1 | 1 | 100.0 | 21 | 15 | 15 | 18 |
| 2015 | NE | 2 | 4 | 4 | 100.0 | 46 | 3 | 4 | 15 |
| 2016 | NE | 3 | 7 | 7 | 100.0 | 47 | 7 | 9 | 28 |
| 2017 | NE | 3 | 3 | 5 | 60.0 | 45 | 11 | 12 | 20 |
| 2018 | NE | 3 | 5 | 6 | 83.3 | 47 | 10 | 10 | 25 |
| 2019 | NE | | | Ir | njured R | eserve | | | |
| Plavo | ff Totals | s 28 | 39 | 44 | 88.6 | 50 | 88 | 92 | 205 |

Gostkowski's Regular Season Single-Game Highs:

Field Goals Made - 6 at Minnesota (9/27/20)

Field Goal Attempts - 6 (Twice, last at Minnesota, 9/27/20)

Longest Field Goal - 62 at Oakland (11/19/17)

PATs Made - 8 (Three times, last vs. Indianapolis, 11/18/12)

PATs Attempted - 8 (Three times, last vs. Indianapolis, 11/18/12)

Points - 19 (Three times, last at Minnesota, 9/27/20)

Gostkowski's Playoff Single-Game Highs:

Field Goals Made - 3 (Four times, last vs. Pittsburgh, 1/22/17)

Field Goals Attempts - 3 (Six times, last vs. L.A. Rams in Super Bowl, 2/3/19)

Longest Field Goal - 50 at San Diego (1/14/07)

PATs Made - 6 (Twice, last vs. Indianapolis, 1/18/15)

PATs Attempted - 6 (Twice, last vs. Indianapolis, 1/18/15)

Points - 13 vs. N.Y. Jets (1/07/07)

NFL ALL-TIME LEADERS

During his career, Stephen Gostkowski has made 86.3 percent of his field goal attempts, a rate that is tied for 10th in NFL history.

Most accurate field goal kickers in NFL history (min. 50 attempts):

| Play | yer | FG Made | FG Att | Pct |
|------|--------------------|---------|--------|------|
| 1. | Justin Tucker | 286 | 315 | 90.8 |
| 2. | Harrison Butker | 119 | 132 | 90.2 |
| 3. | Younghoe Koo | 59 | 66 | 89.4 |
| 4. | Josh Lambo | 128 | 144 | 88.9 |
| 5. | Chris Boswell | 145 | 165 | 87.9 |
| 6. | Robbie Gould | 398 | 458 | 86.9 |
| 7. | Jason Sanders | 71 | 82 | 86.6 |
| 8. | Mike Vanderjagt | 230 | 266 | 86.5 |
| 9. | Kai Forbath | 133 | 154 | 86.4 |
| 10. | Wil Lutz | 139 | 161 | 86.3 |
| | Stephen Gostkowski | 391 | 453 | 86.3 |

Stephen Gostkowski ranks 11th in NFL history in career scoring. He is the only active kicker in the NFL's top 15 all-time leading scorers.

Most points in NFL history:

| Play | er | Career Points |
|------|----------------------|---------------|
| 1. | Adam Vinatieri | 2,673 |
| 2. | Morten Andersen | 2,544 |
| 3. | Gary Anderson | 2,434 |
| 4. | Jason Hanson | 2,150 |
| 5. | John Carney | 2,062 |
| 6. | Matt Stover | 2,004 |
| 7. | George Blanda | 2,000 |
| 8. | Jason Elam | 1,983 |
| 9. | John Kasay | 1,970 |
| 10. | Sebastian Janikowski | 1,913 |
| 11. | Stephen Gostkowski | 1,865 |





Additionally, Gostkowski is in the top 15 in NFL history in career field goals. He is second among active players behind Robbie Gould.

Most field goals in NFL history:

| Play | /er | Career Field Goals |
|------|---------------------|--------------------|
| 1. | Adam Vinatieri | 599 |
| 2. | Morten Andersen | 565 |
| 3. | Gary Anderson | 538 |
| 4. | Jason Hanson | 495 |
| 5. | John Carney | 476 |
| 6. | Matt Stover | 471 |
| 7. | John Kasay | 461 |
| 8. | Phil Dawson | 441 |
| 9. | Sebastian Janikowsk | i 436 |
| | Jason Elam | 436 |
| 11. | Robbie Gould | 398 |
| 12. | Matt Bryant | 397 |
| 13. | Stephen Gostkowsk | d 391 |

GOSTKOWSKI'S GAME-WINNING FIELD GOALS

A game-winning field goal is defined as one that was the final score of the game and gave the kicker's team the lead at any time in the fourth quarter or overtime.

| | | | FG | Time | | Final |
|----------|------|-------|----------|-------|---------|-------|
| Date | Team | Opp | Distance | Left | Quarter | Score |
| 9/27/20 | Ten | @ Min | 55 | 1:44 | 4th | 31-30 |
| 9/20/20 | Ten | Jax | 49 | 1:36 | 4th | 33-30 |
| 9/14/20 | Ten | @ Den | 25 | 0:17 | 4th | 16-14 |
| 10/14/18 | NE | KC | 28 | 0:03 | 4th | 43-40 |
| 9/11/16 | NE | @ Ari | 32 | 3:44 | 4th | 23-21 |
| 11/15/15 | NE | @ NYG | 54 | 0:01 | 4th | 27-26 |
| 12/1/13 | NE | @ Hou | 53 | 3:12 | 4th | 34-31 |
| 11/24/13 | NE | Den | 31 | 1:56 | ОТ | 34-31 |
| 9/8/13 | NE | @ Buf | 35 | 0:05 | 4th | 23-21 |
| 10/21/12 | NE | NYJ | 48 | 11:02 | ОТ | 29-26 |
| 10/17/10 | NE | Bal | 35 | 1:56 | ОТ | 23-20 |
| 1/14/07* | NE | @ SD | 31 | 1:10 | 4th | 24-21 |

* Playoffs

#6 • P BRETT KERN

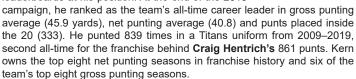
6-2, 214, 13th Year, Toledo

Click for complete bio

Week 15: Titans vs. Lions

Punter Brett Kern is in his 13th NFL season and his 11th full campaign with the Titans in 2019. He was claimed off waivers by the Titans during the

During his time in Tennessee, Kern has placed his name at the top of most of the franchise's leaderboards at his position. At the end of the 2019



In 2019, Kern was named to the Pro Bowl for the third consecutive season, and he earned first-team Associated Press All-Pro honors for the first time in his career. His 37 punts inside the 20 led the NFL, and his 43.1yard net average ranked second in team history.

At the end of the 2019 campaign, Kern's 170 consecutive games played (regular season) ranked second in team history behind only Bruce Matthews (232). Kern's 170 career games ranked sixth in franchise annals and were the most in the organization's "Titans era" (1999-2019).

In 2018, his 47.1-yard gross average ranked fifth in team history, and his 41.7-yard net average ranked second in team annals. He set a franchise record and recorded a career high with 39 of his 74 punts inside the 20-yard line. He finished the season with a career-long streak of 16 consecutive punts placed inside the 20, including every punt in the final three games of the season.

In 2017, Kern had arguably one of the best seasons by a punter in NFL history and was named to his first career Pro Bowl in addition to earning second-team Associated Press All-Pro honors. He punted 75 times for 3,728 vards with 28 punts placed inside the 20-vard line. His 44.6-vard net average broke his own team record and finished second in NFL history behind only Johnny Hekker's 46.0-yard net average in 2016. Kern's 49.7-yard gross average also broke his team mark and finished eighth in NFL history.

In 2015, Kern continued his annual assault on the team's all-time punting records and accomplished a first-of-its-kind NFL feat, becoming the first punter in league history to record 80 or more punts, a net average of 40 yards, and one or zero touchbacks in a single season. His season totals included 88 punts (tied for fifth place in franchise history), a 47.4-yard gross average (second in franchise history), a 40.3 net average (third in franchise history), a career-high 34 punts inside the 20 (third in franchise history) and only one touchback (career low).

In 2014, Kern launched a career-high 88 total punts for a gross average of 46.8 yards and a net average of 40.8 yards, which broke his own single-season team record (40.4-yard net average in 2012).

Kern produced one of the best punting seasons in team history in 2012. He set then-franchise records with a gross punting average of 47.6 yards and a net punting average of 40.4 yards (he later broke both marks).

Kern was claimed by the Titans off waivers from the Denver Broncos on Oct. 27, 2009. He spent the entire 2008 season and the first six games of 2009 campaign in Denver, totaling 73 punts and a 46.5-yard average in 22 games with the Broncos.

In 2008, Kern ranked fifth in the league with a 46.7-yard punting average that marked the third-best season total by a Bronco in club history. At the time, his punting average was the best in NFL history by a rookie. He was named to the All-Rookie team by Pro Football Weekly/PFWA and The Sporting News.

The Grand Island, N.Y., native was originally signed by the Broncos as a rookie free agent on April 28, 2008, following four seasons at the University of Toledo.

2020 Notes:

At Denver (9/14), punted four times for a 51.0-yard gross average and a 47.0-yard net average with two punts inside the 20, including a long punt of 66 yards to help pin the Broncos inside their 10-yard line in the second quarter. He became the seventh player in franchise history to play in 12 seasons with the organization, joining Bruce Matthews (1983-2001), Elvin Bethea (1968-1983), Brad Hopkins (1993-2005), Gregg Bingham (1973-1983), Mike Munchak (1982-1993) and Craig Hentrich (1998-2009). Kern became the first to accomplish the feat exclusively in the "Titans era"



(1999-present).

- > Against Jacksonville (9/20), averaged 40.7 yards on three punts with all three punts placed inside the 20. He pinned the Jaguars on their own six-yard line with a 34-yard punt in the second quarter.
- At Minnesota (9/27), averaged 47.7 yards on three punts (41.0 net) with one punt inside the 20. He tied Gregg Bingham (1973-84) for fifth place on the franchise games played list with his 173rd game.
- ➤ Against Buffalo (10/13), passed Gregg Bingham (173 games) for fifth place on the franchise's career games played list by playing in his 174th game with the Titans. He averaged 42.7 yards (43.0 net) on three punts with all three punts placed inside the 20. He helped pin the Bills on their own nine-yard line with a 55-yard punt in the first quarter, and he pinned the Bills on their own three-yard line with a 41-yard punt in the third quarter.
- > Against Houston (10/18), recorded only one punt (54 yards) in a game for only the sixth time in his career and for the first time since Nov. 5, 2018 at Dallas.
- ➤ Against Pittsburgh (10/25), established a new franchise record and a career high with a gross punting average of 60.5 yards (minimum requirement of four punts). His four punts went, in order, for 63 yards, 59 yards, 61 yards and 59 yards. He eclipsed the old franchise record of 59.2 yards set by Greg Montgomery against Buffalo on Dec. 27, 1992. Kern's net average against Pittsburgh was 39.8 yards with one punt inside the 20. His 60.5-yard gross average ranked third in the NFL since 1970, trailing only Andy Lee's 63.0-yard average for Carolina at Denver on Sept. 8, 2016 and Kansas City's Tommy Townsend against New England on Oct. 5, 2020.
- > At Cincinnati (11/1), averaged 36.0 yards (26.0 net) on two punts with one punt inside the 20. He tied Craig Hentrich for fourth place on the franchise's all-time games played list with his 177th game, trailing only Bruce Matthews (296), Elvin Bethea (210) and Brad Hopkins (194).
- ➤ Placed on injured reserve (wrist) on Nov. 7.
- ➤ Against Chicago (11/8), did not appear in a game for the first time in his career after he was placed on injured reserve the day before the contest. His consecutive games played streak ended at 199 games, including his career with the Titans and Denver Broncos. Prior to the game, he owned the fourth-longest active consecutive games played streak in the NFL behind only Philip Rivers (232), Sam Koch (231) and Mason Crosby (216). His streak with the Titans ended at 177 consecutive games played. It finished as the second-longest streak in franchise history behind Bruce Matthews' 232 consecutive games from 1987 to 2001.
- > Activated from injured reserve on Nov. 28.
- ➤ At Indianapolis (11/29), appeared in his 200th NFL regular season game and his 178th game with the Titans. In doing so, he passed Craig Hentrich (177 games with the Titans) for fourth place on the franchise's all-time games played list. He trails only Bruce Matthews (296), Elvin Bethea (210) and Brad Hopkins (194). Additionally, he passed Hentrich (861 punts) for the most punts in franchise history, finishing the contest with 863 punts in a Titans uniform. He averaged 40.0 gross yards (40.0 net) with all four of his punts placed inside the 20 against the Colts.
- > Against Cleveland (12/6), totaled three punts for a 46.0-yard gross average and a 45.7-yard net average.
- > At Jacksonville (12/13), averaged 41.3 yards (41.3 net) on four punts with all four punts placed inside the 20.

Kern's Career Regular Season Statistics:

| Year | Team | GP | No | Blk | Yds | Avg | Lg | TB | In20 | Net |
|--------|---------|-----|-----|-----|--------|------|----|----|------|------|
| 2008 | Den | 16 | 46 | 0 | 2,150 | 46.7 | 64 | 4 | 13 | 37.8 |
| 2009 | Den/Ten | 16 | 64 | 0 | 2,910 | 45.5 | 67 | 10 | 27 | 38.5 |
| 2010 | Ten | 16 | 77 | 0 | 3,302 | 42.9 | 68 | 4 | 24 | 39.1 |
| 2011 | Ten | 16 | 86 | 0 | 3,747 | 43.6 | 64 | 7 | 31 | 39.4 |
| 2012 | Ten | 16 | 81 | 2 | 3,855 | 47.6 | 71 | 5 | 30 | 40.4 |
| 2013 | Ten | 16 | 78 | 1 | 3,386 | 43.4 | 63 | 2 | 32 | 39.7 |
| 2014 | Ten | 16 | 88 | 1 | 4,118 | 46.8 | 79 | 7 | 28 | 40.8 |
| 2015 | Ten | 16 | 88 | 0 | 4,175 | 47.4 | 61 | 1 | 34 | 40.3 |
| 2016 | Ten | 16 | 77 | 0 | 3,402 | 44.2 | 71 | 4 | 32 | 38.6 |
| 2017 | Ten | 16 | 75 | 0 | 3,728 | 49.7 | 74 | 5 | 28 | 44.6 |
| 2018 | Ten | 16 | 74 | 1 | 3,483 | 47.1 | 62 | 3 | 39 | 41.7 |
| 2019 | Ten | 16 | 78 | 0 | 3,672 | 47.1 | 70 | 2 | 37 | 43.1 |
| 2020 | Ten | 10 | 31 | 0 | 1,428 | 46.1 | 66 | 2 | 19 | 41.6 |
| Totals | | 202 | 943 | 5 | 43,356 | 46.0 | 79 | 56 | 374 | 40.5 |

Kern's Career Postseason Statistics:

| Year | Team | GP | No | Blk | Yds | Avg | Lg | TB | In20 | Net |
|--------|------|----|----|-----|-------|------|----|----|------|------|
| 2017 | Ten | 2 | 10 | 0 | 447 | 44.7 | 62 | 0 | 4 | 41.2 |
| 2019 | Ten | 3 | 15 | 0 | 729 | 48.6 | 63 | 4 | 6 | 41.3 |
| Totals | | 5 | 25 | 0 | 1,176 | 47.0 | 63 | 4 | 10 | 41.2 |

Kern's Regular Season Single-Game Highs:

Punts - 10 (Twice, last at Miami, 10/8/17)

Gross Avg. - 60.5 vs. Pittsburgh (10/25/20)

Net Avg. - 50.2 at Miami (10/8/17)

Long Punt - 79 vs. Indianapolis (12/28/14)

In20 - 8 at Denver (10/14/19)

Week 15: Titans vs. Lions

Kern's Playoff Single-Game Highs:

Punts - 6 (Twice, last at Baltimore, 1/11/20)

Gross Avg. - 52.5 at Baltimore (1/11/20)

Net Avg. - 44.0 (three punts) at Kansas City (1/19/20)

Long Punt - 63 at Baltimore (1/11/20) **In20** - 4 at New England (1/4/20)

FRANCHISE CAREER PUNTING LEADERS

On Nov. 30, 2020, **Brett Kern** passed **Craig Hentrich** (861 punts with the Titans) for first place on the franchise's all-time punting list. Kern also is the all-time career leader in Titans/Oilers history in both gross punting average and net punting average.

Most career punts, franchise history:

| Pla | yer | Years | Punts | |
|-----|----------------|-----------|-------|--|
| 1. | Brett Kern | 2009-2020 | 870 | |
| 2. | Craig Hentrich | 1998-2009 | 861 | |
| 3. | Jim Norton | 1960-1968 | 522 | |

Highest career gross punting average, franchise history (minimum 250 punts):

| Pla | yer | Years | Gross Avg. | |
|-----|-----------------|-----------|------------|--|
| 1. | Brett Kern | 2009-2020 | 45.9 | |
| 2. | Greg Montgomery | 1988-1993 | 43.6 | |
| 3. | Craig Hentrich | 1998-2009 | 42.9 | |
| 4. | Jim Norton | 1960-1968 | 42.1 | |
| 5. | Cliff Parsley | 1977-1982 | 39.8 | |
| 6. | Dan Pastorini | 1971-1979 | 39.7 | |

Highest career <u>net</u> punting average, franchise history (since 1976, minimum 250 punts):

| Play | yer | Years | Net Avg. |
|------|-----------------|-----------|----------|
| 1. | Brett Kern | 2009-2020 | 40.8 |
| 2. | Craig Hentrich | 1998-2009 | 37.2 |
| 3. | Greg Montgomery | 1988-1993 | 36.6 |
| 4. | Cliff Parsley | 1977-1982 | 32.3 |



2019 NFL PUNTING LEADERS

Titans punter Brett Kern ranks near the top of the NFL in gross punting average and net punting average in 2019.

He also is at the top of the NFL in total punts placed inside the 20.

Highest gross punting average in 2019:

| Player | | Team | Gross Average |
|--------|------------------|----------------------|---------------|
| 1. | Tress Way | Washington Redskins | 49.6 |
| 2. | Andy Lee | Arizona Cardinals | 47.8 |
| 3. | Johnny Hekker | Los Angeles Rams | 47.4 |
| 4. | Brett Kern | Tennessee Titans | 47.1 |
| 5. | Ty Long | Los Angeles Chargers | 47.0 |
| 6. | Logan Cooke | Jacksonville Jaguars | 46.8 |
| 7. | Bryan Anger | Houston Texans | 46.5 |
| 8. | Cameron Johnston | Philadelphia Eagles | 46.4 |
| 9. | Jamie Gillan | Cleveland Browns | 46.2 |
| | Thomas Morstead | New Orleans Saints | 46.2 |

Highest net punting average in 2019:

| Player | | Team | Net Average |
|--------|------------------|----------------------|-------------|
| 1. | Logan Cooke | Jacksonville Jaguars | 44.5 |
| | Bryan Anger | Houston Texans | 44.5 |
| 3. | Tress Way | Washington Redskins | 44.1 |
| 4. | Brett Kern | Tennessee Titans | 43.1 |
| | Thomas Morstead | New Orleans Saints | 43.1 |
| 6. | Britton Colquitt | Minnesota Vikings | 42.6 |
| 7. | Johnny Hekker | Los Angeles Rams | 42.4 |
| 8. | Cameron Johnston | Philadelphia Eagles | 42.3 |
| | Riley Dixon | New York Giants | 42.3 |
| 10. | Kevin Huber | Cincinnati Bengals | 42.1 |

Most punts placed inside the 20 in 2019:

| Player | | Team | Inside the 20 |
|--------|-----------------|----------------------|---------------|
| 1. | Brett Kern | Tennessee Titans | 37 |
| 2. | Jake Bailey | New England Patriots | 36 |
| 3. | Michael Dickson | Seattle Seahawks | 34 |
| | Corey Bojorquez | Buffalo Bills | 34 |
| 5. | A.J. Cole | Oakland Raiders | 33 |
| 6. | Sam Martin | Detroit Lions | 31 |
| 7. | Kevin Huber | Cincinnati Bengals | 30 |
| | Tress Way | Washington Redskins | 30 |
| 9. | Colby Wadman | Denver Broncos | 29 |
| | Thomas Morstead | New Orleans Saints | 29 |
| | J.K. Scott | Green Bay Packers | 29 |
| | Riley Dixon | New York Giants | 29 |

PERCENT INSIDE THE 20

Titans punter Brett Kern set a franchise record with 39 punts placed inside the opponent's 20-yard line in 2018. He ranked second in the NFL in the category, but he led the NFL for the highest percentage of his punts placed inside the 20 at 52.7 percent (39 of 74).

Kern finished the season with a career-long streak of 16 consecutive punts placed inside the 20, including every punt in the final three games of the season.

His 52.7 percent of punts placed inside the 20 was the highest percentage for the franchise from 1991-2018.

Highest percentage of punts placed inside the 20 in 2018:

| Player | | Team | Punt | In20 | Pct In20 | |
|--------|-----------------|-------------|------|------|----------|--|
| 1. | Brett Kern | Tennessee | 74 | 39 | 52.7 | |
| 2. | Tress Way | Washington | 79 | 41 | 51.9 | |
| 3. | Corey Bojorquez | Buffalo | 45 | 22 | 48.9 | |
| 4. | Johnny Hekker | L.A. Rams | 43 | 21 | 48.8 | |
| 5. | Trevor Daniel | Houston | 74 | 36 | 48.6 | |
| 6. | Dustin Colquitt | Kansas City | 45 | 21 | 46.7 | |
| 7. | Pat O'Donnell | Chicago | 62 | 28 | 45.2 | |
| 8. | Sam Koch | Baltimore | 60 | 27 | 45.0 | |
| 9. | Jordan Berry | Pittsburgh | 63 | 28 | 44.4 | |
| 10. | Sam Martin | Detroit | 74 | 32 | 43.2 | |

NET AVERAGE IN A SEASON, TEAM HISTORY

Titans punter Brett Kern owns the top eight net punting seasons in franchise history and nine of the team's top 11 net punting seasons.

In 2017, he shattered his own franchise record (40.76 net average in 2014) by averaging 44.56 net yards on 75 punts.

He initially set the club mark for the first time in 2011 with a 39.37-yard net average, eclipsing Craig Hentrich's 1998 net average of 39.22 yards.

Highest single-season net punting average, franchise history:

| Play | /er | Year | Net Average |
|------|-----------------|------|-------------|
| 1. | Brett Kern | 2017 | 44.56 |
| 2. | Brett Kern | 2019 | 43.12 |
| 3. | Brett Kern | 2018 | 41.69 |
| 4. | Brett Kern | 2014 | 40.76 |
| 5. | Brett Kern | 2012 | 40.36 |
| 6. | Brett Kern | 2015 | 40.34 |
| 7. | Brett Kern | 2013 | 39.70 |
| 8. | Brett Kern | 2011 | 39.37 |
| 9. | Craig Hentrich | 1998 | 39.22 |
| 10. | Greg Montgomery | 1993 | 39.13 |
| 11. | Brett Kern | 2010 | 39.06 |

SINGLE-SEASON NET AVG. NFL HISTOR

Brett Kern led the NFL with a 44.6-yard net punting average in 2017. His average ranked second in NFL history. The only better single-season net punting average in NFL history was Rams punter Johnny Hekker's 46.0-yard net average in 2016.

Highest single-season net punting average, NFL history (through 2018):

| Play | er | Year | Team | Net Average |
|------|---------------|------|------|-------------|
| 1. | Johnny Hekker | 2016 | LAR | 46.0 |
| 2. | Brett Kern | 2017 | Ten | 44.6 |
| 3. | Johnny Hekker | 2017 | LAR | 44.3 |
| 4. | Johnny Hekker | 2013 | StL | 44.2 |
| | Sam Martin | 2016 | Det | 44.2 |
| 6. | Andy Lee | 2011 | SF | 44.0 |
| 7. | Shane Lechler | 2009 | Oak | 43.9 |
| 8. | Johnny Hekker | 2015 | StL | 43.7 |
| 9. | Sam Koch | 2014 | Bal | 43.3 |
| 10. | (two tied) | | | 43.2 |

SINGLE-SEASON GROSS AVG, TEAM HISTORY

Brett Kern's 2017 gross punting average (49.71) broke his own franchise record. He initially set the franchise mark in 2012 by surpassing Craig Hentrich's 47.22-yard gross average from 1998.

Highest single-season gross punting average, franchise history:

| Play | /er | Year | Gross Average |
|------|-----------------|------|----------------------|
| 1. | Brett Kern | 2017 | 49.71 |
| 2. | Brett Kern | 2012 | 47.59 |
| 3. | Brett Kern | 2015 | 47.44 |
| 4. | Craig Hentrich | 1998 | 47.22 |
| 5. | Brett Kern | 2019 | 47.08 |
| 6. | Brett Kern | 2018 | 47.07 |
| 7. | Greg Montgomery | 1992 | 46.92 |
| 8. | Brett Kern | 2014 | 46.80 |
| 9. | Greg Montgomery | 1993 | 45.59 |
| 10. | Reggie Roby | 1996 | 44.37 |

SINGLE-SEASON GROSS AVG, NFL HISTORY

Titans punter **Brett Kern** led the NFL with a 49.7-yard gross punting average in 2017. His average ranked eighth in NFL history and was the highest of any player since 2012.

Highest single-season gross punting average, NFL history (through 2018):

| Play | /er | Year | Team | Gross Average |
|------|-----------------|------|------|---------------|
| 1. | Sammy Baugh | 1940 | Was | 51.4 |
| 2. | Shane Lechler | 2009 | Oak | 51.1 |
| 3. | Andy Lee | 2011 | SF | 50.9 |
| 4. | Shane Lechler | 2011 | Oak | 50.8 |
| 5. | Brandon Fields | 2012 | Mia | 50.2 |
| 6. | Thomas Morstead | 2012 | NO | 50.1 |
| 7. | Donnie Jones | 2008 | StL | 50.0 |
| 8. | Brett Kern | 2017 | Ten | 49.7 |
| 9. | Pat McAfee | 2016 | Ind | 49.3 |
| 10. | Shane Lechler | 2007 | Oak | 49.1 |
| | | | | |

SINGLE-GAME GROSS AVERAGE, TEAM HISTORY

On Oct. 25, 2020 against Pittsburgh, **Brett Kern** set a new franchise record and a career high with a gross punting average of 60.5 yards (minimum requirement of four punts).

Kern has recorded seven of the franchise's top 11 single-game gross punting averages (minimum four punts).

Highest single-game gross punting average, since 1976 (min. 4 punts):

| | | | | | Gross |
|------|------------------------|----------|--------------|-------|-------|
| Play | /er | Date | Орр | Punts | Avg |
| 1. | Brett Kern | 10/25/20 | Pittsburgh | 4 | 60.5 |
| 2. | Greg Montgomery | 12/27/92 | Buffalo | 5 | 59.2 |
| 3. | Greg Montgomery | 09/19/93 | San Diego | 5 | 57.6 |
| 4. | Craig Hentrich | 11/04/01 | Jacksonville | 4 | 57.5 |
| 5. | Brett Kern | 09/24/17 | Seattle | 6 | 56.8 |
| 6. | Brett Kern | 11/12/17 | Cincinnati | 6 | 56.5 |
| 7. | Craig Hentrich | 11/15/98 | Pittsburgh | 4 | 55.3 |
| 8. | Brett Kern | 10/08/17 | Miami | 10 | 54.9 |
| 9. | Brett Kern | 12/28/14 | Indianapolis | 7 | 54.7 |
| 10. | Brett Kern | 12/20/15 | New England | 5 | 54.4 |
| 11. | Brett Kern | 01/03/10 | Seattle | 4 | 53.5 |

SINGLE-GAME NET AVERAGE, TEAM HISTORY

On Oct. 8, 2017 at Miami, **Brett Kern** punted 10 times for 549 yards with no blocks and no touchbacks, averaging 54.9 yards per attempt. The Dolphins returned seven of the punts for 47 total yards. Kern's net punting average of 50.2 set a career high and set the franchise's singlegame record, topping **Greg Montgomery's** previous mark of a 49.8-yard net average against the San Diego Chargers on Sept. 19, 1993 (statistic tracked since 1976).

In doing so, Kern became the first NFL player to punt at least 10 times and finish a game with a net punting average of at least 50 vards.

Kern has recorded nine of the franchise's top 12 net punting performances.

Highest single-game net punting average, since 1976 (min. 4 punts):

| | | | | | Gross | | | Net |
|------|------------------------|----------|-----|------|-------|----|------|------|
| Play | /er | Date | Opp | Punt | Avg | TB | In20 | Avg |
| 1. | Brett Kern | 10/8/17 | Mia | 10 | 54.9 | 0 | 4 | 50.2 |
| 2. | Brett Kern | 11/10/19 | KC | 4 | 51.0 | 0 | 2 | 49.8 |
| 3. | Greg Montgomery | 9/19/93 | SD | 5 | 57.6 | 1 | 0 | 49.8 |
| 4. | Greg Montgomery | 12/27/92 | Buf | 5 | 59.2 | 1 | 2 | 49.4 |
| 5. | Brett Kern | 10/6/19 | Buf | 6 | 49.7 | 0 | 1 | 49.3 |
| 6. | Brett Kern | 11/25/12 | Jax | 4 | 50.3 | 0 | 1 | 49.0 |
| 7. | Brett Kern | 11/9/14 | Bal | 8 | 51.8 | 0 | 0 | 48.8 |
| 8. | Brett Kern | 10/26/14 | Hou | 6 | 51.7 | 0 | 2 | 48.7 |
| 9. | Brett Kern | 9/16/12 | SD | 7 | 51.6 | 1 | 3 | 48.6 |
| 10. | Craig Hentrich | 11/4/01 | Jac | 4 | 57.5 | 0 | 2 | 48.5 |
| 11. | Brett Kern | 10/1/17 | Hou | 5 | 49.2 | 0 | 1 | 48.4 |
| 12. | Brett Kern | 9/24/17 | Sea | 6 | 56.8 | 1 | 2 | 48.2 |

2017 NFL PUNTING LEADERS

Titans punter **Brett Kern** finished in first place on the 2017 NFL leaderboard in gross punting average and net punting average.

Highest gross punting average in 2017:

| Play | /er | Team | Gross Average |
|------|------------------|-------------|---------------|
| 1. | Brett Kern | Tennessee | 49.7 |
| 2. | Shane Lechler | Houston | 49.0 |
| 3. | Drew Kaser | LA Chargers | 48.1 |
| 4. | Johnny Hekker | LA Rams | 47.9 |
| 5. | Britton Colquitt | Cleveland | 47.6 |
| 6. | Marquette King | Oakland | 47.4 |
| 7. | Andy Lee | Arizona | 47.3 |
| 8. | Thomas Morstead | New Orleans | 47.0 |
| | Pat O'Donnell | Chicago | 47.0 |
| 10. | Kevin Huber | Cincinnati | 46.6 |

Highest net punting average in 2017:

| er | Team | Net Average |
|-------------------|---|---|
| Brett Kern | Tennessee | 44.6 |
| Johnny Hekker | LA Rams | 44.3 |
| Marquette King | Oakland | 42.7 |
| Rigoberto Sanchez | Indianapolis | 42.6 |
| Michael Palardy | Carolina | 42.4 |
| Thomas Morstead | New Orleans | 42.2 |
| Justin Vogel | Green Bay | 41.6 |
| Chris Jones | Dallas | 41.4 |
| Drew Kaser | LA Chargers | 41.3 |
| Shane Lechler | Houston | 41.3 |
| | Brett Kern Johnny Hekker Marquette King Rigoberto Sanchez Michael Palardy Thomas Morstead Justin Vogel Chris Jones Drew Kaser | Brett Kern Johnny Hekker LA Rams Marquette King Rigoberto Sanchez Michael Palardy Thomas Morstead Justin Vogel Chris Jones Drew Kaser Tennessee LA Rams Oakland Indianapolis Carolina New Orleans Green Bay Dallas LA Chargers |

MOST CONSECUTIVE GAMES, TEAM HISTORY

Punter **Brett Kern** played in 177 consecutive games for the Titans before the streak came to an end against the Chicago Bears on Nov. 8, 2020. His streak ranks second in franchise history, behind only Hall of Fame offensive lineman **Bruce Matthews** (232).

Most consecutive games played in franchise history (regular season):

| Play | /er | Position | Years | Consec. Games |
|------|----------------|----------|-----------|---------------|
| 1. | Bruce Matthews | OL | 1987-2001 | 232 |
| 2. | Brett Kern | Р | 2009-2020 | 177 |
| 3. | Robert Brazile | LB | 1975-1984 | 147 |
| 4. | Craig Hentrich | Р | 1998-2007 | 146 |
| 5. | Rob Bironas | K | 2005-2013 | 144 |
| 6. | Beau Brinkley | LS | 2012-2020 | 135 |
| | Keith Bulluck | LB | 2000-2009 | 135 |
| | Elvin Bethea | DE | 1968-1977 | 135 |
| 9. | Gregg Bingham | LB | 1973-1981 | 134 |
| 10. | Eddie George | RB | 1996-2003 | 128 |

MORE TITANS SPECIALISTS

47 - LS MATT OVERTON

6-1, 243, 8th Year, Western Washington

- > Joined the Titans practice squad on Oct. 12, 2020 and signed to the 53-man roster on Nov. 28, 2020.
- ➤ Joined the Titans with seven years and 100 games of NFL experience with the Indianapolis Colts (2012-16) and Jacksonville Jaguars (2017-18).
- > Following the 2013 season, he was selected as the long snapper for the AFC's Pro Bowl team.
- ➤ A native of Tracy, Calif., he entered the NFL as an undrafted college free agent with the Seattle Seahawks in 2007 following his collegiate career at Western Washington.

2020 Notes:

- ➤ Elevated from the practice squad to the gameday roster on Nov. 11/8 against Chicago, Nov. 12 against Indianapolis and Nov. 22 at Baltimore. He played in all three games.
- Signed to the active roster on Nov. 28.



GAME PREVIEW

TITANS PRACTICE SQUAD CAPSULES

Week 15: Titans vs. Lions



TITANS PRACTICE SQUAD

| No. | Name | Pos | Ht | Wt | Exp | College |
|-----|-------------------|-----|-----|-----|-----|-----------------|
| 73 | Adams, Paul | Т | 6-5 | 315 | 1 | Missouri |
| 95 | Brown, Miles | DL | 6-2 | 320 | 2 | Wofford |
| 12 | Daniel, Trevor * | Р | 6-1 | 231 | 2 | Tennessee |
| 83 | Hesse, Parker | TE | 6-3 | 261 | 1 | lowa |
| 16 | Hollister, Cody | WR | 6-4 | 216 | 3 | Arkansas |
| 89 | Hudson, Tommy | TE | 6-3 | 255 | R | Arizona State |
| 66 | Kemp, Brandon | Т | 6-6 | 317 | R | Valdosta State |
| 4 | Kizer, DeShone | QB | 6-4 | 235 | 4 | Notre Dame |
| 7 | McCann, Tucker ** | K | 6-0 | 218 | R | Missouri |
| 52 | Munyer, Daniel | С | 6-1 | 305 | 3 | Colorado |
| 44 | Orzech, Matt | LS | 6-3 | 245 | 2 | Azusa Pacific |
| 57 | Ray, Wyatt | OLB | 6-3 | 255 | 1 | Boston College |
| 42 | Reed, Brooks | OLB | 6-3 | 254 | 10 | Arizona |
| 80 | Rogers, Chester | WR | 6-0 | 184 | 5 | Grambling State |
| 59 | Skipper, Tuzar | OLB | 6-3 | 246 | 2 | Toledo |
| 2 | Sloman, Sam | K | 5-8 | 205 | R | Miami (Ohio) |

^{*} Reserve/Practice Squad COVID-19

73 - T PAUL ADAMS

6-5, 315, 1st Year, Missouri

- > Signed by the Titans to the practice squad on Oct. 27, 2020 after spending the 2020 offseason and training camp with Washington.
- Entered the NFL as a rookie free agent with the New York Giants in 2019.
- As a rookie, he spent the majority of the season on Washington's practice squad after being released by the Giants at the end of training camp and then serving a brief stint on the Cleveland Browns practice squad.
- ➤ Played in 41 games over a four-year career at the University of Missouri
- Raised in Nashville, Adams earned Tennessee Titans Mr. Football honors as a high school senior at Christ Presbyterian Academy.

95 - DL MILES BROWN

6-2, 320, 2nd Year, Wofford

- > Signed by the Titans to the practice squad on Nov. 10, 2020 after spending a second training camp with the Arizona Cardinals.
- > Entered the NFL as an undrafted college free agent with the Arizona Cardinals in 2019
- > As a rookie in 2019, Brown played nine games for the Cardinals, posting four tackles and one tackle for loss.
- > Started 49 games and was a three-time All-Southern Conference selection at Wofford College. He totaled 174 tackles, 38 tackles for loss and 13.5 sacks for the Terriers in four seasons.
- He is a native of Cheverly, Md.

12 - P TREVOR DANIEL

6-1, 231, 2nd Year, Tennessee

- > Joined the Titans practice squad on Nov. 7, 2020.
- ➤ He originally entered the NFL as a rookie free agent with the Houston Texans in 2018.
- ➤ In 2019, he appeared in two games for the Texans before being waived during Week 3.
- In 2018, he played in all 16 regular season games as a rookie with the Houston Texans. He punted 74 times for 3,237 yards (43.7 average, 39.1 net average), with five touchbacks and 36 punts downed inside the 20-yard line
- A native of Dickson, Tenn., he played 38 career games at the University of Tennessee over four seasons (2014-17), punting 200 times for 9,185 yards (45.9 avg.) with 81 punts placed inside the 20-yard line. He produced 76 career punts of 50+ yards, including a career-long 72-yard punt in 2012.

His career average of 45.9 broke the previous record (43.9) set by Jimmy Colquitt during the 1981-84 seasons.

2020 Notes:

- > Against Indianapolis (11/12), made his Titans debut after being elevated to the roster for game day (standard elevation) and punted twice for 64 yards with one punt attempt blocked.
- Elevated to the 53-man roster on Nov. 19.
- > At Baltimore (11/22), averaged 46.5 yards (43.0 net) on two punts.
- Waived on Nov. 24 and added to the practice squad two days later.

83 - TE PARKER HESSE

6-3, 261, 1st Year, Iowa

- > Originally signed by the Titans as a rookie free agent on May 13, 2019 following a rookie minicamp tryout and spent the entire 2019 season on the practice squad.
- Released by the Titans prior to the 2020 season and re-signed to the practice squad on Oct. 20.
- > Switch to tight end at the professional level after competing as a defensive end at lowa.
- > At Iowa, appeared in 52 games with 46 starts over four seasons and totaled 182 tackles, 31 tackles for loss, 14 sacks, two interceptions, 11 passes defensed, four forced fumbles and three fumble recoveries as a Hawkeye.
- > He is a native of LaCrosse, Wis.
- > His last name is pronounced "HESS-ee."

16 - WR CODY HOLLISTER

6-4, 216, 3rd Year, Arkansas

- > Signed by the Titans as a free agent following a tryout during 2019 rookie minicamp. Appeared in five games and posted two catches for 13 yards on the season.
- > Originally signed by the New England Patriots as an undrafted free agent following the 2017 NFL Draft.
- > Hollister's twin brother, Jacob, was also signed by the New England Patriots along with Cody as rookie free agents in 2017. The two brothers were teammates with the Patriots for the 2017 and 2018 campaigns. Jacob was traded to the Seattle Seahawks during the 2019 offseason.
- > Hollister is a talented singer/songwriter. He has used social media to post several song performances.

89 - TE TOMMY HUDSON

6-3, 255, Rookie, Arizona State

- > Signed by the Titans as an undrafted free agent following the 2020 NFL Draft.
- In four seasons at Arizona State (2016-19), Hudson totaled 25 receptions for 205 yards and played primarily as a blocking tight end.
- > Hudson has always wanted to be in the military and has post-football plans of joining the Navy to become a Navy SEAL.

2020 Notes:

- Placed on reserve/practice squad COVID-19 on Sept. 29.
- Placed on reserve/practice squad suspended on Oct. 8.
- > Activated to the practice squad on Nov. 13.

66 - T BRANDON KEMP

6-6, 317, Rookie, Valdosta State

- > Signed by the Titans as an undrafted free agent following the 2020 NFL Draft.
- > Appeared in 41 games with 38 starts at tackle over four seasons at Valdosta State (2016-19).
- As a senior (2019), he started all 11 games at tackle and earned D2CCA second team All-America and first-team all-conference recognition.
- > As a junior (2018), recorded 11 starts at tackle and helped lead the Blazers to the first undefeated season in school history and the fourth national title in program history.

4- QB DESHONE KIZER

6-4, 235, 4th Year, Notre Dame

- ➤ Kizer was signed to the Titans practice squad on Nov. 24, 2020.
- The Toledo, Ohio, native entered the NFL as a second-round selection of the Cleveland Browns in 2017.
- > Prior to his arrival in Tennessee, he threw for 3,081 yards, 11 touchdowns and 24 interceptions, along with 458 yards and five touchdowns rushing in

^{**} Practice Squad/Injured

TITANS PRACTICE SQUAD CAPSULES

Week 15: Titans vs. Lions

18 games with Cleveland and Green Bay.

- ➤ Kizer started 15 games as a rookie for the Browns in 2017 and played three games for the Packers in 2018. He also spent time with the Raiders in 2019 and 2020.
- ➤ Kizer was a two-year starter at Notre Dame, throwing for 5,809 yards and 47 touchdowns during his college career.

7 - K TUCKER McCANN

6-0, 218, Rookie, Missouri

- > Signed by the Titans as an undrafted free agent following the 2020 NFL
- > Appeared in 49 games over four seasons at Missouri and finished his career with 358 points which ranked second in program history. Was successful on 61 of 84 career field goals for a 72.6-percent career success rate. His 61 field goals were good for the second-most in Missouri history. 2020 Notes:
- Placed on the practice squad/injured list on Nov. 7.

52 - C DANIEL MUNYER

6-1, 305, 3rd Year, Colorado

- Munyer was signed by the Titans to the team's practice squad on Oct. 8. 2019 after previously spending time with the Kansas City Chiefs (2015-16), Arizona Cardinals (2016-2018) and Indianapolis Colts (2019).
- ➤ He spent seven games on the Titans' 53-man roster in 2020 before being released on Nov. 7. He was re-signed to the practice squad on Nov. 10.
- > The 6-foot-1-inch, 305-pounder originally signed with Kansas City as a rookie free agent following the 2015 NFL Draft.
- ➤ The Harbor City, Calif., native appeared in 16 total games with one start at right guard prior to joining the Titans.
- ➤ In four seasons at Colorado (2011-14), Munyer played in 43 games with 39 starts, including 36 consecutive starts over his final three seasons. Thirty of his starts came at right guard, and he made six starts at center.

44 - LS MATT ORZECH

6-3, 245, 2nd Year, Azusa Pacific

- > Signed by the Titans as a free agent off the Miami Dolphins practice squad on Nov. 5, 2020.
- > The Menifee, Calif., native originally entered the NFL as an undrafted free agent with the Baltimore Ravens in 2019. After being waived by the Ravens, he was claimed by Jacksonville and remained with the Jaguars
- Orzech appeared in all 16 games for the Jaguars in 2019, and he aided in kicker Josh Lambo's franchise record for the most field goals in a single season (33). He also snapped to punter Logan Cooke, and he helped Cooke and Lambo become the first teammates to lead the league in net punting avg. (44.5, min. 10 punts) and field goal percentage (97.1, min. 10 attempts) since 2000.
- At Azusa Pacific, Orzech appeared in 45 games with eight starts as a tight end and special teams standout for the Cougars.

- Placed on the practice squad/injured list on Nov. 7.
- ➤ Waived on Nov. 30 and re-signed to the practice squad on Dec. 2.

57 - OLB WYATT RAY

6-3, 255, 1st Year, Boston College

- Signed by the Titans during 2020 training camp.
- Originally signed with the Cleveland Browns as an undrafted free agent following the 2019 NFL Draft. He has also spent time with the Houston Texans, Buffalo Bills and New York Jets.
- Ray is the grandson of the late legendary singer Nat King Cole, and is the nephew of the late Natalie Cole.

2020 Notes:

Against Chicago (11/8), made his NFL debut as a reserve on defense after being elevated from the practice squad for the game (standard elevation).

42 - OLB BROOKS REED

6-3, 254, 10th Year, Arizona

- > Reed was signed by the Titans to the team's practice squad on Nov. 30,
- > Prior to joining the Titans, Reed appeared in 129 career games with 86 starts over 10 seasons with the Houston Texans (2011-14), Atlanta Falcons (2015-18) and Arizona Cardinals (2019). His career totals in that time included 274 tackles, 22.5 sacks, 36 tackles for loss, three forced fumbles, two fumble recoveries and one interception.
- > The Sabino, Ariz., native was originally drafted by the Texans in the second round (42nd overall) of the 2011 NFL Draft.
- In 2019, he saw action in nine contests with Arizona before being placed on injured reserve. His season totals included four tackles, one sack, one tackle for loss, three quarterback pressures and three special teams stops.
- ➤ In 2013, he set a career high with 16 starts at linebacker for the Texans. He also established career highs in tackles (56) and tackles for loss (nine).
- In 2011, he set a Texans rookie record with six sacks.
- > During his career at the University of Arizona, he started 34 of 45 total games, recording 114 tackles (61 solo), 17.0 sacks and 25 tackles for loss for his career. He also forced four fumbles and had four passes defensed. As a senior in 2010, he earned first-team All-Pac-10 honors.

80 - WR CHESTER ROGERS

6-0, 184, 5th Year, Grambling State

- Signed by the Titans during Week 3 of the 2020 season.
- > Before arriving in Tennessee, Rogers gained 53 games of NFL experience, including 22 starts with the Indianapolis Colts over a four-year career. During that time he had 111 receptions for 1,221 yards and five touchdowns as a receiver, as well as a 9.2-yard career punt return average.
- In 2018, registered 53 receptions for 485 yards in 16 games for the Colts.

59 - OLB TUZAR SKIPPER

6-3, 246, 2nd Year, Toledo

- > Signed by the Titans to the practice squad during Week 2 of the 2020
- > Originally signed as an undrafted free agent by the Pittsburgh Steelers following the 2019 NFL Draft. Skipper has also spent time with the New York Giants.
- In 2019, appeared in six games for the Giants and totaled two tackles, 0.5 sacks and a fumble recovery as a rookie.
- His first name is pronounced "TWO-zahr."


2020 Notes:

> At Baltimore (11/22), made his Titans debut after being elevated to the active roster for the game (standard elevation).

2 - K SAM SLOMAN

5-8, 205, Rookie, Miami (Ohio)

- Sloman was signed to the Titans practice squad on Nov. 24, 2020.
- > The Rosewell, Ga., native was a seventh-round pick by the Los Angeles Rams in 2020. He kicked in the Rams' first seven games of his rookie season, connecting on eight of 11 field goals and 18 of 21 extra points.
- > As a college player at Miami (Ohio), he converted 49 of 62 field goal attempts, including 26 of 30 as a senior.



Week 15: Titans vs. Lions

WR CAMERON BATSON

- Batson was the valedictorian of his class at Millwood (Okla.) High School, and at Texas Tech, he graduated cum laude with his accounting degree in just over three years. His valedictorian speech – he had 52 in his graduating class - focused on his class, along with his past, and his journey.
- ➤ Batson wasn't necessarily expecting to make the team's 53-man roster as a rookie free agent in 2018. So when he walked into general manager Jon Robinson's office during cutdown day, he was expecting the worst. But things took a nice turn, and then something happened even the GM had never experienced before. Robinson told Batson he'd made the team's 53-man roster, and an impromptu prayer broke out. "I sat there and prayed," Batson said, "and Jon bowed his head with me. He said, "That's the first time anyone had ever done that.' ... I just wanted to give God the glory, with everything that is going on good or bad, because without Him nothing is possible."
- ➤ He has a dog named Kookie, and runs an Instagram account for her @ ms.kookiemonster.
- > Batson was roommates with Kansas City Chiefs quarterback Patrick Mahomes at Texas Tech.

FB/RB KHARI BLASINGAME

- > Blasingame enjoys playing the saxophone.
- > He originally started his Vanderbilt career at linebacker before transitioning to running back as a sophomore in 2016.
- > After his football career, Blasingame's goal is to become the CEO of a hospital or health care system. Once there, he wants to focus on improving health care outcomes for disadvantaged populations.
- > He earned his undergraduate degree in medicine, health and society from Vanderbilt in 2017 and is working towards a master's degree in education, after playing his final collegiate season in 2018 as a graduate student.

CB BREON BORDERS

- > Borders lettered in basketball and track and field at Statesville High School (N.C.), earning the 2013 county basketball player of the year and 2013 county track and field athlete of year by the Statesville Record & Landmark.
- > Borders was also the state champion in the 300-meter hurdles and threetime all-conference and all-county selection in track and field.

C AARON BREWER

➤ The Dallas, Texas, native competed in throws for the track and field team in high school.

WR A.J. BROWN

- Brown was selected in the 19th round of the 2016 Major League Baseball Draft by the San Diego Padres as a centerfielder and he participated in the team's extended spring training program each summer from 2016-18.
- He has a dog, Bentley Juan Brown, and runs an Instagram account for him @bentleyjuan1.
- During a pre-draft visit to San Francisco, Brown was able to link up and work out with Hall of Fame NFL receiver and fellow Mississippian Jerry Rice. Rice took Brown on the horse trail at Edgewood Park in Redwood City, known as one of Rice's training sites, where the pair ran hills as part of their work out. Brown's hometown Starkville, Miss., and Rice's hometown Crawford, Miss., are a 30-minute drive apart.

LB JAYON BROWN

- > Former Long Beach Poly and New England Patriots star Willie McGinest is a close friend of the Brown family.
- > Brown's younger brother, Joshua, is a defensive end at the University of Arizona, and his two older brothers also played college football. Jason played linebacker at Idaho, while Juwuan was a defensive lineman at Southern Oregon.
- ➤ He likes spending as much time as possible with his dogs, "a mutt named Lou" and a Rottweiler named Kali. He also enjoys puzzles and watching movies.

CB MALCOLM BUTLER

- In February 2017, the production company Narrative Capital acquired the rights to the story of Butler for a film tentatively titled "The Secondary."
- Following Butler's crucial goal line interception to seal Super Bowl XLIX, Patriots quarterback Tom Brady, who received a 2015 Chevrolet Colorado as part of his Super Bowl XLIX MVP Award, requested Chevrolet award the truck directly to Butler.
- > Prior to securing a rookie free agent tryout with the Patriots in 2014, Butler

was operating the fryolator at a Popeye's restaurant.

Every offseason since 2015. Butler has hosted free skills and multi-sport experience camps in his hometown of Vicksburg, Miss., for 500 boys and girls in first through 12th grades.

S KEVIN BYARD

- In July 2020, Byard was named the official spokesperson for the United Way of Greater Nashville. His first order of business was to participate in the organization's virtual Stuff the Bus school supply drive.
- In May 2020, Byard was able to accomplish a goal of helping to purchase his mother, Artina Stanley, her "forever home."
- > During the 2019 offseason, Byard hosted 200-plus youngsters at the inaugural Kevin Byard Football Camp at Ensworth School. He plans to hold the camp - which was free - every year.
- The Titans had an inside track in their scouting of Byard. Titans general manager Jon Robinson received glowing reports on Byard from his friend and MTSU recruiting coordinator Steve Ellis. When Robinson was a linebackers coach at Nicholls State, Ellis was one of his pupils, and the two remained close through the years. Additionally, Patrick Callaway, college scout for the Titans, was Byard's high school teammate.
- Byard says his football role models are Ed Reed, Brian Dawkins and Troy Polamalu

OLB JADEVEON CLOWNEY (first name pronounced juh-DEV-ee-on)

- > Attended South Pointe High School in Rock Hill, S.C., where he was named South Carolina's 2010 Mr. Football and lettered for the school's basketball team.
- > Majored in African-American studies at South Carolina.

LB WILL COMPTON

- Prior to his first training camp as a rookie free agent, Compton typed out five personal goals in his iPad that he wanted to accomplish over the next five years. Although he truly never imagined being able to achieve each of the goals, he checked off all the boxes. They included playing a vital role for Washington, earning a starting spot, being named a captain, reaching a specific financial goal by age 27 and doing at least three speaking engagements a year despite no prior experience.
- ➤ Compton is the co-founder of the popular podcast Bussin' With The Boys with teammate Taylor Lewan. The two friends host guests on an old Monte Carlo Budweiser bus and discuss any and everything.

DL JACK CRAWFORD

- > Crawford was born in London, England and moved to the United States in 2005. He initially moved to the United States to pursue a career playing basketball.
- > It wasn't until 2006 that Crawford joined the football team at St. Augustine Prep (N.J.), where he found immediate success. During his senior season, he emerged as a standout, being rated the No. 15 defensive end in the nation by Scout.com.

DB DANE CRUIKSHANK (pronounced CROOK-shank)

- ➤ Growing up a Southern California fan, his most memorable college football moment was playing the Trojans in the Coliseum. Cruikshank posted 10 tackles and one interception in the contest.
- Cruikshank's nickname is 'Smoove.' He wore jersey No. 2 in high school, earning the nickname '2 Smoove,' which was then shortened to Smoove.
- > He lists owning his own business as a goal on his bucket list. He would one day like to open his own training facility.

P TREVOR DANIEL

> A native of Dickson, Tenn., Daniel grew up watching football with his grandfather. As a child, "I told my granddad that I was going to play for the Dickson Dragons, which is the middle school team, Dickson Cougars, which is our high school, then Tennessee, then the Tennessee Titans," Daniel said. He completed that dream when he signed with the Titans in 2020.

WR COREY DAVIS

- > Davis' late brother, Titus, played football at Central Michigan and was signed by the Chargers as a rookie free agent in 2015. Titus also spent time with the Jets. Bills and Bears.
- One of Davis' favorite quotes is "Never die easy" by Walter Payton, who used the saying as the title to his autobiography.
- Davis studied special education at Western Michigan.

OL NATE DAVIS

Growing up. Davis was 'always a pretty big kid.' He played on the offensive

- or defensive line during Pop Warner and estimates that in the fourth grade he weighed around 200 pounds. > Davis was invited to the 2019 Senior Bowl, which he credits for helping
- him during the draft process. He went head-to-head with defensive linemen from larger conferences, and as an athlete from a smaller conference, he credits his performance at the Senior Bowl for helping put his name into the conversation ahead of the draft.
- > Davis' father purchased him a fishing rod as a child and would take him to the pond near their home in Ashburn, Va., to fish and relax.
- Davis is a car enthusiast who has a knack for identifying the year, make and model of a car. He lists his dream car as a Rolls-Royce.

DE MATT DICKERSON

- Dickerson's father, Clarence, played college football at Henderson State (Ark.).
- Dickerson has a twin sister named Megan.
- Dickerson played football for the first time as a high school freshman.
- Dickerson majored in political science at UCLA.

G JAMIL DOUGLAS (first name pronounced juh-MILL)

- > Douglas was on the New England Patriots practice squad when the team won Super Bowl LI.
- ➤ He graduated with a degree in in Criminal Justice and Criminology from Arizona State in 2013.
- ➤ Played tight end/H-back as a senior in high school after primarily being featured at left tackle during the early part of his high school career. He caught three passes for 79 yards and one touchdown and carried four times for 19 yards.

LB NICK DZUBNAR (pronounced duh-ZOOB-nar)

- > Dzubnar feels he was better at hockey than football in high school. He participated as a Junior Anaheim Duck in his youth.
- His brother-in-law is former Chargers tackle Cory Lekkerkerker.
- Earned a degree in construction management from Cal Poly San Luis
- In high school, he was the senior class president and a four-year ASB member.

RB DARRYNTON EVANS

- > At the NFL Scouting Combine in February, Evans raised money and brought awareness to ECANA (Endometrial Cancer Action Network for African- Americans) by getting pledges for every inch of his vertical leap. He raised more than \$3,200 with a vertical of 37 inches.
- ➤ Evans grew up with and went to high school with San Francisco 49ers running back Raheem Mostert, Tampa Bay Buccaneers safety D'Cota Dixon and Washington linebacker Cole Holcolmb. Mostert, who led the NFC champion 49ers in rushing in 2019 and was among the first to reach out to Evans on social media during the draft, tweeting three simple words: "We built different!"
- Evans got a head start on the Titans' playbook during his final season at Appalachian State. Every year, the Mountaineer coaches' study one NFL offense and incorporate some of its principles into their own playbook. It just so happened that App State chose the Titans prior to the 2019 season.
- Evans earned a grade point average of 3.34 and was tabbed the Sun Belt's Top Scholar by Street & Smith magazine.
- Evans enjoys playing video games, particularly NBA2K, Call of Duty and Madden, solving Rubik's Cubes and producing music in his spare time.

LB RASHAAN EVANS

- > Upon being drafted by Tennessee, Evans was reunited with former Crimson Tide teammate Derrick Henry. Henry phoned Evans immediately after he was selected with the 22nd pick to congratulate him.
- > At Alabama. Evans shared the field with his brother. Alex. a member of the Crimson Tide spirit squad.
- Growing up in rural Alabama, Evans would chase wild horses to work on improving his speed and athleticism.
- Evans' father, Alan, was a star running back at Auburn. Evans' mother, Chenavis, received four degrees from Auburn, including her doctorate. Evans' older sister was a cheerleader at Auburn, and despite the family ties including his cousins attending Auburn, Evans stuck with his gut and instead

chose Alabama.

- > He has two pregame rituals. Evans prays before each game and pulls grass from the field early in pregame to get a feel for the turf.
- His nickname is 'Razor, because I cut up.'

TE ANTHONY FIRSKER (pronounced FERK-sir)

- > Firkser grew up playing basketball and both roller and ice hockey at elite levels and didn't begin playing football until his sophomore year of high school.
- In the offseason, Firkser volunteers with his former high school football coach to help train and give advice to aspiring young football players in his hometown community of Manalapan, N.J.
- > His brother, Josh, played football at Wagner College.

RB D'ONTA FOREMAN

- In 2016, Foreman was a Heisman Trophy candidate, a consensus firstteam All-American, and won the Doak Walker Award and Earl Campbell Tyler Rose Award at the University of Texas.
- > Foreman's twin brother, Armanti, was a wide receiver at Texas.

CB KRISTIAN FULTON

- Fulton's older brother, Keith Fulton, played wide receiver at LSU. Kristian and Keith were teammates in 2018.
- > Fulton wears jersey No. 26 to fuel his competitive fire. "It just reminds me every day that I had eight corners selected before me," Fulton told the Official Titans Podcast. Two plus six equals eight, "So, if you add it up, it's a reminder for me every day."
- Graduated in December of 2019 with a degree in sports administration from LSU.

K STEPHEN GOSTKOWSKI (pronounced gost-COW-ski)

> The Madison, Miss., native received an athletic scholarship to pitch for the University of Memphis baseball team coming out of high school. He also made the football team as a walk-on and finished his college career as the team's all-time leading scorer with 369 points.

RB DERRICK HENRY

- ➤ In high school, Henry broke the 51-year-old national high school rushing record with 12,124 yards after compiling 4,261 rushing yards as a senior.
- > Henry sealed an Iron Bowl victory with an epic, career-best 271 rushing yards against the Tigers. He put the Crimson Tide on his back by carrying the ball a school-record 46 times. His 271 rushing yards were 11 more yards than Auburn had in total offense (260). He ended the game with 14 consecutive rushes to run out the clock.
- > His late grandmother, Gladys Henry, helped raise him and played a key inspirational role in his development. In 2018, he fulfilled a promise to her and graduated from Alabama with his bachelor's degree. He has a portrait tattoo of her on his chest.
- > Gladys Henry nicknamed him "Shocka" as a baby because he "shocked the whole family" when he was born.
- > Henry has been growing out his hair since he was in elementary school.

DB AMANI HOOKER

- Hooker was named a finalist for Minnesota's Mr. Football in 2015, yet he had just two FBS scholarship offers. When the in-state university showed hesitancy after multiple workouts, Hooker knew he belonged at lowa saying, "love who loves me."
- Amani's brother, Quinton, played basketball for North Dakota and helped take the team to the NCAA tournament his senior year. Quinton was Minnesota's Mr. Basketball in high school and currently plays basketball professionally in France.
- ➤ In February 2019, Hooker helped crowdfund about \$1,200 for the Park Center high school football program through a Pledge-It campaign raising a dollar amount for every inch of his vertical jump at the NFL Scouting Combine. His 37-inch jump ranked fifth among safeties and equaled money for better equipment at his alma mater.

WR ADAM HUMPHRIES

> Humphries was originally a rookie tryout invitee with the Tampa Bay Buccaneers following the 2015 NFL Draft. Titans general manager Jon Robinson was a member of the Bucs player personnel department at the time and saw the 5-foot-11-inch wideout grind it out in practice and eventually earn a spot on the team's 53-man roster. "Humph came in as a tryout and won a

Week 15: Titans vs. Lions

spot on the 90-man roster," said Robinson. "He was a tough guy to cover all through training camp and he kept working and working and working. I've always had an affinity for him and liked his style. He's earned everything he's got."

- Clemson head football coach Dabo Swinney took a visit to Humphries' high school, Dorman, before the 2011 season to scout eventual signee Charone Peake during a basketball game. But once the game began, Swinney couldn't help but notice Dorman's 5-foot-11 point guard running the show. "I go watch a basketball game at Dorman High School to see Charone Peake, and I'm going, 'Dang, who's this point guard?" Swinney said. "And I've got Coach (Dave) Gutshall going, 'Well that's the best football player I've got on the team.' And I'm like, 'Really? We need to watch this guy a little bit.' He played corner, he played receiver, he played running back, he played quarterback. He was the best football player on the team. Adam Humphries was his name. I don't think he had any offers. So we offer the guy, 'Well, we're only offering the guy to get Charone Peake. No, no, no. We want Humphries." > Humphries maintains a friendship with former Clemson teammate DeAndre Hopkins.
- > After going down with an injury in the 2019 season, Humphries adopted a shiba inu puppy, Gigi, to keep him company.
- An avid golfer, Humphries is around a 7 handicap.
- > During the unique 2020 offseason, Humphries helped pass the time by playing video games. His main purpose was to connect with old friends from high school and college, and former teammates from the Buccaneers. He enjoys Fortnite and Rory McIlroy PGA Tour.

CB ADOREE' JACKSON

- > Jackson was a long jumper and sprinter on USC's track team in the springs of 2015 and 2016, winning the Pac-12 outdoor long jump title both years (and placing second in the Pac-12 100 meters in 2016) and earning All-American status both years after twice placing fifth in the NCAA long jump. He also placed 10th in the long jump during the U.S. Olympic Trials.
- > Vianca Jackson, a survivor of breast cancer, served as the team's Honorary 12th Titan prior to the team's 2017 Breast Cancer Awareness Game (Oct. 16).
- > Jackson's father. Chris Jackson, is the ultimate grill master and can be found at Titans home games smoking turkey legs, Cornish hams, chicken, rabbits, alligator and frog legs for a pre-game tailgate among family and friends, as well as a post-game meal with players and coaches. He makes all of his own rubs and sauces and has been cooking since 1984.
- > Jackson, business partner James Moore, and Jay Levine co-founded Kor Media Entertainment (KME), a Los Angeles-based entertainment agency under the Warner Brothers Digital umbrella. Their tagline is "Where Creatives Come to Play" and their goal is to create culture relevance for both creators and brands through interactive and labs which a focus on gaming and esports.
- ➤ Jackson is a Reese's Peanut Butter Cups enthusiast. He names creator Harry Burnett Reese as a historical person he would have loved to meet. "He's a genius. That's by far and away my favorite candy. I eat that like it ain't nothing."
- > Jackson watched the movie "Space Jam" continuously as a child to the point he memorized most of the movie.
- > In May 2018, Jackson and his business partner James Moore paid for the burial costs of Jaylon McKenzie, an eighth-grade football player who was killed by a stray bullet. McKenzie, a St. Louis, III., native, grew up idolizing Jackson.

DB CHRIS JACKSON

- > A two-time state track champion in high school, Jackson runs a 4.47 second 40-yard dash. 'I still work out like a track athlete when I can,' Jackson said. 'I watch it a lot and keep up with it.'
- ➤ He has a love of cars that he attributes to his father and uncle, the latter of which does competitive drag racing. Jackson lists his top three cars as a 1969 Camaro, a 1984 Buick Grand National and a Ferrari F40.
- > Jackson was a two-time Florida state high school track champion in the 110-meter hurdles, and a runner-up in the 300 hurdles.

C BEN JONES

- > Jones switched from jersey #61 to #60 prior to his senior season at Georgia, to honor his father, Steve, a former collegiate star, who was killed in a helicopter crash when he was 10 years old.
- > Jones' pregame ritual consists of walking barefoot on the field "to get a feel for the turf." The routine began before one game with his brother in high

- school and after enjoying success that night, it has continued ever since.
- > When he was 10 years old, Jones suffered a blow to the head with a baseball bat. The impact caused a blood clot to develop on his brain and fractured his skull. The injury kept him out of all athletic activity for a year.
- In 2017, Jones established The Jones Mission Fund at The Community Foundation to provide at-risk youth with opportunities they might otherwise not have.
- For the past three offseasons, Jones and his wife has hosted the annual Ben Jones Celebrity Clay Shoot. The three events combined have raised more than \$400.000 benefitting The Jones Mission Fund.
- > Jones hosts a free Friday Night Lights youth football camp in his native Alabama every June.
- Jones sponsors a trip to a Titans game each fall for the seniors of his high school's football team in Alabama. The experience includes round trip transportation from his hometown, tickets, a private tailgate, swag bags, and a meet-and-greet with a tour of the Titans practice facility after the game with Jones.
- > Jones' brother, Clay, played baseball for the University of Alabama and then was drafted by the Detroit Tigers

DL DAQUAN JONES

- > Jones has a reputation as an upbeat, positive influence. "I've always had that positive mindset, even when things weren't as good," he says. "The guys laugh at me sometimes because I'm always smiling ... It's not that I'm happy all the time, but I just feel like in today's world, if you let anything get you down, it will. The smallest thing will turn into the biggest problem if you let it, so I just try my best to keep a positive mindset."
- > Jones majored in criminal justice at Penn State and spent a portion of his 2013 summer as an intern observing the Spring Township Police Department near State College.
- > Jones entered the Penn State program after being rated the second-best offensive lineman in the nation during his playing days at Johnson City High School. He switched to the other side of the ball and made an immediate impact as a true freshman.
- > Jones lists his father, Steve, as the most inspirational person in his life. Steve raised DaQuan as a single father and one of his father's greatest traits is that he works extremely hard in everything he does. Steve works as an executive chef at Cornell University.
- Jones is in the process of launching his own non-profit organization called "Create Your Legacy." In June 2019, he hosted the DaQuan Jones Create Your Legacy Football Camp for more than 100 kids ages 11-18 at Johnson City (N.Y.) High School.
- Jones has four dogs, one of which he named Titan.

DB JOSHUA KALU (pronounced kuh-LOO)

- In the 2020 offseason during the COVID-19 pandemic, Kalu spent time giving back to his hometown of Houston, Texas. He partnered with local restaurants and hand-delivered free meals to healthcare workers fighting the
- Kalu was heavily involved in the Lincoln community while at Nebraska. He was named to the Brook Berringer Citizenship Team and the Tom Osborne Citizenship Team as a sophomore, junior and senior for his work with Make-A-Wish, NFL Fuel Up to Play 60, the Souper Bowl of Caring, Husker Heroes and Husker Hotline, as well as local hospital and school outreach events.
- > He earned his degree in child, youth and family studies in December of 2017, finishing his undergraduate work in 3 1/2 years.

T DENNIS KELLY

- ➤ Kelly went back to school during the 2014 offseason to earn his degree in organizational leadership from Purdue, and in May 2019, Kelly received his MBA from the Kelley School of Business at Indiana University.
- > Kelly is an avid professional wrestling fan that does not let the opportunity pass him by whenever a live WWE show is in town. He lists the Undertaker as the one person in the world he would like to have dinner with.
- ➤ Kelly's brother, Tim, played football at Eastern Illinois and is currently the offensive coordinator for the Houston Texans.
- ➤ Kelly's favorite football player growing up was former Titans great Jevon Kearse.
- > Kelly claims that the biggest influence on his life and career has been his entire family. "We're a Southside [Chicago] Irish family, so we share a really tight bond and they've inspired me to get to where I am today."

P BRETT KERN

Kern's father, Cal, is a former professional soccer goalie.

- > Kern is an avid golfer that sports a +1 handicap. He picked the game up late in his high school years and caddied for three summers at Inverness Golf Club while in college.
- > Kern played basketball and was a long jumper and high hurdler in high school.

DB DESMOND KING II

- > King established a Michigan high school record with 29 career interceptions.
- > King was a four-year letterman in track, competing in sprint events and relays in high school.

OLB HAROLD LANDRY III

- ➤ Landry could have entered the NFL Draft following his 16.5-sack junior season at Boston College. However, he chose to stay in school and received his degree in communications in December 2017.
- > Landry enjoys traveling. One of his favorite getaways is Destin, Fla.
- > He and his son, Greyson, share the same June 5 birthday.
- ➤ Landry's 26 career sacks at Boston College were exceeded in school history by only Mathias Kiwanuka (37.5 from 2002-05).
- > In 2016, he set a Boston College record and led the nation with 16.5 sacks. His seven forced fumbles also ranked first nationally.

T TAYLOR LEWAN (pronounced leh-WAHN)

- > Lewan is the co-founder of the popular podcast Bussin' With The Boys with teammate Will Compton. The two friends host guests on an old Monte Carlo Budweiser bus and discuss any and everything.
- > Lewan owns a taxidermied beaver named Steve. The fedora-donning stuffed rodent, who was a gift from Lewan's wife, Taylin, makes appearances around the Titans locker room, often appearing at the locker of an unsuspecting rookie.
- > Lewan chose to wear jersey number 77 at Michigan and then at the pro level because of the legacy of Wolverine tackles who have donned the number, including Jake Long and Jon Jansen.
- > Lewan has a mustache tattooed on his right index finger and a stick figure tattooed on the outside edge of his right hand that he calls his "right-hand man."
- > One of Lewan's close friends is former Carolina Panthers defensive end Craig Roh. The two played together as high school seniors and then went to Michigan at the same time.
- > At the 2014 NFL Scouting Combine, Lewan ran the 40-yard dash in 4.87 seconds, beating all other offensive linemen in his class and clocking the fourth-fastest time among offensive linemen from 2010-14. He also ranked among the top offensive linemen at the 2014 combine in the broad jump (first at nine feet, nine inches), vertical jump (tied for third at 30.5 inches) and three-cone drill (fourth at 7.39 seconds).

LB DAVID LONG JR.

- > David's father, David Sr., is a former professional boxer who went 12-5-2 as a heavyweight. He once fought future world champ Deontay Wilder.
- ➤ During the offseason, Long still uses on-the-bell, three-minute-round boxing training to focus on his mental awareness. In 2018, Long Jr. went into the ring with headgear against his old man for the first time. They went for three 90-second rounds. "He busted up my lip, but it was fun," Long Jr. says. "He was really iffy that I knew how to throw my hands for real. It was just jabs, but it's grown-man strength."
- Long was a high school teammate of safety Mike Edwards, who was drafted by the Tampa Bay Buccaneers in the third round of the 2019 NFL Draft

RB JEREMY MCNICHOLS

> McNichols was coached by hip-hop artist Snoop Dogg while playing youth football in the Snoop Youth Football League in Los Angeles, Calif. McNichols played both alongside and against numerous NFL players. The SYFL serves children between the ages of five and 13 years old, teaching them the values of teamwork, good sportsmanship, discipline, and self-respect, while also stressing the importance of academics.

CB CHRIS MILTON

- ➤ Milton is related to former NFL running back Tashard Choice, who played six seasons (2008-2013) in the NFL with the Dallas Cowboys, Washington, Buffalo Bills and Indianapolis Colts.
- > Milton had the opportunity to learn from Pro Football Hall of Famer Champ Bailey. Their families were close, and when Milton was getting ready for the NFL, he reached out to Bailey for tips. They trained together during the

- weeks leading up to the draft. Now if he ever has questions, he still reaches out to the legendary cornerback.
- > Milton enjoys fishing in his free time and when he is not playing or training for football he feels like a full-time fisherman on the water.

DL LARRELL MURCHISON

- ➤ Murchison grew up working with his mother at her restaurant in Elizabethtown called Glenda's Just Desserts and Lunch Counter, which she has owned for 10 years. He would work doing whatever needed to be done mopping floors, sweeping, waiting tables and taking orders. "Everything is good, but if you go, I'd say start with the fried pork chops, mac and cheese and cabbage."
- > Murchison loves everything music and enjoys playing the drums. His dad played drums in the church when he was younger, and he just followed in his footsteps.

T MARSHALL NEWHOUSE

- ➤ Newhouse's father, John, played football at the University of Houston and was part of three Cotton Bowl teams (1977, 1979, 1980).
- ➤ His cousin, Robert Newhouse, is a former Dallas Cowboy fullback (1972-83).
- ➤ In high school Newhosue lettered in track & field as well as weightlifting. He was the 2006 UIL Texas State shot put champion and earned a third-place finish in the 2005 powerlifting championships.
- > Newhouse has a large interest in the tech community. "My dad is a computer programmer, so that's how I got started. When I was a kid, I started building PCs and I was into computer PC gaming."

CB KAREEM ORR

- > Orr transferred to Chattanooga from Arizona State after his sophomore season because of the birth of his daughter, Scottie Jade.
- > Orr is a big Liverpool fan and loves playing FIFA.

LS MATT OVERTON

> Overton's grandfather, Paul Wallrof, played football at University of Washington and was a long-time head football coach and Athletic Hall of Fame inductee at University of Puget Sound.

RB SENORISE PERRY (first name pronounce suh-NAH-riss)

- ➤ Perry wasn't among the rookie free agents signed in the days following the 2014 NFL Draft. He hit the tryout circuit and hoped to make an impression. Perry was one of two players signed by the Chicago Bears after a May tryout. He excelled on special teams in the preseason games and sealed his 53-man roster spot as an undrafted free agent.
- > Perry excelled in track and field as a high school senior, winning the Georgia state titles in the 100 meters and long jump.
- > Perry's hobbies include photography, and he has a desire to learn how to deep sea fish.

TE MYCOLE PRUITT

- > The name MyCole has a unique origin. Pruitt's mother's name is Colette. Cole means "people's victory" in Greek baby names. She named him MyCole for My-Victory. MyCole is his mother's victory.
- ➤ Named best tight end in Missouri Valley Football Conference history as part of the MVFC's 30-year anniversary celebration.
- > Pruitt graduated in December 2014 with a bachelor's degree in industrial technology from Southern Illinois.
- > Pruitt attended the same high school as former NFL wide receiver Jeremy Maclin.

OLB WYATT RAY

> Ray is the grandson of the late, legendary singer Nat King Cole and is the nephew of the late Natalie Cole.

WR KALIF RAYMOND

- ➤ Raymond was a dual-sport collegiate athlete, competing in football as well as track and field during his senior season at Holy Cross. He placed second in the 100-meter dash at the 2015 New England Outdoor Championship with a time of 10.71 seconds.
- > Raymond received little interest from college football programs when he was a student at Greater Atlanta Christian (Ga.) High School, partly due to a serious injury he suffered as a senior. Undeterred, he began sending emails to colleges with football programs with high academic standards. The only schools to respond were Lehigh, Georgetown and Holy Cross, and he chose the latter.

GAME PREVIEW



TITANS TIDBITS: THE BEST OF TITANS OFF-THE-FIELD NOTES

➤ In preparation for the 2016 NFL Draft, Raymond, who was not invited to the NFL Scouting Combine, was allowed to participate in Harvard's pro day since Holy Cross did not host a pro day.

OLB DERICK ROBERSON (pronounced ROW-ber-son)

- Roberson enjoys painting on and designing sneakers and cleats.
- > Roberson is unsure how many tattoos he has at this point, but he has drawn and designed some of the ones he has inked on his body.

G RODGER SAFFOLD III

- > Saffold is the owner of competitive "Call of Duty" and "Fortnite" teams called Rise Nation. He invested in the video game industry in April 2014.
- > His father, Rodger II, played football at the University of Iowa in the mid-
- > Rodger and his wife Asia grew up on the same street as eight-year olds in Ohio. The childhood friend's romance didn't begin until quite awhile later when the two re-connected on Facebook during Saffold's second-year with the Rams.

T TY SAMBRAILO

- > Sambrailo is an avid skier who as a youth earned USSA titles in the slalom, giant slalom and super-G events for his age group.
- Sambrailo's dad, Mark, graduated from the University of Colorado, where he was a pole vaulter, his brother, Erik, also is a CU graduate and competed as a skier in the Junior Olympics, his sister, Kiersten, played volleyball at Oregon State, and his grandfather, Bill Sambrailo, played football at Santa Clara, helping the team to a berth in the Orange Bowl.

DT JEFFERY SIMMONS

- ➤ During college Simmons was a two-time member of the SEC Academic Honor Roll.
- > Simmons' brother, Dylan Bradley, played football at Southern Miss and then spent time with the Minnesota Vikings. His uncle, Jason Hatcher, played 10 total seasons with the Dallas Cowboys and Washington.
- Away from football, Simmons enjoys fishing and spending time outdoors.

TE JONNU SMITH (first name pronounced JAH-new)

- > Smith competed in weightlifting, finishing second in the county in the 219-pound weight class in high school at West Port.
- Smith credits his mother, Karen, for his successes. Jonnu's father passed away as a result of a tow truck accident when he was four years old and his mother raised all six children by herself. "My mother is my rock. It was tough, but we always got what we needed—not necessarily what we wanted all the time—but what we needed. She was so strong all the time.'
- > Smith endured a lot of challenges as a youngster in Philadelphia and after his brother was arrested and one of his friends was killed on the streets, a decision needed to be made. His family didn't have the financial means to just uproot, so for his own safety Jonnu moved in with his mother's sister and brother-in-law, Darla and Mike Kirkland, in Ocala, Fla. He started playing high school football and even though he was far from a touted recruit, he earned a scholarship to Florida International where his play took off.
- ➤ Smith's best friend Willie "Quasim" Jefferson tragically died from a gun shot in October 2016. Jonnu gave his son the middle name Quasim in honor of him.

CB TYE SMITH

- In 2018, Smith began hosting the annual "Simple Greatness" youth football clinic at St. Augustine University in his hometown of Raleigh, N.C. Smith says Simple Greatness to him means, "It can't be measured. It means heart, dedication. It's all the intangibles that we as a society overlook because we look so much at things we can measure."
- Smith enjoys volunteering his free time in the community and he helped raise money for Habitat for Humanity in 2018 with a bowling event and kids field day activity in his hometown of Raleigh, N.C.
- > He has his own website, www.simplegns.com.

TE GEOFF SWAIM

- Two-time member of the Big 12 Commissioner's Honor Roll.
- > Brother, Mycal, also attended Butte College and then played safety at Eastern Michigan (2012-13) before signing as a free agent with the Tampa Bay Buccaneers following the 2014 NFL Draft.

QB RYAN TANNEHILL

- Ryan founded the Tannehill's A.C.E.S. (Achieving Community Educations Success) program with wife, Lauren, which consisted of 17 sophomores from American Senior High School and is focused on awarding scholarships to the participating students who strive for good grades and took on an active role in their community by hosting monthly events to reward the students and help them give back to the community.
- Ryan's father, Tim, played wide receiver at Texas Tech from 1985-87.

DL TEAIR TART

- Tart graduated from Florida International in December 2019 with a degree in liberal studies.
- > Played offensive and defensive line in high school to help guide his team to its first PIAA 3A title.

S KENNY VACCARO

- ➤ Vaccaro traveled to Kenya during the 2016 offseason with former Texas and Saints teammate Alex Okafor and is involved in community and fundraising efforts to construct a school in the region.
- Vaccaro's uncle, A.J. Johnson, played for Washington (1989-94), helping them to Super Bowl XXVI win before spending a season with the San Diego
- Vaccaro founded the Kenny Vaccaro Foundation to provide economically challenged students with literacy and education resources so that they can achieve academic excellence, develop confident personal skills, and make positive decisions to avoid high risk behavior.

WR NICK WESTBROOK-IKHINE (pronounced uh-KEEN-UH)

- Westbrook-Ikhine attended Lake Mary (Fla.) High School where he set the program's career, single-season and single-game receiving yardage and touchdowns records.
- > He also lettered in lacrosse and track and field in high school, participating in the 300-meter hurdles, long jump and triple jump.
- Graduated with a business marketing degree in December 2019 from Indiana's No. 10 ranked Kelley School of Business.

TISAIAH WILSON

- Wilson enjoys watching cartoons, and he has a particular fondness for "SpongeBob SquarePants." "I can really dissect it deeply and learn a lot from it," he says.
- ➤ Wilson is comfortable working in the kitchen, dishing out everything from French toast to mac and cheese and collard greens to his family. He was employed at a summer camp for three summers in high school, spending much of that time in the camp kitchen.
- > One of his rituals is eating an ice cream sundae the night before every
- > Wilson welcomed the opportunity to begin his career in Music City. He listens to a diverse range of music, listing Travis Scott, Brantley Gilbert, Aretha Franklin and Mötley Crüe as a sampling of his many favorites.
- Prior to being drafted by the Titans, Wilson, a video game enthusiast, would choose the Titans when he played Madden NFL because of Derrick Henry. "You can't stop him," Wilson says.

QB LOGAN WOODSIDE

- > In his free time, Woodside enjoys playing golf and fishing in his home state of Kentucky.
- > His hometown of Frankfort, Ky., is a three-hour drive from Nashville.
- During the 2019 offseason, Woodside played for the Alliance of American Football League's San Antonio Commanders. In seven AAF games, he completed 116 of 201 passes for 1,385 yards and seven touchdowns.

THIS WEEK'S MEDIA CALENDAR

All media availabilities will take place via video conferencing unless otherwise noted. All times central standard.

| 15 Tuesday | 16 Wednesday | 17 Thursday | 18 Friday | 19 Saturday | 20 Sunday | 21 Monday |
|--|--|--|--|-------------|--|----------------------------------|
| 11:55 a.m. Defensive assistant coaches available | 11 a.m. Mike Vrabel Press Conference 11:15 a.m12 p.m. Ryan Tannehill, additional players available 12:20 p.m. Practice (stretch, individual periods open to media) | 8:40-9:10 a.m. Coordinators available 10 a.m. Conference call for Nashville media with Lions interim head coach Darrell Bevell 11 a.m. Mike Vrabel Press Conference 11:15 a.m12 p.m. Derrick Henry, additional players available 12:20 p.m. Practice (stretch, individual periods open to media) | 11 a.m. Practice (stretch, individual periods open to media) 12:20 p.m. Mike Vrabel press conference, players available | No Access | 12 p.m. Titans vs. Lions Nissan Stadium Postgame media access with Mike Vrabel and Titans players | TBA Mike Vrabel Press Conference |

TITANS RADIO AFFILIATES

Titans Radio brings football to fans across the Mid-South in one of the NFL's largest radio networks, including Nashville flagship 104.5 The Zone.

Play-by-play announcer **Mike Keith** connection with pro football across the Mid-South dates back to 1996, a year before the Oilers arrived in Tennessee, and he became the "Voice of the Titans" in 1999. Former Titans assistant coach and NFL head coach **Dave McGinnis** began serving as Titans Radio's color analyst in 2017, while Titans Radio gameday host **Rhett Bryan's** involvement with the broadcast dates back to 1997. **Jonathan Hutton** has been a member of the Titans Radio gameday crew since 2014, while **Amie Wells** has been reporting on the sidelines since 2018.

TITANS RADIO AFFILIATES:

| Flagship | | | | Tri-Cities | WXSM | AM | 640 |
|--------------|------|----|-------|---------------|-------|----|-------|
| Nashville | WGFX | FM | 104.5 | Union City | WQAK | FM | 105.7 |
| | | | | Waverly | WQMV | FM | 93.5 |
| Tennessee | | | | | | AM | 1060 |
| Camden | WRJB | FM | 95.9 | Winchester | WCDT | AM | 1340 |
| | WFWL | AM | 1220 | | | | |
| Centerville | WNKX | FM | 96.7 | Alabama | | | |
| Chattanooga | WGOW | FM | 102.3 | Birmingham | WJOX | FM | 94.5 |
| | | AM | 1150 | Florence | WQLT | FM | 107.3 |
| Clarksville | WKFN | AM | 540 | Huntsville | WUMP | AM | 730 |
| | | FM | 104.1 | | | FM | 103.9 |
| Cleveland | WCLE | FM | 104.1 | Huntsville | WVNN | AM | 770 |
| Columbia | WMCP | AM | 1280 | | | FM | 92.5 |
| Cookeville | WKXD | FΜ | 106.9 | Scottsboro | WWIC | AM | 1050 |
| Fayetteville | WYTM | FΜ | 105.5 | | | | |
| Jackson | WZDQ | FΜ | 102.3 | Kentucky | | | |
| Knoxville | WOKI | FΜ | 98.7 | Benton | WCBL | AM | 1290 |
| Lawrenceburg | WTNX | FΜ | 106.7 | Bowling Green | 1WPTQ | FM | 105.3 |
| Lebanon | WANT | FΜ | 98.9 | Cadiz | WKDZ | FM | 106.5 |
| Lebanon | WCOR | AM | 1490 | Elizabethtown | WIEL | FM | 106.1 |
| Lewisburg | WJJM | FΜ | 94.3 | | | AM | 1400 |
| Manchester | WMSR | FM | 107.9 | Hardinsburg | WXBC | FM | 104.3 |
| | | AM | 1230 | Henderson | WSON | AM | 860 |
| Memphis | WMFS | FM | 92.9 | | | FM | 96.5 |
| | | AM | 680 | Madisonville | WWKY | FΜ | 97.7 |
| Memphis | WMC | AM | 790 | Owensboro | WVJS | FM | 92.9 |
| Morristown | WCRK | FΜ | 105.7 | | | AM | 1420 |
| Nashville | WGFX | FΜ | 104.5 | Paducah | WPAD | FM | 99.5 |
| Pulaski | WKSR | FΜ | 100.9 | | | AM | 1560 |
| | | AM | 1420 | | | | |

MEDIA CONTACT INFORMATION

Titans Practice Facility/Training Camp Site: Saint Thomas Sports Park 460 Great Circle Road

Nashville, TN 37228

Nissan Stadium:

One Titans Way Nashville, TN 37213

Media-Only Website/Credential Application:

www.TennesseeTitans.com/media/credentials (username and password available through Titans media relations)

Phone:

(615) 565-4000 (main)

(615) 565-4100 (media relations)

(615) 565-4200 (ticket office)

Titans Media Relations:

Robbie Bohren | **Senior Director of Communications**

(615) 565-4101 | rbohren@titans.nfl.com

Dwight Spradlin | Assistant Director of Media Relations

(615) 565-4102 | dspradlin@titans.nfl.com

Jared Puffer | Media Relations Manager

(615) 565-4107 | jpuffer@titans.nfl.com

Kate Guerra | Team Publicist

(615) 565-4139 | kguerra@titans.nfl.com

Kim Smith | Media Relations Coordinator

(615) 565-4103 | ksmith@titans.nfl.com

Arden Shirley | Media Relations Seasonal Assistant

(615) 565-4123 | ashirley@titans.nfl.com

Click to access the 2020 Titans Media Guide

TITANS TV RATINGS

2020 Titans television ratings in the Nashville market:

| | | | Rating/ | HH | |
|----------------|----------------|-----------|-----------|-------|------|
| Date/Opp | Day/Time | Network | Share | (000) | Rank |
| 9/14 at Den | Mon. 9:20 p.m. | ESPN/WZTV | 18.4/43 | 182 | 1 |
| 9/20 vs Jax | Sun. noon | CBS | 23.5/48 | 231 | 1 |
| 9/27 at Min | Sun. noon | CBS | 23.7/47 | 218 | 1 |
| 10/13 vs Buf | Tues. 6 p.m. | CBS | 24.1/41 | 222 | 1 |
| 10/18 vs Hou | Sun. noon | CBS | 25.8/48 | 237 | 1 |
| 10/25 vs. Pit | Sun. noon | CBS | 28.8/52 | 265 | 1 |
| 11/1 at Cin | Sun. noon | CBS | 24.6/46 | 227 | 1 |
| 11/8 vs Chi | Sun. noon | FOX | 21.9/43 | 201 | 1 |
| 11/12 vs Ind | Thu. 7:20 p.m. | FOX/NFLN | 26.7/41 | 246 | 1 |
| 11/22 at Bal | Sun. noon | CBS | 25.3/46 | 232 | 1 |
| 11/29 at Ind | Sun. noon | CBS | 29.9/53 | 275 | 1 |
| 12/6 vs Cle | Sun. noon | CBS | 26.4/48 | 243 | 1 |
| 12/13 at Jax | Sun. noon | CBS | TBA | TBA | - |
| 12/20 vs Det | Sun. noon | CBS | - | - | - |
| 12/27 at GB | Sun. 7:20 p.m. | NBC | - | - | - |
| 1/3 at Hou | Sun. noon | CBS | - | - | - |
| 2020 Regular S | eason Average | | 24.9 / 46 | 232 | |

Note: One rating point is equal to 9,196 TV homes in the Nashville television market

Previous yearly Titans television ratings in the Nashville market (regular season only):

| Season | Rtg/Snr | Season | Rtg/Snr | Season | Rtg/Snr |
|--------|---------|--------|---------|--------|---------|
| 2019 | 24.1/44 | 2012 | 23.5/39 | 2005 | 21.8/42 |
| 2018 | 22.7/39 | 2011 | 27.7/46 | 2004 | 26.5/48 |
| 2017 | 19.9/35 | 2010 | 30.2/50 | 2003 | 33.4/57 |
| 2016 | 22.0/38 | 2009 | 30.9/50 | 2002 | 26.8/49 |
| 2015 | 21.3/37 | 2008 | 32.4/55 | 2001 | 24.5/42 |
| 2014 | 20.7/36 | 2007 | 28.6/49 | 2000 | 29.1/50 |
| 2013 | 25.0/41 | 2006 | 23.0/42 | 1999 | 19.8/35 |
| | | | | | |

FREE LIVE ONLINE STREAMING

Local & Primetime Games Only

Watch Titans games live for free in the official Titans Mobile App (iOS & Android) and on TennesseeTitans.com mobile web.

Primetime and nationally televised games are free and available to anyone located in the United States. Local market games are restricted. Please check local TV listings for availability.

Be sure to "Allow Location Access" if and when prompted to access the live stream.

For more information, **CLICK HERE**.

DOWNLOAD THE TITANS MOBILE APP

Geographic and device restrictions apply. Local & primetime games only. Data charges may apply.

TITANS ON THE AIR

Programs listed for the Nashville market. Outside of Nashville, check local listings for Titans Radio and "Titans All Access" stations and times.

MONDAYS

Radio

"The Mike Vrabel Show" | 6-7 p.m. | Titans Radio/104.5 The Zone
TUESDAYS

Radio

"Titans Tonight" with Keith Bulluck | 6-7 p.m. | Titans Radio/104.5 The Zone

"The Mike Vrabel Show" | 6:30-7 p.m. | WKRN News 2

WEDNESDAYS

Radio

"Mac Talk" with Dave McGinnis | 6-7 p.m. | 104.5 The Zone

T۱

"Titans Blitz" with Eddie George | 6:30-7 p.m. | MyTV 30

SATURDAYS

T۷

"Titans All Access" | 11:30 a.m.-noon | FOX 17

SUNDAYS

TV

"Titans All Access" | 10:30-11 a.m. | FOX 17

Radio (Noon Kickoff)

"Countdown to Kickoff" | 10-11 a.m. | 104.5 The Zone

"Titans Countdown" | 11 a.m.-12 p.m. | Titans Radio/104.5 The Zone

"Titans Postgame Show" | 3-5 p.m. | 104.5 The Zone

THE OTP: OFFICIAL TITANS PODCAST

Hosted by **Mike Keith** and **Amie Wells**, The OTP features contributions from TennesseeTitans.com senior writer/editor **Jim Wyatt**, Titans Radio analyst **Dave McGinnis** and various Titans players and guests each week throughout the season. The OTP is available at <u>TennesseeTitans.com/podcasts</u>.

TITANS ALL ACCESS

The Titans' 30-minute, official magazine-style TV show returns for its 18th season in 2020. **Mike Keith** and **Amie Wells** co-host the show, joined by Titans general manager **Jon Robinson**.

Titans All Access features a variety of longform stories every week. The show always reviews and previews Titans games, but also shares on-and-



off-field stories about the players, coaches and their families. Other Titans All Access staples include one-on-one chats with players and exclusive insight from Robinson, plus Titans news from Tennessee Titans.com senior writer/editor Jim Wyatt.

Titans All Access is shown locally on Nashville's FOX 17 Saturdays at 11:30 a.m. and Sundays at 10:30 a.m. It also airs in Nashville on CW 58 and on MyTV 30.

Titans All Access also has affiliates in Memphis, Knoxville, Chattanooga, Jackson, Huntsville and Paducah.

GAME PREVIEW

AFC DEFENSE

2020 Season

NFL OFFENSE

1

AFC OFFENSE

2020 NFL DIVISIONAL STANDINGS **AFC East** Pct Home Road Div Conf **NFC East** W L Home Road Div Conf Pct **Buffalo Bills** 10 3 0 0.769 6-1 4-2 4-0 7-2 Washington Football Team 7 0 0.462 3-4 3-2 6 3-3 4-5 Miami Dolphins 8 5 0 0.615 4-3 4-2 2-2 5-4 **New York Giants** 5 8 0 0.385 2-4 3-4 3-2 4-7 **New England Patriots** 6 7 0 0.462 4-2 2-5 2-1 5-4 Philadelphia Eagles 4 8 1 0.346 3-3-1 1-5 2-2 4-5 New York Jets 0 13 0 0.000 0-7 0-60-50-10 Dallas Cowboys 9 0 0.308 2-4 2-5 1-3 3-6 W Pct Conf AFC North Div Conf NFC North W Pct Home Road Div Т Home Road Т Pittsburgh Steelers 11 2 0 0.846 6-1 5-1 4-0 8-1 Green Bay Packers 10 3 0 0.769 5-1 5-2 4-1 8-2 3 Cleveland Browns 9 0 0.750 5-1 4-2 2-2 6-3 Minnesota Vikings 6 7 0 0.462 3-4 3-3 3-1 4-5 **Baltimore Ravens** 7 5 0 0.583 4-2 2-2 4-5 7 0 0.462 3-4 3-3 3-3 Chicago Bears 6 1-3 5-5 Cincinnati Bengals 2 10 1 0.192 2-4 0-6-1 0-4 2-7 **Detroit Lions** 8 0 0.385 1-5 4-3 1-4 4-6 **AFC South** Т Pct Home Road Div Conf NFC South W T Pct Home Road Div Conf Tennessee Titans 9 4 0 0.692 4-3 5-1 4-1 7-4 **New Orleans Saints** 10 3 0 0.769 5-1 5-2 5-0 8-2 2-2 Indianapolis Colts 9 4 0.692 4-2 5-2 2-2 5-4 8 0.615 4-2 5-4 0 Tampa Bay Buccaneers 5 0 4-3 **Houston Texans** 4 9 0 0.308 2-4 2-5 2-2 3-6 Atlanta Falcons 9 0 0.308 2-5 2-4 1-3 2-8 4 0.077 1-9 Carolina Panthers 0 0.308 Jacksonville Jaguars 1 12 0 1-6 0-6 1-4 4 9 2-5 2-4 1-4 3-6 **AFC West** w Т Pct Div Conf **NFC West** W Pct Road Div Conf Home Road Т Home Kansas City Chiefs 12 1 0 0.923 5-1 7-0 4-1 10-1 Los Angeles Rams 9 4 0 0.692 5-1 4-3 2-2 8-2 Las Vegas Raiders 7 6 0 0.538 2-4 5-2 3-1 5-4 Seattle Seahawks 9 4 0 0.692 3-3 2-2 6-3 6-1 **Denver Broncos** 5 8 0 0.385 2-4 3-4 1-3 4-5 Arizona Cardinals 7 6 0 0.538 3-3 4-3 2-2 5-4 Los Angeles Chargers 9 0 0.308 3-4 1-5 0-3 3-6 San Francisco 49ers 0 0.385 1-6 4-2 2-2 3-6

Week 15: Titans vs. Lions

TITANS OFFENSIVE AND DEFENSIVE RANKINGS BY THE WEEK AND BY THE SEASON

2020 Season

NFL DEFENSE

| 2020 S | eason | NF | L OFFEN | <u>SE</u> | AF | C OFFEN | | 2020 8 | eason | NF | L DEFEN | <u>SE</u> | AF | C DEFEN | SE |
|----------|------------|----------|------------|-----------|------|---------|---------|-----------|----------|-----------|-----------|-----------|-----|---------|------|
| Week | Орр. | Tot | Rush | Pass | Tot | Rush | Pass | Week | Орр. | Tot | Rush | Pass | Tot | Rush | Pass |
| 1 | at Den | 12T | 14 | 12 | 3T | 7 | 4 | 1 | at Den | 11 | 13T | 14 | 7 | 7T | 9 |
| 2 | Jax | 18 | 14 | 18T | 10 | 8 | 9T | 2 | Jax | 26 | 23 | 23 | 14 | 11 | 11 |
| 3 | at Min | 11 | 13 | 10 | 5 | 7 | 4 | 3 | at Min | 29 | 29 | 23 | 16 | 14 | 12 |
| 4 | Bye | 10 | 10 | 11 | 5 | 6 | 5 | 4 | Bye | 28 | 29 | 22 | 16 | 15 | 10 |
| 5 | Buf | 16 | 9 | 17 | 8 | 5 | 8 | 5 | Buf | 29 | 27 | 23 | 15 | 13 | 10 |
| 6 | Hou | 2 | 4 | 11 | 1 | 4 | 7 | 6 | Hou | 27 | 26 | 28 | 14 | 12 | 15 |
| 7 | Pit | 5 | 5 | 16 | 2 | 4 | 8 | 7 | Pit | 25 | 23 | 26 | 13 | 11 | 13 |
| 8 | at Cin | 5 | 4 | 18 | 3 | 3 | 8 | 8 | at Cin | 25 | 22 | 27 | 12 | 10 | 14 |
| 9 | Chi | 10 | 6 | 20 | 3 | 4 | 9 | 9 | Chi | 25 | 18 | 27 | 12 | 8 | 14 |
| 10 | Ind | 11 | 6 | 24 | 4 | 4 | 11 | 10 | Ind | 24 | 17 | 27 | 12 | 7 | 14 |
| 11 | at Bal | 10 | 5 | 23 | 3 | 4 | 11 | 11 | at Bal | 25 | 19T | 27 | 12 | 8T | 13 |
| 12 | at Ind | 8 | 3 | 22 | 3 | 3 | 10 | 12 | at Ind | 25 | 16 | 28 | 12 | 6 | 14 |
| 13 | Cle | 5 | 5 | 18 | 2 | 4 | 8 | 13 | Cle | 25 | 16 | 28 | 12 | 6 | 14 |
| 14 | at Jax | 3 | 2 | 19 | 2 | 2 | 8 | 14 | at Jax | 26 | 16 | 29 | 13 | 6 | 15 |
| 15 | Det | | | | | | | 15 | Det | | | | | | |
| 16 | at GB | | | | | | | 16 | at GB | | | | | | |
| 17 | at Hou | | | | | | | _17 | at Hou | | | | | | |
| Final r | egular sea | son offe | ensive tea | am rankin | ıgs: | | Final r | egular se | ason def | ensive te | am rankii | ngs: | | | |
| Titans i | in 2019 | 12 | 3 | 21 | 5 | 2 | 9 | Titans | in 2019 | 21 | 12 | 24 | 11 | 7 | 13 |
| Titans i | in 2018 | 25 | 7 | 29 | 11 | 3 | 14 | Titans | in 2018 | 8 | 18 | 6 | 5 | 8 | 4 |
| Titans i | in 2017 | 23 | 15 | 23 | 9 | 8 | 11 | Titans | in 2017 | 13 | 4 | 25 | 5 | 1 | 12 |
| Titans i | in 2016 | 11 | 3 | 25 | 5 | 2 | 11 | Titans | in 2016 | 20 | 2 | 30 | 11 | 1 | 16 |
| Titans i | in 2015 | 30 | 25 | 25T | 16 | 10 | 14 | Titans | in 2015 | 12 | 18 | 7 | 8 | 12 | 3 |
| Titans i | in 2014 | 29 | 26 | 22 | 14 | 14 | 11 | Titans | in 2014 | 27 | 31 | 15 | 16 | 15 | 9 |
| Titans i | in 2013 | 22 | 14 | 21 | 11 | 7 | 11 | Titans | in 2013 | 14 | 20 | 11 | 8 | 8 | 6 |
| Titans i | in 2012 | 26 | 21 | 22 | 12 | 10 | 11 | Titans | in 2012 | 27 | 24 | 26 | 15 | 11 | 14 |
| Titans i | in 2011 | 17 | 31 | 12 | 8 | 16 | 5 | Titans | in 2011 | 18T | 24 | 14 | 11 | 11 | 10 |
| Titans i | in 2010 | 27 | 17 | 25 | 15 | 10 | 13 | Titans | in 2010 | 26 | 20 | 29 | 13 | 10 | 14 |
| Titans i | in 2009 | 12 | 2 | 23 | 6 | 2 | 10 | Titans | in 2009 | 28 | 11T | 31 | 14 | 5T | 16 |
| Titans i | in 2008 | 21 | 7 | 27 | 10 | 3 | 12 | Titans | in 2008 | 7 | 6 | 9 | 3 | 3 | 4 |
| Titans i | in 2007 | 21 | 5 | 27 | 10 | 3 | 14 | Titans | in 2007 | 5 | 5 | 10 | 4 | 3 | 9 |
| Titans i | in 2006 | 27 | 5 | 30 | 12 | 3 | 15 | Titans | in 2006 | 32 | 30 | 27 | 16 | 15 | 15 |
| Titans i | in 2005 | 17 | 23 | 9 | 10 | 12 | 5 | Titans | in 2005 | 19 | 22 | 17 | 10 | 11 | 7 |
| Titans i | in 2004 | 11 | 14 | 10 | 6 | 10 | 5 | Titans | in 2004 | 27 | 18 | 26 | 13 | 11 | 12 |
| Titans i | in 2003 | 8 | 26 | 5 | 4 | 14 | 3 | Titans | in 2003 | 12 | 1 | 30 | 9 | 1 | 15 |
| Titans i | in 2002 | 17 | 11 | 20 | 9 | 7 | 11 | Titans | in 2002 | 10 | 2 | 25 | 5 | 2 | 13 |
| Titans i | in 2001 | 8 | 12 | 8T | 5 | 8 | 4 | Titans | in 2001 | 25 | 5 | 31 | 15 | 3 | 16 |
| Titans i | in 2000 | 14 | 7 | 16 | 8 | 6 | 8 | Titans | in 2000 | 1 | 3 | 1 | 1 | 2 | 1 |
| Titans i | in 1999 | 13 | 13 | 13T | 6 | 9 | 5T | Titans | in 1999 | 17 | 10 | 25 | 12 | 6 | 15 |
| | | | | | | | | I | | | | | | | |

GAME PREVIEW

TEAM NOTES

PLAYER NOTES

MEDIA

STATISTICS

ROSTERS

TENNESSEE TITANS OFFENSIVE AND DEFENSIVE STATS, 1999–2019 (REGULAR SEASON) 1999-2019 TITANS - OFFENSE OFFFNSF 2019 2018 2017 2016 2015 2014 2013 2012 2011 2010 2009 2008 2007 2006 2005 2004 2003 2002 2001 2000 1999 GAMES (Won-Lost) 3-13 7-9 6-10 6-10 13-3 10-6 8-8 4-12 5-11 11-5 13-3 13-3 FIRST DOWNS 317 289 290 322 298 258 311 260 281 252 288 268 306 261 279 308 310 312 288 299 294 Rushing 104 106 97 115 66 75 103 70 71 73 115 108 118 105 72 85 84 112 87 107 109 177 156 157 175 195 159 172 166 185 155 143 171 133 191 200 211 182 179 167 Passing 154 167 Penalty 36 27 36 32 37 24 36 24 25 24 19 17 17 23 16 23 15 18 22 25 18 YDS GAINED (tot) 5,805 4,998 5,024 5,728 4,988 4,859 5,390 5,010 5,361 4,834 5,623 5,018 4,987 4,810 5,122 5,487 5,501 5,272 5,352 5,350 5,296 362.8 312.4 314.0 358.0 311.8 303.7 336.9 313.1 335.1 302.1 313.6 311.7 300.6 342.9 343.8 329.5 334.5 334.4 331.0 Avg per Game 351.4 320.1 1,687 1,525 1,811 1,447 1,438 RUSHING (net) 2223 2.023 1.833 2.187 1.485 1.894 1.727 2.592 2.199 2,109 2.214 1,871 1.623 1,952 1.794 2.085 138.9 126.4 136.7 92.8 90.4 118.4 105.4 89.9 107.9 162.0 137.4 131.8 138.4 95.3 116.9 101.4 122.0 112.1 130.3 Avg per Game Rushes 445 454 443 476 371 356 462 378 376 406 499 508 543 469 397 420 486 511 468 546 459 Yards per Rush 5.0 4.5 4.1 4.6 4 0 4.1 4 1 4.5 3.8 4.3 5.2 4.3 3.9 47 3.8 45 3.3 3.8 3.8 3.8 3.9 PASSING (net) 3,582 2,975 3,191 3.541 3.503 3.412 3.496 3,323 3,923 3,107 3.03 2.819 2,878 2.596 3.597 3,616 3,878 3,320 3.558 3,265 3.485 Avg per Game 223.9 185.9 199.4 221.3 218.9 213.3 218.5 207.7 245.2 194.2 189.4 176.2 179.9 162.3 224.8 226.0 242.4 207.5 222.4 204.1 217.8 Passes Att 437 496 504 551 513 533 540 474 476 453 464 447 594 589 502 500 515 462 527 306 307 342 299 328 353 273 271 265 288 226 358 315 306 286 304 Completed 297 293 318 356 307 Pct Completed 66.3 67.0 61.7 60.9 62 1 58.3 61.5 58.9 60.4 57.6 56.9 58.5 62 1 50.6 60.3 60.4 62 7 612 59 6 61.9 57.7 Yards Gained 3.956 3.255 3.394 3.720 3.893 3.738 3.710 3.577 4.113 3.278 3.104 2.902 3.077 2.748 3.797 3.933 4.031 3.441 3.867 3.430 3.622 25 Sacked 56 47 35 28 54 50 37 39 24 27 15 12 30 29 31 44 25 21 43 28 Yards Lost 374 280 203 179 390 326 214 254 190 171 73 83 199 152 200 317 153 121 309 165 137 Had intercepted 8 12 17 11 17 16 16 16 14 15 15 17 19 14 19 15 17 16 13 Yards Opp Ret 204 219 262 203 263 214 132 260 167 120 121 88 116 250 293 306 264 179 163 236 227 Opp TDs on Inf 0 0 0 0 3 78 75 75 77 88 79 83 77 88 78 79 71 85 76 90 89 86 69 87 73 66 Avg Yards 47 1 46 4 49 7 44 2 47 4 46.3 42 9 46 4 43.6 42 9 43.4 42 8 419 42 7 43 2 42 9 43 9 413 42 0 40.8 42.5 **PUNT RETURNS** 22 27 36 30 38 30 31 31 47 27 33 34 42 37 45 40 37 28 36 53 40 7.7 7.9 8.1 6.9 10.4 12.2 6.7 9.7 12.6 9.3 4.3 11.6 7.8 12.7 9.0 Avg Return 8.8 8.5 7.7 15.3 8.7 7.8 Returned for TD Λ Λ Λ 0 0 0 0 0 0 Λ 0 0 Λ KICKOFF RETURNS 30 23 28 33 33 48 44 63 32 64 69 52 52 79 70 79 68 50 71 47 56 Avg Return 21.3 32.0 22.1 19.1 20.6 23.4 24.9 23.6 26.0 24.3 20.5 25.4 21.1 23.2 24.2 19.7 19.1 19.6 19.9 26.1 18.6 Returned for TD 0 n 0 Λ n Λ Λ 0 PENALTIES 99 82 85 110 93 111 101 106 104 128 98 108 101 94 125 110 110 112 119 107 114 Yards Penalized 932 727 785 1.012 779 961 900 847 960 1,040 821 855 773 803 1,002 923 887 891 1,025 870 1,069 **FUMBLES BY** 21 18 10 17 25 23 27 21 17 22 27 18 32 29 27 33 24 20 18 24 17 9 16 10 9 12 8 14 8 17 12 12 12 10 11 14 9 6 8 7 16 7 Fumbles Lost Opp Fumbles 16 14 23 12 16 7 24 15 20 25 20 28 26 19 20 22 21 22 21 39 39 Opp Fum Lost 8 12 8 12 11 11 12 13 13 24 POSS. TIME (avg) 28:31 29:28 29:51 30:32 29:25 27:31 30:00 27:18 27:52 25:54 28:27 29:09 31:38 27:17 31:13 31:40 32:52 32:47 31:29 33:48 31:30 TOUCHDOWNS 54 34 33 46 37 28 41 36 34 40 39 41 28 36 33 41 48 42 39 38 46 21 10 17 12 15 18 16 6 16 10 8 13 19 24 15 8 11 16 12 14 19 Rushing Passing 29 16 14 29 25 20 22 17 22 24 16 13 9 13 20 27 30 22 23 18 23 Returns 3 3 q 6 EXTRA-PT KICKS 29/31 43/43 50/52 28/31 31/33 39/41 27/27 35/35 34/34 38/38 37/37 40/40 28/28 32/32 30/32 39/39 43/44 36/36 34/35 37/38 41/41 2-PT CONVERSIONS 1/2 0/1 0/0 0/5 3/5 0/1 0/0 1/1 n/n 1/2 1/2 1/1 n/n 3/3 0/1 1/2 3/4 2/6 3/4 በ/በ 1/3 FIELD GOALS/FGA 8/18 26/30 35/42 22/24 14/16 19/22 25/29 25/31 29/32 24/26 27/32 29/33 35/39 22/28 23/29 19/27 32/37 25/31 20/28 27/33 21/25 POINTS SCORED 310 381 330 356 354 375 324 336 402 334 299 254 362 325 301 299 344 435 367 346 392 TURNOVER DIFF. 0 -14 -10 0 +14 0 +2 -6 -1 +13 +4 0 +19 1999-2019 TITANS - DEFENSE DEFENSE 2019 2018 2017 2016 2015 2014 2013 2012 2011 2010 2009 2008 2007 2006 2005 2004 2003 2002 2001 2000 1999 POINTS ALLOWED 378 423 438 381 339 421 439 388 324 331 303 356 471 317 402 234 297 400 324 324 191 OPP FIRST DOWNS 335 298 323 324 317 357 329 358 324 356 323 276 268 320 294 318 275 297 300 215 300 Rushing 95 98 68 70 101 119 108 122 111 107 89 81 80 121 89 99 79 75 79 62 81 213 227 192 210 189 197 192 182 231 211 191 210 187 214 166 165 181 180 167 134 193 Passing Penalty 27 18 24 27 24 27 30 26 26 35 24 29 23 27 25 30 29 25 29 19 26 **OPP YARDS GAINED 5.752** 5,334 5.248 5.720 5.475 5,968 5.407 5.999 5.682 5.883 5.850 4.698 4.665 5.915 5.110 5.724 4.901 4,964 5.515 3.814 5.245 Avg per Game 359.5 333.4 328.0 357.5 342.2 373.0 337.9 374.9 355.1 367.7 365.6 293.6 291.6 369.7 319.4 357.8 306.3 310.3 344.7 238.4 327.8 OPP RUSHING(net) 1,672 1,863 1,420 1,413 1,797 2,195 1,795 2,035 2,053 1,851 1,711 1,502 1,478 2,313 1,894 1,917 1,295 1,424 1,431 1,390 1,550 104.5 88.8 112.3 128.3 115.7 106.9 144.6 118.4 80.9 86.9 96.9 116.4 88.3 137.2 112.2 127.2 93.9 92.4 119.8 89.0 89.4 Avg per Game Rushes 415 429 398 356 462 515 446 483 461 474 402 403 369 506 449 421 342 372 405 387 383 3.9 3.6 4.0 4.3 3.6 4.0 4.3 4.0 4.2 4.5 3.9 4.3 3.7 4.0 4.6 4.2 4.6 3.8 3.8 3.5 4.0 OPP PASSING(net) 3.471 3.828 4.307 3.678 3.612 4.032 3.602 3.216 3.807 3.540 2.424 3.695 4.080 3.773 3.964 3.629 4.139 3.196 3.187 3.606 4.084 Avg per Game 255.0 216.9 239.3 269.2 229.9 235.8 225.8 247.8 226.8 252.0 258 7 199.8 199.2 225 1 201.0 237.9 225 4 221.3 255.3 151.5 230.9 598 533 605 635 502 545 545 564 591 625 604 575 569 530 470 524 546 562 559 466 557 Passes Att Completed 386 337 369 388 319 347 344 374 369 410 404 342 349 335 296 333 332 339 328 242 312 63.5 63.7 66.3 65.6 66.9 63.0 58.7 Pct Completed 64.5 63.2 61.0 61.1 63.1 62.4 59.5 61.3 63.2 63.5 60.8 60.3 51.9 56.0 39 32 38 39 43 40 39 36 39 28 40 44 40 26 41 32 40 32 55 Sacked 43 54 Yards Lost 276 248 272 278 271 222 227 241 180 272 224 262 241 148 246 220 223 213 175 337 305 INTERCEPTED BY 12 12 11 12 13 19 11 17 20 20 22 17 9 18 21 18 13 17 16 129 285 285 158 120 68 164 122 358 179 198 433 351 358 282 312 198 78 257 154 113 Yards Returned Returned for TD 0 0 4 3 2 2 3 3 n 4 **OPP PUNT RETURNS** 30 33 41 36 47 43 35 39 36 35 29 32 31 33 32 31 30 28 36 28 45 7.0 9.6 12.9 8.1 6.1 6.1 8.4 6.3 9.2 Avg return 9.0 9.0 6.0 10.4 7.2 9.1 8.8 4.5 13.9 7.3 5.7 7.4 32 22 45 30 56 57 OPP KICKOFF RET 37 25 21 31 33 71 61 58 58 69 81 74 57 76 76 23.7 23.4 22.0 27.2 22.7 24.8 24.1 25.0 24.2 22.6 20.1 18.8 20.0 24.9 21.0 Avg return 27.8 27.6 24.4 26.1 21.8 20.9

OPP TOUCHDOWNS

Rushing

Passing Returns 39

14

25

0

32

9

21

2

36

5

27

4

43

10

25

8

51

11

34

6

48

17

28

3

40

21

15

4

55

16

31

8

34

10

21

3

32

7

23

2

48

16

31

25

12

12

35

11

21

3

46

20

24

2

51

12

33

6

52

18

29

5

35

10

20

5

40

7

27

6

46

17

27

2

20

7

10

3

39

8

26

5

2020 TENNESSEE TITANS REGULAR SEASON STATISTICS

| Won | 9, | Lost | 4 |
|-----|----|------|---|
|-----|----|------|---|

| D-1- | 144.1 | 0 | от | 0 | Attendence |
|-------|-------|-------|----|-----------------|------------|
| Date | W-L | Score | ОТ | Opponent | Attendance |
| 09/14 | W | 16-14 | | at Denver | |
| 09/20 | W | 33-30 | | Jacksonville | |
| 09/27 | W | 31-30 | | at Minnesota | |
| 10/13 | W | 42-16 | | Buffalo | 8,403 |
| 10/18 | W | 42-36 | OT | Houston | 10,166 |
| 10/25 | L | 24-27 | | Pittsburgh | 10,355 |
| 11/01 | L | 20-31 | | at Cincinnati | 9,712 |
| 11/08 | W | 24-17 | | Chicago | 13,871 |
| 11/12 | L | 17-34 | | Indianapolis | 13,949 |
| 11/22 | W | 30-24 | OT | at Baltimore | |
| 11/29 | W | 45-26 | | at Indianapolis | 12,464 |
| 12/06 | L | 35-41 | | Cleveland | 13,986 |
| 12/13 | W | 31-10 | | at Jacksonville | 15,896 |
| 12/20 | | | | Detroit | |
| 12/27 | | | | at Green Bay | |
| 01/03 | | | | at Houston | |

| Statistic | Tenn. | Opp. | |
|--------------------|---------|---------|--|
| Total First Downs | 310 | 311 | |
| Rushing | 109 | 87 | |
| Passing | 167 | 198 | |
| Penalty | 34 | 26 | |
| 3rd Down: Made/Att | 63/150 | 95/182 | |
| 3rd Down Pct. | 42.0 | 52.2 | |
| 4th Down: Made/Att | 10/14 | 13/22 | |
| 4th Down Pct. | 71.4 | 59.1 | |
| Possession Avg. | 28:40 | 31:20 | |
| Total Net Yards | 5128 | 5037 | |
| Avg. Per Game | 394.5 | 387.5 | |
| Total Plays | 840 | 887 | |
| Avg. Per Play | 6.1 | 5.7 | |
| Net Yards Rushing | 2051 | 1480 | |
| Avg. Per Game | 157.8 | 113.8 | |
| Total Rushes | 415 | 346 | |
| Net Yards Passing | 3077 | 3557 | |
| Avg. Per Game | 236.7 | 273.6 | |
| Sacked/Yards Lost | 20/139 | 14/113 | |
| Gross Yards | 3216 | 3670 | |
| Att./Completions | 405/266 | 527/346 | |
| Completion Pct. | 65.7 | 65.7 | |
| Had Intercepted | 5 | 12 | |
| Punts/Average | 44/45.2 | 43/48.1 | |
| Net Punting Avg. | 44/40.0 | 43/41.9 | |
| Penalties/Yards | 74/696 | 94/763 | |
| Fumbles/Ball Lost | 12/4 | 17/6 | |
| Touchdowns | 49 | 42 | |
| Rushing | 18 | 13 | |
| Passing | 28 | 28 | |
| Returns | 3 | 1 | |

| Score By Periods | Q1 | Q2 | Q3 | Q4 | ОТ | PTS |
|------------------|----|-----|----|-----|----|-----|
| Team | 79 | 113 | 80 | 106 | 12 | 390 |
| Opponents | 61 | 116 | 61 | 98 | 0 | 336 |

| Scoring | TD | Rush | Rec | Ret | K-PAT | FG | s | PTS |
|------------|----|------|-----|-----|-------|-------|---|-----|
| Gostkowski | 0 | 0 | 0 | 0 | 39/41 | 17/25 | 0 | 90 |
| Henry | 14 | 14 | 0 | 0 | | | 0 | 84 |
| A. Brown | 10 | 0 | 9 | 1 | | | 0 | 60 |
| J. Smith | 8 | 1 | 7 | 0 | | | 0 | 48 |
| C. Davis | 4 | 0 | 4 | 0 | | | 0 | 24 |
| Pruitt | 3 | 0 | 2 | 1 | | | 0 | 18 |
| Tannehill | 2 | 2 | 0 | 0 | | | 0 | 16 |
| Humphries | 2 | 0 | 2 | 0 | | | 0 | 12 |
| Batson | 1 | 0 | 1 | 0 | | | 0 | 6 |
| Firkser | 1 | 0 | 1 | 0 | | | 0 | 6 |
| Foreman | 1 | 0 | 1 | 0 | | | 0 | 6 |
| King | 1 | 0 | 0 | 1 | | | 0 | 6 |
| McNichols | 1 | 1 | 0 | 0 | | | 0 | 6 |
| Swaim | 1 | 0 | 1 | 0 | | | 0 | 6 |
| Westbrook | 0 | 0 | 0 | 0 | | | 0 | 2 |
| Team | 49 | 18 | 28 | 3 | 39/41 | 17/25 | 0 | 390 |
| Opponents | 42 | 13 | 28 | 1 | 34/36 | 16/18 | 0 | 336 |

2-Pt Conv: Tannehill 2, Westbrook, TM 3-6, OPP 1-6

Sacks: Landry 4.5, Simmons 3, D. Jones 2, J. Brown 1, Crawford 1, Fulton 1, Vaccaro 1, R. Evans 0.5, TM 14, OPP 20

FUM/Lost: Tannehill 5/1, A. Brown 2/1, Batson 1/0, Brinkley 1/0, C. Davis 1/1, Douglas 1/0,

| BULAN SEAS | | JIAI | 1911 | <u> </u> | | | |
|---|---|---|--|--|---|--|-----------------------------|
| | | | _ | | | | |
| Rushing | No. | Yds | Avg | Long | TD | | |
| Henry | 297 | 1532 | 5.2 | 94t | 14 | | |
| McNichols | 47 | 204 | 4.3 | 20 | 1 | | |
| Tannehill | 30 | 152 | 5.1 | 23 | 2 | | |
| Foreman | 22 | 95 | 4.3 | 15 | 0 | | |
| D. Evans | 5 | 21 | 4.2 | 9 | 0 | | |
| Batson | 4 | 20 | 5.0 | 11 | 0 | | |
| Woodside | 4 | 13 | 3.3 | 18 | 0 | | |
| Perry | 2 | 9 | 4.5 | 6 | 0 | | |
| Hooker | 1 | 4 | 4.0 | 4 | 0 | | |
| J. Smith | 2 | 4 | 2.0 | 3 | 1 | | |
| Humphries | 0 | 0 | | | 0 | | |
| Raymond | 1 | -3 | -3.0 | -3 | 0 | | |
| Team | 415 | 2051 | 4.9 | 94t | 18 | | |
| Opponents | 346 | 1480 | 4.3 | 47 | 13 | | |
| | | | | | | | |
| Receiving | No. | Yds | Avg | Long | TD | | |
| C. Davis | 56 | 835 | 14.9 | 50 | 4 | | |
| A. Brown | 51 | 837 | 16.4 | 73t | 9 | | |
| Firkser | 35 | 338 | 9.7 | 45 | 1 | | |
| J. Smith | 32 | 358 | 11.2 | 63 | 7 | | |
| Humphries | 23 | 228 | 9.9 | 23 | 2 | | |
| Henry | 17 | 109 | 6.4 | 53 | 0 | | |
| Batson | 11 | 88 | 8.0 | 18 | 1 | | |
| McNichols | 10 | 44 | 4.4 | 9 | 0 | | |
| Raymond | 9 | 187 | 20.8 | 61 | 0 | | |
| Swaim | 9 | 83 | 9.2 | 16 | 1 | | |
| Blasingame | 4 | 39 | 9.8 | 16 | 0 | | |
| Pruitt | 4 | 39 | 9.8 | 22t | 2 | | |
| Westbrook | 2 | 14 | 7.0 | 7 | 0 | | |
| Hollister | 1 | 12 | 12.0 | 12 | 0 | | |
| Foreman | 1 | 5 | 5.0 | 5t | 1 | | |
| Tannehill | 1 | 0 | 0.0 | 0 | 0 | | |
| Team | 266 | 3216 | 12.1 | 73t | 28 | | |
| Opponents | 346 | 3670 | 10.6 | 75t | 28 | | |
| | | | | | | | |
| Interceptions | No. | Yds | Avg | Long | <u>TD</u> | | |
| Butler | 3 | 108 | 36.0 | 68 | 0 | | |
| Hooker | 3 | 9 | 3.0 | 6 | 0 | | |
| Fulton | 1 | 44 | 44.0 | 44 | 0 | | |
| Cruikshank | 1 | 13 | 13.0 | 13 | 0 | | |
| Joseph | 1 | 5 | 5.0 | 5 | 0 | | |
| Borders | 1 | 0 | 0.0 | 0 | 0 | | |
| J. Brown Landry | 1 | 0 | 0.0 | 0 | 0 | | |
| | | 0 5 | 0.0 | 5 | 0 | | |
| | 0 | | | | U | | |
| T. Smith | 0 | | | | | | |
| T. Smith Team | 12 | 184 | 15.3 | 68 | 0 | | |
| T. Smith | | | | | 0 | | |
| T. Smith Team Opponents | 12 5 | 184 62 | 15.3 12.4 | 68 25 | 0 | In | La |
| T. Smith Team Opponents Punting | 12 5 No. | 184 62 Yds | 15.3 12.4 Avg | 68 25 Net | 0 TB | <u>In</u> | Lg |
| T. Smith Team Opponents Punting Kern | 12 5 No. | 184 62 Yds 1428 | 15.3 12.4 Avg 46.1 | 68 25 Net 41.6 | 0 TB | 19 | 66 |
| T. Smith Team Opponents Punting Kern Allen | 12 5 No. 31 8 | 184 62 Yds 1428 404 | 15.3 12.4 Avg 46.1 50.5 | 68 25 Net 41.6 40.0 | 0 TB 2 1 | 19 0 | 66 65 |
| T. Smith Team Opponents Punting Kern Allen Daniel | 12 5 No. 31 8 4 | 184 62 Yds 1428 404 157 | 15.3 12.4 Avg 46.1 50.5 39.3 | 68 25 Net 41.6 40.0 30.0 | 0 TB 2 1 0 | 19 0 0 | 66 65 52 |
| T. Smith Team Opponents Punting Kern Allen Daniel Team | 12 5 No. 31 8 4 44 | 184 62 Yds 1428 404 157 1989 | 15.3 12.4 Avg 46.1 50.5 39.3 45.2 | 68 25 Net 41.6 40.0 30.0 40.0 | 0 TB 2 1 0 3 | 19 0 0 19 | 66 65 52 66 |
| T. Smith Team Opponents Punting Kern Allen Daniel | 12 5 No. 31 8 4 | 184 62 Yds 1428 404 157 | 15.3 12.4 Avg 46.1 50.5 39.3 | 68 25 Net 41.6 40.0 30.0 | 0 TB 2 1 0 | 19 0 0 | 66 65 52 |
| T. Smith Team Opponents Punting Kern Allen Daniel Team Opponents | 12 5 No. 31 8 4 44 43 | 184 62 Yds 1428 404 157 1989 2069 | 15.3 12.4 Avg 46.1 50.5 39.3 45.2 48.1 | Net 41.6 40.0 30.0 40.0 41.9 | 0 TB 2 1 0 3 3 | 19 0 0 19 17 | 66 65 52 66 |
| T. Smith Team Opponents Punting Kern Allen Daniel Team Opponents Punt Returns | No. 31 8 4 44 43 Ret | 184 62 Yds 1428 404 157 1989 2069 | 15.3 12.4 Avg 46.1 50.5 39.3 45.2 48.1 Yds | Net 41.6 40.0 30.0 40.0 41.9 | 0 TB 2 1 0 3 3 3 | 19 0 0 19 17 | 66 65 52 66 |
| T. Smith Team Opponents Punting Kern Allen Daniel Team Opponents Punt Returns Raymond | No. 31 8 4 44 43 Ret 23 | 184 62 Yds 1428 404 157 1989 2069 FC | 15.3 12.4 Avg 46.1 50.5 39.3 45.2 48.1 Yds 208 | 68 25 Net 41.6 40.0 30.0 40.0 41.9 Avg 9.0 | TB 2 1 0 3 3 3 Long 40 | 19 0 0 19 17 TD | 66 65 52 66 |
| T. Smith Team Opponents Punting Kem Allen Daniel Team Opponents Punt Returns Raymond Team | 12 5 No. 31 8 4 44 43 Ret 23 23 | 184 62 Yds 1428 404 157 1989 2069 FC 10 | 15.3 12.4 Avg 46.1 50.5 39.3 45.2 48.1 Yds 208 208 | Net 41.6 40.0 30.0 40.0 41.9 Avg 9.0 9.0 | 0 TB 2 1 0 3 3 3 Long 40 40 | 19 0 0 19 17 TD 0 | 66 65 52 66 |
| T. Smith Team Opponents Punting Kern Allen Daniel Team Opponents Punt Returns Raymond | No. 31 8 4 44 43 Ret 23 | 184 62 Yds 1428 404 157 1989 2069 FC | 15.3 12.4 Avg 46.1 50.5 39.3 45.2 48.1 Yds 208 | 68 25 Net 41.6 40.0 30.0 40.0 41.9 Avg 9.0 | TB 2 1 0 3 3 3 Long 40 | 19 0 0 19 17 TD | 66 65 52 66 |
| T. Smith Team Opponents Punting Kern Allen Daniel Team Opponents Punt Returns Raymond Team Opponents | 12 5 No. 31 8 4 44 43 Ret 23 23 18 | 184 62 Yds 1428 404 157 1989 2069 FC 10 10 | 15.3 12.4 Avg 46.1 50.5 39.3 45.2 48.1 Yds 208 208 170 | 68 25 Net 41.6 40.0 30.0 40.0 41.9 Avg 9.0 9.0 9.4 | 0 TB 2 1 0 3 3 3 Long 40 40 57 | 19 0 0 19 17 TD 0 | 66 65 52 66 |
| T. Smith Team Opponents Punting Kem Allen Daniel Team Opponents Punt Returns Raymond Team | 12 5 No. 31 8 4 44 43 Ret 23 23 | 184 62 Yds 1428 404 157 1989 2069 FC 10 | 15.3 12.4 Avg 46.1 50.5 39.3 45.2 48.1 Yds 208 208 | Net 41.6 40.0 30.0 40.0 41.9 Avg 9.0 9.0 | 0 TB 2 1 0 3 3 3 Long 40 40 | 19 0 0 19 17 TD 0 | 66 65 52 66 |
| T. Smith Team Opponents Punting Kern Allen Daniel Team Opponents Punt Returns Raymond Team Opponents Kickoff Returns | 12 5 No. 31 8 4 44 43 Ret 23 23 18 | 184 62 Yds 1428 404 157 1989 2069 FC 10 10 13 | 15.3 12.4 Avg 46.1 50.5 39.3 45.2 48.1 Yds 208 208 170 | 68 25 Net 41.6 40.0 30.0 40.0 41.9 Avg 9.0 9.0 9.4 Long | 0 TB 2 1 0 3 3 Long 40 40 57 | 19 0 0 19 17 TD 0 | 66 65 52 66 |
| T. Smith Team Opponents Punting Kern Allen Daniel Team Opponents Punt Returns Raymond Team Opponents Kickoff Returns Raymond Raymond | 12 5 No. 31 8 4 44 43 Ret 23 23 18 No. 15 | 184 62 Yds 1428 404 157 1989 2069 FC 10 10 13 Yds 275 | 15.3 12.4 Avg 46.1 50.5 39.3 45.2 48.1 Yds 208 208 170 Avg 18.3 | 88 25 Net 41.6 40.0 30.0 40.0 41.9 9.0 9.0 9.4 Long 30 | 0 TB 2 1 0 3 3 Long 40 40 57 TD 0 | 19 0 0 19 17 TD 0 | 66 65 52 66 |
| T. Smith Team Opponents Punting Kern Allen Daniel Team Opponents Punt Returns Raymond Team Opponents Kickoff Returns Raymond Batson | 12 5 No. 31 8 4 44 43 Ret 23 23 18 No. 15 11 | 184 62 Yds 1428 404 157 1989 2069 FC 10 10 13 Yds 275 231 | 15.3 12.4 Avg 46.1 50.5 39.3 45.2 48.1 Yds 208 208 170 Avg 18.3 21.0 | 68 25 Net 41.6 40.0 30.0 40.0 41.9 Avg 9.0 9.0 9.4 Long 30 35 | 0 TB 2 1 0 3 3 Long 40 40 57 TD 0 0 | 19 0 0 19 17 TD 0 | 66 65 52 66 |
| T. Smith Team Opponents Punting Kern Allen Daniel Team Opponents Punt Returns Raymond Team Opponents Kickoff Returns Raymond Batson Blasingame | 12 5 No. 31 8 4 44 43 Ret 23 23 18 No. 15 11 1 | 184 62 Yds 1428 404 157 1989 2069 FC 10 10 13 Yds 275 231 11 | 15.3 12.4 Avg 46.1 50.5 39.3 45.2 48.1 Yds 208 208 170 Avg 18.3 21.0 11.0 | 88 25 Net 41.6 40.0 30.0 40.0 41.9 Avg 9.0 9.0 9.4 Long 35 11 | 0 TB 2 1 0 3 3 Long 40 40 57 TD 0 0 0 | 19 0 0 19 17 TD 0 | 66 65 52 66 |
| T. Smith Team Opponents Punting Kern Allen Daniel Team Opponents Punt Returns Raymond Team Opponents Kickoff Returns Raymond Batson Blasingame A. Brown | 12 5 No. 31 8 4 44 443 Ret 23 23 18 No. 15 11 1 1 1 | 184 62 Yds 1428 404 157 1989 2069 FC 10 10 13 Yds 275 231 11 42 | 15.3 12.4 Avg 46.1 50.5 39.3 45.2 48.1 Yds 208 208 208 170 Avg 18.3 21.0 42.0 | 68 25 Net 41.6 40.0 30.0 40.0 41.9 Avg 9.0 9.0 9.4 Long 35 11 42t | 0 TB 2 1 0 3 3 Long 40 40 57 TD 0 0 0 1 | 19 0 0 19 17 TD 0 | 66 65 52 66 |
| T. Smith Team Opponents Punting Kern Allen Daniel Team Opponents Punt Returns Raymond Team Opponents Kickoff Returns Raymond Batson Blasingame A. Brown Kalu | 12 5 No. 31 8 4 44 43 Ret 23 23 18 No. 15 11 1 1 1 1 | 184 62 Yds 1428 404 157 1989 2069 FC 10 10 13 Yds 275 231 11 42 2 | 15.3 12.4 Avg 46.1 50.5 39.3 45.2 48.1 Yds 208 170 Avg 18.3 21.0 11.0 42.0 2.0 | 88 25 Net 41.6 40.0 30.0 40.0 41.9 Avg 9.0 9.0 9.4 Long 30 35 11 42t 2 | 0 TB 2 1 0 3 3 Long 40 40 57 TD 0 0 1 0 1 0 1 1 1 1 1 1 1 1 1 1 1 1 1 | 19 0 0 19 17 TD 0 | 66 65 52 66 |
| T. Smith Team Opponents Punting Kern Allen Daniel Team Opponents Punt Returns Raymond Team Opponents Kickoff Returns Raymond Batson Blasingame A. Brown Kalu Team | 12 5 No. 31 8 4 44 43 Ret 23 23 18 No. 15 11 1 1 29 | 184 62 Yds 1428 404 157 1989 2069 FC 10 10 13 Yds 275 231 11 42 2 561 | 15.3 12.4 Avg 46.1 50.5 39.3 45.2 48.1 Yds 208 208 170 Avg 18.3 21.0 11.0 42.0 19.3 | 88 25 Net 41.6 40.0 30.0 41.9 Avg 9.0 9.4 Long 30 35 11 42t 2 42t | 0 TB 2 1 0 3 3 Long 40 40 57 TD 0 0 1 0 1 | 19 0 0 19 17 TD 0 | 66 65 52 66 |
| T. Smith Team Opponents Punting Kern Allen Daniel Team Opponents Punt Returns Raymond Team Opponents Kickoff Returns Raymond Batson Blasingame A. Brown Kalu Team | 12 5 No. 31 8 4 44 43 Ret 23 23 18 No. 15 11 1 1 29 | 184 62 Yds 1428 404 157 1989 2069 FC 10 10 13 Yds 275 231 11 42 2 561 | 15.3 12.4 Avg 46.1 50.5 39.3 45.2 48.1 Yds 208 208 170 Avg 18.3 21.0 11.0 42.0 19.3 | 88 25 Net 41.6 40.0 30.0 41.9 Avg 9.0 9.4 Long 30 35 11 42t 2 42t | 0 TB 2 1 0 3 3 Long 40 40 57 TD 0 0 1 0 1 | 19 0 0 19 17 TD 0 | 66 65 52 66 |
| T. Smith Team Opponents Punting Kern Allen Daniel Team Opponents Punt Returns Raymond Team Opponents Kickoff Returns Raymond Batson Blasingame A. Brown Kalu Team Opponents | 12 5 No. 31 8 4 44 44 43 Ret 23 23 18 No. 15 11 1 1 29 27 | 184 62 Yds 1428 404 157 1989 2069 FC 10 10 13 Yds 275 231 11 42 2 561 577 | 15.3 12.4 Avg 46.1 50.5 39.3 45.2 48.1 Yds 208 208 208 170 Avg 18.3 21.0 11.0 42.0 2.0 19.3 21.4 | 68 25 Net 41.6 40.0 30.0 41.9 Avg 9.0 9.0 9.4 Long 30 35 11 42t 2 42t 49 | 0 TB 2 1 0 3 3 Long 40 40 57 TD 0 0 1 0 | 19 0 0 19 17 TD 0 | 66 65 52 66 |
| T. Smith Team Opponents Punting Kern Allen Daniel Team Opponents Punt Returns Raymond Team Opponents Kickoff Returns Raymond Batson Blasingame A. Brown Kalu Team Opponents Field Goals | 12 5 No. 31 8 4 44 43 Ret 23 23 18 No. 15 11 1 1 29 27 1-19 | 184 62 Yds 1428 404 157 1989 2069 FC 10 10 13 Yds 275 231 11 42 2 561 577 20-29 | 15.3 12.4 Avg 46.1 50.5 39.3 45.2 48.1 Yds 208 170 Avg 18.3 21.0 11.0 12.0 2.0 19.3 21.4 30-39 | 88 25 Net 41.6 40.0 30.0 41.9 Avg 9.0 9.0 9.4 Long 30 35 11 42t 2 42t 49 40-49 | 0 TB 2 1 0 3 3 Long 40 40 57 TD 0 0 1 0 1 0 5 5 1 | 19 0 0 19 17 TD 0 | 66 65 52 66 |

 $\begin{array}{l} Gostkowski: (47N,44B,42N,25G) \ (51G,49G) \ (39G,31G,30G,51G,54G,55G) \ () \ (27B,37N) \\ (51G,45N) \ (53N) \ (40G) \ (50G,44N) \ (40G,40G,22G) \ (49G) \ () \ (53G) \\ OPP: \ () \ (35G) \ (41G,49N) \ (43G) \ (38G) \ (38G,30G) \ (33G) \ (22G) \ (24G,43G) \ (30G,27G,29G) \ () \end{array}$ (27G,43G) (53B,53G)

6/6

0/0

5/5

4/5

1/2

| Passing | Att | Cmp | Yds | Cmp% | Yds/Att | TD | TD% | Int | Int% | Long | Sack/Lost | Rating |
|-----------|-----|-----|------|-------|---------|----|-----|-----|------|------|-----------|--------|
| Tannehill | 403 | 265 | 3209 | 65.8 | 7.96 | 28 | 6.9 | 5 | 1.2 | 73t | 19/139 | 108.0 |
| Kern | 1 | 0 | 0 | 0.0 | 0.00 | 0 | 0.0 | 0 | 0.0 | | 0/0 | 39.6 |
| Woodside | 1 | 1 | 7 | 100.0 | 7.00 | 0 | 0.0 | 0 | 0.0 | 7 | 0/0 | 95.8 |
| Humphries | 0 | 0 | 0 | | | 0 | | 0 | | | 1/0 | |
| Team | 405 | 266 | 3216 | 65.7 | 7.94 | 28 | 6.9 | 5 | 1.2 | 73t | 20/139 | 107.8 |
| Opponents | 527 | 346 | 3670 | 65.7 | 6.96 | 28 | 5.3 | 12 | 2.3 | 75t | 14/113 | 94.0 |

Team Opponents

2020 TENNESSEE TITANS REGULAR SEASON DEFENSIVE STATISTICS

| | | TACKLE | s | SA | CKS | | | INTE | RCEPTIC | ONS | | | FUM | BLES | |
|--------------------|-----|--------|------|------|-------|-----|-----|------|---------|-----|----|----|-----|------|-----|
| PLAYER | Tot | Solo | Asst | Sk | Yds | QBP | TFL | No | Yds | Lg | TD | PD | FF | FR | Yds |
| Byard, Kevin | 87 | 63 | 24 | 0.0 | 0.0 | 2 | 0 | 0 | 0 | 0 | 0 | 5 | 1 | 0 | 0 |
| Butler, Malcolm | 79 | 67 | 12 | 0.0 | 0.0 | 0 | 1 | 3 | 108 | 68 | 0 | 13 | 0 | 0 | 0 |
| Evans, Rashaan | 79 | 48 | 31 | 0.5 | 0.5 | 4 | 1 | 0 | 0 | 0 | 0 | 4 | 0 | 1 | 25 |
| Brown, Jayon | 76 | 45 | 31 | 1.0 | 6.0 | 4 | 5 | 1 | 0 | 0 | 0 | 8 | 2 | 0 | 0 |
| Vaccaro, Kenny | 71 | 54 | 17 | 1.0 | 4.0 | 4 | 4 | 0 | 0 | 0 | 0 | 5 | 0 | 1 | 53 |
| Landry III, Harold | 53 | 39 | 14 | 4.5 | 38.5 | 21 | 8 | 1 | 0 | 0 | 0 | 5 | 0 | 0 | 0 |
| Simmons, Jeffery | 45 | 23 | 22 | 3.0 | 24.0 | 14 | 3 | 0 | 0 | 0 | 0 | 5 | 1 | 2 | 0 |
| Jones, DaQuan | 40 | 24 | 16 | 2.0 | 13.0 | 8 | 6 | 0 | 0 | 0 | 0 | 0 | 0 | 0 | 0 |
| Hooker, Amani | 33 | 23 | 10 | 0.0 | 0.0 | 0 | 1 | 3 | 9 | 6 | 0 | 7 | 0 | 0 | 0 |
| Joseph, Johnathan | 29 | 25 | 4 | 0.0 | 0.0 | 0 | 2 | 1 | 5 | 5 | 0 | 5 | 1 | 0 | 0 |
| Borders, Breon | 27 | 22 | 5 | 0.0 | 0.0 | 0 | 1 | 1 | 0 | 0 | 0 | 6 | 0 | 0 | 0 |
| Crawford, Jack | 23 | 17 | 6 | 1.0 | 20.0 | 6 | 2 | 0 | 0 | 0 | 0 | 0 | 1 | 0 | 0 |
| King II, Desmond | 23 | 15 | 8 | 0.0 | 0.0 | 2 | 1 | 0 | 0 | 0 | 0 | 2 | 0 | 1 | 63t |
| Long Jr., David | 21 | 11 | 10 | 0.0 | 0.0 | 1 | 1 | 0 | 0 | 0 | 0 | 1 | 0 | 0 | 0 |
| Clowney, Jadeveon | 19 | 14 | 5 | 0.0 | 0.0 | 10 | 4 | 0 | 0 | 0 | 0 | 4 | 1 | 0 | 0 |
| Jackson, Chris | 18 | 10 | 8 | 0.0 | 0.0 | 0 | 1 | 0 | 0 | 0 | 0 | 1 | 0 | 0 | 0 |
| Fulton, Kristian | 15 | 13 | 2 | 1.0 | 7.0 | 1 | 1 | 1 | 44 | 44 | 0 | 1 | 0 | 0 | 0 |
| Compton, Will | 14 | 8 | 6 | 0.0 | 0.0 | 0 | 0 | 0 | 0 | 0 | 0 | 0 | 0 | 0 | 0 |
| Smith, Tye | 12 | 9 | 3 | 0.0 | 0.0 | 0 | 1 | 0 | 0 | 0 | 0 | 1 | 0 | 0 | 0 |
| Dickerson, Matt | 9 | 4 | 5 | 0.0 | 0.0 | 1 | 0 | 0 | 0 | 0 | 0 | 0 | 0 | 0 | 0 |
| Kalu, Joshua | 6 | 5 | 1 | 0.0 | 0.0 | 0 | 0 | 0 | 0 | 0 | 0 | 0 | 1 | 0 | 0 |
| Orr, Kareem | 5 | 5 | 0 | 0.0 | 0.0 | 0 | 0 | 0 | 0 | 0 | 0 | 0 | 0 | 0 | 0 |
| Roberson, Derick | 5 | 4 | 1 | 0.0 | 0.0 | 3 | 0 | 0 | 0 | 0 | 0 | 1 | 0 | 0 | 0 |
| Skipper, Tuzar | 5 | 4 | 1 | 0.0 | 0.0 | 0 | 0 | 0 | 0 | 0 | 0 | 0 | 0 | 0 | 0 |
| Murchison, Larrell | 4 | 1 | 3 | 0.0 | 0.0 | 0 | 1 | 0 | 0 | 0 | 0 | 0 | 0 | 0 | 0 |
| Beasley Jr., Vic | 3 | 2 | 1 | 0.0 | 0.0 | 0 | 1 | 0 | 0 | 0 | 0 | 0 | 1 | 0 | 0 |
| Correa, Kamalei | 2 | 1 | 1 | 0.0 | 0.0 | 2 | 0 | 0 | 0 | 0 | 0 | 0 | 0 | 0 | 0 |
| Mack, Isaiah | 2 | 1 | 1 | 0.0 | 0.0 | 1 | 0 | 0 | 0 | 0 | 0 | 0 | 0 | 0 | 0 |
| Tart, Teair | 2 | 1 | 1 | 0.0 | 0.0 | 2 | 0 | 0 | 0 | 0 | 0 | 1 | 0 | 0 | 0 |
| Dzubnar, Nick | 1 | 1 | 0 | 0.0 | 0.0 | 0 | 0 | 0 | 0 | 0 | 0 | 0 | 0 | 0 | 0 |
| Bates, Daren | 0 | 0 | 0 | 0.0 | 0.0 | 0 | 0 | 0 | 0 | 0 | 0 | 0 | 0 | 0 | 0 |
| Cruikshank, Dane | 0 | 0 | 0 | 0.0 | 0.0 | 0 | 0 | 1 | 13 | 13 | 0 | 1 | 0 | 0 | 0 |
| Jackson, Adoree' | 0 | 0 | 0 | 0.0 | 0.0 | 0 | 0 | 0 | 0 | 0 | 0 | 0 | 0 | 0 | 0 |
| Mabin, Greg | 0 | 0 | 0 | 0.0 | 0.0 | 0 | 0 | 0 | 0 | 0 | 0 | 0 | 0 | 0 | 0 |
| Milton, Chris | 0 | 0 | 0 | 0.0 | 0.0 | 0 | 0 | 0 | 0 | 0 | 0 | 0 | 0 | 0 | 0 |
| Ray, Wyatt | 0 | 0 | 0 | 0.0 | 0.0 | 0 | 0 | 0 | 0 | 0 | 0 | 0 | 0 | 0 | 0 |
| Total | 808 | 559 | 249 | 14.0 | 113.0 | 86 | 45 | 12 | 179 | 68 | 0 | 76 | 9 | 5 | 63t |

| | | TACKLES | | FUM | BLES | В | ; | |
|-------------------|-----|---------|------|-----|------|-----|----|------|
| PLAYER | Tot | Solo | Asst | FF | FR | PAT | FG | PUNT |
| Dzubnar, Nick | 9 | 4 | 5 | 0 | 0 | 0 | 0 | 0 |
| Bates, Daren | 8 | 6 | 2 | 0 | 0 | 0 | 0 | 0 |
| Kalu, Joshua | 6 | 5 | 1 | 0 | 0 | 0 | 0 | 0 |
| Hooker, Amani | 6 | 4 | 2 | 0 | 0 | 0 | 0 | 0 |
| Long Jr., David | 4 | 2 | 2 | 1 | 0 | 0 | 0 | 0 |
| Milton, Chris | 3 | 3 | 0 | 0 | 0 | 0 | 0 | 0 |
| Jackson, Chris | 3 | 2 | 1 | 0 | 0 | 0 | 0 | 0 |
| Compton, Will | 3 | 1 | 2 | 0 | 0 | 0 | 0 | 0 |
| Roberson, Derick | 3 | 1 | 2 | 0 | 0 | 0 | 0 | 0 |
| Blasingame, Khari | 2 | 2 | 0 | 0 | 0 | 0 | 0 | 0 |
| Perry, Senorise | 2 | 2 | 0 | 0 | 0 | 0 | 0 | 0 |
| Douglas, Jamil | 1 | 1 | 0 | 0 | 0 | 0 | 0 | 0 |
| Smith, Tye | 1 | 1 | 0 | 0 | 0 | 0 | 0 | 0 |
| Cruikshank, Dane | 1 | 0 | 1 | 0 | 0 | 0 | 0 | 0 |
| Orr, Kareem | 1 | 0 | 1 | 0 | 1 | 0 | 0 | 0 |
| Raymond, Kalif | 1 | 0 | 1 | 0 | 0 | 0 | 0 | 0 |
| Swaim, Geoff | 1 | 0 | 1 | 0 | 0 | 0 | 0 | 0 |
| Jones, DaQuan | 0 | 0 | 0 | 0 | 0 | 0 | 1 | 0 |
| TEAM TOTALS: | 55 | 34 | 21 | 1 | 1 | 0 | 1 | 0 |

| | | TACKLE | ES | FUM | BLES |
|------------------------|---------------|--------|------|-----|-------------|
| PLAYER | Tot | Solo | Asst | FF | FR |
| Brown, A.J. | 1 | 1 | 0 | 0 | 0 |
| Davis, Corey | 1 | 1 | 0 | 0 | 0 |
| Jones, Ben | 1 | 1 | 0 | 0 | 0 |
| Raymond, Kalif | 1 | 1 | 0 | 0 | 0 |
| Sambrailo, Ty | 1 | 0 | 1 | 0 | 0 |
| Westbrook-Ikhine, Nick | < 1 | 0 | 1 | 0 | 1 |
| Batson, Cameron | 0 | 0 | 0 | 0 | 1 |
| Henry, Derrick | 0 | 0 | 0 | 0 | 1 |
| Kern, Brett | 0 | 0 | 0 | 0 | 1 |
| Pruitt, MyCole | 0 | 0 | 0 | 0 | 1 |
| Tannehill, Ryan | 0 | 0 | 0 | 0 | 2 |
| TEAM TOTALS: | 6 | 4 | 2 | 0 | 7 |

Legend:

Tot **Total Tackles** Unassisted Tackles Solo.... Asst.... Assisted Tackles Quarterback Sacks Yds Yards Lost on Sack Quarterback Pressure QBP.... TFL . Tackle for Loss Interceptions Int . .

Interception Return Yards Yds TD . . Interceptions Return Touchdowns

Passes Defensed FF Forced Fumble FR Fumble Recoveries Yds Yards on Fumble Returns ROSTERS

| | | | | UZ | <u>U L</u> | ΙĒΙ | KU | II LIUNS | REG | ULAK 5 | EAS | UN | 5 I A | 1118 |
|-------------------------------------|--------------|----------------|------------------|--------|------------|------------|-------|------------------------------|------------------|-------------------|------------|----------------------|------------|-----------|
| WON 5, LOST 8 | | | | | | | | * RUSHING | | No | . Yds | Avg | Long | TD |
| 09/13 L 23-27 | Chic | _ | | | | | | Peterson | | 139 | 508 | 3.7 | | 6 |
| 09/20 L 21-42 | | | n Bay | Į. | | | | Swift | | 77 | 355 | 4.6 | | 5 |
| 09/27 W 26-23 | | Arizo | | | | | | K. Johnson | | 52 | 181 | 3.5 | | 2 |
| 10/04 L 29-35 | | | eans | | | - 1 4 | F12 | Stafford | | 25 | 91 | 3.6 | 17 | 0 |
| 10/18 W 34-16 10/25 W 23-22 | | | sonv: | ılle | | | | Agnew | | 5 1 | 26 5 | 5.2 | | 0 |
| 10/25 W 23-22 11/01 L 21-41 | | Atlaı | nta poli: | _ | | / | , /96 | Daniel J. Williams | T.C | 1 | 5 | 5.0 5.0 | | 0 |
| 11/01 L 21-41 11/08 L 20-34 | | | esot: | | | | | J. Williams | | 1 | 5 | 5.0 | | 0 |
| 11/15 W 30-27 | | ning | | | | | | Amendola | 111 | 1 | 2 | 2.0 | | 0 |
| 11/22 L 0-20 | | _ | lina | | | 5 | .546 | Hall TI | M | 1 | 1 | 1.0 | | 0 |
| 11/26 L 25-41 | Hous | ston | | | | | , | Cabinda | | 1 | 0 | 0.0 | 0 | 0 |
| 12/06 W 34-30 | at C | Chica | ago | | | | | TEAM | | 303 | 1174 | 3.9 | 54 | 13 |
| 12/13 L 24-31 | Gree | en Ba | ay | | | | | OPPONENTS | | 392 | 1727 | 4.4 | 75t | 21 |
| 12/20 | at I | l'enne | esse | € | | | | * RECEIVING | | No | | | Long | |
| 12/26 | | oa Ba | - | | | | | Hockenson | | 58 | 657 | 11.3 | | 6 |
| 01/03 | Minr | nesot | | | _ | | | M. Jones | | 55 | 667 | 12.1 | | 6 |
| TOTAL FIRST DOWNS | , | Det | t. 290 | ١ | Opp. | 326 | | Amendola Swift | | 37 35 | 539 301 | 14.6 | | 0 |
| Rushing | > | | 72 | | | 104 | | Golladay | | 20 | 338 | 16.9 | | 2 |
| Passing | | | 18 | | | 194 | | Hall | TM | 17 | 290 | 17.1 | | 2 |
| Penalty | | | 3. | | | 28 | | K. Johnson | 111 | 17 | 170 | 10.0 | | 1 |
| 3rd Down: Made | /Att | 6 | 6/160 | | 74/ | 159 | | Cephus | | 16 | 253 | 15.8 | | 1 |
| 3rd Down Pct. | | | | 1.3 | ĺ | 46 | .5 | James | | 12 | 116 | 9.7 | | 2 |
| 4th Down: Made | /Att | | 9/1 | 7 | 8 | /14 | | Peterson | | 12 | 101 | 8.4 | 23 | 0 |
| 4th Down Pct. | | | 52 | 2.9 | | 57 | .1 | Agnew | | 12 | 76 | 6.3 | 20 | 0 |
| POSSESSION AVG. | | | 28:09 | | | :51 | | Sanu | LG | 9 | 114 | 12.7 | | 1 |
| TOTAL NET YARDS | | | 4570 | | | 157 | | Sanu | TM | 8 | 105 | 13.1 | | 1 |
| Avg. Per Game | | | | 1.5 | | 396 | . 7 | J. Williams | | 4 | 21 | 5.3 | | 0 |
| Total Plays | | | 822 | | | 858 | 0 | J. Williams | TM | 4 | 21 | 5.3 | | 0 |
| Avg. Per Play NET YARDS RUSHING | ~ | | 1174 | 5.6 | 1 | 727 | .0 | Cabinda | TM | 2 | 8 | 4.0 | | 0 |
| Avg. Per Game | J | | | 1 | | 132 | | Nauta TEAM | TM | | 3645 | 11.9 | | 23 |
| Total Rushes | | | 303 | | | 392 | . 0 | OPPONENTS | | | 3584 | 11.8 | | |
| NET YARDS PASSING | 3 | | 339 | | | 430 | | * INTERCEPT: | IONS | No. | Yds | Avg | Long | |
| Avg. Per Game | | | | 1.2 | | 263 | . 8 | Harmon | | 2 | 22 | 11.0 | 21 | 0 |
| Sacked/Yards Lo | ost | 3′ | 7/249 | 9 | 18/ | 154 | | Okudah | | 1 | 36 | 36.0 | 36 | 0 |
| Gross Yards | | | 364 | 5 | 3 | 584 | | Roberts | | 1 | 6 | 6.0 | 6 | 0 |
| Att./Completion | | 483 | 2/30 | | 448/ | | | Collins | | 1 | 1 | 1.0 | 1 | 0 |
| Completion Pct. | | | | 3.5 | | 67 | . 6 | Oruwariye | | 1 | 0 | 0.0 | 0 | 0 |
| Had Intercepted | d | | 10 | | 4.0 | 7 | _ | Trufant | | 1 | 0 | 0.0 | 0 | 0 |
| PUNTS/AVERAGE | | | 48/4! 48/4! | | | /40 /37 | | TEAM | | 7 10 | 65 85 | 9.3 | 36 29t | 0 |
| NET PUNTING AVG. PENALTIES/YARDS | | | 40/4: | | | 675 | . 0 | OPPONENTS * PUNTING | | | | 8.5 Net TB | | |
| FUMBLES/BALL LOST | г | , . | 8/4 | | | 4/5 | | Fox | | | | 5.5 6 | | |
| TOUCHDOWNS | _ | | 31 | | _ | 50 | | TEAM | | | | 5.5 6 | | |
| Rushing | | | 13 | | | 21 | | OPPONENTS | | 43 1750 4 | | | 16 5 | |
| Passing | | | 2 | 3 | | 26 | | * PUNT RETU | RNS | Ret F | C Yds | s Avg | Long | TD |
| Returns | | | (|) | | 3 | | Agnew | | 9 1 | 3 79 | 9 8. | 8 19 | 0 |
| * SCORE BY PERIOR | os | Q1 | Q2 | Q3 | Q4 | | | Amendola | | | 3 39 | | | 0 |
| TEAM | | 82 | 78 | 54 | 96 | 0 | | TEAM | | 12 1 | | | | 0 |
| OPPONENTS | _ | | 116 | | | | | OPPONENTS | | 14 1 | | | 4 22 | |
| | D-Ru- | - Pa- 1 | Rt K | | | | | * KICKOFF RI | ETURNS | No. 20 | Yds | | Long 71 | <u>TD</u> |
| | 7 5 | 2 | 0 3. | 3/34 | 19/2 | 0 | | Agnew Cabinda | | 20 | 527 24 | 26.4 12.0 | 13 | 0 |
| | 5 0 | 6 | 0 | | | 0 | | | TM | 2 | 13 | 6.5 | 11 | 0 |
| | 5 0 | 6 | 0 | | | 0 | | J. Williams | | 1 | 10 | 10.0 | 10 | 0 |
| | 6 6 | 0 | 0 | | | 0 | | J. Williams | | 1 | 10 | 10.0 | 10 | 0 |
| | 3 2 | 1 | 0 | | | 0 | | TEAM | | 25 | 574 | 23.0 | 71 | 0 |
| Golladay 2 | 2 0 | 2 | 0 | | | 0 | 12 | OPPONENTS | | 41 | 854 | 20.8 | 46 | 0 |
| Hall TM 2 | 2 0 | 2 | 0 | | | 0 | 12 | * FIELD GOA | LS | 1-19 20-2 | 9 30-3 | 39 40- | 49 50 | 0+ |
| James 2 | 2 0 | 2 | 0 | | | 0 | 12 | Prater | | 0/ 0 4/ | | | | / 8 |
| | 1 0 | 1 | 0 | | | 0 | | TEAM | | 0/0 4/ | | | | / 8 |
| | 1 0 | 1 | 0 | | | 0 | | OPPONENTS | ~ ^^- : | 0/0 2/ | | | - , | / 3 |
| Cephus 1 | | 1 | 0 3. | 0/24 | 10/0 | 0 | | Prater: (270 | | | | | | |
| | 5 13 | | | | | | | () (57N, 31G, | | | | | oN,230 | J, |
| OPPONENTS 50 2-Pt Conv: Hocker | 21 | | | | | | | 45G) (53G, 37d OPP: (35G, 25 | | | | | () () () | , |
| TM 2-2, OPP 4-5 | 15011, | Sal | ııu (11 | ·1), S | variu (| шФ) | , | (38G, 43N, 410 | | | | | | ′ |
| SACKS: R. Okwara | 7, 0 | Griff | en Lo | G 5, | | | | ,300, 1011, 411 | _, (300 , | , (120 , 2 | , (1 | , (- / | -/ | |
| Griffen TM 2.5, Fl | | | | | 1, | | | | | | | | | |
| Penisini 1, Ragla | | | | | | fan | t 1, | | | | | | | |
| | | | | | | | | | | | | | | |

N. Williams 1, Davis 0.5, TM 18, OPP 37

FUM/LOST: Stafford 2/1, Agnew 1/0,

K. Johnson 1/1, Muhlbach 1/0, Ragnow 1/1, Swift 1/0, J. Williams(LG) 1/1, J. Williams(TM) 1/1

GAME PREVIEW

| * PASSING | Att | Cmp | Yds | Cmp% | Yds/At | t TD | TD% | Int | Int% | Long | Sack/Lost | Rating |
|-----------|-----|-----|------|------|--------|------|-----|-----|------|------|-----------|--------|
| Stafford | 462 | 295 | 3522 | 63.9 | 7.62 | 22 | 4.8 | 9 | 1.9 | 73 | 37/ 249 | 94.8 |
| Daniel | 19 | 11 | 123 | 57.9 | 6.47 | 1 | 5.3 | 1 | 5.3 | 28 | 0/ 0 | 72.9 |
| Agnew | 1 | 0 | 0 | 0.0 | 0.00 | 0 | 0.0 | 0 | 0.0 | | 0/ 0 | 39.6 |
| TEAM | 482 | 306 | 3645 | 63.5 | 7.56 | 23 | 4.8 | 10 | 2.1 | 73 | 37/ 249 | 93.8 |
| OPPONENTS | 448 | 303 | 3584 | 67.6 | 8.00 | 26 | 5.8 | 7 | 1.6 | 56t | 18/ 154 | 104.6 |



REGULAR SEASON: THE LAST TIME THE TENNESSEE TITANS ...

GAMES WON

WON BY SCORING IN THE LAST TWO MINUTES OF REGULATION

By Titans—Stephen Gostkowski 55-yard FG (1:44 remaining) at Minnesota, 9/27/20 (W)

By Opponents—Stephen Hauschka 46-yard field goal (0:00 remaining), at Buffalo, 10/7/18 (L)

WON OVERTIME GAME

By Titans—Tennessee 30, at Baltimore 24, 11/22/20 (W)

By Opponents—vs. Arizona 37, Tennessee 34, 12/15/13 (L)

WON BY 20 OR MORE POINTS

By Titans—Tennessee 31, at Jacksonville 10, 12/13/20 (W)

By Opponents—at Indianapolis 38, Tennessee 10, 11/18/18 (L)

WON BY SHUTOUT

By Titans—Tennessee 17, at New York Giants 0, 12/16/18 (W)

By Opponents—at Denver 16, Tennessee 0, 10/13/19 (L)

TEAM SCORING

SCORED 50 POINTS

By Titans—Never in Titans era (since 1999)

By Oilers—Houston 58, vs. Cleveland 14, 12/9/90 (W)

By Opponents—at Houston 57, Tennessee 14, 10/1/17 (L)

SCORED 40 POINTS

By Titans—Tennessee 45, at Indianapolis 26, 11/29/20 (W)

By Opponents—at Tennessee 35, Cleveland 41, 12/6/20 (L)

SCORED 20 POINTS IN A QUARTER

By Titans—21 points in second quarter, at Indianapolis, 11/29/20 (W)

By Opponents—28 points in second quarter, vs. Cleveland, 12/6/20 (L)

SCORED 30 POINTS IN A HALF

By Titans—35 points in first half, at Indianapolis, 11/29/20 (W)

By Opponents—38 points in first half, vs. Cleveland, 12/6/20 (L)

SCORED TOUCHDOWNS ON OFFENSE, DEFENSE AND SPECIAL TEAMS

By Titans—One rushing, two interception returns, two punt returns, vs. Jacksonville, 12/30/12 (W)

By Opponents—Four passing, one interception return, two punt returns, at Oakland, 9/29/02 (L)

SCORED A TOUCHDOWN ON FIRST OFFENSIVE POSSESSION

By Titans—A.J. Brown 37-yard reception, at Jacksonville, 12/13/20 (W)

By Opponents—Trey Burton 11-yard reception, at Indianapolis, 11/29/20 (W)

TEAM YARDAGE TOTALS

500 TOTAL NET YARDS

By Titans—vs. Houston (607 yards), 10/18/20 (W)

By Opponents—vs. Kansas City (530 yards), 11/10/19 (W)

400 TOTAL NET YARDS

By Titans—at Jacksonville (454 yards), 12/13/20 (W)

By Opponents—vs. Cleveland (458 yards), 12/6/20 (L)

TEAM DEFENSE

HELD OPPONENT WITHOUT A TOUCHDOWN

By Titans—Tennessee 17, at New York Giants 0, 12/16/18 (W)

By Opponents—at Denver 16, Tennessee 0, 10/13/19 (L)

HELD OPPONENT TO 200 OR FEWER NET YARDS OF OFFENSE

By Titans—at Miami (178 net yards), 10/8/17 (L) By Opponents—vs. Baltimore (106 net yards), 10/14/18 (L)

HELD OPPONENT TO 50 OR FEWER YARDS RUSHING

By Titans—vs. L.A. Chargers (39 yards), 10/20/19 (W)

By Opponents—at Denver (39 yards), 10/13/19 (L)

HELD OPPONENT TO 100 OR FEWER NET YARDS PASSING

By Titans—at Miami (78 net yards), 10/8/17 (L) **By Opponents**—vs. Baltimore (51 net yards), 10/14/18 (L)

SEVEN OR MORE SACKS BY TEAM

By Opponents—at Denver (7 sacks), 10/13/11

By Opponents—at Denver (7 sacks), 10/13/19 (L)

SIX OR MORE SACKS BY TEAM

By Titans—at Arizona (8 sacks), 12/10/17 (L)

By Opponents—at Indianapolis (6 sacks), 12/1/19 (W)

FIVE OR MORE SACKS BY TEAM

By Titans—at Atlanta (5 sacks), 9/29/19 (W)

By Opponents—vs. New Orleans (5 sacks), 12/22/19 (L)

FORCED FIVE OR MORE OPPONENT TURNOVERS

By Titans—vs. N.Y. Jets (4 interceptions, 1 fumble), 12/17/12 (W)

By Opponents—at Houston (4 interceptions, 1 fumble), 10/1/17 (L)

FORCED FOUR OR MORE OPPONENT TURNOVERS

By Titans—vs. Tampa Bay (2 interceptions, 2 fumbles), 10/27/19 (W)

By Opponents—at Pittsburgh (4 interceptions), 11/16/17 (L)

SPECIAL TEAMS

KICKOFF RETURNED FOR TOUCHDOWN

By Titans—A.J. Brown (42 yards) at Indianapolis, 11/29/20 (W)

By Opponents—Jakeem Grant (102 yards) at Miami, 9/9/18 (L)

OPENING KICKOFF RETURNED FOR TOUCHDOWN

By Titans—Derrick Mason (101 yards) at Cincinnati, 11/18/01 (W)

By Opponents—Josh Huff (107 yards) at Philadelphia, 11/23/14 (L)

PUNT RETURNED FOR TOUCHDOWN

By Titans—Darius Reynaud (twice—69 yards and 81 yards) vs. Jacksonville, 12/30/12 (W)

By Opponents—Jakeem Grant (74 yards) at Miami, 10/9/16 (W)

FIELD GOAL BLOCKED

By Titans—DaQuan Jones at Jacksonville (Aldrick Rosas), 12/13/20 (W)

By Opponents—Justin Reid, vs. Houston (Stephen Gostkowski), 10/18/20 (W)

FIELD GOAL BLOCKED, RETURNED FOR TD

By Titans—Tye Smith (63 yards) at Indianapolis (Adam Vinatieri's FG blocked by Dane Cruikshank), 12/1/19 (W)

By Opponents—Rob Morris (68 yards) at Indianapolis (Gary Anderson's FG blocked by Montae Reagor), 12/5/04 (L)

PUNT BLOCKED

By Titans—Tim Shaw vs. Pittsburgh (Drew Butler), 10/11/12 (W)

By Opponents—E.J. Speed, vs. Indianapolis (Trevor Daniel), 11/12/20 (L)

PUNT BLOCKED AND RETURNED FOR TD

By Titans—Jason McCourty vs. Indianapolis (Pat McAfee's punt blocked by Patrick Bailey and recovered in end zone by McCourty), 10/30/11 (W)

By Opponents—T.J. Carrie (6 yards), vs. Indianapolis (Trevor Daniel's punt blocked by E.J. Speed), 11/12/20 (L)

FIVE FIELD GOALS

By Titans—Stephen Gostkowski (6) at Minnesota, 9/27/20 (W)

By Opponents—Jason Myers (5), vs. New York Jets, 12/2/18 (W)

FOUR FIELD GOALS

By Titans—Stephen Gostkowski (6) at Minnesota, 9/27/20 (W)

By Opponents—Harrison Butker, vs. Kansas City, 11/10/19 (W)

THREE FIELD GOALS

By Titans—Stephen Gostkowski (3) at Baltimore, 11/22/20 (W)

By Opponents—Justin Tucker (3), at Baltimore, 11/22/20 (W)

PLAYER NOTES

GAME PREVIEW

TEAM NOTES

STATISTICS

ROSTERS

REGULAR SEASON: THE LAST TIME THE TENNESSEE TITANS ...

SUCCESSFUL ONSIDE KICK

By Titans—Rob Bironas kicks and Daimion Stafford recovers, vs. Arizona, 12/15/13 (L)

By Opponents—Connar Barth kicks and Adrian Amos recovers, at Chicago, 11/27/16 (W)

MISSED PAT

By Titans—Stephen Gostkowski vs. Jacksonville, 9/20/20 (W)

By Opponents—Ka'imi Fairbairn, vs. Houston, 10/18/20 (W)

TWO-POINT CONVERSIONS

TWO-POINT CONVERSION MADE

By Titans—Ryan Tannehill (run) vs. Cleveland, 12/6/20 (L)

By Opponents—J.K. Dobbins (pass from Lamar Jackson), at Baltimore, 11/22/20 (W)

TWO-POINT CONVERSION FAILED

By Titans—vs. Cleveland (run failed), 12/6/20 (L)

By Opponents—at Indianapolis (twice; pass failed and run failed), 11/29/20 (W)

INDIVIDUAL OFFENSIVE PERFORMANCES

INDIVIDUAL WITH 200 SCRIMMAGE YARDS

By Titans—Derrick Henry (222 yards) at Jacksonville, 12/13/20 (W)

By Opponents—Todd Gurley (276 yards), vs. Los Angeles Rams, 12/24/17 (L)

RUSHING TOUCHDOWN AND RECEIVING TOUCHDOWN

By Titans—Derrick Henry (1 rushing, 1 receiving) at Carolina, 11/3/19 (L)

By Opponents—Nyheim Hines (1 rushing, 1 receiving), vs. Indianapolis, 11/12/20 (L)

RUSHING TOUCHDOWN AND PASSING TOUCHDOWN

By Titans—Ryan Tannehill (1 passing, 1 rushing) at Indianapolis, 11/29/20 (W)

By Opponents—Deshaun Watson (2 passing, 1 rushing), at Houston, 11/26/18 (L)

INDIVIDUAL RUSHING

200 YARDS RUSHING

By Titans—Derrick Henry (215 yards) at Jacksonville, 12/13/20 (W)

By Opponents—Le'Veon Bell (204 yards) vs. Pittsburgh, 11/17/14 (L)

150 YARDS RUSHING

By Titans—Derrick Henry (215 yards) at Jacksonville, 12/13/20 (W)

By Opponents—Dalvin Cook (181 yards), at Minnesota, 9/27/20 (W)

100 YARDS RUSHING

By Titans—Derrick Henry (215 yards) at Jacksonville, 12/13/20 (W)

By Opponents—Dalvin Cook (181 yards), at Minnesota, 9/27/20 (W)

CONSECUTIVE 100-YARD RUSHING GAMES

By Titans— Derrick Henry (3) vs. Indianapolis (103 yards), 11/12/20 (L); at Baltimore (133), 11/22/20 (W); at Indianapolis (178), 11/29/20 (W)

30 OR MORE CARRIES

By Titans—Derrick Henry (31 att) at Denver, 9/14/20 (W)

By Opponents—Melvin Gordon (32 carries) at San Diego, 11/6/16 (L)

RUSHING PLAY OF 80 OR MORE YARDS

By Titans—Derrick Henry (94 yards) vs. Houston, 10/18/20 (W)

By Opponents—Lamar Miller (97 yards), at Houston, 11/26/18 (L)

RUSHING PLAY OF 50 OR MORE YARDS

By Titans—Derrick Henry (94 yards) vs. Houston, 10/18/20 (W)

By Opponents—Christian McCaffrey (5 yards), at Carolina, 11/3/19 (L)

THREE TOUCHDOWNS RUSHING

By Titans—Derrick Henry (3) at Indianapolis, 11/29/20 (W)

By Opponents—Corey Dillon (4) at Cincinnati, 12/4/97 (L)

TWO TOUCHDOWNS RUSHING

By Titans—Derrick Henry (2) at Jacksonville, 12/13/20 (W)

By Opponents—Jacoby Brissett (2), at Indianapolis, 11/29/20 (W)

INDIVIDUAL PASSING

400 YARDS PASSING

By Titans—Ryan Fitzpatrick (402 yards) vs. Arizona, 12/15/13 (L)

By Opponents—Patrick Mahomes (446 yards), vs. Kansas City, 11/10/19 (W)

300 YARDS PASSING

By Titans—Ryan Tannehill (389 yards) vs. Cleveland, 12/6/20 (L)

By Opponents—Baker Mayfield (334 yards), vs. Cleveland, 12/6/20 (L)

CONSECUTIVE 300-YARD PASSING GAMES

By Titans—Matt Hasselbeck vs. Baltimore (358 yards), 9/18/11 (W), vs. Denver (311 yards), 9/25/11 (W)

FIVE TOUCHDOWN PASSES

By Titans—Steve McNair vs. Jacksonville, 12/26/99 (W)

By Opponents—Blake Bortles vs. Jacksonville, 12/6/15 (W)

FOUR TOUCHDOWN PASSES

By Titans—Ryan Tannehill vs. Houston, 10/18/20 (W)

By Opponents—Baker Mayfield, vs. Cleveland, 12/6/20 (L)

50 OR MORE PASS ATTEMPTS

By Titans—Zach Mettenberger (51 att) vs. Houston, 12/27/15 (L)

By Opponents—Nick Foles (52 att), vs. Chicago, 11/8/20 (W)

40 OR MORE PASS ATTEMPTS

By Titans—Ryan Tannehill (45 att) vs. Cleveland, 12/6/20 (L)

By Opponents—Philip Rivers (42 att), at Indianapolis, 11/29/20 (W)

30 OR MORE COMPLETIONS

By Titans—Ryan Tannehill (30 comp) vs. Houston, 10/18/20 (W)

By Opponents—Nick Foles (36 comp), vs. Chicago, 11/8/20 (W)

NO SACKS ALLOWED

By Titans—vs. Buffalo, 10/13/20 (W)

By Opponents—at Jacksonville, 12/13/20 (W)

COMPLETION OF 80 OR MORE YARDS

By Titans—Ryan Tannehill (91 yards) at Oakland, 12/8/19 (W)

By Opponents—Jared Goff (80 yards), vs. Los Angeles Rams, 12/24/17 (L)

COMPLETION OF 50 OR MORE YARDS

By Titans—Ryan Tannehill (69 yards) at Indianapolis, 11/29/20 (W)

By Opponents—Baker Mayfield (75 yards), vs. Cleveland, 12/6/20 (L)

INDIVIDUAL RECEIVING

200 YARDS RECEIVING

By Titans—Kenny Britt (225 yards) vs. Philadelphia, 10/24/10 (W)

By Opponents—DeAndre Hopkins (238 yards) at Houston, 11/30/14 (L)

150 YARDS RECEIVING

By Titans—Corey Davis (182 yards) vs. Cleveland, 12/6/20 (L)

By Opponents—Justin Jefferson (175 yards), at Minnesota, 9/27/20 (W)

100 YARDS RECEIVING

By Titans—A.J. Brown (112 yards) at Jacksonville, 12/13/20 (W)

By Opponents—Michael Pittman Jr. (101 yards), vs. Indianapolis, 11/12/20 (L)

CONSECUTIVE 100-YARD RECEIVING GAMES

By Titans—A.J. Brown at Oakland (153 yards), 12/8/19 (W), vs. Houston (114 yards), 12/15/19 (L)

10 OR MORE RECEPTIONS

By Titans—Corey Davis (11 rec.) vs. Cleveland, 12/6/20 (L)

By Opponents—Stefon Diggs (10 rec.), vs. Buffalo, 10/13/20 (W)

RECEPTION OF 80 OR MORE YARDS

By Titans—A.J. Brown (91 yards) at Oakland, 12/8/19 (W)

By Opponents—Todd Gurley (80 yards), vs. Los Angeles Rams, 12/24/17 (L)

REGULAR SEASON: THE LAST TIME THE TENNESSEE TITANS ...

RECEPTION OF 50 OR MORE YARDS

By Titans—A.J. Brown (69 yards) at Indianapolis, 11/29/20 (W)

By Opponents—Donovan Peoples-Jones (75 yards), vs. Cleveland, 12/6/20 (L)

THREE TOUCHDOWN RECEPTIONS

By Titans—Kenny Britt vs. Philadelphia, 10/24/10 (W)

By Opponents—Antonio Brown at Pittsburgh, 11/16/17 (L)

TWO TOUCHDOWN RECEPTIONS

By Titans—A.J. Brown vs. Houston, 10/18/20 (W)

By Opponents—Diontae Johnson, vs. Pittsburgh, 10/25/20 (L)

COMBINED OFFENSIVE PERFORMANCES BY TEAMMATES

100-YARD RUSHER AND 100-YARD RECEIVER IN A GAME

By Titans—Derrick Henry (215 rush.) and A.J. Brown (112 rec.) at Jacksonville, 12/13/20 (W)

By Opponents—Dalvin Cook (181 rush.) and Justin Jefferson (175 rec.) at Minnesota, 9/27/20 (W)

By One Player (Opponent)—Todd Gurley (118 rush. and 158 receiving), vs. Los Angeles Rams, 12/24/17 (L)

100-YARD RUSHER, 100-YARD RECEIVER AND 300-YARD PASSER IN A GAME

By Titans—Derrick Henry (212 rush.), Anthony Firkser (113 rec.) and Ryan Tannehill (366 pass.) vs. Houston, 10/18/20 (W)

By Opponents—Todd Gurley (118 rush. and 158 rec.) and Jared Goff (301 pass.), vs. Los Angeles Rams, 12/24/17 (L)

300-YARD PASSER AND 100-YARD RECEIVER IN A GAME

By Titans— Ryan Tannehill (389 pass.) and Corey Davis (182 rec.) vs. Cleveland, 12/6/20 (L)

By Opponents—Philip Rivers (308 pass.), Michael Pittman Jr. (101 rec.), vs. Indianapolis, 11/12/20 (L)

100-YARD RUSHER AND 300-YARD PASSER IN A GAME

By Titans—Derrick Henry (212 rush.) and Ryan Tannehill (366 pass.) vs. Houston, 10/18/20 (W)

By Opponents— Gardner Minshew II (339 pass.) and James Robinson (102 rush.), vs. Jacksonville, 9/20/20 (W)

TWO 100-YARD RUSHERS IN A GAME

By Titans—Chris Johnson (125 yards) and LenDale White (106 yards) at Detroit, 11/27/08 (W)

By Opponents—Arian Foster (115 yards) and Ben Tate (104 yards) vs. Houston, 10/23/11 (L)

TWO 100-YARD RECEIVERS IN A GAME

By Titans—Justin Hunter (109 yards) and Kendall Wright (103 yards) at Oakland, 11/24/13 (W)

By Opponents—Zach Ertz (112 rec.) and Alshon Jeffery (105 rec.), vs. Philadelphia, 9/30/18 (W)

INDIVIDUAL DEFENSE

INTERCEPTION RETURNED FOR TOUCHDOWN

By Titans—Malcolm Butler (38 yards) at Cleveland, 9/8/19 (W)

GAME PREVIEW

TEAM NOTES

PLAYER NOTES

By Opponents—Trumaine Johnson (31 yards), vs. New York Jets, 12/2/18 (W)

FUMBLE RETURNED FOR TOUCHDOWN

By Titans—Desmond King II (63 yards) vs. Chicago, 11/8/20 (W)

By Opponents—Yannick Ngakoue (67 yards) vs. Jacksonville, 12/31/17 (W)

SAFETY SCORED

By Titans—Browns quarterback Baker Mayfield sacked in end zone by Cameron Wake, at Cleveland, 9/8/19 (W)

By Opponents—Cameron Batson tackled in end zone vs. Jacksonville, 12/6/18 (W)

THREE INTERCEPTIONS

By Titans—Kevin Byard (3) at Cleveland, 10/22/17 (W)

By Opponents—Glover Quin (3) at Houston, 11/28/10 (L)

TWO INTERCEPTIONS

By Titans—Malcolm Butler (2) vs. Buffalo, 10/13/20 (W)

By Opponents—Reshad Jones at Miami, 9/9/18 (L)

THREE SACKS

By Titans—Jason Jones (3.5) vs. Pittsburgh, 12/21/08 (W)

By Opponents—Jordan Phillips, vs. Buffalo, 10/6/19 (L)

POSTSEASON: THE LAST TIME THE TENNESSEE TITANS ...

GAMES WON (PLAYOFFS)

WON BY SCORING IN THE LAST TWO MINUTES OF REGULATION

By Titans—Gary Anderson 46-yard field goal with 0:29 remaining, at Baltimore, 1/3/04 (W)

By Opponents—Matt Stover 43-yard field goal with 0:53 remaining, vs. Baltimore, 1/10/09 (L)

WON OVERTIME GAME

By Titans—Tennessee 34, vs. Pittsburgh 31, 1/11/03 (W)

By Opponents—at Buffalo 41, Houston 38, 1/3/93 (L)

WON BY 20 OR MORE POINTS

By Titans/Oilers—Never Happened

By Opponents—at New England 35, Tennessee 14, 1/13/18 (L)

WON BY SHUTOUT

By Titans/Oilers—Never Happened

By Opponents—Never Happened

TEAM SCORING (PLAYOFFS)

SCORED 50 POINTS

By Titans/Oilers—Never Happened

By Opponents—at Oakland 56, Houston 7, 12/21/69 (L)

SCORED 40 POINTS

By Titans/Oilers—Never Happened

By Opponents—at Oakland 41, Tennessee 24, 1/19/03 (L)

SCORED 20 POINTS IN A QUARTER

By Titans—Never in Titans era (since 1999)

By Oilers—21 points in second quarter, at Buffalo, 1/3/93 (L)

By Opponents—21 points in second quarter, at New England, 1/13/18 (L)

SCORED 30 POINTS IN A HALF

By Titans/Oilers—Never Happened

By Opponents—35 points in second half, at Buffalo, 1/3/93 (L)

SCORED TOUCHDOWNS ON OFFENSE. DEFENSE AND SPECIAL TEAMS

By Titans/Oilers—Never Happened

By Opponents—Never Happened

SCORED A TOUCHDOWN ON FIRST OFFENSIVE POSSESSION

By Titans—Anthony Firkser 12-yard pass from Ryan Tannehill, at New England, 1/4/20 (W)

By Opponents—Bethel Johnson 41-yard pass from Tom Brady, at New England, 1/10/04 (L)

TEAM YARDAGE TOTALS (PLAYOFFS)

500 TOTAL NET YARDS

By Titans/Oilers—Never Happened

By Opponents—at Baltimore (530 yards), 1/11/20 (W)

400 TOTAL NET YARDS

By Titans—vs. Pittsburgh (430 yards), 1/11/03

By Opponents—at Kansas City (404 yards), 1/19/20 (L)

POSTSEASON: THE LAST TIME THE TENNESSEE TITANS ...

TEAM DEFENSE (PLAYOFFS)

HELD OPPONENT WITHOUT A TOUCHDOWN

GAME PREVIEW

By Titans—Never in Titans era (since 1999)

By Oilers—Houston 10, at San Diego 3, 12/24/61 (W)

By Opponents—at San Diego 17, Tennessee 6, 1/6/08 (L)

HELD OPPONENT TO 200 OR FEWER NET YARDS OF OFFENSE

By Titans—vs. Baltimore (134 net yards), 1/7/01 (L)

By Opponents—vs. Buffalo (194 net yards), 1/8/00 (W)

HELD OPPONENT TO 50 OR FEWER YARDS RUSHING

By Titans—vs. Baltimore (50 yards), 1/10/09 (L) By Opponents—vs. Kansas City (39 yards), 1/16/94 (L)

HELD OPPONENT TO 100 OR FEWER NET YARDS PASSING

By Titans—vs. Buffalo (97 net yards), 1/8/00 (W)

By Opponents—at Baltimore (83 net yards), 1/11/20 (W)

SEVEN OR MORE SACKS BY TEAM

By Titans/Oilers—Never Happened

By Opponents—at New England (8 sacks), 1/13/18 (L)

SPECIAL TEAMS (PLAYOFFS)

KICKOFF RETURNED FOR TOUCHDOWN

By Titans—Derrick Mason (80 yards) at Jacksonville, 1/23/00 (W)

By Opponents—Never Happened

RETURNED OPENING KICKOFF FOR TOUCHDOWN

By Titans/Oilers—Never Happened

By Opponents—Never Happened

PUNT RETURNED FOR TOUCHDOWN

By Titans/Oilers—Never Happened

By Opponents—Never Happened

FIELD GOAL BLOCKED

By Titans/Oilers—Never Happened

By Opponents—Richard Seymour at New England (Gary Anderson), 1/10/04 (L)

FIELD GOAL BLOCKED, RETURNED FOR TD

By Titans/Oilers—Never Happened

By Opponents—Anthony Mitchell (90 yards) vs. Baltimore (Al Del Greco's FG blocked by Keith Washington), 1/7/01 (L)

PUNT BLOCKED

By Titans—Chris Coleman vs. Baltimore (Kyle Richardson, twice), 1/7/01 (L)

By Opponents—Jerry Olsavsky vs. Pittsburgh (Greg Montgomery), 12/31/89 (L)

PUNT BLOCKED AND RETURNED FOR TD

By Titans/Oilers—Never Happened

By Opponents—Never Happened

FIVE FIELD GOALS

By Titans/Oilers—Never Happened

By Opponents—Never Happened

FOUR FIELD GOALS

By Titans—Al Del Greco at Indianapolis, 1/16/00 (W)

By Opponents—Gary Anderson (OT) vs. Pittsburgh, 12/31/89 (L)

THREE FIELD GOALS

By Titans—Al Del Greco (4) at Indianapolis, 1/16/00 (W)

By Opponents—Jeff Reed vs. Pittsburgh, 1/11/03 (W)

MISSED PAT (KICK)

By Titans/Oilers—Never Happened

By Opponents—David Treadwell (Wide Left) at Denver, 1/4/92 (L)

TWO-POINT CONVERSIONS (PLAYOFFS)

TWO-POINT CONVERSION MADE

By Titans/Oilers—Never Happened

By Opponents—Plaxico Burress (pass from Hines Ward) vs. Pittsburgh, 1/11/03 (W)

TWO-POINT CONVERSION FAILED

By Titans—at New England (run failed), 1/4/20 (W)

By Opponents—at Baltimore (pass failed), 1/11/20 (W)

INDIVIDUAL OFFENSIVE PERFORMANCES (PLAYOFFS)

INDIVIDUAL WITH 200 SCRIMMAGE YARDS

By Titans—Derrick Henry (202 yards) at Baltimore, 1/11/20 (W)

By Opponents—Never Happened

RUSHING TOUCHDOWN AND RECEIVING TOUCHDOWN

By Titans—Never in Titans era (since 1999)

By Oilers—Allen Pinkett at Cleveland, 12/24/88 (W)

By Opponents—James White at New England, 1/13/18 (L)

RUSHING TOUCHDOWN AND PASSING TOUCHDOWN

By Titans—Ryan Tannehill at Baltimore, 1/11/20 (W)

By Opponents—Patrick Mahomes at Kansas City, 1/19/20 (L)

INDIVIDUAL RUSHING (PLAYOFFS)

200 YARDS RUSHING

By Titans/Oilers—Never Happened

By Opponents—Never Happened

150 YARDS RUSHING

By Titans—Derrick Henry (195 yards) at Baltimore, 1/11/20 (W)

By Opponents—Paul Lowe (165 yards) vs. Los Angeles Chargers, 1/1/61 (W)

100 YARDS RUSHING

By Titans—Derrick Henry (195 yards) at Baltimore, 1/11/20 (W)

By Opponents—Fred Taylor (110 yards) at Jacksonville, 1/23/00 (W)

CONSECUTIVE 100-YARD RUSHING GAMES

By Titans—Derrick Henry at New England (182 yards), 1/4/20 (W), at Baltimore (195 yards), 1/11/20 (W)

30 OR MORE CARRIES

By Titans—Derrick Henry (30) at Baltimore, 1/11/20 (W)

By Opponents—Never Happened

RUSHING PLAY OF 80 OR MORE YARDS

By Titans/Oilers—Never Happened

By Opponents—Never Happened

RUSHING PLAY OF 50 OR MORE YARDS

By Titans—Derrick Henry (66 yards) at Baltimore, 1/11/20 (W)

By Opponents—Never Happened

THREE TOUCHDOWNS RUSHING

By Titans/Oilers—Never Happened

By Opponents—Never Happened

TWO TOUCHDOWNS RUSHING

By Titans—Steve McNair at Oakland, 1/19/03 (L)

By Opponents—Antowain Smith vs. Buffalo, 1/8/00 (W)

INDIVIDUAL PASSING (PLAYOFFS)

400 YARDS PASSING

By Titans/Oilers—Never Happened

By Opponents—Kurt Warner (414 yards) vs. St. Louis, 1/30/00 (L)

300 YARDS PASSING

By Titans—Steve McNair (338 yards) vs. Pittsburgh, 1/11/03 (W)

By Opponents—Lamar Jackson (365 yards), at Baltimore, 1/11/20 (W)

CONSECUTIVE 300-YARD PASSING GAMES Playoffs:

By Titans/Oilers—Never Happened

POSTSEASON: THE LAST TIME THE TENNESSEE TITANS ...

FIVE TOUCHDOWN PASSES

By Titans/Oilers—Never Happened

By Opponents-Daryle Lamonica (6) at Oakland, 12/21/69 (L)

FOUR TOUCHDOWN PASSES

By Titans—Never in Titans era (since 1999)

By Oilers—Warren Moon at Buffalo. 1/3/93 (L)

By Opponents—Frank Reich at Buffalo. 1/3/93

50 OR MORE PASS ATTEMPTS

By Titans—Never in Titans era (since 1999)

By Oilers-Warren Moon (50 att) at Buffalo,

By Opponents-Lamar Jackson (59 att), at Baltimore, 1/11/20 (W)

40 OR MORE PASS ATTEMPTS

By Titans—Kerry Collins (42 att) vs. Baltimore, 1/10/09 (L)

By Opponents-Lamar Jackson (59 att), at Baltimore, 1/11/20 (W)

30 OR MORE COMPLETIONS

By Titans—Never in Titans era (since 1999)

By Oilers— Warren Moon (32 comp) vs. Kansas City, 1/16/94 (L)

By Opponents-Lamar Jackson (31 comp), at Baltimore, 1/11/20 (W)

NO SACKS ALLOWED

By Titans—at Baltimore, 1/3/04 (W)

By Opponents—at New England, 1/4/20 (W)

COMPLETION OF 80 OR MORE YARDS

By Titans/Oilers—Never Happened

By Opponents—Never Happened

COMPLETION OF 50 OR MORE YARDS

By Titans—Never in Titans era (since 1999)

By Oilers- Dan Pastorini (71 yards) at New England, 12/31/78 (L)

By Opponents-Patrick Mahomes (60 yards), at Kansas City, 1/19/20 (L)

INDIVIDUAL RECEIVING (PLAYOFFS)

200 YARDS RECEIVING

By Titans/Oilers—Never Happened

By Opponents—Never Happened

150 YARDS RECEIVING

By Titans/Oilers—Never Happened

By Opponents—Isaac Bruce (162 yards) vs. St. Louis, 1/30/00 (L)

100 YARDS RECEIVING

By Titans-Justin Gage (135 yards) vs. Baltimore, 1/10/09 (L)

By Opponents—Sammy Watkins (114 yards), at Kansas City, 1/19/20 (L)

CONSECUTIVE 100-YARD RECEIVING GAMES

By Titans—Never in Titans era (since 1999)

By Oilers—Ernest Givins at Denver (111 yards), 1/4/92 (L), at Buffalo (117 yards), 1/3/93 (L)

10 OR MORE RECEPTIONS

By Titans-Justin Gage (11 rec.) vs. Baltimore, 1/10/09 (L)

By Opponents-Danny Amendola (11 rec.) at New England, 1/13/18 (L)

RECEPTION OF 80 OR MORE YARDS

By Titans/Oilers—Never Happened

By Opponents—Never Happened

RECEPTION OF 50 OR MORE YARDS

By Titans—Never in Titans era (since 1999)

By Oilers- Ken Burrough (71 yards) at New England, 12/31/78 (L)

By Opponents-Sammy Watkins (60 yards), at Kansas City, 1/19/20 (L)

THREE TOUCHDOWN RECEPTIONS

By Titans/Oilers—Never Happened

By Opponents—Andre Reed at Buffalo, 1/3/93

TWO TOUCHDOWN RECEPTIONS

By Titans/Oilers—Corey Davis at New England, 1/13/18 (L)

By Opponents-Tyreek Hill, at Kansas City, 1/19/20 (L)

COMBINED OFFENSIVE PERFORMANCES BY **TEAMMATES (PLAYOFFS)**

100-YARD RUSHER AND 100-YARD RECEIVER **IN A GAME**

By Titans/Oilers—Never Happened

By Opponents—Lamar Jackson (143 rush.) and Marquis Brown (126 rec.), at Baltimore, 1/11/20 (W)

100-YARD RUSHER, 100-YARD RECEIVER AND 300-YARD PASSER IN A GAME

By Titans/Oilers—Never Happened

By Opponents-Lamar Jackson (143 rush.), Lamar Jackson (365 pass.) and Marquis Brown (126 rec.), at Baltimore, 1/11/20 (W)

300-YARD PASSER AND 100-YARD RECEIVER IN A GAME

By Titans—Steve McNair (338 pass.) and Frank Wycheck (123 rec.) vs. Pittsburgh, 1/11/03 (W)

By Opponents—Lamar Jackson (365 pass.) and Marquis Brown (126 rec.), at Baltimore, 1/11/20 (W)

100-YARD RUSHER AND 300-YARD PASSER IN A GAME

By Titans/Oilers—Never Happened

By Opponents-Lamar Jackson (143 rush. and 365 pass.), at Baltimore, 1/11/20 (W)

TWO 100-YARD RUSHERS IN A GAME

By Titans/Oilers—Never Happened

By Opponents—Hewritt Dixon (144 vards) and Pete Banaszak (116 yards) at Oakland, 12/31/67

TWO 100-YARD RECEIVERS IN A GAME

By Titans—Never in Titans era (since 1999)

By Oilers-Mike Barber (112 yards) and Ken Burrough (103 yards) at Miami, 12/24/78 (W)

By Opponents—Chris Chambers (121 yards) and Vincent Jackson (114 yards) at San Diego, 1/6/08 (L)

INDIVIDUAL DEFENSE (PLAYOFFS)

INTERCEPTION RETURNED FOR TOUCHDOWN

By Titans-Logan Ryan (9 yards) at New England, 1/4/20 (W)

By Opponents-Will Demps (56 yards), at Baltimore, 1/3/04 (W)

FUMBLE RETURNED FOR TOUCHDOWN

By Titans/Oilers—Never Happened

By Opponents—Never Happened

SAFETY SCORED

By Titans-Josh Evans and Jason Fisk (sacked Mark Brunell), at Jacksonville, 1/23/00 (W)

By Opponents- Dan Pastorini ran out of the End Zone, at Miami, 12/24/78 (W)

THREE INTERCEPTIONS

By Titans—Never in Titans era (since 1999)

By Oilers-Vernon Perry (4*) at San Diego, 12/29/79 (W)

By Opponents—Never Happened

TWO INTERCEPTIONS

By Titans—Never in Titans era (since 1999)

By Oilers-Bubba McDowell vs. N.Y. Jets, 12/29/91 (W)

By Opponents-Johnny Robinson vs. Dallas Texans, 12/23/62 (L)

THREE SACKS

By Titans—Never in Titans era (since 1999)

By Oilers-Andy Dorris vs. Denver, 12/23/79 (W)

By Opponents-Willie McGinest at New England, 1/10/04 (L)

LAST TIME IN A SEASON THE TITANS ...

TEAM OFFENSE

Ranked 1st in Overall Offense — 1990

Ranked 1st in Rushing Offense — 1967 (AFL)

 ${\bf Ranked~1st~in~Passing~Offense} - 1992$

TEAM DEFENSE

Ranked 1st in Overall Defense — 2000

Ranked 1st in Rushing Defense - 2003

Ranked 1st in Passing Defense — 2000

GAMES WON (REGULAR SEASON)

10 Wins — 2008 (13-3)

11 Wins — 2008 (13-3) **12 Wins** — 2008 (13-3) **13 Wins** — 2008 (13-3)

ADVANCED IN PLAYOFFS

Wild Card Round — 2019

Divisional Round — 2019

Conference Championship — 2019

Super Bowl — 1999

RUSHING

1,000 Yards — Derrick Henry (1,532), 2020

1,500 Yards — **Derrick Henry** (1,532), 2020 **2,000 Yards** — Chris Johnson (2,006), 2009

300 Attempts — Derrick Henry (303), 2019

400 Attempts — Eddie George (403), 2000

10 Touchdowns — Derrick Henry (14), 2020

15 Touchdowns — Derrick Henry (16), 2019

PASSING

3,000 Yards — Ryan Tannehill (3,209), 2020

3,500 Yards — Matt Hasselbeck (3,571), 2011

4,000 Yards — Warren Moon (4,690), 1991

400 Attempts — Ryan Tannehill (403), 2020

500 Attempts — Matt Hasselbeck (518), 2011

600 Attempts — Warren Moon (655), 1991

20 Touchdowns — Ryan Tannehill (28), 2020

30 Touchdowns — Warren Moon (33), 1990

90.0 Passer Rating — Ryan Tannehill (117.5), 2019

100.0 Passer Rating — Ryan Tannehill (117.5), 2019

RECEIVING

80 Receptions — Delanie Walker (94), 2015

90 Receptions — Delanie Walker (94), 2015

100 Receptions — Haywood Jeffires (100), 1991

1,000 Yards — **A.J. Brown** (1,051), 2019

1,500 Yards — Charlie Hennigan (1,546), 1964

10 Touchdowns — Drew Bennett (11), 2004

15 Touchdowns — Bill Groman (17), 1961

SCORING

100 Points — Derrick Henry (108), 2019

110 Points — Ryan Succop (136), 2017

120 Points — Ryan Succop (136), 2017

130 Points — Ryan Succop (136), 2017

30 Field Goals — Ryan Succop (35), 2017

35 Field Goals — Ryan Succop (35), 2017

10 Touchdowns — Derrick Henry (14), 2020

15 Touchdowns — Derrick Henry (18), 2019

DEFENSE

7 Interceptions — Kevin Byard (8), 2017

8 Interceptions — Kevin Byard (8), 2017

9 Interceptions — Mike Reinfeldt (12), 1979

10 Interceptions — Mike Reinfeldt (12), 1979

10 Sacks — Brian Orakpo (10.5), 2016 12 Sacks — Jason Babin (12.5), 2010 14 Sacks — Jevon Kearse (14.5), 1999

150 Tackles — Wesley Woodyard (172), 2017

175 Tackles — Keith Bulluck (180), 2002

200 Tackles — Gregg Bingham (212), 1980

TITANS RECORDS AT A GLANCE

Team record holders in major statistical categories

SCORING

Week 15: Titans vs. Lions

Points (Game) — 30 by Billy Cannon (5 TDs) at N.Y. Titans, 12/10/61

Points (Season) — 136 by Al Del Greco, 1998; by Ryan Succop, 2017

Points (Career) — 1,060 by Al Del Greco, 1991-00

Touchdowns (Game) — 5 by Billy Cannon at N.Y. Titans, 12/10/61

Touchdowns (Season) — 19 by Earl Campbell, 1979 Touchdowns (Career) — 74 by Eddie George, 1996-03

Field Goals (Game) — 8 by Rob Bironas at Hou., 10/21/07

Field Goals (Season) — 36 by Al Del Greco, 1998

Field Goals (Career) — 246 by Al Del Greco, 1991-00

RUSHING

Rushing Yards (Game) — 238 by Derrick Henry vs. Jax, 12/6/18

Rushing Yards (Season) — 2,006 by Chris Johnson, 2009

Rushing Yards (Career) — 10,009 by Eddie George, 1996-03

Rushing Touchdowns (Game) — 4 by Earl Campbell vs. Mia., 11/20/78;

Lorenzo White vs. Cle., 12/9/90; Derrick Henry vs. Jax, 12/6/18

Rushing Touchdowns (Season) — 19 by Earl Campbell, 1979

Rushing Touchdowns (Career) — 73 by Earl Campbell, 1978-84

PASSING

Passing Yards (Game) — 527 by Warren Moon at K.C., 12/16/90

Passing Yards (Season) — 4,690 by Warren Moon, 1991

Passing Yards (Career) — 33,685 by Warren Moon, 1984-93

Passing Touchdowns (Game) — 7 by George Blanda vs. N.Y. Titans,

11/19/61

Passing Touchdowns (Season) — 36 by George Blanda, 1961

Passing Touchdowns (Career) — 196 by Warren Moon, 1984-93

Passer Rating (Game) — 158.3 by Chris Chandler at Cin., 9/24/95

Passer Rating (Season) — 117.5 by Ryan Tannehill, 2019 Passer Rating (Career) — 90.5 by Marcus Mariota, 2015-19

RECEIVING

Receptions (Game) — 13 (three times, last by Drew Bennett at Oak., (12/19/04)

Receptions (Season) — 101 by Charlie Hennigan, 1964

Receptions (Career) — 542 by Ernest Givins, 1986-94

Receiving Yards (Game) — 272 by Charlie Hennigan at Bos., 10/13/61

Receiving Yards (Season) — 1,746 by Charlie Hennigan, 1961

Receiving Yards (Career) — 7,935 by Ernest Givins, 1986-94

Receiving Touchdowns (Game) — 3 (17 times, last by Kenny Britt vs. Phi.. 10/24/10)

Receiving Touchdowns (Season) — 17 by Bill Groman, 1961

Receiving Touchdowns (Career) — 51 by Charlie Hennigan, 1960-66

PUNTING

Punts (Game) — 11 (twice by Rich Camarillo, last at Pit., 12/3/95)

Punts (Season) — 96 by Rich Camarillo, 1994

Punts (Career) — 870 by **Brett Kern**, 2009-20

PUNT RETURNS

Punt Return Yards (Game) — 160 by Darius Reynaud vs. Jax., 12/30/12

Punt Return Average (Season) — 15.4 by Billy Johnson, 1977

Punt Return Average (Career) — 13.2 by Billy Johnson, 1974-80

KICKOFF RETURNS

Kickoff Return Yards (Game) — 240 by Bobby Jancik at Oak.,

Kickoff Return Average (Season) — 31.7 by Darius Jennings, 2018 Kickoff Return Average (Career) — 26.5 by Bobby Jancik, 1962-67

INTERCEPTIONS

Interceptions (Game) — 3 (nine times, last by Kevin Byard at Cle., 10/22/17)

Interceptions (Season) — 12 by Freddy Glick, 1963; by Mike Reinfeldt, 1979

Interceptions (Career) — 45 by Jim Norton, 1960-68

SACKS

Sacks (Game) — 4 (five times, last by William Fuller vs. Pit., 11/28/93)

Sacks (Season) — 17 by Elvin Bethea, 1973

Sacks (Career) - 105 by Elvin Bethea, 1968-83

| Tennesse | eTitans.co | m/Med | ia | | | | ١ | Neek 1 | 5: Titan | s vs. Li | ons | | | | | | | F | Page 107 | of 1 |
|----------------------------------|------------|---------|---------|-----------|-----------|---------|-------|---------|----------|----------|----------|----------|-------|-------|-------|------|------|--------|----------|------|
| | | | T | ENN | ESSE | ΕT | ITAN | IS 2 | 020 | PAI | RTIC | IPAT | ION | CH/ | ART | | | | | |
| | 9/14 | 9/20 | 9/27 | 10/13 | 10/18 | 10/25 | 11/1 | 11/8 | 11/12 | 11/22 | 11/29 | 12/6 | 12/13 | 12/20 | 12/27 | 1/3 | I | Season | Totals | |
| Player | @Den | Jax | @Min | Buf | Hou | Pit | @Cin | Chi | Ind | @Bal | @Ind | Cle | @Jax | Det | @GB | @Hou | GP | GS | DNP | IA |
| dams, Paul | X | X | X | Χ | X | Χ | PS | PS | PS | PS | PS | PS | PS | | | | 0 | 0 | 0 | 0 |
| Allen, Ryan | | X | X | Χ | X | Χ | Χ | Р | IA | PS | Χ | X | X | | | | 1 | 0 | 0 | 1 |
| Bates, Daren | PS | PS | PS | Р | Р | Р | Р | Р | Р | Р | Р | Р | P | | | | 10 | 0 | 0 | 0 |
| Batson, Camero | on PS | Р | WR | R/PSC | P | PS | PS | Р | Р | Р | Р | Р | P | | | | 9 | 1 | 0 | 0 |
| Beasley Jr., Vic. | IA | IA | Р | Р | Р | Р | Р | Χ | X | Χ | Χ | Χ | X | | | | 5 | 0 | 0 | 2 |
| Blasingame, Kh | ari P | FB | Р | R/C | FB | Р | Р | FB | FB | FB | FB | Р | Р | | | | 12 | 6 | 0 | 0 |
| Borders, Breon . | X | X | PS | R/PSC | R/PSC | PS | Р | CB | СВ | CB | CB | CB | IR | | | | 6 | 5 | 0 | 0 |
| Brewer, Aaron. | P | DNP | IA | Р | DNP | Р | DNP | Р | Р | LG | Р | Р | P | | | | 9 | 1 | 3 | 1 |
| Brinkley, Beau. | P | Р | Р | Р | Р | Р | Р | X | X | X | X | X | X | | | | 7 | 0 | 0 | 0 |
| Brown, A.J | WR | IA | IA | Р | WR | WR | WR | WR | Р | WR | WR | WR | WR | | | | 11 | 9 | 0 | 2 |
| Brown, Jayon | ILB | ILB | ILB | ILB | ILB | ILB | ILB | ILB | ILB | ILB | IR | IR | IR | | | | 10 | 10 | 0 | 0 |
| Brown, Miles | X | X | X | Χ | Х | X | X | X | PS | PS | PS | PS | PS | | | | 0 | 0 | 0 | 0 |
| Butler, Malcolm. | CB | CB | CB | CB | CB | CB | CB | CB | СВ | CB | CB | CB | CB | | | | 13 | 13 | 0 | 0 |
| Byard, Kevin | FS | FS | FS | FS | FS | FS | FS | FS | FS | FS | FS | FS | FS | | | | 13 | 13 | 0 | 0 |
| Clowney, Jadev | eon OLB | OLB | OLB | OLB | OLB | OLB | OLB | IA | OLB | IR | IR | IR | IR | | | | 8 | 8 | 0 | 1 |
| compton, Will. | P | Р | Р | Р | IA | Р | PS | PS | PS | Р | ILB | Р | Р | | | | 9 | 1 | 0 | 1 |
| Correa, Kamale | i P | Р | Р | IA | X | Χ | X | Χ | Х | Χ | X | Χ | X | | | | 3 | 0 | 0 | 1 |
| Crawford, Jack | P | DE | DE | DE | Р | Р | Р | DE | Р | DE | DE | DE | DE | | | | 13 | 8 | 0 | 0 |
| ruikshank, Dar | neIR | IR | IR | IR | IR | Р | IA | Р | IR | IR | IR | IR | IR | | | | 2 | 0 | 0 | 1 |
| Daniel, Trevor. | X | Χ | Χ | X | X | Χ | Χ | PS | Р | Р | Χ | PS | R/PSC | | | | 2 | 0 | 0 | 0 |
| Davis II, Jamal . | PS | Χ | Х | X | X | Χ | Х | Х | Х | Χ | Х | Χ | Х | | | | 0 | 0 | 0 | 0 |
| oavis, Corey | WR | WR | WR | R/C | R/C | WR | WR | WR | Р | Р | WR | WR | WR | | | | 11 | 9 | 0 | 0 |
| avis, Nate | | RG | RG | RG | RG | RG | RG | RG | RG | RG | RG | RG | RG | | | | 13 | 13 | 0 | 0 |
| Dickerson, Matt. | | Р | IA | Р | IA | IA | IA | IA | IA | Р | Р | Р | Р | | | | 7 | 0 | 0 | 6 |
| ouglas, Jamil . | | IA | Р | Р | Р | Р | Р | Р | Р | Р | Р | Р | Р | | | | 11 | 0 | 0 | 2 |
| zubnar, Nick | | Р | Р | Р | Р | Р | Р | Р | Р | Р | Р | Р | Р | | | | 13 | 0 | 0 | 0 |
| vans, Darrynto | | IA | Р | P | IR | IR | İR | IR | IR | IR | İR | IR | IA | | | | 2 | 0 | 0 | 3 |
| vans, Rashaar | | ILB | ILB | ILB | ILB | ILB | ILB | ILB | ILB | ILB | ILB | ILB | ILB | | | | 13 | 13 | 0 | 0 |
| irkser, Anthony | | Р | Р | TE | Р | Р | Р | Р | Р | Р | Р | Р | Р | | | | 13 | 1 | 0 | 0 |
| oreman, D'Ont | | X | X | PS | PS | PS | Р | Р | P | P | Р | P | IA | | | | 6 | 0 | 0 | 1 |
| ulton, Kristian | | Р | Р | IA | СВ | СВ | İR | IR | IR | IR | İR | IR | IR | | | | 5 | 2 | 0 | 1 |
| Sostkowski, Ste | | Р | Р | Р | Р | Р | Р | Р | Р | Р | Р | Р | Р | | | | 13 | 0 | 0 | 0 |
| lenry, Derrick. | • | RB | RB | RB | RB | RB | RB | RB | RB | RB | RB | RB | RB | | | | 13 | 13 | 0 | 0 |
| lesse, Parker. | | Χ | X | X | X | PS | PS | PS | PS | PS | PS | PS | PS | | | | 0 | 0 | 0 | 0 |
| Iollister, Cody | | PS | PS | P | PS | PS | PS | PS | PS | PS | PS | PS | PS | | | | 2 | 0 | 0 | 0 |
| looker, Amani | | P | P | P | Р | P | P | P | Р | SS | P | P | S | | | | 13 | 2 | 0 | 0 |
| ludson, Tommy | | PS | PS | P/SUS | P/SUS | P/SUS | P/SUS | P/SUS | P/SUS | | PS | PS | PS | | | | 0 | 0 | 0 | 0 |
| lumphries, Ada | | Р | WR | R/C | Р | Р | Р | IA | IA | IA | IA | Р | IR | | | | 7 | 1 | 0 | 4 |
| ackson, Adore | | IR | IR | IR | IR | IR | IR | IR | IA | IA | IA | IA | IA | | | | 0 | 0 | 0 | 5 |
| lackson, Chris | | Р | IA | СВ | IA | Р | DB | Р | Р | Р | R/C | R/C | Р | | | | 9 | 3 | 0 | 2 |
| ones, Ben | | C | C | C | С | C | С | C | C | C | C | C | C | | | | 13 | 13 | 0 | 0 |
| ones, DaQuan. | | NT | NT | NT | NT | NT | NT | NT | NT | NT | NT | NT | NT | | | | 13 | 13 | 0 | 0 |
| loseph, Johnath | | СВ | СВ | СВ | СВ | Р | СВ | Χ | X | Χ | X | Χ | X | | | | 7 | 6 | 0 | 0 |
| Kalu, Joshua | | P | Р | P | P | ΙA | P | P | P | P | P | Р | P | | | | 12 | 0 | 0 | 1 |
| Celly, Dennis | | RT | RT | RT | RT | RT | RT | RT | RT | RT | RT | RT | RT | | | | 13 | 13 | 0 | 0 |
| Kemp, Brandon. | | PS | PS | PS | PS | PS | PS | PS | PS | PS | PS | PS | PS | | | | 0 | 0 | 0 | 0 |
| Kern, Brett | | Р | Р | P | P | Р | P | IR | IR | IR | P | Р | P | | | | 10 | 0 | 0 | 0 |
| (ing II, Desmon | | X | X | X | X | X | X | СВ | СВ | Р | CB | P | P | | | | 6 | 3 | 0 | 0 |
| (izer, DeShone. | | Χ | Χ | X | X | Χ | X | X | X | Χ | PS | PS | PS | | | | 0 | 0 | 0 | 0 |
| andry III, Harol | | OLB | OLB | OLB | OLB | OLB | OLB | OLB | OLB | OLB | OLB | OLB | OLB | | | | 13 | 13 | 0 | 0 |
| ewan, Taylor | | LT | LT | LT | LT | IR | IR | IR | IR | IR | IR | IR | IR | | | | 5 | 5 | 0 | 0 |
| ong Jr., David . | | P | P | P | P | IA | P | Р | P | R/C | P | ILB | ILB | | | | 11 | 2 | 0 | 1 |
| /labin, Greg | | X | PS | PS | PS | X | X | X | PS | DNP | X | X | X | | | | 0 | 0 | 1 | 0 |
| //ack, Isaiah | | IA | Р | P | P | P | P | X | X | Х | X | X | X | | | | 6 | 0 | 0 | 1 |
| icCann, Tucke | | PS | PS | PS | PS | PS | PS | PS-I | PS-I | PS-I | PS-I | PS-I | PS-I | | | | | 0 | 0 | 0 |
| AcKinney, Antho | | R/O | R/O | R/O | R/O | R/O | R/O | R/O | R/O | R/O | R/O | R/O | R/O | | | | 0 | 0 | 0 | 0 |
| 1cNichols, Jere | - | P | P | P | P | P | P | P | P | P | P | P | P | | | | 13 | 0 | 0 | 0 |
| filton, Chris | - | P | P | P | P | P | P | P | PS | P | P | P | P | | | | 12 | 0 | 0 | 0 |
| funyer, Daniel . | | Р | P | ΙA | IA | ΙA | ΙA | X | PS | PS | PS | PS | PS | | | | 3 | 0 | 0 | 4 |
| furchison, Larre | | Р | P | P | P | P | P | P | P | IA | IA | IA | P | | | | 9 | 0 | 0 | 4 |
| lelson, Picasso | | PS | X | X | X | X | X | X | X | X | X | X | X | | | | 0 | 0 | 0 | 0 |
| leison, Picasso lewhouse, Mar | | | X | X | | X | X | X | X | X | PS | DNP | P | | | | | 0 | 1 | 0 |
| | | X | X PS | X P | X | X PS | | | | | | | P | | | | 1 4 | | 1 | 1 |
| orr, Kareem | | PS v | | | | | P | IA × | DNP | IR | IR IA | IR De | | | | | 1 ' | 0 | | |
| Orzech, Matt | | X | X | Х | X | Х | X | Х | IA | IA | IA | PS | PS | | | | 0 | 0 | 0 | 3 |
| Overton, Matt | | X | X | PS | PS | PS | PS | P | Р | P | P P | P P | P | | | | 6 | 0 | 0 | 0 |
| Perry, Senorise | | Р | IR | IR D/O | IR D/O | IR | IR | IR | IR | Р | Р | Р | P | | | | 6 | 0 | 0 | 0 |
| ruitt, MyCole. | | Р | Р | R/C | R/C | TE | TE | Р | IA | IA | IA | TE | P | | | | 8 | 4 | 0 | 3 |
| uessenberry, [| | PS | PS | Р | PS | Р | Р | P | P | Р | LT | LT | LT | | | | 9 | 3 | 0 | 0 |
| Ray, Wyatt | | PS | PS | PS | PS | PS | PS | Р | PS | PS | PS | PS | IA | | | | 1 | 0 | 0 | 1 |
| Paymond Kalif | D | \//D | D | \//D | Ь | D | D | D | 1A/D | D | D | D | | | | | 1 12 | 2 | 0 | Λ |

Ρ

WR

Raymond, Kalif P

WR

Р

Ρ

Р

WR

Ρ

Ρ

Ρ

IA P

13

GAME PREVIEW

TEAM NOTES

PLAYER NOTES

ROSTERS

TennesseeTitans.com/Media

TENNESSEE TITANS 2020 PARTICIPATION CHART

| | 9/14 | 9/20 | 9/27 | 10/13 | 10/18 | 10/25 | 11/1 | 11/8 | 11/12 | 11/22 | 11/29 | 12/6 | 142/42 | 12/20 | 12/27 | 1/3 | | oocon | Totale | |
|----------------------|--------|------|------|-------|-------|-------|------|------|-------|-------|-------|------|--------|-------|-------|------|----|-------|--------|-----------|
| Diaman | | | | | | | | | 11/12 | 11/22 | | | 12/13 | 12/20 | | | | | Totals | |
| Player | @Den | Jax | @Min | | Hou | Pit | @Cin | Chi | Ind | @Bal | @Ind | Cle | @Jax | Det | @GB | @Hou | GP | GS | DNP | <u>IA</u> |
| Reed, Brooks | | Х | X | X | X | X | X | X | X | X | X | PS | PS | | | | 0 | 0 | 0 | 0 |
| Roberson, Derick . | | IA | IA | IA | P | IA | IA | Р | P | OLB | Р | Р | P | | | | 7 | 1 | 0 | 6 |
| Rogers, Chester | X | Х | PS | PS | PS | PS | PS | PS | PS | PS | PS | PS | PS | | | | 0 | 0 | 0 | 0 |
| Saffold III, Rodger. | LG | LG | LG | LG | LG | LG | LG | LG | LG | IA | LG | LG | LG | | | | 12 | 12 | 0 | 1 |
| Sambrailo, Ty | P | Р | Р | Р | Р | LT | LT | LT | LT | LT | IR | IR | IR | | | | 10 | 5 | 0 | 0 |
| Siemian, Trevor | PS | PS | PS | PS | PS | PS | PS | PS | PS | X | Χ | X | X | | | | 0 | 0 | 0 | 0 |
| Simmons, Jeffery . | DT | DT | DT | R/C | DT | DT | DT | DT | DT | DT | DT | DT | DT | | | | 12 | 12 | 0 | 0 |
| Skipper, Tuzar | X | PS | PS | PS | PS | PS | PS | PS | PS | Р | Р | OLB | OLB | | | | 4 | 2 | 0 | 0 |
| Sloman, Sam | X | X | X | X | X | X | X | X | X | X | PS | PS | PS | | | | 0 | 0 | 0 | 0 |
| Smith, Jonnu | TE | TE | TE | TE | TE | TE | TE | TE | TE | TE | Р | IA | TE | | | | 12 | 11 | 0 | 1 |
| Smith, Kobe | PS | PS | Χ | X | X | Χ | Χ | X | X | Χ | Χ | X | X | | | | 0 | 0 | 0 | 0 |
| Smith, Maurice | X | PS | X | PS | PS | X | X | X | X | X | X | X | X | | | | 0 | 0 | 0 | 0 |
| Smith, Tye | P | Р | Р | Р | Р | CB | IA | IR | IR | IR | Р | Р | CB | | | | 9 | 2 | 0 | 1 |
| Swaim, Geoff | IA | IA | IA | TE | Р | Р | IA | IA | TE | TE | TE | TE | TE | | | | 8 | 6 | 0 | 5 |
| Tannehill, Ryan | QB | QB | QB | QB | QB | QB | QB | QB | QB | QB | QB | QB | QB | | | | 13 | 13 | 0 | 0 |
| Tart, Teair | PS | PS | PS | PS | PS | PS | PS | Р | Р | Р | Р | Р | SUS | | | | 5 | 0 | 0 | 0 |
| Tavecchio, Giorgio | X | X | X | X | Х | Χ | Χ | X | PS | PS | X | X | X | | | | 0 | 0 | 0 | 0 |
| Vaccaro, Kenny | SS | SS | SS | SS | SS | SS | SS | SS | SS | IA | SS | SS | IA | | | | 11 | 11 | 0 | 2 |
| Westbrook-Ikhine, I | NickIA | Р | Р | Р | WR | Р | Р | Р | Р | Р | Р | IA | P | | | | 11 | 1 | 0 | 2 |
| Wilson, Isaiah | . R/C | R/C | R/C | R/C | IA | IA | IA | IA | IA | DNP | Р | SUS | NFI | | | | 1 | 0 | 1 | 5 |
| Woodside, Logan . | . DNP | DNP | DNP | DNP | DNP | DNP | DNP | DNP | Р | Р | Р | DNP | P | | | | 4 | 0 | 9 | 0 |

Starters indicated by position (QB, RB, ILB, etc.); P = played but did not start; DNP = active but did not play; IA = inactive for game; PS = practice squad; PS-I = practice squad injured; P/SUS = practice squad/suspended; X = not on roster; IR = injured reserve; SUS = reserve/suspended; NFI = non-football injury; PUP = physically unable to perform; R/O = reserve/opt-out; R/C = reserve/COVID-19; R/PSC=reserve/practice squad COVID-19

TENNESSEE TITANS 2020 TRANSACTIONS

| | ILMMESSEE IIIAMS I | -ULU IIVA | MOACHIONS |
|--------------------------|--|----------------------|--|
| January 20 | Signed DE AMANI BLEDSOE, RB DALYN DAWKINS, LB NIGEL HARRIS, TE PARKER HESSE, C DANIEL MUNYER, CB KAREEM ORR, OL DAVID QUESSENBERRY, WR TREVION THOMPSON, RB SHAUN WILSON and QB LOGAN WOODSIDE to future contracts | April 29 April 30 | overall); traded a 2020 seventh-ro the Kansas City Chiefs for their 20 DB CHRIS JACKSON (seventh ro Signed free agent G ZAC KERIN Signed free agent RB SENORISE |
| January 21 | Signed OLB JOSH SMITH to a future contract | May 1 | Signed free agent DB IBRAHEIM |
| January 23 | Signed CB KENNETH DURDEN to a future contract | May 6 | Signed free agent CB JOHNATHA |
| January 30 | Hired ANTHONY MIDGET as secondary coach | May 7 | Signed the following undrafted |
| February 3 February 6 | Signed TE COLE HERDMAN to a future contract Hired JIM HASLETT as inside linebackers coach; elevated RYAN CROW to assistant special teams coach, MATT EDWARDS to defensive assistant and SCOTT BOOKER to safeties coach | · | BREWER, LB CALE GARRET LB KHAYLAN KEARSE-THOM/ WR MASON KINSEY, K TUCKE MCKINNEY, RB CAMERON SCA DT TEAIR TART, WR NICK W |
| February 24 | Hired ZAK KUHR as defensive quality control | M . 07 | KRISTIAN WILKERSON and WR |
| March 11 | Terminated vested veteran CB CHRIS MILTON | May 27 | Signed fifth-round choice DL LA seventh-round choice DB CHRIS . |
| March 12 | Signed free agent CB CHRIS MILTON; terminated vested veterans RB DION LEWIS and OLB CAMERON WAKE | June 22 | Signed seventh-round choice QB |
| March 13 | Terminated vested veteran K RYAN SUCCOP ; terminated vested veteran TE DELANIE WALKER with failed physical | July 22 July 26 | Signed third-round choice RB DAF Terminated vested veteran G ZAC |
| March 16 | Designated RB DERRICK HENRY as the Franchise Player | | BLEDSOE, LB NIGEL HARRIS, WR TREVION THOMPSON; wai |
| March 19 | Traded DT JURRELL CASEY to the Denver Broncos for their 2020 seventh-round selection (237th overall) | | non-football injury |
| March 21 | Signed unrestricted free agent T DENNIS KELLY | July 28 | Signed second-round choice (terminated vested veteran OLB J0 |
| March 24 | Signed unrestricted free agent TE MYCOLE PRUITT | | LB JAYON BROWN and WR CO |
| March 25 | Signed free agent T TY SAMBRAILO | | unable to perform; placed OLB VIC |
| March 26 | Signed unrestricted free agent LB NICK DZUBNAR | | did not report; placed T ANTHON |
| March 31 | Signed unrestricted free agent OLB VIC BEASLEY JR. | | voluntary opt-out; placed T ISA COVID-19 |
| April 2 | Signed RB DERRICK HENRY as the Franchise Player | August 3 | Signed first-round choice T ISA |
| April 8 | Signed unrestricted free agent DL JACK CRAWFORD | August 3 | ISAIAH WILSON off reserve/COV |
| April 10 | Signed unrestricted free agent OLB KAMALEI CORREA | | ZAC KERIN |
| April 17 | Signed free agent OL AVERY GENNESY | August 5 | Moved LB JAYON BROWN from p |
| April 21 | Signed unrestricted free agent CB TYE SMITH | _ | to active roster |
| April 23 | Drafted T ISAIAH WILSON (first round, 29th overall) | August 7 | Activated OLB VIC BEASLEY JR. |
| April 24 | Drafted CB KRISTIAN FULTON (second round, 61st overall) and RB DARRYNTON EVANS (third round, 93rd overall) | August 10 | placed DL JACK CRAWFORD on Placed OLB JOSH SMITH on rese |
| April 25 | Drafted DL LARRELL MURCHISON (fifth round, 174th overall) and QB COLE McDONALD (seventh round, 224th | August 11 | Placed OLB VIC BEASLEY JR. or injured OLB REGGIE GILBERT |
| | | 1 | |

20 seventh-round pick (237th overall) to efs for their 2021 sixth-round pick; drafted N (seventh round, 243rd overall)

| • | |
|----------|---|
| April 30 | Signed free agent RB SENORISE PERRY |
| May 1 | Signed free agent DB IBRAHEIM CAMPBELL |
| May 6 | Signed free agent CB JOHNATHAN JOSEPH |
| May 7 | Signed the following undrafted free agents: C AARON BREWER, LB CALE GARRETT, TE TOMMY HUDSON, LB KHAYLAN KEARSE-THOMAS, T BRANDON KEMP, WR MASON KINSEY, K TUCKER McCANN, T ANTHONY McKINNEY, RB CAMERON SCARLETT, NT KOBE SMITH, DT TEAIR TART, WR NICK WESTBROOK-IKHINE, WR KRISTIAN WILKERSON and WR KYLE WILLIAMS |

noice DL LARRELL MURCHISON and **DB CHRIS JACKSON**

d choice QB COLE McDONALD noice RB DARRYNTON EVANS teran G ZAC KERIN; waived DE AMANI

EL HARRIS, TE COLE HERDMAN and MPSON; waived RB SHAUN WILSON

nd choice CB KRISTIAN FULTON; teran OLB JORDAN WILLIAMS; placed and WR COREY DAVIS on physically aced OLB VIC BEASLEY JR. on reserve/ d T ANTHONY McKINNEY on reserve/ laced T ISAIAH WILSON on reserve/

hoice T ISAIAH WILSON; activated T reserve/COVID-19; signed free agent G

ROWN from physically unable to perform

EASLEY JR. from reserve/did not report;

AWFORD on reserve/COVID-19 MITH on reserve/COVID-19

ASLEY JR. on non-football injury; waived

August 13

August 16

GAME PREVIEW

TENNESSEE TITANS 2020 TRANSACTIONS

August 17 Moved WR COREY DAVIS from physically unable to perform to active roster

August 19 Waived RB DALYN DAWKINS, TE PARKER HESSE, QB COLE McDONALD and WR KYLE WILLIAMS; signed free agents WR KRISHAWN HOGAN, RB MARCUS MARSHALL, QB TREVOR SIEMIAN and TE GEOFF SWAIM

August 20 Activated DL JACK CRAWFORD off reserve/COVID-19

Signed free agent OLB WYATT RAY

Signed free agent OLB JAMAL DAVIS II

- August 26 Activated OLB JOSH SMITH off reserve/COVID-19; waived OLB JOSH SMITH

 August 26 Waived I.B. KHAYLAN KEAPSE-THOMAS and PR
- August 26 Waived LB KHAYLAN KEARSE-THOMAS and RB CAMERON SCARLETT; signed free agent RB JEREMY McNICHOLS
- August 27 Signed free agent LB WILL COMPTON
- September 2 Waived OL AVERY GENNESY; signed free agent DB DOUG MIDDLETON
- September 3 Waived K GREG JOSEPH; signed free agent K STEPHEN GOSTKOWSKI
- September 5 Activated OLB VIC BEASLEY JR. from non-football injury; terminated vested veterans DB IBRAHEIM CAMPBELL, G ZAC KERIN, DB DOUG MIDDLETON, CB CHRIS MILTON, RB SENORISE PERRY, QB TREVOR SIEMIAN and CB TYE SMITH; waived OLB JAMAL DAVIS II, WR RASHARD DAVIS, CB KENNETH DURDEN, LB CALE GARRETT, WR KRISHAWN HOGAN, TE TOMMY HUDSON, DT JOEY IVIE, T BRANDON KEMP, WR MASON KINSEY, RB MARCUS MARSHALL, K TUCKER McCANN, RB JEREMY McNICHOLS, CB KAREEM ORR, T DAVID QUESSENBERRY, OLB WYATT RAY, NT KOBE SMITH, DT TEAIR TART, OLB D'ANDRE WALKER, WR NICK WESTBROOK-IKHINE and WR KRISTIAN WILKERSON
- September 6 Signed OLB JAMAL DAVIS II, TE TOMMY HUDSON, T BRANDON KEMP, K TUCKER McCANN, RB JEREMY McNICHOLS, CB KAREEM ORR, T DAVID QUESSENBERRY, OLB WYATT RAY, QB TREVOR SIEMIAN, NT KOBE SMITH, CB TYE SMITH, DT TEAIR TART and WR NICK WESTBROOK-IKHINE to the practice squad; placed DB DANE CRUIKSHANK on injured reserve; placed T ISAIAH WILSON on reserve/COVID-19; signed free agents CB CHRIS MILTON and RB SENORISE PERRY
- September 7 Waived WR CAMERON BATSON
- September 8 Signed free agent OLB JADEVEON CLOWNEY; signed DB CHRIS MILLER to the practice squad; waived OLB REGGIE GILBERT from reserve/injured with an injury settlement
- September 9 Signed WR CAMERON BATSON and LB MALIK JEFFERSON to the practice squad
- September 13 Released LB MALIK JEFFERSON and DB CHRIS MILLER from the practice squad; signed LB DAREN BATES to the practice squad
- September 14 Placed CB ADOREE' JACKSON on injured reserve; signed CB TYE SMITH from the practice squad to the active roster; activated RB JEREMY McNICHOLS and WR NICK WESTBROOK-IKHINE from the practice squad to the active roster standard elevation
- September 15 Waived WR CODY HOLLISTER; released OLB JAMAL DAVIS II from the practice squad; signed OLB TUZAR SKIPPER to the practice squad
- September 16 Signed WR NICK WESTBROOK-IKHINE from the practice squad to the active roster
- September 17 Signed WR CODY HOLLISTER, DB PICASSO NELSON and DB MAURICE SMITH to the practice squad
- September 19 Activated WR CAMERON BATSON and RB JEREMY
 McNICHOLS from the practice squad to the active roster
 standard elevation
- September 21 Released DB PICASSO NELSON, DB MAURICE SMITH and NT KOBE SMITH from the practice squad; signed CB BREON BORDERS, CB GREG MABIN and WR CHESTER ROGERS to the practice squad
- September 23 Placed RB SENORISE PERRY on injured reserve; signed RB JEREMY McNICHOLS from the practice squad to the active

roster

- September 24 Placed CB GREG MABIN on practice squad reserve/ COVID-19
- September 26 Activated WR CAMERON BATSON from the practice squad to the active roster standard elevation
- September 29 Placed LS BEAU BRINKLEY and DL DaQUAN JONES on reserve/COVID-19; placed TE TOMMY HUDSON on practice squad reserve/COVID-19; signed RB D'ONTA FOREMAN and DB MAURICE SMITH to the practice squad
- September 30 Placed OLB KAMALEI CORREA on reserve/COVID-19
- October 1 Placed CB KRISTIAN FULTON on reserve/COVID-19
- October 2 Placed WR ADAM HUMPHRIES on reserve/COVID-19; placed WR CAMERON BATSON on practice squad reserve/COVID-19
- October 3 Placed DT JEFFERY SIMMONS on reserve/COVID-19
- October 5 Placed FB/RB KHARI BLASINGAME on reserve/COVID-19
- October 7 Placed WR COREY DAVIS on reserve/COVID-19
- October 8 Placed TE MYCOLE PRUITT on reserve/COVID-19; placed CB BREON BORDERS on practice squad reserve/COVID-19; placed TE TOMMY HUDSON on practice squad/suspended
- October 10 Activated T ISAIAH WILSON from reserve/COVID-19 with an exemption; restored CB GREG MABIN to the practice squad from practice squad reserve/COVID-19
- October 11 Activated LS BEAU BRINKLEY and DL DaQUAN JONES from reserve/COVID-19
- October 12 Signed LS MATT OVERTON to the practice squad
- October 13 Activated OLB KAMALEI CORREA and CB KRISTIAN FULTON from reserve/COVID-19; activated LB DAREN BATES, WR CODY HOLLISTER, CB KAREEM ORR and OL DAVID QUESSENBERRY from the practice squad to the active roster COVID-19 replacement
- October 14 Activated WR ADAM HUMPHRIES from reserve/COVID-19; restored WR CAMERON BATSON to the practice squad from practice squad reserve/COVID-19
- October 15 Activated DT JEFFERY SIMMONS from reserve/COVID-19; placed RB DARRYNTON EVANS on injured reserve; designated DB DANE CRUIKSHANK to return to practice; traded OLB KAMALEI CORREA and a 2021 seventh-round draft choice to the Jacksonville Jaguars for their 2021 sixth-round draft choice
- October 16 Activated FB/RB KHARI BLASINGAME from reserve/ COVID-19
- October 17 Activated LB DAREN BATES and WR CAMERON BATSON from the practice squad to the active roster COVID-19 replacement; activated CB KAREEM ORR from the practice squad to the active roster standard elevation
- October 19 Placed T TAYLOR LEWAN on injured reserve; activated WR COREY DAVIS from reserve/COVID-19
- October 20 Activated TE MYCOLE PRUITT from reserve/COVID-19; restored CB BREON BORDERS to the practice squad from practice squad reserve/COVID-19; released CB GREG MABIN and DB MAURICE SMITH from the practice squad; signed TE PARKER HESSE to the practice squad
- October 21 Designated CB ADOREE' JACKSON to return to practice
- October 24 Activated DB DANE CRUIKSHANK from reserve/injured, designated for return; activated LB DAREN BATES and OL DAVID QUESSENBERRY from the practice squad to the active roster standard elevation
- October 26 Terminated vested veteran LB WILL COMPTON
- October 27 Signed LB DAREN BATES and OL DAVID QUESSENBERRY from the practice squad to the active roster; signed T PAUL ADAMS and LB WILL COMPTON to the practice squad
- October 28 Designated RB SENORISE PERRY to return to practice
- October 31 Placed CB KRISTIAN FULTON on injured reserve; signed CB KAREEM ORR from the practice squad to the active roster; activated CB BREON BORDERS and RB D'ONTA FOREMAN from the practice squad to the active roster standard elevation
- November 2 Waived DT ISAIAH MACK; traded a 2021 sixth-round draft choice from the Jacksonville Jaguars to the Los Angeles Chargers for CB DESMOND KING II

TENNESSEE TITANS 2020 TRANSACTIONS

Week 15: Titans vs. Lions

| November 3 | Terminated vested veterans LS BEAU BRINKLEY and CB |
|------------|--|
| | JOHNATHAN JOSEPH |

- Terminated vested veteran OLB VIC BEASLEY JR. November 4
- November 5 Signed LS MATT ORZECH from the Miami Dolphins' practice
- Placed P BRETT KERN and CB TYE SMITH on injured November 7 reserve; waived C DANIEL MUNYER; signed free agent P RYAN ALLEN; signed WR CAMERON BATSON, CB BREON BORDERS, RB D'ONTA FOREMAN and DT TEAIR TART from the practice squad to the active roster; activated LS MATT OVERTON and OLB WYATT RAY from the practice squad to the active roster standard elevation; placed K TUCKER McCANN on practice squad injured; signed P
- November 9 Signed CB GREG MABIN to the practice squad
- Signed DL MILES BROWN, C DANIEL MUNYER and K November 10 GIORGIO TAVECCHIO to the practice squad

TREVOR DANIEL to the practice squad

- November 11 Placed **DB DANE CRUIKSHANK** on injured reserve; activated CB ADOREE' JACKSON from reserve/injured, designated for
- November 12 Activated P TREVOR DANIEL and LS MATT OVERTON from the practice squad to the active roster standard elevation
- Activated TE TOMMY HUDSON to the practice squad from November 13 practice squad/suspended
- Placed LB DAVID LONG JR. on reserve/COVID-19; November 16 designated RB DARRYNTON EVANS to return to practice
- November 17 Terminated vested veteran P RYAN ALLEN
- Activated RB SENORISE PERRY from reserve/injured, November 18 designated for return
- November 19 Signed P TREVOR DANIEL from the practice squad to the active roster; signed P RYAN ALLEN to the practice squad
- November 20 Practice squad QB TREVOR SIEMIAN signed to the New Orleans Saints active roster
- November 21 Placed OLB JADEVEON CLOWNEY and CB KAREEM ORR on injured reserve; signed CB GREG MABIN from the practice squad to the active roster; activated LB WILL COMPTON and **OLB TUZAR SKIPPER** from the practice squad to the active roster standard elevation; activated LS MATT OVERTON from the practice squad to the active roster COVID-19 replacement
- Placed LB JAYON BROWN and T TY SAMBRAILO on injured November 24 reserve; waived P TREVOR DANIEL and CB GREG MABIN; released P RYAN ALLEN and K GIORGIO TAVECCHIO from the practice squad; signed QB DeSHONE KIZER and K SAM SLOMAN to the practice squad; designated CB KRISTIAN FULTON, P BRETT KERN and CB TYE SMITH to return to practice

- November 26 Signed P TREVOR DANIEL to the practice squad
- November 27 Signed T MARSHALL NEWHOUSE to the practice squad
- November 28 Activated P BRETT KERN and CB TYE SMITH from reserve/ injured, designated for return; activated LB DAVID LONG JR. from reserve/COVID-19; placed DB CHRIS JACKSON on reserve/COVID-19; signed LS MATT OVERTON from the practice squad to the active roster; activated LB WILL COMPTON from the practice squad to the active roster standard elevation; activated OLB TUZAR SKIPPER from the practice squad to the active roster COVID-19 replacement; signed **OLB BROOKS REED** to the practice squad
- November 30 Waived LS MATT ORZECH
- December 1 Signed LB WILL COMPTON from the practice squad to the active roster
- December 2 Signed LS MATT ORZECH to the practice squad
- December 5 Activated T MARSHALL NEWHOUSE from the practice squad to the active roster standard elevation; activated OLB TUZAR SKIPPER from the practice squad to the active roster COVID-19 replacement; suspended ${\bf T}$ ISAIAH WILSON for one game
- Activated RB DARRYNTON EVANS from reserve/injured, December 7 designated for return; activated T ISAIAH WILSON from reserve/suspended by the club
- Placed WR ADAM HUMPHRIES on injured reserve; placed P December 8 TREVOR DANIEL on practice squad reserve/COVID-19
- December 9 Designated CB KAREEM ORR to return to practice; placed T ISAIAH WILSON on reserve/non-football illness
- December 10 Activated CB CHRIS JACKSON from reserve/COVID-19
- Signed T MARSHALL NEWHOUSE from the practice squad December 11 to the active roster
- December 12 Placed CB BREON BORDERS on injured reserve; activated CB KAREEM ORR from reserve/injured; activated OLB WYATT RAY and OLB TUZAR SKIPPER from the practice squad to the active roster standard elevation

TENNESSEE TITANS UNOFFICIAL DEPTH CHART

OFFENSE

| WR | 84 | Corey Davis | <u>15</u> | Nick Westbrook-Ikhine | | |
|----|----|--------------------|-----------|-----------------------|----|-----------------------|
| TE | 81 | Jonnu Smith | 85 | MyCole Pruitt | 86 | Anthony Firkser |
| | | | | | 87 | Geoff Swaim |
| LT | 72 | David Quessenberry | 78 | Marshall Newhouse | | |
| LG | 76 | Rodger Saffold III | 75 | Jamil Douglas | | |
| С | 60 | Ben Jones | 75 | Jamil Douglas | | |
| RG | 64 | Nate Davis | <u>62</u> | Aaron Brewer | | |
| RT | 71 | Dennis Kelly | 78 | Marshall Newhouse | | |
| WR | 13 | Cameron Batson | 14 | Kalif Raymond | | |
| WR | 11 | A.J. Brown | | | | |
| QB | 17 | Ryan Tannehill | 5 | Logan Woodside | | |
| RB | 22 | Derrick Henry | 28 | Jeremy McNichols | 32 | Darrynton Evans |
| | | | 45 | D'Onta Foreman | 41 | Khari Blasingame (FB) |
| | | | | | 20 | Senorise Perry |

DEFENSE

| DE | 94 | Jack Crawford | 91 | Larrell Murchison | | |
|-----|----|-------------------|-----------|-------------------|----|--------------|
| NT | 90 | DaQuan Jones | 92 | Matt Dickerson | | |
| DT | 98 | Jeffery Simmons | 93 | Teair Tart | | |
| OLB | 50 | Derick Roberson | | | | |
| ILB | 54 | Rashaan Evans | 56 | Daren Bates | | |
| ILB | 51 | David Long Jr. | 53 | Will Compton | 49 | Nick Dzubnar |
| OLB | 58 | Harold Landry III | | | | |
| СВ | 25 | Adoree' Jackson | 33 | Desmond King II | 23 | Tye Smith |
| SS | 24 | Kenny Vaccaro | 46 | Joshua Kalu | | |
| FS | 31 | Kevin Byard | 37 | Amani Hooker | | |
| СВ | 21 | Malcolm Butler | <u>35</u> | Chris Jackson | 36 | Kareem Orr |
| | | | | | 30 | Chris Milton |

SPECIAL TEAMS

| K | 3 | Stephen Gostkowski | 6 | Brett Kern | | |
|-----|----|--------------------|----|--------------------|----|-----------------|
| KO | 3 | Stephen Gostkowski | 6 | Brett Kern | | |
| Р | 6 | Brett Kern | 3 | Stephen Gostkowski | | |
| Н | 6 | Brett Kern | 5 | Logan Woodside | | |
| PR | 14 | Kalif Raymond | 33 | Desmond King II | 13 | Cameron Batson |
| KOR | 13 | Cameron Batson | 14 | Kalif Raymond | 33 | Desmond King II |
| LS | 47 | Matt Overton | 60 | Ben Jones | 86 | Anthony Firkser |

As of Dec. 13, 2020

Rookies are underlined

TITANS PRONUNCIATION GUIDE

Kevin BYARD (BY-urd); JAMIL Douglas (juh-MILL); Nick DZUBNAR (duh-ZOOB-nar); Anthony FIRKSER (FERK-sir); Stephen GOSTKOWSKI (gost-COW-ski); DAQUAN Jones (day-QUAN); Joshua KALU (kuh-LOO); SENORISE Perry (suh-NAH-riss); David QUESSENBERRY (KWESS-en-berry); Derick ROBERSON (ROW-ber-son); JONNU Smith (JAH-new); Ryan TANNEHILL (TAN-uh-hill); Nick Westbrook-IKHINE (uh-KEEN-uh)

| | | TENNESSEE TIT | ANS R | OSTER BY EXPER | IENCE | | |
|-----------------------|---------|---------------------|-------|----------------------|-------|---------------------------|------------|
| 15TH YEAR | | 6TH YEAR | | 3RD YEAR | | 1ST YEAR | |
| Stephen Gostkowski | K | Nick Dzubnar | LB | Cameron Batson | WR | Jeremy McNichols | RB |
| | | Adam Humphries (IR) | WR | Dane Cruikshank (IR) | DB | Kareem Orr | CB |
| 13TH YEAR | | Senorise Perry | RB | Matt Dickerson | DE | Logan Woodside | QB |
| Brett Kern | Р | Ty Sambrailo (IR) | Т | Jamil Douglas | G | | |
| | | Geoff Swaim | TE | Rashaan Evans | LB | ROOKIE DRAFT PI | <u>CKS</u> |
| <u>11TH YEAR</u> | | | | Anthony Firkser | TE | Darrynton Evans | CB |
| Marshall Newhouse | T | 5TH YEAR | | D'Onta Foreman | RB | Kristian Fulton (IR) | RB |
| Rodger Saffold III | G | Kevin Byard | S | Harold Landry III | OLB | Chris Jackson | DB |
| | | Derrick Henry | RB | Kalif Raymond | WR | Larrell Murchison | DL |
| 9TH YEAR | | Chris Milton | CB | | | Isaiah Wilson (NFI) | Т |
| Jack Crawford | DL | MyCole Pruitt | TE | 2ND YEAR | | | |
| Ben Jones | С | Tye Smith | CB | Khari Blasingame | FB/RB | ROOKIE FREE AGE | |
| Dennis Kelly | T | | | Breon Borders (IR) | CB | Aaron Brewer | G/C |
| Ryan Tannehill | QB | 4TH YEAR | | A.J. Brown | WR | Anthony McKinney (R/Opt-C | , |
| | | Jayon Brown (IR) | LB | Nate Davis | OL | Teair Tart | DT |
| 8TH YEAR | | Corey Davis | WR | Amani Hooker | DB | Nick Westbrook-Ikhine | WR |
| Daren Bates | LB | Adoree' Jackson | CB | Joshua Kalu | DB | | |
| Matt Overton | LS | Desmond King II | CB | David Long Jr. | LB | As of Dec. 13, 2020 | |
| Kenny Vaccaro | S | Jonnu Smith | TE | David Quessenberry | OL | | |
| | | | | Derick Roberson | OLB | | |
| 7TH YEAR | 0.0 | | | Jeffery Simmons | DT | | |
| Malcolm Butler | CB | | | | | | |
| Jadeveon Clowney (IR) | OLB | | | | | | |
| Will Compton | LB | | | | | | |
| DaQuan Jones | DL T | | | | | | |
| Taylor Lewan (IR) | ı | I | | | | | |

| TENNESSEE | DOOTED DV | DRAFT ROUND |
|-----------|-----------|-------------|
| | | |
| | | |

Pos. Year

ROUND 4 Player

| ROUND 1 | | |
|-----------------------|------|------------|
| Player | Pos. | Year |
| Isaiah Wilson (NFI) | Т | 2020 |
| Jeffery Simmons | DT | 2019 |
| Rashaan Evans | LB | 2018 |
| Corey Davis | WR | 2017 |
| Adoree' Jackson | CB | 2017 |
| Jadeveon Clowney (IR) | OLB | 2014 (Hou) |
| Taylor Lewan (IR) | Τ | 2014 |
| Kenny Vaccaro | S | 2013 (NO) |
| Ryan Tannehill | QB | 2012 (Mia) |
| | | |
| ROUND 2 | | |
| Player | Pos. | Year |
| Kristian Fulton (IR) | CB | 2020 |
| A.J. Brown | WR | 2019 |
| Harold Landry III | OLB | 2018 |
| Derrick Henry | RB | 2016 |
| Ty Sambrailo | Т | 2015 (Den) |
| Rodger Saffold III | G | 2010 (StL) |
| | | |
| ROUND 3 | | |
| Player | Pos. | Year |
| Darrynton Evans | RB | 2020 |
| Nate Davis | OL | 2019 |
| D'Onta Foreman | RB | 2017 (Hou) |
| Jonnu Smith | TE | 2017 |
| Kevin Byard | S | 2016 |
| | | |

| Amani Hooker | DB | 2019 |
|----------------------|------|------------|
| | DB | |
| Jamil Douglas | G | 2015 (Mia) |
| DaQuan Jones | DL | 2014 |
| Ben Jones | С | 2012 (Hou) |
| Stephen Gostkowski | K | 2006 (NE) |
| | | |
| ROUND 5 | | |
| Player | Pos. | Year |
| Larrell Murchison | DL | 2020 |
| Dane Cruikshank (IR) | DB | 2018 |
| Jayon Brown | LB | 2017 |
| Desmond King II | CB | 2017 (LAC) |
| Jeremy McNichols | RB | 2017 (TB) |
| MyCole Pruitt | TE | 2015 (Min) |
| Tye Smith | CB | 2015 (Sea) |
| Jack Crawford | DL | 2012 (Oak) |
| Dennis Kelly | Т | 2012 (Phi) |
| Marshall Newhouse | Т | 2010 (GB) |
| | - | |
| ROUND 6 | | |
| Player | Pos. | Year |
| David Long Jr. | LB | 2019 |
| David Quessenberry | OL | 2013 (Hou) |
| | | , |
| ROUND 7 | | |
| Player | Pos. | Year |
| Chris Jackson | DB | 2020 |
| Logan Woodside | QB | 2018 (Cin) |
| Geoff Swaim | TE | 2015 (Dal) |

| UNDRAFTED | | |
|------------------------------|-------|------------|
| Player | Pos. | Year |
| Aaron Brewer | G/C | 2020 |
| Anthony McKinney (R/Opt-Out) | Т | 2020 |
| Teair Tart | DT | 2020 |
| Nick Westbrook-Ikhine | WR | 2020 |
| Khari Blasingame | FB/RB | 2019 (Min) |
| Kareem Orr | CB | 2019 |
| Derick Roberson | OLB | 2019 |
| Cameron Batson | WR | 2018 |
| Matt Dickerson | DE | 2018 |
| Joshua Kalu | DB | 2018 |
| Breon Borders (IR) | CB | 2017 (Oak) |
| Anthony Firkser | TE | 2017 (NYJ) |
| Chris Milton | CB | 2016 (Ind) |
| Kalif Raymond | WR | 2016 (Den) |
| Nick Dzubnar | LB | 2015 (SD) |
| Adam Humphries (IR) | WR | 2015 (TB) |
| Malcolm Butler | CB | 2014 (NE) |
| Senorise Perry | RB | 2014 (Chi) |
| Daren Bates | LB | 2013 (StL) |
| Will Compton | LB | 2013 (Was) |
| Brett Kern | Р | 2008 (Den) |
| Matt Overton | LS | 2007 (Sea) |
| | | |

As of Dec. 13, 2020

| PREVIEW |
|---------|
| |
| |

| | | HOW | THE TEN | NESSEE TITANS WERI | BUIL' | T / |
|------|----------------------------|---|---|--|-------|-------------------------|
| YEAR | DR | AFTEES (16) | FRE | E AGENTS (32) | TR | ADES/WAIVERS (4) |
| 2020 | RB DL CB | Darrynton Evans (3) Larrell Murchison (5) Chris Jackson (7b) | LB DL RB G/C DT WR TE RB LB K CB LB RB LS T | Nick Dzubnar (UFA-LAC) Jack Crawford (UFA-ATL) Senorise Perry (FA) Aaron Brewer (FA) Teair Tart (FA) Nick Westbrook-Ikhine (FA) Geoff Swaim (FA) Jeremy McNichols (FA) Will Compton (FA) Stephen Gostkowski (FA) Chris Milton (FA) Daren Bates (FA) D'Onta Foreman (FA) Matt Overton (FA) Marshall Newhouse (FA) | СВ | Desmond King II (T-LAC) |
| 2019 | DT WR OL DB LB | Jeffery Simmons (1) A.J. Brown (2) Nate Davis (3) Amani Hooker (4) David Long Jr. (6) | G QB OLB FB/RB | Rodger Saffold III (UFA-LAR) Logan Woodside (FA) Derick Roberson (FA) Khari Blasingame (FA) | QB | Ryan Tannehill (T-MIA) |
| 2018 | LB OLB | Rashaan Evans (1) Harold Landry III (2) | CB DE S WR TE DB TE OL G/C WR | Malcolm Butler (UFA-NE) Matt Dickerson (FA) Kenny Vaccaro (FA) Cameron Batson (FA) Anthony Firkser (FA) Joshua Kalu (FA) MyCole Pruitt (FA) David Quessenberry (FA) Jamil Douglas (FA) Kalif Raymond (FA) | | |
| 2017 | WR CB TE | Corey Davis (1a) Adoree' Jackson (1b) Jonnu Smith (3b) | СВ | Tye Smith (FA) | | |
| 2016 | RB S | Derrick Henry (2c) Kevin Byard (3) | С | Ben Jones (UFA-HOU) | Т | Dennis Kelly (T-PHI) |
| 2014 | DL | DaQuan Jones (4a) | | | | |
| 2009 | | | | | Р | Brett Kern (W-DEN) |

Reserve/Injured: CB Breon Borders (FA-2020), ILB Jayon Brown (D5-2017), OLB Jadeveon Clowney (FA-2020), DB Dane Cruikshank (D5-2018), CB Kristian Fulton (D2-2020), WR Adam Humphries (FA-2019), T Taylor Lewan (D1-2014), T Ty Sambrailo (FA-2020)

Reserve/Non-Football Illness: T Isaiah Wilson (D1-2020)

Reserve/Voluntary Opt-Out: T Anthony McKinney (FA-2020)

As of Dec. 13, 2020

| ### TENNESSEE TITANS POSITIONAL ROSTER - OFFENSE **OUARTERBACKS (2)** 17 | | | | | | | | | | | |
|--|--|---|------|------|-------|----------|------|-----------------------|-------------------------|---------------|--|
| Tannehill, Ryan QB G-4 217 7/27/88 9 Texas A&M Big Spring, Texas T (MIA)-19 | | | TENI | NESS | EE TI | TANS PO | ISIT | IONAL ROSTER | - OFFENSE | J. | |
| Tannehill, Ryan QB G-4 217 7/27/88 9 Texas A&M Big Spring, Texas T (MIA)-19 | QUA | RTERBACKS (2) | | | | | | | | | |
| RUNNING BACKS (6) | | | QB | 6-4 | 217 | 7/27/88 | 9 | Texas A&M | Big Spring, Texas | T (MIA)-'19 | |
| At Blasingame, Khari FB/RB 6-0 233 7/11/66 2 Vanderbilt New Market, Ala. FA-19 32 Evans, Darrynton RB 5-10 203 7/9/98 R Appalachian State Oak Hill, Fla. D3-20 | | | | | | | | | 0 1 0 | ` ' | |
| At Blasingame, Khari FB/RB 6-0 233 7/11/66 2 Vanderbilt New Market, Ala. FA-19 32 Evans, Darrynton RB 5-10 203 7/9/98 R Appalachian State Oak Hill, Fla. D3-20 | | - | | | | | | | | | |
| 22 Evans, Darrytton | | | | | | | | | | | |
| 45 Foreman, D'Onta RB 6-1 236 4/24/96 3 Texas Texas City, Texas FA-20 22 Henry, Derrick RB 6-3 247 1/4/94 5 Alabama Yulee, Fla. D2c-16 28 McNichols, Jeremy RB 5-9 205 12/26/95 1 Boise State Santa Marganta, Calif. FA-20 20 Perry, Senorise RB 6-0 210 9/19/91 6 Louisville Summerville, Ga. FA-20 20 Perry, Senorise RB 6-0 210 9/19/91 6 Louisville Summerville, Ga. FA-20 20 Perry, Senorise RB 6-0 210 9/19/91 6 Louisville Summerville, Ga. FA-20 20 Perry, Senorise RB 6-0 210 9/19/91 6 Louisville Summerville, Ga. FA-20 20 Perry, Senorise RB 6-0 210 9/19/91 6 Louisville Summerville, Ga. FA-18 20 20 Perry, Senorise RB 6-0 226 6/30/97 2 Mississippi Starkville, Miss. D2-19 21 226 D2-19 24 Davis, Corey WR 6-1 226 6/30/97 2 Mississippi Starkville, Miss. D2-19 21 226 D2-19 24 Davis, Corey WR 6-1 226 6/30/97 2 Mississippi Starkville, Miss. D2-19 24 Raymond, Kalif WR 5-8 182 8/8/94 3 Holy Cross Lawrenceville, Ga. FA-18 25 Westbrook-lkhine, Nick WR 6-2 211 3/21/97 R Indiana Lake Mary, Fla. FA-18 25 Perry RB-18 24 246 2/19/95 3 Harvard Manalapan, N.J. FA-18 25 Print, MyCole TE 6-2 245 3/24/92 5 Southern Illinois South Bend, Ind. FA-18 26 Print, MyCole TE 6-2 245 3/24/92 5 Southern Illinois South Bend, Ind. FA-18 26 Print, MyCole TE 6-3 248 8/22/95 4 Florida International Ocala, Fla. D3b-17 27 Swaim, Geoff TE 6-4 260 9/16/93 6 Texas Christian Ocala, Fla. D3b-17 27 20 25 Prever, Aaron G/C 6-1 274 10/28/97 R Texas State Dallas, Texas FA-20 26 Brewer, Aaron G/C 6-3 308 7/2/89 9 Georgia Brent, Ala. UFA (HOU)-16 24 24 24 24 24 24 24 24 24 24 24 24 24 | | • | | | | | | | , | | |
| Henry, Derrick RB 6-3 247 11/194 5 Alabama Yulee, Fla. D2c-16 | | | | | | | | • • | * | | |
| McNichols, Jeremy RB 5-9 205 12/26/95 1 Boise State Santa Margarita, Calif. FA-20 Perry, Senorise RB 6-0 210 9/19/91 6 Louisville Summerville, Ga. FA-20 | | Foreman, D'Onta | RB | 6-1 | 236 | | | Texas | Texas City, Texas | | |
| Number N | 22 | Henry, Derrick | RB | 6-3 | 247 | 1/4/94 | 5 | Alabama | Yulee, Fla. | D2c-'16 | |
| MIDE RECEIVERS (5) 13 Batson, Cameron WR 5-8 175 12/20/95 3 Texas Tech Oklahoma City, Okla. FA-'18 11 Brown, A.J. WR 6-1 226 6/30/97 2 Mississippi Starkville, Miss. D2-'19 Mississippi Mississippi Starkville, Miss. D2-'19 Mississippi Starkville, Miss. D2-'19 Mississippi Starkville, Miss. D2-'19 Mississippi Mississippi Starkville, Miss. D2-'19 Mississippi Starkville, Miss. D2-'19 Mississippi Starkville, Miss. D2-'19 Mississippi Starkville, Miss. D2-'19 Mississippi Starkville, Mississippi Starkville, Mississippi Mississippi Starkville, Mississippi Mississippi Mississippi Starkville, Mississippi Mississippi Starkville, Mississippi Mississippi Mississippi Mississippi Starkville, Mississippi Mississippi Mississippi Mississippi Mississippi Mississippi Starkville, Mississippi Mississippi Mississippi Mississippi Starkville, Mississippi Mississippi Mississippi Starkville, Mississippi Mississippi Mississippi Mississippi Starkville, Mississippi Mississippi Mississippi Mississippi Mississippi Mississippi Mississippi Mississippi Mississippi Mississippi Miss | 28 | McNichols, Jeremy | RB | 5-9 | 205 | 12/26/95 | 1 | Boise State | Santa Margarita, Calif. | FA-'20 | |
| 13 Batson, Cameron WR 5-8 175 12/20/95 3 Texas Tech Oklahoma City, Okla. FA-'18 11 Brown, A.J. WR 6-1 226 6/30/97 2 Mississippi Starkville, Miss. D2-'19 84 Davis, Corey WR 6-3 209 1/11/95 4 Western Michigan Wheaton, III. D1a-'17 14 Raymond, Kalif WR 5-8 182 8/8/94 3 Holy Cross Lawrenceville, Ga. FA-'18 15 Westbrook-lkhine, Nick WR 6-2 211 3/21/97 R Indiana Lake Mary, Fla. FA-'18 15 Westbrook-lkhine, Nick WR 6-2 246 2/19/95 3 Harvard Manalapan, N.J. FA-'18 86 First, MyCole TE 6-2 245 3/24/92 5 Southern Illinois South Bend, Ind. FA-'18 81 Smith, Jonnu TE 6-3 248 8/22/95 4 Flor | 20 | Perry, Senorise | RB | 6-0 | 210 | 9/19/91 | 6 | Louisville | Summerville, Ga. | FA-'20 | |
| 13 Batson, Cameron WR 5-8 175 12/20/95 3 Texas Tech Oklahoma City, Okla. FA-'18 11 Brown, A.J. WR 6-1 226 6/30/97 2 Mississippi Starkville, Miss. D2-'19 84 Davis, Corey WR 6-3 209 1/11/95 4 Western Michigan Wheaton, III. D1a-'17 14 Raymond, Kalif WR 5-8 182 8/8/94 3 Holy Cross Lawrenceville, Ga. FA-'18 15 Westbrook-lkhine, Nick WR 6-2 211 3/21/97 R Indiana Lake Mary, Fla. FA-'18 15 Westbrook-lkhine, Nick WR 6-2 246 2/19/95 3 Harvard Manalapan, N.J. FA-'18 86 First, MyCole TE 6-2 245 3/24/92 5 Southern Illinois South Bend, Ind. FA-'18 81 Smith, Jonnu TE 6-3 248 8/22/95 4 Flor | WIDE | RECEIVERS (5) | | | | | | | | | |
| Brown, A.J. WR 6-1 226 6/30/97 2 Mississippi Starkville, Miss. D2-'19 | | | WR | 5-8 | 175 | 12/20/95 | 3 | Texas Tech | Oklahoma City Okla | FA-'18 | |
| 84 Davis, Corey WR 6-3 209 1/11/95 4 Western Michigan Wheaton, III. D1a-'17 14 Raymond, Kalif WR 5-8 182 8/8/94 3 Holy Cross Lawrenceville, Ga. FA-'18 15 Westbrook-lkhine, Nick WR 6-2 211 3/21/97 R Indiana Lake Mary, Fla. FA-'18 15 Westbrook-lkhine, Nick WR 6-2 211 3/21/97 R Indiana Lake Mary, Fla. FA-'20 Tight Ends 4 Indiana Lake Mary, Fla. FA-'20 Tight Ends 4 Indiana Lake Mary, Fla. FA-'20 Tight Ends 4 21/9/95 3 Harvard Manalapan, N.J. FA-'18 81 Smith, Jonnu TE 6-2 246 2/19/95 3 Harvard Manalapan, N.J. FA-'18 Sign Ends TE 6-2 246 2/19/95 4 Florida International | | , | | | | | | | • | | |
| Raymond, Kalif WR 5-8 182 8/8/94 3 Holy Cross Lawrenceville, Ga. FA-'18 FA-'20 | | • | | | | | | | | | |
| Tight Find Tight | | • | | | | | | • | * | | |
| TIGHT ENDS (4) 86 Firkser, Anthony TE 6-2 246 2/19/95 3 Harvard Manalapan, N.J. FA-'18 85 Pruitt, MyCole TE 6-2 245 3/24/92 5 Southern Illinois South Bend, Ind. FA-'18 81 Smith, Jonnu TE 6-3 248 8/22/95 4 Florida International Ocala, Fla. D3b-'17 87 Swaim, Geoff TE 6-4 260 9/16/93 6 Texas Chico, Calif. FA-'20 CENTERS (2) 62 Brewer, Aaron G/C 6-1 274 10/28/97 R Texas State Dallas, Texas FA-'20 GEUARDS (3) 64 Davis, Nate OL 6-3 316 9/23/96 2 Charlotte Ashburn, Va. D3-'19 75 Douglas, Jamil G/C 6-4 309 2/28/92 3 Arizona State Cypress, Calif. FA-'18 <td colsp<="" td=""><td></td><td>•</td><td></td><td></td><td></td><td></td><td></td><td>•</td><td>,</td><td></td></td> | <td></td> <td>•</td> <td></td> <td></td> <td></td> <td></td> <td></td> <td>•</td> <td>,</td> <td></td> | | • | | | | | | • | , | |
| 86 Firkser, Anthony TE 6-2 246 2/19/95 3 Harvard Manalapan, N.J. FA-'18 85 Pruitt, MyCole TE 6-2 245 3/24/92 5 Southern Illinois South Bend, Ind. FA-'18 81 Smith, Jonnu TE 6-3 248 8/22/95 4 Florida International Ocala, Fla. D3b-'17 87 Swaim, Geoff TE 6-4 260 9/16/93 6 Texas Chico, Calif. FA-'20 CENTERS (2) 62 Brewer, Aaron G/C 6-1 274 10/28/97 R Texas State Dallas, Texas FA-'20 GUARDS (3) 64 Davis, Nate OL 6-3 316 9/23/96 2 Charlotte Ashburn, Va. D3-'19 75 Douglas, Jamil G/C 6-4 309 2/28/92 3 Arizona State Cypress, Calif. FA-'18 TACKLES (3) 71 | 13 | Westbrook-Ikillile, Mick | VVIX | 0-2 | 211 | 3/2 1/97 | IX | IIIulalia | Lake Mary, Fla. | FA-20 | |
| 86 Firkser, Anthony TE 6-2 246 2/19/95 3 Harvard Manalapan, N.J. FA-'18 85 Pruitt, MyCole TE 6-2 245 3/24/92 5 Southern Illinois South Bend, Ind. FA-'18 81 Smith, Jonnu TE 6-3 248 8/22/95 4 Florida International Ocala, Fla. D3b-'17 87 Swaim, Geoff TE 6-4 260 9/16/93 6 Texas Chico, Calif. FA-'20 CENTERS (2) 62 Brewer, Aaron G/C 6-1 274 10/28/97 R Texas State Dallas, Texas FA-'20 GUARDS (3) 64 Davis, Nate OL 6-3 316 9/23/96 2 Charlotte Ashburn, Va. D3-'19 75 Douglas, Jamil G/C 6-4 309 2/28/92 3 Arizona State Cypress, Calif. FA-'18 TACKLES (3) 71 | TIGH | T ENDS (4) | | | | | | | | | |
| 85 Pruitt, MyCole TE 6-2 245 3/24/92 5 Southern Illinois South Bend, Ind. FA-'18 81 Smith, Jonnu TE 6-3 248 8/22/95 4 Florida International Ocala, Fla. D3b-'17 87 Swaim, Geoff TE 6-4 260 9/16/93 6 Texas Chico, Calif. FA-'20 CENTERS (2) 62 Brewer, Aaron G/C 6-1 274 10/28/97 R Texas State Dallas, Texas FA-'20 60 Jones, Ben C 6-3 308 7/2/89 9 Georgia Brent, Ala. UFA (HOU)-'16 GUARDS (3) 64 Davis, Nate OL 6-3 316 9/23/96 2 Charlotte Ashburn, Va. D3-'19 75 Douglas, Jamil G/C 6-4 309 2/28/92 3 Arizona State Cypress, Calif. FA-'18 TACKLES (3) 71 | 86 | Firkser, Anthony | TE | 6-2 | 246 | 2/19/95 | 3 | Harvard | Manalapan, N.J. | FA-'18 | |
| 81 Smith, Jonnu TE 6-3 248 8/22/95 4 Florida International Ocala, Fla. D3b-'17 87 Swaim, Geoff TE 6-4 260 9/16/93 6 Texas Chico, Calif. FA-'20 CENTERS (2) 62 Brewer, Aaron G/C 6-1 274 10/28/97 R Texas State Dallas, Texas FA-'20 60 Jones, Ben C 6-3 308 7/2/89 9 Georgia Brent, Ala. UFA (HOU)-'16 GUARDS (3) 64 Davis, Nate OL 6-3 316 9/23/96 2 Charlotte Ashburn, Va. D3-'19 75 Douglas, Jamil G/C 6-4 309 2/28/92 3 Arizona State Cypress, Calif. FA-'18 76 Saffold III, Rodger G 6-5 325 6/6/88 11 Indiana Bedford, Ohio UFA (LAR)-'19 TACKLES (3) 71 Kelly, Dennis T 6-8 321 1/16/90 9 Purdue Chicago Heights, III. T (PHI)-'16 78 Newhouse, Marshall T 6-4 330 9/29/88 11 Texas Christian Dallas, Texas FA-'20 72 Quessenberry, David OL 6-5 310 8/24/90 2 San Jose State La Jolla, Calif. FA-'18 LONG SNAPPER (1) 47 Overton, Matt LS 6-1 243 7/6/85 8 Western Washington Tracy, Calif. FA-'20 | 85 | • | TE | 6-2 | 245 | 3/24/92 | 5 | Southern Illinois | • | FA-'18 | |
| B7 Swaim, Geoff TE 6-4 260 9/16/93 6 Texas Chico, Calif. FA-'20 CENTERS (2) 62 Brewer, Aaron G/C 6-1 274 10/28/97 R Texas State Dallas, Texas FA-'20 60 Jones, Ben C 6-3 308 7/2/89 9 Georgia Brent, Ala. UFA (HOU)-'16 GUARDS (3) 64 Davis, Nate OL 6-3 316 9/23/96 2 Charlotte Ashburn, Va. D3-'19 75 Douglas, Jamil G/C 6-4 309 2/28/92 3 Arizona State Cypress, Calif. FA-'18 TACKLES (3) 71 Kelly, Dennis T 6-8 321 1/16/90 9 Purdue Chicago Heights, Ill. T (PHI)-'16 78 Newhouse, Marshall T 6-4 330 9/29/88 11 Texas Christian Dallas, Texas FA-'20 72 | | | TE | | 248 | | 4 | Florida International | , | D3b-'17 | |
| 62 Brewer, Aaron G/C 6-1 274 10/28/97 R Texas State Dallas, Texas FA-'20 60 Jones, Ben C 6-3 308 7/2/89 9 Georgia Brent, Ala. UFA (HOU)-'16 GUARDS (3) 64 Davis, Nate OL 6-3 316 9/23/96 2 Charlotte Ashburn, Va. D3-'19 75 Douglas, Jamil G/C 6-4 309 2/28/92 3 Arizona State Cypress, Calif. FA-'18 76 Saffold III, Rodger G 6-5 325 6/6/88 11 Indiana Bedford, Ohio UFA (LAR)-'19 TACKLES (3) 71 Kelly, Dennis T 6-8 321 1/16/90 9 Purdue Chicago Heights, III. T (PHI)-'16 78 Newhouse, Marshall T 6-4 330 9/29/88 11 Texas Christian Dallas, Texas FA-'20 72 Quessenberry, David OL 6-5 310 8/24/90 2 San Jose State La Jolla, Calif. FA-'18 LONG SNAPPER (1) 47 Overton, Matt LS 6-1 243 7/6/85 8 Western Washington Tracy, Calif. FA-'20 | | · | | | | | | Texas | · | | |
| 62 Brewer, Aaron G/C 6-1 274 10/28/97 R Texas State Dallas, Texas FA-'20 60 Jones, Ben C 6-3 308 7/2/89 9 Georgia Brent, Ala. UFA (HOU)-'16 GUARDS (3) 64 Davis, Nate OL 6-3 316 9/23/96 2 Charlotte Ashburn, Va. D3-'19 75 Douglas, Jamil G/C 6-4 309 2/28/92 3 Arizona State Cypress, Calif. FA-'18 76 Saffold III, Rodger G 6-5 325 6/6/88 11 Indiana Bedford, Ohio UFA (LAR)-'19 TACKLES (3) 71 Kelly, Dennis T 6-8 321 1/16/90 9 Purdue Chicago Heights, III. T (PHI)-'16 78 Newhouse, Marshall T 6-4 330 9/29/88 11 Texas Christian Dallas, Texas FA-'20 72 Quessenberry, David OL 6-5 310 8/24/90 2 San Jose State La Jolla, Calif. FA-'18 LONG SNAPPER (1) 47 Overton, Matt LS 6-1 243 7/6/85 8 Western Washington Tracy, Calif. FA-'20 | | | | | | | | | | | |
| GUARDS (3) Georgia Brent, Ala. UFA (HOU)-'16 GUARDS (3) Georgia Brent, Ala. UFA (HOU)-'16 GUARDS (3) Georgia Brent, Ala. UFA (HOU)-'16 G4 Davis, Nate OL 6-3 316 9/23/96 2 Charlotte Ashburn, Va. D3-'19 75 Douglas, Jamil G/C 6-4 309 2/28/92 3 Arizona State Cypress, Calif. FA-'18 76 Saffold III, Rodger G 6-5 325 6/6/88 11 Indiana Bedford, Ohio UFA (LAR)-'19 TACKLES (3) 71 Kelly, Dennis T 6-8 321 1/16/90 9 Purdue Chicago Heights, III. T (PHI)-'16 78 Newhouse, Marshall T 6-4 330 9/29/88 11 Texas Christian Dallas, Texas FA-'20 72 Quessenberry, David OL 6-5 310 8/24/90 2 San Jose State La Jolla, Calif. FA-'18 LONG SNAPPER (1) AT Overton, Matt LS 6-1 243 7/6/85 8 Western Washington Tracy, Calif. FA-'20 PLACEKICKERS (1) | | | 0.10 | | 0=4 | 40/00/07 | _ | - 0 | - · · | 5. 100 | |
| GUARDS (3) 64 Davis, Nate OL 6-3 316 9/23/96 2 Charlotte Ashburn, Va. D3-'19 75 Douglas, Jamil G/C 6-4 309 2/28/92 3 Arizona State Cypress, Calif. FA-'18 76 Saffold III, Rodger G 6-5 325 6/6/88 11 Indiana Bedford, Ohio UFA (LAR)-'19 TACKLES (3) 71 Kelly, Dennis T 6-8 321 1/16/90 9 Purdue Chicago Heights, III. T (PHI)-'16 78 Newhouse, Marshall T 6-4 330 9/29/88 11 Texas Christian Dallas, Texas FA-'20 72 Quessenberry, David OL 6-5 310 8/24/90 2 San Jose State La Jolla, Calif. FA-'18 LONG SNAPPER (1) 47 Overton, Matt LS 6-1 243 7/6/85 8 Western Washington Tracy, Calif. FA-'20 <td></td> <td>,</td> <td></td> <td></td> <td></td> <td></td> <td></td> <td></td> <td>,</td> <td></td> | | , | | | | | | | , | | |
| 64 Davis, Nate OL 6-3 316 9/23/96 2 Charlotte Ashburn, Va. D3-'19 75 Douglas, Jamil G/C 6-4 309 2/28/92 3 Arizona State Cypress, Calif. FA-'18 76 Saffold III, Rodger G 6-5 325 6/6/88 11 Indiana Bedford, Ohio UFA (LAR)-'19 TACKLES (3) 71 Kelly, Dennis T 6-8 321 1/16/90 9 Purdue Chicago Heights, III. T (PHI)-'16 78 Newhouse, Marshall T 6-4 330 9/29/88 11 Texas Christian Dallas, Texas FA-'20 72 Quessenberry, David OL 6-5 310 8/24/90 2 San Jose State La Jolla, Calif. FA-'18 LONG SNAPPER (1) 47 Overton, Matt LS 6-1 243 7/6/85 8 Western Washington Tracy, Calif. FA-'20 | 60 | Jones, Ben | С | 6-3 | 308 | 7/2/89 | 9 | Georgia | Brent, Ala. | UFA (HOU)-'16 | |
| 64 Davis, Nate OL 6-3 316 9/23/96 2 Charlotte Ashburn, Va. D3-'19 75 Douglas, Jamil G/C 6-4 309 2/28/92 3 Arizona State Cypress, Calif. FA-'18 76 Saffold III, Rodger G 6-5 325 6/6/88 11 Indiana Bedford, Ohio UFA (LAR)-'19 TACKLES (3) 71 Kelly, Dennis T 6-8 321 1/16/90 9 Purdue Chicago Heights, III. T (PHI)-'16 78 Newhouse, Marshall T 6-4 330 9/29/88 11 Texas Christian Dallas, Texas FA-'20 72 Quessenberry, David OL 6-5 310 8/24/90 2 San Jose State La Jolla, Calif. FA-'18 LONG SNAPPER (1) 47 Overton, Matt LS 6-1 243 7/6/85 8 Western Washington Tracy, Calif. FA-'20 | GUA | RDS (3) | | | | | | | | | |
| 75 Douglas, Jamil G/C 6-4 309 2/28/92 3 Arizona State Cypress, Calif. FA-'18 76 Saffold III, Rodger G 6-5 325 6/6/88 11 Indiana Bedford, Ohio UFA (LAR)-'19 TACKLES (3) 71 Kelly, Dennis T 6-8 321 1/16/90 9 Purdue Chicago Heights, III. T (PHI)-'16 78 Newhouse, Marshall T 6-4 330 9/29/88 11 Texas Christian Dallas, Texas FA-'20 72 Quessenberry, David OL 6-5 310 8/24/90 2 San Jose State La Jolla, Calif. FA-'18 LONG SNAPPER (1) 47 Overton, Matt LS 6-1 243 7/6/85 8 Western Washington Tracy, Calif. FA-'20 PLACEKICKERS (1) | 64 | Davis, Nate | OL | 6-3 | 316 | 9/23/96 | 2 | Charlotte | Ashburn, Va. | D3-'19 | |
| TACKLES (3) T 6-8 321 1/16/90 9 Purdue Chicago Heights, III. T (PHI)-'16 78 Newhouse, Marshall T 6-4 330 9/29/88 11 Texas Christian Dallas, Texas FA-'20 72 Quessenberry, David OL 6-5 310 8/24/90 2 San Jose State La Jolla, Calif. FA-'18 LONG SNAPPER (1) 47 Overton, Matt LS 6-1 243 7/6/85 8 Western Washington Tracy, Calif. FA-'20 PLACEKICKERS (1) | 75 | Douglas, Jamil | G/C | 6-4 | 309 | 2/28/92 | 3 | Arizona State | | FA-'18 | |
| 71 Kelly, Dennis T 6-8 321 1/16/90 9 Purdue Chicago Heights, III. T (PHI)-'16 78 Newhouse, Marshall T 6-4 330 9/29/88 11 Texas Christian Dallas, Texas FA-'20 72 Quessenberry, David OL 6-5 310 8/24/90 2 San Jose State La Jolla, Calif. FA-'18 LONG SNAPPER (1) 47 Overton, Matt LS 6-1 243 7/6/85 8 Western Washington Tracy, Calif. FA-'20 PLACEKICKERS (1) | 76 | • | G | 6-5 | 325 | 6/6/88 | 11 | Indiana | 3. | UFA (LAR)-'19 | |
| 71 Kelly, Dennis T 6-8 321 1/16/90 9 Purdue Chicago Heights, III. T (PHI)-'16 78 Newhouse, Marshall T 6-4 330 9/29/88 11 Texas Christian Dallas, Texas FA-'20 72 Quessenberry, David OL 6-5 310 8/24/90 2 San Jose State La Jolla, Calif. FA-'18 LONG SNAPPER (1) 47 Overton, Matt LS 6-1 243 7/6/85 8 Western Washington Tracy, Calif. FA-'20 PLACEKICKERS (1) | TACI | (1 50 (2) | | | | | | | | | |
| 78 Newhouse, Marshall T 6-4 330 9/29/88 11 Texas Christian Dallas, Texas FA-'20 72 Quessenberry, David OL 6-5 310 8/24/90 2 San Jose State La Jolla, Calif. FA-'18 LONG SNAPPER (1) 47 Overton, Matt LS 6-1 243 7/6/85 8 Western Washington Tracy, Calif. FA-'20 PLACEKICKERS (1) | | | _ | 0.0 | 004 | 4/40/00 | 0 | Donator | Object Height | T (DIII) 140 | |
| 72 Quessenberry, David OL 6-5 310 8/24/90 2 San Jose State La Jolla, Calif. FA-'18 LONG SNAPPER (1) 47 Overton, Matt LS 6-1 243 7/6/85 8 Western Washington Tracy, Calif. FA-'20 PLACEKICKERS (1) FA-'20 FA-'20 FA-'20 FA-'20 FA-'20 | | • | | | | | | | | , , | |
| LONG SNAPPER (1) 47 Overton, Matt LS 6-1 243 7/6/85 8 Western Washington Tracy, Calif. FA-'20 PLACEKICKERS (1) | | | | | | | | | , | | |
| 47 Overton, Matt LS 6-1 243 7/6/85 8 Western Washington Tracy, Calif. FA-'20 PLACEKICKERS (1) | 72 | Quessenberry, David | OL | 6-5 | 310 | 8/24/90 | 2 | San Jose State | La Jolla, Calif. | FA-'18 | |
| 47 Overton, Matt LS 6-1 243 7/6/85 8 Western Washington Tracy, Calif. FA-'20 PLACEKICKERS (1) | LONG | G SNAPPER (1) | | | | | | | | | |
| PLACEKICKERS (1) | | | LS | 6-1 | 243 | 7/6/85 | 8 | Western Washington | Tracy, Calif. | FA-'20 | |
| | | , | | | | | | 3 | ** | | |
| 3 Gostkowski, Stephen K 6-1 215 1/28/84 15 Memphis Madison, Miss. FA-'20 | <u>PLAC</u> | CEKICKERS (1) | | | | | | | | | |
| | 3 | Gostkowski, Stephen | K | 6-1 | 215 | 1/28/84 | 15 | Memphis | Madison, Miss. | FA-'20 | |

As of Dec. 13, 2020

W (DEN)-'09

TENNESSEE TITANS POSITIONAL ROSTER - DEFENSE **DEFENSIVE LINEMEN (6)** 6-5 94 Crawford, Jack DL 274 9/7/88 9 Penn State London, United Kingdom UFA (ATL)-'20 **UCLA** 92 Dickerson, Matt DE 6-5 292 11/9/95 3 San Mateo, Calif. FA-'18 7 Johnson City, N.Y. 90 Jones, DaQuan DL 6-4 322 12/27/91 Penn State D4a-'14 91 Murchison, Larrell DL 6-2 297 4/24/97 R North Carolina State Elizabethtown, N.C. D5-'20 98 Simmons, Jeffery DL 6-4 305 7/28/97 2 Mississippi State Macon, Miss. D1-'19 R Philadelphia, Pa. 93 Tart, Teair DT 6-2 304 2/28/97 Florida International FA-'20 LINEBACKERS (7) LB 5-11 11/27/90 8 Auburn FA-'20 56 Bates. Daren 225 Olive Branch, Miss. 53 Compton, Will LB 7 FA-'20 6-1 235 9/19/89 Nebraska Bonne Terre, Mo. 49 Dzubnar, Nick LB 6-1 240 8/15/91 6 Cal Poly-San Luis Obispo Mission Viejo, Calif. UFA (LAC)-'20 54 LB 6-2 232 11/8/95 Auburn, Ala. D1-'18 Evans, Rashaan 3 Alabama 58 Landry III, Harold OLB 6-2 252 6/5/96 3 **Boston College** Spring Lake, N.C. D2-'18 51 Long Jr., David LB 5-11 227 10/12/96 2 West Virginia Cincinnati, Ohio D6-'19 50 Roberson, Derick OLB 6-3 250 11/15/95 2 Sam Houston State San Antonio, Texas FA-'19 **CORNERBACKS (7)** 21 Butler, Malcolm CB 5-11 190 3/2/90 7 West Alabama Vicksburg, Miss. UFA (NE)-'18 Southern California East St. Louis, III. 25 Jackson, Adoree' CB 5-11 185 9/18/95 4 D1b-'17 Marshall 35 Jackson, Chris DB 5-10 193 4/13/98 R Tallahassee, Fla. D7b-'20 33 King II, Desmond CB 5-10 12/14/94 4 Iowa Detroit, Mich. T (LAC)-'20 201 30 Milton. Chris CB 5-11 9/15/92 5 Georgia Tech Folkston, Ga. W (IND)-'19 190 Orr, Kareem 36 CB 5-11 1/2/97 FA-'19 195 1 Chattanooga Chattanooga, Tenn. 23 Smith, Tye CB 5/3/93 5 FA-'17 6-0 195 Towson Raleigh, N.C. **SAFETIES (4)** S Middle Tennessee State Lithonia, Ga. 5-11 212 8/17/93 5 D3-'16 31 Byard, Kevin 2 D4-'19 37 Hooker, Amani DB 5-11 210 6/14/98 Iowa Minneapolis, Minn. 2 46 Kalu, Joshua DB 6-0 203 8/28/95 Nebraska Houston, Texas FA-'18 24 8 Vaccaro, Kenny S 6-0 214 2/15/91 Texas Brownwood, Texas FA-'18 **PUNTERS (1)**

Week 15: Titans vs. Lions

As of Dec. 13, 2020

Kern, Brett

Ρ

6-2

214

2/17/86

13

Toledo

Grand Island, N.Y.

Page 116 of 117

| / | | | TE | NNES! | SEE TITAL | NS A | LPHABETICAL R | OSTER | |
|------------------|--|-----------------------|-------------|--------------|----------------------|--------|---------------------------------|---|--------------------------|
| NO. | NAME | POS. | HT. | WT. | BIRTHDATE | EXP. | COLLEGE | HOMETOWN | ACQUIRED |
| 56 | Bates, Daren | LB | 5-11 | 225 | 11/27/90 | 8 | Auburn | Olive Branch, Miss. | FA-'20 |
| 13 | Batson, Cameron | WR | 5-8 | 175 | 12/20/95 | 3 | Texas Tech | Oklahoma City, Okla. | FA-'18 |
| 41 62 | Blasingame, Khari Brewer, Aaron | FB/RB G/C | 6-0 6-1 | 233 274 | 7/1/96 10/28/97 | 2 R | Vanderbilt Texas State | New Market, Ala. Dallas, Texas | FA-'19 FA-'20 |
| 11 | Brown, A.J. | WR | 6-1 | 226 | 6/30/97 | 2 | Mississippi | Starkville, Miss. | D2-'19 |
| 21 | Butler, Malcolm | СВ | 5-11 | 190 | 3/2/90 | 7 | West Alabama | Vicksburg, Miss. | UFA (NE)-'18 |
| 31 | Byard, Kevin | S | 5-11 | 212 | 8/17/93 | 5 | Middle Tennessee State | Lithonia, Ga. | D3-'16 |
| 53 | Compton, Will | LB | 6-1 | 235 | 9/19/89 | 7 | Nebraska | Bonne Terre, Mo. | FA-'20 |
| 94 84 | Crawford, Jack Davis, Corey | DL WR | 6-5 6-3 | 274 209 | 9/7/88 1/11/95 | 9 4 | Penn State | London, United Kingdom Wheaton, III. | UFA (ATL)-'20 D1a-'17 |
| 64 | Davis, Corey Davis, Nate | OL | 6-3 | 316 | 9/23/96 | 2 | Western Michigan Charlotte | Ashburn, Va. | D1a-17 D3-'19 |
| 92 | Dickerson, Matt | DE | 6-5 | 292 | 11/9/95 | 3 | UCLA | San Mateo, Calif. | FA-'18 |
| 75 | Douglas, Jamil | G/C | 6-4 | 309 | 2/28/92 | 3 | Arizona State | Cypress, Calif. | FA-'18 |
| 49 | Dzubnar, Nick | LB | 6-1 | 240 | 8/15/91 | 6 | Cal Poly - San Luis Obispo | Mission Viejo, Calif. | UFA (LAC)-'20 |
| 32 | Evans, Darrynton | RB | 5-10 | 203 | 7/9/98 | R | Appalachian State | Oak Hill, Fla. | D3-'20 |
| 54 86 | Evans, Rashaan | LB TE | 6-2 6-2 | 232 246 | 11/8/95 | 3 3 | Alabama Harvard | Auburn, Ala. | D1-'18 FA-'18 |
| 45 | Firkser, Anthony Foreman, D'Onta | RB | 6-2 6-1 | 236 | 2/19/95 4/24/96 | 3 | Texas | Manalapan, N.J. Texas City, Texas | FA-10 FA-'20 |
| 3 | Gostkowski, Stephen | K | 6-1 | 215 | 1/28/84 | 15 | Memphis | Madison, Miss. | FA-'20 |
| 22 | Henry, Derrick | RB | 6-3 | 247 | 1/4/94 | 5 | Alabama | Yulee, Fla. | D2c-'16 |
| 37 | Hooker, Amani | DB | 5-11 | 210 | 6/14/98 | 2 | Iowa | Minneapolis, Minn. | D4-'19 |
| 25 | Jackson, Adoree' | CB | 5-11 | 185 | 9/18/95 | 4 | Southern California | East St. Louis, III. | D1b-'17 |
| 35 | Jackson, Chris | DB | 5-10 | 193 | 4/13/98 | R | Marshall | Tallahassee, Fla. | D7b-'20 |
| 60 90 | Jones, Ben Jones, DaQuan | C DL | 6-3 6-4 | 308 322 | 7/2/89 12/27/91 | 9 7 | Georgia Penn State | Brent, Ala. Johnson City, N.Y. | UFA (HOU)-'16 D4a-'14 |
| 46 | Kalu, Joshua | DB | 6-0 | 203 | 8/28/95 | 2 | Nebraska | Houston, Texas | FA-'18 |
| 71 | Kelly, Dennis | T | 6-8 | 321 | 1/16/90 | 9 | Purdue | Chicago Heights, III. | T (PHI)-'16 |
| 6 | Kern, Brett | Р | 6-2 | 214 | 2/17/86 | 13 | Toledo | Grand Island, N.Y. | W (DEN)-'09 |
| 33 | King II, Desmond | CB | 5-10 | 201 | 12/14/94 | 4 | Iowa | Detroit, Mich. | T (LAC)-'20 |
| 58 | Landry III, Harold | OLB | 6-2 | 252 | 6/5/96 | 3 | Boston College | Spring Lake, N.C. | D2-'18 |
| 51 28 | Long Jr., David McNichols, Jeremy | LB RB | 5-11 5-9 | 227 205 | 10/12/96 12/26/95 | 2 1 | West Virginia Boise State | Cincinnati, Ohio Santa Margarita, Calif. | D6-'19 FA-'20 |
| 30 | Milton, Chris | CB | 5-9 5-11 | 190 | 9/15/92 | 5 | Georgia Tech | Folkston, Ga. | W (IND)-'19 |
| 91 | Murchison, Larrell | DL | 6-2 | 297 | 4/24/97 | Ř | North Carolina State | Elizabethtown, N.C. | D5-'20 |
| 78 | Newhouse, Marshall | T | 6-4 | 330 | 9/29/88 | 11 | Texas Christian | Dallas, Texas | FA-'20 |
| 36 | Orr, Kareem | CB | 5-11 | 195 | 1/2/97 | 1 | Chattanooga | Chattanooga, Tenn. | FA-'19 |
| 47 | Overton, Matt | LS | 6-1 | 243 | 7/6/85 | 8 | Western Washington | Tracy, Calif. | FA-'20 |
| 20 85 | Perry, Senorise Pruitt, MyCole | RB TE | 6-0 6-2 | 210 245 | 9/19/91 3/24/92 | 6 5 | Louisville Southern Illinois | Summerville, Ga. South Bend, Ind. | FA-'20 FA-'18 |
| 72 | Quessenberry, David | OL | 6-5 | 310 | 8/24/90 | 2 | San Jose State | La Jolla, Calif. | FA-18 |
| 14 | Raymond, Kalif | WR | 5-8 | 182 | 8/8/94 | 3 | Holy Cross | Lawrenceville, Ga. | FA-'18 |
| 50 | Roberson, Derick | OLB | 6-3 | 250 | 11/15/95 | 2 | Sam Houston State | San Antonio, Texas | FA-'19 |
| 76 | Saffold III, Rodger | G | 6-5 | 325 | 6/6/88 | 11 | Indiana | Bedford, Ohio | UFA (LAR)-'19 |
| 98 | Simmons, Jeffery | DT | 6-4 | 305 | 7/28/97 | 2 | Mississippi State | Macon, Miss. | D1-'19 |
| 81 23 | Smith, Jonnu Smith, Tye | TE CB | 6-3 6-0 | 248 195 | 8/22/95 5/3/93 | 5 | Florida International Towson | Ocala, Fla. Raleigh, N.C. | D3b-'17 FA-'17 |
| 87 | Swaim, Geoff | TE | 6-4 | 260 | 9/16/93 | 6 | Texas | Chico, Calif. | FA-17 FA-'20 |
| 17 | Tannehill, Ryan | QB | 6-4 | 217 | 7/27/88 | 9 | Texas A&M | Big Spring, Texas | T (MIA)-'19 |
| 93 | Tart, Teair | DT | 6-2 | 304 | 2/28/97 | R | Florida International | Philadelphia, Pa. | FA-'20 [^] |
| 24 | Vaccaro, Kenny | S | 6-0 | 214 | 2/15/91 | 8 | Texas | Brownwood, Texas | FA-'18 |
| 15 | Westbrook-Ikhine, Nick | WR | 6-2 | 211 | 3/21/97 | R | Indiana | Lake Mary, Fla. | FA-'20 |
| 5 DD A | Woodside, Logan CTICE SQUAD (14): | QB | 6-1 | 213 | 1/27/95 | 1 | Toledo | Frankfort, Ky. | FA-'19 |
| 73 | Adams, Paul | Т | 6-5 | 315 | 5/17/95 | 1 | Missouri | Nashville, Tenn. | FA-'20 |
| 95 | Brown, Miles | DL | 6-2 | 320 | 9/4/97 | 2 | Wofford | Cheverly, Md. | FA-'20 |
| 83 | Hesse, Parker | TE | 6-3 | 261 | 5/26/95 | 1 | lowa | Waukon, Iowa | FA-'20 |
| 16 | Hollister, Cody | WR | 6-4 | 216 | 11/18/93 | 3 | Arkansas | Bend, Ore. | FA-'19 |
| 89 | Hudson, Tommy | TE | 6-3 | 255 | 2/22/97 | R | Arizona State | San Jose, Calif. | FA-'20 |
| 66 4 | Kemp, Brandon Kizer, DeShone | T QB | 6-6 6-4 | 317 235 | 1/18/97 1/3/96 | R 4 | Valdosta State Notre Dame | Atlanta, Ga. Toledo, Ohio | FA-'20 FA-'20 |
| 4 52 | Munyer, Daniel | C | 6-4 6-1 | 235 305 | 3/4/92 | 3 | Colorado | Harbor City, Calif. | FA-20 FA-'19 |
| 44 | Orzech, Matt | LS | 6-3 | 245 | 4/12/95 | 2 | Azusa Pacific | Menifee, Calif. | FA-'20 |
| 57 | Ray, Wyatt | OLB | 6-3 | 255 | 10/24/96 | 1 | Boston College | Boca Raton, Fla. | FA-'20 |
| 42 | Reed, Brooks | OLB | 6-3 | 254 | 2/28/87 | 10 | Arizona | Sabino, Ariz. | FA-'20 |
| 80 | Rogers, Chester | WR | 6-0 | 184 | 1/12/94 | 5 | Grambling State | Huntsville, Ala. | FA-'20 |
| 59 2 | Skipper, Tuzar | OLB | 6-3 5-8 | 246 | 6/5/95 | 2 | Toledo Miami (Ohio) | Norwich, Conn. | FA-'20 |
| | Sloman, Sam ERVE/INJURED (8): | K | J-0 | 205 | 9/19/97 | R | Maili (Olio) | Rosewell, Ga. | FA-'20 |
| 39 | Borders, Breon | СВ | 6-0 | 189 | 7/22/95 | 2 | Duke | Statesville, N.C. | FA-'20 |
| 55 | Brown, Jayon | LB | 6-0 | 226 | 2/26/95 | 4 | UCLA | Long Beach, Calif. | D5-'17 |
| 99 | Clowney, Jadeveon | OLB | 6-5 | 255 | 2/14/93 | 7 | South Carolina | Rock Hill, S.C. | FA-'20 |
| 29 | Cruikshank, Dane | DB | 6-1 | 209 | 4/27/95 | 3 | Arizona | Chino Hills, Calif. | D5-'18 |
| 26 | Fulton, Kristian | CB | 5-11 | 197 | 9/3/98 | R | Louisiana State | New Orleans, La. | D2-'20 |
| 10 77 | Humphries, Adam | WR T | 5-11 6-7 | 195 | 6/24/93 | 6 7 | Clemson | Spartanburg, S.C. | UFA (TB)-'19 D1-'14 |
| 77 70 | Lewan, Taylor Sambrailo, Ty | T T | 6-7 6-5 | 309 311 | 7/22/91 3/10/92 | 7 6 | Michigan Colorado State | Cave Creek, Ariz. Watsonville, Calif. | D1-14 FA-'20 |
| | ERVE/NON-FOOTBALL ILLN | | | 011 | J, . 0/02 | J | | , ouil. | == |
| 79 | Wilson, Isaiah CTICE SQUAD/COVID-19 (1 | T ` | 6-6 | 350 | 2/12/99 | R | Georgia | Brooklyn, N.Y. | D1-'20 |
| 12 | Daniel, Trevor | P | 6-1 | 231 | 12/8/94 | 2 | Tennessee | Dickson, Tenn. | FA-'20 |
| 7 | CTICE SQUAD/INJURED (1) McCann, Tucker | K | 6-0 | 218 | 11/10/97 | R | Missouri | O'Fallon, III. | FA-'20 |
| RESI 61 | ERVE/VOLUNTARY OPT-OU McKinney, Anthony | I T (1) : T | 6-7 | 316 | 10/25/97 | R | Texas Christian | Rockford, III. | FA-'20 |
| | e Roster Count: 52 | | | ec. 13, 2020 | | | | • | |
| - | - | | _ | , | | | | | |

HEAD COACH: MIKE VRABEL

ASSISTANT COACHES: ARTHUR SMITH (offensive coordinator), CRAIG AUKERMAN (special teams), BRIAN BELL (strength and conditioning assistant), SCOTT BOOKER (safeties),
SHANE BOWEN (outside linebackers), KEITH CARTER (offensive line), RYAN CROW (assistant special teams), TONY DEWS (running backs), TODD DOWNING (tight ends), MATT EDWARDS
(defensive assistant), MONDRAY GEE (strength and conditioning assistant), JIM HASLETT (inside linebackers), CHANDLER HENLEY (quality control), ZAK KUHR (defensive quality control),
ANTHONY MIDGET (secondary), ROB MOORE (wide receivers), PAT O'HARA (quarterbacks), FRANK PIRAINO (strength and conditioning), LUKE STECKEL (offensive assistant), MIKE
SULLIVAN (assistant offensive line), TERRELL WILLIAMS (defensive line)

| | TENNESSEE TITANS NUMERICAL ROSTER | | | | | | | | | | | |
|-------------------|------------------------------------|-----------|--------------|------------|----------|---------|--|--|-------------------------|--|--|--|
| | | | | TENNE | SSEE | TIT | ANS NUMERICAL | L ROSTER | | | | |
| NO. | NAME | POS. | HT. | WT. | AGE | EXP. | COLLEGE | HOMETOWN | ACQUIRED | | | |
| 3 | Stephen Gostkowski | K | 6-1 | 215 | 36 | 15 | Memphis | Madison, Miss. | FA-'20 | | | |
| 5 | Logan Woodside Brett Kern | QB P | 6-1 | 213 | 25 | 1 | Toledo | Frankfort, Ky. | FA-'19 | | | |
| 6 11 | Brett Kern A.J. Brown | WR | 6-2 6-1 | 214 226 | 34 23 | 13 2 | Toledo Mississippi | Grand Island, N.Y. Starkville, Miss. | W (DEN)-'09 D2-'19 | | | |
| 13 | Cameron Batson | WR | 5-8 | 175 | 24 | 3 | Texas Tech | Oklahoma City, Okla. | FA-'18 | | | |
| 14 | Kalif Raymond | WR | 5-8 | 182 | 26 | 3 | Holy Cross | Lawrenceville, Ga. | FA-'18 | | | |
| 15 | Nick Westbrook-Ikhine | WR | 6-2 | 211 | 23 | R | Indiana | Lake Mary, Fla. | FA-'20 | | | |
| 17 | Ryan Tannehill | QB | 6-4 | 217 | 32 | 9 | Texas A&M | Big Spring, Texas | T (MIA)-'19 | | | |
| 20 | Senorise Perry | RB | 6-0 | 210 | 29 | 6 | Louisville | Summerville, Ga. | FA-'20 | | | |
| 21 | Malcolm Butler | CB | 5-11 | 190 | 30 | 7 | West Alabama | Vicksburg, Miss. | UFA (NE)-'18 | | | |
| 22 | Derrick Henry | RB CB | 6-3 6-0 | 247 195 | 26 27 | 5 5 | Alabama | Yulee, Fla. | D2c-'16 FA-'17 | | | |
| 23 24 | Tye Smith Kenny Vaccaro | S | 6-0 | 214 | 27 29 | 8 | Towson Texas | Raleigh, N.C. Brownwood, Texas | FA-17 FA-'18 | | | |
| 25 | Adoree' Jackson | CB | 5-10 | 186 | 25 | 4 | Southern California | East St. Louis, III. | D1b-'17 | | | |
| 28 | Jeremy McNichols | RB | 5-9 | 205 | 24 | 1 | Boise State | Santa Margarita, Calif. | FA-'20 | | | |
| 30 | Chris Milton | СВ | 5-11 | 190 | 28 | 5 | Georgia Tech | Folkston, Ga. | W (IND)-'19 | | | |
| 31 | Kevin Byard | S | 5-11 | 212 | 27 | 5 | Middle Tennessee State | Lithonia, Ga. | D3-'16 | | | |
| 32 | Darrynton Evans | RB | 5-10 | 203 | 22 | R | Appalachian State | Oak Hill, Fla. | D3-'20 | | | |
| 33 | Desmond King II | CB | 5-10 | 201 | 25 | 4 | lowa | Detroit, Mich. | T (LAC)-'20 | | | |
| 35 | Chris Jackson | DB | 5-10 | 193 | 22 | R | Marshall | Tallahassee, Fla. | D7b-'20 | | | |
| 36 | Kareem Orr Amani Hooker | CB DB | 5-11 5-11 | 195 210 | 23 | 1 2 | Chattanooga lowa | Chattanooga, Tenn. Minneapolis, Minn. | FA-'19 D4-'19 | | | |
| 37 41 | Khari Blasingame | FB/RB | 6-0 | 233 | 22 24 | 2 | Vanderbilt | New Market, Ala. | FA-'19 | | | |
| 45 | D'Onta Foreman | RB | 6-1 | 236 | 24 | 3 | Texas | Texas City, Texas | FA-'20 | | | |
| 46 | Joshua Kalu | DB | 6-0 | 203 | 25 | 2 | Nebraska | Houston, Texas | FA-'18 | | | |
| 47 | Matt Overton | LS | 6-1 | 243 | 35 | 8 | Western Washington | Tracy, Calif. | FA-'20 | | | |
| 49 | Nick Dzubnar | LB | 6-1 | 240 | 29 | 6 | Cal Poly - San Luis Obispo | Mission Viejo, Calif. | UFA (LAC)-'20 | | | |
| 50 | Derick Roberson | OLB | 6-3 | 250 | 25 | 2 | Sam Houston State | San Antonio, Texas | FA-'19 | | | |
| 51 | David Long Jr. | LB | 5-11 | 227 | 24 | 2 | West Virginia | Cincinnati, Ohio | D6-'19 | | | |
| 53 | Will Compton | LB | 6-1 | 235 | 31 | 7 | Nebraska | Bonne Terre, Mo. | FA-'20 | | | |
| 54 | Rashaan Evans | LB LB | 6-2 5-11 | 232 225 | 25 30 | 3 | Alabama | Auburn, Ala. | D1-'18 FA-'20 | | | |
| 56 58 | Daren Bates Harold Landry III | OLB | 6-2 | 252 | 24 | 8 | Auburn Boston College | Olive Branch, Miss. Spring Lake, N.C. | D2-'18 | | | |
| 60 | Ben Jones | C | 6-3 | 308 | 31 | 9 | Georgia | Brent, Ala. | UFA (HOU)-'16 | | | |
| 62 | Aaron Brewer | G/C | 6-1 | 274 | 23 | R | Texas State | Dallas, Texas | FA-'20 | | | |
| 64 | Nate Davis | OL | 6-3 | 316 | 24 | 2 | Charlotte | Ashburn, Va. | D3-'19 | | | |
| 71 | Dennis Kelly | T | 6-8 | 321 | 30 | 9 | Purdue | Chicago Heights, III. | T (PHI)-'16 | | | |
| 72 | David Quessenberry | OL | 6-5 | 305 | 30 | 2 | San Jose State | La Jolla, Calif. | FA-'18 | | | |
| 75 | Jamil Douglas | G/C | 6-4 | 309 | 28 | 3 | Arizona State | Cypress, Calif. | FA-'18 | | | |
| 76 | Rodger Saffold III | G | 6-5 | 325 | 32 | 11 | Indiana | Bedford, Ohio | UFA (LAR)-'19 | | | |
| 78 | Marshall Newhouse | T | 6-4 | 330 | 32 | 11 | Texas Christian | Dallas, Texas | FA-'20 | | | |
| 81 84 | Jonnu Smith Corey Davis | TE WR | 6-3 6-3 | 248 209 | 25 25 | 4 4 | Florida International Western Michigan | Ocala, Fla. Wheaton, III. | D3b-'17 D1a-'17 | | | |
| 85 | MyCole Pruitt | TE | 6-2 | 245 | 28 | 5 | Southern Illinois | South Bend, Ind. | FA-'18 | | | |
| 86 | Anthony Firkser | TE | 6-2 | 246 | 25 | 3 | Harvard | Manalapan, N.J. | FA-'18 | | | |
| 87 | Geoff Swaim | TE | 6-4 | 260 | 27 | 6 | Texas | Chico, Calif. | FA-'20 | | | |
| 90 | DaQuan Jones | DL | 6-4 | 322 | 28 | 7 | Penn State | Johnson City, N.Y. | D4a-'14 | | | |
| 91 | Larrell Murchison | DL | 6-2 | 297 | 23 | R | North Carolina State | Elizabethtown, N.C. | D5-'20 | | | |
| 92 | Matt Dickerson | DE | 6-5 | 292 | 25 | 3 | UCLA | San Mateo, Calif. | FA-'18 | | | |
| 93 94 | Teair Tart | DT DL | 6-2 6-5 | 304 274 | 23 32 | R 9 | Florida International | Philadelphia, Pa. | FA-'20 | | | |
| 94 98 | Jack Crawford Jeffery Simmons | DT | 6-3 6-4 | 305 | 23 | 2 | Penn State Mississippi State | London, United Kingdom Macon, Miss. | UFA (ATL)-'20 D1-'19 | | | |
| | CTICE SQUAD (14): | DI | 0-4 | 303 | 23 | 2 | Wississippi State | Macon, Miss. | D1-19 | | | |
| 2 | Sam Sloman | K | 5-8 | 205 | 23 | R | Miami (Ohio) | Rosewell. Ga. | FA-'20 | | | |
| 4 | DeShone Kizer | QB | 6-4 | 235 | 24 | 4 | Notre Dame | Toledo, Ohio | FA-'20 | | | |
| 16 | Cody Hollister | WR | 6-4 | 216 | 27 | 3 | Arkansas | Bend, Ore. | FA-'19 | | | |
| 42 | Brooks Reed | OLB | 6-3 | 254 | 33 | 10 | Arizona | Sabino, Ariz. | FA-'20 | | | |
| 44 | Matt Orzech | LS | 6-3 | 245 | 25 | 2 | Azusa Pacific | Menifee, Calif. | FA-'20 | | | |
| 52 57 | Daniel Munyer Wyatt Ray | C OLB | 6-1 6-3 | 305 255 | 28 | 3 1 | Colorado Boston College | Harbor City, Calif. Boca Raton, Fla. | FA-'19 FA-'20 | | | |
| 57 59 | vvyatt Ray Tuzar Skipper | OLB | 6-3 6-3 | 255 246 | 24 25 | 2 | Boston College Toledo | Norwich, Conn. | FA-'20 FA-'20 | | | |
| 66 | Brandon Kemp | T | 6-6 | 317 | 23 | Z R | Valdosta State | Atlanta. Ga. | FA-20 FA-'20 | | | |
| 73 | Paul Adams | T | 6-5 | 315 | 25 | 1 | Missouri | Nashville, Tenn. | FA-'20 | | | |
| 80 | Chester Rogers | WR | 6-0 | 184 | 26 | 5 | Grambling State | Huntsville, Ala. | FA-'20 | | | |
| 83 | Parker Hesse | TE | 6-3 | 261 | 25 | 1 | lowa | Waukon, Iowa | FA-'20 | | | |
| 89 | Tommy Hudson | TE | 6-3 | 255 | 23 | R | Arizona State | San Jose, Calif. | FA-'20 | | | |
| 95 | Miles Brown | DL | 6-2 | 320 | 23 | 2 | Wofford | Cheverly, Md. | FA'-20 | | | |
| | ERVE/INJURED (8): | MD | E 44 | 105 | 27 | 6 | Clamaan | Spartanhura S.C. | LIEA (TR) 140 | | | |
| 10 26 | Adam Humphries Kristian Fulton | WR CB | 5-11 5-11 | 195 197 | 27 22 | 6 R | Clemson Louisiana State | Spartanburg, S.C. New Orleans, La. | UFA (TB)-'19 D2-'20 | | | |
| 29 | Dane Cruikshank | DB | 6-1 | 209 | 25 | 3 | Arizona | Chino Hills, Calif. | D5-'18 | | | |
| 39 | Breon Borders | CB | 6-0 | 189 | 25 | 2 | Duke | Statesville, N.C. | FA-'20 | | | |
| 55 | Jayon Brown | LB | 6-0 | 226 | 25 | 4 | UCLA | Long Beach, Calif. | D5-'17 | | | |
| 70 | Ty Sambrailo | Т | 6-5 | 311 | 28 | 6 | Colorado State | Watsonville, Calif. | FA-'20 | | | |
| 77 | Taylor Lewan | T | 6-7 | 309 | 29 | 7 | Michigan | Cave Creek, Ariz. | D1-'14 | | | |
| 99 | Jadeveon Clowney | OLB | 6-5 | 255 | 27 | 7 | South Carolina | Rock Hill, S.C. | FA-'20 | | | |
| | ERVE/NON-FOOTBALL IL | . , | | 0=0 | 0.4 | _ | | B 11 N2 | D4 100 | | | |
| 79 DD 4 | Isaiah Wilson | T (1): | 6-6 | 350 | 21 | R | Georgia | Brooklyn, N.Y. | D1-'20 | | | |
| 12 | CTICE SQUAD/COVID-19 Trevor Daniel | (1): P | 6-1 | 231 | 26 | 2 | Tennessee | Dickson, Tenn. | FA-'20 | | | |
| | CTICE SQUAD/INJURED (| (1). | 0-1 | 231 | 20 | 2 | ICIIIICSSEE | DICKSOII, IEIIII. | 1 A-20 | | | |
| 7 | Tucker McCann | K | 6-0 | 218 | 23 | R | Missouri | O'Fallon, III. | FA-'20 | | | |
| | ERVE/VOLUNTARY OPT-0 | OUT (1): | | | | | | , | - | | | |
| 61 | Anthony McKinney | T | 6-7 | 316 | 23 | R | Texas Christian | Rockford, III. | FA-'20 | | | |
| ۸ ماند | e Poster Count: 52 | | As of D | ec 13 2020 | | | | | | | | |

Active Roster Count: 52 As of Dec. 13, 2020

HEAD COACH: MIKE VRABEL

ASSISTANT COACHES: ARTHUR SMITH (offensive coordinator), CRAIG AUKERMAN (special teams), BRIAN BELL (strength and conditioning assistant), SCOTT BOOKER (safeties), SHANE BOWEN (outside linebackers), KEITH CARTER (offensive line), RYAN CROW (assistant special teams), TONY DEWS (running backs), TODD DOWNING (tight ends), MATT EDWARDS (defensive assistant), MONDRAY GEE (strength and conditioning assistant), JIM HASLETT (inside linebackers), CHANDLER HENLEY (quality control), ZAK KUHR (defensive quality control), ANTHONY MIDGET (secondary), ROB MOORE (wide receivers), PAT O'HARA (quarterbacks), FRANK PIRAINO (strength and conditioning), LUKE STECKEL (offensive assistant), MIKE SULLIVAN (assistant offensive line), TERRELL WILLIAMS (defensive line)



MIKE VRABEL TRANSCRIPT

HEAD COACH MIKE VRABEL PRESS CONFERENCE TRANSCRIPT Monday, December 14, 2020

(on the importance of consistency in the final three weeks of the regular season)

Hopefully nobody talks about anything past this week. We try to build consistency with our preparation, the way we meet and prepare, and how we practice. Hopefully if we continue to build the consistency through the week that'll carry over on Sunday, which is the most important day, this Sunday.

(on assessing the play of linebackers David Long Jr. and Rashaan Evans)

OK. They'll continue to improve and learn and study.

(on the role of the linebackers in run defending)

The one thing that stands out is that they have the ability to – you've got to fit off the guys in front of you. Everybody talks about gap control. That sounds great but sometimes guys get out of their gaps and each level behind them has to make up for that, and you're going to have to do a nice job of being able to feel that and see that. We didn't get that done on the big one. We didn't get that done from the linebacker level and then ended up with missed tackles. Clearly, there wasn't the wall built, but there has been. I think they show that they wanted to come out and run the football. I was proud of the way that we defended the run early on in that football game, and pretty much the way it went on our side of the ball offensively. It forced them to be one dimensional.

(on making adjustments the day before the game with safety Kenny Vaccaro being ruled out)

That's part of the job. We've got to make a roster designation an hour and a half before the game as to who's going to be active and who's going to not be. That's always a good reminder when these things come up is that everybody should be prepared to play in the football game up until that time. Guys were ready to go. Some guys take advantage of the opportunity. Kenny (Vaccaro), we're still obviously hopefully we'll get him back this week and we'll where he is when we get back to practice.

(on the increased pressure in Week 14)

There were some good things. We missed some opportunities. That's the biggest takeaway is that we missed some opportunities to sack the quarterback, to intercept the ball. There were some then some MOBPs. There are times that it looked really good and there were times where we're jumping up in zone coverage and they throw it over our head and continue to improve in stacks and bunches that teams are going to do.

(on if guard Rodger Saffold III could have gone back into the game if it was a different circumstance and the frustration of injuries)

Rodger (Saffold)'s played a lot of football in his career and I think he's dealt with some of these things late in the season, like a lot of offensive linemen. To be able to have the durability to do that and play through some of that has been probably part of his success, a big part of his success. We'll try to get him going this week and see how he feels. We appreciate those guys. I know Derrick (Henry) does and the way that they finish and the way that they play.

(on outside linebacker Derick Roberson pressuring the quarterback)

They didn't block him a couple times and he got on the edge one time. Got to work on finishing. When a game gets to that point where they're throwing it, we're going to have to execute games, we're going to have to win one on one, all those types of things. We'll keep working and Roby (Derick Roberson)'s trying to improve, and I know that he's trying to try to help us. He's got to start finishing on some of those and trying to get the ball out of the quarterback's hand and get him on the ground.

(on activating cornerback Kristian Fulton this week)

I think we have until tomorrow. We'll keep you updated.

(on what has led to kicker Stephen Gostkowski's consistency and getting back on track)

We should probably make Stephen (Gostkowski) available for you so that you guys can be able to ask him that. This is a very specialized thing that these guys do. Stephen (Gostkowski)'s a professional. We talked about his ability throughout the course of his career, his percentages and how he's done. It's positive. That was a huge kick, the 53-yarder, made all his extra points. For me to speak about how Stephen (Gostkowski)'s kicking, he's trying to practice and improve, having good weeks of practice. I think you may get more from Stephen (Gostkowski) about that then you would from me.

(on pairing down the playbook for defensive back Amani Hooker to allow him to play fast in place of Kenny Vaccaro)

Sometimes I think you do that. But when you're talking about those two players specifically, I think it's reasonable to expect Amani (Hooker) to be able to operate and function in anything that we would be doing, just because you referenced those two players. Now, I think if you had another situation, then that's something that we would have to have looked at or could look at or would look at.

(on elevating outside linebackers Tuzar Skipper and Wyatt Ray from the practice squad and if it was gametime decision to play Tuzar Skipper)

There's a lot of factors that go into it. Who's healthy, work guys are out before the game, who are you going to need for special teams. If you don't bring them up on Saturday then they're not going to be available to you on Sunday, so to have some options available to you on Sunday, that's the direction in which we need to go.

(on the decision to go for it on fourth-and-two)

Because I thought we could get it. I thought they were subbing and scrambling. I don't know why the official stood over the ball. It didn't go out on our sidelines. We didn't sub. I don't know why the official was in there standing over the football. We didn't get it.

(on executive vice president/general manager Jon Robinson earning winning seasons in his first five years with the Titans)

It starts at the top. The direction that we get and the support that we get from Amy Adams Strunk, and then obviously Jon (Robinson) for the direction in which the franchise wants to go. His leadership, his support of our coaching staff and the type of players that he wants to bring in.

(on being satisfied with the progress the defense has made)

I hate to use the word satisfied. I think we're always going to have to play better, especially this time of year as we work towards the end of the year. I think that's when you have to be playing your best in all areas. We'll get back to it. Again, it's another challenge. It's a new offense. It's a team that we don't know much about, and get them playing as a unit and get them playing together. It's a lot better than individuals. Team defense is always going to be better than a few individual efforts.

(on individual player accomplishments weighing into his decision making specifically for that of running back Derrick Henry)

I think that it's a fine line, I really do. It's a good situation to be in but it's not the easiest one. When a player has an opportunity to be five yards away from 200 yards for the fourth time and two touchdowns and be the only player in NFL history to accomplish that, those are things that I have to weigh. Be second guessing no matter what we do, or what decisions we make, which is easy part of this job. But I just think you have to look at the situation and see what's going on and understand how I think excited the players are for Derrick (Henry) and the offensive line. I think they feel as much a part of what he does, like it's them doing it. They are just a part of it, and I think that's great, that's great for our psyche, for our confidence and everything that we're doing, but also just being smart and where he's at physically and where everybody's at physically.

(on the value of players playing for each other instead of with each other)

I hope. We spend a lot of time together. Probably makes it a lot easier to go out there and play harder because you know the guy next to you is playing hard and that you're holding them accountable. I think that's what you try to strive for. You try to bring a group of guys together from all different areas, beliefs, upbringings, background, and you try to bring them together in an environment that's really not been very easy to do. The distance that we have to keep, the social distancing, the meeting rooms, the structure, the virtual setting, and that's what we're trying to create each and every day.

(on playing all 48 players in Week 14)

I think when you can get in that situation where we were able to get some stops down there in the red zone and felt comfortable about putting some other guys in. They put a lot of work in. They're prepared and I think that they deserve the opportunity to play, and that was good. We got some got some great efforts. Guys got some reps that we can coach off of. Logan (Woodside) was able to get a run there to help us keep the drive going. That's always – you've got to just be able to play the game from ahead and keep it ahead and not give up any of those late, late scores, which, defensively, we did a really nice job of down there in the red zone.

(on the challenge of gameplanning for Detroit when Lions quarterback Matthew Stafford's game status is unknown)

You always prepare for them to be out there until they're not. Some of these guys, these starters, these guys that always find a way to make it out there, their durability, their toughness. Got a lot of respect for Matt (Matthew Stafford)

and what he's done. I would imagine that he'll be out there until he's not, and then we'll have to see what Chase (Daniel) has and where he's most comfortable within their offense.

(on assessing cornerback Tye Smith's performance in Week 14)

It was good to see. Tye (Smith)'s worked hard to earn that opportunity to get back in there. I thought he played with a lot of confidence. I thought there was a toughness in the run game and triggering and showing up, got his hand on a couple balls. They tried to double move him down in the red zone, he was on top of that. Tye (Smith)'s one of those guys that's willing to do whatever you ask of him to help the football team. We'll get him back in here this week and he'll start preparing and taking a look at another group of receivers.



GAME-BY-GAME STATISTICS

| | | | | 202 | 0 TENN | ESSEE | TITANS | GAME- | BY-GAI | ME OFF | ENSE | | | | | | |
|---|----------------------|----------------------|----------------------|----------------------|----------------------|------------------|----------------|----------------------|-------------------|----------------|----------------------|--------------------|---------------------|-----|-----|----------|----------------------|
| | | | | | | | | | | | | | × | | GB | 7 | |
| | 8 | Jax | © | - | n | | Gi | | lnd | . Bal | pul a | | Эах | Det | | Hou | 2020 Totals |
| | 44 @ | 20 J | 27 (| Buf | noH : | . Pi | (9) | Chi | | @ | 8 | Cle | 8 | | @ | ® | ğ |
| | ۲ ر | 5 5 | 5 - | 13 | 18 | 25 | | 8 / | / 12 | 7 22 | / 29 | 9 | 5 13 | 20 | 27 | က | [[|
| | Sept | Sept | Sept | Oct | Oct | Ö | Nov | Nov | 202 | Nov | Nov | Dec | Oec | Dec | Dec | Jan | 502 |
| Points | 16 | 33 | 31 | 42 | 42 | 24 | 20 | 24 | 17 | 30 | 45 | 35 | 31 | | | | 390 |
| 1st Qtr | 0 | 14 | 6 | 7 | 14 | 0 | 0 | 3 | 7 | 7 | 14 | 0 | 7 | | | | 79 |
| 2nd Qtr | 7 | 10 | 3 | 14 | 7 | 7 | 7 | 7 | 10 | 3 | 21 | 7 | 10 | | | | 113 |
| 3rd Qtr | 0 | 6 | 16 | 7 | 0 | 10 | 0 | 7 | 0 | 3 | 3 | 14 | 14 | | | | 80 |
| 4th Qtr | 9 | 3 | 6 | 14 | 15 | 7 | 13 | 7 | 0 | 11 | 7 | 14 | 0 | | | | 106 |
| Overtime | 0 | 0 | 0 | 0 | 6 | 0 | 0 | 0 | 0 | 6 | 0 | 0 | 0 | | | | 12 |
| TDs (Ru-P-Ret) | 0-2-0 | 0-4-0 | 2-0-0 | 3-3-0 | 2-4-0 | 1-2-0 | 1-2-0 | 0-2-1 | 1-1-0 | 1-2-0 | 4-1-1 | 1-3-1 | 2-2-0 | | | | 18-28-3 |
| PATs (M/A) | 1-2 | 3-4 | 1-1 | 6-6 | 4-4 | 3-3 | 2-2 | 3-3 | 2-2 | 1-1 | 6-6 | 3-3 | 4-4 | | | | 39-41 |
| 2PT Convs (M/A) | 0-0 | 0-0 | 0-1 | 0-0 | 1-1 | 0-0 | 0-1 | 0-0 | 0-0 | 1-1 | 0-0 | 1-2 | 0-0 | | | | 3-6 |
| FGs (M/A) | 1-4 | 2-2 | 6-6 | 0-0 | 0-2 | 1-2 | 0-1 | 1-1 | 1-2 | 3-3 | 1-1 | 0-0 | 1-1 | | | | 17-25 |
| Safeties | 0 | 0 | 0 | 0 | 0 | 0 | 0 | 0 | 0 | 0 | 0 | 0 | 0 | | | | 0 |
| First Downs | 26 | 23 | 23 | 25 | 31 | 15 | 27 | 11 | 25 | 26 | 28 | 25 | 25 | | | | 310 |
| Rushing Passing | 6 17 | 7 12 | 10 13 | 9 14 | 9 20 | 5 8 | 12 13 | 4 7 | 9 | 8 16 | 16 9 | 4 18 | 10 11 | | | | 109 167 |
| Passing Penalty | 3 | 4 | 0 | 2 | 20 | 2 | 2 | 0 | 7 | 2 | 3 | 3 | 4 | | | | 34 |
| 3rd Down Conv (M/A) | 7-16 | 7-11 | 3-13 | 6-10 | 6-10 | 5-13 | 5-9 | 6-15 | 3-10 | 5-12 | 5-12 | 2-10 | 3-9 | | | | 63-150 |
| 3rd Down Conv Pct | 43.75% | 63.64% | 23.08% | 60.00% | 60.00% | 38.46% | 55.56% | 40.00% | 30.00% | 41.67% | 41.67% | 20.00% | 33.33% | | | | 42.00% |
| 4th Down Conv (M/A) | 1-1 | 0-0 | 1-1 | 1-1 | 0-0 | 0-1 | 1-1 | 0-0 | 0-1 | 1-1 | 1-1 | 3-4 | 1-2 | | | | 10-14 |
| 4th Down Conv Pct | 100.00% | 0.00% | 100.00% | 100.00% | 0.00% | 0.00% | 100.00% | 0.00% | 0.00% | 100.00% | 100.00% | 75.00% | 50.00% | | | | 71.43% |
| Red Zone Conv (M/A) | 2-3 | 4-4 | 2-4 | 6-6 | 4-6 | 2-2 | 3-4 | 1-1 | 2-4 | 2-5 | 4-5 | 4-5 | 2-3 | | | | 38-52 |
| Red Zone Conv Pct | 66.67% | 100.00% | 50.00% | 100.00% | 66.67% | 100.00% | 75.00% | 100.00% | 50.00% | 40.00% | 80.00% | 80.00% | 66.67% | | | | 73.08% |
| Goal to Go Conv (M/A) | 2-2 | 1-1 | 2-2 | 4-4 | 3-3 | 2-2 | 2-3 | 1-1 | 2-2 | 1-2 | 2-2 | 1-1 | 2-2 | | | | 25-27 |
| Goal to Go Conv Pct | 100.00% | 100.00% | 100.00% | 100.00% | 100.00% | 100.00% | 66.67% | 100.00% | 100.00% | 50.00% | 100.00% | 100.00% | 100.00% | | | | 92.59% |
| Total Net Yards | 377 | 354 | 444 | 334 | 601 | 292 | 441 | 228 | 294 | 423 | 449 | 431 | 454 | | | | 5128 |
| Total Off. Plays | 78 | 59 | 73 | 62 | 70 | 56 | 60 | 55 | 60 | 68 | 68 | 66 | 65 | | | | 840 |
| Avg. Gain Per Play Net Yards Rushing | 4.8 130 | 6.0 123 | 6.1 134 | 5.4 139 | 8.6 263 | 5.2 82 | 7.4 218 | 4.1 92 | 4.9 157 | 6.2 173 | 6.6 229 | 6.5 62 | 7.0 249 | | | | 6.1 2051 |
| Total Rushing Plays | 34 | 34 | 35 | 34 | 203 | 23 | 29 | 31 | 32 | 34 | 45 | 18 | 40 | | | | 415 |
| Avg. Gain Per Rush | 3.8 | 3.6 | 3.8 | 4.1 | 9.7 | 3.6 | 7.5 | 3.0 | 4.9 | 5.1 | 5.1 | 3.4 | 6.2 | | | | 4.9 |
| Net Yards Passing | 247 | 231 | 310 | 195 | 338 | 210 | 223 | 136 | 137 | 250 | 220 | 369 | 205 | | | | 3077 |
| Times Sacked | 1 | 1 | 1 | 0 | 2 | 2 | 1 | 3 | 1 | 2 | 1 | 3 | 1 | | | | 20 |
| Yards Lost on Sacks | 2 | 8 | 11 | 0 | 26 | 10 | 10 | 22 | 10 | 16 | 1 | 20 | 7 | | | | 139 |
| Gross Yards Passing | 249 | 239 | 321 | 195 | 364 | 220 | 233 | 158 | 147 | 266 | 221 | 389 | 212 | | | | 3216 |
| Pass Attempts | 43 | 24 | 37 | 28 | 41 | 31 | 30 | 21 | 27 | 32 | 22 | 45 | 24 | | | | 405 |
| Pass Completions | 29 | 18 | 23 | 21 | 30 | 18 | 18 | 10 | 15 | 23 | 13 | 29 | 19 | | | | 266 |
| Completion Pct | 67.44% | 75.00% | 62.16% | 75.00% | 73.17% | 58.06% | 60.00% | 47.62% | 55.56% | 71.88% | 59.09% | 64.44% | 79.17% | | | | 65.68% |
| Avg. Gain Per Pass | 5.6 | 9.2 | 8.2 | 7.0 | 7.9 | 6.4 | 7.2 | 5.7 | 4.9 | 7.4 | 9.6 | 7.7 | 8.2 | | | | 7.2 |
| Interceptions | 0 | 0 | 1 | 0 | 1 | 0 | 1 | 0 | 0 | 1 | 0 | 1 | 0 | | | | 5 |
| Fumbles / Fum. Lost | 0-0 | 0-0 | 2-0 | 0-0 | 1-1 | 1-0 | 0-0 | 0-0 | 0-0 | 3-0 | 0-0 | 4-2 5 | 1-1 | | | | 12-4 74 |
| Penalties PenaltyYards | 5 37 | 4 30 | 4 45 | 6 46 | 7 73 | 7 73 | 7 68 | 6 57 | 3 30 | 4 44 | 9 63 | 5 52 | 7 78 | | | | 696 |
| Punts | 4 | 3 | 3 | 3 | 1 | 4 | 2 | 8 | 3 | 2 | 4 | 3 | 4 | | | | 44 |
| Gross Punting Average | 51.0 | 40.7 | 47.7 | 42.7 | 54.0 | 60.5 | 36.0 | 50.5 | 21.3 | 46.5 | 40.0 | 46.0 | 41.3 | | | | 45.2 |
| Touchbacks | 0 | 0 | 1 | 0 | 0 | 0 | 1 | 1 | 0 | 0 | 0 | 0 | 0 | | | | 3 |
| Inside20 | 2 | 3 | 1 | 3 | 0 | 1 | 1 | 0 | 0 | 0 | 4 | 0 | 4 | | | | 19 |
| Punts Blocked | 0 | 0 | 0 | 0 | 0 | 0 | 0 | 0 | 1 | 0 | 0 | 0 | 0 | | | | 1 |
| Net Punting Average | 47.0 | 40.7 | 41.0 | 43.0 | 54.0 | 39.8 | 26.0 | 40.0 | 21.3 | 43.0 | 40.0 | 45.7 | 41.3 | | | | 40.0 |
| Punt Returns | 3 | 1 | 2 | 2 | 3 | 1 | 1 | 3 | 1 | 0 | 4 | 0 | 2 | | | | 23 |
| Punt Return Yards | 19 | 0 | 5 | 40 | 20 | 5 | 3 | 49 | 2 | 0 | 52 | 0 | 13 | | | | 208 |
| Punt Return Avg. | 6.3 | 0.0 | 2.5 | 20.0 | 6.7 | 5.0 | 3.0 | 16.3 | 2.0 | 0.0 | 13.0 | 0.0 | 6.5 | | | | 9.0 |
| Fair Catches | 1 | 0 | 1 | 0 | 0 | 1 | 0 | 2 | 0 | 2 | 1 | 2 | 0 | | | | 10 |
| Kickoff Returns | 1 | 4 | 1 | 2 | 3 | 3 | 2 | 2 | 2 | 3 | 2 | 4 | 0 | | | | 29 |
| Kickoff Return Yards | 19 | 54 | 30 | 35 | 63 | 43 | 30 | 37 | 60 | 47 | 60 | 83 | 0 | | | | 561 |
| Kickoff Return Avg. Time of Possession | 19.0 32:40 | 13.5 26:38 | 30.0 31:32 | 17.5 27:36 | 21.0 31:50 | 14.3 23:23 | 15.0 24:03 | 18.5 26:06 | 30.0 28:42 | 15.7 33:33 | 30.0 35:33 | 20.8 23:14 | 0.0 31:43 | | | | 19.3 28:40 |
| Turnover Ratio | 32:40 +1 | 26:38 +2 | 31:32 +2 | +3 | 31:50 -2 | +3 | 24:03 -1 | 26:06 +2 | 28:42 0 | 33:33 0 | 35:33 +1 | 23:14 -2 | 31:43 0 | | | | 28:40 +9 |
| Turnover Kaud | +1 | +2 | +2 | +3 | -2 | +3 | -1 | +2 | U | U | +1 | -2 | U | | | | +9 |

| | | | | 202 | 20 TENN | IESSEE | TITANS | GAME | -BY-GA | ME DEF | FNSF | | | | | | |
|--------------------------------------|----------------------|----------------|----------------|---------------------|-----------------------|-----------------------|-----------------------|----------------------|----------------------|----------------------|----------------|-----------------------|----------------|-----|-----|-----|-----------------------|
| | | | | | | 00= | | - CAMIL | | | | | × | | В | | · γ |
| | © | Jax | © | ≒ | n | | Ci | | Pul | Bal (| pul (| | Jax | Det | GB | Pou | 2020 Totals |
| | 44 @ | 20 J | 27 (| 3 Buf | Hou s | E. | @ | S E | 2 - | 8 | 8 | Se | 8 | | 8 | 8 | ₽ |
| |) t 1 | ot 2 | ot 5 | 13 | 18 | . 25 | 7 | 80 | 7 12 | 7 | 7 29 | 9 | 2 13 | 20 | 272 | 3 | 20 |
| | Sept | Sept | Sept | Oct | Oct | Oct | N ₀ | Nov | Nov | Nov | No | Dec | Dec | Оес | Dec | Jan | 20 |
| Points | 14 | 30 | 30 | 16 | 36 | 27 | 31 | 17 | 34 | 30 | 26 | 41 | 10 | | | | 390 |
| 1st Qtr | 7 | 7 | 7 | 7 | 0 | 7 | 3 | 0 | 3 | 7 | 7 | 10 | 0 | | | | 79 |
| 2nd Qtr | 0 | 3 | 10 | 3 | 10 | 17 | 14 | 0 | 10 | 3 | 7 | 28 | 3 | | | | 113 |
| 3rd Qtr | 0 | 7 | 7 | 0 | 13 | 3 | 0 | 0 | 14 | 3 | 0 | 3 | 7 | | | | 80 |
| 4th Qtr | 7 | 13 | 6 | 6 | 13 | 0 | 14 | 17 | 7 | 11 | 12 | 0 | 0 | | | | 106 |
| Overtime | 0 | 0 | 0 | 0 | 0 | 0 | 0 | 0 | 0 | 6 | 0 | 0 | 0 | | | | 12 |
| TDs (Ru-P-Ret) | 1-1-0 | 1-3-0 | 1-3-0 | 0-2-0 | 1-4-0 | 1-2-0 | 2-2-0 | 0-2-0 | 2-1-1 | 1-2-0 | 2-2-0 | 1-4-0 | 0-1-0 | | | | 18-28-3 |
| PATs (M/A) 2PT Convs (M/A) | 2-2 0-0 | 3-4 0-0 | 3-3 0-1 | 1-1 0-1 | 3-4 0-1 | 3-3 0-0 | 4-4 0-0 | 2-2 0-0 | 4-4 0-0 | 1-1 1-1 | 2-2 0-2 | 5-5 0-0 | 1-1 0-0 | | | | 39-41 3-6 |
| FGs (M/A) | 0-0 | 1-1 | 1-2 | 1-1 | 1-1 | 2-2 | 1-1 | 1-1 | 2-2 | 3-3 | 0-2 | 2-2 | 1-2 | | | | 17-25 |
| Safeties | 0 | 0 | 0 | 0 | 0 | 0 | 0 | 0 | 0 | 0 | 0 | 0 | 0 | | | | 0 |
| First Downs | 19 | 30 | 22 | 23 | 25 | 23 | 27 | 22 | 26 | 26 | 27 | 26 | 20 | | | | 310 |
| Rushing | 6 | 9 | 10 | 7 | 6 | 6 | 7 | 2 | 11 | 8 | 6 | 5 | 3 | | | | 109 |
| Passing | 12 | 20 | 11 | 16 | 17 | 15 | 16 | 17 | 14 | 16 | 17 | 18 | 16 | | | | 167 |
| Penalty | 1 | 1 | 1 | 0 | 2 | 2 | 4 | 3 | 1 | 2 | 4 | 3 | 1 | | | | 34 |
| 3rd Down Conv (M/A) | 3-9 | 10-14 | 4-10 | 13-17 | 7-14 | 13-18 | 10-15 | 2-15 | 4-12 | 5-12 | 5-13 | 10-16 | 5-14 | | | | 63-150 |
| 3rd Down Conv Pct | 33.33% | 71.43% | 40.00% | 76.47% | 50.00% | 72.22% | 66.67% | 13.33% | 33.33% | 41.67% | 38.46% | 62.50% | 35.71% | | | | 42.00% |
| 4th Down Conv (M/A) | 0-1 | 1-1 | 0-1 | 0-0 | 3-3 | 0-0 | 1-1 | 3-4 | 3-5 | 1-1 | 1-2 | 0-1 | 1-3 | | | | 10-14 |
| 4th Down Conv Pct | 0.00% | 100.00% | 0.00% | 0.00% | 100.00% | 0.00% | 100.00% | 75.00% | 60.00% | 100.00% | 50.00% | 0.00% | 33.33% | | | | 71.43% |
| Red Zone Conv (M/A) | 2-3 | 4-5 | 2-2 | 2-2 | 4-4 | 3-5 | 4-5 | 2-3 | 3-6 | 2-5 | 4-4 | 4-5 | 1-3 | | | | 38-52 |
| Red Zone Conv Pct | 66.67% | 80.00% | 100.00% | 100.00% | 100.00% | 60.00% | 80.00% | 66.67% | 50.00% | 40.00% | 100.00% | 80.00% | 33.33% | | | | 73.08% |
| Goal to Go Conv (M/A) | 1-2 | 1-1 | 1-1 | 0-0 | 4-4 | 2-2 | 2-2 | 2-3 | 1-2 | 1-2 | 3-3 | 3-3 | 1-1 | | | | 25-27 |
| Goal to Go Conv Pct Total Net Yards | 50.00% 323 | 100.00% 480 | 100.00% 464 | 0.00% 370 | 100.00% 412 | 100.00% 362 | 100.00% 367 | 66.67% 375 | 50.00% 430 | 50.00% 423 | 100.00% 336 | 100.00% 458 | 100.00% 354 | | | | 92.59% 5128 |
| Total Off. Plays | 59 | 74 | 62 | 69 | 67 | 74 | 69 | 75 | 69 | 68 | 67 | 70 | 69 | | | | 840 |
| Avg. Gain Per Play | 5.5 | 6.5 | 7.5 | 5.4 | 6.1 | 4.9 | 5.3 | 5.0 | 6.2 | 6.2 | 5.0 | 6.5 | 5.1 | | | | 6.1 |
| Net Yards Rushing | 107 | 165 | 226 | 95 | 92 | 94 | 118 | 56 | 133 | 173 | 56 | 118 | 91 | | | | 2051 |
| Total Rushing Plays | 26 | 27 | 33 | 22 | 27 | 25 | 32 | 20 | 29 | 34 | 21 | 36 | 15 | | | | 415 |
| Avg. Gain Per Rush | 4.1 | 6.1 | 6.8 | 4.3 | 3.4 | 3.8 | 3.7 | 2.8 | 4.6 | 5.1 | 2.7 | 3.3 | 6.1 | | | | 4.9 |
| Net Yards Passing | 216 | 315 | 238 | 275 | 320 | 268 | 249 | 319 | 297 | 250 | 280 | 340 | 263 | | | | 3077 |
| Times Sacked | 0 | 2 | 2 | 1 | 2 | 0 | 0 | 3 | 1 | 2 | 2 | 0 | 0 | | | | 20 |
| Yards Lost on Sacks | 0 | 24 | 13 | 10 | 15 | 0 | 0 | 16 | 11 | 16 | 15 | 0 | 0 | | | | 139 |
| Gross Yards Passing | 216 | 339 | 251 | 285 | 335 | 268 | 249 | 335 | 308 | 266 | 295 | 340 | 263 | | | | 3216 |
| Pass Attempts | 33 | 45 | 27 | 46 | 38 | 49 | 37 | 52 | 39 | 32 | 44 | 34 | 54 | | | | 405 |
| Pass Completions | 22 | 30 | 16 | 29 | 28 | 32 | 26 | 36 | 29 | 23 | 24 | 26 | 31 | | | | 266 |
| Completion Pct | 66.67% | 66.67% | 59.26% 8.2 | 63.04% | 73.68% 8.0 | 65.31% | 70.27% | 69.23% 5.8 | 74.36% 7.4 | 71.88% 7.4 | 54.55% | 76.47% 10.0 | 57.41% | | | | 65.68% 7.2 |
| Avg. Gain Per Pass Interceptions | 6.5 0 | 6.7 2 | 2 | 5.9 2 | 0.0 | 5.5 3 | 6.7 0 | 0 | 0 | 1 | 6.1 1 | 0 | 4.9 1 | | | | 5 |
| Fumbles / Fum. Lost | 4-1 | 2-0 | 2-1 | 2-1 | 0-0 | 2-0 | 1-0 | 3-2 | 0-0 | 3-0 | 0-0 | 1-1 | 0-0 | | | | 12-4 |
| Penalties | 5 | 8 | 3 | 10 | 4 | 8 | 7 | 5 | 9 | 4 | 6 | 13 | 10 | | | | 74 |
| PenaltyYards | 56 | 60 | 20 | 56 | 46 | 69 | 45 | 35 | 73 | 44 | 50 | 92 | 80 | | | | 696 |
| Punts | 5 | 2 | 3 | 2 | 4 | 2 | 3 | 6 | 1 | 2 | 5 | 3 | 4 | | | | 44 |
| Gross Punting Average | 48.8 | 40.0 | 44.0 | 64.0 | 52.3 | 50.0 | 43.3 | 49.7 | 46.0 | 46.5 | 50.8 | 41.0 | 49.8 | | | | 45.2 |
| Touchbacks | 0 | 0 | 0 | 0 | 1 | 0 | 0 | 1 | 0 | 0 | 0 | 0 | 1 | | | | 3 |
| Inside20 | 3 | 1 | 1 | 1 | 1 | 2 | 2 | 2 | 1 | 0 | 1 | 1 | 0 | | | | 19 |
| Punts Blocked | 0 | 0 | 0 | 0 | 0 | 0 | 0 | 0 | 0 | 0 | 0 | 0 | 0 | | | | 1 |
| Net Punting Average | 45.0 | 40.0 | 42.3 | 44.0 | 42.3 | 47.5 | 42.3 | 38.2 | 44.0 | 43.0 | 40.4 | 41.0 | 41.5 | | | | 40.0 |
| Punt Returns | 2 | 1 | 0 | 1 | 1 | 3 | 0 | 6 | 0 | 0 | 0 | 3 | 0 | | | | 23 |
| Punt Return Yards | 16 | 0 | 0 | -1 | 0 | 83 | 0 | 64 | 0 | 0 | 0 | 1 | 0 | | | | 208 |
| Punt Return Avg. | 8.0 | 0.0 | 0.0 | -1.0 | 0.0 | 27.7 | 0.0 | 10.7 | 0.0 | 0.0 | 0.0 | 0.3 | 0.0 | | | | 9.0 |
| Fair Catches | 1 | 1 | 2 | 1 | 0 | 1 | 1 | 0 | 1 | 2 | 2 | 0 | 2 | | | | 10 29 |
| Kickoff Returns Kickoff Return Yards | 0 0 | 1 0 | 2 47 | 6 138 | 2 39 | 1 17 | 4 97 | 3 53 | 3 67 | 3 47 | 2 49 | 0 0 | 1 16 | | | | 561 |
| Kickoff Return Avg. | 0.0 | 0.0 | 23.5 | 23.0 | 19.5 | 17.0 | 24.3 | 17.7 | 22.3 | 15.7 | 24.5 | 0.0 | 16.0 | | | | 19.3 |
| Time of Possession | 27:20 | 33:22 | 28:28 | 32:24 | 31:40 | 36:37 | 35:57 | 33:54 | 31:18 | 33:33 | 24:27 | 36:46 | 28:17 | | | | 28:40 |

| | | 2020 | TENNESSEE TIT | ANS GAME-BY-GA | ME INDIVIDUAL | LEADERS | | |
|-------|---|---|---|--|---|--|---|---|
| Орр | PASSING YDS. | RUSHING YDS. | RUSHING ATT. | RECEPTIONS | RECEIVING YDS. | TOTAL TACKLES | SACKS | INTERCEPTIONS |
| @ Den | R. Tannehill (249) | D. Henry (116) | D. Henry (31) | C. Davis (7) | C. Davis (101) | K. Byard (9) | none | none |
| Jax | R. Tannehill (239) | D. Henry (84) | D. Henry (25) | A. Humphries (5) | J. Smith (84) | K. Vaccaro, M. Butler (11) | K. Vaccaro, J. Crawford (1.0) | K. Fulton, H. Landry (1) |
| @ Min | R. Tannehill (321) | D. Henry (119) | D. Henry (26) | C. Davis, J. Smith (5) | K. Raymond (118) | J. Joseph, J. Brown, R. Evans (7) | J. Simmons, K. Fulton (1.0) | J. Joseph, A. Hooker (1) |
| Buf | R. Tannehill (195) | D. Henry (57) | D. Henry (19) | A. Brown (7) | A. Brown (82) | R. Evans (9) | H. Landry (1.0) | M. Butler (2) |
| Hou | R. Tannehill (364) | D. Henry (212) | D. Henry (22) | A. Firkser (8) | A. Firkser (113) | J. Brown (10) | J. Simmons, D. Jones (1.0) | none |
| Pit | R. Tannehill (220) | D. Henry (75) | D. Henry (20) | A. Brown, C. Davis (6) | A. Brown (153) | J. Brown, M. Butler (8) | none | J. Brown, A. Hooker, D. Cruikshank (1) |
| @ Cin | R. Tannehill (233) | D. Henry (112) | D. Henry (18) | C. Davis (8) | C. Davis (128) | J. Brown (12) | none | none |
| Chi | R. Tannehill (158) | D. Henry (68) | D. Henry (21) | A. Brown (4) | A. Brown (101) | J. Brown (10) | J. Brown, H. Landry (1.0) | none |
| Ind | R. Tannehill (147) | D. Henry (103) | D. Henry (19) | C. Davis (5) | C. Davis (67) | K. Byard (10) | D. Jones (1.0) | none |
| @ Bal | R. Tannehill (259) | D. Henry (133) | D. Henry (28) | C. Davis (5) | C. Davis (113) | R. Evans (9) | H. Landry (1.0) | A. Hooker (1) |
| @ Ind | R. Tannehill (221) | D. Henry (178) | D. Henry (27) | A. Brown (4) | A. Brown (98) | K. Vaccaro (9) | J. Simmons, H. Landry (1.0) | B. Borders (1) |
| Cle | R. Tannehill (389) | D. Henry (60) | D. Henry (15) | C. Davis (11) | C. Davis (182) | M. Butler (8) | none | none |
| @ Jax | R. Tannehill (212) | D. Henry (215) | D. Henry (26) | A. Brown (7) | A. Brown (112) | K. Byard (11) | none | M. Butler (1) |
| Det | | | | | | | | |
| @ GB | | | | | | | | |
| | | | | | | | | |
| | @ Den Jax @ Min Buf Hou Pit @ Cin Chi Ind @ Bal @ Ind Cle @ Jax Det | R. Tannehill (249) R. Tannehill (239) R. Tannehill (239) R. Tannehill (321) R. Tannehill (195) Buf R. Tannehill (195) R. Tannehill (264) Pit R. Tannehill (264) R. Tannehill (264) R. Tannehill (265) R. Tannehill (158) R. Tannehill (147) Ind R. Tannehill (259) R. Tannehill (259) R. Tannehill (221) R. Tannehill (221) R. Tannehill (221) R. Tannehill (288) Cle R. Tannehill (212) Ptt | Opp PASSING YDS. RUSHING YDS. @ Den R. Tannehill (249) D. Henry (116) R. Tannehill (239) D. Henry (84) Jax R. Tannehill (239) D. Henry (84) R. Tannehill (321) D. Henry (119) Buf R. Tannehill (195) D. Henry (57) Buf R. Tannehill (364) D. Henry (212) Pit R. Tannehill (220) D. Henry (75) Pit R. Tannehill (233) D. Henry (112) Chi R. Tannehill (158) D. Henry (68) Chi R. Tannehill (147) D. Henry (103) Ind R. Tannehill (259) D. Henry (133) @ Bal R. Tannehill (221) D. Henry (178) @ Ind R. Tannehill (389) D. Henry (60) Cle R. Tannehill (212) D. Henry (215) @ Jax Det | Opp PASSING YDS. RUSHING YDS. RUSHING ATT. @ Den R. Tannehill (249) D. Henry (116) D. Henry (31) R. Tannehill (239) D. Henry (84) D. Henry (25) Min R. Tannehill (231) D. Henry (119) D. Henry (26) Buf R. Tannehill (195) D. Henry (57) D. Henry (19) Buf R. Tannehill (364) D. Henry (212) D. Henry (22) Pit R. Tannehill (220) D. Henry (75) D. Henry (20) Pit R. Tannehill (233) D. Henry (75) D. Henry (20) Pit R. Tannehill (233) D. Henry (112) D. Henry (18) Chi R. Tannehill (147) D. Henry (68) D. Henry (21) Chi R. Tannehill (259) D. Henry (103) D. Henry (19) Bal R. Tannehill (259) D. Henry (178) D. Henry (27) Bal R. Tannehill (389) D. Henry (60) D. Henry (15) Cle R. Tannehill (212) D. Henry (215) D. Henry (26) | Opp PASSING YDS. RUSHING YDS. RUSHING ATT. RECEPTIONS @ Den R. Tannehill (249) D. Henry (116) D. Henry (31) C. Davis (7) Buf R. Tannehill (239) D. Henry (84) D. Henry (25) A. Humphries (5) Buf R. Tannehill (321) D. Henry (119) D. Henry (26) C. Davis, J. Smith (5) Buf R. Tannehill (195) D. Henry (57) D. Henry (19) A. Brown (7) Hou R. Tannehill (364) D. Henry (212) D. Henry (22) A. Firkser (8) Pit R. Tannehill (220) D. Henry (75) D. Henry (20) A. Brown, C. Davis (6) Pit R. Tannehill (233) D. Henry (112) D. Henry (18) C. Davis (8) Chi R. Tannehill (158) D. Henry (68) D. Henry (21) A. Brown (4) Chi R. Tannehill (147) D. Henry (103) D. Henry (19) C. Davis (5) Bal R. Tannehill (259) D. Henry (178) D. Henry (28) C. Davis (5) Bal R. Tannehill (221) D. Henry (178) D. Henry (15) C. Davis (11) | Opp PASSING YDS. RUSHING YDS. RUSHING ATT. RECEPTIONS RECEIVING YDS. @ Den R. Tannehill (249) D. Henry (116) D. Henry (31) C. Davis (7) C. Davis (101) Jax R. Tannehill (239) D. Henry (84) D. Henry (25) A. Humphries (5) J. Smith (84) @ Min R. Tannehill (321) D. Henry (119) D. Henry (26) C. Davis, J. Smith (5) K. Raymond (118) Buf R. Tannehill (195) D. Henry (57) D. Henry (19) A. Brown (7) A. Brown (82) Hou R. Tannehill (364) D. Henry (57) D. Henry (22) A. Firkser (8) A. Firkser (113) Pit R. Tannehill (220) D. Henry (75) D. Henry (22) A. Brown, C. Davis (6) A. Brown (153) © Cin R. Tannehill (233) D. Henry (75) D. Henry (18) C. Davis (8) C. Davis (128) © Cin R. Tannehill (147) D. Henry (68) D. Henry (18) C. Davis (8) C. Davis (128) Chi R. Tannehill (259) D. Henry (103) D. Henry (28) C. Davis (5) C. Davis (113) | Opp PASSING YDS. RUSHING YDS. RUSHING ATT. RECEPTIONS RECEIVING YDS. TOTAL TACKLES @ Den R. Tannehill (249) D. Henry (116) D. Henry (31) C. Davis (77) G. Davis (101) K. Byard (9) Jax R. Tannehill (239) D. Henry (84) D. Henry (25) A. Humphries (5) J. Smith (84) K. Vaccaro, M. Butler (11) @ Min R. Tannehill (321) D. Henry (119) D. Henry (26) C. Davis, J. Smith (5) K. Raymond (118) J. Joseph, J. Brown, R. Evars (7) Buf R. Tannehill (321) D. Henry (677) D. Henry (19) A. Brown (7) A. Brown (82) R. Evans (9) Buf R. Tannehill (364) D. Henry (677) D. Henry (22) A. Firkser (8) A. Firkser (113) J. Brown (10) Pit R. Tannehill (364) D. Henry (212) D. Henry (22) A. Brown, C. Davis (6) A. Brown (153) J. Brown (10) Pit R. Tannehill (220) D. Henry (75) D. Henry (18) C. Davis (6) A. Brown (153) J. Brown (M. Butler (8) Cin R. Tannehill (233) D. Henry (68) D. Henry (18) | Opp PASSING YDS. RUSHING YDS. RUSHING ATT. RECEPTIONS RECEIVING YDS. TOTAL TACKLES SACKS © Den R. Tannehill (249) D. Henry (116) D. Henry (31) C. Davis (7) C. Davis (101) K. Eyard (9) none Jax R. Tannehill (239) D. Henry (84) D. Henry (25) A. Humphries (6) J. Smith (84) K. Vaccaro, M. Butler K. Vaccaro, J. Crawford (1,0) In Min R. Tannehill (239) D. Henry (119) D. Henry (26) C. Davis, J. Smith (5) K. Raymond (118) J. Joseph, J. Brown, R. J. Simmons, K. Fulton (1,0) Butl R. Tannehill (196) D. Henry (177) D. Henry (19) A. Brown (7) A. Brown (82) R. Evans (9) H. Landry (1,0) Hou R. Tannehill (364) D. Henry (212) D. Henry (22) A. Firkser (8) A. Firkser (113) J. Brown (10) J. Simmons, D. Jones (1,0) Pit R. Tannehill (364) D. Henry (212) D. Henry (20) A. Brown (2 Davis (8) C. Davis (113) J. Brown, M. Butler (8) none Cin R. Tannehill (239) D. Henry (163) D. Henry (26) C. Davis (8)< |

| | | | 2 | 020 OPPONENTS | GAME-BY-GAME | INDIVIDUAL LEA | DERS | | |
|---------|-------|-------------------------|--------------------|--------------------|--------------------------------------|------------------------|--------------------------------|--|--------------------|
| Date | Орр | PASSING YDS. | RUSHING YDS. | RUSHING ATT. | RECEPTIONS | RECEIVING YDS. | TOTAL TACKLES | SACKS | INTERCEPTIONS |
| Sept 14 | @ Den | D. Lock (216) | M. Gordon (78) | M. Gordon (15) | N. Fant (5) | N. Fant (81) | J. Jones (12) | J. Attaochu (1.0) | none |
| Sept 20 | Jax | G. Minshew (339) | J. Robinson (102) | J. Robinson (16) | K. Cole (6) | D. Chark (84) | M. Jack (11) | K. Chaisson (1.0) | none |
| Sept 27 | @ Min | K. Cousins (251) | D. Cook (181) | D. Cook (22) | J. Jefferson (9) | J. Jefferson (175) | E. Kendricks (10) | Y. Ngakoue (1.0) | H. Smith (1) |
| Oct 13 | Buf | J. Allen (263) | T. Yeldon (52) | D. Singletary (11) | S. Diggs (10) | S. Diggs (106) | T. Edmunds (8) | none | none |
| Oct 18 | Hou | D. Watson (335) | Da. Johnson (57) | Da. Johnson (19) | B. Cooks (9) | W. Fuller (123) | T. Adams, Z. Cunningham (8) | T. Adams, J. Watt (1.0) | B. Roby (1) |
| Oct 25 | Pit | B. Roethlisberger (268) | J. Conner (82) | J. Conner (20) | J. Smith-Schuster, D. Johnson (9) | J. Smith-Schuster (85) | V. Williams (10) | V. Williams, T. Watt (1.0) | none |
| Nov 1 | @ Cin | J. Burrow (249) | G.Bernard (62) | G.Bernard (15) | A. Tate (7) | T. Higgins (78) | J. Bates III (11) | L. Wilson (1.0) | J. Bates III (1) |
| Nov 8 | Chi | N. Foles (335) | D. Montgomery (30) | D. Montgomery (14) | A. Robinson (7) | A. Robinson (81) | R. Smith (11) | R. Smith, M. Edwards, B. Nichols (1.0) | none |
| Nov 12 | Ind | P. Rivers (308) | N. Hines (70) | N. Hines (12) | M. Pittman (7) | M. Pittman (101) | D. Leonard (9) | D. Autry (1.0) | none |
| Nov 22 | @ Bal | L. Jackson (186) | J. Dobbins (70) | J. Dobbins (15) | M. Andrews (5) | M. Andrews (96) | P. Queen (9) | M. Judon, Y. Ngakoue (1.0) | T. Bowser (1) |
| Nov 29 | @ Ind | P. Rivers (295) | N. Hines (29) | N. Hines (8) | N. Hines (8) | T. Hilton (81) | D. Leonard (14) | D. Leonard (1.0) | none |
| Dec 6 | Cle | B. Mayfield (334) | N. Chubb (80) | N. Chubb (18) | J. Landry (8) | R. Higgins (95) | A. Sendejo (8) | M. Smith, M. Garrett, L. Ogunjobi (1.0) | M. Stewart Jr. (1) |
| Dec 13 | @ Jax | G. Minshew (178) | J. Robinson (67) | J. Robinson (12) | K. Cole (7) | K. Cole (67) | M. Jack (10) | J. Giles-Harris (1.0) | none |
| Dec 20 | Det | | | | | | | | |
| Dec 27 | @ GB | | | | | | | | |
| Jan 3 | | | | | | | | | |
| JdII 3 | @ Hou | | | | | | | | |

| | | | | | 2020 TENNE | SSEE TITAN | S GAME-BY-0 | SAME START | ERS | | | |
|----------------|--------------|-------------------|-----------------|------------|-------------------|------------|-------------|------------|--------------------|--------------|--------------|----------|
| BOLD de | notes rookie | 9 | | | | OFF | ENSE | | | | | |
| Date | Орр | WR/TE | LT | LG | С | RG | RT | TE | RB/FB/WR/TE | QB | WR | RB |
| Sept 14 | @ Den | C. Davis (WR) | T. Lewan | R. Saffold | B. Jones | N. Davis | D. Kelly | J. Smith | M. Pruitt (TE) | R. Tannehill | A. Brown | D. Henry |
| Sept 20 | Jax | C. Davis (WR) | T. Lewan | R. Saffold | B. Jones | N. Davis | D. Kelly | J. Smith | K. Blasingame (FB) | R. Tannehill | K. Raymond | D. Henry |
| Sept 27 | @ Min | C. Davis (WR) | T. Lewan | R. Saffold | B. Jones | N. Davis | D. Kelly | J. Smith | C. Batson (WR) | R. Tannehill | A. Humphries | D. Henry |
| Oct 13 | Buf | A. Firkser (TE) | T. Lewan | R. Saffold | B. Jones | N. Davis | D. Kelly | J. Smith | G. Swaim (TE) | R. Tannehill | K. Raymond | D. Henry |
| Oct 18 | Hou | N. Westbrook (WR) | T. Lewan | R. Saffold | B. Jones | N. Davis | D. Kelly | J. Smith | K. Blasingame (FB) | R. Tannehill | A. Brown | D. Henry |
| Oct 25 | Pit | C. Davis (WR) | T. Sambrailo | R. Saffold | B. Jones | N. Davis | D. Kelly | J. Smith | M. Pruitt (TE) | R. Tannehill | A. Brown | D. Henry |
| Nov 1 | @ Cin | C. Davis (WR) | T. Sambrailo | R. Saffold | B. Jones | N. Davis | D. Kelly | J. Smith | M. Pruitt (TE) | R. Tannehill | A. Brown | D. Henry |
| Nov 8 | Chi | C. Davis (WR) | T. Sambrailo | R. Saffold | B. Jones | N. Davis | D. Kelly | J. Smith | K. Blasingame (FB) | R. Tannehill | A. Brown | D. Henry |
| Nov 12 | Ind | G. Swaim (TE) | T. Sambrailo | R. Saffold | B. Jones | N. Davis | D. Kelly | J. Smith | K. Blasingame (FB) | R. Tannehill | K. Raymond | D. Henry |
| Nov 22 | @ Bal | G. Swaim (TE) | T. Sambrailo | A. Brewer | B. Jones | N. Davis | D. Kelly | J. Smith | K. Blasingame (FB) | R. Tannehill | A. Brown | D. Henry |
| Nov 29 | @ Ind | C. Davis (WR) | D. Quessenberry | R. Saffold | B. Jones | N. Davis | D. Kelly | G. Swaim | K. Blasingame (FB) | R. Tannehill | A. Brown | D. Henry |
| Dec 6 | Cle | C. Davis (WR) | D. Quessenberry | R. Saffold | B. Jones | N. Davis | D. Kelly | G. Swaim | M. Pruitt (TE) | R. Tannehill | A. Brown | D. Henry |
| Dec 13 | @ Jax | C. Davis (WR) | D. Quessenberry | R. Saffold | B. Jones | N. Davis | D. Kelly | J. Smith | G. Swaim (TE) | R. Tannehill | A. Brown | D. Henry |
| Dec 20 | Det | | | | | | | | | | | |
| Dec 27 | @ GB | | | | | | | | | | | |
| Jan 3 | @ Hou | | | | | | | | | | | |

| BOLD de | notes rookie |) | | | | DE | FENSE | | | | | |
|---------|--------------|------------------|----------|-----------------|-------------------|----------|------------|-----------|-----------|------------|-----------------|----------|
| Date | Орр | DB/DE/CB | NT | DT/CB | OLB/CB | ILB | ILB | OLB | СВ | СВ | SS/CB | FS |
| Sept 14 | @ Den | C. Jackson (DB) | D. Jones | J. Simmons (DT) | J. Clowney (OLB) | R. Evans | J. Brown | H. Landry | M. Butler | J. Joseph | K. Vaccaro (SS) | K. Byard |
| Sept 20 | Jax | J. Crawford (DE) | D. Jones | J. Simmons (DT) | J. Clowney (OLB) | R. Evans | J. Brown | H. Landry | M. Butler | J. Joseph | K. Vaccaro (SS) | K. Byard |
| Sept 27 | @ Min | J. Crawford (DE) | D. Jones | J. Simmons (DT) | J. Clowney (OLB) | R. Evans | J. Brown | H. Landry | M. Butler | J. Joseph | K. Vaccaro (SS) | K. Byard |
| Oct 13 | Buf | J. Crawford (DE) | D. Jones | C. Jackson (CB) | J. Clowney (OLB) | R. Evans | J. Brown | H. Landry | M. Butler | J. Joseph | K. Vaccaro (SS) | K. Byard |
| Oct 18 | Hou | K. Fulton (CB) | D. Jones | J. Simmons (DT) | J. Clowney (OLB) | R. Evans | J. Brown | H. Landry | M. Butler | J. Joseph | K. Vaccaro (SS) | K. Byard |
| Oct 25 | Pit | K. Fulton (CB) | D. Jones | J. Simmons (DT) | J. Clowney (OLB) | R. Evans | J. Brown | H. Landry | M. Butler | T. Smith | K. Vaccaro (SS) | K. Byard |
| Nov 1 | @ Cin | C. Jackson (DB) | D. Jones | J. Simmons (DT) | J. Clowney (OLB) | R. Evans | J. Brown | H. Landry | M. Butler | J. Joseph | K. Vaccaro (SS) | K. Byard |
| Nov 8 | Chi | J. Crawford (DE) | D. Jones | J. Simmons (DT) | B. Borders (CB) | R. Evans | J. Brown | H. Landry | M. Butler | D. King | K. Vaccaro (SS) | K. Byard |
| Nov 12 | Ind | B. Borders (CB) | D. Jones | J. Simmons (DT) | J. Clowney (OLB) | R. Evans | J. Brown | H. Landry | M. Butler | D. King | K. Vaccaro (SS) | K. Byard |
| Nov 22 | @ Bal | J. Crawford (DE) | D. Jones | J. Simmons (DT) | D. Roberson (OLB) | R. Evans | J. Brown | H. Landry | M. Butler | A. Hooker | B. Borders (CB) | K. Byard |
| Nov 29 | @ Ind | J. Crawford (DE) | D. Jones | J. Simmons (DT) | B. Borders (CB) | R. Evans | W. Compton | H. Landry | M. Butler | D. King | K. Vaccaro (SS) | K. Byard |
| Dec 6 | Cle | J. Crawford (DE) | D. Jones | J. Simmons (DT) | T. Skipper (OLB) | R. Evans | D. Long | H. Landry | M. Butler | B. Borders | K. Vaccaro (SS) | K. Byard |
| Dec 13 | @ Jax | J. Crawford (DE) | D. Jones | J. Simmons (DT) | T. Skipper (OLB) | R. Evans | D. Long | H. Landry | M. Butler | T. Smith | A. Hooker (SS) | K. Byard |
| Dec 20 | Det | | | | | | | | | | | |
| Dec 27 | @ GB | | | | | | | | | | | |

@ Hou

Jan 3

2020 TENNESSEE TITANS INDIVIDUAL GAME-BY-GAME PASSING STATISTICS

| | | | | | | | R | YAN TA | ANNEHIL | L. | | | | | | | |
|----------|-----|-----|-----|---------|-----|-----|------|--------|---------|----|---------|-----|------|-----|----|-----|-------|
| | | | | | | | | | | | PASSING | i | | | | | |
| Date | | Орр | W-L | GP/GS | Att | Cmp | Pct | Yds | Yd/Att | TD | TD% | Int | Int% | Lg | Sk | Yds | Rat |
| Sept 14 | @ | Den | W | S | 43 | 29 | 67.4 | 249 | 5.8 | 2 | 4.7 | 0 | 0.0 | 23 | 1 | 2 | 97.9 |
| Sept 20 | | Jax | W | S | 24 | 18 | 75.0 | 239 | 10.0 | 4 | 16.7 | 0 | 0.0 | 63 | 1 | 8 | 145.7 |
| Sept 27 | @ | Min | W | S | 37 | 23 | 62.2 | 321 | 8.7 | 0 | 0.0 | 1 | 2.7 | 61 | 1 | 11 | 78.8 |
| Oct 13 | | Buf | W | S | 28 | 21 | 75.0 | 195 | 7.0 | 3 | 10.7 | 0 | 0.0 | 20 | 0 | 0 | 129.3 |
| Oct 18 | | Hou | W | S | 41 | 30 | 73.2 | 366 | 8.9 | 4 | 9.8 | 1 | 2.4 | 53 | 2 | 22 | 122.6 |
| Oct 25 | | Pit | L | S | 30 | 18 | 60.0 | 220 | 7.3 | 2 | 6.7 | 0 | 0.0 | 73t | 2 | 10 | 104.9 |
| Nov 1 | @ | Cin | L | S | 30 | 18 | 60.0 | 233 | 7.8 | 2 | 6.7 | 1 | 3.3 | 27 | 1 | 10 | 92.8 |
| Nov 8 | | Chi | W | S | 21 | 10 | 47.6 | 158 | 7.5 | 2 | 9.5 | 0 | 0.0 | 40 | 3 | 22 | 104.9 |
| Nov 12 | | Ind | L | S | 27 | 15 | 55.6 | 147 | 5.4 | 1 | 3.7 | 0 | 0.0 | 21 | 1 | 10 | 83.4 |
| Nov 22 | @ | Bal | W | S | 31 | 22 | 71.0 | 259 | 8.4 | 2 | 6.5 | 1 | 3.2 | 50 | 2 | 16 | 104.1 |
| Nov 29 | @ | Ind | W | S | 22 | 13 | 59.1 | 221 | 10.0 | 1 | 4.5 | 0 | 0.0 | 69t | 1 | 1 | 108.3 |
| Dec 6 | | Cle | L | S | 45 | 29 | 64.4 | 389 | 8.6 | 3 | 6.7 | 1 | 2.2 | 43 | 3 | 20 | 104.8 |
| Dec 13 | @ | Jax | W | S | 24 | 19 | 79.2 | 212 | 8.8 | 2 | 8.3 | 0 | 0.0 | 37t | 1 | 7 | 131.3 |
| 2020 Tot | als | | 9-4 | 13 / 13 | 403 | 265 | 65.8 | 3,209 | 8.0 | 28 | 6.9 | 5 | 1.2 | 73t | 19 | 139 | 108.0 |

| | | | | | | | LO | GAN V | VOODSI | DE | | | | | | | |
|----------|-----|-----|-----|---------|-----|-----|-------|-------|--------|----|---------|-----|------|----|----|-----|------|
| | | | | | | | | | | | PASSING | ; | | | | | |
| Date | | Opp | W-L | GP / GS | Att | Cmp | Pct | Yds | Yd/Att | TD | TD% | Int | Int% | Lg | Sk | Yds | Rat |
| Sept 14 | @ | Den | W | DNP | 0 | 0 | - | 0 | - | 0 | - | 0 | - | 0 | 0 | 0 | - |
| Sept 20 | | Jax | W | DNP | 0 | 0 | - | 0 | - | 0 | - | 0 | - | 0 | 0 | 0 | - |
| Sept 27 | @ | Min | W | DNP | 0 | 0 | - | 0 | - | 0 | - | 0 | - | 0 | 0 | 0 | - |
| Oct 13 | | Buf | W | DNP | 0 | 0 | - | 0 | - | 0 | - | 0 | - | 0 | 0 | 0 | - |
| Oct 18 | | Hou | W | DNP | 0 | 0 | - | 0 | - | 0 | - | 0 | - | 0 | 0 | 0 | - |
| Oct 25 | | Pit | L | DNP | 0 | 0 | - | 0 | - | 0 | - | 0 | - | 0 | 0 | 0 | - |
| Nov 1 | @ | Cin | L | DNP | 0 | 0 | - | 0 | - | 0 | - | 0 | - | 0 | 0 | 0 | - |
| Nov 8 | | Chi | W | DNP | 0 | 0 | - | 0 | - | 0 | - | 0 | - | 0 | 0 | 0 | - |
| Nov 12 | | Ind | L | р | 0 | 0 | - | 0 | - | 0 | - | 0 | - | 0 | 0 | 0 | - |
| Nov 22 | @ | Bal | W | р | 1 | 1 | 100.0 | 7 | 7.0 | 0 | 0.0 | 0 | 0.0 | 7 | 0 | 0 | 95.8 |
| Nov 29 | @ | Ind | W | р | 0 | 0 | - | 0 | - | 0 | - | 0 | - | 0 | 0 | 0 | - |
| Dec 6 | | Cle | L | DNP | 0 | 0 | - | 0 | - | 0 | - | 0 | - | 0 | 0 | 0 | - |
| Dec 13 | @ | Jax | W | р | 0 | 0 | - | 0 | - | 0 | - | 0 | - | 0 | 0 | 0 | - |
| 2020 Tot | als | | 9-4 | 4 / 0 | 1 | 1 | 100.0 | 7 | 7.0 | 0 | 0.0 | 0 | 0.0 | 7 | 0 | 0 | 95.8 |

Other passers: Brett Kern (1 for 0 yards, incomplete, vs. PIT, 10/25)

2020 TENNESSEE TITANS INDIVIDUAL GAME-BY-GAME RUSHING STATISTICS

| | | ŀ | KHARI BLA | SINGA | ME (RB | /FB) | | | | | | DARRYN | TON E | /ANS (R | (B) | | |
|----------|-----|-----|-----------|--------|----------|----------|-----------|----------|----------|-----|-----|--------|--------|-------------|----------|-----------|---------|
| | | | | | F | RUSHING | } | | | | | | | F | RUSHING | 3 | |
| Date | | Орр | GP/GS | Att | Yds | Avg | Lg | TD | Date | | Орр | GP/GS | Att | Yds | Avg | Lg | TD |
| Sept 14 | @ | Den | р | 0 | 0 | - | 0 | 0 | Sept 14 | @ | Den | IA | 0 | 0 | - | 0 | 0 |
| Sept 20 | | Jax | S | 0 | 0 | - | 0 | 0 | Sept 20 | | Jax | IA | 0 | 0 | - | 0 | 0 |
| Sept 27 | @ | Min | р | 0 | 0 | - | 0 | 0 | Sept 27 | @ | Min | р | 3 | 9 | 3.0 | 4 | 0 |
| Oct 13 | | Buf | R/C | Placed | on Reser | ve/COVID |)-19 Oct. | 5, 2020. | Oct 13 | | Buf | р | 2 | 12 | 6.0 | 9 | 0 |
| Oct 18 | | Hou | S | 0 | 0 | - | 0 | 0 | Oct 18 | | Hou | IR | | | | | |
| Oct 25 | | Pit | р | 0 | 0 | - | 0 | 0 | Oct 25 | | Pit | IR | | | | | |
| Nov 1 | @ | Cin | р | 0 | 0 | - | 0 | 0 | Nov 1 | @ | Cin | IR | | | | | |
| Nov 8 | | Chi | S | 0 | 0 | - | 0 | 0 | Nov 8 | | Chi | IR | Dlagos | d on Injure | d Booon | o Oot 15 | 2020 |
| Nov 12 | | Ind | S | 0 | 0 | - | 0 | 0 | Nov 12 | | Ind | IR | Flacec | ı on mjure | u Keseiv | e Oct. 15 | , 2020. |
| Nov 22 | @ | Bal | S | 0 | 0 | - | 0 | 0 | Nov 22 | @ | Bal | IR | | | | | |
| Nov 29 | @ | Ind | S | 0 | 0 | - | 0 | 0 | Nov 29 | @ | Ind | IR | | | | | |
| Dec 6 | | Cle | р | 0 | 0 | - | 0 | 0 | Dec 6 | | Cle | IR | | | | | |
| Dec 13 | @ | Jax | р | 0 | 0 | - | 0 | 0 | Dec 13 | @ | Jax | IA | 0 | 0 | - | 0 | 0 |
| 2020 Tot | als | | 12 / 6 | 0 | 0 | - | 0 | 0 | 2020 Tot | als | | 2 / 0 | 5 | 21 | 4.2 | 9 | 0 |

| | | | D'ONTA | FOREM | IAN (RE | 3) | | | | | | DERRIC | K HEN | IRY (RB |) | | |
|-----------|-----|-----|--------|----------|----------|-------------|-------|-----------|-----------|-----|-----|---------|-------|---------|--------|-----|----|
| | | | | | F | RUSHING | | | | | | | | F | USHING | } | |
| Date | | Орр | GP/GS | Att | Yds | Avg | Lg | TD | Date | | Орр | GP/GS | Att | Yds | Avg | Lg | TD |
| Sept 14 | @ | Den | NOR | | | | | | Sept 14 | @ | Den | S | 31 | 116 | 3.7 | 13 | 0 |
| Sept 20 | | Jax | NOR | Added to | the Prac | ctice Squad | Sept. | 29, 2020. | Sept 20 | | Jax | S | 25 | 84 | 3.4 | 14 | 0 |
| Sept 27 | @ | Min | NOR | | | | | | Sept 27 | @ | Min | S | 26 | 119 | 4.6 | 16 | 2 |
| Oct 13 | | Buf | PS | 0 | 0 | - | 0 | 0 | Oct 13 | | Buf | S | 19 | 57 | 3.0 | 12 | 2 |
| Oct 18 | | Hou | PS | 0 | 0 | - | 0 | 0 | Oct 18 | | Hou | S | 22 | 212 | 9.6 | 94t | 2 |
| Oct 25 | | Pit | PS | 0 | 0 | - | 0 | 0 | Oct 25 | | Pit | S | 20 | 75 | 3.8 | 17 | 1 |
| Nov 1 | @ | Cin | р | 5 | 37 | 7.4 | 15 | 0 | Nov 1 | @ | Cin | S | 18 | 112 | 6.2 | 21 | 1 |
| Nov 8 | | Chi | р | 5 | 11 | 2.2 | 3 | 0 | Nov 8 | | Chi | S | 21 | 68 | 3.2 | 26 | 0 |
| Nov 12 | | Ind | р | 7 | 18 | 2.6 | 8 | 0 | Nov 12 | | Ind | S | 19 | 103 | 5.4 | 20 | 0 |
| Nov 22 | @ | Bal | р | 1 | 1 | 1.0 | 1 | 0 | Nov 22 | @ | Bal | S | 28 | 133 | 4.8 | 29t | 1 |
| Nov 29 | @ | Ind | р | 4 | 28 | 7.0 | 12 | 0 | Nov 29 | @ | Ind | S | 27 | 178 | 6.6 | 31 | 3 |
| Dec 6 | | Cle | р | 0 | 0 | - | 0 | 0 | Dec 6 | | Cle | S | 15 | 60 | 4.0 | 10 | 0 |
| Dec 13 | @ | Jax | IA | 0 | 0 | - | 0 | 0 | Dec 13 | @ | Jax | S | 26 | 215 | 8.3 | 47 | 2 |
| 2020 Tota | als | | 6 / 0 | 22 | 95 | 4.3 | 15 | 0 | 2020 Tota | als | | 13 / 13 | 297 | 1532 | 5.2 | 94t | 14 |

| | | | JEREMY N | NCNICH | HOLS (F | RB) | | | | | | SENORI | SE PE | RRY (RE | 3) | | |
|----------|-----|-----|----------|--------|---------|---------|----|----|----------|-----|-----|--------|--------|-----------|-----------|------------|----------|
| | | | | | F | RUSHING | } | | | | | | | F | RUSHING | G | |
| Date | | Орр | GP/GS | Att | Yds | Avg | Lg | TD | Date | | Орр | GP/GS | Att | Yds | Avg | Lg | TD |
| Sept 14 | @ | Den | р | 0 | 0 | - | 0 | 0 | Sept 14 | @ | Den | р | 0 | 0 | - | 0 | 0 |
| Sept 20 | | Jax | р | 2 | 7 | 3.5 | 4 | 0 | Sept 20 | | Jax | р | 2 | 9 | 4.5 | 6 | 0 |
| Sept 27 | @ | Min | р | 0 | 0 | - | 0 | 0 | Sept 27 | @ | Min | IR | | | | | |
| Oct 13 | | Buf | р | 9 | 28 | 3.1 | 7 | 0 | Oct 13 | | Buf | IR | | | | | |
| Oct 18 | | Hou | р | 5 | 51 | 10.2 | 20 | 0 | Oct 18 | | Hou | IR | | | | | |
| Oct 25 | | Pit | р | 1 | 2 | 2.0 | 2 | 0 | Oct 25 | | Pit | IR | Placed | on Injure | d Reserve | e Sept. 23 | 3, 2020. |
| Nov 1 | @ | Cin | р | 4 | 49 | 12.3 | 17 | 0 | Nov 1 | @ | Cin | IR | | | | | |
| Nov 8 | | Chi | р | 2 | 10 | 5.0 | 5 | 0 | Nov 8 | | Chi | IR | | | | | |
| Nov 12 | | Ind | р | 3 | 26 | 8.7 | 16 | 0 | Nov 12 | | Ind | IR | | | | | |
| Nov 22 | @ | Bal | р | 0 | 0 | - | 0 | 0 | Nov 22 | @ | Bal | р | 0 | 0 | - | 0 | 0 |
| Nov 29 | @ | Ind | р | 8 | 20 | 2.5 | 6 | 0 | Nov 29 | @ | Ind | р | 0 | 0 | - | 0 | 0 |
| Dec 6 | | Cle | р | 2 | 2 | 1.0 | 1t | 1 | Dec 6 | | Cle | р | 0 | 0 | - | 0 | 0 |
| Dec 13 | @ | Jax | р | 11 | 9 | 0.8 | 6 | 0 | Dec 13 | @ | Jax | р | 0 | 0 | - | 0 | 0 |
| 2020 Tot | als | | 13 / 0 | 47 | 204 | 4.3 | 20 | 1 | 2020 Tot | als | | 6 / 0 | 2 | 9 | 4.5 | 6 | 0 |

| | | | RYAN TA | ANNEH | ILL (QE | 3) | | | | | | LOGAN \ | WOODS | SIDE (Q | В) | | |
|----------|-----|-----|---------|-------|---------|---------|----|----|-----------|-----|-----|---------|-------|---------|---------|----|----|
| | | | | | F | RUSHING | • | | | | | | | F | RUSHING | } | |
| Date | | Орр | GP/GS | Att | Yds | Avg | Lg | TD | Date | | Орр | GP/GS | Att | Yds | Avg | Lg | TD |
| Sept 14 | @ | Den | S | 3 | 14 | 4.7 | 11 | 0 | Sept 14 | @ | Den | DNP | 0 | 0 | - | 0 | 0 |
| Sept 20 | | Jax | S | 4 | 12 | 3.0 | 8 | 0 | Sept 20 | | Jax | DNP | 0 | 0 | - | 0 | 0 |
| Sept 27 | @ | Min | S | 4 | 9 | 2.3 | 10 | 0 | Sept 27 | @ | Min | DNP | 0 | 0 | - | 0 | 0 |
| Oct 13 | | Buf | S | 4 | 42 | 10.5 | 23 | 1 | Oct 13 | | Buf | DNP | 0 | 0 | - | 0 | 0 |
| Oct 18 | | Hou | S | 0 | 0 | - | 0 | 0 | Oct 18 | | Hou | DNP | 0 | 0 | - | 0 | 0 |
| Oct 25 | | Pit | S | 2 | 5 | 2.5 | 4 | 0 | Oct 25 | | Pit | DNP | 0 | 0 | - | 0 | 0 |
| Nov 1 | @ | Cin | S | 2 | 20 | 10.0 | 15 | 0 | Nov 1 | @ | Cin | DNP | 0 | 0 | - | 0 | 0 |
| Nov 8 | | Chi | S | 3 | 3 | 1.0 | 5 | 0 | Nov 8 | | Chi | DNP | 0 | 0 | - | 0 | 0 |
| Nov 12 | | Ind | S | 2 | 9 | 4.5 | 5 | 0 | Nov 12 | | Ind | р | 0 | 0 | - | 0 | 0 |
| Nov 22 | @ | Bal | S | 4 | 35 | 8.8 | 21 | 0 | Nov 22 | @ | Bal | р | 0 | 0 | - | 0 | 0 |
| Nov 29 | @ | Ind | S | 2 | 3 | 1.5 | 2 | 1 | Nov 29 | @ | Ind | р | 3 | -5 | -1.7 | -1 | 0 |
| Dec 6 | | Cle | S | 0 | 0 | - | 0 | 0 | Dec 6 | | Cle | DNP | 0 | 0 | - | 0 | 0 |
| Dec 13 | @ | Jax | S | 0 | 0 | - | 0 | 0 | Dec 13 | @ | Jax | р | 1 | 18 | 18.0 | 18 | 0 |
| 2020 Tot | als | , | 13 / 13 | 30 | 152 | 5.1 | 23 | 2 | 2020 Tota | als | | 4 / 0 | 0 | 0 | - | 0 | 0 |

Other rushers: Cameron Batson (1 for 11 yards vs. JAX, 9/20); Adam Humphries (1 for 0 yards at MIN, 9/27); Kalif Raymond (1 for -3 yards at MIN, 9/27); Jonnu Smith (1 for 1 yard vs. IND, 11/12); Cameron Batson (1 for 4 yards at BAL, 11/23); Cameron Batson (1 for 5 yards at IND, 11/30); Cameron Batson (1 for 0 yards vs. CLE, 12/6); Amani Hooker (1 for 4 yards at JAX, 12/13); Jonnu Smith (1 for 3 yards at JAX, 12/13)

| | | (| CAMERON | BATS | ON (WR | !) | | | | | KI | HARI BLAS | SINGA | ME (RB | /FB) | | |
|-------------|---|-----|---------|--------|----------|----------|-----------|----------|-------------|---|-----|-----------|-------|-----------|-----------|----------|-------------|
| | | | | | R | ECEIVIN | G | | | | | | | | RECEIVI | NG | |
| Date | | Орр | GP/GS | No | Yds | Avg | Lg | TD | Date | | Орр | GP/GS | No | Yds | Avg | Lg | TD |
| Sept 14 | @ | Den | PS | 0 | 0 | - | 0 | 0 | Sept 14 | @ | Den | р | 5 | 0 | 5.0 | 0 | 0 |
| Sept 20 | | Jax | р | 2 | 26 | 13.0 | 18 | 0 | Sept 20 | | Jax | S | 0 | 0 | 0.0 | 0 | 0 |
| Sept 27 | @ | Min | S | 0 | 0 | - | 0 | 0 | Sept 27 | @ | Min | р | 0 | 0 | 0.0 | 0 | 0 |
| Oct 13 | | Buf | R/C | Placed | on Reser | ve/COVID |)-19 Oct. | 2, 2020. | Oct 13 | | Buf | R/C | Place | d on Rese | erve/COVI | D-19 Oct | t. 5, 2020. |
| Oct 18 | | Hou | р | 1 | 13 | 13 | 13 | 0 | Oct 18 | | Hou | S | 0 | 0 | 0 | 0 | 0 |
| Oct 25 | | Pit | PS | 0 | 0 | - | 0 | 0 | Oct 25 | | Pit | р | 0 | 0 | 0.0 | 0 | 0 |
| Nov 1 | @ | Cin | PS | 0 | 0 | - | 0 | 0 | Nov 1 | @ | Cin | р | 5 | 0 | 5.0 | 0 | 0 |
| Nov 8 | | Chi | р | 1 | 6 | 6.0 | 6 | 0 | Nov 8 | | Chi | S | 0 | 0 | 0.0 | 0 | 0 |
| Nov 12 | | Ind | р | 2 | 8 | 4.0 | 5 | 0 | Nov 12 | | Ind | S | 13 | 0 | 13.0 | 0 | 0 |
| Nov 22 | @ | Bal | р | 2 | 21 | 10.5 | 14 | 0 | Nov 22 | @ | Bal | 0 | 0 | 0 | 0.0 | 0 | 0 |
| Nov 29 | @ | Ind | р | 0 | 0 | - | 0 | 0 | Nov 29 | @ | Ind | 1 | 16 | 0 | 16.0 | 0 | 0 |
| Dec 6 | | Cle | р | 3 | 14 | 4.7 | 8t | 1 | Dec 6 | | Cle | 0 | 0 | 0 | 0.0 | 0 | 0 |
| Dec 13 | @ | Jax | р | 0 | 0 | - | 0 | 0 | Dec 13 | @ | Jax | 0 | 0 | 0 | 0.0 | 0 | 0 |
| 2020 Totals | | | 9 / 1 | 11 | 88 | 8.0 | 18 | 1 | 2020 Totals | 3 | | 12 / 6 | - | 0 | 0.0 | 0 | 0 |

| | | | A.J. B | ROWN | I (WR) | | | | | | | COREY | DAVIS | (WR) | | | |
|-------------|---|-----|--------|------|--------|----------|-----|----|-------------|---|-----|--------|---------|------------|----------|----------|----------|
| | | | | | - 1 | RECEIVII | NG | | | | | | | R | ECEIVIN | G | |
| Date | | Орр | GP/GS | No | Yds | Avg | Lg | TD | Date | | Орр | GP/GS | No | Yds | Avg | Lg | TD |
| Sept 14 | @ | Den | S | 5 | 39 | 7.8 | 12 | 0 | Sept 14 | @ | Den | S | 7 | 101 | 14.4 | 23 | 0 |
| Sept 20 | | Jax | IA | 0 | 0 | - | 0 | 0 | Sept 20 | | Jax | S | 3 | 36 | 12.0 | 17 | 1 |
| Sept 27 | @ | Min | IA | 0 | 0 | - | 0 | 0 | Sept 27 | @ | Min | S | 5 | 69 | 13.8 | 38 | 0 |
| Oct 13 | | Buf | р | 7 | 82 | 11.7 | 16t | 1 | Oct 13 | | Buf | R/C | Dlacad | on Pacar | ve/COVID | -10 Oct | 7 2020 |
| Oct 18 | | Hou | S | 5 | 58 | 11.6 | 18 | 2 | Oct 18 | | Hou | R/C | 1 laceu | OII IXESEI | ve/COVID | -13 Oct. | 7, 2020. |
| Oct 25 | | Pit | S | 6 | 153 | 25.5 | 73t | 1 | Oct 25 | | Pit | S | 6 | 35 | 5.8 | 7 | 1 |
| Nov 1 | @ | Cin | S | 4 | 24 | 6.0 | 9t | 1 | Nov 1 | @ | Cin | S | 8 | 128 | 16.0 | 27 | 1 |
| Nov 8 | | Chi | S | 4 | 101 | 25.3 | 40t | 1 | Nov 8 | | Chi | S | 0 | 0 | - | 0 | 0 |
| Nov 12 | | Ind | р | 1 | 21 | 21.0 | 21 | 0 | Nov 12 | | Ind | р | 5 | 67 | 13.4 | 20 | 0 |
| Nov 22 | @ | Bal | S | 4 | 62 | 15.5 | 25 | 1 | Nov 22 | @ | Bal | р | 5 | 113 | 22.6 | 50 | 0 |
| Nov 29 | @ | Ind | S | 4 | 98 | 24.5 | 69t | 1 | Nov 29 | @ | Ind | S | 3 | 70 | 23.3 | 37 | 0 |
| Dec 6 | | Cle | S | 4 | 87 | 21.8 | 40 | 0 | Dec 6 | | Cle | S | 11 | 182 | 16.5 | 43 | 1 |
| Dec 13 | @ | Jax | S | 7 | 112 | 16.0 | 37t | 1 | Dec 13 | @ | Jax | s | 3 | 34 | 11.3 | 19 | 0 |
| 2020 Totals | , | | 11 / 9 | 51 | 837 | 16.4 | 73t | 9 | 2020 Totals | | | 11 / 9 | 56 | 835 | 14.9 | 50 | 4 |

| | | | DARRYNT | ON EVA | NS (RE | 3) | | | | | | ANTHONY | FIRKS | ER (TE |) | | |
|-------------|---|-----|---------|--------|-------------|--------------|-----------|----------|-------------|---|-----|---------|-------|--------|---------|----|----|
| | | | | | R | ECEIVIN | IG | | | | | | | R | ECEIVIN | G | |
| Date | | Орр | GP/GS | No | Yds | Avg | Lg | TD | Date | | Орр | GP/GS | No | Yds | Avg | Lg | TD |
| Sept 14 | @ | Den | IA | 0 | 0 | - | 0 | 0 | Sept 14 | @ | Den | р | 2 | 5 | 2.5 | 6 | 0 |
| Sept 20 | | Jax | IA | 0 | 0 | - | 0 | 0 | Sept 20 | | Jax | р | 4 | 45 | 11.3 | 16 | 0 |
| Sept 27 | @ | Min | р | 0 | 0 | - | 0 | 0 | Sept 27 | @ | Min | р | 0 | 0 | - | 0 | 0 |
| Oct 13 | | Buf | р | 0 | 0 | - | 0 | 0 | Oct 13 | | Buf | S | 3 | 19 | 6.3 | 12 | 0 |
| Oct 18 | | Hou | IR | | | | | | Oct 18 | | Hou | р | 8 | 113 | 14.1 | 45 | 1 |
| Oct 25 | | Pit | IR | | | | | | Oct 25 | | Pit | р | 2 | 7 | 3.5 | 4 | 0 |
| Nov 1 | @ | Cin | IR | | | | | | Nov 1 | @ | Cin | р | 2 | 36 | 18.0 | 26 | 0 |
| Nov 8 | | Chi | IR | Placed | d on Injure | ed Reserv | e Oct 15 | 5 2020 | Nov 8 | | Chi | р | 3 | 19 | 6.3 | 12 | 0 |
| Nov 12 | | Ind | IR | 1 1000 | 2 011 mgan | Ja 1 (000) 1 | 0 001. 10 | ,, 2020. | Nov 12 | | Ind | р | 1 | 5 | 5.0 | 5 | 0 |
| Nov 22 | @ | Bal | IR | | | | | | Nov 22 | @ | Bal | р | 4 | 33 | 8.3 | 12 | 0 |
| Nov 29 | @ | Ind | IR | | | | | | Nov 29 | @ | Ind | р | 0 | 0 | - | 0 | 0 |
| Dec 6 | | Cle | IR | | | | | | Dec 6 | | Cle | р | 5 | 51 | 10.2 | 14 | 0 |
| Dec 13 | @ | Jax | IA | 0 | 0 | - | 0 | 0 | Dec 13 | @ | Jax | р | 1 | 5 | 5.0 | 5 | 0 |
| 2020 Totals | | | 2 / 0 | 0 | 0 | - | 0 | 0 | 2020 Totals | ; | | 13 / 1 | 35 | 338 | 9.7 | 45 | 1 |

| | | | DERRICH | HENR | RY (RB) | | | | | | | CODY HO | LLISTE | ER (WR) |) | | |
|------------|---|-----|---------|------|---------|---------|----|----|-------------|---|-----|---------|---------|-------------|------------|------------|----------|
| | | | | | R | ECEIVIN | G | | | | | | | R | ECEIVIN | G | |
| Date | | Орр | GP/GS | No | Yds | Avg | Lg | TD | Date | | Орр | GP/GS | No | Yds | Avg | Lg | TD |
| Sept 14 | @ | Den | S | 3 | 15 | 5.0 | 6 | 0 | Sept 14 | @ | Den | р | 0 | 0 | - | 0 | 0 |
| Sept 20 | | Jax | S | 0 | 0 | - | 0 | 0 | Sept 20 | | Jax | PS | | Waived | on Sept. 1 | 5, 2020. | |
| Sept 27 | @ | Min | S | 2 | 11 | 5.5 | 6 | 0 | Sept 27 | @ | Min | PS | Added t | to the Prac | ctice Squa | ad Sept. 1 | 7, 2020. |
| Oct 13 | | Buf | S | 1 | 6 | 6.0 | 6 | 0 | Oct 13 | | Buf | р | 1 | 12 | 12.0 | 12 | 0 |
| Oct 18 | | Hou | S | 2 | 52 | 26.0 | 53 | 0 | Oct 18 | | Hou | 0 | 0 | 0 | - | 0 | 0 |
| Oct 25 | | Pit | S | 2 | -3 | -1.5 | -1 | 0 | Oct 25 | | Pit | 0 | 0 | 0 | - | 0 | 0 |
| Nov 1 | @ | Cin | S | 0 | 0 | - | 0 | 0 | Nov 1 | @ | Cin | 0 | 0 | 0 | - | 0 | 0 |
| Nov 8 | | Chi | S | 0 | 0 | - | 0 | 0 | Nov 8 | | Chi | 0 | 0 | 0 | - | 0 | 0 |
| Nov 12 | | Ind | S | 1 | 6 | 6.0 | 6 | 0 | Nov 12 | | Ind | 0 | 0 | 0 | - | 0 | 0 |
| Nov 22 | @ | Bal | S | 1 | -1 | -1.0 | -1 | 0 | Nov 22 | @ | Bal | 0 | 0 | 0 | - | 0 | 0 |
| Nov 29 | @ | Ind | S | 2 | 7 | 3.5 | 4 | 0 | Nov 29 | @ | Ind | 0 | 0 | 0 | - | 0 | 0 |
| Dec 6 | | Cle | S | 1 | 9 | 9.0 | 9 | 0 | Dec 6 | | Cle | 0 | 0 | 0 | - | 0 | 0 |
| Dec 13 | @ | Jax | S | 2 | 7 | 3.5 | 6 | 0 | Dec 13 | @ | Jax | 0 | 0 | 0 | - | 0 | 0 |
| 2020 Total | s | | 13 / 13 | 17 | 109 | 6.4 | 53 | 0 | 2020 Totals | 5 | | 2 / 0 | 1 | 12 | 12.0 | 12 | 0 |

| | | | ADAM HU | MPHRI | ES (WR |) | | | | | ل | EREMY M | CNICH | OLS (RE | 3) | | |
|-------------|---|-----|---------|--------|-------------|-----------|-----------|----------|-------------|---|-----|---------|-------|---------|---------|----|----|
| | | | | | R | ECEIVIN | G | | | | | | | R | ECEIVIN | G | |
| Date | | Орр | GP/GS | No | Yds | Avg | Lg | TD | Date | | Орр | GP/GS | No | Yds | Avg | Lg | TD |
| Sept 14 | @ | Den | р | 6 | 47 | 7.8 | 10 | 0 | Sept 14 | @ | Den | р | 0 | 0 | - | 0 | 0 |
| Sept 20 | | Jax | р | 5 | 48 | 9.6 | 18t | 1 | Sept 20 | | Jax | р | 0 | 0 | - | 0 | 0 |
| Sept 27 | @ | Min | S | 4 | 41 | 10.3 | 23 | 0 | Sept 27 | @ | Min | р | 1 | 5 | 5.0 | 5 | 0 |
| Oct 13 | | Buf | R/C | Placed | on Reser | /e/COVID |)-19 Oct. | 2, 2020. | Oct 13 | | Buf | р | 1 | 3 | 3.0 | 3 | 0 |
| Oct 18 | | Hou | р | 6 | 64 | 10.7 | 22t | 1 | Oct 18 | | Hou | р | 2 | 11 | 5.5 | 9 | 0 |
| Oct 25 | | Pit | р | 1 | 19 | 19.0 | 19 | 0 | Oct 25 | | Pit | р | 0 | 0 | - | 0 | 0 |
| Nov 1 | @ | Cin | р | 0 | 0 | - | 0 | 0 | Nov 1 | @ | Cin | р | 0 | 0 | - | 0 | 0 |
| Nov 8 | | Chi | IA | 0 | 0 | - | 0 | 0 | Nov 8 | | Chi | р | 0 | 0 | - | 0 | 0 |
| Nov 12 | | Ind | IA | 0 | 0 | - | 0 | 0 | Nov 12 | | Ind | р | 1 | 8 | 8.0 | 8 | 0 |
| Nov 22 | @ | Bal | IA | 0 | 0 | - | 0 | 0 | Nov 22 | @ | Bal | р | 1 | 2 | 2.0 | 2 | 0 |
| Nov 29 | @ | Ind | IA | 0 | 0 | - | 0 | 0 | Nov 29 | @ | Ind | р | 0 | 0 | - | 0 | 0 |
| Dec 6 | | Cle | р | 1 | 9 | 9.0 | 9 | 0 | Dec 6 | | Cle | р | 3 | 15 | 5.0 | 8 | 0 |
| Dec 13 | @ | Jax | IR | Place | d on Injure | ed Reserv | e Dec. 8 | , 2020. | Dec 13 | @ | Jax | р | 1 | 0 | 0.0 | 0 | 0 |
| 2020 Totals | | | 7 / 1 | 23 | 228 | 9.9 | 23 | 2 | 2020 Totals | , | | 13 / 0 | 10 | 44 | 4.4 | 9 | 0 |

| | | | SENORIS | E PERI | RY (RB) | | | | | | | MYCOLE | PRUIT | T (TE) | | | |
|-------------|---|-----|---------|--------|-----------|-----------|------------|----------|-------------|----------|-----|--------|--------|----------|----------|----------|----------|
| | | | | | R | ECEIVIN | G | | | | | | | R | ECEIVIN | G | |
| Date | | Орр | GP/GS | No | Yds | Avg | Lg | TD | Date | | Орр | GP/GS | No | Yds | Avg | Lg | TD |
| Sept 14 | @ | Den | р | 0 | 0 | - | 0 | 0 | Sept 14 | @ | Den | S | 1 | 1 | 1.0 | 1 | 1 |
| Sept 20 | | Jax | р | 0 | 0 | - | 0 | 0 | Sept 20 | | Jax | р | 0 | 0 | - | 0 | 0 |
| Sept 27 | @ | Min | IR | | | | | | Sept 27 | @ | Min | р | 2 | 16 | 8 | 10 | 0 |
| Oct 13 | | Buf | IR | | | | | | Oct 13 | | Buf | R/C | Blood | on Boson | ve/COVID | 10 Oct | 9 2020 |
| Oct 18 | | Hou | IR | | | | | | Oct 18 | | Hou | R/C | riaceu | on Keser | ve/COVID | -19 Oct. | 5, 2020. |
| Oct 25 | | Pit | IR | Placed | on Injure | d Reserve | e Sept. 23 | 3, 2020. | Oct 25 | | Pit | S | 0 | 0 | - | 0 | 0 |
| Nov 1 | @ | Cin | IR | | | | | | Nov 1 | @ | Cin | S | 0 | 0 | - | 0 | 0 |
| Nov 8 | | Chi | IR | | | | | | Nov 8 | | Chi | р | 0 | 0 | - | 0 | 0 |
| Nov 12 | | Ind | IR | | | | | | Nov 12 | | Ind | IA | 0 | 0 | - | 0 | 0 |
| Nov 22 | @ | Bal | р | 0 | 0 | - | 0 | 0 | Nov 22 | @ | Bal | IA | 0 | 0 | - | 0 | 0 |
| Nov 29 | @ | Ind | р | 0 | 0 | - | 0 | 0 | Nov 29 | @ | Ind | IA | 0 | 0 | - | 0 | 0 |
| Dec 6 | | Cle | р | 0 | 0 | - | 0 | 0 | Dec 6 | | Cle | S | 1 | 22 | 22.0 | 22t | 1 |
| Dec 13 | @ | Jax | р | 0 | 0 | - | 0 | 0 | Dec 13 | @ | Jax | р | 0 | 0 | - | 0 | 0 |
| 2020 Totals | | | 6 / 0 | 0 | 0 | - | 0 | 0 | 2020 Totals | <u> </u> | | 8 / 4 | 4 | 39 | 9.8 | 22t | 2 |

| | | | KHALIF R | IOMYA | ND (WR |) | | | | | | JONNU | SMITH | I (TE) | | | |
|------------|----|-----|----------|-------|--------|---------|----|----|-------------|---|-----|---------|-------|--------|---------|----|----|
| | | | | | R | ECEIVIN | G | | | | | | | R | ECEIVIN | G | |
| Date | | Орр | GP/GS | No | Yds | Avg | Lg | TD | Date | | Орр | GP/GS | No | Yds | Avg | Lg | TD |
| Sept 14 | @ | Den | р | 0 | 0 | - | 0 | 0 | Sept 14 | @ | Den | S | 4 | 36 | 9.0 | 22 | 1 |
| Sept 20 | | Jax | S | 0 | 0 | - | 0 | 0 | Sept 20 | | Jax | S | 4 | 84 | 21.0 | 63 | 2 |
| Sept 27 | @ | Min | р | 3 | 118 | 39.3 | 61 | 0 | Sept 27 | @ | Min | S | 5 | 61 | 12.2 | 21 | 0 |
| Oct 13 | | Buf | S | 2 | 26 | 13.0 | 20 | 0 | Oct 13 | | Buf | S | 5 | 40 | 8.0 | 14 | 2 |
| Oct 18 | | Hou | р | 3 | 32 | 10.7 | 20 | 0 | Oct 18 | | Hou | S | 1 | 13 | 13.0 | 13 | 0 |
| Oct 25 | | Pit | р | 0 | 0 | - | 0 | 0 | Oct 25 | | Pit | S | 1 | 9 | 9.0 | 9 | 0 |
| Nov 1 | @ | Cin | р | 1 | 11 | 11.0 | 11 | 0 | Nov 1 | @ | Cin | S | 2 | 29 | 14.5 | 19 | 0 |
| Nov 8 | | Chi | р | 0 | 0 | - | 0 | 0 | Nov 8 | | Chi | S | 2 | 32 | 16.0 | 30 | 1 |
| Nov 12 | | Ind | S | 0 | 0 | - | 0 | 0 | Nov 12 | | Ind | S | 2 | 14 | 7.0 | 8 | 0 |
| Nov 22 | @ | Bal | р | 0 | 0 | - | 0 | 0 | Nov 22 | @ | Bal | S | 4 | 20 | 5.0 | 8 | 1 |
| Nov 29 | @ | Ind | р | 0 | 0 | - | 0 | 0 | Nov 29 | @ | Ind | р | 0 | 0 | - | 0 | 0 |
| Dec 6 | | Cle | р | 0 | 0 | - | 0 | 0 | Dec 6 | | Cle | IA | 0 | 0 | - | 0 | 0 |
| Dec 13 | @ | Jax | р | 0 | 0 | - | 0 | 0 | Dec 13 | @ | Jax | S | 2 | 20 | 10.0 | 11 | 0 |
| 2020 Total | ls | | 13 / 3 | 9 | 187 | 20.8 | 61 | 0 | 2020 Totals | s | | 12 / 11 | 32 | 358 | 11.2 | 63 | 7 |

| | | | GEOFF | SWAIN | I (TE) | | | | | | NIC | K WESTBF | ROOK-I | KHINE (| (WR) | | |
|------------|----|-----|-------|-------|--------|---------|----|----|------------|---|-----|----------|--------|---------|---------|----|----|
| | | | | | R | ECEIVIN | G | | | | | | | R | ECEIVIN | G | |
| Date | | Орр | GP/GS | No | Yds | Avg | Lg | TD | Date | | Орр | GP/GS | No | Yds | Avg | Lg | TD |
| Sept 14 | @ | Den | IA | 0 | 0 | - | 0 | 0 | Sept 14 | @ | Den | IA | 0 | 0 | - | 0 | 0 |
| Sept 20 | | Jax | IA | 0 | 0 | - | 0 | 0 | Sept 20 | | Jax | р | 0 | 0 | - | 0 | 0 |
| Sept 27 | @ | Min | IA | 0 | 0 | - | 0 | 0 | Sept 27 | @ | Min | р | 0 | 0 | - | 0 | 0 |
| Oct 13 | | Buf | S | 0 | 0 | - | 0 | 0 | Oct 13 | | Buf | р | 1 | 7 | 7.0 | 7 | 0 |
| Oct 18 | | Hou | р | 2 | 10 | 5.0 | 8 | 0 | Oct 18 | | Hou | S | 0 | 0 | - | 0 | 0 |
| Oct 25 | | Pit | р | 0 | 0 | - | 0 | 0 | Oct 25 | | Pit | р | 0 | 0 | - | 0 | 0 |
| Nov 1 | @ | Cin | IA | 0 | 0 | - | 0 | 0 | Nov 1 | @ | Cin | р | 0 | 0 | - | 0 | 0 |
| Nov 8 | | Chi | IA | 0 | 0 | - | 0 | 0 | Nov 8 | | Chi | р | 0 | 0 | - | 0 | 0 |
| Nov 12 | | Ind | S | 0 | 0 | - | 0 | 0 | Nov 12 | | Ind | р | 0 | 0 | - | 0 | 0 |
| Nov 22 | @ | Bal | S | 1 | 9 | 9.0 | 9 | 0 | Nov 22 | @ | Bal | р | 1 | 7 | 7.0 | 7 | 0 |
| Nov 29 | @ | Ind | S | 3 | 30 | 10.0 | 12 | 0 | Nov 29 | @ | Ind | р | 0 | 0 | - | 0 | 0 |
| Dec 6 | | Cle | S | 0 | 0 | - | 0 | 0 | Dec 6 | | Cle | IA | 0 | 0 | - | 0 | 0 |
| Dec 13 | @ | Jax | S | 3 | 34 | 11.3 | 16 | 1 | Dec 13 | @ | Jax | р | 0 | 0 | - | 0 | 0 |
| 2020 Total | ls | | 8 / 6 | 9 | 83 | 9.2 | 16 | 1 | 2020 Total | s | | 11 / 1 | 2 | 14 | 7.0 | 7 | 0 |

2020 TENNESSEE TITANS INDIVIDUAL GAME-BY-GAME PUNTING

| | | | | | | RY. | AN AL | LEN | | | | | | |
|-----------|-----|-----|-------|-----|-----|-----------|----------|----------|--------------|----------|------------|------------|-------|------|
| | | | | | | | | | PUNTING | | | | | |
| Date | | Opp | GP/GS | No. | Yds | Avg | Ret | Yds | R Avg | TB | In | Lg | Blk | Net |
| Sept 14 | @ | Den | | | | | | | | | | | | |
| Sept 20 | | Jax | | | | | | | | | | | | |
| Sept 27 | @ | Min | | | | | | | | | | | | |
| Oct 13 | | Buf | | | | | | Signed | on Nov. 7 | , 2020. | | | | |
| Oct 18 | | Hou | | | | | | | | | | | | |
| Oct 25 | | Pit | | | | | | | | | | | | |
| Nov 1 | @ | Cin | | | | | | | | | | | | |
| Nov 8 | | Chi | р | 8 | 404 | 50.5 | 6 | 64 | 10.667 | 1 | 0 | 65 | 0 | 40 |
| Nov 12 | | Ind | IA | | Wai | ved on No | v. 17, 2 | 020. Add | ded to the I | Practice | Squad N | Nov. 19, 2 | 2020. | |
| Nov 22 | @ | Bal | 0 | 0 | 0 | - | 0 | 0 | - | 0 | 0 | 0 | 0 | - |
| Nov 29 | @ | Ind | 0 | | | Relea | ased fro | m the Pr | actice Squ | ad on N | lov. 24, 2 | 2020. | | |
| 2020 Tota | als | | 1 / 0 | 8 | 404 | 50.5 | 6 | 64 | 10.7 | 1 | 0 | 65 | 0 | 40.0 |

| | | | | | | TRE | OR DA | MIEL | | | | | | | |
|-----------|-----|-----|-------|--|-----|------|----------|----------|-----------|---------|-----------|----|-----|-----|--|
| | | | | | | | | | PUNTING | ; | | | | | |
| Date | | Орр | GP/GS | No. | Yds | Avg | Ret | Yds | R Avg | TB | ln | Lg | Blk | Net | |
| Sept 14 | @ | Den | NOR | | | | | | | | | | | | |
| Sept 20 | | Jax | NOR | | | | | | | | | | | | |
| Sept 27 | @ | Min | NOR | | | | | | | | | | | | |
| Oct 13 | | Buf | NOR | | | | | the Dree | tion Cour | d on No | . 7 202 | ^ | | | |
| Oct 18 | | Hou | NOR | | | 3 | igned to | ine Prac | tice Squa | a on No | v. 7, 202 | 0. | | | |
| Oct 25 | | Pit | NOR | | | | | | | | | | | | |
| Nov 1 | @ | Cin | NOR | | | | | | | | | | | | |
| Nov 8 | | Chi | NOR | | | | | | | | | | | | |
| Nov 12 | | Ind | р | 0 | 2 | 64.0 | 32 | 0 | 0.0 | - | 0 | 0 | 47 | 1.0 | |
| Nov 22 | @ | Bal | р | 0 | 2 | 93.0 | 46.5 | 1 | 7.0 | 7 | 0 | 0 | 52 | 0.0 | |
| Nov 29 | @ | Ind | PS | 0 | 0 | 0.0 | - | 0 | 0.0 | - | 0 | 0 | 0 | 0.0 | |
| Dec 6 | | Cle | R/PSC | 0 | 0 | 0.0 | - | 0 | 0.0 | - | 0 | 0 | 0 | 0.0 | |
| Dec 13 | @ | Jax | R/PSC | 0 | 0 | 0.0 | - | 0 | 0.0 | - | 0 | 0 | 0 | 0.0 | |
| 2020 Tota | als | | 2 / 0 | 0 0 0.0 - 0 0.0 - 0 0 0 4 157 39.3 1 7 7.0 0 0 52 1 | | | | | | | | | | | |

| | | | | | | BR | ETT KE | ERN | | | | | | |
|-----------|------------|-----|-------|-----|-------|------|--------|----------|-----------|----------|----------|----|-----|------|
| | | | | | | | | | PUNTING | | | | | |
| Date | | Opp | GP/GS | No. | Yds | Avg | Ret | Yds | R Avg | ТВ | ln | Lg | Blk | Net |
| Sept 14 | @ | Den | р | 4 | 204 | 51.0 | 2 | 16 | 8.0 | 0 | 2 | 66 | 0 | 47.0 |
| Sept 20 | | Jax | р | 3 | 122 | 40.7 | 1 | 0 | 0.0 | 0 | 3 | 57 | 0 | 40.7 |
| Sept 27 | @ | Min | р | 3 | 143 | 47.7 | 0 | 0 | - | 1 | 1 | 59 | 0 | 41.0 |
| Oct 13 | | Buf | р | 3 | 128 | 42.7 | 1 | -1 | -1.0 | 0 | 3 | 55 | 0 | 43.0 |
| Oct 18 | | Hou | р | 1 | 54 | 54.0 | 1 | 0 | 0.0 | 0 | 0 | 54 | 0 | 54.0 |
| Oct 25 | | Pit | р | 4 | 242 | 60.5 | 3 | 83 | 27.7 | 0 | 1 | 63 | 0 | 39.8 |
| Nov 1 | @ | Cin | р | 2 | 72 | 36.0 | 0 | 0 | - | 1 | 1 | 36 | 0 | 26.0 |
| Nov 8 | | Chi | IR | | | | | | | | | | | |
| Nov 12 | | Ind | IR | | | | Placed | on Injur | ed Reserv | e Nov. 7 | 7, 2020. | | | |
| Nov 22 | @ | Bal | IR | | | | | | | | | | | |
| Nov 29 | @ | Ind | р | 4 | 160 | 40.0 | 0 | 0 | - | 0 | 4 | 48 | 0 | 40.0 |
| Dec 6 | | Cle | р | 3 | 138 | 46.0 | 3 | 1 | 0.3 | 0 | 0 | 54 | 0 | 45.7 |
| Dec 13 | @ | Jax | р | 4 | 165 | 41.3 | 0 | 0 | - | 0 | 4 | 50 | 0 | 41.3 |
| 2020 Tota | 13 @ Jax p | | | | 1,428 | 46.1 | 11 | 99 | 9.0 | 2 | 19 | 66 | 0 | 41.6 |

Other Punters: none

2020 INDIVIDUAL GAME-BY-GAME PUNT AND KICKOFF RETURNS

| | | | | | C | CAMERO | ON BAT | SON | | | | | | |
|-------------|---|-----|-------|----|----|--------|----------|----------|----------|----------|----------|---------|------|----|
| | | | | | | PUNT R | ETURNS | | | | KICK | OFF RET | URNS | |
| Date | | Opp | GP/GS | No | FC | Yds | Avg | Lg | TD | No | Yds | Avg | Lg | TD |
| Sept 14 | @ | Den | PS | 0 | 0 | 0 | - | 0 | 0 | 0 | 0 | - | 0 | 0 |
| Sept 20 | | Jax | р | 0 | 0 | 0 | - | 0 | 0 | 0 | 0 | - | 0 | 0 |
| Sept 27 | @ | Min | S | 0 | 0 | 0 | - | 0 | 0 | 0 | 0 | - | 0 | 0 |
| Oct 13 | | Buf | R/C | | | | Placed o | n Reserv | /e/COVID | 0-19 Oct | 2, 2020. | | | |
| Oct 18 | | Hou | р | 0 | 0 | 0 | - | 0 | 0 | 0 | 0 | - | 0 | 0 |
| Oct 25 | | Pit | PS | 0 | 0 | 0 | - | 0 | 0 | 0 | 0 | - | 0 | 0 |
| Nov 1 | @ | Cin | PS | 0 | 0 | 0 | - | 0 | 0 | 0 | 0 | - | 0 | 0 |
| Nov 8 | | Chi | р | 0 | 0 | 0 | - | 0 | 0 | 1 | 23 | 23.0 | 23 | 0 |
| Nov 12 | | Ind | р | 0 | 0 | 0 | - | 0 | 0 | 2 | 60 | 30.0 | 35 | 0 |
| Nov 22 | @ | Bal | р | 0 | 0 | 0 | - | 0 | 0 | 3 | 47 | 15.7 | 19 | 0 |
| Nov 29 | @ | Ind | р | 0 | 0 | 0 | - | 0 | 0 | 1 | 18 | 18.0 | 18 | 0 |
| Dec 6 | | Cle | р | 0 | 0 | 0 | - | 0 | 0 | 4 | 83 | 20.8 | 27 | 0 |
| Dec 13 | @ | Jax | р | 0 | 0 | 0 | - | 0 | 0 | 0 | 0 | - | 0 | 0 |
| 2020 Totals | | | 9 / 1 | 0 | 0 | 0 | - | 0 | 0 | 11 | 231 | 21.0 | 35 | 0 |

| | | | | | | | KALIF | RAYMO | ND | | | | | | |
|-------------|---|-----|-------|---|----|----|--------|--------|----|----|----|------|---------|------|----|
| | | | | | | | PUNT R | ETURNS | | | | KICK | OFF RET | URNS | |
| Date | | Opp | GP/GS | 3 | No | FC | Yds | Avg | Lg | TD | No | Yds | Avg | Lg | TD |
| Sept 14 | @ | Den | р | | 3 | 1 | 19 | 6.3 | 11 | 0 | 1 | 19 | 19.0 | 19 | 0 |
| Sept 20 | | Jax | S | | 1 | 0 | 0 | 0.0 | 0 | 0 | 3 | 52 | 17.3 | 23 | 0 |
| Sept 27 | @ | Min | р | | 2 | 1 | 5 | 2.5 | 3 | 0 | 1 | 30 | 30.0 | 30 | 0 |
| Oct 13 | | Buf | S | | 2 | 0 | 40 | 20.0 | 40 | 0 | 2 | 35 | 17.5 | 22 | 0 |
| Oct 18 | | Hou | р | | 3 | 0 | 20 | 6.7 | 16 | 0 | 3 | 63 | 21.0 | 23 | 0 |
| Oct 25 | | Pit | р | | 1 | 1 | 5 | 5.0 | 5 | 0 | 3 | 43 | 14.3 | 23 | 0 |
| Nov 1 | @ | Cin | р | | 1 | 0 | 3 | 3.0 | 3 | 0 | 1 | 19 | 19.0 | 19 | 0 |
| Nov 8 | | Chi | р | | 3 | 2 | 49 | 16.3 | 21 | 0 | 1 | 14 | 14.0 | 14 | 0 |
| Nov 12 | | Ind | S | | 1 | 0 | 2 | 2.0 | 2 | 0 | 0 | 0 | - | 0 | 0 |
| Nov 22 | @ | Bal | р | | 0 | 2 | 0 | - | 0 | 0 | 0 | 0 | - | 0 | 0 |
| Nov 29 | @ | Ind | р | | 4 | 1 | 52 | 13.0 | 17 | 0 | 0 | 0 | - | 0 | 0 |
| Dec 6 | | Cle | p | | 0 | 2 | 0 | - | 0 | 0 | 0 | 0 | - | 0 | 0 |
| Dec 13 | @ | Jax | р | | 2 | 0 | 13 | 6.5 | 13 | 0 | 0 | 0 | - | 0 | 0 |
| 2020 Totals | | | 13 / | 3 | 23 | 10 | 208 | 9.0 | 40 | 0 | 15 | 275 | 18.3 | 30 | 0 |

Other returners: Joshua Kalu (1 KR for 2 yards vs. JAX, 9/20); Khari Blasingame (1 KR for 11 yards at CIN, 11/1); A.J. Brown (1 for 42 yards, touchdown, at IND, 11/30)

| | | | | | | | DAR | REN E | BATES | (LB) | | | | | | | | | |
|------------|---|-----|---------|-----|-------|------|-----|-------|-------|------|------|-------|-------|----|----|-----|--------|-----|-----|
| | | | | TA | CKLES | | | | | | INTI | ERCEP | TIONS | | | FUN | /IBLES | | |
| Date | | Орр | GP / GS | Tot | Solo | Asst | Sk | Yds | QBP | TFL | No | Yds | Lg | TD | PD | FF | FR | Yds | SpT |
| Sept 14 | @ | Den | PS | 0 | 0 | 0 | 0.0 | 0.0 | 0 | 0 | 0 | 0 | 0 | 0 | 0 | 0 | 0 | 0 | 0 |
| Sept 20 | | Jax | PS | 0 | 0 | 0 | 0.0 | 0.0 | 0 | 0 | 0 | 0 | 0 | 0 | 0 | 0 | 0 | 0 | 0 |
| Sept 27 | @ | Min | PS | 0 | 0 | 0 | 0.0 | 0.0 | 0 | 0 | 0 | 0 | 0 | 0 | 0 | 0 | 0 | 0 | 0 |
| Oct 13 | | Buf | р | 0 | 0 | 0 | 0.0 | 0.0 | 0 | 0 | 0 | 0 | 0 | 0 | 0 | 0 | 0 | 0 | 0 |
| Oct 18 | | Hou | р | 0 | 0 | 0 | 0.0 | 0.0 | 0 | 0 | 0 | 0 | 0 | 0 | 0 | 0 | 0 | 0 | 1 |
| Oct 25 | | Pit | р | 0 | 0 | 0 | 0.0 | 0.0 | 0 | 0 | 0 | 0 | 0 | 0 | 0 | 0 | 0 | 0 | 1 |
| Nov 1 | @ | Cin | р | 0 | 0 | 0 | 0.0 | 0.0 | 0 | 0 | 0 | 0 | 0 | 0 | 0 | 0 | 0 | 0 | 1 |
| Nov 8 | | Chi | р | 0 | 0 | 0 | 0.0 | 0.0 | 0 | 0 | 0 | 0 | 0 | 0 | 0 | 0 | 0 | 0 | 2 |
| Nov 12 | | Ind | р | 0 | 0 | 0 | 0.0 | 0.0 | 0 | 0 | 0 | 0 | 0 | 0 | 0 | 0 | 0 | 0 | 0 |
| Nov 22 | @ | Bal | р | 0 | 0 | 0 | 0.0 | 0.0 | 0 | 0 | 0 | 0 | 0 | 0 | 0 | 0 | 0 | 0 | 2 |
| Nov 29 | @ | Ind | р | 0 | 0 | 0 | 0.0 | 0.0 | 0 | 0 | 0 | 0 | 0 | 0 | 0 | 0 | 0 | 0 | 0 |
| Dec 6 | | Cle | р | 0 | 0 | 0 | 0.0 | 0.0 | 0 | 0 | 0 | 0 | 0 | 0 | 0 | 0 | 0 | 0 | 0 |
| Dec 13 | @ | Jax | p | 0 | 0 | 0 | 0.0 | 0.0 | 0 | 0 | 0 | 0 | 0 | 0 | 0 | 0 | 0 | 0 | 1 |
| 2020 Total | s | | 10 / 0 | 0 | 0 | 0 | 0.0 | 0.0 | 0 | 0 | 0 | 0 | 0 | 0 | 0 | 0 | 0 | 0 | 8 |

| | | | | | | | BREO | N BO | RDER | S (CB |) | | | | | | | | |
|-------------|---|-----|---------|--|-------|------|------|------|----------|--------|--------|---------|---------|--------|----|-----|-------|-----|-----|
| | | | | TAG | CKLES | | | | | | INT | ERCEP | TIONS | | | FUN | /BLES | | |
| Date | | Орр | GP / GS | Tot | Solo | Asst | Sk | Yds | QBP | TFL | No | Yds | Lg | TD | PD | FF | FR | Yds | SpT |
| Sept 14 | @ | Den | NOR | | | | | Sir | aned to | the Dr | actice | Squad : | Sent 1 | 21 202 | n | | | | |
| Sept 20 | | Jax | NOR | | | | | Oil | gried to | uicii | actice | Oquau . | oept. 2 | 1, 202 | 0. | | | | |
| Sept 27 | @ | Min | PS | 0 | 0 | 0 | 0.0 | 0.0 | 0 | 0 | 0 | 0 | 0 | 0 | 0 | 0 | 0 | 0 | 0 |
| Oct 13 | | Buf | PS | 0 | 0 | 0 | 0.0 | 0.0 | 0 | 0 | 0 | 0 | 0 | 0 | 0 | 0 | 0 | 0 | 0 |
| Oct 18 | | Hou | PS | 0 | 0 | 0 | 0.0 | 0.0 | 0 | 0 | 0 | 0 | 0 | 0 | 0 | 0 | 0 | 0 | 0 |
| Oct 25 | | Pit | PS | 0 | 0 | 0 | 0.0 | 0.0 | 0 | 0 | 0 | 0 | 0 | 0 | 0 | 0 | 0 | 0 | 0 |
| Nov 1 | @ | Cin | р | 3 | 2 | 1 | 0.0 | 0.0 | 0 | 0 | 0 | 0 | 0 | 0 | 0 | 0 | 0 | 0 | 0 |
| Nov 8 | | Chi | S | 9 | 7 | 2 | 0.0 | 0.0 | 0 | 0 | 0 | 0 | 0 | 0 | 1 | 0 | 0 | 0 | 0 |
| Nov 12 | | Ind | S | 5 | 5 | 0 | 0.0 | 0.0 | 0 | 0 | 0 | 0 | 0 | 0 | 0 | 0 | 0 | 0 | 0 |
| Nov 22 | @ | Bal | S | 2 | 2 | 0 | 0.0 | 0.0 | 0 | 0 | 0 | 0 | 0 | 0 | 1 | 0 | 0 | 0 | 0 |
| Nov 29 | @ | Ind | S | 2 | 2 | 0 | 0.0 | 0.0 | 0 | 0 | 1 | 0 | 0 | 0 | 2 | 0 | 0 | 0 | 0 |
| Dec 6 | | Cle | S | 6 | 4 | 2 | 0.0 | 0.0 | 0 | 1 | 0 | 0 | 0 | 0 | 2 | 0 | 0 | 0 | 0 |
| Dec 13 | @ | Jax | IR | Placed on Injured Reserve Dec. 12, 2020. | | | | | | | | | | | | | | | |
| 2020 Totals | | | 6 / 5 | 27 | 22 | 5 | 0.0 | 0.0 | 0 | 1 | 1 | 0 | 0 | 0 | 6 | 0 | 0 | 0 | 0 |

| | | | | | | | JAY | ON BR | ROWN | (LB) | | | | | | | | | |
|------------|----|-----|---------|-----|-------|------|-----|-------|--------|---------|--------|---------|---------|--------|----|-----|-------|-----|-----|
| | | | | TA | CKLES | | | | | | INT | ERCEP | TIONS | | | FUN | MBLES | | |
| Date | | Opp | GP / GS | Tot | Solo | Asst | Sk | Yds | QBP | TFL | No | Yds | Lg | TD | PD | FF | FR | Yds | SpT |
| Sept 14 | @ | Den | S | 5 | 2 | 3 | 0.0 | 0.0 | 0 | 1 | 0 | 0 | 0 | 0 | 0 | 0 | 0 | 0 | 0 |
| Sept 20 | | Jax | S | 7 | 3 | 4 | 0.0 | 0.0 | 1 | 1 | 0 | 0 | 0 | 0 | 1 | 0 | 0 | 0 | 0 |
| Sept 27 | @ | Min | S | 8 | 6 | 2 | 0.0 | 0.0 | 2 | 0 | 0 | 0 | 0 | 0 | 1 | 0 | 0 | 0 | 0 |
| Oct 13 | | Buf | S | 5 | 3 | 2 | 0.0 | 0.0 | 0 | 0 | 0 | 0 | 0 | 0 | 0 | 1 | 0 | 0 | 0 |
| Oct 18 | | Hou | S | 10 | 4 | 6 | 0.0 | 0.0 | 0 | 1 | 0 | 0 | 0 | 0 | 0 | 0 | 0 | 0 | 0 |
| Oct 25 | | Pit | S | 8 | 7 | 1 | 0.0 | 0.0 | 0 | 0 | 1 | 0 | 0 | 0 | 4 | 0 | 0 | 0 | 0 |
| Nov 1 | @ | Cin | S | 12 | 7 | 5 | 0.0 | 0.0 | 0 | 0 | 0 | 0 | 0 | 0 | 0 | 0 | 0 | 0 | 0 |
| Nov 8 | | Chi | S | 11 | 6 | 5 | 1.0 | 6.0 | 1 | 1 | 0 | 0 | 0 | 0 | 1 | 1 | 0 | 0 | 0 |
| Nov 12 | | Ind | S | 7 | 5 | 2 | 0.0 | 0.0 | 0 | 0 | 0 | 0 | 0 | 0 | 1 | 0 | 0 | 0 | 0 |
| Nov 22 | @ | Bal | S | 3 | 2 | 1 | 0.0 | 0.0 | 0 | 1 | 0 | 0 | 0 | 0 | 0 | 0 | 0 | 0 | 0 |
| Nov 29 | @ | Ind | 0 | | | | | | | | | | | | | | | | |
| Dec 6 | | Cle | 0 | | | | | F | Placed | on Inju | red Re | serve N | lov. 24 | , 2020 | | | | | |
| Dec 13 | @ | Jax | 0 | | | | | | | | | | | | | | | | |
| 2020 Total | ls | | 10 / 10 | 76 | 45 | 31 | 1.0 | 6.0 | 4 | 5 | 1 | 0 | 0 | 0 | 8 | 2 | 0 | 0 | 0 |

| | | | | | | Ν | IALC | OLM E | BUTLE | R (CE | 3) | | | | | | | | |
|------------|-------------------|-----|---------|-----|-------|------|------|-------|-------|-------|-----|-------|-------|----|----|-----|-------|-----|-----|
| | | | | TAG | CKLES | | | | | | INT | ERCEP | TIONS | | | FUN | IBLES | | |
| Date | | Opp | GP / GS | Tot | Solo | Asst | Sk | Yds | QBP | TFL | No | Yds | Lg | TD | PD | FF | FR | Yds | SpT |
| Sept 14 | @ | Den | S | 3 | 3 | 0 | 0.0 | 0.0 | 0 | 0 | 0 | 0 | 0 | 0 | 0 | 0 | 0 | 0 | 0 |
| Sept 20 | | Jax | S | 11 | 8 | 3 | 0.0 | 0.0 | 0 | 0 | 0 | 0 | 0 | 0 | 2 | 0 | 0 | 0 | 0 |
| Sept 27 | @ | Min | S | 4 | 4 | 0 | 0.0 | 0.0 | 0 | 0 | 0 | 0 | 0 | 0 | 2 | 0 | 0 | 0 | 0 |
| Oct 13 | | Buf | S | 7 | 7 | 0 | 0.0 | 0.0 | 0 | 1 | 2 | 97 | 68 | 0 | 2 | 0 | 0 | 0 | 0 |
| Oct 18 | | Hou | S | 8 | 8 | 0 | 0.0 | 0.0 | 0 | 0 | 0 | 0 | 0 | 0 | 1 | 0 | 0 | 0 | 0 |
| Oct 25 | | Pit | S | 8 | 7 | 1 | 0.0 | 0.0 | 0 | 0 | 0 | 0 | 0 | 0 | 0 | 0 | 0 | 0 | 0 |
| Nov 1 | @ | Cin | S | 8 | 4 | 4 | 0.0 | 0.0 | 0 | 0 | 0 | 0 | 0 | 0 | 1 | 0 | 0 | 0 | 0 |
| Nov 8 | | Chi | S | 4 | 3 | 1 | 0.0 | 0.0 | 0 | 0 | 0 | 0 | 0 | 0 | 2 | 0 | 0 | 0 | 0 |
| Nov 12 | | Ind | S | 7 | 5 | 2 | 0.0 | 0.0 | 0 | 0 | 0 | 0 | 0 | 0 | 1 | 0 | 0 | 0 | 0 |
| Nov 22 | @ | Bal | S | 4 | 4 | 0 | 0.0 | 0.0 | 0 | 0 | 0 | 0 | 0 | 0 | 0 | 0 | 0 | 0 | 0 |
| Nov 29 | @ | Ind | S | 4 | 4 | 0 | 0.0 | 0.0 | 0 | 0 | 0 | 0 | 0 | 0 | 0 | 0 | 0 | 0 | 0 |
| Dec 6 | | Cle | S | 8 | 7 | 1 | 0.0 | 0.0 | 0 | 0 | 0 | 0 | 0 | 0 | 0 | 0 | 0 | 0 | 0 |
| Dec 13 | @ | Jax | S | 3 | 3 | 0 | 0.0 | 0.0 | 0 | 0 | 1 | 11 | 11 | 0 | 2 | 0 | 0 | 0 | 0 |
| 2020 Total | 020 Totals 13 / 1 | | | | 67 | 12 | 0.0 | 0.0 | 0 | 1 | 3 | 108 | 68 | 0 | 13 | 0 | 0 | 0 | 0 |

| | | | | | | | KE | VIN B | YARD | (S) | | | | | | | | | |
|-------------|---|-----|---------|-----|-------|------|-----|-------|------|-----|-----|-------|-------|----|----|-----|--------------|-----|-----|
| | | | | TAG | CKLES | | | | | | INT | ERCEP | TIONS | | | FUN | IBLES | | |
| Date | | Орр | GP / GS | Tot | Solo | Asst | Sk | Yds | QBP | TFL | No | Yds | Lg | TD | PD | FF | FR | Yds | SpT |
| Sept 14 | @ | Den | S | 9 | 8 | 1 | 0.0 | 0.0 | 0 | 0 | 0 | 0 | 0 | 0 | 1 | 1 | 0 | 0 | 0 |
| Sept 20 | | Jax | S | 3 | 2 | 1 | 0.0 | 0.0 | 0 | 0 | 0 | 0 | 0 | 0 | 0 | 0 | 0 | 0 | 0 |
| Sept 27 | @ | Min | S | 4 | 1 | 3 | 0.0 | 0.0 | 0 | 0 | 0 | 0 | 0 | 0 | 1 | 0 | 0 | 0 | 0 |
| Oct 13 | | Buf | S | 2 | 2 | 0 | 0.0 | 0.0 | 0 | 0 | 0 | 0 | 0 | 0 | 1 | 0 | 0 | 0 | 0 |
| Oct 18 | | Hou | S | 8 | 6 | 2 | 0.0 | 0.0 | 0 | 0 | 0 | 0 | 0 | 0 | 0 | 0 | 0 | 0 | 0 |
| Oct 25 | | Pit | S | 6 | 6 | 0 | 0.0 | 0.0 | 0 | 0 | 0 | 0 | 0 | 0 | 0 | 0 | 0 | 0 | 0 |
| Nov 1 | @ | Cin | S | 7 | 4 | 3 | 0.0 | 0.0 | 1 | 0 | 0 | 0 | 0 | 0 | 1 | 0 | 0 | 0 | 0 |
| Nov 8 | | Chi | S | 7 | 4 | 3 | 0.0 | 0.0 | 1 | 0 | 0 | 0 | 0 | 0 | 0 | 0 | 0 | 0 | 0 |
| Nov 12 | | Ind | S | 10 | 6 | 4 | 0.0 | 0.0 | 0 | 0 | 0 | 0 | 0 | 0 | 0 | 0 | 0 | 0 | 0 |
| Nov 22 | @ | Bal | S | 7 | 5 | 2 | 0.0 | 0.0 | 0 | 0 | 0 | 0 | 0 | 0 | 1 | 0 | 0 | 0 | 0 |
| Nov 29 | @ | Ind | S | 7 | 7 | 0 | 0.0 | 0.0 | 0 | 0 | 0 | 0 | 0 | 0 | 0 | 0 | 0 | 0 | 0 |
| Dec 6 | | Cle | S | 6 | 4 | 2 | 0.0 | 0.0 | 0 | 0 | 0 | 0 | 0 | 0 | 0 | 0 | 0 | 0 | 0 |
| Dec 13 | @ | Jax | S | 11 | 8 | 3 | 0.0 | 0.0 | 0 | 0 | 0 | 0 | 0 | 0 | 0 | 0 | 0 | 0 | 0 |
| 2020 Totals | 5 | | 13 / 13 | 87 | 63 | 24 | 0.0 | 0.0 | 2 | 0 | 0 | 0 | 0 | 0 | 5 | 1 | 0 | 0 | 0 |

| | | | | | | JAI | DEVE | ON CL | OWNE | EY (O | LB) | | | | | | | | |
|-------------|---|-----|---------|-----|-------|------|------|-------|--------|---------|--------|----------|----------|--------|----|-----|-------|-----|-----|
| | | | | TA | CKLES | | | | | | INT | ERCEP | TIONS | · | | FUN | MBLES | · | |
| Date | | Opp | GP / GS | Tot | Solo | Asst | Sk | Yds | QBP | TFL | No | Yds | Lg | TD | PD | FF | FR | Yds | SpT |
| Sept 14 | @ | Den | S | 3 | 2 | 1 | 0.0 | 0.0 | 1 | 1 | 0 | 0 | 0 | 0 | 0 | 0 | 0 | 0 | 0 |
| Sept 20 | | Jax | S | 2 | 2 | 0 | 0.0 | 0.0 | 3 | 0 | 0 | 0 | 0 | 0 | 0 | 0 | 0 | 0 | 0 |
| Sept 27 | @ | Min | S | 2 | 1 | 1 | 0.0 | 0.0 | 2 | 1 | 0 | 0 | 0 | 0 | 1 | 0 | 0 | 0 | 0 |
| Oct 13 | | Buf | S | 1 | 1 | 0 | 0.0 | 0.0 | 0 | 0 | 0 | 0 | 0 | 0 | 2 | 0 | 0 | 0 | 0 |
| Oct 18 | | Hou | S | 2 | 1 | 1 | 0.0 | 0.0 | 2 | 1 | 0 | 0 | 0 | 0 | 0 | 0 | 0 | 0 | 0 |
| Oct 25 | | Pit | S | 4 | 3 | 1 | 0.0 | 0.0 | 0 | 0 | 0 | 0 | 0 | 0 | 1 | 1 | 0 | 0 | 0 |
| Nov 1 | @ | Cin | S | 1 | 1 | 0 | 0.0 | 0.0 | 1 | 0 | 0 | 0 | 0 | 0 | 0 | 0 | 0 | 0 | 0 |
| Nov 8 | | Chi | IA | 0 | 0 | 0 | 0.0 | 0.0 | 0 | 0 | 0 | 0 | 0 | 0 | 0 | 0 | 0 | 0 | 0 |
| Nov 12 | | Ind | S | 4 | 3 | 1 | 0.0 | 0.0 | 1 | 1 | 0 | 0 | 0 | 0 | 0 | 0 | 0 | 0 | 0 |
| Nov 22 | @ | Bal | IR | | | | | | | | | | | | | | | | |
| Nov 29 | @ | Ind | IR | | | | | | N | | I D- | . | I 04 | 0000 | | | | | |
| Dec 6 | | Cle | 0 | | | | | , | Placed | on Inju | ieu ke | serve iv | 10V. Z I | , 2020 | | | | | |
| Dec 13 | @ | Jax | 0 | | | | | | | | | | | | | | | | |
| 2020 Totals | 5 | | 8 / 8 | 19 | 14 | 5 | 0.0 | 0.0 | 10 | 4 | 0 | 0 | 0 | 0 | 4 | 1 | 0 | 0 | 0 |
| | | | | | | | | | | | | | | | | | | | |

| | | | | | | | WILL | COM | PTON | (LB) | | | | | | | | | |
|-------------|---|-----|---------|-----|-------|------|---------|--------|---------|---------|----------|--------|---------|--------|--------|---------|-------|-----|-----|
| | | | | TAC | CKLES | | | | | | INT | ERCEP | TIONS | | | FUN | MBLES | | |
| Date | | Opp | GP / GS | Tot | Solo | Asst | Sk | Yds | QBP | TFL | No | Yds | Lg | TD | PD | FF | FR | Yds | SpT |
| Sept 14 | @ | Den | р | 3 | 1 | 2 | 0.0 | 0.0 | 0 | 0 | 0 | 0 | 0 | 0 | 0 | 0 | 0 | 0 | 0 |
| Sept 20 | | Jax | р | 0 | 0 | 0 | 0.0 | 0.0 | 0 | 0 | 0 | 0 | 0 | 0 | 0 | 0 | 0 | 0 | 0 |
| Sept 27 | @ | Min | р | 0 | 0 | 0 | 0.0 | 0.0 | 0 | 0 | 0 | 0 | 0 | 0 | 0 | 0 | 0 | 0 | 0 |
| Oct 13 | | Buf | р | 1 | 1 | 0 | 0.0 | 0.0 | 0 | 0 | 0 | 0 | 0 | 0 | 0 | 0 | 0 | 0 | 0 |
| Oct 18 | | Hou | IA | 0 | 0 | 0 | 0.0 | 0.0 | 0 | 0 | 0 | 0 | 0 | 0 | 0 | 0 | 0 | 0 | 0 |
| Oct 25 | | Pit | р | 0 | 0 | 0 | 0.0 | 0.0 | 0 | 0 | 0 | 0 | 0 | 0 | 0 | 0 | 0 | 0 | 2 |
| Nov 1 | @ | Cin | PS | | | Wa | aived o | n Oct. | 26, 202 | 0. Sigr | ned to t | he Pra | ctice S | quad o | n Oct. | 27, 202 | 20. | | |
| Nov 8 | | Chi | PS | 0 | 0 | 0 | 0.0 | 0.0 | 0 | 0 | 0 | 0 | 0 | 0 | 0 | 0 | 0 | 0 | 0 |
| Nov 12 | | Ind | PS | 0 | 0 | 0 | 0.0 | 0.0 | 0 | 0 | 0 | 0 | 0 | 0 | 0 | 0 | 0 | 0 | 0 |
| Nov 22 | @ | Bal | р | 6 | 3 | 3 | 0.0 | 0.0 | 0 | 0 | 0 | 0 | 0 | 0 | 0 | 0 | 0 | 0 | 0 |
| Nov 29 | @ | Ind | S | 3 | 2 | 1 | 0.0 | 0.0 | 0 | 0 | 0 | 0 | 0 | 0 | 0 | 0 | 0 | 0 | 0 |
| Dec 6 | | Cle | р | 1 | 1 | 0 | 0.0 | 0.0 | 0 | 0 | 0 | 0 | 0 | 0 | 0 | 0 | 0 | 0 | 1 |
| Dec 13 | @ | Jax | р | 0 | 0 | 0 | 0.0 | 0.0 | 0 | 0 | 0 | 0 | 0 | 0 | 0 | 0 | 0 | 0 | 0 |
| 2020 Totals | | | 9 / 1 | 14 | 8 | 6 | 0.0 | 0.0 | 0 | 0 | 0 | 0 | 0 | 0 | 0 | 0 | 0 | 0 | 3 |

| | | | | | | , | JACK | CRAV | VFOR | D (DL |) | | | | | | | | |
|------------|---|-----|---------|-----|-------|------|------|------|------|-------|-----|-------|-------|----|----|-----|-------|-----|-----|
| | | | | TA | CKLES | | | | | | INT | ERCEP | TIONS | | | FUN | MBLES | | |
| Date | | Opp | GP / GS | Tot | Solo | Asst | Sk | Yds | QBP | TFL | No | Yds | Lg | TD | PD | FF | FR | Yds | SpT |
| Sept 14 | @ | Den | р | 0 | 0 | 0 | 0.0 | 0.0 | 0 | 0 | 0 | 0 | 0 | 0 | 0 | 0 | 0 | 0 | 0 |
| Sept 20 | | Jax | S | 1 | 1 | 0 | 1.0 | 20.0 | 1 | 1 | 0 | 0 | 0 | 0 | 0 | 0 | 0 | 0 | 0 |
| Sept 27 | @ | Min | S | 1 | 1 | 0 | 0.0 | 0.0 | 0 | 0 | 0 | 0 | 0 | 0 | 0 | 0 | 0 | 0 | 0 |
| Oct 13 | | Buf | S | 1 | 1 | 0 | 0.0 | 0.0 | 1 | 0 | 0 | 0 | 0 | 0 | 0 | 0 | 0 | 0 | 0 |
| Oct 18 | | Hou | р | 1 | 1 | 0 | 0.0 | 0.0 | 1 | 0 | 0 | 0 | 0 | 0 | 0 | 0 | 0 | 0 | 0 |
| Oct 25 | | Pit | р | 2 | 1 | 1 | 0.0 | 0.0 | 0 | 0 | 0 | 0 | 0 | 0 | 0 | 0 | 0 | 0 | 0 |
| Nov 1 | @ | Cin | р | 0 | 0 | 0 | 0.0 | 0.0 | 0 | 0 | 0 | 0 | 0 | 0 | 0 | 0 | 0 | 0 | 0 |
| Nov 8 | | Chi | S | 1 | 0 | 1 | 0.0 | 0.0 | 2 | 0 | 0 | 0 | 0 | 0 | 0 | 0 | 0 | 0 | 0 |
| Nov 12 | | Ind | р | 5 | 2 | 3 | 0.0 | 0.0 | 1 | 0 | 0 | 0 | 0 | 0 | 0 | 0 | 0 | 0 | 0 |
| Nov 22 | @ | Bal | S | 0 | 0 | 0 | 0.0 | 0.0 | 0 | 0 | 0 | 0 | 0 | 0 | 0 | 0 | 0 | 0 | 0 |
| Nov 29 | @ | Ind | S | 2 | 2 | 0 | 0.0 | 0.0 | 0 | 0 | 0 | 0 | 0 | 0 | 0 | 0 | 0 | 0 | 0 |
| Dec 6 | | Cle | S | 7 | 6 | 1 | 0.0 | 0.0 | 0 | 1 | 0 | 0 | 0 | 0 | 0 | 1 | 0 | 0 | 0 |
| Dec 13 | @ | Jax | S | 2 | 2 | 0 | 0.0 | 0.0 | 0 | 0 | 0 | 0 | 0 | 0 | 0 | 0 | 0 | 0 | 0 |
| 2020 Total | s | | 13 / 8 | 23 | 17 | 6 | 1.0 | 20.0 | 6 | 2 | 0 | 0 | 0 | 0 | 0 | 1 | 0 | 0 | 0 |

| | | | | | | D | ANE | CRUIK | SHAN | K (DE | 3) | | | | | | | | |
|-------------|---|-----|---------|-----|-------|------|-----|-------|-----------|---------|--------|----------|---------|---------|----|-----|-------|-----|-----|
| | | | | TA | CKLES | | | | | | INT | ERCEP | TIONS | | | FUN | /BLES | | |
| Date | | Opp | GP / GS | Tot | Solo | Asst | Sk | Yds | QBP | TFL | No | Yds | Lg | TD | PD | FF | FR | Yds | SpT |
| Sept 14 | @ | Den | IR | | | | | | | | | | | | | | | | |
| Sept 20 | | Jax | IR | | | | | | | | | | | | | | | | |
| Sept 27 | @ | Min | IR | | | | | 1 | Placed | on Inju | red Re | eserve S | Sept. 6 | , 2020. | | | | | |
| Oct 13 | | Buf | IR | | | | | | | | | | | | | | | | |
| Oct 18 | | Hou | IR | | | | | | | | | | | | | | | | |
| Oct 25 | | Pit | р | 0 | 0 | 0 | 0.0 | 0.0 | 0 | 0 | 1 | 13 | 13 | 0 | 1 | 0 | 0 | 0 | 0 |
| Nov 1 | @ | Cin | IA | 0 | 0 | 0 | 0.0 | 0.0 | 0 | 0 | 0 | 0 | 0 | 0 | 0 | 0 | 0 | 0 | 0 |
| Nov 8 | | Chi | р | 0 | 0 | 0 | 0.0 | 0.0 | 0 | 0 | 0 | 0 | 0 | 0 | 0 | 0 | 0 | 0 | 1 |
| Nov 12 | | Ind | 0 | | | | | | | | | | | | | | | | |
| Nov 22 | @ | Bal | 0 | | | | | | | | | | | | | | | | |
| Nov 29 | @ | Ind | 0 | | | | | F | Placed of | on Inju | red Re | serve N | lov. 11 | , 2020 | | | | | |
| Dec 6 | | Cle | 0 | | | | | | | | | | | | | | | | |
| Dec 13 | @ | Jax | 0 | | | | | | | | | | | | | | | | |
| 2020 Totals | 3 | | 2 / 0 | 0 | 0 | 0 | 0.0 | 0.0 | 0 | 0 | 1 | 13 | 13 | 0 | 1 | 0 | 0 | 0 | 1 |

| | | | | | | | MATT | DICK | ERSO | N (DE |) | | | | | | | | |
|------------|---|-----|---------|-----|-------|------|------|------|------|-------|-----|-------|-------|----|----|-----|--------|-----|-----|
| | | | | TAG | CKLES | | | | | | INT | ERCEP | TIONS | | | FUN | /IBLES | | |
| Date | | Opp | GP / GS | Tot | Solo | Asst | Sk | Yds | QBP | TFL | No | Yds | Lg | TD | PD | FF | FR | Yds | SpT |
| Sept 14 | @ | Den | р | 0 | 0 | 0 | 0.0 | 0.0 | 0 | 0 | 0 | 0 | 0 | 0 | 0 | 0 | 0 | 0 | 0 |
| Sept 20 | | Jax | р | 0 | 0 | 0 | 0.0 | 0.0 | 0 | 0 | 0 | 0 | 0 | 0 | 0 | 0 | 0 | 0 | 0 |
| Sept 27 | @ | Min | IA | 0 | 0 | 0 | 0.0 | 0.0 | 0 | 0 | 0 | 0 | 0 | 0 | 0 | 0 | 0 | 0 | 0 |
| Oct 13 | | Buf | р | 2 | 0 | 2 | 0.0 | 0.0 | 0 | 0 | 0 | 0 | 0 | 0 | 0 | 0 | 0 | 0 | 0 |
| Oct 18 | | Hou | IA | 0 | 0 | 0 | 0.0 | 0.0 | 0 | 0 | 0 | 0 | 0 | 0 | 0 | 0 | 0 | 0 | 0 |
| Oct 25 | | Pit | IA | 0 | 0 | 0 | 0.0 | 0.0 | 0 | 0 | 0 | 0 | 0 | 0 | 0 | 0 | 0 | 0 | 0 |
| Nov 1 | @ | Cin | IA | 0 | 0 | 0 | 0.0 | 0.0 | 0 | 0 | 0 | 0 | 0 | 0 | 0 | 0 | 0 | 0 | 0 |
| Nov 8 | | Chi | IA | 0 | 0 | 0 | 0.0 | 0.0 | 0 | 0 | 0 | 0 | 0 | 0 | 0 | 0 | 0 | 0 | 0 |
| Nov 12 | | Ind | IA | 0 | 0 | 0 | 0.0 | 0.0 | 0 | 0 | 0 | 0 | 0 | 0 | 0 | 0 | 0 | 0 | 0 |
| Nov 22 | @ | Bal | р | 2 | 1 | 1 | 0.0 | 0.0 | 0 | 0 | 0 | 0 | 0 | 0 | 0 | 0 | 0 | 0 | 0 |
| Nov 29 | @ | Ind | р | 1 | 0 | 1 | 0.0 | 0.0 | 1 | 0 | 0 | 0 | 0 | 0 | 0 | 0 | 0 | 0 | 0 |
| Dec 6 | | Cle | р | 1 | 0 | 1 | 0.0 | 0.0 | 0 | 0 | 0 | 0 | 0 | 0 | 0 | 0 | 0 | 0 | 0 |
| Dec 13 | @ | Jax | р | 3 | 3 | 0 | 0.0 | 0.0 | 0 | 0 | 0 | 0 | 0 | 0 | 0 | 0 | 0 | 0 | 0 |
| 2020 Total | s | | 7 / 0 | 9 | 4 | 5 | 0.0 | 0.0 | 1 | 0 | 0 | 0 | 0 | 0 | 0 | 0 | 0 | 0 | 0 |

| | | | | | | | NIC | (DZU | BNAR | (LB) | | | | | | | | | |
|------------|---|-----|---------|-----|-------|------|-----|-------|------|------|------|------|-------|----|----|-----|--------|-----|-----|
| | | | | TAG | CKLES | | | | | | INTI | RCEP | TIONS | | | FUN | /IBLES | | |
| Date | | Орр | GP / GS | Tot | Solo | Asst | Sk | Yds | QBP | TFL | No | Yds | Lg | TD | PD | FF | FR | Yds | SpT |
| Sept 14 | @ | Den | р | 1 | 1 | 0 | 0.0 | 0.0 | 0 | 0 | 0 | 0 | 0 | 0 | 0 | 0 | 0 | 0 | 0 |
| Sept 20 | | Jax | р | 0 | 0 | 0 | 0.0 | 0.0 | 0 | 0 | 0 | 0 | 0 | 0 | 0 | 0 | 0 | 0 | 0 |
| Sept 27 | @ | Min | р | 0 | 0 | 0 | 0.0 | 0.0 | 0 | 0 | 0 | 0 | 0 | 0 | 0 | 0 | 0 | 0 | 0 |
| Oct 13 | | Buf | р | 0 | 0 | 0 | 0.0 | 0.0 | 0 | 0 | 0 | 0 | 0 | 0 | 0 | 0 | 0 | 0 | 3 |
| Oct 18 | | Hou | р | 0 | 0 | 0 | 0.0 | 0.0 | 0 | 0 | 0 | 0 | 0 | 0 | 0 | 0 | 0 | 0 | 1 |
| Oct 25 | | Pit | р | 0 | 0 | 0 | 0.0 | 0.0 | 0 | 0 | 0 | 0 | 0 | 0 | 0 | 0 | 0 | 0 | 1 |
| Nov 1 | @ | Cin | р | 0 | 0 | 0 | 0.0 | 0.0 | 0 | 0 | 0 | 0 | 0 | 0 | 0 | 0 | 0 | 0 | 1 |
| Nov 8 | | Chi | р | 0 | 0 | 0 | 0.0 | 0.0 | 0 | 0 | 0 | 0 | 0 | 0 | 0 | 0 | 0 | 0 | 1 |
| Nov 12 | | Ind | р | 0 | 0 | 0 | 0.0 | 0.0 | 0 | 0 | 0 | 0 | 0 | 0 | 0 | 0 | 0 | 0 | 0 |
| Nov 22 | @ | Bal | р | 0 | 0 | 0 | 0.0 | 0.0 | 0 | 0 | 0 | 0 | 0 | 0 | 0 | 0 | 0 | 0 | 1 |
| Nov 29 | @ | Ind | р | 0 | 0 | 0 | 0.0 | 0.0 | 0 | 0 | 0 | 0 | 0 | 0 | 0 | 0 | 0 | 0 | 0 |
| Dec 6 | | Cle | р | 0 | 0 | 0 | 0.0 | 0.0 | 0 | 0 | 0 | 0 | 0 | 0 | 0 | 0 | 0 | 0 | 1 |
| Dec 13 | @ | Jax | р | 0 | 0 | 0 | 0.0 | 0.0 | 0 | 0 | 0 | 0 | 0 | 0 | 0 | 0 | 0 | 0 | 0 |
| 2020 Total | s | | 13 / 0 | 1 | 1 | 0 | 0.0 | 0.0 | 0 | 0 | 0 | 0 | 0 | 0 | 0 | 0 | 0 | 0 | 9 |

| | | | | | | | RASH | IAAN I | EVANS | 6 (LB) |) | | | | | | | | |
|-------------|---|-----|---------|-----|-------|------|------|--------|-------|--------|------|-------|-------|----|----|-----|-------|-----|-----|
| | | | | TAG | CKLES | | | | | | INTI | ERCEP | TIONS | | | FUN | IBLES | | |
| Date | | Opp | GP / GS | Tot | Solo | Asst | Sk | Yds | QBP | TFL | No | Yds | Lg | TD | PD | FF | FR | Yds | SpT |
| Sept 14 | @ | Den | S | 1 | 0 | 1 | 0.0 | 0.0 | 0 | 0 | 0 | 0 | 0 | 0 | 0 | 0 | 0 | 0 | 0 |
| Sept 20 | | Jax | S | 7 | 6 | 1 | 0.0 | 0.0 | 0 | 0 | 0 | 0 | 0 | 0 | 0 | 0 | 0 | 0 | 0 |
| Sept 27 | @ | Min | S | 7 | 4 | 3 | 0.0 | 0.0 | 0 | 0 | 0 | 0 | 0 | 0 | 0 | 0 | 1 | 25 | 0 |
| Oct 13 | | Buf | S | 8 | 6 | 2 | 0.0 | 0.0 | 0 | 0 | 0 | 0 | 0 | 0 | 0 | 0 | 0 | 0 | 0 |
| Oct 18 | | Hou | S | 7 | 5 | 2 | 0.0 | 0.0 | 1 | 0 | 0 | 0 | 0 | 0 | 0 | 0 | 0 | 0 | 0 |
| Oct 25 | | Pit | S | 5 | 2 | 3 | 0.0 | 0.0 | 0 | 0 | 0 | 0 | 0 | 0 | 1 | 0 | 0 | 0 | 0 |
| Nov 1 | @ | Cin | S | 7 | 3 | 4 | 0.0 | 0.0 | 0 | 0 | 0 | 0 | 0 | 0 | 0 | 0 | 0 | 0 | 0 |
| Nov 8 | | Chi | S | 4 | 1 | 3 | 0.5 | 0.5 | 1 | 0 | 0 | 0 | 0 | 0 | 0 | 0 | 0 | 0 | 0 |
| Nov 12 | | Ind | S | 6 | 4 | 2 | 0.0 | 0.0 | 0 | 0 | 0 | 0 | 0 | 0 | 0 | 0 | 0 | 0 | 0 |
| Nov 22 | @ | Bal | S | 9 | 5 | 4 | 0.0 | 0.0 | 1 | 0 | 0 | 0 | 0 | 0 | 0 | 0 | 0 | 0 | 0 |
| Nov 29 | @ | Ind | S | 4 | 3 | 1 | 0.0 | 0.0 | 0 | 0 | 0 | 0 | 0 | 0 | 1 | 0 | 0 | 0 | 0 |
| Dec 6 | | Cle | S | 6 | 3 | 3 | 0.0 | 0.0 | 1 | 1 | 0 | 0 | 0 | 0 | 0 | 0 | 0 | 0 | 0 |
| Dec 13 | @ | Jax | S | 8 | 6 | 2 | 0.0 | 0.0 | 0 | 0 | 0 | 0 | 0 | 0 | 2 | 0 | 0 | 0 | 0 |
| 2020 Totals | | | 13 / 13 | 79 | 48 | 31 | 0.5 | 0.5 | 4 | 1 | 0 | 0 | 0 | 0 | 4 | 0 | 1 | 25 | 0 |

| | | | | | | 1 | KRIST | IAN F | ULTO | N (CB |) | | | | | | | | |
|-----------|----|-----|---------|-----|-------|------|-------|-------|---------|---------|--------|----------|---------|--------|----|-----|-------|-----|-----|
| | | | | TA | CKLES | | | | | | INT | ERCEP | TIONS | · | | FUN | IBLES | | |
| Date | | Орр | GP / GS | Tot | Solo | Asst | Sk | Yds | QBP | TFL | No | Yds | Lg | TD | PD | FF | FR | Yds | SpT |
| Sept 14 | @ | Den | р | 4 | 3 | 1 | 0.0 | 0.0 | 0 | 0 | 0 | 0 | 0 | 0 | 0 | 0 | 0 | 0 | 0 |
| Sept 20 | | Jax | р | 3 | 3 | 0 | 0.0 | 0.0 | 0 | 0 | 1 | 44 | 44 | 0 | 1 | 0 | 0 | 0 | 0 |
| Sept 27 | @ | Min | р | 2 | 2 | 0 | 1.0 | 7.0 | 1 | 1 | 0 | 0 | 0 | 0 | 0 | 0 | 0 | 0 | 0 |
| Oct 13 | | Buf | IA | | | | | PI | aced or | Rese | rve/CC | OVID-19 | Oct. 1 | 0, 202 | 0. | | | | |
| Oct 18 | | Hou | S | 3 | 3 | 0 | 0.0 | 0.0 | 0 | 0 | 0 | 0 | 0 | 0 | 0 | 0 | 0 | 0 | 0 |
| Oct 25 | | Pit | S | 3 | 2 | 1 | 0.0 | 0.0 | 0 | 0 | 0 | 0 | 0 | 0 | 0 | 0 | 0 | 0 | 0 |
| Nov 1 | @ | Cin | IR | | | | | | | | | | | | | | | | |
| Nov 8 | | Chi | IR | | | | | | | | | | | | | | | | |
| Nov 12 | | Ind | IR | | | | | | | | | | | | | | | | |
| Nov 22 | @ | Bal | IR | | | | | | Placed | on Inju | red Re | eserve (| Oct. 31 | , 2020 | | | | | |
| Nov 29 | @ | Ind | IR | | | | | | | | | | | | | | | | |
| Dec 6 | | Cle | IR | | | | | | | | | | | | | | | | |
| Dec 13 | @ | Jax | IR | | | | | | | | | | | | | | | | |
| 2020 Tota | le | | 5 / 2 | 15 | 13 | 2 | 1.0 | 7.0 | 1 | 1 | • | 44 | 44 | 0 | 1 | 0 | 0 | 0 | 0 |

| | | | | | | | AMA | NI HO | OKER | (DB) | | | | | | | | | |
|------------|---|-----|---------|-----|-------|------|-----|-------|------|------|------|-------|-------|----|----|-----|-------|-----|-----|
| | | | | TAG | CKLES | | | | | | INTI | ERCEP | TIONS | · | | FUN | IBLES | | |
| Date | | Орр | GP / GS | Tot | Solo | Asst | Sk | Yds | QBP | TFL | No | Yds | Lg | TD | PD | FF | FR | Yds | SpT |
| Sept 14 | @ | Den | р | 0 | 0 | 0 | 0.0 | 0.0 | 0 | 0 | 0 | 0 | 0 | 0 | 0 | 0 | 0 | 0 | 1 |
| Sept 20 | | Jax | р | 2 | 2 | 0 | 0.0 | 0.0 | 0 | 0 | 0 | 0 | 0 | 0 | 1 | 0 | 0 | 0 | 0 |
| Sept 27 | @ | Min | р | 1 | 1 | 0 | 0.0 | 0.0 | 0 | 0 | 1 | 3 | 3 | 0 | 1 | 0 | 0 | 0 | 0 |
| Oct 13 | | Buf | р | 2 | 2 | 0 | 0.0 | 0.0 | 0 | 0 | 0 | 0 | 0 | 0 | 0 | 0 | 0 | 0 | 1 |
| Oct 18 | | Hou | р | 1 | 1 | 0 | 0.0 | 0.0 | 0 | 0 | 0 | 0 | 0 | 0 | 0 | 0 | 0 | 0 | 0 |
| Oct 25 | | Pit | р | 3 | 2 | 1 | 0.0 | 0.0 | 0 | 0 | 1 | 0 | 0 | 0 | 2 | 0 | 0 | 0 | 1 |
| Nov 1 | @ | Cin | р | 1 | 0 | 1 | 0.0 | 0.0 | 0 | 0 | 0 | 0 | 0 | 0 | 0 | 0 | 0 | 0 | 1 |
| Nov 8 | | Chi | р | 7 | 5 | 2 | 0.0 | 0.0 | 0 | 0 | 0 | 0 | 0 | 0 | 0 | 0 | 0 | 0 | 2 |
| Nov 12 | | Ind | р | 1 | 1 | 0 | 0.0 | 0.0 | 0 | 0 | 0 | 0 | 0 | 0 | 0 | 0 | 0 | 0 | 0 |
| Nov 22 | @ | Bal | S | 6 | 3 | 3 | 0.0 | 0.0 | 0 | 0 | 1 | 6 | 6 | 0 | 2 | 0 | 0 | 0 | 0 |
| Nov 29 | @ | Ind | р | 0 | 0 | 0 | 0.0 | 0.0 | 0 | 0 | 0 | 0 | 0 | 0 | 1 | 0 | 0 | 0 | 0 |
| Dec 6 | | Cle | р | 2 | 1 | 1 | 0.0 | 0.0 | 0 | 0 | 0 | 0 | 0 | 0 | 0 | 0 | 0 | 0 | 0 |
| Dec 13 | @ | Jax | S | 7 | 5 | 2 | 0.0 | 0.0 | 0 | 1 | 0 | 0 | 0 | 0 | 0 | 0 | 0 | 0 | 0 |
| 2020 Total | s | | 13 / 2 | 33 | 23 | 10 | 0.0 | 0.0 | 0 | 1 | 3 | 9 | 6 | 0 | 7 | 0 | 0 | 0 | 6 |

| | | | | | | Α | DOR | EE' JA | CKSO | N (CE | 3) | | | | | | | | |
|-------------|---|-----|---------|-----|-------|------|-----|--------|---------|-----------|--------|---------|---------|--------|----|-----|-------|-----|-----|
| | | | | TAG | CKLES | | | | | | INT | ERCEP | TIONS | | | FUN | IBLES | | |
| Date | | Opp | GP / GS | Tot | Solo | Asst | Sk | Yds | QBP | TFL | No | Yds | Lg | TD | PD | FF | FR | Yds | SpT |
| Sept 14 | @ | Den | IR | | | | | | | | | | | | | | | | |
| Sept 20 | | Jax | IR | | | | | | | | | | | | | | | | |
| Sept 27 | @ | Min | IR | | | | | | | | | | | | | | | | |
| Oct 11 | | Buf | IR | | | | | - | laaad d | سنما م | and Da | serve S | ont 1/ | 2020 | | | | | |
| Oct 18 | | Hou | IR | | | | | | iaceu (| nı ırıjuı | eu ne | serve S | ept. 1- | , 2020 | | | | | |
| Oct 25 | | Pit | IR | | | | | | | | | | | | | | | | |
| Nov 1 | @ | Cin | IR | | | | | | | | | | | | | | | | |
| Nov 8 | | Chi | IR | | | | | | | | | | | | | | | | |
| Nov 12 | | Ind | IA | 0 | 0 | 0 | 0.0 | 0.0 | 0 | 0 | 0 | 0 | 0 | 0 | 0 | 0 | 0 | 0 | 0 |
| Nov 22 | @ | Bal | IA | 0 | 0 | 0 | 0.0 | 0.0 | 0 | 0 | 0 | 0 | 0 | 0 | 0 | 0 | 0 | 0 | 0 |
| Nov 29 | @ | Ind | IA | 0 | 0 | 0 | 0.0 | 0.0 | 0 | 0 | 0 | 0 | 0 | 0 | 0 | 0 | 0 | 0 | 0 |
| Dec 6 | | Cle | IA | 0 | 0 | 0 | 0.0 | 0.0 | 0 | 0 | 0 | 0 | 0 | 0 | 0 | 0 | 0 | 0 | 0 |
| Dec 13 | @ | Jax | IA | 0 | 0 | 0 | 0.0 | 0.0 | 0 | 0 | 0 | 0 | 0 | 0 | 0 | 0 | 0 | 0 | 0 |
| 2020 Totals | | | 0 / 0 | 0 | 0 | 0 | 0.0 | 0.0 | 0 | 0 | 0 | 0 | 0 | 0 | 0 | 0 | 0 | 0 | 0 |

| | | | | | | | CHRI | S JAC | KSON | (DB) | | | | | | | | | |
|-------------|---|-----|---------|-----|-------|------|------|-------|---------|------|--------|---------|---------|---------|-----|-----|--------|-----|-----|
| | | | | TAG | CKLES | | | | | | INT | ERCEP | TIONS | | | FUN | /IBLES | | |
| Date | | Opp | GP / GS | Tot | Solo | Asst | Sk | Yds | QBP | TFL | No | Yds | Lg | TD | PD | FF | FR | Yds | SpT |
| Sept 14 | @ | Den | S | 1 | 0 | 1 | 0.0 | 0.0 | 0 | 0 | 0 | 0 | 0 | 0 | 0 | 0 | 0 | 0 | 0 |
| Sept 20 | | Jax | р | 6 | 3 | 3 | 0.0 | 0.0 | 0 | 0 | 0 | 0 | 0 | 0 | 0 | 0 | 0 | 0 | 0 |
| Sept 27 | @ | Min | IA | 0 | 0 | 0 | 0.0 | 0.0 | 0 | 0 | 0 | 0 | 0 | 0 | 0 | 0 | 0 | 0 | 0 |
| Oct 13 | | Buf | S | 4 | 3 | 1 | 0.0 | 0.0 | 0 | 0 | 0 | 0 | 0 | 0 | 1 | 0 | 0 | 0 | 0 |
| Oct 18 | | Hou | IA | 0 | 0 | 0 | 0.0 | 0.0 | 0 | 0 | 0 | 0 | 0 | 0 | 0 | 0 | 0 | 0 | 0 |
| Oct 25 | | Pit | р | 3 | 2 | 1 | 0.0 | 0.0 | 0 | 0 | 0 | 0 | 0 | 0 | 0 | 0 | 0 | 0 | 0 |
| Nov 1 | @ | Cin | S | 4 | 2 | 2 | 0.0 | 0.0 | 0 | 1 | 0 | 0 | 0 | 0 | 0 | 0 | 0 | 0 | 2 |
| Nov 8 | | Chi | р | 0 | 0 | 0 | 0.0 | 0.0 | 0 | 0 | 0 | 0 | 0 | 0 | 0 | 0 | 0 | 0 | 0 |
| Nov 12 | | Ind | р | 0 | 0 | 0 | 0.0 | 0.0 | 0 | 0 | 0 | 0 | 0 | 0 | 0 | 0 | 0 | 0 | 0 |
| Nov 22 | @ | Bal | р | 0 | 0 | 0 | 0.0 | 0.0 | 0 | 0 | 0 | 0 | 0 | 0 | 0 | 0 | 0 | 0 | 1 |
| Nov 29 | @ | Ind | R/C | | | | | DI | aced on | Door | | VID 10 | Nov. 1 | 00 000 | 10 | | | | |
| Dec 6 | | Cle | R/C | | | | | Pi | aceu on | Rese | rve/CO | פו-טועי | INOV. 2 | 20, 202 | .0. | | | | |
| Dec 13 | @ | Jax | р | 0 | 0 | 0 | 0.0 | 0.0 | 0 | 0 | 0 | 0 | 0 | 0 | 0 | 0 | 0 | 0 | 0 |
| 2020 Totals | 3 | | 9 / 3 | 18 | 10 | 8 | 0.0 | 0.0 | 0 | 1 | 0 | 0 | 0 | 0 | 1 | 0 | 0 | 0 | 3 |

| | | | | | | | DAQ | UAN J | ONES | (DL) | | | | | | | | | |
|-------------|---|-----|---------|-----|-------|------|-----|-------|------|------|------|------|-------|----|----|-----|--------------|-----|-----|
| | | | | TAG | CKLES | | | | | | INTE | RCEP | TIONS | | | FUN | IBLES | | |
| Date | | Орр | GP / GS | Tot | Solo | Asst | Sk | Yds | QBP | TFL | No | Yds | Lg | TD | PD | FF | FR | Yds | SpT |
| Sept 14 | @ | Den | S | 2 | 1 | 1 | 0.0 | 0.0 | 0 | 0 | 0 | 0 | 0 | 0 | 0 | 0 | 0 | 0 | 0 |
| Sept 20 | | Jax | S | 4 | 3 | 1 | 0.0 | 0.0 | 0 | 0 | 0 | 0 | 0 | 0 | 0 | 0 | 0 | 0 | 0 |
| Sept 27 | @ | Min | S | 2 | 2 | 0 | 0.0 | 0.0 | 2 | 0 | 0 | 0 | 0 | 0 | 0 | 0 | 0 | 0 | 0 |
| Oct 13 | | Buf | S | 2 | 1 | 1 | 0.0 | 0.0 | 0 | 0 | 0 | 0 | 0 | 0 | 0 | 0 | 0 | 0 | 0 |
| Oct 18 | | Hou | S | 4 | 2 | 2 | 0.5 | 1.5 | 1 | 2 | 0 | 0 | 0 | 0 | 0 | 0 | 0 | 0 | 0 |
| Oct 25 | | Pit | S | 3 | 1 | 2 | 0.0 | 0.0 | 0 | 0 | 0 | 0 | 0 | 0 | 0 | 0 | 0 | 0 | 0 |
| Nov 1 | @ | Cin | S | 2 | 1 | 1 | 0.0 | 0.0 | 1 | 0 | 0 | 0 | 0 | 0 | 0 | 0 | 0 | 0 | 0 |
| Nov 8 | | Chi | S | 7 | 4 | 3 | 0.5 | 0.5 | 2 | 2 | 0 | 0 | 0 | 0 | 0 | 0 | 0 | 0 | 0 |
| Nov 12 | | Ind | S | 5 | 4 | 1 | 1.0 | 11.0 | 1 | 1 | 0 | 0 | 0 | 0 | 0 | 0 | 0 | 0 | 0 |
| Nov 22 | @ | Bal | S | 1 | 1 | 0 | 0.0 | 0.0 | 0 | 0 | 0 | 0 | 0 | 0 | 0 | 0 | 0 | 0 | 0 |
| Nov 29 | @ | Ind | S | 4 | 3 | 1 | 0.0 | 0.0 | 1 | 0 | 0 | 0 | 0 | 0 | 0 | 0 | 0 | 0 | 0 |
| Dec 6 | | Cle | S | 3 | 1 | 2 | 0.0 | 0.0 | 0 | 0 | 0 | 0 | 0 | 0 | 0 | 0 | 0 | 0 | 0 |
| Dec 13 | @ | Jax | S | 1 | 0 | 1 | 0.0 | 0.0 | 0 | 1 | 0 | 0 | 0 | 0 | 0 | 0 | 0 | 0 | 0 |
| 2020 Totals | 5 | | 13 / 13 | 40 | 24 | 16 | 2.0 | 13.0 | 8 | 6 | 0 | 0 | 0 | 0 | 0 | 0 | 0 | 0 | 0 |

| | | | | | | | JOS | HUA H | (ALU | (DB) | | | | | | | | | |
|------------|----|-----|---------|-----|-------|------|-----|-------|------|------|-----|-------|-------|----|----|-----|-------|-----|-----|
| | | | | TA | CKLES | | | | | | INT | ERCEP | TIONS | | | FUN | MBLES | | |
| Date | | Орр | GP / GS | Tot | Solo | Asst | Sk | Yds | QBP | TFL | No | Yds | Lg | TD | PD | FF | FR | Yds | SpT |
| Sept 14 | @ | Den | р | 1 | 1 | 0 | 0.0 | 0.0 | 0 | 0 | 0 | 0 | 0 | 0 | 0 | 1 | 0 | 0 | 0 |
| Sept 20 | | Jax | р | 0 | 0 | 0 | 0.0 | 0.0 | 0 | 0 | 0 | 0 | 0 | 0 | 0 | 0 | 0 | 0 | 0 |
| Sept 27 | @ | Min | р | 0 | 0 | 0 | 0.0 | 0.0 | 0 | 0 | 0 | 0 | 0 | 0 | 0 | 0 | 0 | 0 | 1 |
| Oct 13 | | Buf | р | 0 | 0 | 0 | 0.0 | 0.0 | 0 | 0 | 0 | 0 | 0 | 0 | 0 | 0 | 0 | 0 | 1 |
| Oct 18 | | Hou | р | 0 | 0 | 0 | 0.0 | 0.0 | 0 | 0 | 0 | 0 | 0 | 0 | 0 | 0 | 0 | 0 | 0 |
| Oct 25 | | Pit | IA | 0 | 0 | 0 | 0.0 | 0.0 | 0 | 0 | 0 | 0 | 0 | 0 | 0 | 0 | 0 | 0 | 0 |
| Nov 1 | @ | Cin | р | 0 | 0 | 0 | 0.0 | 0.0 | 0 | 0 | 0 | 0 | 0 | 0 | 0 | 0 | 0 | 0 | 0 |
| Nov 8 | | Chi | р | 0 | 0 | 0 | 0.0 | 0.0 | 0 | 0 | 0 | 0 | 0 | 0 | 0 | 0 | 0 | 0 | 3 |
| Nov 12 | | Ind | р | 0 | 0 | 0 | 0.0 | 0.0 | 0 | 0 | 0 | 0 | 0 | 0 | 0 | 0 | 0 | 0 | 1 |
| Nov 22 | @ | Bal | р | 4 | 3 | 1 | 0.0 | 0.0 | 0 | 0 | 0 | 0 | 0 | 0 | 0 | 0 | 0 | 0 | 0 |
| Nov 29 | @ | Ind | р | 0 | 0 | 0 | 0.0 | 0.0 | 0 | 0 | 0 | 0 | 0 | 0 | 0 | 0 | 0 | 0 | 0 |
| Dec 6 | | Cle | р | 0 | 0 | 0 | 0.0 | 0.0 | 0 | 0 | 0 | 0 | 0 | 0 | 0 | 0 | 0 | 0 | 0 |
| Dec 13 | @ | Jax | p | 1 | 1 | 0 | 0.0 | 0.0 | 0 | 0 | 0 | 0 | 0 | 0 | 0 | 0 | 0 | 0 | 0 |
| 2020 Total | ls | | 12 / 0 | 6 | 5 | 1 | 0.0 | 0.0 | 0 | 0 | 0 | 0 | 0 | 0 | 0 | 1 | 0 | 0 | 6 |

| | | | | | | | DESN | IOND | KING | I (DB |) | | | | | | | | |
|-------------|---|-----|---------|-----|-------|------|------|------|------|---------|---------|-------|----------|------|----|-----|-------|-----|-----|
| | | | | TAG | CKLES | | | | | | INT | ERCEP | TIONS | | | FUN | IBLES | | |
| Date | | Opp | GP / GS | Tot | Solo | Asst | Sk | Yds | QBP | TFL | No | Yds | Lg | TD | PD | FF | FR | Yds | SpT |
| Sept 14 | @ | Den | NOR | | | | | | | | | | | | | | | | |
| Sept 20 | | Jax | NOR | | | | | | | | | | | | | | | | |
| Sept 27 | @ | Min | NOR | | | | | | | | | | | | | | | | |
| Oct 13 | | Buf | NOR | | | | | | Acqu | ired vi | a trade | on No | v. 2, 20 | 020. | | | | | |
| Oct 18 | | Hou | NOR | | | | | | | | | | | | | | | | |
| Oct 25 | | Pit | NOR | | | | | | | | | | | | | | | | |
| Nov 1 | @ | Cin | NOR | | | | | | | | | | | | | | | | |
| Nov 8 | | Chi | S | 2 | 2 | 0 | 0.0 | 0.0 | 0 | 0 | 0 | 0 | 0 | 0 | 0 | 0 | 1 | 63t | 0 |
| Nov 12 | | Ind | S | 5 | 2 | 3 | 0.0 | 0.0 | 0 | 0 | 0 | 0 | 0 | 0 | 0 | 0 | 0 | 0 | 0 |
| Nov 22 | @ | Bal | р | 4 | 3 | 1 | 0.0 | 0.0 | 0 | 0 | 0 | 0 | 0 | 0 | 2 | 0 | 0 | 0 | 0 |
| Nov 29 | @ | Ind | S | 3 | 2 | 1 | 0.0 | 0.0 | 1 | 0 | 0 | 0 | 0 | 0 | 0 | 0 | 0 | 0 | 0 |
| Dec 6 | | Cle | р | 6 | 3 | 3 | 0.0 | 0.0 | 1 | 0 | 0 | 0 | 0 | 0 | 0 | 0 | 0 | 0 | 0 |
| Dec 13 | @ | Jax | р | 3 | 3 | 0 | 0.0 | 0.0 | 0 | 1 | 0 | 0 | 0 | 0 | 0 | 0 | 0 | 0 | 0 |
| 2020 Totals | 5 | | 6 / 3 | 23 | 15 | 8 | 0.0 | 0.0 | 2 | 1 | 0 | 0 | 0 | 0 | 2 | 0 | 1 | 63t | 0 |

| | | | | | | H | AROL | D LAN | IDRY I | II (OL | В) | | | | | | | | |
|------------|----|-----|---------|-----|-------|------|------|-------|--------|--------|-----|-------|-------|----|----|-----|-------|-----|-----|
| | | | | TAG | CKLES | | | | | | INT | ERCEP | TIONS | | | FUN | /BLES | | |
| Date | | Opp | GP / GS | Tot | Solo | Asst | Sk | Yds | QBP | TFL | No | Yds | Lg | TD | PD | FF | FR | Yds | Sp1 |
| Sept 14 | @ | Den | S | 4 | 4 | 0 | 0.0 | 0.0 | 3 | 1 | 0 | 0 | 0 | 0 | 0 | 0 | 0 | 0 | 0 |
| Sept 20 | | Jax | S | 5 | 2 | 3 | 0.0 | 0.0 | 3 | 0 | 1 | 0 | 0 | 0 | 2 | 0 | 0 | 0 | 0 |
| Sept 27 | @ | Min | S | 5 | 3 | 2 | 0.0 | 0.0 | 3 | 0 | 0 | 0 | 0 | 0 | 1 | 0 | 0 | 0 | 0 |
| Oct 13 | | Buf | S | 3 | 3 | 0 | 1.0 | 10.0 | 1 | 1 | 0 | 0 | 0 | 0 | 0 | 0 | 0 | 0 | 0 |
| Oct 18 | | Hou | S | 6 | 5 | 1 | 0.5 | 1.5 | 2 | 1 | 0 | 0 | 0 | 0 | 0 | 0 | 0 | 0 | 0 |
| Oct 25 | | Pit | S | 3 | 3 | 0 | 0.0 | 0.0 | 1 | 1 | 0 | 0 | 0 | 0 | 0 | 0 | 0 | 0 | 0 |
| Nov 1 | @ | Cin | S | 5 | 3 | 2 | 0.0 | 0.0 | 0 | 0 | 0 | 0 | 0 | 0 | 1 | 0 | 0 | 0 | 0 |
| Nov 8 | | Chi | S | 4 | 3 | 1 | 1.0 | 9.0 | 4 | 1 | 0 | 0 | 0 | 0 | 1 | 0 | 0 | 0 | 0 |
| Nov 12 | | Ind | S | 5 | 4 | 1 | 0.0 | 0.0 | 0 | 1 | 0 | 0 | 0 | 0 | 0 | 0 | 0 | 0 | 0 |
| Nov 22 | @ | Bal | S | 7 | 4 | 3 | 1.0 | 9.0 | 1 | 1 | 0 | 0 | 0 | 0 | 0 | 0 | 0 | 0 | 0 |
| Nov 29 | @ | Ind | S | 1 | 1 | 0 | 1.0 | 9.0 | 2 | 1 | 0 | 0 | 0 | 0 | 0 | 0 | 0 | 0 | 0 |
| Dec 6 | | Cle | S | 3 | 2 | 1 | 0.0 | 0.0 | 1 | 0 | 0 | 0 | 0 | 0 | 0 | 0 | 0 | 0 | 0 |
| Dec 13 | @ | Jax | S | 2 | 2 | 0 | 0.0 | 0.0 | 0 | 0 | 0 | 0 | 0 | 0 | 0 | 0 | 0 | 0 | 0 |
| 2020 Total | ls | | 13 / 13 | 53 | 39 | 14 | 4.5 | 38.5 | 21 | 8 | 1 | 0 | 0 | 0 | 5 | 0 | 0 | 0 | 0 |

| | | | | | | | DAV | D LON | IG JR. | (LB) | | | | | | | | | |
|-------------|---|-----|---------|-----|-------|------|-----|-------|---------|------|--------|--------|-------|---------|-----|-----|-------|-----|-----|
| | | | | TA | CKLES | | | | | | INT | ERCEP | TIONS | · | | FUN | /BLES | | |
| Date | | Opp | GP / GS | Tot | Solo | Asst | Sk | Yds | QBP | TFL | No | Yds | Lg | TD | PD | FF | FR | Yds | SpT |
| Sept 14 | @ | Den | р | 3 | 2 | 1 | 0.0 | 0.0 | 0 | 1 | 0 | 0 | 0 | 0 | 0 | 0 | 0 | 0 | 0 |
| Sept 20 | | Jax | р | 0 | 0 | 0 | 0.0 | 0.0 | 0 | 0 | 0 | 0 | 0 | 0 | 0 | 0 | 0 | 0 | 0 |
| Sept 27 | @ | Min | р | 0 | 0 | 0 | 0.0 | 0.0 | 0 | 0 | 0 | 0 | 0 | 0 | 0 | 0 | 0 | 0 | 0 |
| Oct 13 | | Buf | р | 2 | 1 | 1 | 0.0 | 0.0 | 0 | 0 | 0 | 0 | 0 | 0 | 0 | 0 | 0 | 0 | 2 |
| Oct 18 | | Hou | р | 0 | 0 | 0 | 0.0 | 0.0 | 0 | 0 | 0 | 0 | 0 | 0 | 0 | 0 | 0 | 0 | 0 |
| Oct 25 | | Pit | IA | 0 | 0 | 0 | 0.0 | 0.0 | 0 | 0 | 0 | 0 | 0 | 0 | 0 | 0 | 0 | 0 | 0 |
| Nov 1 | @ | Cin | р | 0 | 0 | 0 | 0.0 | 0.0 | 0 | 0 | 0 | 0 | 0 | 0 | 0 | 0 | 0 | 0 | 0 |
| Nov 8 | | Chi | р | 0 | 0 | 0 | 0.0 | 0.0 | 0 | 0 | 0 | 0 | 0 | 0 | 0 | 0 | 0 | 0 | 1 |
| Nov 12 | | Ind | р | 2 | 1 | 1 | 0.0 | 0.0 | 0 | 0 | 0 | 0 | 0 | 0 | 0 | 0 | 0 | 0 | 1 |
| Nov 22 | @ | Bal | R/C | | | | | Pla | aced or | Rese | rve/CO | VID-19 | Nov. | 16, 202 | :0. | | | | |
| Nov 29 | @ | Ind | р | 3 | 2 | 1 | 0.0 | 0.0 | 1 | 0 | 0 | 0 | 0 | 0 | 1 | 0 | 0 | 0 | 0 |
| Dec 6 | | Cle | S | 6 | 3 | 3 | 0.0 | 0.0 | 0 | 0 | 0 | 0 | 0 | 0 | 0 | 0 | 0 | 0 | 0 |
| Dec 13 | @ | Jax | S | 5 | 2 | 3 | 0.0 | 0.0 | 0 | 0 | 0 | 0 | 0 | 0 | 0 | 0 | 0 | 0 | 0 |
| 2020 Totals | 5 | | 11 / 2 | 21 | 11 | 10 | 0.0 | 0.0 | 1 | 1 | 0 | 0 | 0 | 0 | 1 | 0 | 0 | 0 | 4 |

| | | | | | | | CHF | RIS MII | TON | (CB) | | | | | | | | | |
|-------------|---|-----|---------|-----|-------|------|-----|---------|-----|------|-----|-------|-------|----|----|-----|--------------|-----|-----|
| | | | | TA | CKLES | | | | | | INT | ERCEP | TIONS | | | FUN | IBLES | | |
| Date | | Opp | GP / GS | Tot | Solo | Asst | Sk | Yds | QBP | TFL | No | Yds | Lg | TD | PD | FF | FR | Yds | SpT |
| Sept 14 | @ | Den | р | 0 | 0 | 0 | 0.0 | 0.0 | 0 | 0 | 0 | 0 | 0 | 0 | 0 | 0 | 0 | 0 | 0 |
| Sept 20 | | Jax | р | 0 | 0 | 0 | 0.0 | 0.0 | 0 | 0 | 0 | 0 | 0 | 0 | 0 | 0 | 0 | 0 | 0 |
| Sept 27 | @ | Min | р | 0 | 0 | 0 | 0.0 | 0.0 | 0 | 0 | 0 | 0 | 0 | 0 | 0 | 0 | 0 | 0 | 1 |
| Oct 13 | | Buf | р | 0 | 0 | 0 | 0.0 | 0.0 | 0 | 0 | 0 | 0 | 0 | 0 | 0 | 0 | 0 | 0 | 1 |
| Oct 18 | | Hou | р | 0 | 0 | 0 | 0.0 | 0.0 | 0 | 0 | 0 | 0 | 0 | 0 | 0 | 0 | 0 | 0 | 0 |
| Oct 25 | | Pit | р | 0 | 0 | 0 | 0.0 | 0.0 | 0 | 0 | 0 | 0 | 0 | 0 | 0 | 0 | 0 | 0 | 0 |
| Nov 1 | @ | Cin | р | 0 | 0 | 0 | 0.0 | 0.0 | 0 | 0 | 0 | 0 | 0 | 0 | 0 | 0 | 0 | 0 | 0 |
| Nov 8 | | Chi | р | 0 | 0 | 0 | 0.0 | 0.0 | 0 | 0 | 0 | 0 | 0 | 0 | 0 | 0 | 0 | 0 | 1 |
| Nov 12 | | Ind | р | 0 | 0 | 0 | 0.0 | 0.0 | 0 | 0 | 0 | 0 | 0 | 0 | 0 | 0 | 0 | 0 | 0 |
| Nov 22 | @ | Bal | р | 0 | 0 | 0 | 0.0 | 0.0 | 0 | 0 | 0 | 0 | 0 | 0 | 0 | 0 | 0 | 0 | 0 |
| Nov 29 | @ | Ind | р | 0 | 0 | 0 | 0.0 | 0.0 | 0 | 0 | 0 | 0 | 0 | 0 | 0 | 0 | 0 | 0 | 0 |
| Dec 6 | | Cle | р | 0 | 0 | 0 | 0.0 | 0.0 | 0 | 0 | 0 | 0 | 0 | 0 | 0 | 0 | 0 | 0 | 0 |
| Dec 13 | @ | Jax | р | 0 | 0 | 0 | 0.0 | 0.0 | 0 | 0 | 0 | 0 | 0 | 0 | 0 | 0 | 0 | 0 | 0 |
| 2020 Totals | s | , | 13 / 0 | 0 | 0 | 0 | 0.0 | 0.0 | 0 | 0 | 0 | 0 | 0 | 0 | 0 | 0 | 0 | 0 | 3 |

| | | | | | | LA | RREL | L MU | RCHIS | ON (E | DL) | | | | | | | | |
|------------|---|-----|---------|-----|-------|------|------|------|-------|-------|-----|-------|-------|----|----|-----|-------|-----|-----|
| | | | | TA | CKLES | | | | | | INT | ERCEP | TIONS | | | FUN | /BLES | | |
| Date | | Opp | GP / GS | Tot | Solo | Asst | Sk | Yds | QBP | TFL | No | Yds | Lg | TD | PD | FF | FR | Yds | SpT |
| Sept 14 | @ | Den | IA | 0 | 0 | 0 | 0.0 | 0.0 | 0 | 0 | 0 | 0 | 0 | 0 | 0 | 0 | 0 | 0 | 0 |
| Sept 20 | | Jax | р | 1 | 0 | 1 | 0.0 | 0.0 | 0 | 0 | 0 | 0 | 0 | 0 | 0 | 0 | 0 | 0 | 0 |
| Sept 27 | @ | Min | р | 0 | 0 | 0 | 0.0 | 0.0 | 0 | 0 | 0 | 0 | 0 | 0 | 0 | 0 | 0 | 0 | 0 |
| Oct 13 | | Buf | р | 2 | 1 | 1 | 0.0 | 0.0 | 0 | 1 | 0 | 0 | 0 | 0 | 0 | 0 | 0 | 0 | 0 |
| Oct 18 | | Hou | р | 0 | 0 | 0 | 0.0 | 0.0 | 0 | 0 | 0 | 0 | 0 | 0 | 0 | 0 | 0 | 0 | 0 |
| Oct 25 | | Pit | р | 0 | 0 | 0 | 0.0 | 0.0 | 0 | 0 | 0 | 0 | 0 | 0 | 0 | 0 | 0 | 0 | 0 |
| Nov 1 | @ | Cin | р | 0 | 0 | 0 | 0.0 | 0.0 | 0 | 0 | 0 | 0 | 0 | 0 | 0 | 0 | 0 | 0 | 0 |
| Nov 8 | | Chi | р | 0 | 0 | 0 | 0.0 | 0.0 | 0 | 0 | 0 | 0 | 0 | 0 | 0 | 0 | 0 | 0 | 0 |
| Nov 12 | | Ind | р | 0 | 0 | 0 | 0.0 | 0.0 | 0 | 0 | 0 | 0 | 0 | 0 | 0 | 0 | 0 | 0 | 0 |
| Nov 22 | @ | Bal | IA | 0 | 0 | 0 | 0.0 | 0.0 | 0 | 0 | 0 | 0 | 0 | 0 | 0 | 0 | 0 | 0 | 0 |
| Nov 29 | @ | Ind | IA | 0 | 0 | 0 | 0.0 | 0.0 | 0 | 0 | 0 | 0 | 0 | 0 | 0 | 0 | 0 | 0 | 0 |
| Dec 6 | | Cle | IA | 0 | 0 | 0 | 0.0 | 0.0 | 0 | 0 | 0 | 0 | 0 | 0 | 0 | 0 | 0 | 0 | 0 |
| Dec 13 | @ | Jax | р | 1 | 0 | 1 | 0.0 | 0.0 | 0 | 0 | 0 | 0 | 0 | 0 | 0 | 0 | 0 | 0 | 0 |
| 2020 Total | s | | 9 / 0 | 4 | 1 | 3 | 0.0 | 0.0 | 0 | 1 | 0 | 0 | 0 | 0 | 0 | 0 | 0 | 0 | 0 |

| | | | | | | | KAF | REEM | ORR (| CB) | | | | | | | | | |
|-----------|----|-----|---------|-----|-------|------|-----|------|--------|---------|--------|---------|---------|--------|----|-----|--------------|-----|-----|
| | | | | TA | CKLES | | | | | | INT | ERCEP | TIONS | | | FUN | IBLES | | |
| Date | | Opp | GP / GS | Tot | Solo | Asst | Sk | Yds | QBP | TFL | No | Yds | Lg | TD | PD | FF | FR | Yds | SpT |
| Sept 14 | @ | Den | PS | 0 | 0 | 0 | 0.0 | 0.0 | 0 | 0 | 0 | 0 | 0 | 0 | 0 | 0 | 0 | 0 | 0 |
| Sept 20 | | Jax | PS | 0 | 0 | 0 | 0.0 | 0.0 | 0 | 0 | 0 | 0 | 0 | 0 | 0 | 0 | 0 | 0 | 0 |
| Sept 27 | @ | Min | PS | 0 | 0 | 0 | 0.0 | 0.0 | 0 | 0 | 0 | 0 | 0 | 0 | 0 | 0 | 0 | 0 | 0 |
| Oct 13 | | Buf | р | 4 | 4 | 0 | 0.0 | 0.0 | 0 | 0 | 0 | 0 | 0 | 0 | 0 | 0 | 0 | 0 | 0 |
| Oct 18 | | Hou | р | 0 | 0 | 0 | 0.0 | 0.0 | 0 | 0 | 0 | 0 | 0 | 0 | 0 | 0 | 0 | 0 | 0 |
| Oct 25 | | Pit | PS | 0 | 0 | 0 | 0.0 | 0.0 | 0 | 0 | 0 | 0 | 0 | 0 | 0 | 0 | 0 | 0 | 0 |
| Nov 1 | @ | Cin | р | 1 | 1 | 0 | 0.0 | 0.0 | 0 | 0 | 0 | 0 | 0 | 0 | 0 | 0 | 0 | 0 | 1 |
| Nov 8 | | Chi | IA | 0 | 0 | 0 | 0.0 | 0.0 | 0 | 0 | 0 | 0 | 0 | 0 | 0 | 0 | 0 | 0 | 0 |
| Nov 12 | | Ind | DNP | 0 | 0 | 0 | 0.0 | 0.0 | 0 | 0 | 0 | 0 | 0 | 0 | 0 | 0 | 0 | 0 | 0 |
| Nov 22 | @ | Bal | IR | | | | | | | | | | | | | | | | |
| Nov 29 | @ | Ind | IR | | | | | F | Placed | on Inju | red Re | serve N | lov. 21 | , 2020 | | | | | |
| Dec 6 | | Cle | IR | | | | | | | | | | | | | | | | |
| Dec 13 | @ | Jax | р | 0 | 0 | 0 | 0.0 | 0.0 | 0 | 0 | 0 | 0 | 0 | 0 | 0 | 0 | 0 | 0 | 0 |
| 2020 Tota | ls | | 4 / 0 | 5 | 5 | 0 | 0.0 | 0.0 | 0 | 0 | 0 | 0 | 0 | 0 | 0 | 0 | 0 | 0 | 1 |

| | | | | | | | WY | ATT R | AY (O | LB) | | | | | | | | | |
|------------|----|-----|---------|-----|-------|------|-----|-------|-------|-----|-----|-------|-------|----|----|-----|-------|-----|-----|
| | | | | TAG | CKLES | | | | | | INT | ERCEP | TIONS | | | FUN | MBLES | | |
| Date | | Opp | GP / GS | Tot | Solo | Asst | Sk | Yds | QBP | TFL | No | Yds | Lg | TD | PD | FF | FR | Yds | SpT |
| Sept 14 | @ | Den | PS | 0 | 0 | 0 | 0.0 | 0.0 | 0 | 0 | 0 | 0 | 0 | 0 | 0 | 0 | 0 | 0 | 0 |
| Sept 20 | | Jax | PS | 0 | 0 | 0 | 0.0 | 0.0 | 0 | 0 | 0 | 0 | 0 | 0 | 0 | 0 | 0 | 0 | 0 |
| Sept 27 | @ | Min | PS | 0 | 0 | 0 | 0.0 | 0.0 | 0 | 0 | 0 | 0 | 0 | 0 | 0 | 0 | 0 | 0 | 0 |
| Oct 13 | | Buf | PS | 0 | 0 | 0 | 0.0 | 0.0 | 0 | 0 | 0 | 0 | 0 | 0 | 0 | 0 | 0 | 0 | 0 |
| Oct 18 | | Hou | PS | 0 | 0 | 0 | 0.0 | 0.0 | 0 | 0 | 0 | 0 | 0 | 0 | 0 | 0 | 0 | 0 | 0 |
| Oct 25 | | Pit | PS | 0 | 0 | 0 | 0.0 | 0.0 | 0 | 0 | 0 | 0 | 0 | 0 | 0 | 0 | 0 | 0 | 0 |
| Nov 1 | @ | Cin | PS | 0 | 0 | 0 | 0.0 | 0.0 | 0 | 0 | 0 | 0 | 0 | 0 | 0 | 0 | 0 | 0 | 0 |
| Nov 8 | | Chi | р | 0 | 0 | 0 | 0.0 | 0.0 | 0 | 0 | 0 | 0 | 0 | 0 | 0 | 0 | 0 | 0 | 0 |
| Nov 12 | | Ind | PS | 0 | 0 | 0 | 0.0 | 0.0 | 0 | 0 | 0 | 0 | 0 | 0 | 0 | 0 | 0 | 0 | 0 |
| Nov 22 | @ | Bal | PS | 0 | 0 | 0 | 0.0 | 0.0 | 0 | 0 | 0 | 0 | 0 | 0 | 0 | 0 | 0 | 0 | 0 |
| Nov 29 | @ | Ind | PS | 0 | 0 | 0 | 0.0 | 0.0 | 0 | 0 | 0 | 0 | 0 | 0 | 0 | 0 | 0 | 0 | 0 |
| Dec 6 | | Cle | PS | 0 | 0 | 0 | 0.0 | 0.0 | 0 | 0 | 0 | 0 | 0 | 0 | 0 | 0 | 0 | 0 | 0 |
| Dec 13 | @ | Jax | IA | 0 | 0 | 0 | 0.0 | 0.0 | 0 | 0 | 0 | 0 | 0 | 0 | 0 | 0 | 0 | 0 | 0 |
| 2020 Total | ls | | 1 / 0 | 0 | 0 | 0 | 0.0 | 0.0 | 0 | 0 | 0 | 0 | 0 | 0 | 0 | 0 | 0 | 0 | 0 |

| | | | | | | DE | ERICK | ROB | ERSO | N (OL | В) | | | | | | | | |
|------------|----|-----|---------|-----|-------|------|-------|-----|------|-------|-----|-------|-------|----|----|-----|-------|-----|-----|
| | | | | TAG | CKLES | | | | | | INT | ERCEP | TIONS | · | | FUN | /BLES | | |
| Date | | Орр | GP / GS | Tot | Solo | Asst | Sk | Yds | QBP | TFL | No | Yds | Lg | TD | PD | FF | FR | Yds | SpT |
| Sept 14 | @ | Den | IA | 0 | 0 | 0 | 0.0 | 0.0 | 0 | 0 | 0 | 0 | 0 | 0 | 0 | 0 | 0 | 0 | 0 |
| Sept 20 | | Jax | IA | 0 | 0 | 0 | 0.0 | 0.0 | 0 | 0 | 0 | 0 | 0 | 0 | 0 | 0 | 0 | 0 | 0 |
| Sept 27 | @ | Min | IA | 0 | 0 | 0 | 0.0 | 0.0 | 0 | 0 | 0 | 0 | 0 | 0 | 0 | 0 | 0 | 0 | 0 |
| Oct 13 | | Buf | IA | 0 | 0 | 0 | 0.0 | 0.0 | 0 | 0 | 0 | 0 | 0 | 0 | 0 | 0 | 0 | 0 | 0 |
| Oct 18 | | Hou | р | 0 | 0 | 0 | 0.0 | 0.0 | 0 | 0 | 0 | 0 | 0 | 0 | 0 | 0 | 0 | 0 | 0 |
| Oct 25 | | Pit | IA | 0 | 0 | 0 | 0.0 | 0.0 | 0 | 0 | 0 | 0 | 0 | 0 | 0 | 0 | 0 | 0 | 0 |
| Nov 1 | @ | Cin | IA | 0 | 0 | 0 | 0.0 | 0.0 | 0 | 0 | 0 | 0 | 0 | 0 | 0 | 0 | 0 | 0 | 0 |
| Nov 8 | | Chi | р | 3 | 2 | 1 | 0.0 | 0.0 | 1 | 0 | 0 | 0 | 0 | 0 | 1 | 0 | 0 | 0 | 1 |
| Nov 12 | | Ind | р | 0 | 0 | 0 | 0.0 | 0.0 | 0 | 0 | 0 | 0 | 0 | 0 | 0 | 0 | 0 | 0 | 0 |
| Nov 22 | @ | Bal | S | 1 | 1 | 0 | 0.0 | 0.0 | 1 | 0 | 0 | 0 | 0 | 0 | 0 | 0 | 0 | 0 | 0 |
| Nov 29 | @ | Ind | р | 0 | 0 | 0 | 0.0 | 0.0 | 1 | 0 | 0 | 0 | 0 | 0 | 0 | 0 | 0 | 0 | 2 |
| Dec 6 | | Cle | р | 1 | 1 | 0 | 0.0 | 0.0 | 0 | 0 | 0 | 0 | 0 | 0 | 0 | 0 | 0 | 0 | 0 |
| Dec 13 | @ | Jax | р | 0 | 0 | 0 | 0.0 | 0.0 | 0 | 0 | 0 | 0 | 0 | 0 | 0 | 0 | 0 | 0 | 0 |
| 2020 Total | ls | , | 7 / 1 | 5 | 4 | 1 | 0.0 | 0.0 | 3 | 0 | 0 | 0 | 0 | 0 | 1 | 0 | 0 | 0 | 3 |

| | | | | | | J | EFFE | RY SI | MMON | S (DL | _) | | | | | | | | |
|------------|---|-----|---------|-----|-------|------|------|-------|--------|-------|-------|----------|---------|---------|-----|-----|-------|-----|-----|
| | | | | TAG | CKLES | | | | | | INT | ERCEP | TIONS | | | FUN | /BLES | | |
| Date | | Opp | GP / GS | Tot | Solo | Asst | Sk | Yds | QBP | TFL | No | Yds | Lg | TD | PD | FF | FR | Yds | SpT |
| Sept 14 | @ | Den | S | 4 | 3 | 1 | 0.0 | 0.0 | 0 | 0 | 0 | 0 | 0 | 0 | 0 | 0 | 1 | 0 | 0 |
| Sept 20 | | Jax | S | 3 | 0 | 3 | 0.0 | 0.0 | 0 | 0 | 0 | 0 | 0 | 0 | 1 | 0 | 0 | 0 | 0 |
| Sept 27 | @ | Min | S | 5 | 3 | 2 | 1.0 | 6.0 | 5 | 1 | 0 | 0 | 0 | 0 | 0 | 0 | 0 | 0 | 0 |
| Oct 13 | | Buf | R/C | | | | | Pla | ced on | Reser | ve/CO | VID-19 I | ist Oct | . 3, 20 | 20. | | | | |
| Oct 18 | | Hou | S | 6 | 4 | 2 | 1.0 | 12.0 | 2 | 1 | 0 | 0 | 0 | 0 | 0 | 0 | 0 | 0 | 0 |
| Oct 25 | | Pit | S | 3 | 1 | 2 | 0.0 | 0.0 | 2 | 0 | 0 | 0 | 0 | 0 | 1 | 0 | 0 | 0 | 0 |
| Nov 1 | @ | Cin | S | 4 | 2 | 2 | 0.0 | 0.0 | 1 | 0 | 0 | 0 | 0 | 0 | 0 | 0 | 0 | 0 | 0 |
| Nov 8 | | Chi | S | 3 | 3 | 0 | 0.0 | 0.0 | 0 | 0 | 0 | 0 | 0 | 0 | 1 | 1 | 1 | 0 | 0 |
| Nov 12 | | Ind | S | 2 | 0 | 2 | 0.0 | 0.0 | 0 | 0 | 0 | 0 | 0 | 0 | 1 | 0 | 0 | 0 | 0 |
| Nov 22 | @ | Bal | S | 3 | 1 | 2 | 0.0 | 0.0 | 1 | 0 | 0 | 0 | 0 | 0 | 0 | 0 | 0 | 0 | 0 |
| Nov 29 | @ | Ind | S | 4 | 2 | 2 | 1.0 | 6.0 | 2 | 1 | 0 | 0 | 0 | 0 | 1 | 0 | 0 | 0 | 0 |
| Dec 6 | | Cle | S | 7 | 3 | 4 | 0.0 | 0.0 | 1 | 0 | 0 | 0 | 0 | 0 | 0 | 0 | 0 | 0 | 0 |
| Dec 13 | @ | Jax | S | 1 | 1 | 0 | 0.0 | 0.0 | 0 | 0 | 0 | 0 | 0 | 0 | 0 | 0 | 0 | 0 | 0 |
| 2020 Total | s | | 12 / 12 | 45 | 23 | 22 | 3.0 | 24.0 | 14 | 3 | 0 | 0 | 0 | 0 | 5 | 1 | 2 | 0 | 0 |

| | | | | | | | TUZA | R SKI | PPER | (OLB) |) | | | | | | | | |
|-----------|----|-----|---------|-----|-------|------|------|-------|---------|--------|--------|-------|-------|---------|----|-----|-------|-----|-----|
| | | | | TA | CKLES | | | | | | INT | ERCEP | TIONS | | | FUN | /BLES | | |
| Date | | Opp | GP / GS | Tot | Solo | Asst | Sk | Yds | QBP | TFL | No | Yds | Lg | TD | PD | FF | FR | Yds | SpT |
| Sept 14 | @ | Den | NOR | | | | | | | | | | | | | | | | |
| Sept 20 | | Jax | PS | | | | | | | | | | | | | | | | |
| Sept 27 | @ | Min | PS | | | | | | | | | | | | | | | | |
| Oct 13 | | Buf | PS | | | | | | | | | | | | | | | | |
| Oct 18 | | Hou | PS | | | | | Si | gned to | the Pr | actice | Squad | Sept. | 15, 202 | 0. | | | | |
| Oct 25 | | Pit | PS | | | | | | | | | | | | | | | | |
| Nov 1 | @ | Cin | PS | | | | | | | | | | | | | | | | |
| Nov 8 | | Chi | PS | | | | | | | | | | | | | | | | |
| Nov 12 | | Ind | PS | | | | | | | | | | | | | | | | |
| Nov 22 | @ | Bal | р | 0 | 0 | 0 | 0.0 | 0.0 | 0 | 0 | 0 | 0 | 0 | 0 | 0 | 0 | 0 | 0 | 0 |
| Nov 29 | @ | Ind | р | 0 | 0 | 0 | 0.0 | 0.0 | 0 | 0 | 0 | 0 | 0 | 0 | 0 | 0 | 0 | 0 | 0 |
| Dec 6 | | Cle | s S | 4 | 4 | 0 | 0.0 | 0.0 | 0 | 0 | 0 | 0 | 0 | 0 | 0 | 0 | 0 | 0 | 0 |
| Dec 13 | @ | Jax | S | 1 | 0 | 1 | 0.0 | 0.0 | 0 | 0 | 0 | 0 | 0 | 0 | 0 | 0 | 0 | 0 | 0 |
| 2020 Tota | la | | 1 / 2 | 5 | 1 | 1 | 0.0 | 0.0 | ٨ | ۸ | ^ | ۸ | Λ | ۸ | Λ | ^ | ۸ | Λ | ^ |

| | | | | | | | | T۱ | /E SM | ITH (C | В) | | | | | | | | | |
|-------------|---|-----|----|------|-----|-------|------|-----|-------|--------|---------|--------|----------|---------|-------|----|-----|-------|-----|-----|
| | | | | | TA | CKLES | | | | | | INT | ERCEP | TIONS | · | | FUN | /BLES | | |
| Date | | Opp | GP | / GS | Tot | Solo | Asst | Sk | Yds | QBP | TFL | No | Yds | Lg | TD | PD | FF | FR | Yds | SpT |
| Sept 14 | @ | Den | | р | 0 | 0 | 0 | 0.0 | 0.0 | 0 | 0 | 0 | 0 | 0 | 0 | 0 | 0 | 0 | 0 | 0 |
| Sept 20 | | Jax | | р | 2 | 1 | 1 | 0.0 | 0.0 | 0 | 0 | 0 | 0 | 0 | 0 | 0 | 0 | 0 | 0 | 0 |
| Sept 27 | @ | Min | | р | 0 | 0 | 0 | 0.0 | 0.0 | 0 | 0 | 0 | 0 | 0 | 0 | 0 | 0 | 0 | 0 | 0 |
| Oct 13 | | Buf | | р | 2 | 2 | 0 | 0.0 | 0.0 | 0 | 0 | 0 | 0 | 0 | 0 | 0 | 0 | 0 | 0 | 0 |
| Oct 18 | | Hou | | р | 1 | 1 | 0 | 0.0 | 0.0 | 0 | 0 | 0 | 0 | 0 | 0 | 0 | 0 | 0 | 0 | 0 |
| Oct 25 | | Pit | | S | 4 | 3 | 1 | 0.0 | 0.0 | 0 | 0 | 0 | 0 | 0 | 0 | 0 | 0 | 0 | 0 | 0 |
| Nov 1 | @ | Cin | 1 | IΑ | 0 | 0 | 0 | 0.0 | 0.0 | 0 | 0 | 0 | 0 | 0 | 0 | 0 | 0 | 0 | 0 | 0 |
| Nov 8 | | Chi | | IR | | | | | | | | | | | | | | | | |
| Nov 12 | | Ind | 1 | IR | | | | | | Placed | on Inju | red Re | eserve l | Nov. 7, | 2020. | | | | | |
| Nov 22 | @ | Bal | | IR | | | | | | | | | | | | | | | | |
| Nov 29 | @ | Ind | | р | 0 | 0 | 0 | 0.0 | 0.0 | 0 | 0 | 0 | 0 | 0 | 0 | 0 | 0 | 0 | 0 | 0 |
| Dec 6 | | Cle | | р | 0 | 0 | 0 | 0.0 | 0.0 | 0 | 0 | 0 | 0 | 0 | 0 | 0 | 0 | 0 | 0 | 1 |
| Dec 13 | @ | Jax | | S | 3 | 2 | 1 | 0.0 | 0.0 | 0 | 1 | 0 | 0 | 0 | 0 | 1 | 0 | 0 | 0 | 0 |
| 2020 Totals | s | | 9 | / 2 | 12 | 9 | 3 | 0.0 | 0.0 | 0 | 1 | 0 | 0 | 0 | 0 | 1 | 0 | 0 | 0 | 1 |

| | | | | | | | TE | AIR T | ART (E | DT) | | | | | | | | | |
|-------------|---|-----|---------|-----|-------|------|-----|-------|--------|--------|--------|--------|--------|---------|----|-----|--------------|-----|-----|
| | | | | TAG | CKLES | | | | | | INT | ERCEP | TIONS | | | FUN | IBLES | | |
| Date | | Opp | GP / GS | Tot | Solo | Asst | Sk | Yds | QBP | TFL | No | Yds | Lg | TD | PD | FF | FR | Yds | SpT |
| Sept 14 | @ | Den | PS | 0 | 0 | 0 | 0.0 | 0.0 | 0 | 0 | 0 | 0 | 0 | 0 | 0 | 0 | 0 | 0 | 0 |
| Sept 20 | | Jax | PS | 0 | 0 | 0 | 0.0 | 0.0 | 0 | 0 | 0 | 0 | 0 | 0 | 0 | 0 | 0 | 0 | 0 |
| Sept 27 | @ | Min | PS | 0 | 0 | 0 | 0.0 | 0.0 | 0 | 0 | 0 | 0 | 0 | 0 | 0 | 0 | 0 | 0 | 0 |
| Oct 13 | | Buf | PS | 0 | 0 | 0 | 0.0 | 0.0 | 0 | 0 | 0 | 0 | 0 | 0 | 0 | 0 | 0 | 0 | 0 |
| Oct 18 | | Hou | PS | 0 | 0 | 0 | 0.0 | 0.0 | 0 | 0 | 0 | 0 | 0 | 0 | 0 | 0 | 0 | 0 | 0 |
| Oct 25 | | Pit | PS | 0 | 0 | 0 | 0.0 | 0.0 | 0 | 0 | 0 | 0 | 0 | 0 | 0 | 0 | 0 | 0 | 0 |
| Nov 1 | @ | Cin | PS | | | | | ; | Signed | to the | Active | Roster | Nov. 7 | , 2020. | , | , | | | |
| Nov 8 | | Chi | р | 0 | 0 | 0 | 0 | 0 | 1 | 0 | 0 | 0 | 0 | 0 | 0 | 0 | 0 | 0 | 0 |
| Nov 12 | | Ind | р | 0 | 0 | 0 | 0.0 | 0.0 | 0 | 0 | 0 | 0 | 0 | 0 | 1 | 0 | 0 | 0 | 0 |
| Nov 22 | @ | Bal | р | 1 | 0 | 1 | 0.0 | 0.0 | 0 | 0 | 0 | 0 | 0 | 0 | 0 | 0 | 0 | 0 | 0 |
| Nov 29 | @ | Ind | р | 1 | 1 | 0 | 0.0 | 0.0 | 1 | 0 | 0 | 0 | 0 | 0 | 0 | 0 | 0 | 0 | 0 |
| Dec 6 | | Cle | p | 0 | 0 | 0 | 0.0 | 0.0 | 0 | 0 | 0 | 0 | 0 | 0 | 0 | 0 | 0 | 0 | 0 |
| Dec 13 | @ | Jax | SUS | 0 | 0 | 0 | 0.0 | 0.0 | 0 | 0 | 0 | 0 | 0 | 0 | 0 | 0 | 0 | 0 | 0 |
| 2020 Totals | s | | 5 / 0 | 2 | 1 | 1 | 0.0 | 0.0 | 2 | 0 | 0 | 0 | 0 | 0 | 1 | 0 | 0 | 0 | 0 |

| | KENNY VACCARO (S) | | | | | | | | | | | | | | | | | | |
|-------------|-------------------|-----|---------|---------|------|------|-----|---------------|-----|-----|---------|-----|----|----|----|----|----|-----|-----|
| | | | | TACKLES | | | | INTERCEPTIONS | | | FUMBLES | | | | | | | | |
| Date | | Орр | GP / GS | Tot | Solo | Asst | Sk | Yds | QBP | TFL | No | Yds | Lg | TD | PD | FF | FR | Yds | SpT |
| Sept 14 | @ | Den | S | 6 | 4 | 2 | 0.0 | 0.0 | 0 | 1 | 0 | 0 | 0 | 0 | 1 | 0 | 0 | 0 | 0 |
| Sept 20 | | Jax | S | 11 | 10 | 1 | 1.0 | 4.0 | 2 | 2 | 0 | 0 | 0 | 0 | 2 | 0 | 0 | 0 | 0 |
| Sept 27 | @ | Min | S | 5 | 4 | 1 | 0.0 | 0.0 | 0 | 0 | 0 | 0 | 0 | 0 | 0 | 0 | 0 | 0 | 0 |
| Oct 13 | | Buf | S | 4 | 4 | 0 | 0.0 | 0.0 | 0 | 1 | 0 | 0 | 0 | 0 | 0 | 0 | 0 | 0 | 0 |
| Oct 18 | | Hou | S | 8 | 5 | 3 | 0.0 | 0.0 | 1 | 0 | 0 | 0 | 0 | 0 | 1 | 0 | 0 | 0 | 0 |
| Oct 25 | | Pit | S | 4 | 4 | 0 | 0.0 | 0.0 | 0 | 0 | 0 | 0 | 0 | 0 | 0 | 0 | 0 | 0 | 0 |
| Nov 1 | @ | Cin | S | 4 | 3 | 1 | 0.0 | 0.0 | 1 | 0 | 0 | 0 | 0 | 0 | 0 | 0 | 0 | 0 | 0 |
| Nov 8 | | Chi | S | 6 | 3 | 3 | 0.0 | 0.0 | 0 | 0 | 0 | 0 | 0 | 0 | 0 | 0 | 0 | 0 | 0 |
| Nov 12 | | Ind | S | 8 | 5 | 3 | 0.0 | 0.0 | 0 | 0 | 0 | 0 | 0 | 0 | 0 | 0 | 0 | 0 | 0 |
| Nov 22 | @ | Bal | IA | 0 | 0 | 0 | 0.0 | 0.0 | 0 | 0 | 0 | 0 | 0 | 0 | 0 | 0 | 0 | 0 | 0 |
| Nov 29 | @ | Ind | S | 9 | 7 | 2 | 0.0 | 0.0 | 0 | 0 | 0 | 0 | 0 | 0 | 0 | 0 | 0 | 0 | 0 |
| Dec 6 | | Cle | S | 6 | 5 | 1 | 0.0 | 0.0 | 0 | 0 | 0 | 0 | 0 | 0 | 1 | 0 | 1 | 53 | 0 |
| Dec 13 | @ | Jax | IA | 0 | 0 | 0 | 0.0 | 0.0 | 0 | 0 | 0 | 0 | 0 | 0 | 0 | 0 | 0 | 0 | 0 |
| 2020 Totals | | | 11 / 11 | 71 | 54 | 17 | 1.0 | 4.0 | 4 | 4 | 0 | 0 | 0 | 0 | 5 | 0 | 1 | 53 | 0 |

2020 TENNESSEE TITANS GAME-BY-GAME FIELD GOALS AND SCORING BY QUARTER

| | | | | | | | TITA | INS | OPPONENTS | | | | | | |
|-------------|-------|-----|-----|-----|-----|----|-------|--|-----------|-----|-----|-----|----|-------|----------------------------|
| Date | Орр | 1ST | 2ND | 3RD | 4TH | ОТ | TOTAL | TITANS FIELD GOALS | 1ST | 2ND | 3RD | 4TH | от | TOTAL | OPPONENTS FG |
| Sept 14 | @ Den | 0 | 7 | 0 | 9 | 0 | 16 | S. Gostkowski 47WR, 44B, 42WL, (25) | 7 | 0 | 0 | 7 | 0 | 14 | |
| Sept 20 | Jax | 14 | 10 | 6 | 3 | 0 | 33 | S. Gostkowski (51), (49) | 6 | 3 | 7 | 13 | 0 | 30 | J. Lambo (35) |
| Sept 27 | @ Min | 6 | 3 | 16 | 6 | 0 | 31 | S. Gostkowski (39), (31), (30), (51), (54), (55) | 7 | 10 | 7 | 6 | 0 | 30 | D. Bailey (41), 49WR |
| Oct 13 | Buf | 7 | 14 | 7 | 14 | 0 | 42 | | 7 | 3 | 0 | 6 | 0 | 16 | T. Bass (43) |
| Oct 18 | Hou | 14 | 7 | 0 | 15 | 6 | 42 | S. Gostkowski 27B, 37WR | 0 | 10 | 13 | 13 | 0 | 36 | K. Fairbairn (38) |
| Oct 25 | Pit | 0 | 7 | 10 | 7 | 0 | 24 | S. Gostkowski (51), 45WR | 7 | 17 | 3 | 0 | 0 | 27 | C. Boswell (38), (30) |
| Nov 1 | @ Cin | 0 | 7 | 0 | 13 | 0 | 20 | S. Gostkowski 53RU | 3 | 14 | 0 | 14 | 0 | 31 | R. Bullock (33) |
| Nov 8 | Chi | 3 | 7 | 7 | 7 | 0 | 24 | S. Gostkowski (40) | 0 | 0 | 0 | 17 | 0 | 17 | C. Santos (22) |
| Nov 12 | Ind | 7 | 10 | 0 | 0 | 0 | 17 | S. Gostkowski (50), 44WR | 3 | 10 | 14 | 7 | 0 | 34 | R. Blankenship (24), (43) |
| Nov 22 | @ Bal | 7 | 3 | 3 | 11 | 6 | 30 | S. Gostkowski (40), (40), (22) | 3 | 11 | 7 | 3 | 0 | 24 | J. Tucker (30), (27), (29) |
| Nov 29 | @ Ind | 14 | 21 | 3 | 7 | 0 | 45 | S. Gostkowski (49) | 7 | 7 | 0 | 12 | 0 | 26 | |
| Dec 6 | Cle | 0 | 7 | 14 | 14 | 0 | 35 | | 10 | 18 | 3 | 0 | 0 | 41 | C. Parkey (27), (43) |
| Dec 13 | @ Jax | 7 | 10 | 14 | 0 | 0 | 31 | S. Gostkowski (53) | 0 | 3 | 7 | 0 | 0 | 10 | A. Rosas 53B, (53) |
| Dec 20 | Det | | | | | | | | | | | | | | |
| Dec 27 | @ GB | | | | | | | | | | | | | | |
| Jan 3 | @ Hou | | | | | | | | | | | | | | |
| 2020 Totals | | 79 | 113 | 80 | 106 | 12 | 390 | | 60 | 106 | 61 | 98 | 0 | 336 | |

2020 TENNESSEE TITANS GAME-BY-GAME SCORING

| Game 1: Ti | | | os, Sept. 14, 2020 | | |
|--|---|---|--|---|--|
| Team | | Time | | Titans | Broncos |
| Broncos | 1 | 0:26 | N.Fant 9 yd. pass from D.Lock (B.McManus kick) (10-63, 4:57) | 0 | 7 |
| Titans Titans | 2 4 | 9:21 | M.Pruitt 1 yd. pass from R.Tannehill (S.Gostkowski kick) (5-23, 2:23) J.Smith 1 yd. pass from R.Tannehill (kick failed, wl) (15-82, 7:02) | 7 13 | 7 7 |
| Broncos | 4 | 9:08 | M.Gordon 1 yd. run (B.McManus kick) (9-75, 4:41) | 13 | 14 |
| Titans | 4 | 0:17 | S.Gostkowski 25 yd. Field Goal (12-83, 2:48) | 16 | 14 |
| Game 2: Ja | aguars | @ Tita | ns, Sept. 20, 2020 | | |
| Team | | | Play Description (Drive Plays-Yards, Time) | Jaguars | Titans |
| Titans | 1 | | J.Smith 13 yd. pass from R.Tannehill (S.Gostkowski kick) (3-77, 1:38) | 0 | 7 |
| Titans Jaguars | 1 1 | 5:43 3:43 | C.Davis 9 yd. pass from R.Tannehill (S.Gostkowski kick) (5-30, 1:56) T.Eifert 19 yd. pass from G.Minshew (J.Lambo kick) (6-75, 2:00) | 0 7 | 14 14 |
| Titans | 2 | 1:47 | J.Smith 4 yd. pass from R.Tannehill (S.Gostkowski kick) (13-85, 5:50) | 7 | 21 |
| Jaguars | 2 | 0:12 | J.Lambo 35 yd. Field Goal (10-58, 1:35) | 10 | 21 |
| Titans | 2 | 0:00 | S.Gostkowski 51 yd. Field Goal (2-16, 0:12) | 10 | 24 |
| Jaguars | 3 | 7:04 | J.Robinson 17 yd. run (J.Lambo kick) (14-89, 7:56) | 17 | 24 |
| Titans | 3 | 2:04 | A.Humphries 18 yd. pass from R.Tannehill (kick failed, hlu) (9-75, 5:00) | 17 | 30 |
| Jaguars | 4 4 | 14:16 7:25 | K.Cole 2 yd. pass from G.Minshew (kick failed, hru) (7-75, 2:48) C.Thompson 14 yd. pass from G.Minshew (J.Lambo kick) (9-86, 5:02) | 23 30 | 30 30 |
| Jaguars Titans | 4 | 1:36 | S.Gostkowski 49 yd. Field Goal (8-29, 1:53) | 30 | 33 |
| | | | | 00 | 00 |
| Game 3: Ti | | - | ıs, Sept. 27, 2020 Play Description (Drive Plays-Yards, Time) | Titans | Vikings |
| Titans | 1 | | S.Gostkowski 39 yd. Field Goal (6-54, 3:16) | 3 | 0 |
| Titans | 1 | 6:01 | S.Gostkowski 31 yd. Field Goal (4-7, 0:52) | 6 | 0 |
| Vikings | 1 | 2:43 | D.Cook 39 yd. run (D.Bailey kick) (7-76, 3:18) | 6 | 7 |
| Vikings | 2 | 8:56 | A.Thielen 16 yd. pass from K.Cousins (D.Bailey kick) (10-88, 5:52) | 6 | 14 |
| Titans | 2 | 3:18 | S.Gostkowski 30 yd. Field Goal (12-63, 5:38) | 9 | 14 |
| Vikings Titans | 2 | 1:41 8:57 | D.Bailey 41 yd. Field Goal (7-52, 1:37) S.Gostkowski 51 yd. Field Goal (5-28, 1:18) | 9 12 | 17 17 |
| Vikings | 3 | 8:04 | J.Jefferson 71 yd. pass from K.Cousins (D.Bailey kick) (2-73, 0:53) | 12 | 24 |
| Titans | 3 | 3:53 | D.Henry 1 yd. run (S.Gostkowski kick) (8-75, 4:11) | 19 | 24 |
| Titans | 3 | 1:22 | | 25 | 24 |
| Vikings | 4 | 10:17 | K.Rudolph 3 yd. pass from K.Cousins (pass failed) (10-75, 6:05) | 25 | 30 |
| Titans | 4 | 6:31 | S.Gostkowski 54 yd. Field Goal (10-39, 3:46) | 28 | 30 |
| Titans | 4 | 1:44 | S.Gostkowski 55 yd. Field Goal (9-44, 1:58) | 31 | 30 |
| | | | Oct. 13, 2020 | | |
| Team | Qtr 1 | | Play Description (Drive Plays-Yards, Time) | Bills | Titans |
| Titans | | 12:45 | A.Brown 16 yd. pass from R.Tannehill (S.Gostkowski kick) (2-16, 0:44) | | 7 |
| Rille | | 6.02 | | 0 7 | |
| Bills Titans | 1 | 6:02 13:54 | | 7 | 7 |
| Bills Titans Bills | | 13:54 | I.McKenzie 3 yd. pass from J.Ailen (I.Bass kick) (15-76, 6:43) D.Henry 1 yd. run (S.Gostkowski kick) (7-30, 3:05) T.Bass 43 yd. Field Goal (10-50, 5:19) | | |
| Titans | 1 2 | 13:54 | D.Henry 1 yd. run (S.Gostkowski kick) (7-30, 3:05) | 7 7 | 7 14 |
| Titans Bills Titans Titans | 1 2 2 2 3 | 13:54 8:35 0:16 1:49 | D.Henry 1 yd. run (S.Gostkowski kick) (7-30, 3:05) T.Bass 43 yd. Field Goal (10-50, 5:19) R.Tannehill 10 yd. run (S.Gostkowski kick) (12-90, 2:39) J.Smith 4 yd. pass from R.Tannehill (S.Gostkowski kick) (3-12, 1:16) | 7 7 10 10 | 7 14 14 21 28 |
| Titans Bills Titans Titans Bills | 1 2 2 2 3 4 | 13:54 8:35 0:16 1:49 10:00 | D.Henry 1 yd. run (S.Gostkowski kick) (7-30, 3:05) T.Bass 43 yd. Field Goal (10-50, 5:19) R.Tannehill 10 yd. run (S.Gostkowski kick) (12-90, 2:39) J.Smith 4 yd. pass from R.Tannehill (S.Gostkowski kick) (3-12, 1:16) T.Yeldon 22 yd. pass from J.Allen (pass failed) (14-90, 6:49) | 7 7 10 10 10 16 | 7 14 14 21 28 28 |
| Titans Bills Titans Titans | 1 2 2 2 3 | 13:54 8:35 0:16 1:49 | D.Henry 1 yd. run (S.Gostkowski kick) (7-30, 3:05) T.Bass 43 yd. Field Goal (10-50, 5:19) R.Tannehill 10 yd. run (S.Gostkowski kick) (12-90, 2:39) J.Smith 4 yd. pass from R.Tannehill (S.Gostkowski kick) (3-12, 1:16) T.Yeldon 22 yd. pass from J.Allen (pass failed) (14-90, 6:49) D.Henry 9 yd. run (S.Gostkowski kick) (11-75, 6:03) | 7 7 10 10 | 7 14 14 21 28 |
| Titans Bills Titans Titans Bills Titans Titans | 1 2 2 2 3 4 4 | 13:54 8:35 0:16 1:49 10:00 3:57 1:59 | D.Henry 1 yd. run (S.Gostkowski kick) (7-30, 3:05) T.Bass 43 yd. Field Goal (10-50, 5:19) R.Tannehill 10 yd. run (S.Gostkowski kick) (12-90, 2:39) J.Smith 4 yd. pass from R.Tannehill (S.Gostkowski kick) (3-12, 1:16) T.Yeldon 22 yd. pass from J.Allen (pass failed) (14-90, 6:49) D.Henry 9 yd. run (S.Gostkowski kick) (11-75, 6:03) J.Smith 7 yd. pass from R.Tannehill (S.Gostkowski kick) (6-18, 1:50) | 7 7 10 10 10 16 16 | 7 14 14 21 28 28 35 |
| Titans Bills Titans Titans Bills Titans Titans Titans | 1 2 2 2 3 4 4 4 4 | 13:54 8:35 0:16 1:49 10:00 3:57 1:59 | D.Henry 1 yd. run (S.Gostkowski kick) (7-30, 3:05) T.Bass 43 yd. Field Goal (10-50, 5:19) R.Tannehill 10 yd. run (S.Gostkowski kick) (12-90, 2:39) J.Smith 4 yd. pass from R.Tannehill (S.Gostkowski kick) (3-12, 1:16) T.Yeldon 22 yd. pass from J.Allen (pass failed) (14-90, 6:49) D.Henry 9 yd. run (S.Gostkowski kick) (11-75, 6:03) J.Smith 7 yd. pass from R.Tannehill (S.Gostkowski kick) (6-18, 1:50) | 7 7 10 10 10 16 16 | 7 14 14 21 28 28 35 |
| Titans Bills Titans Titans Bills Titans Titans Titans Titans Titans Titans | 1 2 2 2 3 4 4 4 4 exans Qtr | 13:54 8:35 0:16 1:49 10:00 3:57 1:59 | D.Henry 1 yd. run (S.Gostkowski kick) (7-30, 3:05) T.Bass 43 yd. Field Goal (10-50, 5:19) R.Tannehill 10 yd. run (S.Gostkowski kick) (12-90, 2:39) J.Smith 4 yd. pass from R.Tannehill (S.Gostkowski kick) (3-12, 1:16) T.Yeldon 22 yd. pass from J.Allen (pass failed) (14-90, 6:49) D.Henry 9 yd. run (S.Gostkowski kick) (11-75, 6:03) J.Smith 7 yd. pass from R.Tannehill (S.Gostkowski kick) (6-18, 1:50) | 7 7 7 10 10 10 10 16 16 16 16 Texans | 7 14 14 21 28 28 35 42 |
| Titans Bills Titans Titans Bills Titans Bills Titans Titans Titans Titans Titans Titans | 1 2 2 2 3 4 4 4 4 Exams Qtr 1 1 | 13:54 8:35 0:16 1:49 10:00 3:57 1:59 | D.Henry 1 yd. run (S.Gostkowski kick) (7-30, 3:05) T.Bass 43 yd. Field Goal (10-50, 5:19) R.Tannehill 10 yd. run (S.Gostkowski kick) (12-90, 2:39) J.Smith 4 yd. pass from R.Tannehill (S.Gostkowski kick) (3-12, 1:16) T.Yeldon 22 yd. pass from J.Allen (pass failed) (14-90, 6:49) D.Henry 9 yd. run (S.Gostkowski kick) (11-75, 6:03) J.Smith 7 yd. pass from R.Tannehill (S.Gostkowski kick) (6-18, 1:50) Is, Oct. 18, 2020 Play Description (Drive Plays-Yards, Time) A.Firkser 7 yd. pass from R.Tannehill (S.Gostkowski kick) (9-80, 4:23) (6-82, 3:30) A.Brown 6 yd. pass from R.Tannehill (S.Gostkowski kick) (10-71, 5:14) | 7 7 7 10 10 10 10 16 16 16 16 Texans | 7 14 14 21 28 28 35 42 Titans 7 |
| Titans Bills Titans Titans Bills Titans Bills Titans Titans Titans Titans Titans Texans | 1 2 2 2 3 4 4 4 4 4 exans Qtr 1 1 2 | 13:54 8:35 0:16 1:49 10:00 3:57 1:59 @ Titan • Time 6:57 0:12 8:56 | D.Henry 1 yd. run (S.Gostkowski kick) (7-30, 3:05) T.Bass 43 yd. Field Goal (10-50, 5:19) R.Tannehill 10 yd. run (S.Gostkowski kick) (12-90, 2:39) J.Smith 4 yd. pass from R.Tannehill (S.Gostkowski kick) (3-12, 1:16) T.Yeldon 22 yd. pass from J.Allen (pass failed) (14-90, 6:49) D.Henry 9 yd. run (S.Gostkowski kick) (11-75, 6:03) J.Smith 7 yd. pass from R.Tannehill (S.Gostkowski kick) (6-18, 1:50) IS, Oct. 18, 2020 Play Description (Drive Plays-Yards, Time) A.Firkser 7 yd. pass from R.Tannehill (S.Gostkowski kick) (9-80, 4:23) (6-82, 3:30) A.Brown 6 yd. pass from R.Tannehill (S.Gostkowski kick) (10-71, 5:14) D.Fells 1 yd. pass from D.Watson (K.Fairbairn kick) (13-82, 6:16) | 7 7 7 10 10 10 10 16 16 16 16 Texans 0 0 7 | 7 14 14 21 28 28 35 42 Titans 7 14 14 |
| Titans Bills Titans Titans Bills Titans Titans Titans Titans Titans Titans Titans Titans Titans Titans Titans Titans Titans | 1 2 2 2 3 4 4 4 4 4 exans Qtr 1 1 2 2 2 | 13:54 8:35 0:16 1:49 10:00 3:57 1:59 @ Titan | D.Henry 1 yd. run (S.Gostkowski kick) (7-30, 3:05) T.Bass 43 yd. Field Goal (10-50, 5:19) R.Tannehill 10 yd. run (S.Gostkowski kick) (12-90, 2:39) J.Smith 4 yd. pass from R.Tannehill (S.Gostkowski kick) (3-12, 1:16) T.Yeldon 22 yd. pass from J.Allen (pass failed) (14-90, 6:49) D.Henry 9 yd. run (S.Gostkowski kick) (11-75, 6:03) J.Smith 7 yd. pass from R.Tannehill (S.Gostkowski kick) (6-18, 1:50) is, Oct. 18, 2020 Play Description (Drive Plays-Yards, Time) A.Firkser 7 yd. pass from R.Tannehill (S.Gostkowski kick) (9-80, 4:23) (6-82, 3:30) A.Brown 6 yd. pass from R.Tannehill (S.Gostkowski kick) (10-71, 5:14) D.Fells 1 yd. pass from D.Watson (K.Fairbairn kick) (13-82, 6:16) A.Humphries 22 yd. pass from R.Tannehill (S.Gostkowski kick) (11-85, 5:22) | 7 7 7 10 10 10 16 16 16 16 Texans 0 0 7 7 7 | 7 14 14 21 28 28 35 42 Titans 7 14 14 |
| Titans Bills Titans Titans Bills Titans Titans Titans Titans Titans Titans Titans Titans Titans Texans Titans Texans | 1 2 2 2 3 4 4 4 4 exans Qtr 1 1 2 2 2 2 | 13:54 8:35 0:16 1:49 10:00 3:57 1:59 @ Titan Time 6:57 0:12 8:56 3:34 0:00 | D.Henry 1 yd. run (S.Gostkowski kick) (7-30, 3:05) T.Bass 43 yd. Field Goal (10-50, 5:19) R.Tannehill 10 yd. run (S.Gostkowski kick) (12-90, 2:39) J.Smith 4 yd. pass from R.Tannehill (S.Gostkowski kick) (3-12, 1:16) T.Yeldon 22 yd. pass from J.Allen (pass failed) (14-90, 6:49) D.Henry 9 yd. run (S.Gostkowski kick) (11-75, 6:03) J.Smith 7 yd. pass from R.Tannehill (S.Gostkowski kick) (6-18, 1:50) IS, Oct. 18, 2020 Play Description (Drive Plays-Yards, Time) A.Firkser 7 yd. pass from R.Tannehill (S.Gostkowski kick) (9-80, 4:23) (6-82, 3:30) A.Brown 6 yd. pass from R.Tannehill (S.Gostkowski kick) (10-71, 5:14) D.Fells 1 yd. pass from D.Watson (K.Fairbairn kick) (13-82, 6:16) A.Humphries 22 yd. pass from R.Tannehill (S.Gostkowski kick) (11-85, 5:22) K.Fairbairn 38 yd. Field Goal (11-55, 3:34) | 7 7 7 10 10 10 16 16 16 16 16 17 Texans 0 0 7 7 7 10 | 7 14 14 21 28 28 35 42 Titans 7 14 14 21 |
| Titans Bills Titans Titans Bills Titans Titans Titans Titans Titans Titans Titans Titans Titans Titans Titans Titans Titans | 1 2 2 2 3 4 4 4 4 4 exans Qtr 1 1 2 2 2 | 13:54 8:35 0:16 1:49 10:00 3:57 1:59 @ Titan | D.Henry 1 yd. run (S.Gostkowski kick) (7-30, 3:05) T.Bass 43 yd. Field Goal (10-50, 5:19) R.Tannehill 10 yd. run (S.Gostkowski kick) (12-90, 2:39) J.Smith 4 yd. pass from R.Tannehill (S.Gostkowski kick) (3-12, 1:16) T.Yeldon 22 yd. pass from J.Allen (pass failed) (14-90, 6:49) D.Henry 9 yd. run (S.Gostkowski kick) (11-75, 6:03) J.Smith 7 yd. pass from R.Tannehill (S.Gostkowski kick) (6-18, 1:50) is, Oct. 18, 2020 Play Description (Drive Plays-Yards, Time) A.Firkser 7 yd. pass from R.Tannehill (S.Gostkowski kick) (9-80, 4:23) (6-82, 3:30) A.Brown 6 yd. pass from R.Tannehill (S.Gostkowski kick) (10-71, 5:14) D.Fells 1 yd. pass from D.Watson (K.Fairbairn kick) (13-82, 6:16) A.Humphries 22 yd. pass from R.Tannehill (S.Gostkowski kick) (11-85, 5:22) | 7 7 7 10 10 10 16 16 16 16 Texans 0 0 7 7 7 | 7 14 14 21 28 28 35 42 Titans 7 14 14 |
| Titans Bills Titans Titans Bills Titans Titans Titans Titans Titans Titans Titans Titans Titans Titans Titans Texans Texans Texans Texans | 1 2 2 2 3 4 4 4 4 exans Qtr 1 1 2 2 2 3 | 13:54 8:35 0:16 1:49 10:00 3:57 1:59 @ Titan 6:57 0:12 8:56 3:34 0:00 6:15 | D.Henry 1 yd. run (S.Gostkowski kick) (7-30, 3:05) T.Bass 43 yd. Field Goal (10-50, 5:19) R.Tannehill 10 yd. run (S.Gostkowski kick) (12-90, 2:39) J.Smith 4 yd. pass from R.Tannehill (S.Gostkowski kick) (3-12, 1:16) T.Yeldon 22 yd. pass from J.Allen (pass failed) (14-90, 6:49) D.Henry 9 yd. run (S.Gostkowski kick) (11-75, 6:03) J.Smith 7 yd. pass from R.Tannehill (S.Gostkowski kick) (6-18, 1:50) Is, Oct. 18, 2020 Play Description (Drive Plays-Yards, Time) A.Firkser 7 yd. pass from R.Tannehill (S.Gostkowski kick) (9-80, 4:23) (6-82, 3:30) (6-82, 3:30) A.Brown 6 yd. pass from R.Tannehill (S.Gostkowski kick) (10-71, 5:14) D.Fells 1 yd. pass from R.Tannehill (S.Gostkowski kick) (13-82, 6:16) A.Humphries 22 yd. pass from R.Tannehill (S.Gostkowski kick) (11-85, 5:22) K.Fairbairn 38 yd. Field Goal (11-55, 3:34) Da.Johnson 1 yd. run (K.Fairbairn kick) (5-79, 2:32) | 7 7 7 10 10 10 10 16 16 16 16 16 Texans 0 0 7 7 10 17 | 7 14 14 21 28 28 35 42 Titans 7 14 14 21 21 21 |
| Titans Bills Titans Bills Titans Bills Titans Titans Game 5: To Team Titans Titans Titans Texans | 1 2 2 3 4 4 4 4 exans Qtr 1 1 2 2 2 3 3 4 4 4 | 13:54 8:35 0:16 1:49 10:00 3:57 1:59 @ Titan 6:57 0:12 8:56 3:34 0:00 6:15 4:35 9:23 8:37 | D.Henry 1 yd. run (S.Gostkowski kick) (7-30, 3:05) T.Bass 43 yd. Field Goal (10-50, 5:19) R.Tannehill 10 yd. run (S.Gostkowski kick) (12-90, 2:39) J.Smith 4 yd. pass from R.Tannehill (S.Gostkowski kick) (3-12, 1:16) T.Yeldon 22 yd. pass from J.Allen (pass failed) (14-90, 6:49) D.Henry 9 yd. run (S.Gostkowski kick) (11-75, 6:03) J.Smith 7 yd. pass from R.Tannehill (S.Gostkowski kick) (6-18, 1:50) is, Oct. 18, 2020 Play Description (Drive Plays-Yards, Time) A.Firkser 7 yd. pass from R.Tannehill (S.Gostkowski kick) (9-80, 4:23) (6-82, 3:30) (6-82, 3:30) A.Brown 6 yd. pass from R.Tannehill (S.Gostkowski kick) (10-71, 5:14) D.Fells 1 yd. pass from D.Watson (K.Fairbairn kick) (13-82, 6:16) A.Humphries 22 yd. pass from R.Tannehill (S.Gostkowski kick) (11-85, 5:22) K.Fairbairn 38 yd. Field Goal (11-55, 3:34) Da.Johnson 1 yd. run (K.Fairbairn kick) (5-79, 2:32) R.Cobb 4 yd. pass from D.Watson (kick failed, wl) (3-4, 1:22) D.Henry 94 yd. run (R.Tannehill-N.Westbrook pass) (1-94, 0:14) W.Fuller 53 yd. pass from D.Watson (K.Fairbairn kick) (2-75, 0:46) | 7 7 7 10 10 16 16 16 16 16 Texans Texans 0 0 7 7 7 10 17 23 23 30 30 | 7 14 14 21 28 28 35 42 Titans 7 14 21 21 21 21 21 29 29 |
| Titans Bills Titans Titans Bills Titans Bills Titans Titans Titans Titans Titans Titans Titans Titans Titans Titans Titans Texans Titans Texans | 1 2 2 2 3 4 4 4 4 4 4 4 4 4 | 13:54 8:35 0:16 1:49 10:000 3:57 1:59 © Titan 6:57 0:12 8:56 3:34 0:00 6:15 4:35 9:23 8:37 1:50 | D.Henry 1 yd. run (S.Gostkowski kick) (7-30, 3:05) T.Bass 43 yd. Field Goal (10-50, 5:19) R.Tannehill 10 yd. run (S.Gostkowski kick) (12-90, 2:39) J.Smith 4 yd. pass from R.Tannehill (S.Gostkowski kick) (3-12, 1:16) T.Yeldon 22 yd. pass from J.Allen (pass failed) (14-90, 6:49) D.Henry 9 yd. run (S.Gostkowski kick) (11-75, 6:03) J.Smith 7 yd. pass from R.Tannehill (S.Gostkowski kick) (6-18, 1:50) IS, Oct. 18, 2020 Play Description (Drive Plays-Yards, Time) A.Firkser 7 yd. pass from R.Tannehill (S.Gostkowski kick) (9-80, 4:23) (6-82, 3:30) (6-82, 3:30) A.Brown 6 yd. pass from R.Tannehill (S.Gostkowski kick) (10-71, 5:14) D.Fells 1 yd. pass from D.Watson (K.Fairbaim kick) (13-82, 6:16) A.Humphries 22 yd. pass from R.Tannehill (S.Gostkowski kick) (11-85, 5:22) K.Fairbaim 38 yd. Field Goal (11-55, 3:34) Da.Johnson 1 yd. run (K.Fairbaim kick) (5-79, 2:32) R.Cobb 4 yd. pass from D.Watson (kick failed, wl) (3-4, 1:22) D.Henry 94 yd. run (R.Tannehill-N.Westbrook pass) (1-94, 0:14) W.Fuller 53 yd. pass from D.Watson (K.Fairbaim kick) (2-75, 0:46) B.Cooks 1 yd. pass from D.Watson (Ross failed) (15-69, 6:40) | 7 7 7 10 10 10 10 16 16 16 16 16 17 7 7 7 7 7 7 7 7 7 10 17 23 23 30 36 | 7 14 14 21 28 28 35 42 Titans 7 14 14 21 21 21 21 29 29 29 |
| Titans Bills Titans Bills Titans Bills Titans Game 5: To Team Titans Titans Texans Titans Texans Titans Texans Titans Texans Titans Texans Titans Texans Titans | 1 2 2 2 3 3 4 4 4 4 4 4 4 4 4 4 4 | 13:54 8:35 0:16 1:49 10:00 3:57 1:59 @ Titan • Time 6:57 0:12 8:56 0:00 6:15 4:35 9:23 8:37 1:50 0:04 | D.Henry 1 yd. run (S.Gostkowski kick) (7-30, 3:05) T.Bass 43 yd. Field Goal (10-50, 5:19) R.Tannehill 10 yd. run (S.Gostkowski kick) (12-90, 2:39) J.Smith 4 yd. pass from R.Tannehill (S.Gostkowski kick) (3-12, 1:16) T.Yeldon 22 yd. pass from J.Allen (pass failed) (14-90, 6:49) D.Henry 9 yd. run (S.Gostkowski kick) (11-75, 6:03) J.Smith 7 yd. pass from R.Tannehill (S.Gostkowski kick) (6-18, 1:50) IS, Oct. 18, 2020 Play Description (Drive Plays-Yards, Time) A.Firkser 7 yd. pass from R.Tannehill (S.Gostkowski kick) (9-80, 4:23) (6-82, 3:30) (6-82, 3:30) A.Brown 6 yd. pass from R.Tannehill (S.Gostkowski kick) (10-71, 5:14) D.Fells 1 yd. pass from D.Watson (K.Fairbairn kick) (13-82, 6:16) A.Humphries 22 yd. pass from R.Tannehill (S.Gostkowski kick) (11-85, 5:22) K.Fairbairn 38 yd. Field Goal (11-55, 3:34) Da.Johnson 1 yd. run (K.Fairbairn kick) (5-79, 2:32) R.Cobb 4 yd. pass from D.Watson (kick failed, wl) (3-4, 1:22) D.Henry 94 yd. run (R.Tannehill-N.Westbrook pass) (1-94, 0:14) W.Fuller 53 yd. pass from D.Watson (K.Fairbairn kick) (2-75, 0:46) B.Cooks 1 yd. pass from D.Watson (pass failed) (15-69, 6:40) A.Brown 7 yd. pass from R.Tannehill (S.Gostkowski kick) (9-76, 1:46) | 7 7 7 10 10 10 16 16 16 16 16 17 7 7 7 10 17 7 7 10 17 23 23 30 36 36 36 36 | 7 14 14 21 28 28 35 42 Titans 7 14 14 21 21 21 21 29 29 36 |
| Titans Bills Titans Bills Titans Bills Titans Bills Titans Titans Titans Titans Titans Titans Titans Texans Texans Texans Texans Texans Texans Texans Titans Texans Titans | 1 2 2 2 3 4 4 4 4 4 4 4 4 4 4 5 5 | 13:54 8:35 0:16 1:49 10:00 3:57 1:59 @ Titan Time 6:57 0:12 8:56 3:34 0:00 6:15 4:35 9:23 8:37 1:50 0:04 6:30 | D.Henry 1 yd. run (S.Gostkowski kick) (7-30, 3:05) T.Bass 43 yd. Field Goal (10-50, 5:19) R.Tannehill 10 yd. run (S.Gostkowski kick) (12-90, 2:39) J.Smith 4 yd. pass from R.Tannehill (S.Gostkowski kick) (3-12, 1:16) T.Yeldon 22 yd. pass from J.Allen (pass failed) (14-90, 6:49) D.Henry 9 yd. run (S.Gostkowski kick) (11-75, 6:03) J.Smith 7 yd. pass from R.Tannehill (S.Gostkowski kick) (6-18, 1:50) is, Oct. 18, 2020 Play Description (Drive Plays-Yards, Time) A.Firkser 7 yd. pass from R.Tannehill (S.Gostkowski kick) (9-80, 4:23) (6-82, 3:30) (6-82, 3:30) A.Brown 6 yd. pass from R.Tannehill (S.Gostkowski kick) (10-71, 5:14) D.Fells 1 yd. pass from D.Watson (K.Fairbairn kick) (13-82, 6:16) A.Humphries 22 yd. pass from R.Tannehill (S.Gostkowski kick) (11-85, 5:22) K.Fairbairn 38 yd. Field Goal (11-55, 3:34) Da.Johnson 1 yd. run (K.Fairbairn kick) (5-79, 2:32) R.Cobb 4 yd. pass from D.Watson (kick failed, wl) (3-4, 1:22) D.Henry 94 yd. run (R.Tannehill-N.Westbrook pass) (1-94, 0:14) W.Fuller 53 yd. pass from D.Watson (k.Fairbairn kick) (2-75, 0:46) B.Cooks 1 yd. pass from D.Watson (pass failed) (15-69, 6:40) A.Brown 7 yd. pass from R.Tannehill (S.Gostkowski kick) (9-76, 1:46) D.Henry 5 yd. run | 7 7 7 10 10 10 10 16 16 16 16 16 17 7 7 7 7 7 7 7 7 7 10 17 23 23 30 36 | 7 14 14 21 28 28 35 42 Titans 7 14 14 21 21 21 21 29 29 29 |
| Titans Bills Titans Bills Titans Bills Titans Bills Titans Titans Titans Titans Titans Titans Titans Texans Texans Texans Texans Texans Texans Texans Titans Texans Titans | 1 2 2 3 4 4 4 4 4 4 4 4 4 4 5 5 teelers | 13:54 8:35 0:16 1:49 10:00 3:57 1:59 @ Titan Time 6:57 0:12 8:56 3:34 0:00 6:15 4:35 9:23 8:37 1:50 0:04 6:30 s @ Titan | D.Henry 1 yd. run (S.Gostkowski kick) (7-30, 3:05) T.Bass 43 yd. Field Goal (10-50, 5:19) R.Tannehill 10 yd. run (S.Gostkowski kick) (12-90, 2:39) J.Smith 4 yd. pass from R.Tannehill (S.Gostkowski kick) (3-12, 1:16) T.Yeldon 22 yd. pass from J.Allen (pass failed) (14-90, 6:49) D.Henry 9 yd. run (S.Gostkowski kick) (11-75, 6:03) J.Smith 7 yd. pass from R.Tannehill (S.Gostkowski kick) (6-18, 1:50) IS, Oct. 18, 2020 Play Description (Drive Plays-Yards, Time) A.Firkser 7 yd. pass from R.Tannehill (S.Gostkowski kick) (9-80, 4:23) (6-82, 3:30) (6-82, 3:30) A.Brown 6 yd. pass from R.Tannehill (S.Gostkowski kick) (10-71, 5:14) D.Fells 1 yd. pass from D.Watson (K.Fairbairn kick) (13-82, 6:16) A.Humphries 22 yd. pass from R.Tannehill (S.Gostkowski kick) (11-85, 5:22) K.Fairbairn 38 yd. Field Goal (11-55, 3:34) Da.Johnson 1 yd. run (K.Fairbairn kick) (5-79, 2:32) R.Cobb 4 yd. pass from D.Watson (kick failed, wl) (3-4, 1:22) D.Henry 94 yd. run (R.Tannehill-N.Westbrook pass) (1-94, 0:14) W.Fuller 53 yd. pass from D.Watson (K.Fairbairn kick) (2-75, 0:46) B.Cooks 1 yd. pass from D.Watson (pass failed) (15-69, 6:40) A.Brown 7 yd. pass from R.Tannehill (S.Gostkowski kick) (9-76, 1:46) D.Henry 5 yd. run | 7 7 7 10 10 10 10 16 16 16 16 16 17 7 7 7 7 7 7 7 7 7 7 7 | 7 14 14 21 28 28 35 42 Titans 7 14 14 21 21 21 21 21 29 29 29 36 42 |
| Titans Bills Titans Titans Bills Titans Bills Titans Titans Game 5: To Team Titans Titans Texans Texans Texans Texans Texans Texans Texans Texans Titans Texans Titans Texans Titans Texans Titans Texans Titans | 1 2 2 3 4 4 4 4 4 4 4 4 4 4 5 5 teelers | 13:54 8:35 0:16 1:49 10:00 3:57 1:59 @ Titan Time 6:57 0:12 8:56 3:34 0:00 6:15 4:35 9:23 8:37 1:50 0:04 6:30 | D.Henry 1 yd. run (S.Gostkowski kick) (7-30, 3:05) T.Bass 43 yd. Field Goal (10-50, 5:19) R.Tannehill 10 yd. run (S.Gostkowski kick) (12-90, 2:39) J.Smith 4 yd. pass from R.Tannehill (S.Gostkowski kick) (3-12, 1:16) T.Yeldon 22 yd. pass from J.Allen (pass failed) (14-90, 6:49) D.Henry 9 yd. run (S.Gostkowski kick) (11-75, 6:03) J.Smith 7 yd. pass from R.Tannehill (S.Gostkowski kick) (6-18, 1:50) is, Oct. 18, 2020 Play Description (Drive Plays-Yards, Time) A.Firkser 7 yd. pass from R.Tannehill (S.Gostkowski kick) (9-80, 4:23) (6-82, 3:30) (6-82, 3:30) A.Brown 6 yd. pass from R.Tannehill (S.Gostkowski kick) (10-71, 5:14) D.Fells 1 yd. pass from D.Watson (K.Fairbairn kick) (13-82, 6:16) A.Humphries 22 yd. pass from R.Tannehill (S.Gostkowski kick) (11-85, 5:22) K.Fairbairn 38 yd. Field Goal (11-55, 3:34) Da.Johnson 1 yd. run (K.Fairbairn kick) (5-79, 2:32) R.Cobb 4 yd. pass from D.Watson (kick failed, wl) (3-4, 1:22) D.Henry 94 yd. run (R.Tannehill-N.Westbrook pass) (1-94, 0:14) W.Fuller 53 yd. pass from D.Watson (K.Fairbairn kick) (2-75, 0:46) B.Cooks 1 yd. pass from D.Watson (pass failed) (15-69, 6:40) A.Brown 7 yd. pass from R.Tannehill (S.Gostkowski kick) (9-76, 1:46) D.Henry 5 yd. run ns, Oct. 25, 2020 | 7 7 7 10 10 10 16 16 16 16 16 17 7 7 7 10 17 7 7 10 17 23 23 30 36 36 36 36 | 7 14 14 21 28 28 35 42 Titans 7 14 14 21 21 21 21 29 29 36 |
| Titans Bills Titans Titans Bills Titans Bills Titans Game 5: To Team Titans Titans Titans Texans | 1 2 2 2 3 3 4 4 4 4 4 4 4 4 4 4 4 5 5 teelers Qtr 1 2 2 | 13:54 8:35 0:16 1:49 10:00 3:57 1:59 @ Titan Time 6:57 0:12 8:56 3:34 0:00 6:15 4:35 9:23 8:37 1:50 0:04 6:30 @ Titan Time 5:42 12:16 | D.Henry 1 yd. run (S.Gostkowski kick) (7-30, 3:05) T.Bass 43 yd. Field Goal (10-50, 5:19) R.Tannehill 10 yd. run (S.Gostkowski kick) (12-90, 2:39) J.Smith 4 yd. pass from R.Tannehill (S.Gostkowski kick) (3-12, 1:16) T.Yeldon 22 yd. pass from J.Allen (pass failed) (14-90, 6:49) D.Henry 9 yd. run (S.Gostkowski kick) (11-75, 6:03) J.Smith 7 yd. pass from R.Tannehill (S.Gostkowski kick) (6-18, 1:50) is, Oct. 18, 2020 Play Description (Drive Plays-Yards, Time) A.Firkser 7 yd. pass from R.Tannehill (S.Gostkowski kick) (9-80, 4:23) (6-82, 3:30) (6-82, 3:30) A.Brown 6 yd. pass from R.Tannehill (S.Gostkowski kick) (10-71, 5:14) D.Fells 1 yd. pass from D.Watson (K.Fairbairn kick) (13-82, 6:16) A.Humphries 22 yd. pass from R.Tannehill (S.Gostkowski kick) (11-85, 5:22) K.Fairbairn 38 yd. Field Goal (11-55, 3:34) Da.Johnson 1 yd. run (K.Fairbairn kick) (5-79, 2:32) R.Cobb 4 yd. pass from D.Watson (kick failed, wl) (3-4, 1:22) D.Henry 94 yd. run (R.Tannehill-N.Westbrook pass) (1-94, 0:14) W.Fuller 53 yd. pass from D.Watson (k.Fairbairn kick) (2-75, 0:46) B.Cooks 1 yd. pass from D.Watson (pass failed) (15-69, 6:40) A.Brown 7 yd. pass from R.Tannehill (S.Gostkowski kick) (9-76, 1:46) D.Henry 5 yd. run ns, Oct. 25, 2020 Play Description (Drive Plays-Yards, Time) D.Johnson 11 yd. pass from B.Roethlisberger (C.Boswell kick) (16-75, 9:18) B.Snell 1 yd. run (C.Boswell kick) (13-61, 7:05) | 7 7 7 10 10 16 16 16 16 16 17 7 7 10 17 7 7 10 17 23 23 30 36 36 36 36 36 36 36 36 36 36 36 36 36 | 7 14 14 21 28 28 35 42 Titans 7 14 14 21 21 21 21 29 29 36 42 Titans 0 0 |
| Titans Bills Titans Titans Bills Titans Bills Titans Game 5: To Team Titans Titans Texans Titans Texans Titans Titans | 1 2 2 2 3 3 4 4 4 4 4 5 teelers Qtr 1 2 2 2 2 3 3 3 4 4 4 4 5 5 teelers Qtr 2 2 2 3 3 3 4 4 4 4 5 5 teelers Qtr 2 2 2 2 2 2 2 3 3 3 4 4 4 4 5 5 teelers Qtr 2 2 2 2 2 2 2 2 2 2 2 2 2 2 2 2 2 2 2 | 13:54 8:35 0:16 1:49 10:00 3:57 1:59 @ Titan 6:57 0:12 8:56 3:34 0:00 6:15 4:35 9:23 8:37 1:50 0:04 6:30 @ Titan 5:42 12:16 5:26 | D.Henry 1 yd. run (S.Gostkowski kick) (7-30, 3:05) T.Bass 43 yd. Field Goal (10-50, 5:19) R.Tannehill 10 yd. run (S.Gostkowski kick) (12-90, 2:39) J.Smith 4 yd. pass from R.Tannehill (S.Gostkowski kick) (3-12, 1:16) T.Yeldon 22 yd. pass from J.Allen (pass failed) (14-90, 6:49) D.Henry 9 yd. run (S.Gostkowski kick) (11-75, 6:03) J.Smith 7 yd. pass from R.Tannehill (S.Gostkowski kick) (6-18, 1:50) IS, Oct. 18, 2020 Play Description (Drive Plays-Yards, Time) A.Firkser 7 yd. pass from R.Tannehill (S.Gostkowski kick) (9-80, 4:23) (6-82, 3:30) (6-82, 3:30) A.Brown 6 yd. pass from R.Tannehill (S.Gostkowski kick) (10-71, 5:14) D.Fells 1 yd. pass from D.Watson (K.Fairbairn kick) (13-82, 6:16) A.Humphries 22 yd. pass from R.Tannehill (S.Gostkowski kick) (11-85, 5:22) K.Fairbairn 38 yd. Field Goal (11-55, 3:34) Da.Johnson 1 yd. run (K.Fairbairn kick) (5-79, 2:32) R.Cobb 4 yd. pass from D.Watson (kick failed, wl) (3-4, 1:22) D.Henry 94 yd. run (R.Tannehill-N.Westbrook pass) (1-94, 0:14) W.Fuller 53 yd. pass from D.Watson (K.Fairbairn kick) (2-75, 0:46) B.Cooks 1 yd. pass from D.Watson (pass failed) (15-69, 6:40) A.Brown 7 yd. pass from R.Tannehill (S.Gostkowski kick) (9-76, 1:46) D.Henry 5 yd. run ns, Oct. 25, 2020 Play Description (Drive Plays-Yards, Time) D.Johnson 11 yd. pass from B.Roethlisberger (C.Boswell kick) (16-75, 9:18) B.Snell 1 yd. run (C.Boswell kick) (13-61, 7:05) C.Davis 4 yd. pass from R.Tannehill (S.Gostkowski kick) (12-75, 6:50) | 7 7 7 10 10 10 10 16 16 16 16 7 Texans 0 0 7 7 10 17 23 23 30 36 36 36 36 36 36 36 37 11 11 11 11 11 | 7 14 14 21 28 28 35 42 Titans 7 14 14 21 21 21 21 21 29 29 29 36 42 Titans 0 0 7 |
| Titans Bills Titans Bills Titans Bills Titans Bills Titans Game 5: To Team Titans Titans Texans 1 2 2 2 3 4 4 4 4 4 4 5 5 teelers Qtr 1 2 2 2 2 2 2 2 2 2 | 13:54 8:35 0:16 1:49 10:00 3:57 1:59 @ Titan - Time 6:57 0:12 8:56 3:34 0:00 6:15 4:35 9:23 8:37 1:50 0:04 6:30 G Titan - Time 5:42 12:16 5:26 2:50 | D.Henry 1 yd. run (S.Gostkowski kick) (7-30, 3:05) T.Bass 43 yd. Field Goal (10-50, 5:19) R.Tannehill 10 yd. run (S.Gostkowski kick) (12-90, 2:39) J.Smith 4 yd. pass from R.Tannehill (S.Gostkowski kick) (3-12, 1:16) T.Yeldon 22 yd. pass from J.Allen (pass failed) (14-90, 6:49) D.Henry 9 yd. run (S.Gostkowski kick) (11-75, 6:03) J.Smith 7 yd. pass from R.Tannehill (S.Gostkowski kick) (6-18, 1:50) IS, Oct. 18, 2020 Play Description (Drive Plays-Yards, Time) A.Firkser 7 yd. pass from R.Tannehill (S.Gostkowski kick) (9-80, 4:23) (6-82, 3:30) (6-82, 3:30) A.Brown 6 yd. pass from R.Tannehill (S.Gostkowski kick) (10-71, 5:14) D.Fells 1 yd. pass from D.Watson (K.Fairbairn kick) (13-82, 6:16) A.Humphries 22 yd. pass from R.Tannehill (S.Gostkowski kick) (11-85, 5:22) K.Fairbairn 38 yd. Field Goal (11-55, 3:34) Da.Johnson 1 yd. run (K.Fairbairn kick) (5-79, 2:32) R.Cobb 4 yd. pass from D.Watson (kick failed, wl) (3-4, 1:22) D.Henry 94 yd. run (R.Tannehill-N.Westbrook pass) (1-94, 0:14) W.Fuller 53 yd. pass from D.Watson (K.Fairbairn kick) (2-75, 0:46) B.Cooks 1 yd. pass from D.Watson (pass failed) (15-69, 6:40) A.Brown 7 yd. pass from R.Tannehill (S.Gostkowski kick) (9-76, 1:46) D.Henry 5 yd. run ns, Oct. 25, 2020 Play Description (Drive Plays-Yards, Time) D.Johnson 11 yd. pass from B.Roethiisberger (C.Boswell kick) (12-75, 6:50) C.Davis 4 yd. pass from R.Tannehill (S.Gostkowski kick) (12-75, 6:50) C.Boswell 38 yd. Field Goal (7-55, 2:36) | 7 7 7 10 10 16 16 16 16 16 16 17 7 7 7 7 10 17 7 7 10 17 23 23 23 30 36 36 36 36 36 36 36 36 36 36 36 36 36 | 7 14 14 21 28 28 35 42 Titans 7 14 14 21 21 21 21 29 29 36 42 Titans 0 0 7 7 |
| Titans Bills Titans Bills Titans Bills Titans Bills Titans Bills Titans Titans Texans Titans Texans Titans Texans Texans Titans Texans Titans Titans Titans Titans Titans Titans Titans Steelers Steelers Steelers Steelers Steelers | 1 2 2 2 3 3 4 4 4 4 4 4 5 5 teelers Qtr 1 2 2 2 2 2 2 2 | 13:54 8:35 0:16 1:49 10:00 3:57 1:59 @ Titan 6:57 0:12 8:56 3:34 0:00 6:15 4:35 9:23 8:37 1:50 0:04 6:30 6:30 6:4:35 9:23 8:37 1:50 0:04 6:30 6:30 | D.Henry 1 yd. run (S.Gostkowski kick) (7-30, 3:05) T.Bass 43 yd. Field Goal (10-50, 5:19) R.Tannehill 10 yd. run (S.Gostkowski kick) (12-90, 2:39) J.Smith 4 yd. pass from R.Tannehill (S.Gostkowski kick) (3-12, 1:16) T.Yeldon 22 yd. pass from J.Allen (pass failed) (14-90, 6:49) D.Henry 9 yd. run (S.Gostkowski kick) (11-75, 6:03) J.Smith 7 yd. pass from R.Tannehill (S.Gostkowski kick) (6-18, 1:50) is, Oct. 18, 2020 Play Description (Drive Plays-Yards, Time) A.Firkser 7 yd. pass from R.Tannehill (S.Gostkowski kick) (9-80, 4:23) (6-82, 3:30) (6-82, 3:30) A.Brown 6 yd. pass from R.Tannehill (S.Gostkowski kick) (10-71, 5:14) D.Fells 1 yd. pass from D.Watson (K.Fairbairn kick) (13-82, 6:16) A.Humphries 22 yd. pass from R.Tannehill (S.Gostkowski kick) (11-85, 5:22) K.Fairbairn 38 yd. Field Goal (11-55, 3:34) Da.Johnson 1 yd. run (K.Fairbairn kick) (5-79, 2:32) R.Cobb 4 yd. pass from D.Watson (kick failed, wl) (3-4, 1:22) D.Henry 94 yd. run (R.Tannehill-N.Westbrook pass) (1-94, 0:14) W.Fuller 53 yd. pass from D.Watson (pass failed) (15-69, 6:40) A.Brown 7 yd. pass from D.Watson (pass failed) (15-69, 6:40) A.Brown 7 yd. pass from R.Tannehill (S.Gostkowski kick) (9-76, 1:46) D.Henry 5 yd. run ins, Oct. 25, 2020 Play Description (Drive Plays-Yards, Time) D.Johnson 11 yd. pass from B.Roethlisberger (C.Boswell kick) (12-75, 6:50) C.Davis 4 yd. pass from B.Roethlisberger (C.Boswell kick) (3-17, 0:43) | 7 7 7 10 10 10 10 16 16 16 16 Texans 0 0 7 7 10 17 23 23 30 36 36 36 36 36 Steelers 7 14 17 24 | 7 14 14 21 28 28 35 42 Titans 7 14 21 21 21 21 29 29 36 42 Titans 0 0 7 7 7 |
| Titans Bills Titans Bills Titans Bills Titans Bills Titans Titans Titans Titans Titans Titans Texans Titans Texans Texans Texans Titans Texans | 1 2 2 2 3 3 4 4 4 4 4 4 4 4 4 4 4 5 5 teelers Qtr 1 2 2 2 2 3 3 3 4 4 4 4 5 5 5 teelers Qtr 2 2 2 2 3 3 3 5 5 5 5 5 5 6 6 6 6 6 7 5 6 7 6 7 6 7 6 | 13:54 8:35 0:16 1:49 10:00 3:57 1:59 @ Titan 6:57 0:12 8:56 3:34 0:00 6:15 9:23 8:37 1:50 0:04 6:30 ### Time 5:42 12:16 5:26 2:50 0:52 10:26 | D.Henry 1 yd. run (S.Gostkowski kick) (7-30, 3:05) T.Bass 43 yd. Field Goal (10-50, 5:19) R.Tannehill 10 yd. run (S.Gostkowski kick) (12-90, 2:39) J.Smith 4 yd. pass from R.Tannehill (S.Gostkowski kick) (3-12, 1:16) T.Yeldon 22 yd. pass from J.Allen (pass failed) (14-90, 6:49) D.Henry 9 yd. run (S.Gostkowski kick) (11-75, 6:03) J.Smith 7 yd. pass from R.Tannehill (S.Gostkowski kick) (6-18, 1:50) is, Oct. 18, 2020 Play Description (Drive Plays-Yards, Time) A.Firkser 7 yd. pass from R.Tannehill (S.Gostkowski kick) (10-71, 5:14) D.Fells 1 yd. pass from R.Tannehill (S.Gostkowski kick) (10-71, 5:14) D.Fells 1 yd. pass from D.Watson (K.Fairbairn kick) (13-82, 6:16) A.Humphries 22 yd. pass from R.Tannehill (S.Gostkowski kick) (11-85, 5:22) K.Fairbairn 38 yd. Field Goal (11-55, 3:34) Da.Johnson 1 yd. run (K.Fairbairn kick) (5-79, 2:32) R.Cobb 4 yd. pass from D.Watson (kick failed, wl) (3-4, 1:22) D.Henry 94 yd. run (R.Tannehill-N.Westbrook pass) (1-94, 0:14) W.Fuller 53 yd. pass from D.Watson (K.Fairbairn kick) (2-75, 0:46) B.Cooks 1 yd. pass from D.Watson (pass failed) (15-69, 6:40) A.Brown 7 yd. pass from R.Tannehill (S.Gostkowski kick) (9-76, 1:46) D.Henry 5 yd. run ns, Oct. 25, 2020 Play Description (Drive Plays-Yards, Time) D.Johnson 11 yd. pass from B.Roethlisberger (C.Boswell kick) (12-75, 6:50) C.Boswell 38 yd. Field Goal (7-55, 2:36) D.Johnson 9 yd. pass from B.Roethlisberger (C.Boswell kick) (3-17, 0:43) C.Boswell 30 yd. Field Goal (7-54, 2:53) | 7 7 7 10 10 10 10 16 16 16 16 Texans 0 0 7 7 10 17 23 23 30 36 36 36 36 36 36 37 Texans 7 14 14 17 24 27 | 7 14 14 21 28 28 35 42 Titans 7 14 21 21 21 21 21 21 21 21 21 21 7 7 7 7 |
| Titans Bills Titans Bills Titans Bills Titans Bills Titans Bills Titans Titans Texans Titans Texans Titans Texans Texans Titans Texans Titans Titans Titans Titans Titans Titans Titans Steelers Steelers Steelers Steelers Steelers | 1 2 2 2 3 3 4 4 4 4 4 4 5 5 teelers Qtr 1 2 2 2 2 2 2 2 | 13:54 8:35 0:16 1:49 10:00 3:57 1:59 @ Titan 6:57 0:12 8:56 3:34 0:00 6:15 4:35 9:23 8:37 1:50 0:04 6:30 6:30 6:4:35 9:23 8:37 1:50 0:04 6:30 6:30 | D.Henry 1 yd. run (S.Gostkowski kick) (7-30, 3:05) T.Bass 43 yd. Field Goal (10-50, 5:19) R.Tannehill 10 yd. run (S.Gostkowski kick) (12-90, 2:39) J.Smith 4 yd. pass from R.Tannehill (S.Gostkowski kick) (3-12, 1:16) T.Yeldon 22 yd. pass from J.Allen (pass failed) (14-90, 6:49) D.Henry 9 yd. run (S.Gostkowski kick) (11-75, 6:03) J.Smith 7 yd. pass from R.Tannehill (S.Gostkowski kick) (6-18, 1:50) is, Oct. 18, 2020 Play Description (Drive Plays-Yards, Time) A.Firkser 7 yd. pass from R.Tannehill (S.Gostkowski kick) (9-80, 4:23) (6-82, 3:30) (6-82, 3:30) A.Brown 6 yd. pass from R.Tannehill (S.Gostkowski kick) (10-71, 5:14) D.Fells 1 yd. pass from D.Watson (K.Fairbairn kick) (13-82, 6:16) A.Humphries 22 yd. pass from R.Tannehill (S.Gostkowski kick) (11-85, 5:22) K.Fairbairn 38 yd. Field Goal (11-55, 3:34) Da.Johnson 1 yd. run (K.Fairbairn kick) (5-79, 2:32) R.Cobb 4 yd. pass from D.Watson (kick failed, wl) (3-4, 1:22) D.Henry 94 yd. run (R.Tannehill-N.Westbrook pass) (1-94, 0:14) W.Fuller 53 yd. pass from D.Watson (pass failed) (15-69, 6:40) A.Brown 7 yd. pass from D.Watson (pass failed) (15-69, 6:40) A.Brown 7 yd. pass from R.Tannehill (S.Gostkowski kick) (9-76, 1:46) D.Henry 5 yd. run ins, Oct. 25, 2020 Play Description (Drive Plays-Yards, Time) D.Johnson 11 yd. pass from B.Roethlisberger (C.Boswell kick) (12-75, 6:50) C.Davis 4 yd. pass from B.Roethlisberger (C.Boswell kick) (3-17, 0:43) | 7 7 7 10 10 10 10 16 16 16 16 Texans 0 0 7 7 10 17 23 23 30 36 36 36 36 36 Steelers 7 14 17 24 | 7 14 14 21 28 28 35 42 Titans 7 14 21 21 21 21 29 29 36 42 Titans 0 0 7 7 7 |

2020 TENNESSEE TITANS GAME-BY-GAME SCORING

| Bengals | | | Play Description (Drive Plays-Yards, Time) | Titans | В |
|---|---|--|---|---|----|
| | 1 | 9:48 | R.Bullock 33 yd. Field Goal (12-57, 5:12) | 0 | |
| Bengals | 2 2 | 6:04 | S.Perine 1 yd. run (R.Bullock kick) (9-57, 4:59) | 7 | |
| Titans | 2 | | D.Henry 3 yd. run (S.Gostkowski kick) (10-75, 4:22) | 7 | |
| Bengals Bengals | 4 | 0:32 | G.Bernard 12 yd. run (R.Bullock kick) (9-73, 5:32) T.Boyd 7 yd. pass from J.Burrow (R.Bullock kick) (12-86, 5:37) | 7 | |
| - | 4 | | | 14 | |
| Titans | 4 | 7:30 | A.Brown 9 yd. pass from R.Tannehill (S.Gostkowski kick) (9-75, 2:35) | | |
| Bengals Titans | 4 | 5:56 | G.Bernard 6 yd. pass from J.Burrow (R.Bullock kick) (7-44, 3:50) C.Davis 12 yd. pass from R.Tannehill (pass failed) (6-75, 1:34) | 14 20 | |
| | Bears @ | ? Titans | s, Nov. 8, 2020 | | |
| Team | | | Play Description (Drive Plays-Yards, Time) | Bears | |
| Titans | 1 | 4:22 | S.Gostkowski 40 yd. Field Goal (8-56, 4:09) | 0 | |
| Titans | 2 | 4:39 | A.Brown 40 yd. pass from R.Tannehill (S.Gostkowski kick) (12-91, 6:10) | 0 | |
| Titans | 3 | 4:41 | D.King 63 yd. fumble return (S.Gostkowski kick) | 0 | |
| Bears | 4 | | C.Santos 22 yd. Field Goal (15-63, 7:11) | 3 3 | |
| Titans | 4 | 8:10 | J.Smith 2 yd. pass from R.Tannehill (S.Gostkowski kick) (8-76, 4:20) | | |
| Bears Bears | 4 4 | 5:06 1:04 | R.Nall 6 yd. pass from N.Foles (C.Santos kick) (9-75, 3:04) 4 J.Graham 8 yd. pass from N.Foles (C.Santos kick) (8-80, 0:58) | 10 17 | |
| | | | | | |
| Game 9: Team | | | Nov. 12, 2020 Play Description (Drive Plays-Yards, Time) | Colts | |
| Titans | 1 | | D.Foreman 5 yd. pass from R.Tannehill (S.Gostkowski kick) (6-67, 3:10) | 0 | |
| Colts | 1 | 0:36 | R.Blankenship 24 yd. Field Goal (11-69, 4:30) | 3 | |
| Titans | 2 | | S.Gostkowski 50 yd. Field Goal (8-43, 4:24) | 3 | |
| Colts | 2 | 7:49 | N.Hines 13 yd. pass from P.Rivers (R.Blankenship kick) (8-80, 3:23) | 10 | |
| Titans | 2 | 2:54 | J.Smith 1 yd. run (S.Gostkowski kick) (9-75, 4:55) | 10 | |
| Colts | 2 | 0:00 | R.Blankenship 43 yd. Field Goal (13-51, 2:54) | 13 | |
| Colts | 3 | 2:51 | N.Hines 2 yd. run (R.Blankenship kick) (4-27, 1:18) | 20 | |
| Colts | 3 | 1:52 | T.Carrie 6 yd. return of blocked punt (R.Blankenship kick) | 27 | |
| Colts | 4 | 9:21 | J.Brissett 2 yd. run (R.Blankenship kick) (4-66, 2:50) | 34 | |
| Game 10 |): Titans | @ Rave | ens, Nov. 22, 2020 | | |
| Team Titans | Qtr 1 | Time 8:37 | Play Description (Drive Plays-Yards, Time) J.Smith 1 yd. pass from R.Tannehill (S.Gostkowski kick) (9-79, 5:16) (6-73, 2:37) (6-73, 2:37) | Titans | I |
| Ravens | 1 | 1:50 | J.Tucker 30 yd. Field Goal (13-63, 6:47) | 7 | |
| Ravens | 2 | | J.Tucker 27 yd. Field Goal (7-13, 3:03) | 7 | |
| Ravens | 2 | 5:17 | J.Dobbins 2 yd. run (L.Jackson-J.Dobbins pass) (9-60, 4:08) | 7 | |
| Titans | 2 | 0:48 | S.Gostkowski 40 yd. Field Goal (14-53, 4:29) | 10 | |
| Ravens | 3 | 9:34 | M.Andrews 31 yd. pass from L.Jackson (J.Tucker kick) (7-74, 3:52) | 10 | |
| Titans | 3 | 5:33 | S.Gostkowski 40 yd. Field Goal (8-53, 4:01) | 13 | |
| Titans | 4 | | S.Gostkowski 22 yd. Field Goal (12-81, 5:34) | 16 | |
| | | 2:18 | A.Brown 14 yd. pass from R.Tannehill (R.Tannehill run) (10-90, 5:25) | 24 | |
| Titans | 4 | | | | |
| Game 11 | l: Titans | @ Colt | s, Nov. 29, 2020 | | |
| Game 11 Team | l: Titans Qtr | @ Colt Time | Play Description (Drive Plays-Yards, Time) | Titans | |
| Game 11 Team Titans | l: Titans Qtr | @ Colt Time 9:12 | Play Description (Drive Plays-Yards, Time) D.Henry 12 yd. run (S.Gostkowski kick) (10-75, 5:48) | Titans 7 | |
| Game 11 Team Titans Colts | 1: Titans Qtr 1 | @ Colt Time 9:12 2:34 | Play Description (Drive Plays-Yards, Time) D.Henry 12 yd. run (S.Gostkowski kick) (10-75, 5:48) T.Burton 11 yd. pass from P.Rivers (R.Blankenship kick) (12-75, 6:38) | Titans 7 7 | |
| Game 11 Team Titans Colts Titans | 1: Titans Qtr 1 1 | @ Colt Time 9:12 2:34 0:09 | Play Description (Drive Plays-Yards, Time) D.Henry 12 yd. run (S.Gostkowski kick) (10-75, 5:48) T.Burton 11 yd. pass from P.Rivers (R.Blankenship kick) (12-75, 6:38) A.Brown 69 yd. pass from R.Tannehill (S.Gostkowski kick) (4-75, 2:25) | Titans 7 7 14 | |
| Game 11 Team Titans Colts Titans Colts | 1: Titans Qtr 1 1 1 2 | @ Colt Time 9:12 2:34 0:09 12:51 | Play Description (Drive Plays-Yards, Time) D.Henry 12 yd. run (S.Gostkowski kick) (10-75, 5:48) T.Burton 11 yd. pass from P.Rivers (R.Blankenship kick) (12-75, 6:38) A.Brown 69 yd. pass from R.Tannehill (S.Gostkowski kick) (4-75, 2:25) J.Brissett 1 yd. run (R.Blankenship kick) (6-75, 2:18) | Titans 7 7 14 14 | |
| Game 11 Team Titans Colts Titans Colts Titans | 1: Titans Qtr 1 1 1 2 2 | @ Colt Time 9:12 2:34 0:09 12:51 6:15 | Play Description (Drive Plays-Yards, Time) D.Henry 12 yd. run (S.Gostkowski kick) (10-75, 5:48) T.Burton 11 yd. pass from P.Rivers (R.Blankenship kick) (12-75, 6:38) A.Brown 69 yd. pass from R.Tannehill (S.Gostkowski kick) (4-75, 2:25) J.Brissett 1 yd. run (R.Blankenship kick) (6-75, 2:18) D.Henry 1 yd. run (S.Gostkowski kick) (8-65, 3:29) | Titans 7 7 14 14 21 | |
| Game 11 Team Titans Colts Titans Colts Titans Titans | 1: Titans Qtr 1 1 1 2 2 2 | @ Colt Time 9:12 2:34 0:09 12:51 6:15 1:41 | Play Description (Drive Plays-Yards, Time) D.Henry 12 yd. run (S.Gostkowski kick) (10-75, 5:48) T.Burton 11 yd. pass from P.Rivers (R.Blankenship kick) (12-75, 6:38) A.Brown 69 yd. pass from R.Tannehill (S.Gostkowski kick) (4-75, 2:25) J.Brissett 1 yd. run (R.Blankenship kick) (6-75, 2:18) D.Henry 1 yd. run (S.Gostkowski kick) (8-65, 3:29) D.Henry 11 yd. run (S.Gostkowski kick) (9-86, 2:44) | Titans 7 7 14 14 21 28 | |
| Game 11 Team Titans Colts Titans Colts Titans Titans Titans Titans Titans | 1: Titans Qtr 1 1 1 2 2 2 2 | @ Colt Time 9:12 2:34 0:09 12:51 6:15 1:41 0:20 | Play Description (Drive Plays-Yards, Time) D.Henry 12 yd. run (S.Gostkowski kick) (10-75, 5:48) T.Burton 11 yd. pass from P.Rivers (R.Blankenship kick) (12-75, 6:38) A.Brown 69 yd. pass from R.Tannehill (S.Gostkowski kick) (4-75, 2:25) J.Brissett 1 yd. run (R.Blankenship kick) (6-75, 2:18) D.Henry 1 yd. run (S.Gostkowski kick) (8-65, 3:29) D.Henry 11 yd. run (S.Gostkowski kick) (9-86, 2:44) R.Tannehill 1 yd. run (S.Gostkowski kick) (5-44, 0:53) | Titans 7 7 14 14 21 28 35 | |
| Game 11 Team Titans Colts Titans Colts Titans Titans Titans Titans Titans Titans | 1: Titans Qtr 1 1 2 2 2 2 2 3 | @ Colt Time 9:12 2:34 0:09 12:51 6:15 1:41 0:20 0:44 | Play Description (Drive Plays-Yards, Time) D.Henry 12 yd. run (S.Gostkowski kick) (10-75, 5:48) T.Burton 11 yd. pass from P.Rivers (R.Blankenship kick) (12-75, 6:38) A.Brown 69 yd. pass from R.Tannehill (S.Gostkowski kick) (4-75, 2:25) J.Brissett 1 yd. run (R.Blankenship kick) (6-75, 2:18) D.Henry 1 yd. run (S.Gostkowski kick) (8-65, 3:29) D.Henry 11 yd. run (S.Gostkowski kick) (9-86, 2:44) R.Tannehill 1 yd. run (S.Gostkowski kick) (5-44, 0:53) S.Gostkowski 49 yd. Field Goal (8-32, 4:54) | Titans 7 7 14 14 21 28 35 38 | |
| Game 11 Team Titans Colts Titans Colts Titans Titans Titans Titans Colts | 1: Titans Qtr 1 1 2 2 2 2 2 3 4 | @ Colt Time 9:12 2:34 0:09 12:51 6:15 1:41 0:20 0:44 13:23 | Play Description (Drive Plays-Yards, Time) D.Henry 12 yd. run (S.Gostkowski kick) (10-75, 5:48) T.Burton 11 yd. pass from P.Rivers (R.Blankenship kick) (12-75, 6:38) A.Brown 69 yd. pass from R.Tannehill (S.Gostkowski kick) (4-75, 2:25) J.Brissett 1 yd. run (R.Blankenship kick) (6-75, 2:18) D.Henry 1 yd. run (S.Gostkowski kick) (8-65, 3:29) D.Henry 11 yd. run (S.Gostkowski kick) (9-86, 2:44) R.Tannehill 1 yd. run (S.Gostkowski kick) (5-44, 0:53) S.Gostkowski 49 yd. Field Goal (8-32, 4:54) J.Brissett 1 yd. run (run failed) (9-75, 2:21) | 7 7 7 14 14 21 28 35 38 38 38 | |
| Game 11 Team Titans Colts Titans Colts Titans Titans Titans Titans Titans Titans | 1: Titans Qtr 1 1 2 2 2 2 2 3 | @ Colt Time 9:12 2:34 0:09 12:51 6:15 1:41 0:20 0:44 | Play Description (Drive Plays-Yards, Time) D.Henry 12 yd. run (S.Gostkowski kick) (10-75, 5:48) T.Burton 11 yd. pass from P.Rivers (R.Blankenship kick) (12-75, 6:38) A.Brown 69 yd. pass from R.Tannehill (S.Gostkowski kick) (4-75, 2:25) J.Brissett 1 yd. run (R.Blankenship kick) (6-75, 2:18) D.Henry 1 yd. run (S.Gostkowski kick) (8-65, 3:29) D.Henry 11 yd. run (S.Gostkowski kick) (9-86, 2:44) R.Tannehill 1 yd. run (S.Gostkowski kick) (5-44, 0:53) S.Gostkowski 49 yd. Field Goal (8-32, 4:54) | Titans 7 7 14 14 21 28 35 38 | |
| Game 11 Team Titans Colts Titans Colts Titans Titans Titans Colts Colts Titans | 1: Titans | @ Colt Time 9:12 2:34 0:09 12:51 6:15 1:41 0:20 0:44 13:23 2:34 2:29 | Play Description (Drive Plays-Yards, Time) D.Henry 12 yd. run (S.Gostkowski kick) (10-75, 5:48) T.Burton 11 yd. pass from P.Rivers (R.Blankenship kick) (12-75, 6:38) A.Brown 69 yd. pass from R.Tannehill (S.Gostkowski kick) (4-75, 2:25) J.Brissett 1 yd. run (R.Blankenship kick) (6-75, 2:18) D.Henry 1 yd. run (S.Gostkowski kick) (8-65, 3:29) D.Henry 11 yd. run (S.Gostkowski kick) (9-86, 2:44) R.Tannehill 1 yd. run (S.Gostkowski kick) (5-44, 0:53) S.Gostkowski 49 yd. Field Goal (8-32, 4:54) J.Brissett 1 yd. run (run failed) (9-75, 2:21) T.Hilton 5 yd. pass from P.Rivers (pass failed) (11-94, 3:21) A.Brown 42 yd. kickoff return (S.Gostkowski kick) (0-0, 0:05) | Titans 7 7 7 14 14 21 28 35 38 38 38 | |
| Game 11 Team Titans Colts Titans Colts Titans Titans Titans Titans Titans Colts Colts Colts Colts Colts Colts Colts Colts Titans | 1: Titans Qtr 1 1 1 2 2 2 2 2 3 4 4 4 4 2: Browns Qtr | @ Colt Time 9:12 2:34 0:09 12:51 6:15 1:41 0:20 0:44 13:23 2:34 2:29 | Play Description (Drive Plays-Yards, Time) D.Henry 12 yd. run (S.Gostkowski kick) (10-75, 5:48) T.Burton 11 yd. pass from P.Rivers (R.Blankenship kick) (12-75, 6:38) A.Brown 69 yd. pass from R.Tannehill (S.Gostkowski kick) (4-75, 2:25) J.Brissett 1 yd. run (R.Blankenship kick) (6-75, 2:18) D.Henry 1 yd. run (S.Gostkowski kick) (8-65, 3:29) D.Henry 11 yd. run (S.Gostkowski kick) (9-86, 2:44) R.Tannehill 1 yd. run (S.Gostkowski kick) (5-44, 0:53) S.Gostkowski 49 yd. Field Goal (8-32, 4:54) J.Brissett 1 yd. run (run failed) (9-75, 2:21) T.Hilton 5 yd. pass from P.Rivers (pass failed) (11-94, 3:21) A.Brown 42 yd. kickoff return (S.Gostkowski kick) (0-0, 0:05) Ins., Dec. 6, 2020 Play Description (Drive Plays-Yards, Time) | Titans 7 7 7 14 14 21 28 35 38 38 38 45 | |
| Game 11 Team Titans Colts Titans Colts Titans Titans Titans Titans Titans Titans Titans Titans Golts Colts Titans Titans Titans | 1: Titans | @ Colt Time 9:12 2:34 0:09 12:51 6:15 1:41 0:20 0:44 13:23 2:34 2:29 @ Tita Time 10:43 | Play Description (Drive Plays-Yards, Time) D.Henry 12 yd. run (S.Gostkowski kick) (10-75, 5:48) T.Burton 11 yd. pass from R.Tannehill (S.Gostkowski kick) (12-75, 6:38) A.Brown 69 yd. pass from R.Tannehill (S.Gostkowski kick) (4-75, 2:25) J.Brissett 1 yd. run (R.Blankenship kick) (6-75, 2:18) D.Henry 1 yd. run (S.Gostkowski kick) (8-65, 3:29) D.Henry 11 yd. run (S.Gostkowski kick) (9-86, 2:44) R.Tannehill 1 yd. run (S.Gostkowski kick) (5-44, 0:53) S.Gostkowski 49 yd. Field Goal (8-32, 4:54) J.Brissett 1 yd. run (run failed) (9-75, 2:21) T.Hilton 5 yd. pass from P.Rivers (pass failed) (11-94, 3:21) A.Brown 42 yd. kickoff return (S.Gostkowski kick) (0-0, 0:05) uns, Dec. 6, 2020 Play Description (Drive Plays-Yards, Time) C.Parkey 27 yd. Field Goal (8-66, 4:17) | Titans 7 7 7 14 14 21 28 35 38 38 38 45 Browns | |
| Game 11 Team Titans Colts Titans Colts Titans Titans Titans Colts Titans Colts Titans Colts Titans Colts Titans Tolts Titans Tolts Tolts Titans Browns Browns Browns | 1: Titans | @ Colt Time 9:12 2:34 0:09 12:51 6:15 1:41 0:20 0:44 13:23 2:34 2:29 @ Tita Time 10:43 3:19 | Play Description (Drive Plays-Yards, Time) D.Henry 12 yd. run (S.Gostkowski kick) (10-75, 5:48) T.Burton 11 yd. pass from P.Rivers (R.Blankenship kick) (12-75, 6:38) A.Brown 69 yd. pass from R.Tannehill (S.Gostkowski kick) (4-75, 2:25) J.Brissett 1 yd. run (R.Blankenship kick) (6-75, 2:18) D.Henry 1 yd. run (S.Gostkowski kick) (8-65, 3:29) D.Henry 11 yd. run (S.Gostkowski kick) (9-86, 2:44) R.Tannehill 1 yd. run (S.Gostkowski kick) (5-44, 0:53) S.Gostkowski 49 yd. Field Goal (8-32, 4:54) J.Brissett 1 yd. run (run failed) (9-75, 2:21) T.Hilton 5 yd. pass from P.Rivers (pass failed) (11-94, 3:21) A.Brown 42 yd. kickoff return (S.Gostkowski kick) (0-0, 0:05) ans, Dec. 6, 2020 Play Description (Drive Plays-Yards, Time) C.Parkey 27 yd. Field Goal (8-66, 4:17) J.Landry 2 yd. pass from B.Mayfield (C.Parkey kick) (9-59, 4:32) | Titans 7 7 14 14 21 28 35 38 38 38 45 Browns | |
| Game 11 Team Titans Colts Titans Colts Titans Titans Titans Titans Titans Colts Colts Colts Colts Game 12 Team Browns Browns Browns Browns | 1: Titans | @ Colt Time 9:12 2:34 0:09 12:51 6:15 1:41 0:20 0:44 13:23 2:34 2:29 @ Tita Time 10:43 3:19 14:56 | Play Description (Drive Plays-Yards, Time) D.Henry 12 yd. run (S.Gostkowski kick) (10-75, 5:48) T.Burton 11 yd. pass from P.Rivers (R.Blankenship kick) (12-75, 6:38) A.Brown 69 yd. pass from R.Tannehill (S.Gostkowski kick) (4-75, 2:25) J.Brissett 1 yd. run (R.Blankenship kick) (6-75, 2:18) D.Henry 1 yd. run (S.Gostkowski kick) (8-65, 3:29) D.Henry 11 yd. run (S.Gostkowski kick) (9-86, 2:44) R.Tannehill 1 yd. run (S.Gostkowski kick) (5-44, 0:53) S.Gostkowski 49 yd. Field Goal (8-32, 4:54) J.Brissett 1 yd. run (run failed) (9-75, 2:21) T.Hilton 5 yd. pass from P.Rivers (pass failed) (11-94, 3:21) A.Brown 42 yd. kickoff return (S.Gostkowski kick) (0-0, 0:05) Lans, Dec. 6, 2020 Play Description (Drive Plays-Yards, Time) C.Parkey 27 yd. Field Goal (8-66, 4:17) J.Landry 2 yd. pass from B.Mayfield (C.Parkey kick) (9-59, 4:32) K.Lamm 1 yd. pass from B.Mayfield (C.Parkey kick) (6-21, 3:13) | Titans 7 7 14 14 21 28 35 38 38 45 Browns 3 10 17 | |
| Game 11 Team Titans Colts Titans Colts Titans Titans Titans Titans Colts Colts Titans Titans Golts Colts Titans Titans Folts Browns Browns Browns Titans | 1: Titans | @ Colt Time 9:12 2:34 0:09 12:51 6:15 1:41 0:24 13:23 2:34 2:29 @ Titz Time 10:43 3:19 14:56 13:14 | Play Description (Drive Plays-Yards, Time) D.Henry 12 yd. run (S.Gostkowski kick) (10-75, 5:48) T.Burton 11 yd. pass from P.Rivers (R.Blankenship kick) (12-75, 6:38) A.Brown 69 yd. pass from R.Tannehill (S.Gostkowski kick) (4-75, 2:25) J.Brissett 1 yd. run (R.Blankenship kick) (6-75, 2:18) D.Henry 1 yd. run (S.Gostkowski kick) (8-65, 3:29) D.Henry 11 yd. run (S.Gostkowski kick) (9-86, 2:44) R.Tannehill 1 yd. run (S.Gostkowski kick) (5-44, 0:53) S.Gostkowski 49 yd. Field Goal (8-32, 4:54) J.Brissett 1 yd. run (run failed) (9-75, 2:21) T.Hilton 5 yd. pass from P.Rivers (pass failed) (11-94, 3:21) A.Brown 42 yd. kickoff return (S.Gostkowski kick) (0-0, 0:05) Ins., Dec. 6, 2020 Play Description (Drive Plays-Yards, Time) C.Parkey 27 yd. Field Goal (8-66, 4:17) J.Landry 2 yd. pass from B.Mayfield (C.Parkey kick) (9-59, 4:32) K.Lamm 1 yd. pass from B.Mayfield (C.Parkey kick) (6-21, 3:13) C.Davis 17 yd. pass from R.Tannehill (S.Gostkowski kick) (4-74, 1:42) | Titans 7 7 7 14 14 21 28 35 38 38 45 Browns 3 10 17 17 | |
| Game 11 Tream Titans Colts Titans Colts Titans Titans Titans Titans Titans Colts Colts Titans Titans Colts Tolts Titans Tolts | 1: Titans | @ Colt Time 9:12 2:34 6:15 1:41 0:20 0:44 2:29 @ Tita Time 10:43 3:19 10:45 6:13:14 13:04 | Play Description (Drive Plays-Yards, Time) D.Henry 12 yd. run (S.Gostkowski kick) (10-75, 5:48) T.Burton 11 yd. pass from P.Rivers (R.Blankenship kick) (12-75, 6:38) A.Brown 69 yd. pass from R.Tannehill (S.Gostkowski kick) (4-75, 2:25) J.Brissett 1 yd. run (R.Blankenship kick) (6-75, 2:18) D.Henry 1 yd. run (S.Gostkowski kick) (8-65, 3:29) D.Henry 11 yd. run (S.Gostkowski kick) (9-86, 2:44) R.Tannehill 1 yd. run (S.Gostkowski kick) (5-44, 0:53) S.Gostkowski 49 yd. Field Goal (8-32, 4:54) J.Brissett 1 yd. run (run failed) (9-75, 2:21) T.Hilton 5 yd. pass from P.Rivers (pass failed) (11-94, 3:21) A.Brown 42 yd. kickoff return (S.Gostkowski kick) (0-0, 0:05) Ins., Dec. 6, 2020 Play Description (Drive Plays-Yards, Time) C.Parkey 27 yd. Field Goal (8-66, 4:17) J.Landry 2 yd. pass from B.Mayfield (C.Parkey kick) (9-59, 4:32) K.Lamm 1 yd. pass from B.Mayfield (C.Parkey kick) (6-21, 3:13) C.Davis 17 yd. pass from R.Tannehill (S.Gostkowski kick) (1-75, 0:10) | Titans 7 7 7 14 14 21 28 35 38 38 45 Browns 3 10 17 17 24 | |
| Game 11 Team Titans Colts Titans Citans Titans Titans Titans Colts Titans Colts Titans Colts Titans Browns Browns Browns Browns Browns Browns Browns Browns Browns Browns Browns Browns Browns Browns Browns | 1: Titans | @ Colt Time 9:12 2:34 0:09 12:51 6:15 1:41 0:29 0:20 0:24 13:23 2:34 2:29 @ Titz Time 10:43 3:19 14:56 15:46 | Play Description (Drive Plays-Yards, Time) D.Henry 12 yd. run (S.Gostkowski kick) (10-75, 5:48) T.Burton 11 yd. pass from P.Rivers (R.Blankenship kick) (12-75, 6:38) A.Brown 69 yd. pass from R.Tannehill (S.Gostkowski kick) (4-75, 2:25) J.Brissett 1 yd. run (R.Blankenship kick) (6-75, 2:18) D.Henry 1 yd. run (S.Gostkowski kick) (8-65, 3:29) D.Henry 11 yd. run (S.Gostkowski kick) (9-86, 2:44) R.Tannehill 1 yd. run (S.Gostkowski kick) (5-44, 0:53) S.Gostkowski 49 yd. Field Goal (8-32, 4:54) J.Brissett 1 yd. run (run failed) (9-75, 2:21) T.Hilton 5 yd. pass from P.Rivers (pass failed) (11-94, 3:21) A.Brown 42 yd. kickoff return (S.Gostkowski kick) (0-0, 0:05) Ins., Dec. 6, 2020 Play Description (Drive Plays-Yards, Time) C.Parkey 27 yd. Field Goal (8-66, 4:17) J.Landry 2 yd. pass from B.Mayfield (C.Parkey kick) (9-59, 4:32) K.Lamm 1 yd. pass from B.Mayfield (C.Parkey kick) (6-21, 3:13) C.Davis 17 yd. pass from B.Mayfield (C.Parkey kick) (4-74, 1:42) D.Peoples-Jones 75 yd. pass from B.Mayfield (C.Parkey kick) (1-75, 0:10) R.Higgins 17 yd. pass from B.Mayfield (C.Parkey kick) (11-90, 5:38) | Titans 7 7 7 14 14 21 28 35 38 38 38 45 Browns 3 10 17 17 24 31 | |
| Game 11 Team Titans Colts Titans Titans Titans Titans Titans Titans Titans Titans Browns | 1: Titans | @ Colt Time 9:12 2:34 0:09 12:51 6:15 6:15 0:44 13:23 2:34 0:09 0:44 13:23 2:34 0:04 13:14 13:04 5:46 0:55 | Play Description (Drive Plays-Yards, Time) D.Henry 12 yd. run (S.Gostkowski kick) (10-75, 5:48) T.Burton 11 yd. pass from P.Rivers (R.Blankenship kick) (12-75, 6:38) A.Brown 69 yd. pass from R.Tannehill (S.Gostkowski kick) (4-75, 2:25) J.Brissett 1 yd. run (R.Blankenship kick) (6-75, 2:18) D.Henry 1 yd. run (S.Gostkowski kick) (8-65, 3:29) D.Henry 11 yd. run (S.Gostkowski kick) (9-86, 2:44) R.Tannehill 1 yd. run (S.Gostkowski kick) (5-44, 0:53) S.Gostkowski 49 yd. Field Goal (8-32, 4:54) J.Brissett 1 yd. run (run failed) (9-75, 2:21) T.Hilton 5 yd. pass from P.Rivers (pass failed) (11-94, 3:21) A.Brown 42 yd. kickoff return (S.Gostkowski kick) (0-0, 0:05) J.Brissett 1 yd. run (run failed) (9-75, 2:71) T.Hilton 5 yd. pass from P.Rivers (pass failed) (11-94, 3:21) A.Brown 42 yd. kickoff return (S.Gostkowski kick) (0-0, 0:05) J.Landry 2 yd. pass from B.Mayfield (C.Parkey kick) (9-59, 4:32) K.Lamm 1 yd. pass from B.Mayfield (C.Parkey kick) (6-21, 3:13) C.Davis 17 yd. pass from B.Mayfield (C.Parkey kick) (4-74, 1:42) D.Peoples-Jones 75 yd. pass from B.Mayfield (C.Parkey kick) (1-75, 0:10) R.Higgins 17 yd. pass from B.Mayfield (C.Parkey kick) (11-90, 5:38) N.Chubb 1 yd. run (C.Parkey kick) (9-65, 3:22) | Titans 7 7 7 14 14 21 28 35 38 38 38 45 Browns 3 10 17 17 24 31 38 | |
| Game 11 Tream Titans Colts Titans Colts Titans Titans Titans Titans Colts Colts Titans Titans Titans Titans Titans Titans Titans Titans Titans Titans Tolts Titans Browns Browns Browns Browns Browns Browns Browns Browns Browns Titans Browns Titans | 1: Titans | @ Colt Time 9:12 (2:34 0:09 12:51 6:15 0:20 0:44 13:23 2:34 2:29 (2:75 0:45 0:45 13:14 13:04 5:55 13:52 13:52 | Play Description (Drive Plays-Yards, Time) D.Henry 12 yd. run (S.Gostkowski kick) (10-75, 5:48) T.Burton 11 yd. pass from P.Rivers (R.Blankenship kick) (12-75, 6:38) A.Brown 69 yd. pass from R.Tannehill (S.Gostkowski kick) (4-75, 2:25) J.Brissett 1 yd. run (R.Blankenship kick) (6-75, 2:18) D.Henry 1 yd. run (S.Gostkowski kick) (8-65, 3:29) D.Henry 11 yd. run (S.Gostkowski kick) (9-86, 2:44) R.Tannehill 1 yd. run (S.Gostkowski kick) (5-44, 0:53) S.Gostkowski 49 yd. Field Goal (8-32, 4:54) J.Brissett 1 yd. run (run failed) (9-75, 2:21) T.Hilton 5 yd. pass from P.Rivers (pass failed) (11-94, 3:21) A.Brown 42 yd. kickoff return (S.Gostkowski kick) (0-0, 0:05) Ins., Dec. 6, 2020 Play Description (Drive Plays-Yards, Time) C.Parkey 27 yd. Field Goal (8-66, 4:17) J.Landry 2 yd. pass from B.Mayfield (C.Parkey kick) (9-59, 4:32) K.Lamm 1 yd. pass from B.Mayfield (C.Parkey kick) (4-74, 1:42) D.Peoples-Jones 75 yd. pass from B.Mayfield (C.Parkey kick) (1-75, 0:10) R.Higgins 17 yd. pass from B.Mayfield (C.Parkey kick) (11-90, 5:38) N.Chubb 1 yd. run (C.Parkey kick) (9-65, 3:22) M.Pruitt 22 yd. pass from R.Tannehill (run failed) (3-75, 1:08) | Titans 7 7 7 14 14 21 28 35 38 38 38 45 Browns 3 10 17 17 24 31 38 38 38 | |
| Game 11 Tream Titans Colts Titans Colts Titans Titans Titans Titans Titans Colts Titans Titans Titans Colts Colts Titans Browns Titans | 1: Titans | @ Colt Time 9:12 2:34 0:09 12:51 6:15 1:41 0:20 0:44 2:29 @ Tita Time 10:43 3:19 14:56 6:55 13:14 13:04 5:46 0:55 9:08 | Play Description (Drive Plays-Yards, Time) D.Henry 12 yd. run (S.Gostkowski kick) (10-75, 5:48) T.Burton 11 yd. pass from P.Rivers (R.Blankenship kick) (12-75, 6:38) A.Brown 69 yd. pass from R.Tannehill (S.Gostkowski kick) (4-75, 2:25) J.Brissett 1 yd. run (R.Blankenship kick) (6-75, 2:18) D.Henry 1 yd. run (S.Gostkowski kick) (8-65, 3:29) D.Henry 11 yd. run (S.Gostkowski kick) (9-86, 2:44) R.Tannehill 1 yd. run (S.Gostkowski kick) (5-44, 0:53) S.Gostkowski 49 yd. Field Goal (8-32, 4:54) J.Brissett 1 yd. run (run failed) (9-75, 2:21) T.Hilton 5 yd. pass from P.Rivers (pass failed) (11-94, 3:21) A.Brown 42 yd. kickoff return (S.Gostkowski kick) (0-0, 0:05) J.Brissett 1 yd. run (run failed) (9-75, 2:71) T.Hilton 5 yd. pass from P.Rivers (pass failed) (11-94, 3:21) A.Brown 42 yd. kickoff return (S.Gostkowski kick) (0-0, 0:05) J.Landry 2 yd. pass from B.Mayfield (C.Parkey kick) (9-59, 4:32) K.Lamm 1 yd. pass from B.Mayfield (C.Parkey kick) (6-21, 3:13) C.Davis 17 yd. pass from B.Mayfield (C.Parkey kick) (4-74, 1:42) D.Peoples-Jones 75 yd. pass from B.Mayfield (C.Parkey kick) (1-75, 0:10) R.Higgins 17 yd. pass from B.Mayfield (C.Parkey kick) (11-90, 5:38) N.Chubb 1 yd. run (C.Parkey kick) (9-65, 3:22) | Titans 7 7 7 14 14 21 28 35 38 38 38 45 Browns 3 10 17 17 24 31 38 38 38 38 | |
| Game 11 Tream Titans Colts Titans Colts Titans Titans Titans Titans Colts Colts Titans Titans Titans Titans Titans Titans Titans Titans Titans Titans Tolts Titans Browns Browns Browns Browns Browns Browns Browns Browns Browns Titans Browns Titans | 1: Titans | @ Colt Time 9:12 (2:34 0:09 12:51 6:15 0:20 0:44 13:23 2:34 2:29 (2:75 0:45 0:45 13:14 13:04 5:55 13:52 13:52 | Play Description (Drive Plays-Yards, Time) D.Henry 12 yd. run (S.Gostkowski kick) (10-75, 5:48) T.Burton 11 yd. pass from P.Rivers (R.Blankenship kick) (12-75, 6:38) A.Brown 69 yd. pass from R.Tannehill (S.Gostkowski kick) (4-75, 2:25) J.Brissett 1 yd. run (R.Blankenship kick) (6-75, 2:18) D.Henry 1 yd. run (S.Gostkowski kick) (8-65, 3:29) D.Henry 11 yd. run (S.Gostkowski kick) (9-86, 2:44) R.Tannehill 1 yd. run (S.Gostkowski kick) (5-44, 0:53) S.Gostkowski 49 yd. Field Goal (8-32, 4:54) J.Brissett 1 yd. run (run failed) (9-75, 2:21) T.Hilton 5 yd. pass from P.Rivers (pass failed) (11-94, 3:21) A.Brown 42 yd. kickoff return (S.Gostkowski kick) (0-0, 0:05) Ins., Dec. 6, 2020 Play Description (Drive Plays-Yards, Time) C.Parkey 27 yd. Field Goal (8-66, 4:17) J.Landry 2 yd. pass from B.Mayfield (C.Parkey kick) (9-59, 4:32) K.Lamm 1 yd. pass from B.Mayfield (C.Parkey kick) (4-74, 1:42) D.Peoples-Jones 75 yd. pass from B.Mayfield (C.Parkey kick) (1-75, 0:10) R.Higgins 17 yd. pass from B.Mayfield (C.Parkey kick) (11-90, 5:38) N.Chubb 1 yd. run (C.Parkey kick) (9-65, 3:22) M.Pruitt 22 yd. pass from R.Tannehill (run failed) (3-75, 1:08) | Titans 7 7 7 14 14 21 28 35 38 38 38 45 Browns 3 10 17 17 24 31 38 38 38 | |
| Game 11 Team Titans Colts Titans Titans Titans Titans Colts Titans Titans Colts Titans Titans Browns Browns Browns Browns Browns Browns Browns Browns Browns Browns Browns Browns Browns Browns Browns Browns Browns Browns Browns Titans Browns Titans Titans Titans Titans Titans Titans | 1: Titans | @ Colt Time 9:12 2:34 0:09 12:51 6:15 6:15 6:15 6:15 6:15 6:15 6:15 6 | Play Description (Drive Plays-Yards, Time) D.Henry 12 yd. run (S.Gostkowski kick) (10-75, 5:48) T.Burton 11 yd. pass from P.Rivers (R.Blankenship kick) (12-75, 6:38) A.Brown 69 yd. pass from R.Tannehill (S.Gostkowski kick) (4-75, 2:25) J.Brissett 1 yd. run (R.Blankenship kick) (6-75, 2:18) D.Henry 1 yd. run (S.Gostkowski kick) (8-65, 3:29) D.Henry 11 yd. run (S.Gostkowski kick) (9-86, 2:44) R.Tannehill 1 yd. run (S.Gostkowski kick) (5-44, 0:53) S.Gostkowski 49 yd. Field Goal (8-32, 4:54) J.Brissett 1 yd. run (run failed) (9-75, 2:21) T.Hilton 5 yd. pass from P.Rivers (pass failed) (11-94, 3:21) A.Brown 42 yd. kickoff return (S.Gostkowski kick) (0-0, 0:05) J.Bardy 2 yd. pass from B.Mayfield (C.Parkey kick) (9-59, 4:32) K.Lamm 1 yd. pass from B.Mayfield (C.Parkey kick) (6-21, 3:13) C.Davis 17 yd. pass from B.Mayfield (C.Parkey kick) (4-74, 1:42) D.Peoples-Jones 75 yd. pass from B.Mayfield (C.Parkey kick) (1-75, 0:10) R.Higgins 17 yd. pass from B.Mayfield (C.Parkey kick) (11-90, 5:38) N.Chubb 1 yd. run (C.Parkey kick) (9-65, 3:22) M.Pruitt 22 yd. pass from R.Tannehill (run failed) (3-75, 1:08) M.Pruitt 3 yd. fumble recovery (R.Tannehill run) (6-61, 2:10) C.Parkey 43 yd. Field Goal (8-50, 3:39) J.McNichols 1 yd. run (S.Gostkowski kick) (15-91, 4:20) | Titans 7 7 14 14 14 21 28 35 38 38 38 45 Browns 3 10 17 17 24 31 38 38 38 38 38 38 41 | |
| Game 11 Team Titans Colts Titans Citans Titans Titans Titans Colts Titans Titans Colts Titans Folls Titans Browns | 1: Titans | @ Colt Time 9:12 2:34 0:09 12:51 1:41 0:20 0:44 13:23 2:34 2:29 @ Titte Time 10:43 3:19 14:56 0:55 13:52 9:08 5:29 | Play Description (Drive Plays-Yards, Time) D.Henry 12 yd. run (S.Gostkowski kick) (10-75, 5:48) T.Burton 11 yd. pass from P.Rivers (R.Blankenship kick) (12-75, 6:38) A.Brown 69 yd. pass from R.Tannehill (S.Gostkowski kick) (4-75, 2:25) J.Brissett 1 yd. run (R.Blankenship kick) (6-75, 2:18) D.Henry 1 yd. run (S.Gostkowski kick) (8-65, 3:29) D.Henry 11 yd. run (S.Gostkowski kick) (8-86, 2:44) R.Tannehill 1 yd. run (S.Gostkowski kick) (5-44, 0:53) S.Gostkowski 49 yd. Field Goal (8-32, 4:54) J.Brissett 1 yd. run (run failed) (9-75, 2:21) T.Hilton 5 yd. pass from P.Rivers (pass failed) (11-94, 3:21) A.Brown 42 yd. kickoff return (S.Gostkowski kick) (0-0, 0:05) Ins., Dec. 6, 2020 Play Description (Drive Plays-Yards, Time) C.Parkey 27 yd. Field Goal (8-66, 4:17) J.Landry 2 yd. pass from B.Mayfield (C.Parkey kick) (9-59, 4:32) K.Lamm 1 yd. pass from B.Mayfield (C.Parkey kick) (6-21, 3:13) C.Davis 17 yd. pass from B.Mayfield (C.Parkey kick) (4-74, 1:42) D.Peoples-Jones 75 yd. pass from B.Mayfield (C.Parkey kick) (1-75, 0:10) R.Higgins 17 yd. pass from B.Mayfield (C.Parkey kick) (11-90, 5:38) N.Chubb 1 yd. run (C.Parkey kick) (9-65, 3:22) M.Pruitt 22 yd. pass from R.Tannehill (run failed) (3-75, 1:08) M.Pruitt 3 yd. fumble recovery (R.Tannehill run) (6-61, 2:10) C.Parkey 43 yd. Field Goal (8-50, 3:39) | Titans 7 7 7 14 14 21 28 35 38 38 38 45 Browns 3 10 17 17 24 31 38 38 38 38 38 38 41 | |
| Game 11 Tream Titans Colts Titans Titans Titans Titans Titans Titans Colts Titans Titans Titans Browns Titans Titans Titans Titans Titans | 1: Titans Qtr 1 1 1 2 2 2 3 4 4 4 2: Browns Qtr 1 1 2 2 2 3 4 4 4 8: Titans 6 | @ Colt Time 9:12 2:34 0:09 12:51 1:41 0:20 0:44 13:23 2:34 2:29 @ Titz Time 10:43 3:19 14:56 13:04 5:46 0:55 13:52 9:08 5:29 1:23 0:28 @ Jagu | Play Description (Drive Plays-Yards, Time) D.Henry 12 yd. run (S.Gostkowski kick) (10-75, 5:48) T.Burton 11 yd. pass from P.Rivers (R.Blankenship kick) (12-75, 6:38) A.Brown 69 yd. pass from R.Tannehill (S.Gostkowski kick) (4-75, 2:25) J.Brissett 1 yd. run (R.Blankenship kick) (6-75, 2:18) D.Henry 1 yd. run (S.Gostkowski kick) (8-65, 3:29) D.Henry 11 yd. run (S.Gostkowski kick) (8-86, 2:44) R.Tannehill 1 yd. run (S.Gostkowski kick) (5-44, 0:53) S.Gostkowski 49 yd. Field Goal (8-32, 4:54) J.Brissett 1 yd. run (run failed) (9-75, 2:21) T.Hilton 5 yd. pass from P.Rivers (pass failed) (11-94, 3:21) A.Brown 42 yd. kickoff return (S.Gostkowski kick) (0-0, 0:05) Ins., Dec. 6, 2020 Play Description (Drive Plays-Yards, Time) C.Parkey 27 yd. Field Goal (8-66, 4:17) J.Landry 2 yd. pass from B.Mayfield (C.Parkey kick) (9-59, 4:32) K.Lamm 1 yd. pass from B.Mayfield (C.Parkey kick) (6-21, 3:13) C.Davis 17 yd. pass from B.Mayfield (C.Parkey kick) (4-74, 1:42) D.Peoples-Jones 75 yd. pass from B.Mayfield (C.Parkey kick) (11-90, 5:38) N.Chubb 1 yd. run (C.Parkey kick) (9-65, 3:22) M.Pruitt 22 yd. pass from R.Tannehill (run failed) (3-75, 1:08) M.Pruitt 3 yd. fumble recovery (R.Tannehill run (6-61, 2:10) C.Parkey 43 yd. Field Goal (8-50, 3:39) J.McNichols 1 yd. run (S.Gostkowski kick) (15-91, 4:20) C.Batson 8 yd. pass from R.Tannehill (S.Gostkowski kick) (4-13, 0:20) | Titans 7 7 14 14 21 28 35 38 38 38 45 Browns 3 10 17 17 24 31 38 38 38 38 41 41 41 | |
| Game 11 Team Titans Colts Titans Colts Titans Titans Titans Colts Titans Titans Colts Colts Titans Titans Browns Browns Browns Browns Browns Browns Browns Titans Browns Titans Browns Titans Browns Titans Browns Titans Browns Titans Browns Titans Titans Titans Titans Titans Titans Titans Titans Titans | 1: Titans | © Colt Time 9:12 2:34 0:29 12:51 1:41 0:20 0:44 13:23 2:34 2:29 © Tite Time 13:23 14:56 13:14 13:04 5:55 13:52 9:08 12:23 0:28 © Jagu Time | Play Description (Drive Plays-Yards, Time) D.Henry 12 yd. run (S.Gostkowski kick) (10-75, 5:48) T.Burton 11 yd. pass from P.Rivers (R.Blankenship kick) (12-75, 6:38) A.Brown 69 yd. pass from R.Tannehill (S.Gostkowski kick) (4-75, 2:25) J.Brissett 1 yd. run (R.Blankenship kick) (6-75, 2:18) D.Henry 1 yd. run (S.Gostkowski kick) (8-65, 3:29) D.Henry 11 yd. run (S.Gostkowski kick) (8-66, 3:29) D.Henry 11 yd. run (S.Gostkowski kick) (5-44, 0:53) S.Gostkowski 49 yd. Field Goal (8-32, 4:54) J.Brissett 1 yd. run (run failed) (9-75, 2:21) T.Hilton 5 yd. pass from P.Rivers (pass failed) (11-94, 3:21) A.Brown 42 yd. kickoff return (S.Gostkowski kick) (0-0, 0:05) Ins., Dec. 6, 2020 Play Description (Drive Plays-Yards, Time) C.Parkey 27 yd. Field Goal (8-66, 4:17) J.Landry 2 yd. pass from B.Mayfield (C.Parkey kick) (9-59, 4:32) K.Lamm 1 yd. pass from B.Mayfield (C.Parkey kick) (6-21, 3:13) C.Davis 17 yd. pass from R.Tannehill (S.Gostkowski kick) (4-74, 1:42) D.Peoples-Jones 75 yd. pass from B.Mayfield (C.Parkey kick) (1-75, 0:10) R.Higgins 17 yd. pass from B.Mayfield (C.Parkey kick) (11-90, 5:38) N.Chubb 1 yd. run (C.Parkey kick) (9-65, 3:22) M.Pruitt 22 yd. pass from R.Tannehill (run failed) (3-75, 1:08) M.Pruitt 3 yd. fumble recovery (R.Tannehill run) (6-61, 2:10) C.Parkey 43 yd. Field Goal (8-50, 3:39) J.McNichols 1 yd. run (S.Gostkowski kick) (15-91, 4:20) C.Batson 8 yd. pass from R.Tannehill (S.Gostkowski kick) (4-13, 0:20) Play Description (Drive Plays-Yards, Time) | Titans 7 7 7 14 14 21 28 35 38 38 45 Browns 3 10 17 17 24 31 38 38 38 38 41 41 41 41 Titans | J |
| Game 11 Tream Titans Colts Titans Colts Titans Titans Titans Colts Colts Titans Titans Colts Colts Titans Titans Titans Browns Browns Browns Browns Titans Browns Titans Browns Titans Browns Titans Browns Titans Titans Titans Titans Titans Titans Titans Titans Titans Titans Titans Titans Titans Titans Titans | 1: Titans Qtr 1 | © Colt Time 9:12 2:34 0:09 12:51 1:41 0:20 0:44 2:29 0:45 13:23 3:19 10:43 3:19 13:52 9:08 5:29 0:28 0:28 0:28 0:28 0:28 0:28 0:28 0:28 | Play Description (Drive Plays-Yards, Time) D.Henry 12 yd. run (S.Gostkowski kick) (10-75, 5:48) T.Burton 11 yd. pass from P.Rivers (R.Blankenship kick) (12-75, 6:38) A.Brown 69 yd. pass from R.Tannehill (S.Gostkowski kick) (4-75, 2:25) J.Brissett 1 yd. run (R.Blankenship kick) (6-75, 2:18) D.Henry 1 yd. run (S.Gostkowski kick) (8-65, 3:29) D.Henry 11 yd. run (S.Gostkowski kick) (9-86, 2:44) R.Tannehill 1 yd. run (S.Gostkowski kick) (5-44, 0:53) S.Gostkowski 49 yd. Field Goal (8-32, 4:54) J.Brissett 1 yd. run (run failed) (9-75, 2:21) T.Hilton 5 yd. pass from P.Rivers (pass failed) (11-94, 3:21) A.Brown 42 yd. kickoff return (S.Gostkowski kick) (0-0, 0:05) Ins, Dec. 6, 2020 Play Description (Drive Plays-Yards, Time) C.Parkey 27 yd. Field Goal (8-66, 4:17) J.Landry 2 yd. pass from B.Mayfield (C.Parkey kick) (9-59, 4:32) K.Lamm 1 yd. pass from B.Mayfield (C.Parkey kick) (6-21, 3:13) C.Davis 17 yd. pass from B.Mayfield (C.Parkey kick) (4-74, 1:42) D.Peoples-Jones 75 yd. pass from B.Mayfield (C.Parkey kick) (1-75, 0:10) R.Higgins 17 yd. pass from B.Mayfield (C.Parkey kick) (11-90, 5:38) N.Chubb 1 yd. run (C.Parkey kick) (9-65, 3:22) M.Pruitt 22 yd. pass from R.Tannehill (run failed) (3-75, 1:08) M.Pruitt 3 yd. fumble recovery (R.Tannehill run) (6-61, 2:10) C.Parkey 43 yd. Field Goal (8-50, 3:39) J.McNichols 1 yd. run (S.Gostkowski kick) (15-91, 4:20) C.Batson 8 yd. pass from R.Tannehill (S.Gostkowski kick) (4-13, 0:20) Play Description (Drive Plays-Yards, Time) A.Brown 37 yd. pass from R.Tannehill (S.Gostkowski kick) (3-57, 1:12) | Titans 7 7 7 14 14 21 28 35 38 38 38 45 Browns 3 10 17 17 24 31 38 38 38 41 41 41 Titans | J |
| Game 11 Team Titans Colts Titans Colts Titans Titans Titans Titans Colts Titans Titans Colts Titans Titans Titans Colts Titans Titans Titans Titans Browns Browns Browns Browns Browns Titans Titans Titans Titans Game 13 Titans Titans Titans Jaguars | 1: Titans Qtr 1 1 1 2 2 2 2 3 4 4 4 4 2: Browns Qtr 1 1 2 2 2 3 3 4 4 4 8: Titans (Qtr 1 1 2 | @ Colt Time 9:12 2:34 0:09 12:51 6:15 1:41 0:20 0:44 2:29 @ Titae 10:43 3:19 14:56 6:55 1:352 9:08 5:29 1:23 0:28 @ Jagu Time 2 Jagu Time 3:27 5:66 3:27 | Play Description (Drive Plays-Yards, Time) D.Henry 12 yd. run (S.Gostkowski kick) (10-75, 5:48) T.Burton 11 yd. pass from P.Rivers (R.Blankenship kick) (12-75, 6:38) A.Brown 69 yd. pass from R.Tannehill (S.Gostkowski kick) (4-75, 2:25) J.Brissett 1 yd. run (R.Blankenship kick) (6-75, 2:18) D.Henry 1 yd. run (S.Gostkowski kick) (8-65, 3:29) D.Henry 11 yd. run (S.Gostkowski kick) (6-86, 2:44) R.Tannehill 1 yd. run (S.Gostkowski kick) (5-44, 0:53) S.Gostkowski 49 yd. Field Goal (8-32, 4:54) J.Brissett 1 yd. run (run failed) (9-75, 2:21) T.Hilton 5 yd. pass from P.Rivers (pass failed) (11-94, 3:21) A.Brown 42 yd. kickoff return (S.Gostkowski kick) (0-0, 0:05) Ins., Dec. 6, 2020 Play Description (Drive Plays-Yards, Time) C.Parkey 27 yd. Field Goal (8-66, 4:17) J.Landry 2 yd. pass from B.Mayfield (C.Parkey kick) (9-59, 4:32) K.Lamm 1 yd. pass from B.Mayfield (C.Parkey kick) (6-21, 3:13) C.Davis 17 yd. pass from R.Tannehill (S.Gostkowski kick) (4-74, 1:42) D.Peoples-Jones 75 yd. pass from B.Mayfield (C.Parkey kick) (1-75, 0:10) R.Higgins 17 yd. pass from B.Mayfield (C.Parkey kick) (11-90, 5:38) N.Chubb 1 yd. run (C.Parkey kick) (6-65, 3:22) M.Pruitt 22 yd. pass from R.Tannehill (run failed) (3-75, 1:08) M.Pruitt 3 yd. fumble recovery (R.Tannehill run) (6-61, 2:10) C.Parkey 43 yd. Field Goal (8-50, 3:39) J.McNichols 1 yd. run (S.Gostkowski kick) (15-91, 4:20) C.Batson 8 yd. pass from R.Tannehill (S.Gostkowski kick) (4-13, 0:20) Play Description (Drive Plays-Yards, Time) A.Brown 37 yd. pass from R.Tannehill (S.Gostkowski kick) (3-57, 1:12) A.Rosas 53 yd. Field Goal (4-5, 0:55) | Titans 7 7 7 14 14 21 28 35 38 38 38 45 Browns 3 10 17 17 24 31 38 38 41 41 41 41 Titans 7 7 | J |
| Game 11 Tream Titans Colts Titans Colts Titans Titans Titans Titans Colts Colts Colts Colts Colts Titans Browns Browns Browns Browns Browns Browns Browns Browns Browns Browns Browns Browns Browns Browns Browns Titans Game 13 Team Titans Jaguars Titans Jaguars Titans | 1: Titans Qtr 1 1 1 2 2 2 3 4 4 4 2: Browns Qtr 1 1 2 2 2 2 3 4 4 4 8: Titans (Qtr 1 2 2 2 2 2 2 2 2 2 2 2 2 2 2 2 2 2 2 | @ Colt Time 9:12 2:34 0:09 12:51 6:15 1:41 0:20 0:44 13:23 2:29 @ Titte Time 10:43 3:19 14:56 6:55 19:08 5:29 1:23 0:28 | Play Description (Drive Plays-Yards, Time) D.Henry 12 yd. run (S.Gostkowski kick) (10-75, 5:48) T.Burton 11 yd. pass from P.Rivers (R.Blankenship kick) (12-75, 6:38) A.Brown 69 yd. pass from R.Tannehill (S.Gostkowski kick) (4-75, 2:25) J.Brissett 1 yd. run (R.Blankenship kick) (6-75, 2:18) D.Henry 1 yd. run (S.Gostkowski kick) (8-65, 3:29) D.Henry 11 yd. run (S.Gostkowski kick) (8-86, 2:44) R.Tannehill 1 yd. run (S.Gostkowski kick) (5-44, 0:53) S.Gostkowski 49 yd. Field Goal (8-32, 4:54) J.Brissett 1 yd. run (run failed) (9-75, 2:21) T.Hilton 5 yd. pass from P.Rivers (pass failed) (11-94, 3:21) A.Brown 42 yd. kickoff return (S.Gostkowski kick) (0-0, 0:05) Ins., Dec. 6, 2020 Play Description (Drive Plays-Yards, Time) C.Parkey 27 yd. Field Goal (8-66, 4:17) J.Landry 2 yd. pass from B.Mayfield (C.Parkey kick) (9-59, 4:32) K.Lamm 1 yd. pass from B.Mayfield (C.Parkey kick) (6-21, 3:13) C.Davis 17 yd. pass from B.Mayfield (C.Parkey kick) (6-21, 3:13) C.Davis 17 yd. pass from B.Mayfield (C.Parkey kick) (1-75, 0:10) R.Higgins 17 yd. pass from B.Mayfield (C.Parkey kick) (11-90, 5:38) N.Chubb 1 yd. run (C.Parkey kick) (9-65, 3:22) M.Pruitt 22 yd. pass from R.Tannehill (run failed) (3-75, 1:08) M.Pruitt 3 yd. fumble recovery (R.Tannehill run) (6-61, 2:10) C.Parkey 43 yd. Field Goal (8-50, 3:39) J.McNichols 1 yd. run (S.Gostkowski kick) (15-91, 4:20) C.Batson 8 yd. pass from R.Tannehill (S.Gostkowski kick) (4-13, 0:20) ars, Dec. 13, 2020 Play Description (Drive Plays-Yards, Time) A.Brown 37 yd. pass from R.Tannehill (S.Gostkowski kick) (3-57, 1:12) A.Rosas 53 yd. Field Goal (4-5, 0:55) D.Henry 36 yd. run (S.Gostkowski kick) (5-75, 2:43) | Titans 7 7 7 14 14 14 21 28 35 38 38 38 45 Browns 3 10 17 17 24 31 38 38 38 41 41 41 41 Titans 7 7 | J |
| Game 11 Titans Colts Titans Colts Titans Titans Colts Titans Titans Colts Titans Titans Colts Colts Titans Titans Browns Browns Browns Browns Browns Browns Titans Browns Browns Browns Titans Browns Game 13 Titans | 1: Titans Qtr 1 | © Colt Time 9:12 2:34 0:29 12:51 1:41 0:20 0:44 13:23 2:34 2:29 © Titte Time 10:43 3:14 13:04 6:55 13:52 9:08 12:3 0:28 © Jagu Time 7:56 3:27 0:44 0:00 | Play Description (Drive Plays-Yards, Time) D.Henry 12 yd. run (S.Gostkowski kick) (10-75, 5:48) T.Burton 11 yd. pass from P.Rivers (R.Blankenship kick) (12-75, 6:38) A.Brown 69 yd. pass from R.Tannehill (S.Gostkowski kick) (4-75, 2:25) J.Brissett 1 yd. run (R.Blankenship kick) (6-75, 2:18) D.Henry 1 yd. run (S.Gostkowski kick) (8-65, 3:29) D.Henry 11 yd. run (S.Gostkowski kick) (8-66, 2:44) R.Tannehill 1 yd. run (S.Gostkowski kick) (5-44, 0:53) S.Gostkowski 49 yd. Field Goal (8-32, 4:54) J.Brissett 1 yd. run (run failed) (9-75, 2:21) T.Hilton 5 yd. pass from P.Rivers (pass failed) (11-94, 3:21) A.Brown 42 yd. kickoff return (S.Gostkowski kick) (0-0, 0:05) Ims, Dec. 6, 2020 Play Description (Drive Plays-Yards, Time) C.Parkey 27 yd. Field Goal (8-66, 4:17) J.Landry 2 yd. pass from B.Mayfield (C.Parkey kick) (9-59, 4:32) K.Lamm 1 yd. pass from B.Mayfield (C.Parkey kick) (6-21, 3:13) C.Davis 17 yd. pass from R.Tannehill (S.Gostkowski kick) (4-74, 1:42) D.Peoples-Jones 75 yd. pass from B.Mayfield (C.Parkey kick) (1-75, 0:10) R.Higgins 17 yd. pass from B.Mayfield (C.Parkey kick) (11-90, 5:38) N.Chubb 1 yd. run (C.Parkey kick) (9-65, 3:22) M.Pruitt 22 yd. pass from R.Tannehill (run failed) (3-75, 1:08) M.Pruitt 23 yd. fumble recovery (R.Tannehill run) (6-61, 2:10) C.Parkey 43 yd. Field Goal (8-50, 3:39) J.McNichols 1 yd. run (S.Gostkowski kick) (15-91, 4:20) C.Batson 8 yd. pass from R.Tannehill (S.Gostkowski kick) (4-13, 0:20) Play Description (Drive Plays-Yards, Time) A.Brown 37 yd. pass from R.Tannehill (S.Gostkowski kick) (3-57, 1:12) A.Rosas 53 yd. Field Goal (4-5, 0:55) D.Henry 36 yd. run (S.Gostkowski kick) (5-75, 2:43) S.Gostkowski 53 yd. Field Goal (4-5, 0:55) | Titans 7 7 7 14 14 21 28 35 38 38 38 45 Browns 3 10 17 17 24 31 38 38 38 38 41 41 41 41 Titans 7 7 7 14 17 | J |
| Game 11 Tream Titans Colts Titans Colts Titans Titans Titans Titans Colts Colts Colts Colts Colts Titans Browns Browns Browns Browns Browns Browns Browns Browns Browns Browns Browns Browns Browns Browns Browns Titans Game 13 Team Titans Jaguars Titans Jaguars Titans | 1: Titans Qtr 1 1 1 2 2 2 3 4 4 4 2: Browns Qtr 1 1 2 2 2 2 3 4 4 4 8: Titans (Qtr 1 2 2 2 2 2 2 2 2 2 2 2 2 2 2 2 2 2 2 | @ Colt Time 9:12 2:34 0:09 12:51 6:15 1:41 0:20 0:44 13:23 2:29 @ Titte Time 10:43 3:19 14:56 6:55 19:08 5:29 1:23 0:28 | Play Description (Drive Plays-Yards, Time) D.Henry 12 yd. run (S.Gostkowski kick) (10-75, 5:48) T.Burton 11 yd. pass from P.Rivers (R.Blankenship kick) (12-75, 6:38) A.Brown 69 yd. pass from R.Tannehill (S.Gostkowski kick) (4-75, 2:25) J.Brissett 1 yd. run (R.Blankenship kick) (6-75, 2:18) D.Henry 1 yd. run (S.Gostkowski kick) (8-65, 3:29) D.Henry 11 yd. run (S.Gostkowski kick) (8-86, 2:44) R.Tannehill 1 yd. run (S.Gostkowski kick) (5-44, 0:53) S.Gostkowski 49 yd. Field Goal (8-32, 4:54) J.Brissett 1 yd. run (run failed) (9-75, 2:21) T.Hilton 5 yd. pass from P.Rivers (pass failed) (11-94, 3:21) A.Brown 42 yd. kickoff return (S.Gostkowski kick) (0-0, 0:05) Ins., Dec. 6, 2020 Play Description (Drive Plays-Yards, Time) C.Parkey 27 yd. Field Goal (8-66, 4:17) J.Landry 2 yd. pass from B.Mayfield (C.Parkey kick) (9-59, 4:32) K.Lamm 1 yd. pass from B.Mayfield (C.Parkey kick) (6-21, 3:13) C.Davis 17 yd. pass from B.Mayfield (C.Parkey kick) (6-21, 3:13) C.Davis 17 yd. pass from B.Mayfield (C.Parkey kick) (1-75, 0:10) R.Higgins 17 yd. pass from B.Mayfield (C.Parkey kick) (11-90, 5:38) N.Chubb 1 yd. run (C.Parkey kick) (9-65, 3:22) M.Pruitt 22 yd. pass from R.Tannehill (run failed) (3-75, 1:08) M.Pruitt 3 yd. fumble recovery (R.Tannehill run) (6-61, 2:10) C.Parkey 43 yd. Field Goal (8-50, 3:39) J.McNichols 1 yd. run (S.Gostkowski kick) (15-91, 4:20) C.Batson 8 yd. pass from R.Tannehill (S.Gostkowski kick) (4-13, 0:20) ars, Dec. 13, 2020 Play Description (Drive Plays-Yards, Time) A.Brown 37 yd. pass from R.Tannehill (S.Gostkowski kick) (3-57, 1:12) A.Rosas 53 yd. Field Goal (4-5, 0:55) D.Henry 36 yd. run (S.Gostkowski kick) (5-75, 2:43) | Titans 7 7 7 14 14 14 21 28 35 38 38 38 45 Browns 3 10 17 17 24 31 38 38 38 41 41 41 41 Titans 7 7 | Ji |

TITANS-BRONCOS: GAME SUMMARY



Week 1: Titans 16, Broncos 14

Monday, Sept. 14, 2020 • 8:20 p.m. MT • Empower Field at Mile High



GAME RECAP

In Week 1 of the 2020 NFL season, the Titans traveled to Denver to take on the Broncos on Monday Night Football. Tennessee won by a score of 16-14.

Denver got on the board first with a 10-play, 63-yard scoring drive. Broncos RB Melvin Gordon III and QB Drew Lock each rushed for a first down, and Lock tossed a 12-yard pass to Broncos WR Jerry Jeudy to help move the chains. Ultimately, Lock connected with Broncos TE Noah Fant for a nine-yard score and an early 7-0 lead.

In the second quarter at the Denver 21-yard line, Lock tossed a two-yard pass to Gordon III, but S Kevin Byard forced a fumble and the ball was recovered by DL Jeffery Simmons. Tennessee took possession and capitalized on the turnover. RB Derrick Henry contributed 13 yard on the ground as QB Ryan Tannehill hit TE MyCole Pruitt for a one-yard touchdown to tie the game, 7-7.

On the ensuing Denver drive, the Broncos drove into Titans territory but were denied a score. On first-and-goal at the Tennessee two-yard line, Broncos RB Phillip Lindsay gained one yard on the ground, but Denver was stopped on the following three downs. On fourth down, Lock tossed a shovel pass to Broncos TE Jake Butt, who was taken down by Simmons and DL DaQuan Jones for no gain to preserve the score.

In the second half, the Titans took the lead with a 15-play, 82-yard scoring drive. Tannehill completed two first-down passes to WR Corey Davis, one to WR Adam Humphries, and Henry added one rushing first down before Tannehill threw a one-yard touchdown pass to TE Jonnu Smith. The extra point attempt was no good as the Titans pulled ahead, 13-7. The Broncos responded on the ensuing possession with a scoring drive of their own. Gordon III rushed for a gain of 25, and Jeudy contributed a 21-yard reception before Gordon ran in a oneyard score as the Broncos retook the lead, 14-13.

Late in the fourth quarter, the Titans offense moved efficiently down the field for an 83-yard scoring drive that took 2:48 to complete. With 17 seconds remaining in regulation, K Stephen Gostkowski tacked on a 25-yard field goal to put the Titans ahead, 16-14. Tennessee's defense preserved the score and the Titans opened up the season with a primetime victory.

| SCORING | | | | | | |
|-----------|---|---|---|---|-------|--|
| | 1 | 2 | 3 | 4 | Final | |
| Tennessee | 0 | 7 | 0 | 9 | 16 | |
| Denver | 7 | 0 | 0 | 7 | 14 | |

| ORING PLAY | TIME |
|---|--|
| ant 9 yd. pass from D.Lock (B.McManus kick) | 1-0:26 |
| ruitt 1 yd. pass from R.Tannehill (S.Gostkowski kick) | 2-9:21 |
| nith 1 yd. pass from R.Tannehill (kick failed, wl) | 4-13:49 |
| fordon 1 yd. run (B.McManus kick) | 4-9:08 |
| ostkowski 25 yd. Field Goal | 4-0:17 |
| | ant 9 yd. pass from D.Lock (B.McManus kick) ruitt 1 yd. pass from R.Tannehill (S.Gostkowski kick) nith 1 yd. pass from R.Tannehill (kick failed, wl) ordon 1 yd. run (B.McManus kick) |

Missed FGs: S. Gostkowski 47WR, 44B, 42WL

Attendance: 0 Time of Game: 3:06

Weather: 79°, Mostly Clear, Wind SE 10 mph

Referee: Scott Novak



TEAM STATISTICS

| | Titans | Broncos |
|----------------------------|----------|---------|
| TOTAL FIRST DOWNS | 26 | 19 |
| THIRD DOWN EFFICIENCY | 7-16-44% | 3-9-33% |
| FOURTH DOWN EFFICIENCY | 1-1-100% | 0-1-0% |
| TOTAL NET YARDS | 377 | 323 |
| Plays - Avg. | 78-4.8 | 59-5.5 |
| NET YARDS RUSHING | 130 | 107 |
| Rushes - Avg. | 34-3.8 | 26-4.1 |
| NET YARDS PASSING | 247 | 216 |
| Sacks - Yards Lost | 1-2 | 0-0 |
| PASS ATT-COMP-INT | 43-29-0 | 33-22-0 |
| PUNTS - Avg. | 4-51.0 | 5-46.4 |
| Net Punting Average | 47.0 | 42.6 |
| PUNT RETURNS - Yards | 3-19 | 2-16 |
| KICKOFF RETURNS - Yards | 1-19 | 0-0 |
| INTERCEPTIONS - Yards | 0-0 | 0-0 |
| PENALTIES Number and Yards | 5-37 | 5-56 |
| FUMBLES - Lost | 0-0 | 4-1 |
| TOUCHDOWNS | 2 | 2 |
| EXTRA POINTS Made-Attempts | 1-2 | 2-2 |
| RED ZONE EFFICIENCY | 2-3-67% | 2-3-67% |
| GOAL TO GO EFFICIENCY | 2-2-100% | 1-2-50% |
| SAFETIES | 0 | 0 |
| GIVEAWAYS | 0 | 1 |
| TAKEAWAYS | 1 | 0 |
| TIME OF POSSESSION | 32:40 | 27:20 |

| TITANS STARTERS | BRO | BRONCOS STARTERS | | | | | | | |
|-------------------|--------|------------------|-----|-----|--------------|---------|----|------------|--|
| OFFENSE | DEFENS | E | OFF | ENS | E | DEFENSE | | | |
| WR 84 C.Davis | DB 35 | C.Jackson | LT | 72 | G.Bolles | DE | 96 | S.Harris | |
| TE 81 J.Smith | NT 90 | D.Jones | LG | 66 | D.Risner | NT | 98 | M.Purcell | |
| LT 77 T.Lewan | DT 98 | J.Simmons | С | 79 | L.Cushenberr | yDE | 99 | J.Casey | |
| RT 76 R.Saffold | OLB 99 | J.Clowney | RG | 61 | G.Glasgow | SLB | 97 | J.Attaochu | |
| C 60 B.Jones | ILB 54 | R.Evans | RT | 68 | E.Wilkinson | WLB | 55 | B.Chubb | |
| RG 64 N.Davis | ILB 55 | J.Brown | TE | 87 | N.Fant | ILB | 45 | A.Johnson | |
| RT 71 D.Kelly | OLB 58 | H.Landry | WR | 81 | T.Patrick | ILB | 47 | J.Jewell | |
| TE 85 M.Pruitt | CB 33 | J.Joseph | RB | 25 | M.Gordon | LCB | 21 | A.Bouye | |
| WR 11 A.Brown | SS 24 | K.Vaccaro | QB | 3 | D.Lock | RCB | 29 | B.Callahan | |
| QB 17 R.Tannehill | FS 31 | K.Byard | WR | 17 | D.Hamilton | SS | 22 | K.Jackson | |
| RB 22 D.Henry | CB 21 | M.Butler | RB | 30 | P.Lindsay | FS | 31 | J.Simmons | |

| TITANS INDIVIDUAL STATISTICS | | | | | | | | | | |
|------------------------------|-----|-----|-----|----|----|--|--|--|--|--|
| Rushing | Att | Yds | Avg | Lg | TD | | | | | |
| D.Henry | 31 | 116 | 3.7 | 13 | 0 | | | | | |

D.Henry 0 R.Tannehill 3 14 47 11 Total 34 130 3.8 13 0 Passing Att Cmp Yds TD Lg IN

249 2 23 0 97.9 R.Tannehill 29 Total 29 249 23 0 97.9

| Receiving | No | Yds | Avg | Lg | TD |
|--------------|----|-----|------|----|----|
| C.Davis | 7 | 101 | 14.4 | 23 | 0 |
| A.Humphries | 6 | 47 | 7.8 | 10 | 0 |
| A.Brown | 5 | 39 | 7.8 | 12 | 0 |
| J.Smith | 4 | 36 | 9.0 | 22 | 1 |
| D.Henry | 3 | 15 | 5.0 | 6 | 0 |
| A.Firkser | 2 | 5 | 2.5 | 6 | 0 |
| K.Blasingame | 1 | 5 | 5.0 | 5 | 0 |
| M.Pruitt | 1 | 1 | 1.0 | 1 | 1 |
| Total | 29 | 249 | 8.6 | 23 | 2 |
| | | | | | |

Interceptions No Yds Avg Lg TD

Leading Tacklers (Press Box Totals)

K. Byard 9-8-1; K. Vaccaro 6-5-1; J. Brown 5-3-2

Sacks: None

FF: K. Byard 1; J. Kalu 1 FR: J. Simmons 1

BRONCOS INDIVIDUAL STATISTICS

| Rushing | Att | Yds | Avg | Lg | TD |
|-----------|-----|-----|-----|----|----|
| M.Gordon | 15 | 78 | 5.2 | 25 | 1 |
| P.Lindsay | 7 | 24 | 3.4 | 10 | 0 |
| D.Lock | 3 | 5 | 1.7 | 3 | 0 |
| R.Freeman | 1 | 0 | 0.0 | 0 | 0 |
| Total | 26 | 107 | 4.1 | 25 | 1 |

Passing **Passing** Att Cmp Yds TD Lg IN D.Lock 33 22 216 1 31 0 95.0 Total 22 216 1 31 0 95.0

| Receiving | No | Yds | Avg | Lg | TD |
|-------------|----|-----|------|----|----|
| N.Fant | 5 | 81 | 16.2 | 31 | 1 |
| J.Jeudy | 4 | 56 | 14.0 | 25 | C |
| T.Patrick | 4 | 29 | 7.3 | 15 | C |
| M.Gordon | 3 | 8 | 2.7 | 8 | (|
| D.Hamilton | 1 | 18 | 18.0 | 18 | (|
| R.Freeman | 1 | 12 | 12.0 | 12 | (|
| P.Lindsay | 1 | 11 | 11.0 | 11 | (|
| T.Cleveland | 1 | 7 | 7.0 | 7 | (|
| J.Butt | 1 | 0 | 0.0 | 0 | (|
| N.Vannett | 1 | -6 | -6.0 | -6 | (|
| Total | 22 | 216 | 9.8 | 31 | 1 |

Interceptions None

Leading Tacklers (Press Box Totals)

A. Johnson 12-8-4; B. Callahan 8-6-2; J. Jewell 8-5-3

No Yds Avg Lg TD

Sacks: J. Attaochu 1 FF: None FR: None

TITANS-JAGUARS: GAME SUMMARY



Week 2: Titans 33, Jaguars 30 Sunday, Sept. 20, 2020 • 12:00 p.m. CT • Nissan Stadium



In Week 2 of the 2020 season, the Titans hosted the Jacksonville Jaguars for their home opener and won by a score of 33-30. Tennessee advanced to 2-0 on the season for the first time since 2008.

The Titans opened up the game with a three-play scoring drive that elapsed 98 seconds. QB Ryan Tannehill's first pass of the game went 63 yards to TE Jonnu Smith, and two plays later Smith caught a 13-yard score for an early 7-0 Titans lead. On the following Jacksonville possession, rookie CB Kristian Fulton picked off Jaguars QB Gardner Minshew II and returned the ball 44 yards. Tennessee capitalized on the turnover as Tannehill threw a nine-yard touchdown to WR Corey Davis, 14-7 Titans. Jacksonville then responded with a touchdown drive of their own. Minshew II hit Jaguars WR DJ Chark Jr. for a 45-yard gain before ultimately tossing a 19-yard touchdown to Jaguars TE Tyler Eifert to cut the score in half, 14-7.

In the second quarter Tennessee extended its lead on another touchdown by Smith. Tannehill threw a four-yard score to Smith for a 21-7 advantage. Both teams successfully added a field goal each to make it 24-10 with the Titans ahead heading into halftime.

Jacksonville had the ball to begin the second half and quickly inched closer to the Titans with a 14-play scoring drive. Jaguars RB **James Robinson** scurried into the end zone on a 17-yard rush to make it a 24-17 game. On the ensuing Tennessee possession, RB **Derrick Henry** contributed a 14-yard gain and Davis caught a 17-yard pass to move the chains. Facing pressure and absorbing a hit as he threw the ball, Tannehill launched an 18-yard touchdown pass to WR **Adam Humphries**. The extra point was no good as Tennessee pulled out ahead, 30-17.

On the ensuing Jacksonville drive, Minshew II led his offense on a 75-yard scoring drive that resulted in a two-yard touchdown reception by Jaguars WR **Keelan Cole Sr.** Jacksonville's extra point attempt failed, 30-23 Titans.

In the fourth quarter, Jacksonville tied the game 30-30. After two catches for 32 yards contributed by Jaguars WR **Chris Conley**, Minshew was able to hit Jaguars RB **Chris Thompson** for a 14-yard touchdown to knot the score.

For the second consecutive week, Tannehill engineered a game-winning drive for

Tennessee. Beginning at their own 40-yard line, the Titans moved down to the Jacksonville 31-yard line to allow K **Stephen Gostkowski** the opportunity to convert the go-ahead 49-yard field goal with 1:36 remaining in the game, 33-30. The Jaguars offense took the field with a minute and a half to go and DT **Jeffery Simmons** tipped a Minshew II seonc-down pass that was intercepted by outside linebacker **Harold Landry III** to preserve a Titans victory.

| SCORING | | | | | |
|--------------|----|----|---|----|-------|
| | 1 | 2 | 3 | 4 | Final |
| Jacksonville | 7 | 3 | 7 | 13 | 30 |
| Tennessee | 14 | 10 | 6 | 3 | 33 |

| TEAM | SCORING PLAY | TIME |
|---------|---|---------|
| Titans | J.Smith 13 yd. pass from R.Tannehill (S.Gostkowski kick) | 1-13:22 |
| Titans | C.Davis 9 yd. pass from R.Tannehill (S.Gostkowski kick) | 1-5:43 |
| Jaguars | T.Eifert 19 yd. pass from G.Minshew (J.Lambo kick) | 1-3:43 |
| Titans | J.Smith 4 yd. pass from R.Tannehill (S.Gostkowski kick) | 2-1:47 |
| Jaguars | J.Lambo 35 yd. Field Goal | 2-0:12 |
| Titans | S.Gostkowski 51 yd. Field Goal | 2-0:00 |
| Jaguars | J.Robinson 17 yd. run (J.Lambo kick) | 3-7:04 |
| Titans | A.Humphries 18 yd. pass from R.Tannehill (kick failed, hlu) | 3-2:04 |
| Jaguars | K.Cole 2 yd. pass from G.Minshew (kick failed, hru) | 4-14:16 |
| Jaguars | C.Thompson 14 yd. pass from G.Minshew (J.Lambo kick) | 4-7:25 |
| Titans | S.Gostkowski 49 yd. Field Goal | 4-1:36 |

Missed FGs: None Attendance: 0 Time of Game: 2:59

Weather: 72°, Sunny, Wind WE 5 mph

Referee: Clay Martin



TEAM STATISTICS

| | Jaguars | Titans |
|----------------------------|-----------|----------|
| TOTAL FIRST DOWNS | 30 | 23 |
| THIRD DOWN EFFICIENCY | 10-14-71% | 7-11-64% |
| FOURTH DOWN EFFICIENCY | 1-1-100% | 0-0-0% |
| TOTAL NET YARDS | 480 | 354 |
| Plays - Avg. | 74-6.5 | 59-6.0 |
| NET YARDS RUSHING | 165 | 123 |
| Rushes - Avg. | 27-6.1 | 34-3.6 |
| NET YARDS PASSING | 315 | 231 |
| Sacks - Yards Lost | 2-24 | 1-8 |
| PASS ATT-COMP-INT | 45-30-2 | 24-18-0 |
| PUNTS - Avg. | 2-40.0 | 3-40.7 |
| Net Punting Average | 40.0 | 40.7 |
| PUNT RETURNS - Yards | 1-0 | 1-0 |
| KICKOFF RETURNS - Yards | 1-0 | 4-54 |
| INTERCEPTIONS - Yards | 0-0 | 2-44 |
| PENALTIES Number and Yards | 8-60 | 4-30 |
| FUMBLES - Lost | 2-0 | 0-0 |
| TOUCHDOWNS | 4 | 4 |
| EXTRA POINTS Made-Attempts | 3-4 | 3-4 |
| RED ZONE EFFICIENCY | 4-5-80% | 4-4-100% |
| GOAL TO GO EFFICIENCY | 1-1-100% | 1-1-100% |
| SAFETIES | 0 | 0 |
| GIVEAWAYS | 2 | 0 |
| TAKEAWAYS | 0 | 2 |
| TIME OF POSSESSION | 33:22 | 26:38 |

| JAC | JAGUARS STARTERS | | | | | TITA | TITANS STARTERS | | | | | |
|-----|------------------|----------------|-------|-----|-------------|------|-----------------|--------------|-----|---------|------------|--|
| OFF | ENS | E | DEFE | NSE | | OFF | OFFENSE | | | DEFENSE | | |
| WR | 17 | D.Chark | DE | 41 | J.Allen | WR | 84 | C.Davis | DE | 94 | J.Crawford | |
| LT | 74 | C.Robinson | NT | 95 | A.Jones | TE | 81 | J.Smith | NT | 90 | D.Jones | |
| G | 68 | A.Norwell | DT | 90 | T.Bryan | LT | 77 | T.Lewan | DT | 98 | J.Simmons | |
| С | 65 | B.Linder | DE | 96 | A.Gotsis | RT | 76 | R.Saffold | OLB | 99 | J.Clowney | |
| G | 60 | A.Cann | WLB | 44 | M.Jack | С | 60 | B.Jones | ILB | 54 | R.Evans | |
| LT | 75 | J.Taylor | MLB | 47 | J.Schobert | RG | 64 | N.Davis | ILB | 55 | J.Brown | |
| TE | 80 | J.O'Shaughness | y SLB | 48 | L.Jacobs | RT | 71 | D.Kelly | OLB | 58 | H.Landry | |
| QB | 15 | G.Minshew | CB | 37 | T.Herndon | FB | 41 | K.Blasingame | eCB | 33 | J.Joseph | |
| RB | 30 | J.Robinson | FS | 42 | A.Wingard | WR | 14 | K.Raymond | SS | 24 | K.Vaccaro | |
| TE | 88 | T.Eifert | SS | 29 | J.Jones | QB | 17 | R.Tannehill | FS | 31 | K.Byard | |
| TE | 86 | B.Ellefson | CB | 23 | C.Henderson | RB | 22 | D.Henry | CB | 21 | M.Butler | |

JAGUARS INDIVIDUAL STATISTICS

| Rushing | | Att | Yds | Avg | | Lg | TD |
|------------|-----|-----|-----|-----|----|----|------|
| J.Robinson | | 16 | 102 | 6.4 | | 39 | 1 |
| L.Shenault | | 5 | 37 | 7.4 | | 14 | 0 |
| G.Minshew | | 4 | 19 | 4.8 | | 11 | 0 |
| C.Thompson | | 2 | 7 | 3.5 | | 5 | 0 |
| Total | | 27 | 165 | 6.1 | | 39 | 1 |
| Passing | Att | Cmp | Yds | TD | Lg | IN | Rt |
| G.Minshew | 45 | 30 | 339 | 3 | 45 | 2 | 92.7 |
| Total | 45 | 30 | 339 | 3 | 45 | 2 | 92.7 |

| Receiving | No | Yds | Avg | Lg | TD |
|-----------------|----|-----|------|----|----|
| K.Cole | 6 | 58 | 9.7 | 23 | 1 |
| D.Chark | 4 | 84 | 21.0 | 45 | 0 |
| C.Conley | 4 | 48 | 12.0 | 24 | 0 |
| J.O'Shaughnessy | 4 | 40 | 10.0 | 13 | 0 |
| T.Eifert | 3 | 36 | 12.0 | 19 | 1 |
| L.Shenault | 3 | 35 | 11.7 | 14 | 0 |
| C.Thompson | 3 | 20 | 6.7 | 14 | 1 |
| J.Robinson | 3 | 18 | 6.0 | 6 | 0 |
| Total | 30 | 339 | 11.3 | 45 | 3 |
| | | | | | |

No Yds Avg Lg TD

NOTIC

Interceptions

Leading Tacklers (Press Box Totals)

M. Jack 11-6-5; J. Schobert 10-6-4; A. Wingard 9-7-2

Sacks: K. Chaisson 1 FF: None FR: None

TITANS INDIVIDUAL STATISTICS

| Rushing | Att | Yds | Avg | Lg | TD |
|-------------|-----|-----|------|----|----|
| D.Henry | 25 | 84 | 3.4 | 14 | 0 |
| R.Tannehill | 4 | 12 | 3.0 | 8 | 0 |
| C.Batson | 1 | 11 | 11.0 | 11 | 0 |
| S.Perry | 2 | 9 | 4.5 | 6 | 0 |
| J.McNichols | 2 | 7 | 3.5 | 4 | 0 |
| Total | 34 | 123 | 3.6 | 14 | 0 |

| Passing | Att | Cmp | Yds | TD | Lg | IN | Rt |
|-------------|-----|-----|-----|----|----|-----|------|
| R.Tannehill | 24 | 18 | 239 | 4 | 63 | 014 | 45.7 |
| Total | 24 | 18 | 239 | 4 | 63 | 01 | 45.7 |

No Yds Avg Lg TD

| Interceptions | No | Yds | Avg | Lg | TD |
|---------------|----|-----|------|----|----|
| Total | 18 | 239 | 13.3 | 63 | 4 |
| C.Batson | 2 | 26 | 13.0 | 18 | 0 |
| C.Davis | 3 | 36 | 12.0 | 17 | 1 |
| A.Firkser | 4 | 45 | 11.3 | 16 | 0 |
| J.Smith | 4 | 84 | 21.0 | 63 | 2 |
| A.Humphries | 5 | 48 | 9.6 | 18 | 1 |

| Interceptions | No | Yds | Avg | Lg | TD |
|---------------|----|-----|------|----|----|
| K. Fulton | 1 | 44 | 44.0 | 44 | 0 |
| H. Landry | 1 | 0 | 0.0 | 0 | 0 |
| Total | 2 | 44 | 22.0 | 44 | 0 |

Leading Tacklers (Press Box Totals)

K. Vaccaro 11-10-1; M. Butler 11-8-3; R. Evans 7-6-1

Sacks: K. Vaccaro 1; J. Crawford 1

FF: None FR: None

Receiving

TITANS-VIKINGS: GAME SUMMARY



Week 3: Titans 31, Vikings 30 Sunday, Sept. 27, 2020 • 12:00 p.m. CT • U.S. Bank Stadium



In Week 3 of the 2020 season, the Titans traveled to Minnesota to face the Vikings and won by a score of 31-30. K **Stephen Gostkowski** was a career-best six-for-six on field goals and RB **Derrick Henry** added two rushing scores to propel the Titans to a 3-0 start.

Tennessee put up a 54-yard scoring drive on their opening possession. WR Kalif Raymond made a 44-yard catch to move the chains as Gostkowski converted a 39-yard field goal for an early 3-0 lead. Later in the first quarter, CB Johnathan Joseph forced Vikings RB Dalvin Cook to fumble the ball and LB Rashaan Evans recovered the fumble. Evans scooped the ball up and ran 25 yards to the Minnesota 20-yard line to set the Titans up in position for a 31-yard field goal. Tennessee moved ahead, 6-0. On the ensuing Minnesota possession, the Vikings put together a seven-play, 76-yard scoring drive. Vikings QB Kirk Cousins connected with Vikings WR Justin Jefferson for an 11-yard gain before Cook took off for a 39-yard rushing score. Minnesota took the lead, 7-6.

In the second quarter, QB Ryan Tannehill threw an interception in the end zone to Vikings S Harrison Smith. Minnesota capitalized on the turnover and produced an 88-yard scoring drive, which was capped with a 16-yard touchdown reception by Vikings WR Adam Thielen for a 14-6 Minnesota advantage. Each team tacked on a field goal in the second quarter to make it a 17-9 game heading into halftime.

In the third quarter, Tennessee inched closer to Minnesota with a 51-yard field goal to make it a 17-12 game. However, on the ensuing Vikings possession Cousins threw a 71-yard touchdown pass to Jefferson as Minnesota extended the lead, 24-12.

On the following Tennessee drive, WR **Corey Davis** contributed a 38-yard reception to give Tennessee a first down at the Minnesota eight-yard line. Ultimately, Henry ran into the end zone on a one-yard score to make it a 24-19 game. After forcing the Vikings to punt on their next possession, Tennessee put together another scoring drive. With a 61-yard catch contributed by Raymond, Henry again rushed for a one-yard score to give Tennessee the lead. The Titans were unsuccessful on a two-point conversion attempt and took the lead, 25-24.

The Vikings retook the lead with a 10-play, 75-yard scoring drive. Cousins connected with Vikings TE **Kyle Rudolph** for a three-yard touchdown, but Minnesota's two-point conversion attempt failed as the Vikings took a 30-25 advantage.

Trailing by five points, the Titans engineered a 10-play scoring drive on that saw Gost-

kowski nail a 54-yard field goal to make it a 30-28 game. After forcing the Vikings to punt, Tennessee added another field goal on its next possession as Gostkowski's 55-yard kick gave the Titans a 31-30 lead with just under two minutes left to play.

With Minnesota facing a fourth-and-24 from their own 26-yard line, and Tennessee looking to preserve a lead, Cousins threw a pass deep right and it was intercepted by DB **Amani Hooker** to seal a Titans victory.

| SCOKING | | | | | | |
|-----------|---------------|-------------|-------------|-----------|----------------|---------|
| | 1 | 2 | 3 | 4 | Final | |
| Tennessee | 6 | 3 | 16 | 6 | 31 | |
| Minnesota | 7 | 10 | 7 | 6 | 30 | |
| TEAM | SCORING PI | _AY | | | | TIME |
| Titans | S.Gostkowsk | i 39 yd. F | ield Goal | | | 1-11:44 |
| Titans | S.Gostkowsk | i 31 yd. F | ield Goal | | | 1-6:01 |
| Vikings | D.Cook 39 yo | l. run (D.E | Bailey kick |) | | 1-2:43 |
| Vikings | A.Thielen 16 | yd. pass | from K.Co | usins (D | Bailey kick) | 2-8:56 |
| Titans | S.Gostkowsk | i 30 yd. F | ield Goal | | | 2-3:18 |
| Vikings | D.Bailey 41 y | d. Field C | Goal | | | 2-1:41 |
| Titans | S.Gostkowsk | i 51 yd. F | ield Goal | | | 3-8:57 |
| Vikings | J.Jefferson 7 | 1 yd. pass | from K.C | ousins (I | D.Bailey kick) | 3-8:04 |
| Titans | D.Henry 1 yd | . run (S.G | ostkowski | i kick) | | 3-3:53 |
| Titans | D.Henry 1 yd | . run (pas | s failed) | | | 3-1:22 |
| Vikings | K.Rudolph 3 | yd. pass f | rom K.Co | usins (pa | iss failed) | 4-10:17 |
| Titans | S.Gostkowsk | i 54 yd. F | ield Goal | | | 4-6:31 |
| Titans | S.Gostkowsk | i 55 yd. F | ield Goal | | | 4-1:44 |

Missed FGs: D. Bailey 49WR

Attendance: 0 Time of Game: 3:10 Weather: Indoors Referee: Clete Blakeman



TEAM STATISTICS

| | Titans | Vikings |
|----------------------------|----------|----------|
| TOTAL FIRST DOWNS | 23 | 22 |
| THIRD DOWN EFFICIENCY | 3-13-23% | 4-10-40% |
| FOURTH DOWN EFFICIENCY | 1-1-100% | 0-1-0% |
| TOTAL NET YARDS | 444 | 464 |
| Plays - Avg. | 73-6.1 | 62-7.5 |
| NET YARDS RUSHING | 134 | 226 |
| Rushes - Avg. | 35-3.8 | 33-6.8 |
| NET YARDS PASSING | 310 | 238 |
| Sacks - Yards Lost | 1-11 | 2-13 |
| PASS ATT-COMP-INT | 37-23-1 | 27-16-2 |
| PUNTS - Avg. | 3-47.7 | 3-44.0 |
| Net Punting Average | 41.0 | 42.3 |
| PUNT RETURNS - Yards | 2-5 | 0-0 |
| KICKOFF RETURNS - Yards | 1-30 | 2-47 |
| INTERCEPTIONS - Yards | 2-8 | 1-16 |
| PENALTIES Number and Yards | 4-45 | 3-20 |
| FUMBLES - Lost | 2-0 | 2-1 |
| TOUCHDOWNS | 2 | 4 |
| EXTRA POINTS Made-Attempts | 1-2 | 3-4 |
| RED ZONE EFFICIENCY | 2-4-50% | 2-2-100% |
| GOAL TO GO EFFICIENCY | 2-2-100% | 1-1-100% |
| SAFETIES | 0 | 0 |
| GIVEAWAYS | 1 | 3 |
| TAKEAWAYS | 3 | 1 |
| TIME OF POSSESSION | 31:32 | 28:28 |

| TITANS | STARTERS | | | | VIKI | NGS | STARTERS | | | |
|--------|-------------|------|-----|------------|------|-----|-------------|------|-----|-------------|
| OFFENS | SE . | DEFE | NSE | | OFF | ENS | E | DEFE | NSE | |
| WR 84 | C.Davis | DE | 94 | J.Crawford | WR | 18 | J.Jefferson | LE | 95 | I.Odenigbo |
| TE 81 | J.Smith | NT | 90 | D.Jones | LT | 71 | R.Reiff | NT | 93 | S.Stephen |
| LT 77 | T.Lewan | DT | 98 | J.Simmons | LG | 78 | D.Dozier | DT | 94 | J.Johnson |
| LG 76 | R.Saffold | OLB | 99 | J.Clowney | С | 56 | G.Bradbury | RE | 91 | Y.Ngakoue |
| C 60 | B.Jones | ILB | 54 | R.Evans | RG | 73 | D.Samia | SLB | 50 | E.Wilson |
| RG 64 | N.Davis | ILB | 55 | J.Brown | RT | 75 | B.O'Neill | MLB | 54 | E.Kendricks |
| RT 71 | D.Kelly | OLB | 58 | H.Landry | TE | 82 | K.Rudolph | CB | 29 | K.Boyd |
| WR 10 | A.Humphries | CB | 33 | J.Joseph | WR | 19 | A.Thielen | LCB | 20 | J.Gladney |
| QB 17 | R.Tannehill | SS | 24 | K.Vaccaro | QB | 8 | K.Cousins | RCB | 24 | H.Hill |
| RB 22 | D.Henry | FS | 31 | K.Byard | HB | 33 | D.Cook | SS | 22 | H.Smith |
| WR 13 | C.Batson | СВ | 21 | M.Butler | FB | 30 | C.Ham | FS | 41 | A.Harris |

| WR 13 C.Ba | tson | CB 2 | 21 M. | .Butler | | | | | | |
|-------------------------------------|--------|-------|-------|---------|------|--|--|--|--|--|
| TITANS INDIVIDUAL STATISTICS | | | | | | | | | | |
| Rushing | Att | Yds | Avq | Lq | TD | | | | | |
| D.Henry | 26 | 119 | 4.6 | 16 | 2 | | | | | |
| R.Tannehill | 4 | 9 | 2.3 | 10 | 0 | | | | | |
| D.Evans | 3 | 9 | 3.0 | 4 | 0 | | | | | |
| A.Humphries | 1 | 0 | 0.0 | 0 | 0 | | | | | |
| K.Raymond | 1 | -3 | -3.0 | -3 | 0 | | | | | |
| Total | 35 | 134 | 3.8 | 16 | 2 | | | | | |
| Passing | Att Cm | p Yds | TD | Lg IN | Rt | | | | | |
| R.Tannehill | 37 2 | 3 321 | | | 78.8 | | | | | |
| Total | 37 2 | 3 321 | 0 | 61 1 | 78.8 | | | | | |
| Receiving | No | Yds | Avq | La | TD | | | | | |
| C.Davis | 5 | 69 | 13.8 | 38 | 0 | | | | | |
| J.Smith | 5 | 61 | 12.2 | 21 | 0 | | | | | |
| A.Humphries | 4 | 41 | 10.3 | 23 | Ō | | | | | |
| K.Raymond | 3 | 118 | 39.3 | 61 | 0 | | | | | |
| M.Pruitt | 2 | 16 | 8.0 | 10 | 0 | | | | | |
| D.Henry | 2 | 11 | 5.5 | 6 | 0 | | | | | |
| J.McNichols | 1 | 5 | 5.0 | 5 | 0 | | | | | |
| R.Tannehill | 1 | 0 | 0.0 | 0 | 0 | | | | | |
| Total | 23 | 321 | 14.0 | 61 | 0 | | | | | |
| Interceptions | No | Yds | Avg | Lg | TD | | | | | |
| J.Joseph | 1 | 5 | 5.0 | 5 | 0 | | | | | |
| A.Hooker | 1 | 3 | 3.0 | 3 | 0 | | | | | |
| Total | 2 | 8 | 4.0 | 5 | 0 | | | | | |
| Leading Tacklers (Press Boy Totals) | | | | | | | | | | |

Leading Tacklers (Press Box Totals)

J. Brown 8-6-2; J. Joseph 7-7-0; R. Evans 7-4-3

Sacks: J. Simmons 1; K. Fulton 1 FF: J. Joseph 1 FR: R. Evans 1

| VIKINGS | INDIVIDUAL | STATISTICS |
|---------|------------|------------|

| Rushing | | Att | Yds | Avg | | Lg | TD |
|------------|-----|-----|------|-----|----|----|------|
| D.Cook | | 22 | 181 | 8.2 | | 39 | 1 |
| A.Mattison | | 8 | 27 | 3.4 | | 15 | 0 |
| K.Cousins | | 2 | 14 | 7.0 | | 14 | 0 |
| A.Thielen | | 1 | 4 | 4.0 | | 4 | 0 |
| Total | | 33 | 226 | 6.8 | | 39 | 1 |
| Passing | Att | Cmp | Yds | TD | Lg | IN | Rt |
| K.Cousins | 27 | 16 | 251 | 3 | 71 | 2 | 96.4 |
| Total | 27 | 16 | 251 | 3 | 71 | 2 | 96.4 |
| Danalalaa | | NI- | V-I- | A | | | TD |

| Receiving | No | Yds | Avg | Lg | TD |
|---------------|----|-----|------|----|----|
| J.Jefferson | 7 | 175 | 25.0 | 71 | 1 |
| A.Thielen | 3 | 29 | 9.7 | 16 | 1 |
| D.Cook | 2 | 18 | 9.0 | 15 | 0 |
| K.Rudolph | 2 | 11 | 5.5 | 8 | 1 |
| C.Ham | 1 | 11 | 11.0 | 11 | 0 |
| C.Beebe | 1 | 7 | 7.0 | 7 | 0 |
| Total | 16 | 251 | 15.7 | 71 | 3 |
| | | | | | |
| Interceptions | No | Yds | Avg | Lg | TD |
| H.Smith | 1 | 16 | 16.0 | 16 | 0 |
| Total | 1 | 16 | 16.0 | 16 | 0 |

Leading Tacklers (Press Box Totals)

E. Kendricks 10-6-4; H. Smith 9-6-3; A. Harris 8-6-2

Sacks: Y. Ngakoue 1 FF: Y. Ngakoue FR: None

TITANS-BILLS: GAME SUMMARY



Week 5: Titans 42, Bills 16 Tuesday, Oct. 13, 2020 • 6:05 p.m. CT • Nissan Stadium

TEAM



TIME

In Week 5 of the 2020 season, the Titans hosted the Buffalo Bills for a Tuesday night matchup that was rescheduled due to Tennessee's COVID-19 outbreak. With just two days of practice before the game after Saint Thomas Sports Park was closed, and 16 days since their Week 3 contest, the Titans used three takeaways and six total touchdowns to beat the Bills by a score of 42-16.

Buffalo had possession of the ball to begin the game, but on the third play, Bills QB Josh Allen threw an interception to CB Malcolm Butler who returned the ball 29 yards to the Buffalo 16-yard line. Tennessee quickly took a 7-0 lead as QB Ryan Tannehill tossed a 16-yard touchdown strike to WR A.J. Brown. On their ensuing possession, Buffalo put together a 76-yard scoring drive that culminated in Allen throwing a three-yard touchdown to Bills WR Isaiah McKenzie to tie the game, 7-7. Later in the first quarter, WR Kalif Raymond recorded a 40-yard punt return to put the Titans in good field position at the Buffalo 30-yard line, and he also contributed a 20-yard catch on the drive. Ultimately, RB Derrick Henry ran in a one-yard score for a 14-7 lead.

In the second quarter, Buffalo added a 10-play scoring drive with Bills TE Dawson Knox, Bills WR Stefon Diggs and Bills WR Gabriel Davis contributing first down receptions. However, the Titans defense kept Buffalo at bay and forced them to settle for a 43-yard field goal to make it 14-10. Later in the second quarter, the Titans put together a 90-yard scoring drive to close out the first half of the game on top. Henry and Tannehill rushed for first downs and Brown added a 12-yard gain before Tannehill took the ball into the end zone himself for a 10-yard touchdown and a 21-10 halftime lead.

On Buffalo's opening drive of the second half, the Bills drove from their own three-yard line to the Tennessee 33-yard line. However, Allen threw his second pick of the day to Butler, who intercepted the ball at the Tennessee 20-yard line and returned it a career-long 68 yards. Tennessee took possession in the red zone and capitalized as Tannehill threw a four-yard touchdown to TE Jonnu Smith for a 28-10 advantage.

In the fourth quarter, Buffalo tacked on a 90-yard scoring drive with assistance by two first-down receptions by Bills WR Cole Beasley. Allen connected with Bills RB T.J. Yeldon for a 22-yard score, but Buffalo's two-point conversion attempt failed as Allen threw an incompletion. Buffalo cut Tennessee's lead to 28-16. However, Tennessee then constructed back-to-back scoring drives. First came an 11-play, 75-yard scoring drive that saw Tannehill

contribute a 23-yard rushing gain before Henry capped the drive with a nine-yard touchdown for a 35-16 lead. On the ensuing kickoff, LB David Long Jr. caused Bills WR Andre Roberts to fumble the return and it was recovered by CB Kareem Orr. Tennessee took possession at the Buffalo 18-yard line and capitalized on the third turnover of the night as Smith caught a seven-yard touchdown. The Titans took a 42-16 lead to seal a victory and hand Buffalo it's first loss of the season.

| SCORING | | | | | |
|-----------|---|----|---|----|-------|
| | 1 | 2 | 3 | 4 | Final |
| Buffalo | 7 | 3 | 0 | 6 | 16 |
| Tennessee | 7 | 14 | 7 | 14 | 42 |
| | | | | | |

| I E AIVI | SCORING I EAT | I IIVI L |
|----------|---|-----------|
| Titans | A.Brown 16 yd. pass from R.Tannehill (S.Gostkowski kick | ()1-12:45 |
| Bills | I.McKenzie 3 yd. pass from J.Allen (T.Bass kick) | 1-6:02 |
| Titans | D.Henry 1 yd. run (S.Gostkowski kick) | 2-13:54 |
| Bills | T.Bass 43 yd. Field Goal | 2-8:35 |
| Titans | R.Tannehill 10 yd. run (S.Gostkowski kick) | 2-0:16 |
| Titans | J.Smith 4 yd. pass from R.Tannehill (S.Gostkowski kick) | 3-1:49 |
| Bills | T.Yeldon 22 yd. pass from J.Allen (pass failed) | 4-10:00 |
| Titans | D.Henry 9 yd. run (S.Gostkowski kick) | 4-3:57 |
| Titans | J.Smith 7 yd. pass from R.Tannehill (S.Gostkowski kick) | 4-1:59 |
| | | |

Missed FGs: None Attendance: 8,403 Time of Game: 2:55 Weather: 73°, W N 3mph Referee: Carl Cheffers

SCORING PLAY



TEAM STATISTICS

| | Bills | Titans |
|----------------------------|-----------|----------|
| TOTAL FIRST DOWNS | 23 | 25 |
| THIRD DOWN EFFICIENCY | 13-17-76% | 6-10-60% |
| FOURTH DOWN EFFICIENCY | 0-0-0% | 1-1-100% |
| TOTAL NET YARDS | 370 | 334 |
| Plays - Avg. | 69-5.4 | 62-5.4 |
| NET YARDS RUSHING | 95 | 139 |
| Rushes - Avg. | 22-4.3 | 34-4.1 |
| NET YARDS PASSING | 275 | 195 |
| Sacks - Yards Lost | 1-10 | 0-0 |
| PASS ATT-COMP-INT | 46-29-2 | 28-21-0 |
| PUNTS - Avg. | 2-64.0 | 3-42.7 |
| Net Punting Average | 44.0 | 43.0 |
| PUNT RETURNS - Yards | 11 | 2-40 |
| KICKOFF RETURNS - Yards | 6-138 | 2-35 |
| INTERCEPTIONS - Yards | 0-0 | 2-97 |
| PENALTIES Number and Yards | 10-56 | 6-46 |
| FUMBLES - Lost | 2-1 | 0-0 |
| TOUCHDOWNS | 2 | 6 |
| EXTRA POINTS Made-Attempts | 1-2 | 6-6 |
| RED ZONE EFFICIENCY | 2-2-100% | 6-6-100% |
| GOAL TO GO EFFICIENCY | 0-0-0% | 4-4-100% |
| SAFETIES | 0 | 0 |
| GIVEAWAYS | 3 | 0 |
| TAKEAWAYS | 0 | 3 |
| TIME OF POSSESSION | 32:24 | 27:36 |

| BIL | LS S | TARTERS | | | | TITA | NS | STARTERS | | | |
|-----|-----------------|--------------|-----|---------|------------|------|---------|-------------|-----|----|------------|
| OFF | OFFENSE DEFENSE | | OFF | OFFENSE | | | DEFENSE | | | | |
| LT | 73 | D.Dawkins | LDE | 93 | T.Murphy | TE | 87 | G.Swaim | DE | 94 | J.Crawford |
| LG | 70 | C.Ford | DT | 91 | E.Oliver | TE | 81 | J.Smith | NT | 90 | D.Jones |
| C | 60 | M.Morse | DT | 99 | H.Phillips | LT | 77 | T.Lewan | OLB | 99 | J.Clowney |
| RG | 66 | B.Winters | RDE | 55 | J.Hughes | LG | 76 | R.Saffold | ILB | 54 | R.Evans |
| RT | 75 | Da.Williams | MLB | 49 | T.Edmunds | С | 60 | B.Jones | ILB | 55 | J.Brown |
| TE | 88 | D.Knox | WLB | 53 | T.Dodson | RG | 64 | N.Davis | OLB | 58 | H.Landry |
| QB | 17 | J.Allen | NCB | 47 | C.Lewis | RT | 71 | D.Kelly | CB | 35 | C.Jackson |
| RB | 26 | D.Singletary | FS | 31 | D.Marlowe | WR | 14 | K.Raymond | CB | 33 | J.Joseph |
| WR | 14 | S.Diggs | RCB | 29 | J.Norman | TE | 86 | A.Firkser | SS | 24 | K.Vaccaro |
| WR | 13 | G.Davis | S | 21 | J.Poyer | QB | 17 | R.Tannehill | FS | 31 | K.Byard |
| WR | 19 | I.McKenzie | SS | 23 | M.Hyde | RB | 22 | D.Henry | СВ | 21 | M.Butler |

| WR 13 G.Da WR 19 I.Mcl | | S 2 SS 2 | | oyer Iyde | | | | | | | |
|---|-----------------------------------|---|--|---|---------------------------------|--|--|--|--|--|--|
| BILLS INDIVIDUAL STATISTICS | | | | | | | | | | | |
| Rushing | Att | Yds | Avg | Lg | TD | | | | | | |
| T.Yeldon | 7 | 52 | 7.4 | 34 | 0 | | | | | | |
| D.Singletary | 11 | 25 | 2.3 | 6 | 0 | | | | | | |
| J.Allen | 4 | 18 | 4.5 | 7 | 0 | | | | | | |
| Total | 22 | 95 | 4.3 | 34 | 0 | | | | | | |
| Passing | Att Cm | yds | TD L | a IN | Rt | | | | | | |
| J.Allen | 41 20 | | | | 77.6 | | | | | | |
| M.Barkley | 5 3 | 3 22 | 0 1 | 1 0 | 70.4 | | | | | | |
| Total | 46 29 | 285 | 2 2 | 2 2 | 76.8 | | | | | | |
| | | V I. | | | | | | | | | |
| Receiving | No 10 | Yds | Avg | Lg 19 | <u>TD</u> | | | | | | |
| S.Diggs C.Beasley | 10 6 | 106 53 | 10.6 8.8 | 19 | 0 | | | | | | |
| C Beasley | | | | | | | | | | | |
| | - | | | | | | | | | | |
| G.Davis | 5 | 58 | 11.6 | 15 | 0 | | | | | | |
| G.Davis I.McKenzie | 5 4 | 58 7 | 11.6 1.8 | 15 9 | 0 | | | | | | |
| G.Davis I.McKenzie T.Yeldon | 5 4 1 | 58 7 22 | 11.6 1.8 22.0 | 15 9 22 | 0 1 1 | | | | | | |
| G.Davis I.McKenzie T.Yeldon A.Roberts | 5 4 1 1 | 58 7 22 16 | 11.6 1.8 22.0 16.0 | 15 9 22 16 | 0 1 1 0 | | | | | | |
| G.Davis I.McKenzie T.Yeldon A.Roberts D.Knox | 5 4 1 1 | 58 7 22 16 15 | 11.6 1.8 22.0 16.0 15.0 | 15 9 22 16 15 | 0 1 1 0 0 | | | | | | |
| G.Davis I.McKenzie T.Yeldon A.Roberts D.Knox D.Singletary | 5 4 1 1 1 | 58 7 22 16 15 8 | 11.6 1.8 22.0 16.0 15.0 8.0 | 15 9 22 16 15 8 | 0 1 1 0 0 | | | | | | |
| G.Davis I.McKenzie T.Yeldon A.Roberts D.Knox | 5 4 1 1 | 58 7 22 16 15 | 11.6 1.8 22.0 16.0 15.0 | 15 9 22 16 15 | 0 1 1 0 0 | | | | | | |
| G.Davis I.McKenzie T.Yeldon A.Roberts D.Knox D.Singletary Total Interceptions | 5 4 1 1 1 | 58 7 22 16 15 8 | 11.6 1.8 22.0 16.0 15.0 8.0 | 15 9 22 16 15 8 | 0 1 1 0 0 | | | | | | |
| G.Davis I.McKenzie T.Yeldon A.Roberts D.Knox D.Singletary Total | 5 4 1 1 1 29 | 58 7 22 16 15 8 285 | 11.6 1.8 22.0 16.0 15.0 8.0 9.8 | 15 9 22 16 15 8 22 | 0 1 1 0 0 0 2 | | | | | | |
| G.Davis I.McKenzie T.Yeldon A.Roberts D.Knox D.Singletary Total Interceptions | 5 4 1 1 1 29 No | 58 7 22 16 15 8 285 Yds | 11.6 1.8 22.0 16.0 15.0 8.0 9.8 Avg | 15 9 22 16 15 8 22 | 0 1 1 0 0 0 2 | | | | | | |

7-7-0

Sacks: None FF: None FR: None

| TITANS | INDIVIDUAL | . STATISTICS |
|--------|------------|--------------|

| Rushing | Att | Yds | Avg | Lç | TD. |
|---------------|--------|-------|------|------|-----------|
| D.Henry | 19 | 57 | 3.0 | 12 | 2 2 |
| R.Tannehill | 4 | 42 | 10.5 | 23 | 3 1 |
| J.McNichols | 9 | 28 | 3.1 | 7 | 7 0 |
| D.Evans | 2 | 12 | 6.0 | ç | 0 |
| Total | 34 | 139 | 4.1 | 23 | 3 |
| Passing | Att Cm | yds | TD | Lg I | N Rt |
| R.Tannehill | 28 2 | | 3 | | 0129.3 |
| Total | 28 2 | 1 195 | 3 | 20 | 0129.3 |
| | | | | | |
| Receiving | No | Yds | Avg | Lg | <u>TD</u> |
| A.Brown | 7 | 82 | 11.7 | 16 | 3 1 |
| J.Smith | 5 | 40 | 8.0 | 14 | 1 2 |
| A.Firkser | 3 | 19 | 6.3 | 12 | |
| K.Raymond | 2 | 26 | 13.0 | 20 | 0 |
| C.Hollister | 1 | 12 | 12.0 | 12 | 2 0 |
| N.Westbrook | 1 | 7 | 7.0 | 7 | 7 0 |
| D.Henry | 1 | 6 | 6.0 | 6 | 0 6 |
| J.McNichols | 1 | 3 | 3.0 | 3 | - |
| Total | 21 | 195 | 9.3 | 20 |) 3 |
| | | | | | |
| Interceptions | No | Yds | Avg | Lç | |
| M. Butler | 2 | 97 | 48.5 | 68 | 3 0 |

Leading Tacklers (Press Box Totals)

R. Evans 9-7-2; M. Butler 7-6-1; J. Brown 5-3-2

48.5

Sacks: H. Landry 1 FF: J. Brown 1 FR: None

Total

TITANS-TEXANS: GAME SUMMARY



Week 6: Titans 42, Texans 36 Sunday, Oct. 18, 2020 • 12:00 p.m. CT • Nissan Stadium



In Week 6 of the 2020 season, the Titans hosted the division opponent Houston Texans and won in overtime by a score of 42-36. Tennessee set a franchise record with 601 net yards of offense, and posted just the fourth all-time NFL performance with a 200-yard rusher (RB Derrick Henry), 300-yard passer (QB Ryan Tannehill) and 100-yard receiver (TE Anthony Firkser) while advancing to 5-0 on

The Titans took an early 14-0 lead in the first quarter. First, Tannehill guided the team on an 80yard scoring drive that saw an 18-yard gain on the ground by Henry and first down receptions by WR A.J. Brown, WR Cameron Batson and Firkser. Tannehill threw a seven-yard touchdown to Firkser to put the Titans up, 7-0. On the following Tennessee possession, Henry contributed a 34-yard rush before Tannehill connected with Brown for a six-yard touchdown. The Titans moved ahead, 14-0.

In the second quarter, Houston responded with a touchdown of their own. Facing a third-and-one

at the Tennessee one-yard line, Texans RB David Johnson ran up the middle but was denied for no gain by LB Rashaan Evans and DT Jeffery Simmons. However, Houston was successful on the fourth-down attempt, as Texans QB Deshaun Watson threw a one-yard touchdown to Texans TE Darren Fells. Houston cut Tennessee's lead in half, 14-7.

On the ensuing Tennessee possession, the Titans constructed an 11-play scoring drive. WR Kalif Raymond caught a 20-yard ball to move the chains before WR Adam Humphries extended the lead to 21-7 with a 22-yard touchdown catch. As Houston got the ball back, the Texans were able to tack on a 38-yard field goal to make it a 21-10 game heading into halftime.

In the third quarter, Houston scored 13 points to take a 23-21 lead. First, Fells contributed catches of 11 and 35 yards to move the chains before David Johnson ran into the end zone for a one-yard score. On the ensuing drive, Tannehill was strip-sacked by Texans DE J.J. Watt and the ball was recovered by Texans OLB Jacob Martin at the Tennessee four-yard line. Houston capitalized on the turnover as Watson connected with Texans WR Randall Cobb for a four-yard touchdown. The extra point was no good as Houston took the lead, 23-21.

In the fourth quarter with the Titans trailing by two, the Tennessee offense took over at their own

six-yard line. On the first play of the drive, Henry promptly took the handoff and raced 94 yards for a go-ahead touchdown. Tannehill connected with WR Nick Westbrook-Ikhine for a successful two-point conversion to make it a 29-23 game.

Houston immediately responded and took the lead back on a two-play scoring drive. Watson threw

a 22-yard pass to Texans TE Pharaoh Brown before nailing Texans WR Will Fuller V for a 53-yard score and a 30-29 lead. As the Tennessee offense took the field needing to score, Tannehill was intercepted on a deep pass by Texans CB **Bradley Roby**. Houston took possession at their own 31-yard line and engineered a 15-play scoring drive that culminated in a one-yard touchdown pass from Watson to Texans WR Brandin Cooks. Houston elected to attempt a two-point conversion, but Watson's pass was incomplete after Simmons batted the ball, and the score remained 36-29.

Down seven points with under two minutes remaining in regulation, Tannehill took command of the offense and completed eight consecutive passes, including a game-tying seven-yard touchdown to Brown with four seconds left in regulation. After the successful extra point, the game was tied at 36-36 and heading for overtime.

After winning the coin toss, Tennessee had possession of the ball first. Henry took a short pass 53 yards to flip field position, and then at the Houston 27-yard line, RB $Jeremy\ McNichols\$ added a 17-yard rush. Ultimately, in Wildcat formation, Henry took the direct snap and ran into the end zone for a walk-off five-yard touchdown. Tennessee beat Houston by a score of 42-36 and advanced to a 5-0 record on the season.

| SCORING | | | | | | |
|-----------|-----------------|------------|------------|--------------|---------------|-------------|
| | 1 | 2 | 3 | 4 | ОТ | Final |
| Houston | 0 | 10 | 13 | 13 | 0 | 36 |
| Tennessee | e 14 | 7 | 0 | 15 | 6 | 42 |
| TEAM | SCORING PL | .AY | | | | TIME |
| Titans | A.Firkser 7 yd | . pass fro | m R.Tanı | nehill (S.G | ostkowski k | ick) 1-6:57 |
| Titans | A.Brown 6 yd. | pass fro | m R.Tann | ehill (S.G | ostkowski ki | ck) 1-0:12 |
| Texans | D.Fells 1 yd. p | oass from | D.Watso | n (K.Fairb | airn kick) | 2-8:56 |
| Titans | A.Humphries 2 | 2 yd. pass | from R.Ta | annehill (S. | Gostkowski k | ick) 2-3:34 |
| Texans | K.Fairbairn 38 | yd. Field | d Goal | | | 2-0:00 |
| Texans | Da.Johnson 1 | yd. run (| K.Fairbai | rn kick) | | 3-6:15 |
| Texans | R.Cobb 4 yd. | pass fror | n D.Watso | on (kick fa | iled, wl) | 3-4:35 |
| Titans | D.Henry 94 yo | d. run (R. | Tannehill- | N.Westbr | ook pass) | 4-9:23 |
| Texans | W.Fuller 53 yo | d. pass fr | om D.Wat | tson (K.Fa | irbairn kick) | 4-8:37 |
| Texans | B.Cooks 1 yd. | pass fro | m D.Wats | son (pass | failed) | 4-1:50 |
| Titans | A.Brown 7 yd. | pass fro | m R.Tann | ehill (S.G | ostkowski ki | ck) 4-0:04 |
| Titans | D.Henry 5 yd. | run | | | | 5-6:30 |

Missed FGs: S. Gostkowski 27B, 37WR

Attendance: 10.166 Time of Game: 3:12

Weather: 61°, Cloudy, wind S 10mph

Referee: Alex Kemp



TEAM STATISTICS

| | Texans | Titans |
|----------------------------|----------|----------|
| TOTAL FIRST DOWNS | 25 | 31 |
| THIRD DOWN EFFICIENCY | 7-14-50% | 6-10-60% |
| FOURTH DOWN EFFICIENCY | 3-3-100% | 0-0-0% |
| TOTAL NET YARDS | 412 | 601 |
| Plays - Avg. | 67-6.1 | 70-8.6 |
| NET YARDS RUSHING | 92 | 263 |
| Rushes - Avg. | 27-3.4 | 27-9.7 |
| NET YARDS PASSING | 320 | 338 |
| Sacks - Yards Lost | 2-15 | 2-26 |
| PASS ATT-COMP-INT | 38-28-0 | 41-30-1 |
| PUNTS - Avg. | 4-52.3 | 1-54.0 |
| Net Punting Average | 42.3 | 54.0 |
| PUNT RETURNS - Yards | 1-0 | 3-20 |
| KICKOFF RETURNS - Yards | 2-39 | 3-63 |
| INTERCEPTIONS - Yards | 1-0 | 0-0 |
| PENALTIES Number and Yards | 4-46 | 7-73 |
| FUMBLES - Lost | 0-0 | 1-1 |
| TOUCHDOWNS | 5 | 6 |
| EXTRA POINTS Made-Attempts | 3-5 | 5-5 |
| FIELD GOALS Made-Attempts | 1-1 | 0-2 |
| RED ZONE EFFICIENCY | 4-4-100% | 4-6-67% |
| GOAL TO GO EFFICIENCY | 4-4-100% | 3-3-100% |
| SAFETIES | 0 | 0 |
| GIVEAWAYS | 0 | 2 |
| TAKEAWAYS | 2 | 0 |
| TIME OF POSSESSION | 31:40 | 31:50 |

| TEXANS STARTERS TITANS STARTERS | | | | | | | | |
|---------------------------------|-----|-----------------|-----|-----|--------------|------|-----|-----------|
| OFFENSE | DEF | ENSE | OFF | ENS | E | DEFE | NSE | |
| QB 4 D.Watson | DE | 99 J.Watt | WR | 15 | N.Westbrook | NT | 90 | D.Jones |
| RB 31 Da.Johnson | DT | 92 B.Dunn | TE | 81 | J.Smith | DT | 98 | J.Simmons |
| TE 85 P.Brown | DE | 96 P.Hall | LT | 77 | T.Lewan | OLB | 99 | J.Clowney |
| WR 15 W.Fuller | LB | 91 C.Watkins | LG | 76 | R.Saffold | ILB | 54 | R.Evans |
| WR 13 B.Cooks | LB | 41 Z.Cunningham | С | 60 | B.Jones | ILB | 55 | J.Brown |
| TE 87 D.Fells | LB | 50 T.Adams | RG | 64 | N.Davis | OLB | 58 | H.Landry |
| LT 78 L.Tunsil | LB | 57 B.Scarlett | RT | 71 | D.Kelly | CB | 26 | K.Fulton |
| LG 64 S.Kelemete | CB | 21 B.Roby | FB | 41 | K.Blasingame | CB | 33 | J.Joseph |
| C 66 N.Martin | CB | 26 V.Hargreaves | WR | 11 | A.Brown | SS | 24 | K.Vaccaro |
| RG 73 Z.Fulton | S | 20 Ju.Reid | QB | 17 | R.Tannehill | FS | 31 | K.Byard |
| RT 71 T.Howard | S | 23 E.Murray | RB | 22 | D.Henry | СВ | 21 | M.Butler |

TEXANS INDIVIDUAL STATISTICS

| Rushing | | Att | Yds | Avg | | Lg | TD |
|---------------|-----|-----|-----|------|----|----|-----------|
| Da.Johnson | | 19 | 57 | 3.0 | | 11 | 1 |
| D.Watson | | 4 | 26 | 6.5 | | 11 | 0 |
| D.Johnson | | 4 | 9 | 2.3 | | 10 | 0 |
| Total | | 27 | 92 | 3.4 | | 11 | 1 |
| | | | | | | | |
| Passing | Att | Cmp | | TD | Lg | IN | <u>Rt</u> |
| D.Watson | 37 | 28 | 335 | 4 | 53 | 01 | 38.9 |
| R.Cobb | 1 | (| 0 (| 0 | 0 | 0 | 39.6 |
| Total | 38 | 28 | 335 | 4 | 53 | 01 | 35.3 |
| | | | | | | | |
| Receiving | | No | Yds | Avg | | Lg | TD |
| B.Cooks | | 9 | 68 | 7.6 | | 19 | 1 |
| W.Fuller | | 6 | 123 | 20.5 | | 53 | 1 |
| D.Fells | | 6 | 85 | 14.2 | | 35 | 1 |
| R.Cobb | | 3 | 17 | 5.7 | | 7 | 1 |
| P.Brown | | 2 | 28 | 14.0 | | 22 | 0 |
| Da.Johnson | | 1 | 12 | 12.0 | | 12 | 0 |
| D.Johnson | | 1 | 2 | 2.0 | | 2 | 0 |
| Total | | 28 | 335 | 12.0 | | 53 | 4 |
| | | | | | | | |
| Interceptions | | No | Yds | Avg | | Lg | TD |
| B. Roby | | 1 | 0 | 0.0 | | 0 | 0 |
| Total | | 1 | 0 | 0.0 | | 0 | 0 |
| | | | | | | | |

Leading Tacklers (Press Box Totals)

T. Adams 8-6-2; Z. Cunningham 8-2-6; P. Hall

Sacks: T. Adams 1; J. Watt 1 FF: J. Watt 1 FR: J. Martin 1

TITANS INDIVIDUAL STATISTICS

| Rushing | | Att | Yds | Avg | | Lg | TD |
|--------------------|-----|-----|-----|------|----|------------|------|
| D.Henry | | 22 | 212 | 9.6 | | 94 | 2 |
| J.McNichols | | 5 | 51 | 10.2 | | 20 | 0 |
| Total | | 27 | 263 | 9.7 | | 94 | 2 |
| Passing | Att | Cmp | Yds | TD | Lg | IN | Rt |
| R.Tannehill | 41 | 30 | 364 | 4 | 53 | 11 | 22.4 |
| Total | 41 | 30 | 364 | 4 | 53 | 11 | 22.4 |
| Receiving | | No | Yds | Avg | | Lg | TD |
| A.Firkser | | 8 | 113 | 14.1 | | 4 5 | 1 |
| | | - | 64 | 10.7 | | 22 | 1 |
| A.Humphries | | 6 | | | | | |
| A.Brown | | 5 | 56 | 11.2 | | 18 | 2 |
| K.Raymond | | 3 | 32 | 10.7 | | 20 | 0 |
| D.Henry | | 2 | 52 | 26.0 | | 53 | 0 |
| J.McNichols | | 2 | 11 | 5.5 | | 9 | 0 |
| G.Swaim | | 2 | 10 | 5.0 | | 8 | 0 |
| J.Smith | | 1 | 13 | 13.0 | | 13 | 0 |
| C.Batson | | 1 | 13 | 13.0 | | 13 | 0 |
| Total | | 30 | 364 | 12.1 | | 53 | 4 |
| Interceptions None | | No | Yds | Avg | | Lg | TD |
| ivone | | | | | | | |

Leading Tacklers (Press Box Totals)

J. Brown 10-4-6; M. Butler 8-8-0; K. Byard 8-6-2

Sacks: J. Simmons 1; D. Jones 1 FF: J. Brown 1 FR: None

TITANS-STEELERS: GAME SUMMARY



Week 7: Titans 24, Steelers 27 Sunday, Oct. 25, 2020 • 12:00 p.m. CT • Nissan Stadium



In Week 7 of the 2020 season the Titans hosted the Pittsburgh Steelers in a showdown between two undefeated teams, marking just the sixth contest in the Super Bowl era that featured two unbeaten squads in Week 7 or later. The game was initially scheduled for Week 4 but postponed after Tennessee's COVID-19 outbreak. Pittsburgh came out with a victory by a score of 27-24, handing the Titans their first loss of the season.

Pittsburgh got on the board on the team's opening possession with a 16-play drive. Steelers QB Ben Roethlisberger threw first down passes to Steelers WR Diontae Johnson and WR Ray-Ray McCloud, and Steelers RB James Conner added a first down on the ground before Roethlisberger connected with Johnson for an 11-yard touchdown as Pittsburgh took an early 7-0 lead.

In the second quarter, Pittsburgh doubled the lead with a 61-yard touchdown drive. Steelers TE Eric Ebron contributed a 22-yard reception, and Steelers WR JuJu Smith-Schuster added a 21-yard catch before Steelers RB Benny Snell Jr. scored on a one-yard touchdown rush to make it 14-0 Pittsburgh. On the ensuing Tennessee possession, the Titans replied with a touchdown drive of their own. QB Ryan Tannehill threw a 13-yard pass to WR A.J. Brown and a 19-yard gain to WR Adam Humphries before connecting with WR Corey Davis for a four-yard touchdown strike. Tennessee cut the lead, 14-7.

Pittsburgh added two more scores in the second quarter. First, Steelers RB **James Conner** accounted for 50 of the 55 yards on a possession that resulted in a 38-yard field goal. Next, McCloud returned a punt 57 yards to give Pittsburgh the ball at the Tennessee 17-yard line. Roethlisberger was able to toss a nine-yard touchdown to Johnson to make it a 24-7 game heading into halftime.

On the Steelers opening drive of the second half, Pittsburgh tacked on a 30-yard field goal for a 27-7 advantage, which ultimately became the only points scored by the Steelers in the second half. However, on the ensuing possession, Tannehill quickly found Brown for a 73-yard touchdown as Tennessee inched closer, 27-14.

Later in the third quarter, Roethlisberger's pass was tipped by DT **Jeffery Simmons** and caught by LB **Jayon Brown** at the Steelers 30-yard line. Tennessee capitalized on the turnover with a 51-yard field goal to make it a 27-17 game.

In the fourth quarter, Tennessee constructed a 70-yard scoring drive that featured RB **Derrick Henry** accounting for 43 yards. Ultimately, Henry dove into the end zone for a one-yard

touchdown to make it a one possession game, 27-24. On the following Pittsburgh possession, the Steelers drove from their own nine-yard line to the Tennessee 19-yard line. However, Roethlisberger threw an interception in the end zone to DB Amani Hooker for a touchack. With two and a half minutes remaining in regulation and the Titans trailing by three, Tennessee moved the ball efficiently from their own 25-yard line to the Pittsburgh 28-yard line. With 19 seconds remaining, K Stephen Gostkowski attempted a game-tying 45-yard field goal, but the kick went wide right as Pittsburgh handed Tennessee their first loss of the season. 27-24.

| SCORING | | | | | |
|------------|---|----|----|---|-------|
| | 1 | 2 | 3 | 4 | Final |
| Pittsburgh | 7 | 17 | 3 | 0 | 27 |
| Tennessee | 0 | 7 | 10 | 7 | 24 |

| ı | IEAW | SCORING PLAT | I IIVI 🗀 |
|---|----------|--|----------|
| | Steelers | D.Johnson 11 yd. pass from B.Roethlisberger (C.Boswell kick) | 1-5:42 |
| ı | Steelers | B.Snell 1 yd. run (C.Boswell kick) | 2-12:16 |
| ı | Titans | C.Davis 4 yd. pass from R.Tannehill (S.Gostkowski kick) | 2-5:26 |
| ı | Steelers | C.Boswell 38 yd. Field Goal | 2-2:50 |
| ı | Steelers | D.Johnson 9 yd. pass from B.Roethlisberger (C.Boswell kick) | 2-0:52 |
| ı | Steelers | C.Boswell 30 yd. Field Goal | 3-10:26 |
| ı | Titans | A.Brown 73 yd. pass from R.Tannehill (S.Gostkowski kick) | 3-9:36 |
| ı | Titans | S.Gostkowski 51 yd. Field Goal | 3-2:55 |
| ı | Titans | D.Henry 1 yd. run (S.Gostkowski kick) | 4-10:13 |
| | | | |

Missed FGs: S. Gostkowski 45WR

Attendance: 10,355

Time of Game: 3:06

Weather: 55°, Cloudy, wind NNW 3 mph

Referee: Shawn Hochuli



TEAM STATISTICS

| | Steelers | Titans |
|----------------------------|-----------|----------|
| TOTAL FIRST DOWNS | 23 | 15 |
| THIRD DOWN EFFICIENCY | 13-18-72% | 5-13-38% |
| FOURTH DOWN EFFICIENCY | 0-0-0% | 0-1-0% |
| TOTAL NET YARDS | 362 | 292 |
| Plays - Avg. | 74-4.9 | 56-5.2 |
| NET YARDS RUSHING | 94 | 82 |
| Rushes - Avg. | 25-3.8 | 23-3.6 |
| NET YARDS PASSING | 268 | 210 |
| Sacks - Yards Lost | 0-0 | 2-10 |
| PASS ATT-COMP-INT | 49-32-3 | 31-18-0 |
| PUNTS - Avg. | 2-50.0 | 4-60.5 |
| Net Punting Average | 47.5 | 39.8 |
| PUNT RETURNS - Yards | 3-83 | 1-5 |
| KICKOFF RETURNS - Yards | 1-17 | 3-43 |
| INTERCEPTIONS - Yards | 0-0 | 3-18 |
| PENALTIES Number and Yards | 8-69 | 7-73 |
| FUMBLES - Lost | 2-0 | 1-0 |
| TOUCHDOWNS | 3 | 3 |
| EXTRA POINTS Made-Attempts | 3-3 | 3-3 |
| FIELD GOALS Made-Attempts | 2-2 | 1-2 |
| RED ZONE EFFICIENCY | 3-5-60% | 2-2-100% |
| GOAL TO GO EFFICIENCY | 2-2-100% | 2-2-100% |
| SAFETIES | 0 | 0 |
| GIVEAWAYS | 3 | 0 |
| TAKEAWAYS | 0 | 3 |
| TIME OF POSSESSION | 36:37 | 23:23 |

| <u>S</u> | TE | ELERS STARTERS TITANS STARTERS | | | | | | | | | | |
|----------|----|--------------------------------|------------------|------|-----|---------------|-----|-----|-------------|------|-----|-----------|
| C | FF | ENS | E | DEFE | NSE | | OFF | ENS | E | DEFE | NSE | |
| V | ٧R | 18 | D.Johnson | DT | 97 | C.Heyward | WR | 84 | C.Davis | NT | 90 | D.Jones |
| L | T. | 78 | A.Villanueva | NT | 94 | T.Alualu | TE | 81 | J.Smith | DT | 98 | J.Simmons |
| L | .G | 71 | M.Feiler | DE | 91 | S.Tuitt | LT | 70 | T.Sambrailo | OLB | 99 | J.Clowney |
| C |) | 53 | M.Pouncey | LOLB | 90 | T.Watt | LG | 76 | R.Saffold | ILB | 54 | R.Evans |
| R | RG | 66 | D.DeCastro | LILB | 41 | R.Spillane | С | 60 | B.Jones | ILB | 55 | J.Brown |
| R | RT | 76 | C.Okorafor | RILB | 98 | V.Williams | RG | 64 | N.Davis | OLB | 58 | H.Landry |
| T | Έ | 85 | E.Ebron | ROLE | 348 | B.Dupree | RT | 71 | D.Kelly | CB | 23 | T.Smith |
| R | RB | 30 | J.Conner | LCB | 23 | J.Haden | TE | 85 | M.Pruitt | CB | 26 | K.Fulton |
| T | Έ | 11 | C.Claypool | FS | 39 | M.Fitzpatrick | WR | 11 | A.Brown | SS | 24 | K.Vaccaro |
| C | QΒ | 7 | B.Roethlisberger | rSS | 34 | Te.Edmunds | QB | 17 | R.Tannehill | FS | 31 | K.Byard |
| V | ۷R | 19 | J.Smith-Schuste | rRCB | 22 | S.Nelson | RB | 22 | D.Henry | CB | 21 | M.Butler |

STEELERS INDIVIDUAL STATISTICS

| Rushing | Att | Yds | Avg | Lg | TD |
|---|----------------------------|--|--|--------------------------------|----------------------------|
| J.Conner | 20 | 82 | 4.1 | 24 | 0 |
| A.McFarland | 1 | 6 | 6.0 | 6 | 0 |
| J.Samuels | 1 | 5 | 5.0 | 5 | 0 |
| B.Snell | 2 | 2 | 1.0 | 1 | 1 |
| B.Roethlisberger | 1 | -1 | -1.0 | -1 | 0 |
| Total | 25 | 94 | 3.8 | 24 | 1 |
| Passing A | 4 Cm | p Yds | TD | Lg IN | Rt |
| B.Roethlisberger 4 | | 2 268 | 2 | 28 3 | 67.4 |
| · · | | 2 268 | 2 | | |
| iotai 4 | 9 3 | 2 200 | 2 | 28 3 | 67.4 |
| | | | | | |
| Receiving | No | Yds | Avg | Lg | TD |
| Receiving J.Smith-Schuster | _ | Yds 85 | Avg 9.4 | Lg 28 | TD 0 |
| | | | | | |
| J.Smith-Schuster | 9 | 85 | 9.4 | 28 | 0 |
| J.Smith-Schuster D.Johnson | 9 | 85 80 | 9.4 8.9 | 28 14 | 0 2 |
| J.Smith-Schuster D.Johnson E.Ebron | 9 9 6 | 85 80 50 | 9.4 8.9 8.3 | 28 14 22 | 0 2 0 |
| J.Smith-Schuster D.Johnson E.Ebron J.Conner | 9 9 6 3 | 85 80 50 29 | 9.4 8.9 8.3 9.7 | 28 14 22 18 | 0 2 0 0 |
| J.Smith-Schuster D.Johnson E.Ebron J.Conner V.McDonald | 9 9 6 3 2 | 85 80 50 29 14 | 9.4 8.9 8.3 9.7 7.0 | 28 14 22 18 9 | 0 2 0 0 0 |
| J.Smith-Schuster D.Johnson E.Ebron J.Conner V.McDonald R.McCloud | 9 9 6 3 2 | 85 80 50 29 14 12 | 9.4 8.9 8.3 9.7 7.0 6.0 | 28 14 22 18 9 | 0 2 0 0 0 |
| J.Smith-Schuster D.Johnson E.Ebron J.Conner V.McDonald R.McCloud C.Claypool | 9 9 6 3 2 2 | 85 80 50 29 14 12 -2 | 9.4 8.9 8.3 9.7 7.0 6.0 -2.0 | 28 14 22 18 9 9 | 0 2 0 0 0 0 |

Leading Tacklers (Press Box Totals)

V. Williams 10-9-1; J. Haden 7-4-3; T. Watt 5-4-1

Sacks: V. Williams 1; T. Watt 1 FF: None FR: J. None

TITANS INDIVIDUAL STATISTICS

| Rushing | | Att | Yds | Avg | | Lq | TD |
|---------------|-----|-----|-----|------|----|----|------|
| D.Henry | | 20 | 75 | 3.8 | | 17 | 1 |
| R.Tannehill | | 20 | 5 | 2.5 | | 4 | 0 |
| J.McNichols | | 1 | 2 | 2.0 | | 2 | • |
| • | | | _ | | | _ | 0 |
| Total | | 23 | 82 | 3.6 | | 17 | 1 |
| Passing | Att | Cmp | Yds | TD | Lg | IN | Rt |
| R.Tannehill | 30 | 18 | | 2 | 73 | 01 | 04.9 |
| B.Kern | 1 | (| 0 (| 0 | 0 | 0 | 39.6 |
| Total | 31 | 18 | 220 | 2 | 73 | 01 | 01.5 |
| | | | | | | | |
| Receiving | | No | Yds | Avg | | Lg | TD |
| A.Brown | | 6 | 153 | 25.5 | | 73 | 1 |
| C.Davis | | 6 | 35 | 5.8 | | 7 | 1 |
| A.Firkser | | 2 | 7 | 3.5 | | 4 | 0 |
| D.Henry | | 2 | -3 | -1.5 | | -1 | 0 |
| A.Humphries | | 1 | 19 | 19.0 | | 19 | 0 |
| J.Smith | | 1 | 9 | 9.0 | | 9 | 0 |
| Total | | 18 | 220 | 12.2 | | 73 | 2 |
| | | | | | | | |
| Interceptions | | No | Yds | Avg | | Lg | TD |

Leading Tacklers (Press Box Totals)

J. Brown 8-7-1; M. Butler 8-7-1; K. Byard 6-6-0

0

0

13

0 0

0 0

13.0

0.0

6.0

0

0 0 0

18

Sacks: None

D.Cruikshank

J.Brown A Hooker

Total

FF: J. Clowney 1; V. Beasley 1 FR: None

TITANS-BENGALS: GAME SUMMARY



Week 8: Titans 20, Bengals 31 Sunday, Nov. 1, 2020 • 1:00 p.m. ET • Paul Brown Stadium



In Week 8 of the 2020 season the Titans traveled to Cincinnati to face the Bengals and fell by a score of 31-20.

Cincinnati got on the board on their opening possession and never relinquished the lead. Bengals QB **Joe Burrow** constructed a 12-play, 57-yard drive that saw two first down receptions by Bengals WR **Tee Higgins** and culminated in a 33-yard field goal by Bengals K **Randy Bullock**. Cincinnati took a 3-0 lead. Later in the first quarter, Tennessee drove down the field into Bengals territory with aid by a 24-yard reception by WR **Corey Davis**. However, K **Stephen Gostkowski**'s 53-yard attempt hit the upright as the score remained 3-0.

In the second quarter, Cincinnati extended the lead with a nine-play, 57-yard scoring drive. Bengals WR **Tyler Boyd** contributed a 13-yard catch before Bengals RB **Samaje Perine** scored on a one-yard touchdown run for a 10-0 lead. However, Tennessee responded on the ensuing possession with a scoring drive of their own that featured eight consecutive run plays. RB **Derrick Henry** carried the ball six times for 43 yards, and RB **D'Onta Foreman** added two carries for 14 yards, before Henry found the end zone on a three-yard touchdown run. The Titans cut the lead, 10-7.

The Bengals put together a 73-yard scoring drive on their ensuing possession. Higgins contributed two first-down receptions which allowed Bengals HB **Giovani Bernard** to score on a 12-yard touchdown as Cincinnati took a 17-7 lead into halftime.

In the fourth quarter, Burrow found Boyd in the end zone for a seven-yard touchdown to extend Cincinnati's lead to 24-7. On the ensuing Titans possession, Tennessee put together a 75-yard scoring drive. With two first-down rushes contributed by Henry, a first-down catch by Davis, and another first-down carry added by RB **Jeremy McNichols**, Tannehill was then able to connect with WR **A.J. Brown** for a nine-yard touchdown, 24-14 Bengals.

Cincinnati responded with another touchdown on their following drive. Perine contributed a 16-yard run and Boyd caught an 18-yard reception before Burrow threw a six-yard touchdown strike to Bernard. The Bengals widened the lead, 31-14.

Trailing by 17, Tennessee replied on their ensuing possession with a touchdown score to inch closer to Cincinnati. TE **Anthony Firkser** caught two passes for 36 yards, and Davis added two receptions for 22 yards, before Tannehill connected with Davis for a 12-yard touchdown. The point after conversion attempt was unsuccessful, 31-20. Ultimately Tennessee could not construct a comeback and fell on the road to Cincinnati

| SCORING | | | | | | |
|------------|---|----|---|----|-------|--|
| | 1 | 2 | 3 | 4 | Final | |
| Tennessee | 0 | 7 | 0 | 13 | 20 | |
| Cincinnati | 3 | 14 | 0 | 14 | 31 | |

| TEAM | SCORING PLAY | TIME |
|---------|---|---------|
| Bengals | R.Bullock 33 yd. Field Goal | 1-9:48 |
| Bengals | S.Perine 1 yd. run (R.Bullock kick) | 2-10:26 |
| Titans | D.Henry 3 yd. run (S.Gostkowski kick) | 2-6:04 |
| Bengals | G.Bernard 12 yd. run (R.Bullock kick) | 2-0:32 |
| Bengals | T.Boyd 7 yd. pass from J.Burrow (R.Bullock kick) | 4-13:55 |
| Titans | A.Brown 9 yd. pass from R.Tannehill (S.Gostkowski kick) | 4-11:20 |
| Bengals | G.Bernard 6 yd. pass from J.Burrow (R.Bullock kick) | 4-7:30 |
| Titans | C.Davis 12 yd. pass from R.Tannehill (pass failed) | 4-5:56 |

Missed FGs: S. Gostkowski 53RU

Attendance: 9,712 Time of Game: 3:09

Weather: 48°, Sunny, wind W 24 mph

Referee: Scott Novak



TEAM STATISTICS

| | Titans | Bengals |
|----------------------------|----------|-----------|
| TOTAL FIRST DOWNS | 27 | 27 |
| THIRD DOWN EFFICIENCY | 5-9-56% | 10-15-67% |
| FOURTH DOWN EFFICIENCY | 1-1-100% | 1-1-100% |
| TOTAL NET YARDS | 441 | 367 |
| Plays - Avg. | 60-7.4 | 69-5.3 |
| NET YARDS RUSHING | 218 | 118 |
| Rushes - Avg. | 29-7.5 | 32-3.7 |
| NET YARDS PASSING | 223 | 249 |
| Sacks - Yards Lost | 1-10 | 0-0 |
| PASS ATT-COMP-INT | 30-18-1 | 37-26-0 |
| PUNTS - Avg. | 2-36.0 | 3-43.3 |
| Net Punting Average | 26.0 | 42.3 |
| PUNT RETURNS - Yards | 1-3 | 0-0 |
| KICKOFF RETURNS - Yards | 2-30 | 4-97 |
| INTERCEPTIONS - Yards | 0-0 | 1-0 |
| PENALTIES Number and Yards | 7-68 | 7-45 |
| FUMBLES - Lost | 0-0 | 1-0 |
| TOUCHDOWNS | 3 | 4 |
| EXTRA POINTS Made-Attempts | 2-3 | 4-4 |
| FIELD GOALS Made-Attempts | 0-1 | 1-1 |
| RED ZONE EFFICIENCY | 3-4-75% | 4-5-80% |
| GOAL TO GO EFFICIENCY | 2-3-67% | 2-2-100% |
| SAFETIES | 0 | 0 |
| GIVEAWAYS | 1 | 0 |
| TAKEAWAYS | 0 | 1 |
| TIME OF POSSESSION | 24:03 | 35:57 |

| IIIANS SIAKIEKS | | | | BENGALS STARTERS | | | | | | | | |
|-----------------|-----|---------------|------|------------------|--------------|--|-----|-----|-----------|------|-----|---------------|
| OFF | ENS | Ε | DEFE | NSE | | | OFF | ENS | E | DEFE | NSE | |
| WR | 84 | C.Davis | DB | 35 | C.Jackson | | WR | 18 | A.Green | LDE | 91 | A.Bledsoe |
| TE | 81 | J.Smith | NT | 90 | D.Jones | | LOT | 77 | H.Adeniji | NT | 99 | C.Covington |
| LT | 70 | T.Sambrailo | DT | 98 | J.Simmons | | LG | 63 | D.Calhoun | DT | 76 | M.Daniels |
| LG | 76 | R.Saffold III | OLB | 99 | J.Clowney | | С | 53 | B.Price | RDE | 58 | C.Lawson |
| С | 60 | B.Jones | ILB | 54 | R.Evans | | RG | 62 | A.Redmond | LB | 56 | J.Bynes |
| RG | 64 | N.Davis | ILB | 55 | J.Brown | | ROT | 74 | F.Johnson | LB | 57 | G.Pratt |
| RT | 71 | D.Kelly | OLB | 58 | H.Landry III | | TE | 89 | D.Sample | DE/D | Γ70 | M.Hunt |
| TE | 85 | M.Pruitt | CB | 33 | J.Joseph | | WR | 19 | A.Tate | CB | 38 | L.Sims |
| WR | 11 | A.Brown | SS | 24 | K.Vaccaro | | WR | 85 | T.Higgins | CB | 22 | W.Jackson III |
| QB | 17 | R.Tannehill | FS | 31 | K.Byard | | QB | 9 | J.Burrow | S | 24 | V.Bell |
| RB | 22 | D.Henry | СВ | 21 | M.Butler | | НВ | 25 | G.Bernard | S | 30 | J.Bates III |

| TITANS INDIVIDUAL STATISTICS | | | | | | | | | |
|------------------------------|-----|-------|------|-------|------|--|--|--|--|
| Rushing | Att | Yds | Avg | Lg | TD | | | | |
| D.Henry | 18 | 112 | 6.2 | 21 | 1 | | | | |
| J.McNichols | 4 | 49 | 12.3 | 17 | 0 | | | | |
| D.Foreman | 5 | 37 | 7.4 | 15 | 0 | | | | |
| R.Tannehill | 2 | 20 | 10.0 | 15 | 0 | | | | |
| Total | 29 | 218 | 7.5 | 21 | 1 | | | | |
| _ | | | | | _ | | | | |
| Passing | | mp Yd | | Lg IN | Rt | | | | |
| R.Tannehill | 30 | 18 23 | _ | 27 1 | 92.8 | | | | |
| Total | 30 | 18 23 | 3 2 | 27 1 | 92.8 | | | | |
| Desciving | Ma | Vala | A | ۱ | TD | | | | |
| Receiving | No. | | | Lg | TD_ | | | | |
| C.Davis | 8 | | 16.0 | 27 | 1 | | | | |
| A.Brown | 4 | | 6.0 | 9 | 1 | | | | |
| A.Firkser | 2 | 36 | 18.0 | 26 | 0 | | | | |
| J.Smith | 2 | 29 | 14.5 | 19 | 0 | | | | |
| K.Raymond | 1 | 11 | 11.0 | 11 | 0 | | | | |
| K.Blasingame | 1 | 5 | 5.0 | 5 | 0 | | | | |
| Total | 18 | 233 | 12.9 | 27 | 2 | | | | |
| Interceptions None | No | Yds | Avg | Lg | TD | | | | |

Leading Tacklers (Press Box Totals)

J. Brown 12-7-5; J. Joseph 9-7-2; M. Butler 8-5-3

Sacks: None FF: None

TITANG STADTEDS

| Rushing | | Att | Yds | Avg | | Lg | TD |
|-----------|-----|-----|-----|------|----|----|------|
| G.Bernard | | 15 | 62 | 4.1 | | 12 | 1 |
| S.Perine | | 10 | 32 | 3.2 | | 16 | 1 |
| J.Burrow | | 3 | 9 | 3.0 | | 7 | 0 |
| T.Boyd | | 2 | 9 | 4.5 | | 5 | 0 |
| T.Higgins | | 2 | 6 | 3.0 | | 6 | 0 |
| Total | | 32 | 118 | 3.7 | | 16 | 2 |
| | | | | | | | |
| Passing | Att | Cmp | Yds | TD | Lg | IN | Rt |
| J.Burrow | 37 | 26 | 249 | 2 | 24 | 01 | 06.7 |
| Total | 37 | 26 | 249 | 2 | 24 | 01 | 06.7 |
| | | | | | | | |
| Receiving | | No | Yds | Avg | | Lg | TD |
| A.Tate | | 7 | 65 | 9.3 | | 15 | 0 |
| T.Higgins | | 6 | 78 | 13.0 | | 24 | 0 |
| T.Boyd | | 6 | 67 | 11.2 | | 18 | 1 |
| G.Bernard | | 3 | 16 | 5.3 | | 10 | 1 |
| A.Green | | 2 | 19 | 9.5 | | 13 | 0 |
| S.Perine | | 1 | 2 | 2.0 | | 2 | 0 |

2 2.0

249

Yds

0 0 0

0.0

Avg

2 0

0 0

2

TD

0

BENGALS INDIVIDUAL STATISTICS

Leading Tacklers (Press Box Totals)

No

J. Bates 11-9-2; L. Sims 6-6-0; V. Bell 5-3-2

Sacks: L. Wilson 1 FF: None FR: None

C.Carter

Interceptions

J. Bates III.

Total

Total

TITANS-BEARS: GAME SUMMARY



Week 9: Titans 24, Bears 17 Sunday, Nov. 8, 2020 • 12:00 p.m. CT • Nissan Stadium



In Week 9 of the 2020 season the Titans hosted the Chicago Bears and won by a score of 24-17. Tennessee's defense limited Chicago to two third-down conversions on 15 attempts and allowed the Bears to rush for just 56 yards. Tennessee's defense limited Chicago to two third-down conversions on 15 attempts and allowed the Bears to rush for just 56 yards.

Tennessee got on the board first with an eight-play, 56-yard scoring drive and never relinquished the lead. WR **A.J. Brown** caught a 38-yard pass to help move the chains before K **Stephen Gostkowski** ultimately made a 40-yard field goal for an early 3-0 lead.

In the second quarter, the Titans extended the lead with a 91-yard scoring drive. RB **Derrick Henry** carried the ball for five consecutive plays, and Brown added a 17-yard reception before he then bulldozed his way into the end zone on a 40-yard touchdown catch to make it 10-0 Tennessee.

In the third quarter with Chicago driving toward the red zone, Bears QB **Nick Foles** threw a short pass to Bears RB **David Montgomery**, but DL **Jeffery Simmons** forced him to fumble. CB **Desmond King II** scooped up the fumble and returned it for a 63-yard touchdown to extend the Titans lead, 17-0.

Chicago got on the board in the fourth quarter on a 15-play scoring drive. Bears WR **Allen Robinson II** contributed a 23-yard catch to help move the sticks but Chicago was halted at the Tennessee four-yard line. Bears K **Cairo Santos** converted a 23-yard field goal to make it a 17-3 game. On the ensuing Titans possession, Tennessee quickly added another touchdown. Henry broke free for a 26-yard gain, and QB **Ryan Tannehill** threw a 30-yard pass to TE **Jonnu Smith** to give the Titans a first down at the Chicago two-yard line. On the next play, Tannehill tossed a two-yard touchdown pass to Smith to put Tennessee up, 24-3.

Chicago responded on the next possession with a touchdown of their own. Robinson contributed a 27-yard catch to bring the Bears into Titans territory before Foles ultimately connected with Bears RB **Ryan Nall** for a six-yard touchdown. Chicago moved closer, 24-10.

Later in the fourth quarter, the Bears tacked on another score on an 80-yard possession. Nall added two first-down receptions, and Robinson contributed an 11-yard first down, before Foles threw an eight-yard touchdown to Bears TE **Jimmy Graham**. Chicago made it a one possession game at 24-17 but could not recover an onside kick as the Titans advanced to 6-2 on the season.

| SCORING | | | | | |
|-------------|---|---|---|----|---------|
| COCINITO | | | | | |
| | 1 | 2 | 3 | 4 | Final |
| | | | | | 1 IIIai |
| Chicago | 0 | 0 | 0 | 17 | 17 |
| Cilicago | U | U | U | 17 | 17 |
| Tennessee | 3 | 7 | 7 | 7 | 24 |
| 10111103300 | 3 | | | | 47 |

| TEAM | SCORING PLAY | TIME |
|--------|---|----------|
| Titans | S.Gostkowski 40 yd. Field Goal | 1-4:22 |
| Titans | A.Brown 40 yd. pass from R.Tannehill (S.Gostkowski kick | ()2-4:39 |
| Titans | D.King 63 yd. fumble return (S.Gostkowski kick) | 3-4:41 |
| Bears | C.Santos 22 yd. Field Goal | 4-12:30 |
| Titans | J.Smith 2 yd. pass from R.Tannehill (S.Gostkowski kick) | 4-8:10 |
| Bears | R.Nall 6 yd. pass from N.Foles (C.Santos kick) | 4-5:06 |
| Bears | J.Graham 8 yd. pass from N.Foles (C.Santos kick) | 4-1:04 |

Missed FGs: None Attendance: 13,871 Time of Game: 3:07

Weather: 77°, Sunny, wind SE 14 mph

Referee: Ronald Torbert



| | Bears | Titans |
|----------------------------|----------|----------|
| TOTAL FIRST DOWNS | 22 | 11 |
| THIRD DOWN EFFICIENCY | 2-15-13% | 6-15-40% |
| FOURTH DOWN EFFICIENCY | 3-4-75% | 0-0-0% |
| TOTAL NET YARDS | 375 | 228 |
| Plays - Avg. | 75 | 55 |
| NET YARDS RUSHING | 56 | 92 |
| Rushes - Avg. | 20-2.8 | 31-3.0 |
| NET YARDS PASSING | 319 | 136 |
| Sacks - Yards Lost | 3-16 | 3-22 |
| PASS ATT-COMP-INT | 52-36-0 | 21-10-0 |
| PUNTS - Avg. | 6-49.7 | 8-50.5 |
| Net Punting Average | 38.2 | 40.0 |
| PUNT RETURNS - Yards | 6-64 | 3-49 |
| KICKOFF RETURNS - Yards | 3-53 | 2-37 |
| INTERCEPTIONS - Yards | 0-0 | 0-0 |
| PENALTIES Number and Yards | 5-35 | 6-57 |
| FUMBLES - Lost | 3-2 | 0-0 |
| TOUCHDOWNS | 2 | 3 |
| EXTRA POINTS Made-Attempts | 2-2 | 3-3 |
| FIELD GOALS Made-Attempts | 1-1 | 1-1 |
| RED ZONE EFFICIENCY | 2-3-67% | 1-1-100% |
| GOAL TO GO EFFICIENCY | 2-3-67% | 1-1-100% |
| SAFETIES | 0 | 0 |
| GIVEAWAYS | 2 | 0 |
| TAKEAWAYS | 0 | 2 |
| TIME OF POSSESSION | 33:54 | 26:06 |

| BEARS STARTERS | | | | | | TITANS STARTERS | | | | |
|----------------|-------------|---------|----|-------------|----|-----------------|---------------|-----|----|--------------|
| OFFENS | SE | DEFENSE | | OFFENSE | | | DEFENSE | | | |
| WR 12 | A.Robinson | DT | 96 | A.Hicks | WR | 84 | C.Davis | DE | 94 | J.Crawford |
| TE 80 | J.Graham | NT | 98 | B.Nichols | TE | 81 | J.Smith | NT | 90 | D.Jones |
| RT 69 | R.Coward | DE | 92 | B.Urban | LT | 70 | T.Sambrailo | DT | 98 | J.Simmons |
| RG 74 | G.Ifedi | OLB | 52 | K.Mack | LG | 76 | R.Saffold III | ILB | 54 | R.Evans |
| C 64 | A.Bars | ILB | 58 | R.Smith | С | 60 | B.Jones | ILB | 55 | J.Brown |
| LG 71 | A.Hambright | ILB | 59 | D.Trevathan | RG | 64 | N.Davis | OLB | 58 | H.Landry III |
| LT 72 | C.Leno | OLB | 94 | R.Quinn | RT | 71 | D.Kelly | CB | 39 | B.Borders |
| QB 9 | N.Foles | CB | 23 | K.Fuller | WR | 11 | A.Brown | CB | 33 | D.King |
| WR 88 | R.Ridley | S | 38 | Ta.Gipson | QB | 17 | R.Tannehill | SS | 24 | K.Vaccaro |
| WR 84 | C.Patterson | S | 39 | E.Jackson | FB | 41 | K.Blasingame | eFS | 31 | K.Byard |
| WR 11 | D.Mooney | СВ | 33 | J.Johnson | RB | 22 | D.Henry | СВ | 21 | M.Butler |

Rushing

D.Henry

| BEARS INDIVIDUAL STATISTICS | | | | | | | | | | |
|---|-----|---------------------------------|----|--|--|--------------------------------------|----|---------------------------------------|----------------------------|--|
| Rushing | A | ٩tt | Υ | ′ds | Αv | g | | Lg | TD | |
| D.Montgomery | | 14 | | 30 | 2. | 1 | | 5 | 0 | |
| C.Patterson | | 3 | | 13 | 4. | 3 | | 6 | 0 | |
| B.Mingo | | 1 | | 11 | 11. | 0 | | 11 | 0 | |
| N.Foles | | 2 | | 2 | 1. | 0 | | 2 | 0 | |
| Total | | 20 | | 56 | 2. | 8 | | 11 | 0 | |
| Passing | Att | Cn | np | Yds | TD | | Lg | IN | Rt | |
| N.Foles | 52 | - ; | 36 | 335 | 2 | | 34 | 0 | 99.4 | |
| Total | 52 | ; | 36 | 335 | 2 | | 34 | 0 | 99.4 | |
| | | | | | | | | | | |
| Receiving | 1 | No | Υ | ′ds | Αv | g | | Lg | TD | |
| Receiving A.Robinson | 1 | No | Y | ′ds 81 | Av | | | Lg 27 | TD 0 | |
| | | | Y | | | 6 | | | | |
| A.Robinson | 1 | 7 | Y | 81 | 11. | 6 2 | | 27 | 0 | |
| A.Robinson J.Graham | 1 | 7 | Υ | 81 55 | 11. 9. | 6 2 8 | | 27 24 | 0 | |
| A.Robinson J.Graham A.Miller | | 7 6 5 | Y | 81 55 59 | 11. 9. 11. | 6 2 8 6 | | 27 24 34 | 0 1 0 | |
| A.Robinson J.Graham A.Miller D.Mooney | ı | 7 6 5 5 | Y | 81 55 59 43 | 11. 9. 11. 8. | 6 2 8 6 8 | | 27 24 34 22 | 0 1 0 0 | |
| A.Robinson J.Graham A.Miller D.Mooney R.Nall | 1 | 7 6 5 5 4 | Y | 81 55 59 43 35 | 11. 9. 11. 8. 8. | 6 2 8 6 8 | | 27 24 34 22 16 | 0 1 0 0 1 | |
| A.Robinson J.Graham A.Miller D.Mooney R.Nall C.Patterson | 1 | 7 6 5 5 4 4 | Y | 81 55 59 43 35 27 | 11. 9. 11. 8. 8. 6. | 6 2 8 6 8 8 0 | | 27 24 34 22 16 9 | 0 1 0 0 1 0 | |
| A.Robinson J.Graham A.Miller D.Mooney R.Nall C.Patterson D.Montgomery | | 7 6 5 5 4 4 3 | | 81 55 59 43 35 27 12 | 11. 9. 11. 8. 8. 6. 4. | 6 2 8 6 8 8 0 5 | | 27 24 34 22 16 9 13 | 0 1 0 0 1 0 | |

Leading Tacklers (Press Box Totals)

None

R. Smith 11-9-2; A. Hicks 6-4-2; B. Skrine 6-4-2

Sacks: R. Smith 1; M. Edwards 1; B. Nichols 1 FF: None FR: None

| TITANS | INDIVIDUAL | STATISTICS |
|--------|------------|------------|

Yds

68

Ava

3.2

Att

| | _ | | | | _ | _ |
|-----|-----------------|--------------------------------------|--|--|---|---|
| | 5 | 11 | 2.2 | | 3 | 0 |
| | 2 | 10 | 5.0 | | 5 | 0 |
| | 3 | 3 | 1.0 | | 5 | 0 |
| | 31 | 92 | 3.0 | | 26 | 0 |
| Att | Cmp | Yds | TD | Lg | IN | Rt |
| 21 | 10 | 158 | 2 | 40 | 01 | 04.9 |
| 21 | 10 | 158 | 2 | 40 | 01 | 04.9 |
| | No | Yds | Avg | | Lg | TD |
| | 4 | 404 | OF 2 | | 40 | 1 |
| | 4 | 101 | 25.5 | | 40 | |
| | 3 | 19 | 6.3 | | 12 | 0 |
| | | | | | | 0 |
| | 3 | 19 | 6.3 | | 12 | |
| | 3 | 19 32 | 6.3 16.0 | | 12 30 | 1 |
| | 3 2 1 | 19 32 6 | 6.3 16.0 6.0 | | 12 30 6 | 1 |
| | 21 21 | 3 31 Att Cmp 21 10 21 10 | 2 10 3 3 31 92 Att Cmp Yds 21 10 158 No Yds | 2 10 5.0 3 3 1.0 31 92 3.0 Att Cmp Yds TD 21 10 158 2 21 10 158 2 No Yds Avg | 2 10 5.0 3 3 1.0 31 92 3.0 Att Cmp Yds TD Lg 21 10 158 2 40 No Yds Avg | 2 10 5.0 5 3 3 1.0 5 31 92 3.0 26 Att Cmp Yds TD Lg IN 21 10 158 2 40 01 21 10 158 2 40 01 No Yds Avg Lg |

Leading Tacklers (Press Box Totals)

J. Brown 10-6-4; B. Borders 9-7-2; D. Jones 7-5-2; A. Hooker 7-5-2

Sacks: J Brown 1; H. Landry 1; R. Evans 0.5; D. Jones 0.5

FF: J. Brown 1; J. Simmons 1 FR: J. Simmons 1; D. King 1

TITANS-COLTS: GAME SUMMARY



Week 10: Titans 17, Colts 34 Thursday, Nov. 12, 2020 • 7:20 p.m. CT • Nissan Stadium



In Week 10 of the 2020 season the Titans hosted Indianapolis for a Thursday Night Football matchup, the first of two meetings within a three-week span against the Colts. Tennessee lost the contest by a score of 34-17 and fell to 6-3 on the season.

The Titans opened with a touchdown on their first possession. WR Cameron Batson gave the offense good field position with a 35-yard kick return, and QB Ryan Tannehill threw first-down passes to FB/RB Khari Blasingame, WR A.J. Brown and WR Corey Davis. The drive culminated in a five-yard touchdown pass to RB D'Onta Foreman and an early 7-0 lead. As Indianapolis took over for their first series, Colts QB Philip Rivers guided his offense down into Tennessee territory. Facing a fourth-and-one at the Titans 29-yard line, Colts RB Jordan Wilkins took the handoff but was swiftly stuffed by CB Malcolm Butler and caused a turnover on downs

Later in the first quarter, Indianapolis put together an 11-play scoring drive and was able to tack on a field goal to make it a 7-3 game.

Tennessee extended the lead in the second quarter with an eight-play scoring drive. RB **Derrick Henry** broke free for a 20-yard gain to move the sticks before K **Stephen Gostkowski** converted a 50-yard field goal, 10-3 Titans. However, Indianapolis knotted the score on the ensuing possession. Rivers threw first-down passes to Colts RB **Nyheim Hines**, Colts WR **Michael Pittman Jr.**, and to Colts RB **Jonathan Taylor**, before Hines caught a 13-yard touchdown pass to make it a 10-10 contest.

The Titans replied immediately and scored a touchdown to regain the lead. Henry rushed for two first downs and Davis added an 18-yard grab before TE **Jonnu Smith** ran in for a one-yard rushing score. Tennessee went ahead of Indianapolis, 17-10. The Colts regained possession and quickly constructed a scoring drive before the end of the first half. Facing a second-and-eight at the Tennessee nine-yard line with 16 seconds remaining, Rivers was sacked by DL **DaQuan Jones** for a loss of 11. Indianapolis was forced to settle for a field goal, making it a 17-13 game heading into halftime.

In the third quarter, the Titans defense registered a goal line stand but they suffered a three-and-out at their own 10-yard line. P **Trevor Daniel** shanked the punt and pushed the Colts back just 17 yards. Indianapolis took over at the Tennessee 27-yard line and quickly found the end zone as Hines ran for a two-yard touchdown. The Colts took the lead, 20-17. On the following Tennessee possession, the Titans again had a three-and-out at their own

26-yard line. Daniel's punt was blocked by Colts LB **E.J. Speed** and returned for a six-yar touchdown by Colts CB **T.J. Carrie**. Indianapolis took a 27-17 lead.

In the fourth quarter, Indianapolis recorded a four-play scoring drive. Pittman caught a 40-yard pass to flip field position as Colts QB **Jacoby Brissett** entered the game and rushed for a two-yard score. Indianapolis took a 34-17 lead. The Titans were unable to mount a comeback and fell to the Colts at home.

| SCORING | | | | | | |
|--------------|---|----|----|---|-------|--|
| | 1 | 2 | 3 | 4 | Final | |
| Indianapolis | 3 | 10 | 14 | 7 | 34 | |
| Tennessee | 7 | 10 | 0 | 0 | 17 | |

| TEAM | SCORING PLAY | TIME |
|--------|--|---------|
| Titans | D.Foreman 5 yd. pass from R.Tannehill (S.Gostkowski kick) | 1-11:50 |
| Colts | R.Blankenship 24 yd. Field Goal | 1-0:36 |
| Titans | S.Gostkowski 50 yd. Field Goal | 2-11:12 |
| Colts | N.Hines 13 yd. pass from P.Rivers (R.Blankenship kick) | 2-7:49 |
| Titans | J.Smith 1 yd. run (S.Gostkowski kick) | 2-2:54 |
| Colts | R.Blankenship 43 yd. Field Goal | 2-0:00 |
| Colts | N.Hines 2 yd. run (R.Blankenship kick) | 3-2:51 |
| Colts | T.Carrie 6 yd. return of blocked punt (R.Blankenship kick) | 3-1:52 |
| Colts | J.Brissett 2 yd. run (R.Blankenship kick) | 4-9:21 |

Missed FGs: S. Gostkowski 44WR

Attendance: 13,949 Time of Game: 2:57

Weather: 56°, Clear, wind N 6 mph

Referee: Brad Allen

2; G. Stewart 5-3-2

Sacks: D. Autry 1

FF: None FR: None



| TE/ | M | ST | ΔΤΙ | IST | ICS |
|-----|---|----|-----|-----|-----|

| | Colts | Titans |
|----------------------------|----------|----------|
| TOTAL FIRST DOWNS | 26 | 25 |
| THIRD DOWN EFFICIENCY | 4-12-33% | 3-10-30% |
| FOURTH DOWN EFFICIENCY | 3-5-60% | 0-1-0% |
| TOTAL NET YARDS | 430 | 294 |
| Plays - Avg. | 69-6.2 | 60-4.9 |
| NET YARDS RUSHING | 133 | 157 |
| Rushes - Avg. | 29-4.6 | 32-4.9 |
| NET YARDS PASSING | 297 | 137 |
| Sacks - Yards Lost | 1-11 | 1-10 |
| PASS ATT-COMP-INT | 39-29-0 | 27-15-0 |
| PUNTS - Avg. | 1-46.0 | 3-21.3 |
| Net Punting Average | 44.0 | 21.3 |
| PUNT RETURNS - Yards | 0-0 | 1-2 |
| KICKOFF RETURNS - Yards | 3-67 | 2-60 |
| INTERCEPTIONS - Yards | 0-0 | 0-0 |
| PENALTIES Number and Yards | 9-73 | 3-30 |
| FUMBLES - Lost | 0-0 | 0-0 |
| TOUCHDOWNS | 4 | 2 |
| EXTRA POINTS Made-Attempts | 4-4 | 2-2 |
| FIELD GOALS Made-Attempts | 2-2 | 1-2 |
| RED ZONE EFFICIENCY | 3-6-50% | 2-4-50% |
| GOAL TO GO EFFICIENCY | 1-2-50% | 2-2-100% |
| SAFETIES | 0 | 0 |
| GIVEAWAYS | 0 | 0 |
| TAKEAWAYS | 0 | 0 |
| TIME OF POSSESSION | 31:18 | 28:42 |

| COLTS STARTERS | | | TITANS STARTERS | | | | | |
|---------------------|---------|------------|-----------------|----|---------------|---------|----|--------------|
| OFFENSE [| DEFENSE | | OFFENSE | | | DEFENSE | | |
| WR 13 T.Hilton [| DE 50 | J.Houston | TE | 87 | G.Swaim | NT | 90 | D.Jones |
| LT 74 A.Castonzo [| DT 99 | D.Buckner | TE | 81 | J.Smith | DT | 98 | J.Simmons |
| LG 56 Q.Nelson N | NT 90 | G.Stewart | LT | 70 | T.Sambrailo | OLB | 99 | J.Clowney |
| C 78 R.Kelly [| DE 96 | D.Autry | LG | 76 | R.Saffold III | ILB | 54 | R.Evans |
| RG 64 M.Glowinski \ | WLB 53 | D.Leonard | С | 60 | B.Jones | ILB | 55 | J.Brown |
| RT 72 B.Smith | MLB 54 | A.Walker | RG | 64 | N.Davis | OLB | 58 | H.Landry III |
| TE 80 T.Burton S | SAM 58 | B.Okereke | RT | 71 | D.Kelly | CB | 39 | B.Borders |
| WR 11 M.Pittman (| CB 38 | T.Carrie | WR | 14 | K.Raymond | CB | 33 | D.King |
| WR 14 Z.Pascal F | FS 32 | J.Blackmon | QB | 17 | R.Tannehill | SS | 24 | K.Vaccaro |
| QB 17 P.Rivers S | SS 37 | K.Willis | FB | 41 | K.Blasingame | eFS | 31 | K.Byard |
| RB 28 J.Taylor (| CB 27 | X.Rhodes | RB | 22 | D.Henry | СВ | 21 | M.Butler |

| RB 28 J.Tag | ylor | CB 2 | 27 X | .Rhodes | ; | RB | 22 | D.H | enry | Ć | B 2 | 1 N | 1.Bu | tler | |
|--|-------------------|----------------|-------------|----------|----------------|-----|---------------------------|-------|--------|-------------|------------|-------------|------|--------------|------|
| COLTS INDIVIDUAL STATISTICS | | | | | | | 1 | ITAN | IS INI | DIVID | JAL S | TATIS | STIC | s | |
| Rushing | Att | Yds | Avg | Lg | TD | Ru | shing | ı | | Att | Yds | Avg | | Lg | TD |
| N.Hines | 12 | 70 | 5.8 | 14 | 1 | D.F | lenry | | | 19 | 103 | 5.4 | | 20 | 0 |
| J.Wilkins | 8 | 28 | 3.5 | 18 | 0 | J.N | lcNich | nols | | 3 | 26 | 8.7 | | 16 | 0 |
| M.Pittman | 1 | 21 | 21.0 | 21 | 0 | D.F | orem | an | | 7 | 18 | 2.6 | | 8 | 0 |
| J.Taylor | 7 | 12 | 1.7 | 4 | 0 | R.T | anne | hill | | 2 | 9 | 4.5 | | 5 | 0 |
| J.Brissett | 1 | 2 | 2.0 | 2 | 1 | J.S | mith | | | 1 | 1 | 1.0 | | 1 | 1 |
| Total | 29 | 133 | 4.6 | 21 | 2 | Tot | al | | | 32 | 157 | 4.9 | | 20 | 1 |
| Passing | Att Cmr | Yds | TD | Lg IN | Rt | Pas | ssing | | Att | Cmp | Yds | TD | La | IN | Rt |
| P.Rivers | 39 29 | | | | 105.5 | | anne | | 27 | 15 | 147 | 1 | 21 | 0 | 83.4 |
| Total | 39 29 | 308 | 1 | 40 0 | 105.5 | Tot | al | | 27 | 15 | 147 | 1 | 21 | 0 | 83.4 |
| Desciving | No | Vda | A | ۱ | TD | Da | !! | | | N. | Vda | A | | ۱ | TD |
| Receiving | No 7 | Yds 101 | Avg 14.4 | | TD 0 | | ceivir | ıg | | No 5 | Yds 67 | Avg 13.4 | | Lg 20 | TD |
| M.Pittman N.Hines | <i>7</i> 5 | 45 | 9.0 | 13 | 1 | | avis) mith | | | 2 | 67 14 | 7.0 | | 20 8 | 0 |
| T.Hilton | 5 4 | 45 40 | 10.0 | 12 | 0 | | mun Batsor | | | 2 | 8 | 4.0 | | 5 | 0 |
| Z.Pascal | 4 | 33 | 8.3 | | 0 | | Brown | | | 1 | o 21 | 21.0 | | 21 | 0 |
| T.Burton | 3 | 24 | 8.0 | 14 | 0 | | | game | | 1 | 13 | 13.0 | | 13 | 0 |
| M.Alie-Cox | 3 | 19 | 6.3 | 11 | 0 | | lcNich | _ | | 1 | 8 | 8.0 | | 8 | 0 |
| J.Taylor | 2 | 25 | 12.5 | 14 | 0 | | lenry | 1015 | | 1 | 6 | 6.0 | | 6 | 0 |
| D.Harris | 1 | 21 | 21.0 | 21 | 0 | | irkse | | | 1 | 5 | 5.0 | | 5 | 0 |
| Total | 29 | 308 | 10.6 | | 1 | | orem | | | 1 | 5 | 5.0 | | 5 | 1 |
| Total | 23 | 500 | 10.0 | 40 | • | Tot | | an | | 15 | 147 | 9.8 | | 21 | 1 |
| Interceptions | No | Yds | Avg | Lg | TD | | | | | | | | | | |
| None | | | | | | | | tions | | No | Yds | Avg | | Lg | TD |
| Looding Took | lara (Draa | a Bay | Tatala | | | No | ne | | | | | | | | |
| Leading Tacklers (Press Box Totals) D. Leonard 9-3-6; K. Willis 8-5-3; D. Buckner 5-3- Leading Tacklers (Press Box Totals) | | | | | | | | | | | | | | | |
| D. Locitara 5-0 | , , , , , , v iii | .0 0-0-0 | J, J. L | Jackiloi | 0 0- | LCC | · · · · · · · · · · · · · | ·uon | | | , <u>_</u> | · otuit | -, | | |

K. Byard 10-6-4; K. Vaccaro 8-5-3; J. Brown 7-5-2

Sacks: D. Jones 1

FF: None FR: None

TITANS-RAVENS: GAME SUMMARY



Week 11: Titans 30, Ravens 24 Sunday, Nov. 22, 2020 • 1:00 p.m. ET • M&T Bank Stadium



In Week 11 of the 2020 season the Titans traveled to Baltimore to face the Ravens and won in overtime by a score of 30-24.

Tennessee got on the board first on it's opening possession with a nine-play, 79-yard scoring drive. QB Ryan Tannehill threw passes for first downs to WR Cameron Batson, TE Anthony Firkser and TE Jonnu Smith, before connecting with Smith for a one-yard touchdown and an early 7-0 lead. On the following Baltimore possession, the Ravens drove down into the red zone but were held to a 30-yard field goal to make it a 7-3 contest.

In the second quarter, Tannehill was intercepted by Ravens OLB **Tyus Bowser** who returned the ball 25 yards to give Baltimore possession at the Tennessee 22-yard line. The Ravens were kept out of the end zone but capitalized on the turnover with a 27-yard field goal to make it a 7-6 game. Later in the second quarter, Baltimore put together a nine-play scoring drive to take the lead. Ravens QB **Lamar Jackson** threw a 30-yard pass to Ravens TE **Mark Andrews** to move the sticks before Ravens RB **J.K. Dobbins** found the end zone on a two-yard rushing score. Baltimore's two-point conversion attempt was successful as Jackson connected with Dobbins to make it 14-7 Baltimore.

The Titans added points on the ensuing possession with a 14-play scoring drive that saw a 20yard rush by Tannehill and featured QB Logan Woodside throwing a seven-yard pass to WR Nick Westbrook-Ikhine on a fake punt. K Stephen Gostkowski successfully made a 40-yard kick, 14-10 Baltimore.

The Ravens extended the lead in the third quarter as Jackson found Andrews for a 31-yard touchdown to make it 21-10 in favor of Baltimore. However, Tennessee replied immediately and began to gain momentum. First, the Titans added another 40-yard field goal to make it a 21-13 game. Then on the ensuing Baltimore possession, DB Amani Hooker picked off Jackson to give the Titans possession at their own 15-yard line. The drive resulted in a 12-play, 81-yard possession with WR Corey Davis adding a 16-yard reception and RB Derrick Henry contributing 36 yards on the ground. Ultimately, Gostkowski converted a 22-yard field goal as the Titans inched closer, 21-16.

Later in the fourth quarter, Tennessee took the lead as Tannehill engineered a 90-yard scoring drive. Davis made a 22-yard catch and WR **A.J. Brown** caught a 25-yard ball to get the Titans into the red zone. Tannehill then connected with Brown who bulldozed his way into the end zone for a 14-yard touchdown. The two-point conversion attempt was successful as Tannehill ran it in himself, and Tennessee took a 24-21 lead. Baltimore took over with 2:18 remaining in regulation and replied with a field goal to tie the game at 24-24 and send it to overtime.

Baltimore won the coin toss and had possession first. However, the Tennessee defense stifled the Ravens, sacking Jackson for a loss of nine and forcing Baltimore to punt. The Titans offense took the field and swiftly gained ground. Davis caught two passes for 25 yards and Brown posted an 11-yard

catch before Henry took the handoff and ran 29 yards for a walk-off game-winning touchdown. Tennessee won the overtime road game by a score of 30-24.

| SCORING | | | | | | | |
|-----------|---|----|---|----|----|-------|--|
| | 1 | 2 | 3 | 4 | ОТ | Final | |
| Tennessee | 7 | 3 | 3 | 11 | 6 | 30 | |
| Baltimore | 3 | 11 | 7 | 3 | 0 | 24 | |

| TEAM | SCORING PLAY | TIME |
|--------|---|---------|
| Titans | J.Smith 1 yd. pass from R.Tannehill (S.Gostkowski kick) | 1-8:37 |
| Ravens | J.Tucker 30 yd. Field Goal | 1-1:50 |
| Ravens | J.Tucker 27 yd. Field Goal | 2-11:05 |
| Ravens | J.Dobbins 2 yd. run (L.Jackson-J.Dobbins pass) | 2-5:17 |
| Titans | S.Gostkowski 40 yd. Field Goal | 2-0:48 |
| Ravens | M.Andrews 31 yd. pass from L.Jackson (J.Tucker kick) | 3-9:34 |
| Titans | S.Gostkowski 40 yd. Field Goal | 3-5:33 |
| Titans | S.Gostkowski 22 yd. Field Goal | 4-11:12 |
| Titans | A.Brown 14 yd. pass from R.Tannehill (R.Tannehill run) | 4-2:18 |
| Ravens | J.Tucker 29 yd. Field Goal | 4-0:15 |
| Titans | D.Henry 29 yd. run | 5-5:21 |

Missed FGs: None Attendance: 0 Time of Game: 3:13

Weather: 53°, Cloudy, wind E 6 mph

Referee: Alex Kemp



TEAM STATISTICS

| | Titans | Ravens |
|----------------------------|----------|----------|
| TOTAL FIRST DOWNS | 26 | 21 |
| THIRD DOWN EFFICIENCY | 5-12-42% | 9-15-60% |
| FOURTH DOWN EFFICIENCY | 1-1-100% | 0-0-0% |
| TOTAL NET YARDS | 423 | 306 |
| Plays - Avg. | 68-6.2 | 63-4.9 |
| NET YARDS RUSHING | 173 | 129 |
| Rushes - Avg. | 34-5.1 | 33-3.9 |
| NET YARDS PASSING | 250 | 177 |
| Sacks - Yards Lost | 2-16 | 1-9 |
| PASS ATT-COMP-INT | 32-23-1 | 29-17-1 |
| PUNTS - Avg. | 2-46.5 | 3-42.0 |
| Net Punting Average | 43.0 | 42.0 |
| PUNT RETURNS - Yards | 0-0 | 1-7 |
| KICKOFF RETURNS - Yards | 3-47 | 2-54 |
| INTERCEPTIONS - Yards | 1-6 | 1-25 |
| PENALTIES Number and Yards | 4-44 | 6-81 |
| FUMBLES - Lost | 3-0 | 0-0 |
| TOUCHDOWNS | 3 | 2 |
| EXTRA POINTS Made-Attempts | 2-2 | 2-2 |
| FIELD GOALS Made-Attempts | 3-3 | 3-3 |
| RED ZONE EFFICIENCY | 2-5-40% | 1-4-25% |
| GOAL TO GO EFFICIENCY | 1-2-50% | 0-1-0% |
| SAFETIES | 0 | 0 |
| GIVEAWAYS | 1 | 1 |
| TAKEAWAYS | 1 | 1 |
| TIME OF POSSESSION | 33:33 | 31:06 |

| TIT/ | TITANS STARTERS | | | | | | | RAVENS STARTERS | | | | | |
|------|-----------------|--------------|------|-----|--------------|---|-----|-----------------|-----------|------|---------|-------------|--|
| OFF | ENS | Ε | DEFE | NSE | | | OFF | ENS | E | DEFE | DEFENSE | | |
| FB | 41 | K.Blasingame | e DE | 94 | J.Crawford | , | WR | 83 | W.Snead | DT | 92 | J.Madubuike | |
| TE | 81 | J.Smith | NT | 90 | D.Jones | , | WR | 15 | M.Brown | NT | 71 | J.Ellis | |
| LT | 70 | T.Sambrailo | DT | 98 | J.Simmons | | C/G | 68 | M.Skura | DE | 95 | D.Wolfe | |
| LG | 62 | A.Brewer | OLB | 50 | D.Roberson | | LT | 78 | O.Brown | RUSH | 190 | P.McPhee | |
| С | 60 | B.Jones | ILB | 54 | R.Evans | | LG | 77 | B.Bozeman | MLB | 48 | P.Queen | |
| RG | 64 | N.Davis | ILB | 55 | J.Brown | | С | 65 | P.Mekari | WLB | 40 | M.Harrison | |
| RT | 71 | D.Kelly | OLB | 58 | H.Landry III | | RG | 72 | B.Powers | SAM | 99 | M.Judon | |
| TE | 87 | G.Swaim | CB | 39 | B.Borders | | RT | 70 | D.Fluker | LCB | 24 | M.Peters | |
| QB | 17 | R.Tannehill | SS | 37 | A.Hooker | | QB | 8 | L.Jackson | SS | 36 | C.Clark | |
| RB | 22 | D.Henry | FS | 31 | K.Byard | | RB | 35 | G.Edwards | FS | 32 | D.Elliott | |
| WR | 11 | A.Brown | СВ | 21 | M.Butler | | FB | 42 | P.Ricard | RCB | 44 | M.Humphrey | |

| WR 11 A.Br | own | СВ | 21 M | .Butler | | | | | | | | |
|------------------------------|-------------------------------------|--------|------|------------|-------|--|--|--|--|--|--|--|
| TITANS INDIVIDUAL STATISTICS | | | | | | | | | | | | |
| | | | | | | | | | | | | |
| Rushing | Att | Yds | Avg | Lg | TD | | | | | | | |
| D.Henry | 28 | 133 | 4.8 | 29 | 1 | | | | | | | |
| R.Tannehill | 4 | 35 | 8.8 | 21 | 0 | | | | | | | |
| C.Batson | 1 | 4 | 4.0 | 4 | 0 | | | | | | | |
| D.Foreman | 1 | 1 | 1.0 | 1 | 0 | | | | | | | |
| Total | 34 | 173 | 5.1 | 29 | 1 | | | | | | | |
| Passing | Att Cı | np Yds | s TD | Lg IN | Rt | | | | | | | |
| R.Tannehill | 31 | 22 259 | 9 2 | 50 1 | 104.1 | | | | | | | |
| L.Woodside | 1 | 1 7 | 7 0 | 7 0 | 95.8 | | | | | | | |
| Total | 32 | 23 266 | 6 2 | 50 1 | 104.4 | | | | | | | |
| Receiving | No | Yds | Avg | Lg | TD | | | | | | | |
| C.Davis | 5 | | 22.6 | 5 0 | | | | | | | | |
| A.Brown | 4 | | 15.5 | 25 | | | | | | | | |
| A.Firkser | 4 | 33 | 8.3 | 12 | - | | | | | | | |
| J.Smith | 4 | 20 | 5.0 | 8 | - | | | | | | | |
| C.Batson | 2 | | 10.5 | 14 | | | | | | | | |
| G.Swaim | 1 | 9 | 9.0 | 9 | • | | | | | | | |
| N.Westbrook-I | | 7 | 7.0 | 7 | 0 | | | | | | | |
| J.McNichols | 1 | 2 | 2.0 | 2 | | | | | | | | |
| D.Henry | 1 | -1 | -1.0 | -1 | | | | | | | | |
| Total | 23 | 266 | 11.6 | 50 | 2 | | | | | | | |
| | | | | | | | | | | | | |
| Interceptions | No | | Avg | Lg | | | | | | | | |
| A.Hooker | 1 | 6 | 6.0 | 6 | | | | | | | | |
| Total | 1 | 6 | 6.0 | 6 | 0 | | | | | | | |
| Loading Tack | Loading Tacklore (Proce Boy Totals) | | | | | | | | | | | |

Leading Tacklers (Press Box Totals)
R. Evans 9-5-4; K. Byard 7-5-2; H. Landry 7-4-3

Sacks: H. Landry 1

FF: None FR: None

| Rushing | | Att | Yds | Avg | | Lg | TD |
|---------------|-----|-----|-----|------|----|----|------|
| J.Dobbins | | 15 | 70 | 4.7 | | 11 | 1 |
| L.Jackson | | 13 | 51 | 3.9 | | 14 | 0 |
| G.Edwards | | 3 | 6 | 2.0 | | 3 | 0 |
| M.Ingram | | 2 | 2 | 1.0 | | 2 | 0 |
| Total | | 33 | 129 | 3.9 | | 14 | 1 |
| Passing | Att | Cmp | Yds | TD | Lg | IN | Rt |
| L.Jackson | 29 | 17 | 186 | 1 | 31 | 1 | 74.8 |
| Total | 29 | 17 | 186 | 1 | 31 | 1 | 74.8 |
| Receiving | | No | Yds | Avg | | Lg | TD |
| M.Andrews | | 5 | 96 | 19.2 | | 31 | 1 |
| D.Bryant | | 4 | 28 | 7.0 | | 16 | 0 |
| W.Snead | | 3 | 23 | 7.7 | | 9 | 0 |
| J.Dobbins | | 2 | 15 | 7.5 | | 9 | 0 |
| J.Proche | | 1 | 14 | 14.0 | | 14 | 0 |
| D.Duvernay | | 1 | 5 | 5.0 | | 5 | 0 |
| P.Ricard | | 1 | 5 | 5.0 | | 5 | 0 |
| Total | | 17 | 186 | 10.9 | | 31 | 1 |
| Interceptions | | No | Yds | Avg | | Lg | TD |
| T.Bowser | | 1 | 25 | 25.0 | | 25 | 0 |
| Total | | 1 | 25 | 25.0 | | 25 | 0 |

P. Queen 9-3-6; M. Humphrey 8-8-0; M. Harrison

RAVENS INDIVIDUAL STATISTICS

Sacks: M. Judon 1; Y. Ngakoue 1 FF: Y. Ngakoue 1 FR: None

TITANS-COLTS: GAME SUMMARY



Week 12: Titans 45, Colts 26 Sunday, Nov. 29, 2020 • 1:00 p.m. ET • Lucas Oil Stadium



In Week 12 of the 2020 season the Titans traveled to Indianapolis to face the Colts for the second time in a three-week span. Tennessee won by a score of 45-26, advancing to 8-3 on the season and taking first place in the AFC South.

The Titans got on the board on their opening possession with a 10-play, 75-yard scoring drive. RB **Derrick Henry** amassed 46 all-purpose yards including a 12-yard rushing score that gave Tennessee an early 7-0 lead. Indianapolis responded on their opening possession, as Colts QB **Philip Rivers** threw an 11-yard touchdown to Colts TE **Trey Burton** to tie the game 7-7. On their next possession, the Titans came right back with a four-play scoring drive as QB **Ryan Tannehill** threw a 69-yard touchdown to WR **A.J. Brown** to put Tennessee ahead, 14-7.

In the second quarter, Indianapolis added a touchdown to tie the game again. Rivers connected with Burton and Colts RB **Nyheim Hines** for a pair of 19-yard passes to move the chains, before Colts backup QB **Jacoby Brissett** entered the game to run in a one-yard score, 14-14. Later in the second quarter, Tennessee pulled ahead of Indianapolis and added three touchdowns on consecutive possessions. Henry rushed first for an 11-yard touchdown and then a one-yard score, and Tannehill added a one-yard touchdown run to make it a 35-14 game. Henry completed the first half of the contest with 17 carries for 140 yards and three touchdowns.

In the third quarter with Indianapolis at their own 27-yard line, Rivers attempted a deep pass but it was intercepted by CB **Breon Borders**. Tennessee took possession at their own 37-yard line and moved the ball into Colts territory. K **Stephen Gostkowski** converted a 49-yard field goal as the Titans increased the lead, 38-14.

In the fourth quarter, Indianapolis constructed a 75-yard scoring drive that included a field position-flipping 50-yard pass from Rivers to Colts WR T.Y. Hilton that gave Indianapolis possession at the Tennessee three-yard line. Brissett entered the game and ran into the end zone for his second one-yard touchdown. Indianapolis' two-point conversion attempt failed, 38-20. Later in the fourth quarter with the Colts trailing by 18 points, Rivers led Indianapolis on an 11-play, 94-yard scoring drive that culminated in a five-yard touchdown reception by Hilton. The Colts attempted a two-point conversion, but the try was unsuccessful, 38-26. On the ensuing kickoff, the Colts attempted an onside kick with Tennessee's hands team on the field. However, Brown caught the kick in stride and ran it 42 yards into the end zone for a touchdown. The Titans took a 45-26 lead and sealed a divisional road win at Indianapolis.

| SCORING | | | | | |
|--------------|----|----|---|----|-------|
| | 1 | 2 | 3 | 4 | Final |
| Tennessee | 14 | 21 | 3 | 7 | 45 |
| Indiananolis | 7 | 7 | 0 | 12 | 26 |

| TEAM | SCORING PLAY | TIME |
|--------|---|----------|
| Titans | D.Henry 12 yd. run (S.Gostkowski kick) | 1-9:12 |
| Colts | T.Burton 11 yd. pass from P.Rivers (R.Blankenship kick) | 1-2:34 |
| Titans | A.Brown 69 yd. pass from R.Tannehill (S.Gostkowski kick | :)1-0:09 |
| Colts | J.Brissett 1 yd. run (R.Blankenship kick) | 2-12:51 |
| Titans | D.Henry 1 yd. run (S.Gostkowski kick) | 2-6:15 |
| Titans | D.Henry 11 yd. run (S.Gostkowski kick) | 2-1:41 |
| Titans | R.Tannehill 1 yd. run (S.Gostkowski kick) | 2-0:20 |
| Titans | S.Gostkowski 49 yd. Field Goal | 3-0:44 |
| Colts | J.Brissett 1 yd. run (run failed) | 4-13:23 |
| Colts | T.Hilton 5 yd. pass from P.Rivers (pass failed) | 4-2:34 |
| Titans | A.Brown 42 yd. kickoff return (S.Gostkowski kick) | 4-2:29 |

Missed FGs: None Attendance: 12,464 Time of Game: 3:24 Weather: Indoors Referee: John Hussey



TEAM STATISTICS

| | Titans | Colts |
|----------------------------|----------|----------|
| TOTAL FIRST DOWNS | 28 | 27 |
| THIRD DOWN EFFICIENCY | 5-12-42% | 5-13-38% |
| FOURTH DOWN EFFICIENCY | 1-1-100% | 1-2-50% |
| TOTAL NET YARDS | 449 | 336 |
| Plays - Avg. | 68-6.6 | 67-5.0 |
| NET YARDS RUSHING | 229 | 56 |
| Rushes - Avg. | 45-5.1 | 21-2.7 |
| NET YARDS PASSING | 220 | 280 |
| Sacks - Yards Lost | 1-1 | 2-15 |
| PASS ATT-COMP-INT | 22-13-0 | 44-24-1 |
| PUNTS - Avg. | 4-40.0 | 5-50.8 |
| Net Punting Average | 40.0 | 40.4 |
| PUNT RETURNS - Yards | 4-52 | 0-0 |
| KICKOFF RETURNS - Yards | 2-60 | 2-49 |
| INTERCEPTIONS - Yards | 1-0 | 0-0 |
| PENALTIES Number and Yards | 9-63 | 6-50 |
| FUMBLES - Lost | 0-0 | 0-0 |
| TOUCHDOWNS | 6 | 4 |
| EXTRA POINTS Made-Attempts | 6-6 | 2-4 |
| FIELD GOALS Made-Attempts | 1-1 | 0-0 |
| RED ZONE EFFICIENCY | 4-5-80% | 4-4-100% |
| GOAL TO GO EFFICIENCY | 2-2-100% | 3-3-100% |
| SAFETIES | 0 | 0 |
| GIVEAWAYS | 0 | 1 |
| TAKEAWAYS | 1 | 0 |
| TIME OF POSSESSION | 35:33 | 24:27 |

| TIT | ANS: | STARTERS | | | | COL | <u>.TS S</u> | STARTERS | | | |
|-----|------|---------------|------|------|--------------|-----|--------------|-------------|------|-----|--------------|
| OF | FENS | Ε | DEFE | INSE | | OFF | ENS | E | DEFE | NSE | |
| WR | 84 | C.Davis | DE | 94 | J.Crawford | WR | 13 | T.Hilton | DE | 50 | J.Houston |
| TE | 87 | G.Swaim | NT | 90 | D.Jones | LT | 74 | A.Castonzo | DT | 94 | T.Lewis |
| LT | 72 | D.Quessenberr | yDT | 98 | J.Simmons | LG | 56 | Q.Nelson | NT | 90 | G.Stewart |
| LG | 76 | R.Saffold III | ILB | 53 | W.Compton | С | 63 | D.Pinter | DT | 76 | T.Stallworth |
| С | 60 | B.Jones | ILB | 54 | R.Evans | RG | 64 | M.Glowinski | WLB | 53 | D.Leonard |
| RG | 64 | N.Davis | OLB | 58 | H.Landry III | RT | 72 | B.Smith | MLB | 54 | A.Walker |
| RT | 71 | D.Kelly | CB | 39 | B.Borders | TE | 84 | J.Doyle | SAM | 44 | Z.Franklin |
| WR | 11 | A.Brown | CB | 33 | D.King II | WR | 14 | Z.Pascal | CB | 23 | K.Moore |
| QB | 17 | R.Tannehill | SS | 24 | K.Vaccaro | WR | 11 | M.Pittman | FS | 32 | J.Blackmon |
| FB | 41 | K.Blasingame | eFS | 31 | K.Byard | QB | 17 | P.Rivers | SS | 37 | K.Willis |
| RB | 22 | D.Henry | CB | 21 | M.Butler | RB | 21 | N.Hines | CB | 27 | X.Rhodes |

0108.3

69

| TITANS INDIVIDUAL STATISTICS | | | | | | | |
|------------------------------|-----|-----|-----|------|----|----|------|
| Rushing | | Att | Yds | Avg | | Lg | TD |
| D.Henry | | 27 | 178 | 6.6 | | 31 | 3 |
| D.Foreman | | 4 | 28 | 7.0 | | 12 | 0 |
| J.McNichols | | 8 | 20 | 2.5 | | 6 | 0 |
| C.Batson | | 1 | 5 | 5.0 | | 5 | 0 |
| R.Tannehill | | 2 | 3 | 1.5 | | 2 | 1 |
| L.Woodside | | 3 | -5 | -1.7 | | -1 | 0 |
| Total | | 45 | 229 | 5.1 | | 31 | 4 |
| Passing | Att | Cmp | Yds | TD | Lg | IN | Rt |
| R.Tannehill | 22 | 13 | 221 | 1 | 69 | 01 | 08.3 |

| Receiving | No | Yds | Avg | Lg | TD |
|---------------|----|-----|------|----|----|
| A.Brown | 4 | 98 | 24.5 | 69 | 1 |
| C.Davis | 3 | 70 | 23.3 | 37 | 0 |
| G.Swaim | 3 | 30 | 10.0 | 12 | 0 |
| D.Henry | 2 | 7 | 3.5 | 4 | 0 |
| K.Blasingame | 1 | 16 | 16.0 | 16 | 0 |
| Total | 13 | 221 | 17.0 | 69 | 1 |
| Interceptions | No | Yds | Avg | Lg | TD |
| B. Borders | 1 | 0 | 0.0 | 0 | 0 |
| Total | 1 | 0 | 0.0 | 0 | 0 |

13 221

Leading Tacklers (Press Box Totals)

K. Vaccaro 9-7-2; K. Byard 7-7-0; M. Butler 4-4-0

Sacks: J. Simmons 1; H. Landry 1

FF: None FR: None

Total

COLTS INDIVIDUAL STATISTICS

| Rushing | | ٩tt | Yds | Avg | | Lg | TD |
|------------|-----|-----|-----|------|----|----|------|
| N.Hines | | 10 | 29 | 2.9 | | 10 | 0 |
| J.Wilkins | | 6 | 22 | 3.7 | | 11 | 0 |
| J.Brissett | | 4 | 3 | 0.8 | | 2 | 2 |
| D.Harris | | 1 | 2 | 2.0 | | 2 | 0 |
| Total | | 21 | 56 | 2.7 | | 11 | 2 |
| Passing | Att | Cmp | Yds | TD | Lg | IN | Rt |
| P.Rivers | 42 | 24 | 295 | 2 | 50 | 1 | 84.9 |
| J.Brissett | 2 | 0 | 0 | 0 | 0 | 0 | 39.6 |
| Total | 44 | 24 | 295 | 2 | 50 | 1 | 81.2 |
| Receiving | - 1 | No | Yds | Avg | | Lg | TD |
| N.Hines | | 8 | 66 | 8.3 | | 19 | 0 |
| T.Hilton | | 4 | 81 | 20.3 | | 50 | 1 |
| T.Burton | | 3 | 42 | 14.0 | | 19 | 1 |
| J.Wilkins | | 3 | 35 | 11.7 | | 21 | 0 |
| M.Pittman | | 2 | 28 | 14.0 | | 14 | 0 |
| M Alie-Cox | | 2 | 19 | 9.5 | | 11 | 0 |

| D.I Idillo | | | 1.0 | | 0 |
|---------------|----|-----|------|----|----|
| Total | 24 | 295 | 12.3 | 50 | 2 |
| | | | | | |
| Interceptions | No | Yds | Avg | Lg | TD |
| None | | | | | |

23 23.0

23 0

n

Leading Tacklers (Press Box Totals)

D. Leonard 14-10-4; A. Walker 6-3-3; T. Lewis 5-5-0

Sacks: D. Leonard 1 FF: None FR: None

Z.Pascal

D Harris

TITANS-BROWNS: GAME SUMMARY



Week 13: Titans 35, Browns 41 Sunday, Dec. 6, 2020 • 12:00 p.m. CT • Nissan Stadium



In Week 13 of the 2020 season, the Titans hosted the Browns in a matchup of two 8-3 teams. Despite scoring 28 points in the second half and recording 431 total net yards of offense, Tennessee fell to Cleveland by a score of 41-35.

Cleveland got on the board on their opening possession with an eight-play scoring drive that culminated in a 27-yard field goal. The Browns took a 3-0 lead and never relinquished it. Later in the first quarter, Cleveland manufactured a nine-play scoring drive to increase the lead to 10-0. Browns QB Baker Mayfield connected with Browns RB Nick Chubb for a 26-yard gain before throwing a twoyard touchdown pass to Browns WR Jarvis Landry. On the ensuing Titans possession, Browns DT Sheldon Richardson forced RB Derrick Henry to fumble the ball and it was recovered by Browns SS Karl Joseph. Cleveland took possession at the Tennessee 21-vard line and capitalized on the turnover as Mayfield tossed a one-yard touchdown to Browns T Kendall Lamm to make it a 17-0 game.

The Titans got on the board in the second quarter with a four-play scoring drive. QB Ryan Tannehill threw a 40-yard pass to WR A.J. Brown to help move the chains before connecting with WR Corey Davis for a 17-yard touchdown to make it 17-7. However, Cleveland responded on their next possession with a quick one-play scoring drive as Mayfield threw a 75-yard touchdown pass to Browns WR **Donovan Peoples-Jones** to extend the lead, 24-7. Cleveland added two more touchdowns in the second quarter. First, Mayfield tossed a 17-yard touchdown to WR **Rashard Higgins**, and then Chubb ran in a one-yard rushing score as the Browns took a 38-7 lead into halftime.

Tennessee opened up the second half with two consecutive touchdown drives. First was a threeplay scoring drive as Henry ran for 10 yards, Tannehill threw a 43-yard strike to Davis, and then culminated in Tannehill tossing a 22-yard touchdown to TE MyCole Pruitt. However, the two-point conversion attempt was unsuccessful as the Titans made it a 38-13 game. Next came a six-play scor ing drive with Davis contributing two catches for 40 yards to move the sticks. At the Cleveland 19-yard line, Tannehill threw an 18-yard pass to Brown, but Brown fumbled the ball. Pruitt scooped it up and ran in a three-yard fumble recovery touchdown. Tannehill rushed for a successful two-point conversion attempt as Tennessee inched closer, 38-21.

On the following Cleveland possession, the Browns drove down the field into Titans territory, but Tennessee limited their opponent to a field goal. The 43-yard kick which made it a 41-21 game became Cleveland's only points scored in the second half.

In the fourth quarter, the Titans tacked on two touchdowns to make it a one-score game. They executed a 15-play, 91-yard scoring drive that saw four receptions for 47 yards by Davis, and four catches for 37 yards by TE **Anthony Firkser**. Ultimately, RB **Jeremy McNichols** rushed in a one-yard touchdown to make it 41-28. On the following Browns possession, DL Jack Crawford forced Mayfield

to fumble the ball. S Kenny Vaccaro recovered it and returned the fumble 53 yards to give the Titans possession at the Cleveland 13-yard line with 48 seconds remaining in regulation. Tannehill connected with WR Cameron Batson for an eight-yard touchdown to cut Cleveland's lead to 41-35. However, Tennessee couldn't recover an onside kick and fell to the Browns at home.

SCORING

| | 1 | 2 | 3 | 4 | Final | |
|-----------|----|----|----|----|-------|--|
| Cleveland | 10 | 28 | 3 | 0 | 41 | |
| Tennessee | 0 | 7 | 14 | 14 | 35 | |

| TEAM | SCORING PLAY | TIME |
|--------|---|---------|
| Browns | C.Parkey 27 yd. Field Goal | 1-10:43 |
| Browns | J.Landry 2 yd. pass from B.Mayfield (C.Parkey kick) | 1-3:19 |
| Browns | K.Lamm 1 yd. pass from B.Mayfield (C.Parkey kick) | 2-14:56 |
| Titans | C.Davis 17 yd. pass from R.Tannehill (S.Gostkowski kick) | 2-13:14 |
| Browns | D.Peoples-Jones 75 yd. pass from B.Mayfield (C.Parkey kick) | 2-13:04 |
| Browns | R.Higgins 17 yd. pass from B.Mayfield (C.Parkey kick) | 2-5:46 |
| Browns | N.Chubb 1 yd. run (C.Parkey kick) | 2-0:55 |
| Titans | M.Pruitt 22 yd. pass from R.Tannehill (run failed) | 3-13:52 |
| Titans | M.Pruitt 3 yd. fumble recovery (R.Tannehill run) | 3-9:08 |
| Browns | C.Parkey 43 yd. Field Goal | 3-5:29 |
| Titans | J.McNichols 1 yd. run (S.Gostkowski kick) | 4-1:23 |
| Titans | C.Batson 8 yd. pass from R.Tannehill (S.Gostkowski kick) | 4-0:28 |

Missed FGs: None Attendance: 13,986 Time of Game: 3:23

Weather: 52°, Sunny, wind SE 1 mph

Referee: Clete Blakeman



TEAM STATISTICS

| | Browns | Titans |
|----------------------------|-----------|----------|
| TOTAL FIRST DOWNS | 26 | 25 |
| THIRD DOWN EFFICIENCY | 10-16-63% | 2-10-20% |
| FOURTH DOWN EFFICIENCY | 0-1-0% | 3-4-75% |
| TOTAL NET YARDS | 458 | 431 |
| Plays - Avg. | 70-6.5 | 66-6.5 |
| NET YARDS RUSHING | 118 | 62 |
| Rushes - Avg. | 36-3.3 | 18-3.4 |
| NET YARDS PASSING | 340 | 369 |
| Sacks - Yards Lost | 0-0 | 3-20 |
| PASS ATT-COMP-INT | 34-26-0 | 45-29-1 |
| PUNTS - Avg. | 3-41.0 | 3-46.0 |
| Net Punting Average | 41.0 | 45.7 |
| PUNT RETURNS - Yards | 3-1 | 0-0 |
| KICKOFF RETURNS - Yards | 0-0 | 4-83 |
| INTERCEPTIONS - Yards | 1-21 | 0-0 |
| PENALTIES Number and Yards | 13-92 | 5-52 |
| FUMBLES - Lost | 1-1 | 4-2 |
| TOUCHDOWNS | 5 | 5 |
| EXTRA POINTS Made-Attempts | 5-5 | 4-5 |
| FIELD GOALS Made-Attempts | 2-2 | 0-0 |
| RED ZONE EFFICIENCY | 4-5-80% | 4-5-80% |
| GOAL TO GO EFFICIENCY | 3-3-100% | 1-1-100% |
| SAFETIES | 0 | 0 |
| GIVEAWAYS | 1 | 3 |
| TAKEAWAYS | 3 | 1 |
| TIME OF POSSESSION | 36:46 | 23:14 |

| BROWNS STARTERS | | | TITA | NS: | STARTERS | | | |
|-----------------|---------|--------------|------|-----|---------------|------|-----|--------------|
| OFFENSE | DEFENSI | . | OFF | ENS | E | DEFE | NSE | |
| WR 80 J.Landry | DE 95 | M.Garrett | WR | 84 | C.Davis | DE | 94 | J.Crawford |
| LT 71 J.Wills | DT 98 | S.Richardson | TE | 87 | G.Swaim | NT | 90 | D.Jones |
| LG 75 J.Bitonio | DT 65 | L.Ogunjobi | LT | 72 | D.Quessenberr | /DT | 98 | J.Simmons |
| C 64 J.Tretter | DE 54 | O.Vernon | LG | 76 | R.Saffold III | OLB | 59 | T.Skipper |
| RG 77 W.Teller | WILL 51 | M.Wilson | С | 60 | B.Jones | ILB | 54 | R.Evans |
| RT 78 J.Conklin | MIKE 93 | B.Goodson | RG | 64 | N.Davis | ILB | 51 | D.Long |
| TE 81 A.Hooper | SAM 90 | J.Elliott | RT | 71 | D.Kelly | OLB | 58 | H.Landry III |
| WR 82 R.Higgins | CB 39 | T.Mitchell | TE | 85 | M.Pruitt | CB | 39 | B.Borders |
| QB 6 B.Mayfield | CB 28 | K.Johnson | WR | 11 | A.Brown | SS | 24 | K.Vaccaro |
| RB 24 N.Chubb | FS 23 | A.Sendejo | QB | 17 | R.Tannehill | FS | 31 | K.Byard |
| FB 88 H.Bryant | SS 42 | K.Joseph | RB | 22 | D.Henry | CB | 21 | M.Butler |

| Rushing | Att | Yds | Avg | Lg | TD |
|------------|-----|-----|-----|----|----|
| N.Chubb | 18 | 80 | 4.4 | 29 | 1 |
| K.Hunt | 14 | 33 | 2.4 | 8 | 0 |
| B.Mavfield | 4 | 5 | 1.3 | 3 | 0 |

118

3.3

21.0

21.0

29

BROWNS INDIVIDUAL STATISTICS

Total

| Passing | Att | Cmp | Yds | TD | Lg | IN | R |
|------------|-----|-----|-----|----|----|----|-------|
| B.Mayfield | 33 | 25 | 334 | 4 | 75 | 01 | 147.0 |
| J.Landry | 1 | 1 | 6 | 0 | 6 | 0 | 91.7 |
| Total | 34 | 26 | 340 | 4 | 75 | 01 | 146.7 |

| Receiving | No | Yds | Avg | Lg | TD |
|-----------------|----|-----|------|----|----|
| J.Landry | 8 | 62 | 7.8 | 13 | 1 |
| R.Higgins | 6 | 95 | 15.8 | 35 | 1 |
| K.Hunt | 3 | 24 | 8.0 | 13 | C |
| D.Peoples-Jones | 2 | 92 | 46.0 | 75 | 1 |
| A.Hooper | 2 | 24 | 12.0 | 16 | C |
| N.Chubb | 1 | 26 | 26.0 | 26 | C |
| B.Mayfield | 1 | 6 | 6.0 | 6 | C |
| D.Johnson | 1 | 5 | 5.0 | 5 | C |
| D.Njoku | 1 | 5 | 5.0 | 5 | C |
| K.Lamm | 1 | 1 | 1.0 | 1 | 1 |
| Total | 26 | 340 | 13.1 | 75 | 4 |
| Interceptions | No | Yds | Ava | La | TD |

Leading Tacklers (Press Box Totals)

M. Stewart Jr.

A. Sendejo 8-7-1; M. Smiith 7-3-4; M. Wilson 6-4-2

Sacks: M. Smith 1; M. Garrett 1; L. Ogunjobi FF: M. Smith 1; S. Richardson 1; T. Mitchell 1 FR: K. Joseph 1; K. Johnson 1

TITANS INDIVIDUAL STATISTICS

| Rushing | Att | Yds | Avg | Lg | TE |
|-------------|-----|-----|-----|----|----|
| D.Henry | 15 | 60 | 4.0 | 10 | (|
| J.McNichols | 2 | 2 | 1.0 | 1 | 1 |
| C.Batson | 1 | 0 | 0.0 | 0 | (|
| Total | 18 | 62 | 3.4 | 10 | 1 |

| Passing | Att | Cmp | Yds | TD | Lg | IN | Rt |
|-------------|-----|-----|-----|----|----|----|------|
| R.Tannehill | 45 | 29 | 389 | 3 | 43 | 11 | 04.8 |
| Total | 45 | 29 | 389 | 3 | 43 | 11 | 04.8 |

| Receiving | No | Yds | Avg | Lg | TD |
|-------------|----|-----|------|----|----|
| C.Davis | 11 | 182 | 16.5 | 43 | 1 |
| A.Firkser | 5 | 51 | 10.2 | 14 | 0 |
| A.Brown | 4 | 87 | 21.8 | 40 | 0 |
| J.McNichols | 3 | 15 | 5.0 | 8 | 0 |
| C.Batson | 3 | 14 | 4.7 | 8 | 1 |
| M.Pruitt | 1 | 22 | 22.0 | 22 | 1 |
| A.Humphries | 1 | 9 | 9.0 | 9 | 0 |
| D.Henry | 1 | 9 | 9.0 | 9 | 0 |
| Total | 29 | 389 | 13.4 | 43 | 3 |
| | | | | | |

| Interceptions | No | Yds | Avg | Lg | TD |
|---------------|----|-----|-----|----|----|
| None | | | | | |

Leading Tacklers (Press Box Totals)

M. Butler 8-7-1; J. Crawford 7-6-1; J. Simmons

Sacks: None

0

FF: J. Crawford 1 FR: K. Vaccaro

TITANS-JAGUARS: GAME SUMMARY



Week 14: Titans 31, Jaguars 10 Sunday, Dec. 13, 2020 • 1:00 p.m. ET • TIAA Bank Stadium



In Week 14 of the 2020 season, the Titans traveled to Jacksonville and defeated the Jaguars by score of 31-10. Tennessee improved to 9-4 on the season and secured it's fifth consecutive winning season.

On Jacksonville's opening possession, the Jaguars drove into Tennessee territory but were forced to settle for a field goal attempt. However, DL DaQuan Jones blocked Jaguars K Aldrick Rosas' kick to keep the game scoreless. On the opening Titans possession, Tennessee constructed a quick three-play scoring drive that saw QB Ryan Tannehill throw a 37-yard touchdown pass to WR A.J. Brown on a flea-flicker. The Titans took an early 7-0 lead.

In the second quarter, Tannehill threw a five-yard pass to WR **Corey Davis**, but Jaguars DL **Dawuane Smoot** forced a fumble which was recovered by Jaguars DT **Doug Costin**. Jacksonville took possession at the Tennessee 40-yard line but were held to a field goal again as Rosas successfully kicked a 53-yarder to make it a 7-3 game.

The Titans increased the lead on the ensuing possession. RB **Derrick Henry** accounted for all 75 yards of the scoring drive, including a 36-yard touchdown run to put Tennessee ahead, 14-3 with under a minute left in the first half. After quickly forcing Jacksonville to punt, the Titans regained possession at their own 37-yard line with nine seconds remaining until halftime. Tannehill quickly threw a 19-yard pass to Davis, followed by a nine-yard ball to TE **Jonnu Smith** to put Tennessee in field goal range. K **Stephen Gostkowski** successfully made a 53-yard field goal to give the Titans a 17-3 advantage heading into halftime.

Tennessee opened up the second half with two consecutive touchdowns. The first score came on a five-play drive that saw Henry break free for a 47-yard gain to the Jaguars' five-yard line. Tannehill quickly connected with TE Geoff Swaim for a five-yard touchdown to make it 24-3. After CB Malcolm Butler intercepted Glennon on the ensuing Jacksonville possession, Tennessee took over at the Jaguars' 48-yard line and constructed a six-play scoring drive. Brown contributed a 17-yard catch and Swaim added a 16-yard reception to move the chains, as Henry ultimately ran in a one-yard score for a 31-3 lead.

Jaguars QB **Gardner Minshew II** entered the game at quarterback on Jacksonville's ensuing possession and guided his team on a 10-play scoring drive that was capped by a five-yard touchdown pass to Jaguars WR **Keelan Cole Sr.**, 31-10.

Ultimately, Tennessee was able to preserve a 21-point lead and won on the road in Jacksonville by a final score of 31-10.

| SCORING | | | | | | |
|--------------|---|----|----|---|-------|--|
| | 1 | 2 | 3 | 4 | Final | |
| Tennessee | 7 | 10 | 14 | 0 | 31 | |
| Jacksonville | 0 | 3 | 7 | 0 | 10 | |

| TEAM | SCORING PLAY | TIME |
|---------|---|-----------|
| Titans | A.Brown 37 yd. pass from R.Tannehill (S.Gostkowski kicl | k)1-7:56 |
| Jaguars | A.Rosas 53 yd. Field Goal | 2-3:27 |
| Titans | D.Henry 36 yd. run (S.Gostkowski kick) | 2-0:44 |
| Titans | S.Gostkowski 53 yd. Field Goal | 2-0:00 |
| Titans | G.Swaim 5 yd. pass from R.Tannehill (S.Gostkowski kick |) 3-12:24 |
| Titans | D.Henry 1 yd. run (S.Gostkowski kick) | 3-8:48 |
| Jaguars | K.Cole Sr. 5 yd. pass from G.Minshew II (A.Rosas kick) | 3-2:59 |

Missed FGs: A. Rosas 53B Attendance: 15,896 Time of Game: 3:02

Weather: 69°, Partly Cloudy, wind N 2 mph

Referee: Adrian Hill



| | Titans | Jaguars |
|----------------------------|----------|----------|
| TOTAL FIRST DOWNS | 25 | 20 |
| THIRD DOWN EFFICIENCY | 3-9-33% | 5-14-36% |
| FOURTH DOWN EFFICIENCY | 1-2-50% | 1-3-33% |
| TOTAL NET YARDS | 454 | 354 |
| Plays - Avg. | 65-7.0 | 69-5.1 |
| NET YARDS RUSHING | 249 | 91 |
| Rushes - Avg. | 40-6.2 | 15-6.1 |
| NET YARDS PASSING | 205 | 263 |
| Sacks - Yards Lost | 1-7 | 0-0 |
| PASS ATT-COMP-INT | 24-19-0 | 54-31-1 |
| PUNTS - Avg. | 4-41.3 | 4-49.8 |
| Net Punting Average | 41.3 | 41.5 |
| PUNT RETURNS - Yards | 2-13 | 0-0 |
| KICKOFF RETURNS - Yards | 0-0 | 1-16 |
| INTERCEPTIONS - Yards | 1-11 | 0-0 |
| PENALTIES Number and Yards | 7-78 | 10-80 |
| FUMBLES - Lost | 1-1 | 0-0 |
| TOUCHDOWNS | 4 | 1 |
| EXTRA POINTS Made-Attempts | 4-4 | 1-1 |
| FIELD GOALS Made-Attempts | 1-1 | 1-2 |
| RED ZONE EFFICIENCY | 2-3-67% | |
| GOAL TO GO EFFICIENCY | 2-2-100% | 1-1-100% |
| SAFETIES | 0 | 0 |
| GIVEAWAYS | 1 | 1 |
| TAKEAWAYS | 1 | 1 |
| TIME OF POSSESSION | 31:43 | 28:17 |

| TITAI | NS S | STARTERS | | | | JAG | UAF | RS STARTERS | | | |
|-------|------|---------------|------|-----|--------------|-----|-----|-----------------|------|-----|----------------|
| OFFE | ENS | E | DEFE | NSE | | OFF | ENS | E | DEFE | NSE | |
| WR | 84 | C.Davis | DE | 94 | J.Crawford | WR | 17 | D.Chark Jr. | DL | 94 | D.Smoot |
| TE | 81 | J.Smith | NT | 90 | D.Jones | LT | 74 | C.Robinson | NT | 99 | D.Ekuale |
| LT 1 | 72 | D.Quessenberr | yDT | 98 | J.Simmons | LG | 78 | B.Bartch | DT | 58 | D.Costin |
| LG | 76 | R.Saffold III | OLB | 59 | T. Skipper | С | 69 | T.Shatley | DE | 96 | A.Gotsis |
| C | 60 | B.Jones | ILB | 54 | R.Evans | RG | 60 | A.Cann | WLB | 44 | M.Jack |
| RG | 64 | N.Davis | ILB | 51 | D.Long Jr. | RT | 75 | J.Taylor | MLB | 47 | J.Schobert |
| RT | 71 | D.Kelly | OLB | 58 | H.Landry III | TE | 80 | J.O'Shaughnessy | /CB | 35 | S.Jones IV |
| TE | 87 | G.Swaim | FS | 31 | K.Byard | QB | 2 | M.Glennon | FS | 26 | J.Wilson |
| WR | 11 | A.Brown | CB | 21 | M.Butler | RB | 30 | J.Robinson | SS | 29 | J.Jones |
| QB | 17 | R.Tannehill | S | 37 | A.Hooker | TE | 88 | T.Eifert | LCB | 37 | T.Herndon |
| RB : | 22 | D.Henry | DB | 23 | T.Smith | WR | 10 | L.Shenault Jr. | LB | 43 | J.Giles-Harris |

| RB 22 D.He | enry | DB 2 | 3 T.S | Smith | | |
|----------------------|--|-------------------|-----------------|-----------------|-------------|--|
| TITAN | S INDIVII | DUAL S | TATIST | rics | | |
| Describing a | A 44 | V-I- | A | | TD | |
| Rushing D.Henry | Att26 | <u>Yds</u> 215 | 8.3 | <u>Lg</u> 47 | <u>TD</u> 2 | |
| L.Woodside | 20 1 | 18 | 18.0 | 18 | 0 | |
| J.McNichols | 11 | 9 | 0.8 | 6 | 0 | |
| A.Hooker | 1 | 4 | 4.0 | 4 | 0 | |
| J.Smith | 1 | 3 | 3.0 | 3 | 0 | |
| Total | 40 | 249 | 6.2 | 47 | 2 | |
| Total | 40 | 243 | 0.2 | 7, | - | |
| Passing | Att Cm | p Yds | TD L | _g IN | Rt | |
| R.Tannehill | 24 1 | 9 212 | 2 : | 37 01 | 31.3 | |
| Total | 24 1 | 9 212 | 2 | 37 01 | 31.3 | |
| Dessiring | No | Yds | A | ۱ | TD | |
| Receiving A.Brown | 7 | 112 | Avg 16.0 | Lg 37 | 1 | |
| G.Swaim | 3 | 34 | 11.3 | 16 | 1 | |
| C.Davis | 3 | 34 | 11.3 | 19 | 0 | |
| J.Smith | 2 | 20 | 10.0 | 11 | 0 | |
| D.Henry | 2 | 7 | 3.5 | 6 | 0 | |
| A.Firkser | 1 | 5 | 5.0 | 5 | 0 | |
| J.McNichols | 1 | 0 | 0.0 | 0 | 0 | |
| Total | 19 | 212 | 11.2 | 37 | 2 | |
| | | | | - | _ | |
| Interceptions | No | Yds | Avg | Lg | TD | |
| M. Butler | 1 | 11 | 11.0 | 11 | 0 | |
| Total | 1 | 11 | 11.0 | 11 | 0 | |
| Leading Tack | lers (Pre | ss Boy | Totale) | | | |
| | K. Byard 11-8-3; R. Evans 8-6-2; A. Hooker 7-5-2 | | | | | |

Sacks: None FF: None FR: None

| JAGUARS INDIVIDUAL STATISTIC | cs |
|------------------------------|----|
| ONGONING INDIVIDUALE CINTION | U |

| Rushing | | Att | Yds | Avg | | Lg | TD |
|----------------|-----|-----|-----|------|----|----|------|
| J.Robinson | | 12 | 67 | 5.6 | | 47 | 0 |
| G.Minshew II | | 2 | 22 | 11.0 | | 13 | 0 |
| L.Shenault Jr. | | 1 | 2 | 2.0 | | 2 | 0 |
| Total | | 15 | 91 | 6.1 | | 47 | 0 |
| Passing | Att | Cmp | Yds | TD | Lg | IN | Rt |
| G.Minshew II | 31 | 18 | | 1 | 27 | 0 | 85.1 |
| M.Glennon | 23 | 13 | 85 | 0 | 22 | 1 | 46.5 |
| Total | 54 | 31 | 263 | 1 | 27 | 1 | 68.7 |
| Receiving | | No | Yds | Avg | | Lg | TD |
| K.Cole Sr. | | 7 | 67 | 9.6 | | 22 | 1 |
| L.Shenault Jr. | | 6 | 49 | 8.2 | | 22 | 0 |
| D.Ozigbo | | 4 | 30 | 7.5 | | 12 | 0 |
| J.Robinson | | 4 | 16 | 4.0 | | 9 | 0 |
| C.Johnson | | 2 | 33 | 16.5 | | 27 | 0 |
| T.Eifert | | 2 | 22 | 11.0 | | 18 | 0 |

D.Chark Jr. J.O'Shaughnessy 14 7.0 10 0 D.Ogunbowale 12 12 0 12.0 E.Saubert 0 Total 263 1 8.5 Interceptions No Yds TD

Leading Tacklers (Press Box Totals)

M. Jack 10-7-3; T. Herndon 9-7-2; J. Schobert 8-5-3

Sacks: J. Giles-Harris 1 FF: D. Smoot 1 FR: D. Costin 1



MISCELLANEOUS STATISTICS

| | | | Ī | ΈN | NES | SSE | 1 | | ANS | RI | EC | ORI |) W | /H = | Ν. | •• | | | | | | | |
|---------------------------|----------|----------|----------|--------|----------|------------|----------|------------|----------|---------------|----------|--------|----------|----------------|----------|---------------|----------|----------|----------|-----|----------|----------|----------------|
| | |)20 | | 019 | _ |)18 | _ |)17 | | 16 | _ | 15 | _ |)14 | _ | 13 | _ | 12 | |)11 | | | TOTAL |
| Overall Record | <u>W</u> | <u>L</u> | W | | W | L 7 | W | <u>L</u> 7 | W | <u>L</u> 7 | W | 13 | W | <u>L</u> 14 | W | L 9 | W | L | W | | 72 | L 85 | Pct. 0.459 |
| Home | 4 | 3 | 4 | 4 | 6 | 2 | 6 | 2 | 5 | 3 | 1 | 7 | 1 | 7 | 3 | 5 | 4 | 4 | 5 | 3 | 39 | 40 | 0.494 |
| Away | 5 | 1 | 5 | 3 | 3 | 5 | 3 | 5 | 4 | 4 | 2 | 6 | 1 | 7 | 4 | 4 | 2 | 6 | 4 | 4 | 33 | 45 | 0.423 |
| • | | | | | • | | | | • | | | | • | | | | • | | • | | | | |
| By Month | _ | | ١. | _ | I _ | | I . | | | _ | | _ | | | ء ا | | | _ | ١. | | | | |
| September | 3 | 0 | 2 | 2 | 3 | 1 | 2 | 1 | 1 | 2 | 1 | 2 | 1 | 3 | 3 | 1 | 1 | 3 | 2 | 1 | 19 | 16 | 0.543 |
| October November | 2 | 1 | 2 | 2 1 | 0 | 3 2 | 2 | 2 1 | 3 | 2 2 | 0 | 3 4 | 1 | 3 | 0 | 3 2 | 2 | 2 2 | 2 | 2 | 14 18 | 23 22 | 0.378 0.450 |
| December | ა 1 | 2 1 | 3 | 2 | 2 | 1 | 3 2 | 3 | 2 | 1 | 1 | 3 | 0 | 4 4 | 2 | 3 | 2 | 3 | 2 | 2 | 19 | 23 | 0.450 |
| January | 0 | 0 | 0 | 0 | 0 | 0 | 0 | 0 | 1 | 0 | 0 | 1 | 0 | 0 | 0 | 0 | 0 | 0 | 1 | 0 | 2 | 1 | 0.667 |
| , | | | 1 | | | | 1 | | • | | | | | | | | | | 1 | | | | |
| vs. AFC | 7 | 4 | 7 | 5 | 5 | 7 | 8 | 4 | 6 | 6 | 1 | 11 | 2 | 10 | 6 | 6 | 5 | 7 | 7 | 5 | 54 | 65 | 0.454 |
| South | 4 | 1 | 3 | 3 | 3 | 3 | 5 | 1 | 2 | 4 | 1 | 5 | 1 | 5 | 2 | 4 | 1 | 5 | 3 | 3 | 25 | 34 | 0.424 |
| East | 1 | 0 | 0 | 1 | 2 | 2 | 0 | 1 | 1 | 0 | 0 | 4 | 0 | 1 | 1 | 0 | 3 | 1 | 1 | 0 | 9 | 10 | 0.474 |
| West | 1 1 | 0 | 3 | 1 | 0 | 1 | 0 | 1 | 2 | 2 | 0 | 1 | 1 | 0 4 | 2 | 2 | 0 | 1 0 | 1 | 0 | 10 | 9 | 0.526 |
| North | 1 | 3 | I 1 | 0 | 0 | 1 | 3 | 1 | I 1 | U | 0 | 1 | 0 | 4 |]] | 0 | I 1 | U | 2 | 2 | 10 | 12 | 0.455 |
| vs. NFC | 2 | 0 | 2 | 2 | 4 | 0 | 1 | 3 | 3 | 1 | 2 | 2 | 0 | 4 | 1 | 3 | 1 | 3 | 2 | 2 | 18 | 20 | 0.474 |
| South | 0 | 0 | 2 | 2 | 0 | 0 | 0 | 0 | 0 | 0 | 2 | 2 | 0 | 0 | 0 | 0 | 0 | 0 | 2 | 2 | 6 | 6 | 0.500 |
| East | 0 | 0 | 0 | 0 | 4 | 0 | 0 | 0 | 0 | 0 | 0 | 0 | 0 | 4 | 0 | 0 | 0 | 0 | 0 | 0 | 4 | 4 | 0.500 |
| North | 2 | 0 | 0 | 0 | 0 | 0 | 0 | 0 | 3 | 1 | 0 | 0 | 0 | 0 | 0 | 0 | 1 | 3 | 0 | 0 | 6 | 4 | 0.600 |
| West | 0 | 0 | 0 | 0 | 0 | 0 | 1 | 3 | 0 | 0 | 0 | 0 | 0 | 0 | 1 | 3 | 0 | 0 | 0 | 0 | 2 | 6 | 0.250 |
| Playing Conditions | | | | | | | | | | | | | | | | | | | | | | | |
| On grass | 7 | 3 | 6 | 7 | 7 | 4 | 8 | 6 | 8 | 5 | 2 | 9 | 2 | 11 | 6 | 7 | 5 | 8 | 8 | 5 | 59 | 65 | 0.476 |
| On synthetic grass | 2 | 1 | 3 | 0 | 2 | 3 | 1 | 1 | 1 | 2 | 1 | 4 | 0 | 3 | 1 | 2 | 1 | 2 | 1 | 2 | 13 | 20 | 0.394 |
| Outdoors | 7 | 4 | 7 | 7 | 9 | 5 | 9 | 6 | 8 | 5 | 2 | 11 | 2 | 14 | 6 | 7 | 6 | 7 | 8 | 5 | 64 | 71 | 0.474 |
| Indoors | 2 | 0 | 2 | 0 | 0 | 2 | 0 | 1 | 1 | 2 | 1 | 2 | 0 | 0 | 1 | 2 | 0 | 3 | 1 | 2 | 8 | 14 | 0.364 |
| Day | 7 | 3 | 9 | 6 | 7 | 5 | 8 | 6 | 8 | 7 | 3 | 12 | 2 | 12 | 7 | 8 | 4 | 10 | 9 | 7 | 64 | 76 | 0.457 |
| Night | 2 | 1 | 0 | 1 | 2 | 2 | 1 | 1 | 1 | 0 | 0 | 1 | 0 | 2 | 0 | 1 | 2 | 0 | 0 | 0 | 8 | 9 | 0.471 |
| Temp. 85 or higher | 0 | 0 | 0 | 1 | 1 | 1 | 1 | 1 | 1 | 1 | 0 | 0 | 0 | 0 | 0 | 0 | 0 | 1 | 0 | 1 | 3 | 6 | 0.333 |
| Temp. 32 or lower | 0 | 0 | 0 | 0 | 0 | 0 | 1 | 0 | 1 | 0 | 0 | 0 | 0 | 1 | 0 | 1 | 0 | 1 | 0 | 0 | 2 | 3 | 0.400 |
| In white jerseys | 6 | 0 | 4 | 5 | 5 | 4 | 2 | 4 | 3 | 6 | l 1 | 6 | 2 | 13 | 5 | 3 | 2 | 6 | 5 | 3 | 35 | 50 | 0.412 |
| In navy jerseys | 2 | 2 | 3 | 1 | 3 | 2 | 6 | 1 | 4 | 1 | 2 | 6 | 0 | 1 | 0 | 2 | - | - | - | - | 20 | 16 | 0.556 |
| In light blue jerseys | 1 | 2 | 2 | 1 | 1 | 1 | 1 | 2 | | 0 | 0 | 1 | 0 | 0 | 2 | 4 | 4 | 4 | 4 | 4 | 17 | 19 | 0.472 |
| | | | | | | | • | | | | | | | | | | | | | | | | |
| Following a win | 5 | 3 | 4 | 4 | 6 | 3 3 | 5 | 3 | 3 | 5 | 0 | 3 | 0 | 2 12 | 2 | 4 | 1 | 4 | 4 | 4 | 30 | 35 | 0.462 |
| Following a loss | 3 | 1 | 4 | 3 | 3 | 3 | 4 | 3 | 6 | 1 | 2 | 10 | 1 | 12 | 4 | 5 | 5 | 5 | 5 | 2 | 37 | 45 | 0.451 |
| Win coin toss | 2 | 2 | 6 | 3 | 4 | 0 | 4 | 4 | 6 | 5 | 2 | 5 | 2 | 10 | 4 | 3 | 3 | 7 | 6 | 5 | 39 | 44 | 0.470 |
| Lose coin toss | 7 | 2 | 3 | 4 | 5 | 7 | 5 | 3 | | 2 | 1 | 8 | 0 | 4 | 3 | 6 | 3 | 3 | | 2 | 33 | 41 | 0.446 |
| | - | = | . ~ | • | | | | - | | • | | - | | | | | | - | | = | | | - |
| Titans score on 1st drive | 6 | 1 | 3 | 0 | 5 | 3 | 5 | 1 | 3 | 2 | 1 | 3 | 0 | 2 | 4 | 4 | 3 | 5 | 3 | 1 | 33 | 22 | 0.600 |
| Opp. scores on 1st drive | 0 | 3 | 6 | 2 | 3 | 4 | 3 | 4 | 2 | 6 | 1 | 6 | 1 | 6 | 3 | 4 | 5 | 4 | 1 | 4 | 25 | 43 | 0.368 |
| Titans score first | 8 | 1 | 3 | 1 | 6 | 3 | 7 | 1 | 6 | 3 | 2 | 5 | 0 | 5 | 3 | 4 | 4 | 4 | 5 | 2 | 44 | 29 | 0.603 |
| Opponent scores first | 1 | 3 | 6 | 6 | 3 | 4 | 2 | 6 | 3 | 4 | 1 | 8 | 2 | 9 | 4 | 5 | 2 | 6 | 4 | 5 | 28 | 56 | 0.333 |
| Lead after 1 quarter | 6 | 1 | 2 | 1 | 7 | 2 | 5 | 0 | 6 | 1 | 2 | 2 | 0 | 5 | 2 | 4 | 2 | 0 | 6 | 1 | 38 | 17 | 0.691 |
| Tied after 1 quarter | 1 | 0 | 5 | 3 | 0 | 0 | 3 | 2 | 1 | 0 | 0 | 3 | 1 | 1 | 1 | 1 | 2 | 2 | 1 | 0 | 15 | 12 | 0.556 |
| Trail after 1 quarter | 2 | 3 | 2 | 3 | 2 | 5 | 1 | 5 | 2 | 6 | 1 | 8 | 1 | 8 | 4 | 4 | 2 | 8 | 2 | 6 | 19 | 56 | 0.253 |
| • | | | | | | | | | | | | | | | | | | | | | | | |
| Lead at half | 6 | 1 | 5 | 1 | 4 | 0 | 6 | 1 | 7 | 1 | 2 | 2 | 2 | 5 | 2 | 4 | 6 | 2 | 7 | 2 | 47 | 19 | 0.712 |
| Tied at half | 1 | 0 | 3 | 0 | 2 | 0 | 1 | 1 | 0 | 0 | 0 | 1 | 0 | 1 | 2 | 1 | 0 | 0 | 2 | 0 | 11 | 4 | 0.733 |
| Trail at half | 2 | 3 | 1 | 6 | 3 | 7 | 2 | 5 | 2 | 6 | 1 | 10 | 0 | 8 | 3 | 4 | 0 | 8 | 0 | 5 | 14 | 62 | 0.184 |
| | | | | | | | | | | | | | | | | | | | | | | | |

| | 20 | 020 | 20 | 19 | l 20 | 18 | 20 | 17 | 20 | 16 | 20 | 15 | l 20 | 14 | 20 | 13 | 20 | 12 | 20 |)11 | l 10- | -YR. | TOTAL |
|--|--------|--------|-----|--------|------------|--------|--------|----------|--------|----------|--------|--------|----------------|--------|----------------|--------|--------|--------|------------|--------|---------|----------|----------------|
| | W | L | W | L | w | L | W | L | W | L | W | L | W | L | W | L | W | L | W | L | w | L | Pct. |
| Lead after 3 quarters | 6 | 0 | 5 | 1 | 6 | 0 | 6 | 1 | 7 | 0 | 2 | 3 | 2 | 3 | 4 | 0 | 5 | 1 | 7 | 2 | 50 | 11 | 0.820 |
| Tied after 3 quarters | 1 | 0 | 2 | 1 | 0 | 0 | 1 | 2 | 0 | 0 | 0 | 0 | 0 | 0 | 1 | 1 | 0 | 0 | 0 | 0 | 5 | 4 | 0.556 |
| Trail after 3 quarters | 2 | 4 | 2 | 5 | 3 | 7 | 2 | 4 | 2 | 7 | 1 | 10 | 0 | 11 | 2 | 8 | 1 | 9 | 2 | 5 | 17 | 70 | 0.195 |
| Outcome 7 points or less | 6 | 2 | 3 | 3 | 4 | 3 | 6 | 4 | 6 | 3 | 2 | 6 | 1 | 4 | 6 | 5 | 4 | 3 | 5 | 4 | 43 | 37 | 0.538 |
| Outcome 3 points or less | 3 | 1 | 2 | 2 | 3 | 2 | 2 | 1 | 4 | 0 | 2 1 | 4 | 1 | 4 3 | 6 1 | 3 | 3 | 0 | 2 | 1 | 22 | 17 | 0.564 |
| • | | | | | | | | | | | | | • - | | | | | | | | | | |
| In Overtime | 2 | 0 | 0 | 0 | 1 | 0 | 1 | 0 | 0 | 0 | 1 | 0 | 0 | 0 | 0 | 2 | 1 | 1 | 0 | 0 | 6 | 3 | 0.667 |
| Saara 20 ar mara nainta | 0 | 2 | I۸ | 2 | Ισ | 4 | l 7 | a l | 6 | 2 | ر ا | 2 | La | 4 | l _E | _ | l _ | 2 | ٥ | 0 | 59 | 26 | 0.694 |
| Score 20 or more points Allow 20 or fewer points | 8 4 | 3 0 | 9 | 3 1 | 7 7 | 1 2 | 7 | 2 | 6 5 | 3 1 | 3 1 | 3 4 | 1 2 | 4 2 | 5 6 | 5 1 | 5 3 | 2 1 | 8 8 | 0 1 | 49 | 20 18 | 0.694 |
| Allow 20 of fewer points | 7 | U | 1 0 | 7 | ı <i>'</i> | 2 | ' | ~ | J | ' | ' | 4 | I ² | 2 | 0 | • | 3 | ' | O | ' | 73 | 10 | 0.751 |
| Outgain opponent | 5 | 1 | 4 | 4 | 6 | 1 | 5 | 1 | 5 | 3 | 3 | 4 | 1 | 3 | 5 | 4 | 3 | 4 | 5 | 2 | 42 | 27 | 0.609 |
| Even yardage | 0 | 0 | 0 | 0 | 0 | 0 | 0 | 0 | 0 | 0 | 0 | 0 | 0 | 0 | 1 | 0 | 0 | 0 | 0 | 0 | 1 | 0 | 0.000 |
| Out-rush opponent | 7 | 2 | 8 | 3 | 5 | 1 | 8 | 1 | 8 | 4 | 3 | 4 | 1 | 2 | 6 | 2 | 4 | 2 | 5 | 0 | 55 | 21 | 0.724 |
| Out-pass opponent | 4 | 1 | 2 | 3 | 3 | 2 | 2 | 3 | 2 | 3 | 2 | 5 | 1 | 6 | 3 | 5 | 1 | 4 | 5 | 3 | 25 | 35 | 0.417 |
| . Turnovor Margin | 6 | 1 | 5 | 3 | La | 1 | 4 | 0 | - E | 2 | 2 | 1 | l ၁ | 4 | l _E | 1 | 4 | 1 | l = | 0 | 42 | 11 | 0.792 |
| + Turnover Margin Even turnover margin | 6 2 | 1 | 3 | 0 | 4 5 | 0 | 4 | 3 | 5 2 | 2 1 | 2 0 | ı 5 | 2 | 1 3 | 5 2 | 1 | 1 | 3 | 5 3 | 4 | 22 | 21 | 0.792 |
| - Turnover margin | 1 | 2 | 1 | 4 | 0 | 6 | 1 | 4 | 2 | 4 | 1 | 7 | 0 | 10 | 0 | 7 | | 6 | 1 | 3 | 8 | 53 | 0.312 |
| ramovo. margin | • | _ | | · | 1 ~ | | | ٠, | _ | • | | • ! | | | Ŭ | • | | | | Ū | | • | 01.01 |
| Titans 300+ yards | 8 | 2 | 7 | 4 | 6 | 3 | 5 4 | 4 | 7 | 6 | 3 | 3 | 1 | 9 | 6 | 5 | 3 | 6 | 9 | 4 | 55 | 46 | 0.545 |
| Titans –300 yards | 1 | 2 | 2 | 3 | 3 | 4 | 4 | 3 | 7 2 | 1 | 3 0 | 10 | 1 | 9 5 | 1 | 4 | 3 | 4 | 0 | 3 | 17 | 39 | 0.304 |
| | | | | | | ı | | | ı | | | i | | | | | | i | | | | | |
| Titans 30+ rushes | 8 | 1 | 5 | 0 | 6 | 1 | 6 | 0 | 5 | 1 | 2 | 1 | 1 | 1 | 5 | 2 | 3 | 0 | 4 | 0 | 45 | 7 | 0.865 |
| Titans –30 rushes | 1 | 3 | 4 | 7 | 3 | 6 | 3 | 7 | 4 | 6 | 1 | 12 | 1 | 13 | 2 | 7 | 3 | 10 | 5 | 7 | 27 | 78 | 0.257 |
| Time of poss. 30:00 + | 6 | 0 | 1 | 2 | 6 | 2 | 6 | 1 | 7 | 4 | 3 | 6 | 1 | 4 | 6 | 4 | 2 | 2 | 6 | 1 | 44 | 26 | 0.629 |
| Time of poss. – 30:00 | 3 | 4 | 8 | 2 5 | 3 | 2 5 | 3 | 6 | 2 | 3 | 3 | 7 | 1 | 10 | 1 | 5 | 4 | 8 | 3 | 6 | 28 | 59 | 0.322 |
| · | | | • | | | I. | | | | | | | | | | | | | | | | | |
| Have 100-yard rusher | 6 | 2 | 6 | 0 | 2 | 0 | 3 | 0 | 3 | 2 | 1 | 0 | 0 | 0 | 2 | 0 | 3 | 2 | 4 | 0 | 30 | 6 | 0.833 |
| (D. Henry) | 6 | 2 | 6 | 0 | 2 | 0 | 2 | 0 | 0 | 0 | - | - | - | - | - | - | - | - | - | - | 16 | 2 | 0.889 |
| (C. Johnson) | - | - | - | - | - | - | - | - | - | - | - | - | - | - | 2 | 0 | 3 | 2 | 4 | 0 | 9 | 2 | 0.818 |
| (M. Mariota) | - | - | 0 | 0 | 0 | 0 | 0 | 0 | 0 3 | 0 2 | 1 | 0 | - | - | - | - | - | - | - | - | 1 4 | 0 2 | 1.000 0.667 |
| (D. Murray Have 100-yard receiver | 6 | 3 | 4 | - 1 | 3 | 1 | 1 0 | 1 | 3 4 | 1 | 2 | - 2 | 0 | - 4 | 4 | - 2 | 1 | 1 | 3 | 4 | 27 | 20 | 0.574 |
| (K. Britt) | - | - | - | - | - | | - | - | - | - | - | - | - | - | 0 | 0 | 0 | 1 | 1 | 1 | 1 | 2 | 0.333 |
| (A. Brown) | 2 | 1 | 4 | 1 | - | - | - | - | - | - | - | - | - | - | - | - | - | - | - | - | 6 | 2 | 0.750 |
| (J. Cook) | - | - | - | - | - | - | - | - | - | - | - | - | - | - | - | - | 0 | 0 | 1 | 1 | 1 | 1 | 0.500 |
| (C. Davis) | 2 | 2 | 0 | 0 | 2 | 0 | 0 | 0 | - | - | - | - | - | - | - | - | - | - | - | - | 4 | 2 | 0.667 |
| (A. Firkser | 1 | 0 | 0 | 0 | 0 | 0 | - | - | - | - | - | - | - | - | - | - | - | - | - | - | 1 | 0 | 1.000 |
| (D. Green-Beckham) | - | - | - | - | - | - | - | - | - | - | 1 | 1 | - | - | - | - | - | - | - | - | 1 | 1 | 0.500 |
| (J. Hunter) (R. Matthews) | - | - |] | - | 0 | 0 | 0 | - 1 | 2 | - 1 | 0 | 0 | 0 | 0 | 1 | 1 - | - | - |] <u>-</u> | - | 1 2 | 1 2 | 0.500 0.500 |
| (K. Raymond) | 1 | 0 | 0 | 0 | _ | - | _ | - | _ | <u>'</u> | _ | - | - | - | _ | - | _ | - | _ | - | 1 | 0 | 1.000 |
| (T. Sharpe) | - | - | 0 | 0 | 0 | 1 | 0 | 0 | 0 | 0 | _ | - | - | _ | _ | _ | - | - | _ | - | 0 | 1 | 0.000 |
| (T. Taylor) | - | - | - | - | 1 | 0 | 0 | 0 | - | - | - | - | - | - | - | - | - | - | - | - | 1 | 0 | 1.000 |
| (D. Walker) | - | - | 0 | 0 | 0 | 0 | 0 | 0 | 1 | 0 | 0 | 1 | 0 | 2 | 0 | 0 | - | - | - | - | 1 | 3 | 0.250 |
| (N. Washington) | - | - | - | - | - | - | - | - | - | - | - | - | 0 | 1 | 3 | 0 | 1 | 0 | 0 | 2 | 4 | 3 | 0.571 |
| (D. Williams) | - | - | - | - | - | - | - | - | - | - | - | - | - | - | 0 | 0 | 0 | 0 | 1 | 0 | 1 | 0 | 1.000 |
| (K. Wright) | - | - | - | - | - | - | - | - | 1 | 0 | 1 | 0 | 0 | 1 | 1 | 1 | 0 | 0 | - | - | 3 | 2 | 0.600 |
| Have 300-yard passer | 2 | 1 | 2 | 2 | 1 | 1 | 1 | 1 | 0 | 1 - | 1 | 1 | 0 | 1 - | 1 | 2 1 | 1 | 1 | 3 | 0 | 12 1 | 11 1 | 0.522 0.500 |
| (R. Fitzpatrick) (M. Hasselbeck) | - | - |] | - | | | - | - | - | - | | - | - | - | 0 | 0 | 0 | 0 | 3 | 0 | 3 | 0 | 0.500 1.000 |
| (J. Locker) | _ | - | - | - | _ | - | - | - | _ | - | _ | - | 0 | 0 | 0 | 1 | 1 | 1 | 0 | 0 | 1 | 2 | 0.333 |
| (M. Mariota) | - | - | 0 | 1 | 1 | 1 | 1 | 1 | 0 | 1 | 1 | 1 | - | - | - | - | - | - | - | - | 3 | 5 | 0.375 |
| (R. Tannehill) | 2 | 1 | 2 | 1 | - | - | - | - | - | - | - | - | - | - | - | - | - | - | - | - | 4 | 2 | 0.667 |
| (Z. Mettenberger) | - | - | - | - | - | - | - | - | - | - | 0 | 0 | 0 | 1 | - | - | - | - | - | - | 0 | 1 | 0.000 |
| Oppon. 100-yard rusher | 2 | 0 | 0 | 2 | 1 | 2 | 0 | 1 | 0 | 1 | 0 | 3 | 0 | 7 | 1 | 1 | 1 | 2 | 2 | 4 | 7 | 23 | 0.233 |
| Oppon. 100-yard receiver | 3 | 1 | 5 | 3 | 3 | 3 | 2 | 4 | 5 | 4 | 2 | 5 | 1 | 6 | 0 | 3 | 3 | 5 | 0 | 3 | 24 | 37 | 0.393 |
| Oppon. 300-yard passer | 3 | 2 | 5 | 0 | 2 | 1 | 2 | 2 | 5 | 2 | 2 | 1 | 1 | 3 | 0 | 1 | 1 | 1 | 1 | 2 | 22 | 15 | 0.595 |
| | | | | | | | | | | | | | | | | | | | | | | | |

2020 TENNESSEE TITANS SUPERLATIVES

TITANS

LONGEST RUN FROM SCRIMMAGE: 94t by Derrick Henry vs. Houston, 10/18

LONGEST PASS COMPLETION: 73t by Ryan Tannehill to A.J. Brown vs. Pittsburgh, 10/25

LONGEST PUNT RETURN:
40 by Kalif Raymond vs. Buffalo, 10/13
LONGEST KICKOFF RETURN:
42t by A.J. Brown at Indianapolis, 11/29
LONGEST INTERCEPTION RETURN:
68 by Malcolm Butler vs. Buffalo, 10/13

LONGEST PUNT: 66 by Brett Kern at Denver, 9/14

LONGEST FIELD GOAL: 55 by Stephen Gostkowski at Minnesota, 9/27

MOST RUSHING ATTEMPTS:

MOST YARDS RUSHING:

MOST PASSES ATTEMPTED:

MOST YARDS PASSING:

MOST PASSES CAUGHT:

MOST PASSES CAUGHT:

MOST YARDS ON RECEPTIONS:

31 by Derrick Henry at Denver, 9/14

by Derrick Henry at Denver, 9/14

by Derrick Henry at Denver, 9/14

by Derrick Henry at Denver, 9/14

by Parick Henry at Denver, 9/14

MOST TOUCHDOWN PASSES: 4 Twice, last by Ryan Tannehill vs. Houston, 10/18
MOST INTERCEPTIONS THROWN: 1 Five times, last by Ryan Tannehill vs. Cleveland, 12/6

MOST RUSHING TOUCHDOWNS: 3 by Derrick Henry at Indianapolis, 11/29

MOST TOUCHDOWN RECEPTIONS: 2 Three times, last by A.J. Brown vs. Houston, 10/18

OPPONENTS

LONGEST RUN FROM SCRIMMAGE: 47 by James Robinson at Jacksonville, 12/13

LONGEST PASS COMPLETION: 75t by Baker Mayfield to Donovan Peoples-Jones vs. Cleveland, 12/6

LONGEST PUNT RETURN:

LONGEST KICKOFF RETURN:

LONGEST INTERCEPTION RETURN:

LONGEST PUNT:

LONGEST PUNT:

STATE OF COMMENT AND ADMINISTRATION AND

LONGEST FIELD GOAL:

MOST RUSHING ATTEMPTS:

MOST YARDS RUSHING:

MOST PASSES ATTEMPTED:

53 by Aldrick Rosas at Jacksonville, 12/13

24 by Dalvin Cook at Minnesota, 9/27

55 by Nick Foles vs. Chicago, 11/8

MOST YARDS PASSING: 339 by Gardner Minshew II vs. Jacksonville, 9/20

MOST PASSES CAUGHT: 10 by Stefon Diggs vs. Buffalo, 10/13 MOST YARDS ON RECEPTIONS: 175 by Justin Jefferson at Minnesota, 9/27

MOST TOUCHDOWN PASSES:

MOST INTERCEPTIONS THROWN:

MOST RUSHING TOUCHDOWNS:

4 Twice, last by Baker Mayfield vs. Cleveland, 12/6

by Ben Roethlisberger vs. Pittsburgh, 10/25

by Jacoby Brissett at Indianapolis, 11/29

MOST TOUCHDOWN RECEPTIONS: 2 by Diontae Johnson vs. Pittsburgh, 10/25

TITANS HIGHS AND LOWS

| | <u>HIGH</u> | | LOW | |
|----------------------|-------------|---------------------------------|-------|--|
| POINTS: | 45 | at Indianapolis, 11/29 | | at Denver, 9/14 |
| FIRST DOWNS: | 31 | vs. Houston, 10/18 | 11 | vs. Chicago, 11/8 |
| NET RUSHING YARDS: | 263 | vs. Houston, 10/18 | 62 | vs. Cleveland, 12/6 |
| NET PASSING YARDS: | 369 | vs. Cleveland, 12/6 | 136 | vs. Chicago, 11/8 |
| TOTAL OFFENSE: | 607 | vs. Houston, 10/18 | 228 | vs. Chicago, 11/8 |
| TOTAL PLAYS: | 78 | at Denver, 9/14 | 55 | vs. Chicago, 11/8 |
| RUSHING ATTEMPTS: | 45 | at Indianapolis, 11/29 | 18 | vs. Cleveland, 12/6 |
| PASSING ATTEMPTS: | 45 | vs. Cleveland, 12/6 | 21 | vs. Chicago, 11/8 |
| PASSES COMPLETED: | 30 | vs. Houston, 10/18 | 10 | vs. Chicago, 11/8 |
| PASSES HAD INT.: | 1 | Five times, last vs. Cle., 12/6 | 0 | Eight times, last at Jacksonville, 12/13 |
| FUMBLES LOST: | 2 | vs. Cleveland, 12/6 | 0 | 10 times, last at Indianapolis, 11/29 |
| NUMBER OF PENALTIES: | 9 | at Indianapolis, 11/29 | 3 | vs. Indianapolis, 11/12 |
| YARDS PENALIZED: | 78 | at Jacksonville, 12/13 | 30 | Twice, last vs. Indianapolis, 11/12 |
| TIME OF POSSESSION: | 35:33 | at Indianapolis, 11/29 | 23:14 | vs. Cleveland, 12/6 |

OPPONENTS HIGHS AND LOWS

| | <u>HIGH</u> | | LOW | |
|----------------------|-------------|------------------------|-------|--|
| POINTS: | 41 | vs. Cleveland, 12/6 | 10 | at Jacksonville, 12/13 |
| FIRST DOWNS: | 30 | vs. Jacksonville, 9/20 | 19 | at Denver, 9/14 |
| NET RUSHING YARDS: | 226 | at Minnesota, 9/27 | 56 | Twice, last at Indianapolis, 11/29 |
| NET PASSING YARDS: | 340 | vs. Cleveland, 12/6 | 177 | at Baltimore, 11/22 |
| TOTAL OFFENSE: | 480 | vs. Jacksonville, 9/20 | 306 | at Baltimore, 11/22 |
| TOTAL PLAYS: | 75 | vs. Chicago, 11/8 | 59 | at Denver, 9/14 |
| RUSHING ATTEMPTS: | 36 | vs. Cleveland, 12/6 | 15 | at Jacksonville, 12/13 |
| PASSING ATTEMPTS: | 54 | at Jacksonville, 12/13 | 27 | at Minnesota, 9/27 |
| PASSES COMPLETED: | 36 | vs. Chicago, 11/8 | 16 | at Minnesota, 9/27 |
| PASSES HAD INT.: | 3 | vs. Pittsburgh, 10/25 | 0 | Six times, last vs. Cleveland, 12/6 |
| FUMBLES LOST: | 2 | vs. Chicago, 11/8 | 0 | Eight times, last at Jacksonville, 12/13 |
| NUMBER OF PENALTIES: | 13 | vs. Cleveland, 12/6 | 3 | at Minnesota, 9/27 |
| YARDS PENALIZED: | 92 | vs. Cleveland, 12/6 | 20 | at Minnesota, 9/27 |
| TIME OF POSSESSION: | 36:46 | vs. Cleveland, 12/6 | 24:27 | at Indianapolis, 11/29 |

TURNOVER ANALYSIS

PLUS-MINUS TURNOVER RATIO

| | Takeaways | Turnovers | Ratio |
|-------------------------|-----------|-----------|-------|
| 1 st Half | 5 | 6 | -1 |
| 1 st quarter | 3 | 2 | +1 |
| 2 nd quarter | 2 | 4 | -2 |
| 2 nd Half | 13 | 3 | +10 |
| 3 rd quarter | 7 | 2 | +5 |
| 4 th quarter | 6 | 1 | +5 |
| Overtime | 0 | 0 | 0 |
| Totals | 18 | 9 | +9 |

GAME-BY-GAME TURNOVER RATIO

| Date | Opponent | Takeaways | Turnovers | Ratio | Result |
|-------|------------------|-----------|-----------|-------|--------|
| 9/14 | at Denver | 1 | 0 | +1 | W |
| 9/20 | vs. Jacksonville | 2 | 0 | +2 | W |
| 9/27 | at Minnesota | 3 | 1 | +2 | W |
| 10/13 | vs. Buffalo | 3 | 0 | +3 | W |
| 10/18 | vs. Houston | 0 | 2 | -2 | W |
| 10/25 | vs. Pittsburgh | 3 | 0 | +3 | L |
| 11/1 | at Cincinnati | 0 | 1 | -1 | L |
| 11/8 | vs. Chicago | 2 | 0 | +2 | W |
| 11/12 | vs. Indianapolis | 0 | 0 | 0 | L |
| 11/22 | at Baltimore | 1 | 1 | 0 | W |
| 11/29 | at Indianapolis | 1 | 0 | +1 | W |
| 12/6 | vs. Cleveland | 1 | 3 | -2 | L |
| 12/13 | at Jacksonville | 1 | 1 | 0 | W |

FUMBLES

| <u>Player</u> | Fumbles | Lost |
|----------------|---------|------|
| Ryan Tannehill | 5 | 1 |
| A.J. Brown | 2 | 1 |
| Corey Davis | 1 | 1 |
| Derrick Henry | 1 | 1 |
| Cameron Batson | 1 | 0 |
| Beau Brinkley | 1 | 0 |
| Jamil Douglas | 1 | 0 |
| TOTALS | 12 | 4 |
| OPPONENTS | 17 | 6 |

BIG PLAYS (30 OR MORE YARDS FROM SCRIMMAGE)

TITANS BIG PLAYS

| | 63 | -yard pass from Ryan Tannehill to Jonnu Smith vs. Jacksonville, 9/20 |
|-----|----|---|
| 2. | 44 | -yard pass from Ryan Tannehill to Kalif Raymond at Minnesota, 9/27 |
| | 38 | -yard pass from Ryan Tannehill to Corey Davis at Minnesota, 9/27 |
| | 61 | -yard pass from Ryan Tannehill to Kalif Raymond at Minnesota, 9/27 |
| 5. | 34 | -yard run by Derrick Henry vs. Houston, 10/18 |
| 6. | 45 | -yard pass from Ryan Tannehill to Anthony Firkser vs. Houston, 10/18 |
| 7. | 94 | -yard touchdown run by Derrick Henry vs. Houston, 10/18 |
| 8. | 53 | -yard pass from Ryan Tannehill to Derick Henry vs. Houston, 10/18 |
| 9. | 73 | -yard touchdown pass from Ryan Tannehill to A.J. Brown vs. Pittsburgh, 10/25 |
| 10. | 38 | -yard pass from Ryan Tannehill to A.J. Brown vs. Chicago, 11/8 |
| 11. | 40 | -yard touchdown pass from Ryan Tannehill to A.J. Brown vs. Chicago, 11/8 |
| 12. | 30 | -yard pass from Ryan Tannehill to Jonnu Smith vs. Chicago, 11/8 |
| 13. | 50 | -yard pass from Ryan Tannehill to Corey Davis at Baltimore, 11/22 |
| 14. | 69 | -yard touchdown pass from Ryan Tannehill to A.J. Brown at Indianapolis, 11/29 |
| 15. | 31 | -yard run by Derrick Henry at Indianapolis, 11/29 |
| 16. | 37 | -yard pass from Ryan Tannehill to Corey Davis at Indianapolis, 11/29 |
| 17. | 40 | -yard pass from Ryan Tannehill to A.J. Brown vs. Cleveland, 12/6 |
| 18. | 43 | -yard pass from Ryan Tannehill to Corey Davis vs. Cleveland, 12/6 |
| 19. | 37 | -yard touchdown pass from Ryan Tannehill to A.J. Brown at Jacksonville, 12/13 |
| 20. | 36 | -yard touchdown run by Derrick Henry at Jacksonville, 12/13 |
| | 47 | -yard run by Derrick Henry at Jacksonville, 12/13 |
| | | , a c c c c c c c c c c c c c c c c c c |

OPPONENTS BIG PLAYS

| 4 04 | |
|--------|---|
| 1. 31 | -yard pass from Drew Lock to Noah Fant at Denver, 9/14 |
| 2. 45 | -yard pass from Gardner Minshew II to DJ Chark Jr. vs. Jacksonville, 9/20 |
| 3. 39 | -yard run by James Robinson vs. Jacksonville, 9/20 |
| 4. 39 | -yard touchdown run by Dalvin Cook at Minnesota, 9/27 |
| 5. 31 | -yard pass from Kirk Cousins to Justin Jefferson at Minnesota, 9/27 |
| 6. 33 | -yard pass from Kirk Cousins to Justin Jefferson at Minnesota, 9/27 |
| 7. 39 | -yard run by Dalvin Cook at Minnesota, 9/27 |
| 8. 71 | -yard touchdown pass from Kirk Cousins to Justin Jefferson at Minnesota, 9/27 |
| 9. 34 | -yard run by T.J. Yeldon vs. Buffalo, 10/13 |
| 10. 35 | -yard pass from Deshaun Watson to Darren Fells vs. Houston, 10/18 |
| 11. 53 | -yard touchdown pass from Deshaun Watson to Will Fuller V vs. Houston, 10/18 |
| 12. 34 | -yard pass from Nick Foles to Anthony Miller vs. Chicago, 11/8 |
| 13. 30 | -yard pass from Philip Rivers to Michael Pittman Jr. vs. Indianapolis, 11/12 |
| 14. 40 | -yard pass from Philip Rivers to Michael Pittman Jr. vs. Indianapolis, 11/12 |
| 15. 30 | -yard pass from Lamar Jackson to Mark Andrews at Baltimore, 11/22 |
| 16. 31 | -yard touchdown pass from Lamar Jackson to Mark Andrews at Baltimore, 11/22 |
| 17. 50 | -yard pass from Philip Rivers to T.Y. Hilton at Indianapolis, 11/29 |
| 18. 35 | -yard pass from Baker Mayfield to Rashard Higgins vs. Cleveland, 12/6 |
| 19. 75 | -yard touchdown pass from Baker Mayfield to Donovan Peoples-Jones vs. Cleveland, 12/6 |
| 20. 47 | -yard run by James Robinson at Jacksonville, 12/13 |
| | ,, |

LONGEST 2020 SCORING DRIVES

Most Plays: vs. Cleveland, 12/6, 91 yards, 4:20, TD Titans 15 at Denver, 9/14, 82 yards, 7:02, TD vs. Pittsburgh, 10/25, 75 yards, 9:18, TD Opponent 16 Most Yards: **Titans** 94 vs. Houston, 10/18, 1 play, :14, TD at Indianapolis, 11/29, 11 plays, 3:21, TD Opponent 94 Most Time: **Titans** 7:02 at Denver, 9/14, 15 plays, 82 yards, TD

9:18

Opponent

INACTIVE PLAYERS

vs. Pittsburgh, 10/25, 16 plays, 75 yards, TD

| Date | Opponent | Inactive Players |
|-------|------------------|--|
| 9/14 | at Denver | Beasley Jr., Douglas, D. Evans, Murchison, Roberson, Swaim, Westbrook-Ikhine |
| 9/20 | vs. Jacksonville | Beasley Jr., A. Brown, Douglas, D. Evans, Mack, Roberson, Swaim |
| 9/27 | at Minnesota | Brewer, A. Brown, Dickerson, C. Jackson, Roberson, Swaim |
| 10/13 | vs. Buffalo | Correa, Fulton, Munyer, Roberson |
| 10/18 | vs. Houston | Compton, Dickerson, C. Jackson, Munyer, Wilson |
| 10/25 | vs. Pittsburgh | Dickerson, Kalu, Long Jr., Munyer, Roberson, Wilson |
| 11/1 | at Cincinnati | Cruikshank, Dickerson, Munyer, Roberson, T. Smith, Swaim, Wilson |
| 11/8 | vs. Chicago | Clowney, Dickerson, Humphries, Orr, Swaim, Wilson |
| 11/12 | vs. Indianapolis | Allen, Dickerson, Humphries, A. Jackson, Orzech, Pruitt, Wilson |
| 11/22 | at Baltimore | Humphries, A. Jackson, Murchison, Orzech, Pruitt, Saffold, Vaccaro |
| 11/29 | at Indianapolis | Humphries, A. Jackson, Murchison, Orzech, Pruitt |
| 12/6 | vs. Cleveland | A. Jackson, Murchison, J. Smith, Westbrook-Ikhine |
| 12/13 | at Jacksonville | D. Evans, Foreman, A. Jackson, Ray, Vaccaro |

DRIVE ENGINEERING TITANS

| | | Drives | | | D | rives | Ended | Bv. | | | | Points | Points/ | Drive |
|-----------|----------------|---------|----|----|----|-------|-------|-----|---|----|-----|--------|---------|-------|
| QB | Game | Started | TD | FG | | | DWN | • | | GM | HLF | Yield | Drive | Eff. |
| Tannehill | 9/14 at DEN | 10 | 2 | 1 | 4 | 4 | 0 | 0 | 0 | 0 | 0 | 16 | 1.6 | 30.0% |
| | 9/20 JAX | 10 | 4 | 2 | 2 | 3 | 0 | 0 | 0 | 1 | 0 | 33 | 3.3 | 60.0% |
| | 9/27 at MIN | 13 | 2 | 6 | 6 | 3 | 0 | 1 | 0 | 1 | 0 | 31 | 2.4 | 61.5% |
| | 10/13 BUF | 9 | 6 | 0 | 0 | 3 | 0 | 0 | 0 | 0 | 0 | 42 | 4.7 | 66.7% |
| | 10/18 HOU | 11 | 6 | 0 | 2 | 1 | 0 | 2 | 0 | 0 | 0 | 42 | 3.8 | 54.5% |
| | 10/25 PIT | 10 | 3 | 1 | 2 | 4 | 1 | 0 | 0 | 0 | 0 | 24 | 2.4 | 40.0% |
| | 11/1 at CIN | 9 | 3 | 0 | 1 | 2 | 0 | 1 | 0 | 1 | 1 | 20 | 2.2 | 33.3% |
| | 11/8 CHI | 12 | 2 | 1 | 1 | 8 | 0 | 0 | 0 | 1 | 0 | 17 | 1.4 | 25.0% |
| | 11/12 IND | 8 | 2 | 1 | 2 | 3 | 1 | 0 | 0 | 0 | 0 | 17 | 2.1 | 37.5% |
| | 11/22 at BAL | 10 | 3 | 3 | 3 | 2 | 0 | 1 | 0 | 0 | 1 | 30 | 3.0 | 60.0% |
| | 11/29 at IND | 11 | 6 | 1 | 1 | 4 | 0 | 0 | 0 | 0 | 0 | 45 | 4.1 | 63.6% |
| | 12/6 CLE | 12 | 5 | 0 | 0 | 3 | 1 | 3 | 0 | 0 | 0 | 35 | 2.9 | 41.7% |
| | 12/13 at JAX | 10 | 4 | 1 | 1 | 3 | 1 | 1 | 0 | 0 | 0 | 31 | 3.1 | 50.0% |
| | 12/19 DET | | | | | | | | | | | | - | - |
| | 12/27 at GB | | | | | | | | | | | | - | - |
| | 1/3 at HOU | | | | | | | | | | | | - | - |
| TA | NNEHILL TOTALS | 135 | 48 | 17 | 25 | 43 | 4 | 9 | 0 | 4 | 2 | 383 | 2.8 | 48.1% |
| Woodside | 11/12 IND | 1 | 0 | 0 | 0 | 0 | 0 | 0 | 0 | 1 | 0 | 0 | 0.0 | 0.0% |
| | 11/29 at IND | 1 | 0 | 0 | 0 | 0 | 0 | 0 | 0 | 1 | 0 | 0 | 0.0 | 0.0% |
| | 12/13 at JAX | 1 | 0 | 0 | 0 | 1 | 0 | 0 | 0 | 0 | 0 | 0 | 0.0 | 0.0% |
| W | OODSIDE TOTALS | 3 | 0 | 0 | 0 | 1 | 0 | 0 | 0 | 2 | 0 | 0 | 0.0 | 0.0% |
| | TEAM TOTALS | 138 | 48 | 17 | 25 | 44 | 4 | 9 | 0 | 6 | 2 | 383 | 2.8 | 47.1% |

OPPONENTS

| | | Drives | | | D | rives | Ended | By. | | | | Points | Points/ | Drive |
|--------------------|----------------|---------|----|----|-----|-------|-------|-----|-----|----|-----|--------|---------|-------|
| QB | Game | Started | TD | FG | FGA | PNT | DWN | TRN | SAF | GM | HLF | Yield | Drive | Eff. |
| Lock | 9/14 at DEN | 11 | 2 | 0 | 0 | 5 | 1 | 1 | 0 | 1 | 1 | 14 | 1.3 | 18.2% |
| Minshew II | 9/20 JAX | 9 | 4 | 1 | 1 | 2 | 0 | 2 | 0 | 0 | 0 | 30 | 3.3 | 55.6% |
| Cousins | 9/27 at MIN | 13 | 4 | 1 | 2 | 3 | 0 | 3 | 0 | 0 | 1 | 30 | 2.3 | 38.5% |
| Allen/Barkley | 10/13 BUF | 10 | 2 | 1 | 1 | 2 | 0 | 3 | 0 | 1 | 1 | 16 | 1.6 | 30.0% |
| Watson | 10/18 HOU | 11 | 5 | 1 | 1 | 4 | 0 | 0 | 0 | 0 | 1 | 36 | 3.3 | 54.5% |
| Roethlisberger | 10/25 PIT | 11 | 3 | 2 | 2 | 2 | 0 | 3 | 0 | 1 | 0 | 27 | 2.5 | 45.5% |
| Burrow | 11/1 at CIN | 8 | 4 | 1 | 1 | 3 | 0 | 0 | 0 | 0 | 0 | 31 | 3.9 | 62.5% |
| Foles | 11/8 CHI | 13 | 2 | 1 | 1 | 6 | 1 | 2 | 0 | 0 | 1 | 17 | 1.3 | 23.1% |
| Rivers | 11/12 IND | 8 | 3 | 2 | 2 | 1 | 2 | 0 | 0 | 0 | 0 | 27 | 3.4 | 62.5% |
| Jackson | 11/22 at BAL | 10 | 2 | 3 | 3 | 3 | 0 | 1 | 0 | 0 | 1 | 24 | 2.4 | 50.0% |
| Rivers/Brissett | 11/29 at IND | 12 | 4 | 0 | 0 | 5 | 1 | 1 | 0 | 0 | 1 | 26 | 2.2 | 33.3% |
| Mayfield | 12/6 CLE | 12 | 5 | 2 | 2 | 3 | 0 | 1 | 0 | 1 | 0 | 41 | 3.4 | 58.3% |
| Glennon/Minshew II | 12/13 at JAX | 11 | 1 | 1 | 2 | 4 | 2 | 1 | 0 | 1 | 0 | 10 | 0.9 | 18.2% |
| | 12/19 DET | | | | | | | | | | | | - | - |
| | 12/27 at GB | | | | | | | | | | | | - | - |
| | 1/3 at HOU | | | | | | | | | | | | - | - |
| OPF | PONENTS TOTALS | 139 | 41 | 16 | 18 | 43 | 7 | 18 | 0 | 5 | 7 | 329 | 2.4 | 41.0% |

THIRD DOWN EFFICIENCY

TITANS

| | | | | | | | | | THI | RD D | OWN | AND | | | | | | | | | | | |
|--------------|------|------|------|------|------|------|------|------|------|------|------|------|------|------|------|------|------|------|------|------|------|------|------|
| | | 1 | 2 | | 3 | | 4 | | 5 | | 6 | | 7 | | 8 | | 9 | | 10- | ٠ | TOT | AL | |
| Game | Made | Att. | Made | Att. | Made | Att. | Made | Att. | Made | Att. | Made | Att. | Made | Att. | Made | Att. | Made | Att. | Made | Att. | Made | Att. | PCT. |
| 9/14 at DEN | 3 | 6 | 1 | 1 | 1 | 1 | 0 | 1 | 2 | 3 | 0 | 0 | 0 | 1 | 0 | 0 | 0 | 0 | 0 | 3 | 7 | 16 | 43.8 |
| 9/20 JAX | 0 | 1 | 0 | 0 | 2 | 2 | 2 | 2 | 1 | 1 | 1 | 1 | 0 | 0 | 0 | 1 | 1 | 2 | 0 | 1 | 7 | 11 | 63.6 |
| 9/27 at MIN | 1 | 1 | 1 | 1 | 0 | 2 | 1 | 1 | 0 | 2 | 0 | 0 | 0 | 0 | 0 | 0 | 0 | 1 | 0 | 5 | 3 | 13 | 23.1 |
| 10/13 BUF | 0 | 0 | 2 | 2 | 0 | 1 | 3 | 4 | 0 | 1 | 0 | 0 | 0 | 1 | 0 | 0 | 0 | 0 | 1 | 1 | 6 | 10 | 60.0 |
| 10/18 HOU | 1 | 1 | 0 | 0 | 0 | 0 | 0 | 0 | 2 | 2 | 0 | 0 | 1 | 1 | 0 | 0 | 0 | 1 | 2 | 5 | 6 | 10 | 60.0 |
| 10/25 PIT | 1 | 2 | 1 | 1 | 0 | 0 | 1 | 1 | 0 | 1 | 0 | 1 | 0 | 0 | 0 | 1 | 1 | 1 | 1 | 5 | 5 | 13 | 38.5 |
| 11/1 at CIN | 2 | 3 | 0 | 0 | 1 | 1 | 0 | 0 | 1 | 1 | 1 | 1 | 0 | 0 | 0 | 2 | 0 | 0 | 0 | 1 | 5 | 9 | 55.6 |
| 11/8 CHI | 0 | 0 | 2 | 2 | 1 | 1 | 1 | 2 | 0 | 0 | 1 | 2 | 1 | 2 | 0 | 1 | 0 | 2 | 0 | 3 | 6 | 15 | 40.0 |
| 11/12 IND | 1 | 2 | 2 | 2 | 0 | 1 | 0 | 0 | 0 | 0 | 0 | 0 | 0 | 0 | 0 | 1 | 0 | 2 | 0 | 2 | 3 | 10 | 30.0 |
| 11/22 at BAL | 1 | 1 | 0 | 1 | 0 | 0 | 1 | 2 | 0 | 0 | 0 | 0 | 0 | 2 | 0 | 1 | 0 | 0 | 3 | 5 | 5 | 12 | 41.7 |
| 11/29 at IND | 4 | 4 | 0 | 1 | 0 | 1 | 0 | 2 | 0 | 0 | 0 | 0 | 0 | 0 | 0 | 1 | 0 | 1 | 1 | 2 | 5 | 12 | 41.7 |
| 12/6 CLE | 1 | 2 | 0 | 1 | 0 | 1 | 0 | 0 | 1 | 2 | 0 | 0 | 0 | 1 | 0 | 0 | 0 | 1 | 0 | 2 | 2 | 10 | 20.0 |
| 12/13 at JAX | 2 | 2 | 0 | 1 | 0 | 0 | 0 | 0 | 0 | 1 | 0 | 0 | 1 | 1 | 0 | 0 | 0 | 0 | 0 | 4 | 3 | 9 | 33.3 |
| 12/19 DET | | | | | | | | | | | | | | | | | | | | | | | |
| 12/27 at GB | | | | | | | | | | | | | | | | | | | | | | | |
| 1/3 at HOU | l | | | | | | | | | | | | | | | | | | | | | | |
| TOTALS | 17 | 25 | 9 | 13 | 5 | 11 | 9 | 15 | 7 | 14 | 3 | 5 | 3 | 9 | 0 | 8 | 2 | 11 | 8 | 39 | 63 | 150 | 42.0 |

 Made
 Att.
 Pct.

 Titans third down and 1 - 4:
 40
 64
 62.5

 Titans third down and 5 - 9:
 15
 47
 31.9

 Titans third down and 10+ :
 8
 39
 20.5

OPPONENTS

| | | | | | | | | | THI | RD D | OWN | AND | | | | | | | | | | | |
|--------------|-------|------|------|------|------|------|------|------|------|------|------|------|------|------|------|------|------|------|------|------|------|------|------|
| | | 1 | 2 | | 3 | | 4 | | 5 | | 6 | | 7 | | 8 | | 9 | | 10- | F | ТОТ | AL | |
| Game | Made | Att. | Made | Att. | Made | Att. | Made | Att. | Made | Att. | Made | Att. | Made | Att. | Made | Att. | Made | Att. | Made | Att. | Made | Att. | PCT. |
| 9/14 at DEN | l 1 | 2 | 1 | 1 | 0 | 2 | 0 | 0 | 0 | 0 | 0 | 0 | 0 | 0 | 0 | 2 | 1 | 1 | 0 | 1 | 3 | 9 | 33.3 |
| 9/20 JAX | 1 | 1 | 2 | 2 | 0 | 1 | 1 | 1 | 1 | 1 | 0 | 0 | 3 | 3 | 0 | 1 | 0 | 0 | 2 | 4 | 10 | 14 | 71.4 |
| 9/27 at MIN | 1 | 1 | 0 | 0 | 3 | 3 | 0 | 0 | 0 | 0 | 0 | 0 | 0 | 1 | 0 | 1 | 0 | 0 | 0 | 4 | 4 | 10 | 40.0 |
| 10/13 BUF | 3 | 3 | 1 | 1 | 1 | 2 | 0 | 1 | 0 | 0 | 1 | 2 | 2 | 2 | 2 | 2 | 0 | 1 | 3 | 3 | 13 | 17 | 76.5 |
| 10/18 HOL | J 0 | 3 | 1 | 1 | 1 | 2 | 1 | 2 | 1 | 1 | 0 | 1 | 1 | 1 | 0 | 1 | 1 | 1 | 1 | 1 | 7 | 14 | 50.0 |
| 10/25 PIT | 4 | 4 | 1 | 1 | 3 | 3 | 0 | 0 | 0 | 1 | 0 | 0 | 2 | 3 | 0 | 0 | 0 | 0 | 3 | 6 | 13 | 18 | 72.2 |
| 11/1 at CIN | 5 | 5 | 0 | 1 | 1 | 1 | 0 | 1 | 1 | 2 | 1 | 1 | 0 | 0 | 1 | 2 | 1 | 1 | 0 | 1 | 10 | 15 | 66.7 |
| 11/8 CHI | 0 | 1 | 0 | 1 | 0 | 1 | 0 | 1 | 1 | 3 | 0 | 3 | 0 | 0 | 0 | 1 | 0 | 0 | 1 | 4 | 2 | 15 | 13.3 |
| 11/12 IND | 1 | 4 | 2 | 2 | 0 | 1 | 1 | 1 | 0 | 0 | 0 | 0 | 0 | 0 | 0 | 2 | 0 | 0 | 0 | 2 | 4 | 12 | 33.3 |
| 11/22 at BAL | . 1 | 1 | 1 | 1 | 1 | 1 | 1 | 1 | 2 | 3 | 0 | 1 | 1 | 2 | 0 | 0 | 0 | 2 | 2 | 3 | 9 | 15 | 60.0 |
| 11/29 at IND | 2 | 2 | 0 | 0 | 1 | 2 | 0 | 0 | 0 | 0 | 0 | 2 | 1 | 2 | 0 | 0 | 0 | 1 | 1 | 4 | 5 | 13 | 38.5 |
| 12/6 CLE | 2 | 2 | 1 | 2 | 3 | 4 | 0 | 0 | 0 | 0 | 1 | 1 | 0 | 1 | 0 | 0 | 0 | 0 | 3 | 6 | 10 | 16 | 62.5 |
| 12/13 at JAX | 1 | 1 | 1 | 1 | 1 | 1 | 0 | 2 | 0 | 2 | 0 | 0 | 0 | 0 | 0 | 0 | 1 | 2 | 1 | 5 | 5 | 14 | 35.7 |
| 12/19 DET | • | | | | | | | | | | | | | | | | | | | | | | |
| 12/27 at GB | | | | | | | | | | | | | | | | | | | | | | | |
| 1/3 at HOl | J | | | | | | | | | | | | | | | | | | | | | | |
| TOTA | _S 22 | 30 | 11 | 14 | 15 | 24 | 4 | 10 | 6 | 13 | 3 | 11 | 10 | 15 | 3 | 12 | 4 | 9 | 17 | 44 | 95 | 182 | 52.2 |

| | Made | Att. | Pct. |
|---------------------------------|------|------|------|
| Opponents third down and 1 - 4: | 52 | 78 | 66.7 |
| Opponents third down and 5 - 9: | 26 | 60 | 43.3 |
| Opponents third down and 10+: | 17 | 44 | 38.6 |

| | | INSIDE THE | 20 I | 322 | ICIE | NC. | Ý | | | | | | | |
|--------------|-------------|----------------------|------|-----|------|-----|-----|-----|-----|-----|------|-----------------|-----------------|------------|
| Game | Results | Total Succ. / Att. | TD | FG | FGA | Int | Fum | Dwn | Gm | HIf | Punt | Total Points | Scoring Eff. | TD Eff. |
| 9/14 at DEN | | | | | | | | | | | | | | |
| Titans: 7 | 6 3 | 3 / 3 | 2 | 1 | 1 | 0 | 0 | 0 | 0 | 0 | 0 | 16 | 100.0% | 66.79 |
| Opponents: 7 | Dwn 7 | 2/3 | 2 | 0 | 0 | 0 | 0 | 1 | 0 | 0 | 0 | 14 | 66.7% | 66.79 |
| 9/20 JAX | | | | | | | | | | | | | | |
| Titans: 7 | 7 7 6 | 4 / 4 | 4 | 0 | 0 | 0 | 0 | 0 | 0 | 0 | 0 | 27 | 100.0% | 100.0 |
| Opponents: 7 | 3 7 6 7 | 5 / 5 | 4 | 1 | 1 | 0 | 0 | 0 | 0 | 0 | 0 | 30 | 100.0% | 80.09 |
| 9/27 at MIN | | | | | | | | | | | | | | |
| Titans: 3 | 3 7 6 | 4 / 4 | 2 | 2 | 2 | 0 | 0 | 0 | 0 | 0 | 0 | 19 | 100.0% | 50.0 |
| Opponents: 7 | 6 | 2 / 2 | 2 | 0 | 0 | 0 | 0 | 0 | 0 | 0 | 0 | 13 | 100.0% | 100.0 |
| 10/13 BUF | | | | | | | | | | | | | | |
| Titans: 7 | 7 7 7 7 7 | 6 / 6 | 6 | 0 | 0 | 0 | 0 | 0 | 0 | 0 | 0 | 42 | 100.0% | 100.0 |
| Opponents: 7 | 6 | 2 / 2 | 2 | 0 | 0 | 0 | 0 | 0 | 0 | 0 | 0 | 13 | 100.0% | 100.0 |
| 10/18 HOU | <u> </u> | | | | | | | | | | | | 100.070 | |
| Titans: 7 | 7 M M 7 6 | 4 / 6 | 4 | 0 | 2 | 0 | 0 | 0 | 0 | 0 | 0 | 27 | 66.7% | 66.7 |
| Opponents: 7 | 7 6 6 | 4 / 4 | 4 | 0 | 0 | 0 | 0 | 0 | 0 | 0 | 0 | 26 | 100.0% | 100.0 |
| 10/25 PIT | | .,. | | | | | | | | | | | 100.070 | |
| Titans: 7 | 7 | 2 / 2 | 2 | 0 | 0 | 0 | 0 | 0 | 0 | 0 | 0 | 14 | 100.0% | 100.0 |
| Opponents: 7 | 7 7 3 Int | 4 / 5 | 3 | 1 | 1 | 1 | 0 | 0 | 0 | 0 | 0 | 24 | 80.0% | 60.0 |
| 11/1 at CIN | 7 7 3 1110 | 47.3 | | | | | - 0 | - 0 | - 0 | | - | 27 | 00.070 | 00.0 |
| Titans: Int | 7 7 6 | 3 / 4 | 3 | 0 | 0 | 1 | 0 | 0 | 0 | 0 | 0 | 20 | 75.0% | 75.0 |
| Opponents: 3 | 7 7 7 7 | 5 / 5 | 4 | 1 | 1 | 0 | 0 | 0 | 0 | 0 | 0 | 31 | 100.0% | 80.0 |
| 11/8 CHI | 1 1 1 1 | 3 / 3 | - | | | - 0 | 0 | - 0 | 0 | - 0 | U | 31 | 100.076 | 00.0 |
| | | 1 / 1 | 4 | 0 | 0 | 0 | 0 | 0 | 0 | 0 | 0 | 7 | 100.00/ | 100.0 |
| Titans: 7 | 7 7 | | 1 | | | | 0 | | | | | | 100.0% | |
| Opponents: 3 | 7 7 | 3 / 3 | 2 | 1 | 1 | 0 | U | 0 | 0 | 0 | 0 | 17 | 100.0% | 66.7 |
| 11/12 IND | | 0.4.4 | | | | | | | | | | | 50.00/ | =0.0 |
| Titans: 7 | 7 M Dwn | 2 / 4 | 2 | 0 | 1 | 0 | 0 | 1 | 0 | 0 | 0 | 14 | 50.0% | 50.0 |
| Opponents: 3 | 7 3 Dwn 7 7 | 5 / 6 | 3 | 2 | 2 | 0 | 0 | 1 | 0 | 0 | 0 | 27 | 83.3% | 50.0 |
| 11/22 at BAL | | | | | | | | | | | | | 400.00/ | 40.0 |
| Titans: 7 | 3 3 3 8 | 5 / 5 | 2 | 3 | 3 | 0 | 0 | 0 | 0 | 0 | 0 | 24 | 100.0% | 40.0 |
| Opponents: 3 | 3 8 3 | 4 / 4 | 1 | 3 | 3 | 0 | 0 | 0 | 0 | 0 | 0 | 17 | 100.0% | 25.0 |
| 11/29 at IND | _ | | | | | | | | | | | | | |
| Titans: 7 | 7 7 7 Gm | 4 / 5 | 4 | 0 | 0 | 0 | 0 | 0 | 1 | 0 | 0 | 28 | 80.0% | 80.0 |
| Opponents: 7 | 7 6 6 | 4 / 4 | 4 | 0 | 0 | 0 | 0 | 0 | 0 | 0 | 0 | 26 | 100.0% | 100. |
| 12/6 CLE | | | | | | | | | | | | | | |
| Titans: 7 | 8 Int 7 7 | 4 / 5 | 4 | 0 | 0 | 1 | 0 | 0 | 0 | 0 | 0 | 29 | 80.0% | 80.0 |
| Opponents: 3 | 7 7 7 7 | 5 / 5 | 4 | 1 | 1 | 0 | 0 | 0 | 0 | 0 | 0 | 31 | 100.0% | 80.0 |
| 12/13 at JAX | | | | | | | | | | | | | | |
| Titans: Dwn | | 2 / 3 | 2 | 0 | 0 | 0 | 0 | 1 | 0 | 0 | 0 | 14 | 66.7% | 66.7 |
| | Dwn Dwn | 1 / 3 | 1 | 0 | 0 | 0 | 0 | 2 | 0 | 0 | 0 | 7 | 33.3% | 33.3 |
| 12/19 DET | | | | | | | | | | | | | | |
| Titans: | | 0 / 0 | 0 | 0 | 0 | 0 | 0 | 0 | 0 | 0 | 0 | 0 | - | - |
| Opponents: | | 0 / 0 | 0 | 0 | 0 | 0 | 0 | 0 | 0 | 0 | 0 | 0 | - | - |
| 12/27 at GB | | | | | | | | | | | | | | |
| Titans: | | 0 / 0 | 0 | 0 | 0 | 0 | 0 | 0 | 0 | 0 | 0 | 0 | - | - |
| Opponents: | | 0 / 0 | 0 | 0 | 0 | 0 | 0 | 0 | 0 | 0 | 0 | 0 | - | - |
| 12/29 at HOU | | | | | | | | | | | | | | |
| Titans: | | 0 / 0 | 0 | 0 | 0 | 0 | 0 | 0 | 0 | 0 | 0 | 0 | - | - |
| Opponents: | | 0 / 0 | 0 | 0 | 0 | 0 | 0 | 0 | 0 | 0 | 0 | 0 | - | - |
| TOTALS | | | | | | | | | | | | | | |
| Titans: | | 44 / 52 | 38 | 6 | 9 | 2 | 0 | 2 | 1 | 0 | 0 | 281 | 84.6% | 73.1 |
| Opponents: | | 46 / 51 | 36 | 10 | 10 | 1 | 0 | 4 | 0 | 0 | 0 | 276 | 90.2% | 70.6 |
| | | | | | | | - | | | | - | | | |

| | | T-1-1 | | | | | | | | | | T-1-1 | 0 | |
|----------------------------|---------|-----------------------|-------|----|-----|-----|-----|--------|----|-----|------|-----------------|-----------------|------|
| Game | Results | Total Succ. / Att. | Ιтр | FG | FGA | Int | Fum | Dwn | Gm | HIf | Punt | Total Points | Scoring Eff. | |
| 9/14 at DEN | | | | | | | | | | | | | | |
| Titans: 7 6 | | 2 / 2 | 2 | 0 | 0 | 0 | 0 | 0 | 0 | 0 | 0 | 13 | 100.0% | 10 |
| Opponents: Dwn 7 | | 1 / 2 | 1 | 0 | 0 | 0 | 0 | 1 | 0 | 0 | 0 | 7 | 50.0% | 50 |
| 9/20 JAX | | | | | | | | | | | | | | |
| Titans: 7 | | 1 / 1 | 1 | 0 | 0 | 0 | 0 | 0 | 0 | 0 | 0 | 7 | 100.0% | 10 |
| Opponents: 6 | | 1 / 1 | 1 | 0 | 0 | 0 | 0 | 0 | 0 | 0 | 0 | 6 | 100.0% | 10 |
| 9/27 at MIN | | | | | | | | | | | | | | |
| Titans: 7 6 | | 2 / 2 | 2 | 0 | 0 | 0 | 0 | 0 | 0 | 0 | 0 | 13 | 100.0% | 10 |
| Opponents: 6 | | 1 / 1 | 1 | 0 | 0 | 0 | 0 | 0 | 0 | 0 | 0 | 6 | 100.0% | 10 |
| 10/13 BUF | | | | | | | | | | | | | | |
| Titans: 7 7 | 7 7 | 4 / 4 | 4 | 0 | 0 | 0 | 0 | 0 | 0 | 0 | 0 | 28 | 100.0% | 10 |
| Opponents: | | 0 / 0 | 0 | 0 | 0 | 0 | 0 | 0 | 0 | 0 | 0 | 0 | - | |
| 10/18 HOU | | | | | | | | | | | | | | |
| Titans: 7 7 | 6 | 3 / 3 | 3 | 0 | 0 | 0 | 0 | 0 | 0 | 0 | 0 | 20 | 100.0% | 10 |
| Opponents: 7 7 | 6 6 | 4 / 4 | 4 | 0 | 0 | 0 | 0 | 0 | 0 | 0 | 0 | 26 | 100.0% | 10 |
| 10/25 PIT | | 0.4.0 | _ | _ | 0 | • | 0 | 0 | • | _ | | 4.4 | 400.00/ | 40 |
| Titans: 7 7 | | 2 / 2 | 2 | 0 | 0 | 0 | 0 | 0 | 0 | 0 | 0 | 14 | 100.0% | 100 |
| Opponents: 7 7 | | 2 / 2 | 2 | 0 | 0 | 0 | 0 | 0 | 0 | 0 | 0 | 14 | 100.0% | 100 |
| 11/1 at CIN Titans: Int 7 | 7 | 2 / 3 | 2 | 0 | 0 | 1 | 0 | 0 | 0 | 0 | 0 | 14 | 66.7% | 66 |
| | 1 | 2/3 | 2 | 0 | 0 | 0 | 0 | 0 | 0 | 0 | 0 | 14 | 100.0% | 100 |
| Opponents: 7 7 11/8 CHI | | 212 | | U | U | U | U | U | U | U | U | 14 | 100.0% | 100 |
| Titans: 7 | | 1 / 1 | 1 | 0 | 0 | 0 | 0 | 0 | 0 | 0 | 0 | 7 | 100.0% | 100 |
| Opponents: 3 7 | 7 | 3 / 3 | 2 | 1 | 1 | 0 | 0 | 0 | 0 | 0 | 0 | 17 | 100.0% | 66 |
| 11/12 IND | | 0,0 | _ | | | - | | | - | - | | ., | 100.070 | - 00 |
| Titans: 7 7 | | 2 / 2 | 2 | 0 | 0 | 0 | 0 | 0 | 0 | 0 | 0 | 14 | 100.0% | 100 |
| Opponents: Dwn 7 | | 1/2 | 1 | 0 | 0 | 0 | 0 | 1 | 0 | 0 | 0 | 7 | 50.0% | 50 |
| 11/22 at BAL | | ., - | | | | | | | | | | | | |
| Titans: 7 3 | | 2 / 2 | 1 | 1 | 1 | 0 | 0 | 0 | 0 | 0 | 0 | 10 | 100.0% | 50 |
| Opponents: 3 | | 1 / 1 | 0 | 1 | 1 | 0 | 0 | 0 | 0 | 0 | 0 | 3 | 100.0% | 0. |
| 11/29 at IND | | | | | | | | | | | | | | |
| Titans: 7 7 | | 2 / 2 | 2 | 0 | 0 | 0 | 0 | 0 | 0 | 0 | 0 | 14 | 100.0% | 100 |
| Opponents: 7 6 | 6 | 3 / 3 | 3 | 0 | 0 | 0 | 0 | 0 | 0 | 0 | 0 | 19 | 100.0% | 100 |
| 12/6 CLE | | | | | | | | | | | | | | |
| Titans: 7 | | 1 / 1 | 1 | 0 | 0 | 0 | 0 | 0 | 0 | 0 | 0 | 7 | 100.0% | 100 |
| Opponents: 7 7 | 7 | 3 / 3 | 3 | 0 | 0 | 0 | 0 | 0 | 0 | 0 | 0 | 21 | 100.0% | 100 |
| 12/13 at JAX | | | | | | | | | | | | | | |
| Titans: 7 7 | | 2 / 2 | 2 | 0 | 0 | 0 | 0 | 0 | 0 | 0 | 0 | 14 | 100.0% | 100 |
| Opponents: 7 | | 1 / 1 | 1 | 0 | 0 | 0 | 0 | 0 | 0 | 0 | 0 | 7 | 100.0% | 10 |
| 12/19 DET | | 0.45 | _ | • | | _ | | | • | • | | | | |
| Titans: | | 0 / 0 | 0 | 0 | 0 | 0 | 0 | 0 | 0 | 0 | 0 | 0 | - | |
| Opponents: | | 0 / 0 | 0 | 0 | 0 | 0 | 0 | 0 | 0 | 0 | 0 | 0 | - | |
| 12/27 at GB | | 0.4.0 | | _ | 0 | • | 0 | 0 | • | _ | | | | |
| Titans: | | 0 / 0 | 0 | 0 | 0 | 0 | 0 | 0 0 | 0 | 0 | 0 | 0 0 | - | |
| Opponents: 12/29 at HOU | | 0 / 0 | U | U | U | U | 0 | U | U | U | U | U | - | |
| Titans: | | 0 / 0 | 0 | 0 | 0 | 0 | 0 | 0 | 0 | 0 | 0 | 0 | | |
| Opponents: | | 0 / 0 | 0 | 0 | 0 | 0 | 0 | 0 | 0 | 0 | 0 | 0 | - | |
| TOTALS | | 0 / 0 | U | U | U | U | U | U | U | U | U | U | - | |
| Titans: | | 26 / 27 | 25 | 1 | 1 | 1 | 0 | 0 | 0 | 0 | 0 | 175 | 96.3% | 92 |
| Opponents: | | 23 / 25 | 21 | 2 | 2 | 0 | 0 | 2 | 0 | 0 | 0 | 147 | 90.3% | 84 |
| opponents. | | 23 / 23 | _ Z I | _ | _ | U | U | _ | U | U | U | 147 | 92.070 | 04 |

| | | | | | | AWAYS & | | | | | | |
|--|-----------------------|--|--|---|--|---|--|---|--|------------------------------------|--|--|
| | | | | | | TANS TAK | EAWAY | 'S | | | | |
| Game | | Scrim. | Player | | ırnover | Caused by | | reaway | at | Ret. Yds. | | Pts. |
| 9/14 at DEN | 2 | DEN 21 | M. Gordon III | | ımble | K. Byard | | Simmons | DEN 23 | 0 | Touchdown | 7 |
| 9/20 vs. JAX | 1 | TEN 37 | G. Minshew II | | terception | | | ulton | TEN 26 | 44 | Touchdown | 7 |
| 9/20 vs. JAX | 4 | JAX 45 | G. Minshew II | | terception | J. Simmons | | _andry III | JAX 39 | 0 | Game | 0 |
| 9/27 at MIN | 1 | MIN 42 | D. Cook | Fι | umble | J. Joseph | R. I | Evans | MIN 45 | 25 | Field Goal | 3 |
| 9/27 at MIN | 3 | MIN 25 | K. Cousins | In | terception | | J. J | oseph | MIN 31 | 5 | Punt | 0 |
| 9/27 at MIN | 4 | MIN 26 | K. Cousins | In | terception | K. Byard | A. F | Hooker | TEN 29 | 3 | Game | 0 |
| 10/13 vs. BUF | 1 | BUF 26 | J. Allen | In | terception | | M. I | Butler | BUF 45 | 29 | Touchdown | 7 |
| 10/13 vs. BUF | 3 | TEN 33 | J. Allen | In | terception | | M. I | Butler | TEN 20 | 68 | Touchdown | 7 |
| 10/13 vs. BUF | 4 | TEN 35 | A. Roberts | Fι | umble | D. Long | K. (| Orr | BUF 26 | 8 | Touchdown | 7 |
| 10/25 vs. PIT | 2 | TEN 37 | B. Roethlisberg | ger In | terception | • | D. (| Cruikshank | TEN -8 | 13 | Half | 0 |
| 10/25 vs. PIT | 3 | PIT 30 | B. Roethlisberg | ger In | terception | J. Simmons | J. E | Brown | PIT 30 | 0 | Field Goal | 3 |
| 10/25 vs. PIT | 4 | TEN 19 | B. Roethlisberg | ger In | terception | J. Brown | A. H | Hooker | TEN -9 | 0 | Missed FG | 0 |
| 11/8 vs. CHI | 3 | TEN 30 | D. Montgomery | _ | umble | J. Simmons | D. I | King II | TEN 37 | 63 | Touchdown | 7 |
| 11/8 vs. CHI | 4 | CHI 39 | A. Miller | | ımble | J. Brown | | Simmons | CHI 43 | 0 | Punt | 0 |
| 11/22 at BAL | 3 | BAL 44 | L. Jackson | | terception | 0. 5.0 | | Hooker | TEN 9 | 6 | Field Goal | 3 |
| 11/29 at IND | 3 | IND 27 | P. Rivers | | terception | | | Borders | TEN 37 | 0 | Field Goal | 3 |
| 12/6 vs. CLE | 4 | TEN 36 | B. Mayfield | | ımble | J. Crawford | | /accaro | TEN 34 | 53 | Touchdown | 7 |
| 12/13 at JAX | 3 | JAX 28 | M. Glennon | | terception | o. Olawiola | | Butler | TEN 41 | 11 | Touchdown | 7 |
| Takeaway Seasi | on ic | otals: | | | Tal | keaways resulter | d in | | | | | |
| N | o. | TD | | G Att. | Punt | keaways resulted | Int. | Fum. | Saf. | Game | Half | Pts. |
| • | o. | | FG F | FG Att. 5 | Punt 2 | Downs | Int. 0 | 0 | Saf. 0 | Game 2 | Half 1 | Pts. 68 |
| No. 11 | o. 3 | TD 8 | 4 | 5 | Punt 2 | Downs 0 ITANS GIVE | <u>Int.</u> 0 | 0 'S | 0 | 2 | 1 | 68 |
| No 1: | o. 3 Qtr | TD 8 | 4 Player | 5 Tı | Punt 2 Ti | Downs | Int. 0 EAWAY Tak | 0 S Keaway | 0 at | 2 Ret. Yds. | 1 Results | 68 Pts. |
| No 13 | Qtr 2 | Scrim. | 4 Player R. Tannehill | 5 Tu | Punt 2 Turnover terception | Downs 0 ITANS GIVE Caused by | Int. 0 EAWAY Tak | 0 (S seaway Smith | o at MIN -4 | 2 Ret. Yds. 16 | 1 Results Touchdown | 68 Pts. 7 |
| Game 9/27 at MIN 10/18 vs. HOU | Qtr 2 3 | Scrim. MIN 29 TEN 25 | Player R. Tannehill R. Tannehill | 5 Tu In Fu | Punt 2 Turnover terception umble | Downs 0 ITANS GIVE | Int. 0 EAWAY Tak H. S J. N | 0 (S seaway Smith Martin | at MIN -4 TEN 4 | 2 Ret. Yds. 16 0 | Results Touchdown Touchdown | 68 Pts. 7 6 |
| Game 9/27 at MIN 10/18 vs. HOU 10/18 vs. HOU | Qtr 2 3 4 | Scrim. MIN 29 TEN 25 TEN 25 | Player R. Tannehill R. Tannehill R. Tannehill | 5 Tu In Fu In | Punt 2 Turnover terception umble terception | Downs 0 ITANS GIVE Caused by | Int. 0 EAWAY Tak H. S J. N B. F | 0 Keaway Smith Martin Roby | at MIN -4 TEN 4 HOU 31 | 2 Ret. Yds. 16 0 0 | Results Touchdown Touchdown Touchdown | 68 Pts. 7 6 6 |
| Game 9/27 at MIN 10/18 vs. HOU 10/18 vs. HOU 11/1 at CIN | Qtr 2 3 4 1 | Scrim. MIN 29 TEN 25 TEN 25 CIN 8 | Player R. Tannehill R. Tannehill R. Tannehill R. Tannehill | 5 Tu In Fu In | Punt 2 Transver terception amble terception terception | Downs 0 ITANS GIVE Caused by | Int. 0 EAWAY Tak H. S J. N B. F J. E | 0 Keaway Smith Martin Roby Bates III | 0 at MIN -4 TEN 4 HOU 31 CIN -4 | 2 Ret. Yds. 16 0 0 0 | Results Touchdown Touchdown Touchdown Punt | Pts. 7 6 6 0 |
| Game 9/27 at MIN 10/18 vs. HOU 11/1 at CIN 11/22 at BAL | Qtr 2 3 4 1 2 | Scrim. MIN 29 TEN 25 TEN 25 CIN 8 TEN 38 | Player R. Tannehill R. Tannehill R. Tannehill R. Tannehill R. Tannehill | 5 Tu In Fu In In In | Punt 2 Transver terception umble terception terception terception terception terception terception terception terception terception terception | Downs 0 ITANS GIVE Caused by J. Watt | Int. 0 EAWAY Tak H. S J. N B. F J. E T. E | 0 Seeaway Smith Martin Roby Bates III Bowser | 0 at MIN -4 TEN 4 HOU 31 CIN -4 TEN 47 | 2 Ret. Yds. 16 0 0 25 | Results Touchdown Touchdown Touchdown Punt Field Goal | Pts. 7 6 6 0 3 |
| Game 9/27 at MIN 10/18 vs. HOU 10/18 vs. HOU 11/11 at CIN 11/22 at BAL 12/6 vs. CLE | Qtr 2 3 4 1 2 1 | Scrim. MIN 29 TEN 25 TEN 25 CIN 8 TEN 38 TEN 38 TEN 23 | Player R. Tannehill R. Tannehill R. Tannehill R. Tannehill R. Tannehill D. Henry | 5 Tu In Fu In In Fu | Punt 2 Tranover terception umble terception | Downs 0 ITANS GIVE Caused by J. Watt S. Richardson | Int. 0 EAWAY Tak H. S J. N B. F J. E K. C | 0 Seeaway Smith Martin Roby Sates III Bowser Joseph | at MIN -4 TEN 4 HOU 31 CIN -4 TEN 47 TEN 21 | 2 Ret. Yds. 16 0 0 25 0 | Results Touchdown Touchdown Touchdown Punt Field Goal Touchdown | 68 Pts. 7 6 6 0 3 7 |
| 9/27 at MIN 10/18 vs. HOU 10/18 vs. HOU 11/1 at CIN 11/22 at BAL 12/6 vs. CLE 12/6 vs. CLE | Qtr 2 3 4 1 2 1 2 | TD 8 8 Scrim. MIN 29 TEN 25 CIN 8 TEN 38 TEN 23 CLE 49 | Player R. Tannehill R. Tannehill R. Tannehill R. Tannehill R. Tannehill D. Henry A. Brown | 5 Tu In In In Fi | Punt 2 Transver terception umble terception terception terception umble terception umble umble umble | Downs 0 ITANS GIVE Caused by J. Watt | Int. 0 Tak H. S J. N B. F J. E T. E K. J | 0 Seaway Smith Martin Roby Saates III Bowser Joseph Johnson | at MIN -4 TEN 4 HOU 31 CIN -4 TEN 47 TEN 21 CLE 21 | 2 Ret. Yds. 16 0 0 0 25 0 0 | Results Touchdown Touchdown Touchdown Funt Field Goal Touchdown Half | Pts. 7 6 6 0 3 7 0 |
| Game 9/27 at MIN 10/18 vs. HOU 10/18 vs. HOU 11/1 at CIN 11/22 at BAL 12/6 vs. CLE | Qtr 2 3 4 1 2 1 | Scrim. MIN 29 TEN 25 TEN 25 CIN 8 TEN 38 TEN 38 TEN 23 | Player R. Tannehill R. Tannehill R. Tannehill R. Tannehill R. Tannehill D. Henry | 5 Tu In In In Fi | Punt 2 Tranover terception umble terception | Downs 0 ITANS GIVE Caused by J. Watt S. Richardson | Int. 0 Tak H. S J. N B. F J. E T. E K. J | 0 Seeaway Smith Martin Roby Sates III Bowser Joseph | at MIN -4 TEN 4 HOU 31 CIN -4 TEN 47 TEN 21 | 2 Ret. Yds. 16 0 0 25 0 | Results Touchdown Touchdown Touchdown Punt Field Goal Touchdown | 68 Pts. 7 6 6 0 3 7 |
| 9/27 at MIN 10/18 vs. HOU 10/18 vs. HOU 11/1 at CIN 11/22 at BAL 12/6 vs. CLE 12/6 vs. CLE | Qtr 2 3 4 1 2 1 2 3 | TD 8 8 Scrim. MIN 29 TEN 25 CIN 8 TEN 38 TEN 23 CLE 49 | Player R. Tannehill R. Tannehill R. Tannehill R. Tannehill R. Tannehill D. Henry A. Brown | 5 Tu In Fu In In In In In In In In In In In | Punt 2 Transver terception umble terception terception terception umble terception umble umble umble | Downs 0 ITANS GIVE Caused by J. Watt S. Richardson | EAWAY Tak H. S J. M B. F J. E T. E K. C M. S | 0 Seaway Smith Martin Roby Saates III Bowser Joseph Johnson | at MIN -4 TEN 4 HOU 31 CIN -4 TEN 47 TEN 21 CLE 21 | 2 Ret. Yds. 16 0 0 0 25 0 0 | Results Touchdown Touchdown Touchdown Funt Field Goal Touchdown Half | Pts. 7 6 6 0 3 7 0 |
| Game 9/27 at MIN 10/18 vs. HOU 10/18 vs. HOU 11/1 at CIN 11/22 at BAL 12/6 vs. CLE 12/6 vs. CLE 12/6 vs. CLE 12/13 at JAX | Qtr 2 3 4 1 2 1 2 3 2 | Scrim. MIN 29 TEN 25 TEN 25 CIN 8 TEN 38 TEN 23 CLE 49 CLE 17 TEN 32 | Player R. Tannehill R. Tannehill R. Tannehill R. Tannehill R. Tannehill D. Henry A. Brown R. Tannehill | 5 Tu In Fu In In In In In In In In In In In | Punt 2 Tranover terception umble terception umble terception umble terception umble terception umble terception umble terception umble terception umble | Downs 0 ITANS GIVE Caused by J. Watt S. Richardson M. Smith D. Smoot | EAWAY Tak H. S. J. N. B. F. T. E. K. S. M. S. D. (| O Seaway Smith Martin Roby Bates III Bowser Joseph Johnson Stewart Jr. | at MIN -4 TEN 4 HOU 31 CIN -4 TEN 47 TEN 21 CLE 21 CLE 9 | 2 Ret. Yds. 16 0 0 25 0 21 | Results Touchdown Touchdown Touchdown Punt Field Goal Touchdown Half Punt | Pts. 7 6 6 0 3 7 0 0 |
| 9/27 at MIN 10/18 vs. HOU 10/18 vs. HOU 11/1 at CIN 11/22 at BAL 12/6 vs. CLE 12/6 vs. CLE 12/6 vs. CLE | Qtr 2 3 4 1 2 1 2 3 2 | Scrim. MIN 29 TEN 25 TEN 25 CIN 8 TEN 38 TEN 23 CLE 49 CLE 17 TEN 32 | Player R. Tannehill R. Tannehill R. Tannehill R. Tannehill D. Henry A. Brown R. Tannehill C. Davis | Tu In Fu In In Fu Fu | Punt 2 Tranover terception umble terception terception terception terception terception terception umble terception terc | Downs 0 ITANS GIVE Caused by J. Watt S. Richardson M. Smith D. Smoot | EAWAY Tak H. S. J. N. B. F. T. E. K. S. M. S. D. O | 0 Seaway Smith Martin Roby Sates III Bowser Joseph Johnson Stewart Jr. Costin | at MIN -4 TEN 4 HOU 31 CIN -4 TEN 47 TEN 21 CLE 21 CLE 9 TEN 40 | 2 Ret. Yds. 16 0 0 0 25 0 0 21 0 | Results Touchdown Touchdown Punt Field Goal Touchdown Half Punt Field Goal | Pts. 7 6 6 0 3 7 0 0 3 |
| Game 9/27 at MIN 10/18 vs. HOU 10/18 vs. HOU 11/1 at CIN 11/22 at BAL 12/6 vs. CLE 12/6 vs. CLE 12/6 vs. CLE 12/13 at JAX | Qtr 2 3 4 1 2 1 2 3 2 | Scrim. MIN 29 TEN 25 TEN 25 CIN 8 TEN 38 TEN 23 CLE 49 CLE 17 TEN 32 | Player R. Tannehill R. Tannehill R. Tannehill R. Tannehill D. Henry A. Brown R. Tannehill C. Davis | 5 Tu In Fu In In In In In In In In In In In | Punt 2 Tranover terception umble terception umble terception umble terception umble terception umble terception umble terception umble terception umble | Downs 0 ITANS GIVE Caused by J. Watt S. Richardson M. Smith D. Smoot | EAWAY Tak H. S. J. N. B. F. T. E. K. S. M. S. D. (| O Seaway Smith Martin Roby Bates III Bowser Joseph Johnson Stewart Jr. | at MIN -4 TEN 4 HOU 31 CIN -4 TEN 47 TEN 21 CLE 21 CLE 9 | 2 Ret. Yds. 16 0 0 25 0 21 | Results Touchdown Touchdown Touchdown Punt Field Goal Touchdown Half Punt | Pts. 7 6 6 0 3 7 0 |

FIRST DOWNS EARNED

Total first downs earned (parentheses indicates number earned on third or fourth down)

| NAME | RUSHING | PASSING | RECEIVING | PENALTY | TOTAL |
|-----------------------|----------|----------|-----------|---------|-----------|
| Ryan Tannehill | 14 (5) | 166 (46) | | | 180 (51) |
| Derrick Henry | 75 (16) | | 4 | | 79 (16) |
| Corey Davis | | | 43 (10) | | 43 (10) |
| A.J. Brown | | | 39 (9) | | 39 (9) |
| PENALTY | | | | 34 (13) | 34 (13) |
| Anthony Firkser | | | 23 (11) | | 23 (11) |
| Jonnu Smith | 1 | | 19 (3) | | 20 (3) |
| Adam Humphries | | | 11 (6) | | 11 (6) |
| Jeremy McNichols | 8 (2) | | | | 8 (2) |
| Cameron Batson | 2 (1) | | 6 (3) | | 8 (4) |
| Kalif Raymond | | | 7 (2) | | 7 (2) |
| D'Onta Foreman | 6 | | 1 | | 7 () |
| Geoff Swaim | | | 6 (1) | | 6 (1) |
| MyCole Pruitt | | | 3 | | 3 () |
| Nick Westbrook-Ikhine | | | 2 (1) | | 2 (1) |
| Khari Blasingame | | | 2 | | 2 () |
| Logan Woodside | 1 (1) | 1 (1) | | | 2 (2) |
| Cody Hollister | | | 1 (1) | | 1 (1) |
| Amani Hooker | 1 (1) | | | | 1 (1) |
| Senorise Perry | 1 | | | | 1 () |
| TITANS TOTALS | 109 (26) | 167 (47) | 167 (47) | 34 (13) | 477 (133) |

Note: One first down awarded to both passer and receiver on passes resulting in first down.

| | | | | KICK | OFF AN | ALYSIS | | | | |
|-------------------|-----|-------|----|------|--------|--------|----|-------|--------|-------------|
| | | | | | TITANS | 3 | | | | |
| | | No. | | Орр. | Ret. | Ret. | | | Out of | Onside |
| GOSTKOWSKI | No. | In EZ | TB | Ret. | Yds. | Avg. | FC | Squib | Bounds | Rec. / Att. |
| 9/14 at DEN | 4 | 4 | 4 | 0 | 0 | - | 0 | 0 | 0 | 0 / 0 |
| 9/20 JAX | 6 | 5 | 5 | 1 | 0 | 0.0 | 0 | 0 | 0 | 0 / 0 |
| 9/27 at MIN | 9 | 7 | 7 | 2 | 47 | 23.5 | 0 | 0 | 0 | 0/0 |
| 10/13 BUF | 7 | 4 | 1 | 6 | 138 | 23.0 | 0 | 0 | 0 | 0 / 0 |
| 10/18 HOU | 6 | 5 | 4 | 2 | 39 | 19.5 | 0 | 1 | 0 | 0/0 |
| 10/25 PIT | 5 | 4 | 4 | 1 | 17 | 17.0 | 0 | 0 | 0 | 0/0 |
| 11/1 at CIN | 4 | 0 | 0 | 4 | 97 | 24.3 | 0 | 0 | 0 | 0/0 |
| 11/8 CHI | 5 | 3 | 2 | 3 | 53 | 17.7 | 0 | 0 | 0 | 0/0 |
| 11/12 IND | 4 | 2 | 1 | 3 | 67 | 22.3 | 0 | 0 | 0 | 0/0 |
| 11/22 at BAL | 7 | 7 | 5 | 2 | 54 | 27.0 | 0 | 0 | 0 | 0/0 |
| 11/29 at IND | 8 | 7 | 6 | 2 | 49 | 24.5 | 0 | 0 | 0 | 0/0 |
| 12/6 CLE | 6 | 4 | 4 | 0 | 0 | - | 0 | 0 | 0 | 0 / 2 |
| 12/13 at JAX | 5 | 4 | 4 | 1 | 16 | 16.0 | 0 | 0 | 0 | 0/0 |
| 12/19 DET | | | | | | - | | | | |
| 12/27 at GB | | | | | | - | | | | |
| 1/3 at HOU | | | | | | | | | | |
| GOSTKOWSKI TOTALS | 76 | 56 | 47 | 27 | 577 | 21.4 | 0 | 1 | 0 | 0 / 2 |
| TEAM TOTALS | 76 | 56 | 47 | 27 | 577 | 21.4 | 0 | 1 | 0 | 0 / 2 |

OPPONENTS

| | | | | O. | CONT | 110 | | | | |
|--------------|-----|-------|----|--------|------|------|----|-------|--------|-------------|
| | | No. | | Titans | Ret. | Ret. | | | Out of | Onside |
| | No. | In EZ | ТВ | Ret. | Yds. | Avg. | FC | Squib | Bounds | Rec. / Att. |
| 9/14 at DEN | 3 | 2 | 2 | 1 | 19 | 19.0 | 0 | 0 | 0 | 0 / 0 |
| 9/20 JAX | 6 | 3 | 2 | 4 | 54 | 13.5 | 0 | 1 | 0 | 0/0 |
| 9/27 at MIN | 6 | 6 | 5 | 1 | 30 | 30.0 | 0 | 0 | 0 | 0 / 0 |
| 10/13 BUF | 4 | 2 | 2 | 2 | 35 | 17.5 | 0 | 0 | 0 | 0 / 0 |
| 10/18 HOU | 7 | 5 | 4 | 3 | 63 | 21.0 | 0 | 0 | 0 | 0/0 |
| 10/25 PIT | 6 | 3 | 3 | 3 | 43 | 14.3 | 0 | 0 | 0 | 0 / 0 |
| 11/1 at CIN | 6 | 4 | 4 | 2 | 30 | 15.0 | 0 | 0 | 0 | 0/0 |
| 11/8 CHI | 4 | 1 | 1 | 2 | 37 | 18.5 | 0 | 0 | 0 | 0 / 1 |
| 11/12 IND | 6 | 6 | 4 | 2 | 60 | 30.0 | 0 | 0 | 0 | 0/0 |
| 11/22 at BAL | 6 | 3 | 3 | 3 | 47 | 15.7 | 0 | 0 | 0 | 0 / 0 |
| 11/29 at IND | 5 | 3 | 3 | 2 | 60 | 30.0 | 0 | 0 | 0 | 0 / 1 |
| 12/6 CLE | 8 | 4 | 4 | 4 | 83 | 20.8 | 0 | 0 | 0 | 0/0 |
| 12/13 at JAX | 3 | 3 | 3 | 0 | 0 | - | 0 | 0 | 0 | 0 / 0 |
| 12/19 DET | | | | | | - | | | | |
| 12/27 at GB | | | | | | - | | | | |
| 1/3 at HOU | | | | | | - | | | | |
| TOTALS | 70 | 45 | 40 | 29 | 561 | 19.3 | 0 | 1 | 0 | 0 / 2 |

INSTANT REPLAY ANALYSIS

CHALLENGES BY TITANS

| Qtr | Time | Dwn | Dist | Play | Review Result | F |
|-----|-------|--------|----------|---|--|--|
| | | | | Flay | Review Result | Explanation |
| | | | | (none) | | |
| | | | | (none) | | |
| | | | | (none) | | |
| | | | | (none) | | |
| | | | | (none) | | |
| | | | | (none) | | |
| 2 | 11:09 | 3 | 1 | J. Burrow 2-yard pass to C. Carter for 1st down | Upheld | C. Carter secured the catch along sideline |
| | | | | (none) | | |
| | | | | (none) | | |
| | | | | (none) | | |
| | | | | (none) | | |
| 1 | 8:02 | 4 | 1 | D. Henry rush for no gain to CLE 42 | Upheld | D. Henry did not reach the line to gain |
| 3 | :34 | 4 | 4 | R. Tannehill pass incomplete intended for C. Batson | Reversed | C. Batson 5-yard catch for first down to CLE 17 |
| | | | | (none) | | |
| | 1 | 1 8:02 | 1 8:02 4 | 1 8:02 4 1 | (none) (n | (none) (n |

Total challenges by Titans: 3

Calls reversed: 1

CHALLENGES BY OPPONENTS

| Game | Qtr | Time | Dwn | Dist | Play | Review Result | Explanation |
|---------------|-----|-------|-----|------|---|---------------|--|
| 9/14 at DEN | 4 | 2:01 | 1 | 10 | A. Brown 16-yard catch to DEN 46 | Reversed | A. Brown 11-yard catch touched down at TEN 49 |
| 9/20 vs. JAX | | | | | (none) | | |
| 9/27 at MIN | 2 | 7:00 | 3 | 13 | A. Humphries 13-yard catch for first down | Reversed | A. Humphries 12-yard catch to TEN 44 |
| 9/27 at MIN | 3 | 10:15 | 1 | 10 | J. Smith 21-yard catch to MIN 40 | Upheld | J. Smith secured the catch |
| 10/13 vs. BUF | | | | | (none) | | |
| 10/18 vs. HOU | | | | | (none) | | |
| 10/25 vs. PIT | | | | | (none) | | |
| 11/1 at CIN | 4 | !3:13 | 1 | 10 | R. Tannehill pass incomplete to C. Davis | Upheld | R. Tannehill's arm was moving forward |
| 11/8 vs. CHI | | | | | (none) | | |
| 11/12 vs. IND | | | | | (none) | | |
| 11/22 at BAL | 4 | 8:36 | 2 | 9 | L. Jackson 8-yard run to BAL 45 | Upheld | L. Jackson was short of the first down |
| 11/29 at IND | | | | | (none) | | |
| 12/6 vs. CLE | | | | | (none) | | |
| 12/13 at JAX | | | | | (none) | | |

Total challenges by Opponents: 5

Calls reversed: 2

CHALLENGES BY REVIEW ASSISTANT

| CHALLENGES BY | KEVI | EVV ASS | ISIAN | | | | |
|---------------|------|---------|-------|------|---|---------------|--|
| Game | Qtr | Time | Dwn | Dist | Play | Review Result | Explanation |
| 9/14 at DEN | 2 | :58 | 1 | 10 | R. Tannehill pass incomplete to C. Davis along sideline | Reversed | C. Davis 13-yard catch to DEN 45 |
| 9/14 at DEN | 2 | :16 | 3 | 12 | R. Tannehill 12-yard pass to K. Raymond to DEN 14 | Reversed | Tannehill pass incomplete intended for K. Raymond |
| 9/20 vs. JAX | | | | | (none) | | |
| 9/27 at MIN | | | | | (none) | | |
| 10/13 vs. BUF | 4 | 2:05 | 2 | 7 | R. Tannehill 7-yard touchdown pass to J. Smith | Upheld | Tannehill was behind line of scrimmage while passing |
| 10/18 vs. HOU | 3 | 4:43 | 3 | 4 | D. Waston 4-yard touchdown pass to R. Cobb | Upheld | R. Cobb secured the catch in the end zone |
| 10/18 vs. HOU | 4 | :07 | 2 | 1 | R. Tannehill 7-yard touchdown pass to A. Brown | Upheld | A. Brown secured the catch in the end zone |
| 10/25 vs. PIT | | | | | (none) | | |
| 11/1 at CIN | 2 | :21 | 1 | 10 | R. Tannehill 29-yard pass to A. Humphries | Reversed | A. Humphries did not secure the catch |
| 11/8 vs. CHI | | | | | (none) | | |
| 11/12 vs. IND | 2 | 7:55 | 2 | 6 | N. Hines 13-yard touchdown catch | Upheld | N. Hines stays in bounds for the score |
| 11/12 vs. IND | 3 | 8:31 | 2 | 4 | Z. Pascal 4-yard touchdown catch | Reversed | Z. Pascal 3-yard catch to TEN 1 |
| 11/22 at BAL | 2 | 5:27 | 2 | 6 | L. Jackson 7-yard touchdown pass to P. Ricard | Reversed | P. Ricard 5-yard catch to TEN 2 |
| 11/22 at BAL | 2 | 5:22 | 3 | 1 | J. Dobbins 2-yard touchdown run | Upheld | J. Dobbins broke the plan for the score |
| 11/29 at IND | 4 | 14:34 | 1 | 10 | T. Hilton 51-yard catch and fumble recovered by D. King | Reversed | T. Hilton 51-yard catch and down at TEN 3 |
| 11/29 at IND | 4 | 5:48 | 3 | 10 | P. Rivers pass intercepted by M. Butler at IND 29 | Reversed | Simultaneous 23-yard catch by Z. Pascal to IND 29 |
| 12/6 vs. CLE | 2 | :24 | 1 | 10 | A. Humphries 13-yard catch to CLE 49 | Reversed | A. Humphries did not secure the catch |
| 12/6 vs. CLE | 4 | :57 | 4 | 1 | B. Mayfield fumble recovered by K. Vaccaro at TEN 34 | Upheld | B. Mayfield fumbled before knee was down |
| 12/13 at JAX | | | | | (none) | | |

Total reviews by Assistant: 14

Calls reversed: 8



LAST WEEK'S PLAY-BY-PLAY

National Football League Game Summary

NFL Copyright © 2020 by The National Football League. All rights reserved. This summary and play-by-play is for the express purpose of assisting media in their

coverage of the game; any other use of this material is prohibited without the written permission of the National Football League. Date: Sunday, 12/13/2020 Start Time: 1:02 PM EST **Tennessee Titans at Jacksonville Jaguars** at TIAA Bank Field, Jacksonville, FL **Game Day Weather** -Temp: 69° F (20.6° C) Humidity: 83%, Wind: North 2mph mph Game Weather: Partly Cloudy Played Open Stadium on Turf: Grass Referee: Hill, Adrian (29) Umpire: King, Paul (121) Down Judge: Camp, Ed (134) Line Judge: Codey, Kevin (16) Field Judge: Quirk, Jim (5) Side Judge: Washington, Keith (7) Back Judge: Steed, Greg (12) Replay Official: Smith, Billy (0) Lineups **Tennessee Titans Jacksonville Jaguars** Offense Offense Defense Defense WR 84 C.Davis 94 J.Crawford WR 17 D.Chark Jr 94 D.Smoot 90 D.Jones 99 D.Fkuale TF 81 LSmith NT ΙT 74 C. Robinson NT 72 D.Quessenberry 98 J.Simmons 78 B.Bartch DT 58 D.Costin DT 76 R.Saffold III 23 T.Smith С DF 96 A.Gotsis DR 69 T.Shatley 54 R.Evans 60 B Jones II B RG 60 A.Cann WI B 44 M.Jack RG 64 N.Davis ILB 51 D.Long RT 75 J.Taylor MI B 47 J.Schobert RT 71 D.Kelly OLB 58 H.Landry III TF 80 J.O'Shaughnessy CB 35 S.Jones IV TF 87 G.Swaim FS 31 K.Byard OB 2 M.Glennon 26 J.Wilson 11 A.Brown СВ 21 M.Butler RB 30 J.Robinson SS 29 J.Jones QB 17 R.Tannehill S 37 A.Hooker TE 88 T.Eifert LCB 37 T.Herndon 22 D.Henry 59 T.Skipper WR 10 L.Shenault Jr. 43 J.Giles-Harris OLB **Substitutions Substitutions** K 3 S.Gostkowski, QB 5 L.Woodside, P 6 B.Kern, WR 13 C.Batson, WR 14 CB 5 Q.Meeks, K 7 A.Rosas, P 9 L.Cooke, QB 15 G.Minshew II, WR 18 K.Raymond, WR 15 N.Westbrook-Ikhine, RB 20 S.Perry, RB 28 J.McNichols, CB C.Conley, WR 19 C.Johnson, RB 22 D.Ozigbo, CB 24 J.Scott, RB 31 N.Cottrell, 30 C.Milton, CB 33 D.King, DB 35 C.Jackson, CB 36 K.Orr, FB/RB 41 RB 33 D.Ogunbowale, CB 34 G.Mabin, S 39 D.Middleton, S 40 B.Watson, S 42 K.Blasingame, DB 46 J.Kalu, LS 47 M.Overton, LB 49 N.Dzubnar, OLB 50 A.Wingard, DE/LB 45 K.Chaisson, LS 46 R.Matiscik, LB 50 S.Quarterman, LB 53 D.Roberson, LB 53 W.Compton, LB 56 D.Bates, G/C 62 A.Brewer, G/C 75 D.Allen, DE/LB 59 A.Lynch, OL 62 K.McDermott, OL 76 W.Richardson Jr., OL J.Douglas, T 78 M.Newhouse, TE 85 M.Pruitt, TE 86 A.Firkser, DL 91 77 T.Wallace-Simms, WR 84 K.Cole Sr., TE 85 E.Saubert, DL 90 T.Bryan, DT L.Murchison, DE 92 M.Dickerson 92 C.Reid Did Not Play -Did Not Play -Not Active Not Active S 24 K.Vaccaro, CB 25 A.Jackson, RB 32 D.Evans, RB 45 D.Foreman, DE 57 QB 6 J.Luton, CB 36 L.Barcoo, LB 55 K.Correa, LB 56 Q.Williams, OL 65 W.Ray B.Linder, TE 87 T.Davis, DE 93 R.Gilbert Field Goals (made () & missed) -S.Gostkowski (53)A.Rosas 53B (53) 2 3 ОТ 4 Total 1 7 10 14 0 0 31 VISITOR: Tennessee Titans 3 7 0 Ω n 10 HOME: Jacksonville Jaguars Scoring Plays **Team** Otr Time Play Description (Extra Point) (Drive Info) Visitor Home Titans 1 7:56 A.Brown 37 yd. pass from R.Tannehill (S.Gostkowski kick) (3-57, 1:12) 7 0 2 7 **Jaguars** 3:27 A.Rosas 53 yd. Field Goal (4-5, 0:55) 3 Titans 2 0:44 D.Henry 36 yd. run (S.Gostkowski kick) (5-75, 2:43) 14 3 **Titans** 2 0:00 S.Gostkowski 53 yd. Field Goal (3-28, 0:09) 17 3 Titans 3 12:24 G.Swaim 5 yd. pass from R.Tannehill (S.Gostkowski kick) (5-75, 2:36) 24 3 3 8:48 D.Henry 1 yd. run (S.Gostkowski kick) (6-48, 2:43) 31 3 Titans

2:59 K.Cole Sr. 5 yd. pass from G.Minshew II (A.Rosas kick) (11-60, 5:49)

3

Paid Attendance: 15.896

Jaguars

Time: 3:02

31

10

Tennessee Titans vs Jacksonville Jaguars 12/13/2020 at TIAA Bank Field

Final Individual Statistics

| | Ter | nesse | e Tit | ans | | | | | | | | Jack | sonvi | lle Ja | guars | | | |
|--------------------|---------|-------|-------|-------|------|--------|-----|--------|--------|---------|---------|------|--------|--------|--------|------|-------|------|
| RUSHING | | | ATT | YDS | AVG | 3 | LG | TD | RUSH | IING | | | | ATT | YDS | AVG | LO | i TD |
| D.Henry | | | 26 | 215 | 8.3 | 3 | 47 | 2 | J.Robi | nson | | | | 12 | 67 | 5.6 | 47 | 7 0 |
| L.Woodside | | | 1 | 18 | 18.0 |) | 18 | 0 | G.Mins | shew | II | | | 2 | 22 | 11.0 | 13 | 3 0 |
| J.McNichols | | | 11 | 9 | 0.8 | 3 | 6 | 0 | L.Sher | nault J | lr. | | | 1 | 2 | 2.0 | 2 | 2 0 |
| A.Hooker | | | 1 | 4 | 4.0 | 0 | 4 | 0 | | | | | | | | | | |
| J.Smith | | | 1 | 3 | 3.0 |) | 3 | 0 | | | | | | | | | | |
| Total | | | 40 | 249 | 6.2 | 2 | 47 | 2 | Total | | | | | 15 | 91 | 6.1 | 47 | 7 0 |
| PASSING | ATT | СМР | YDS | SK/YD | TD | LG | IN | RT | PASS | ING | | ATT | СМР | YDS | SK/YD | TD | LG IN | RT |
| R.Tannehill | 24 | 19 | 212 | 1/7 | 2 | 37 | 0 | 131.2 | G.Min | shew | II | 31 | 18 | 178 | 0/0 | 1 | 27 0 | 85.1 |
| | | | | | | | | | M.Glei | nnon | | 23 | 13 | 85 | 0/0 | 0 | 22 1 | 46.5 |
| Total | 24 | 19 | 212 | 1/7 | 2 | 37 | 0 | 131.3 | Total | | | 54 | 31 | 263 | 0/0 | 1 | 27 1 | 68.7 |
| PASS RECEIVING | | TAR | REC | YDS | AVG | 3 | LG | TD | PASS | RECE | IVING | | TAR | REC | YDS | AVG | LG | TD |
| A.Brown | | 9 | 7 | 112 | 16.0 |) | 37 | 1 | K.Cole | Sr. | | | 12 | 7 | 67 | 9.6 | 22 | 2 1 |
| G.Swaim | | 3 | 3 | 34 | 11.3 | 3 | 16 | 1 | L.Sher | nault J | lr. | | 11 | 6 | 49 | 8.2 | 22 | 2 0 |
| C.Davis | | 3 | 3 | 34 | 11.3 | 3 | 19 | 0 | D.Ozio | gbo | | | 4 | 4 | 30 | 7.5 | 12 | 2 0 |
| J.Smith | | 2 | 2 | 20 | 10.0 |) | 11 | 0 | J.Robi | | | | 4 | 4 | 16 | 4.0 | Ç | 0 |
| D.Henry | | 2 | 2 | 7 | 3.5 | 5 | 6 | 0 | C.Johr | nson | | | 3 | 2 | 33 | 16.5 | 27 | 0 |
| A.Firkser | | 1 | 1 | 5 | 5.0 |) | 5 | 0 | T.Eife | rt | | | 2 | 2 | 22 | 11.0 | 18 | 3 0 |
| J.McNichols | | 1 | 1 | 0 | 0.0 |) | 0 | 0 | D.Cha | rk Jr. | | | 9 | 2 | 16 | 8.0 | 11 | 0 |
| N.Westbrook-Ikhine | | 1 | 0 | 0 | 0.0 |) | 0 | 0 | J.O'Sh | aughr | nessy | | 2 | 2 | 14 | 7.0 | 10 | 0 |
| K.Raymond | | 1 | 0 | 0 | 0.0 |) | 0 | 0 | D.Ogu | • | • | | 1 | 1 | 12 | 12.0 | 12 | 2 0 |
| , | | | | | | | | | E.Saul | | | | 1 | 1 | 4 | 4.0 | 4 | . 0 |
| Total | | 23 | 19 | 212 | 11.2 | 2 | 37 | 2 | Total | | | | 49 | 31 | 263 | 8.5 | 27 | 7 1 |
| INTERCEPTIONS | | | NO | YDS | AVG | 3 | LG | TD | INTE | RCEP | TIONS | | | NO | YDS | AVG | LG | i TD |
| M.Butler | | | 1 | 11 | 11.0 |) | 11 | 0 | | | | | | | | | | |
| Total | | | 1 | 11 | 11.0 |) | 11 | 0 | Total | | | | | 0 | 0 | 0 | (|) 0 |
| PUNTING | NO | YDS | AVG | NET | TE | 3 I | N20 | LG | PUNT | ING | | NO | YDS | AVG | NET | ТВ | IN20 |) LG |
| B.Kern | 4 | 165 | 41.3 | 41.3 | (|) | 4 | 50 | L.Cool | ke | | 4 | 199 | 49.8 | 41.5 | 1 | (| 62 |
| Total | 4 | 165 | 41.3 | 41.3 | (|) | 4 | 50 | Total | | | 4 | 199 | 49.8 | 41.5 | 1 | (|) 62 |
| PUNT RETURNS | | NO | YDS | AVG | FC | 3 | LG | TD | PUNT | RET | URNS | | NO | YDS | AVG | FC | LG | i TD |
| K.Raymond | | 2 | 13 | 6.5 | (|) | 13 | 0 | K.Cole | Sr. | | | 0 | 0 | 0.0 | 2 | (|) 0 |
| [OUT OF BOUNDS] | | 1 | 0 | 0.0 | (|) | 0 | 0 | [DOW | NED] | | | 1 | 0 | 0.0 | 0 | (| 0 |
| [TOUCHBACK] | | 1 | 0 | 0.0 | (| C | 0 | 0 | [OUT | OF BC | OUNDS] | | 1 | 0 | 0.0 | 0 | (| 0 |
| Total | | 2 | 13 | 6.5 | (|) | 13 | 0 | Total | | | | 0 | 0 | 0.0 | 2 | (|) 0 |
| KICKOFF RETURNS | | NO | YDS | AVG | FC | 3 | LG | TD | KICK | OFF R | RETURNS | | NO | YDS | AVG | FC | LG | i TD |
| [TOUCHBACK] | | 3 | 0 | 0.0 | (|) | 0 | 0 | N.Cott | | | | 1 | 16 | 16.0 | 0 | 16 | 0 |
| | | | | | | | | | [TOUC | CHBAC | CK] | | 4 | 0 | 0.0 | 0 | - | |
| Total | | 0 | 0 | 0.0 | (|) | 0 | 0 | Total | | | | 1 | 16 | 16.0 | 0 | 16 | 0 |
| Tennessee 1 | Γitans | | | | | | | | | | | | | | | | | |
| FUMBLES | | | | | l LO | | OV | VN-REC | | TD | FORCED | OPF | P-REC | YDS | TD | ООТ | -BDS | |
| C.Davis Total | | | | 1 | | 1 1 | | 0 | | 0 | 0 | | 0 0 | 0 | 0 0 | | 0 | |
| Jacksonville | Jaguai | re | | ' | • | | | O | Ü | Ū | J | | Ü | O | O | | O | |
| FUMBLES | . Jayua | | | FUM | I LO | ST | OV | VN-REC | YDS | TD | FORCED | OPF | P-REC | YDS | TD | OUT | -BDS | |
| D.Smoot | | | | (|) | 0 | | 0 | 0 | 0 | 1 | | 0 | 0 | 0 | | 0 | |
| D.Costin | | | | (|) | 0 | | 0 | 0 | 0 | 0 | | 1 | 0 | 0 | | 0 | |
| Total | | | | (|) | 0 | | 0 | 0 | 0 | 1 | | 1 | 0 | 0 | | 0 | |
| | | | | | | | | | | | | | | | | | | |

Tennessee Titans vs Jacksonville Jaguars 12/13/2020 at TIAA Bank Field

Final Team Statistics

| | Visitor Titans | Home Jaguars |
|---|-------------------|-----------------|
| TOTAL FIRST DOWNS | 25 | 20 |
| By Rushing | 10 | 3 |
| By Passing | 11 | 16 |
| By Penalty | 4 | 1 |
| THIRD DOWN EFFICIENCY | 3-9-33% | 5-14-36% |
| FOURTH DOWN EFFICIENCY | 1-2-50% | 1-3-33% |
| TOTAL NET YARDS | 454 | 354 |
| Total Offensive Plays (inc. times thrown passing) | 65 | 69 |
| Average gain per offensive play | 7.0 | 5.1 |
| NET YARDS RUSHING | 249 | 91 |
| Total Rushing Plays | 40 | 15 |
| Average gain per rushing play | 6.2 | 6.1 |
| Tackles for a loss-number and yards | 4-9 | 2-5 |
| NET YARDS PASSING | 205 | 263 |
| Times thrown - yards lost attempting to pass | 1-7 | 0-0 |
| Gross yards passing | 212 | 263 |
| PASS ATTEMPTS-COMPLETIONS-HAD INTERCEPTED | 24-19-0 | 54-31-1 |
| Avg gain per pass play (inc.# thrown passing) | 8.2 | 4.9 |
| KICKOFFS Number-In End Zone-Touchbacks | 5-4-4 | 3-3-3 |
| PUNTS Number and Average | 4-41.3 | 4-49.8 |
| Had Blocked | 0 | 0 |
| FGs - PATs Had Blocked | 0-0 | 1-0 |
| Net Punting Average | 41.3 | 41.5 |
| TOTAL RETURN YARDAGE (Not Including Kickoffs) | 24 | 0 |
| No. and Yards Punt Returns | 2-13 | 0-0 |
| No. and Yards Kickoff Returns | 0-0 | 1-16 |
| No. and Yards Interception Returns | 1-11 | 0-0 |
| PENALTIES Number and Yards | 7-78 | 10-80 |
| FUMBLES Number and Lost | 1-1 | 0-0 |
| TOUCHDOWNS | 4 | 1 |
| Rushing | 2 | 0 |
| Passing | 2 | 1 |
| EXTRA POINTS Made-Attempts | 4-4 | 1-1 |
| Kicking Made-Attempts | 4-4 | 1-1 |
| FIELD GOALS Made-Attempts | 1-1 | 1-2 |
| RED ZONE EFFICIENCY | 2-3-67% | 1-3-33% |
| GOAL TO GO EFFICIENCY | 2-2-100% | 1-1-100% |
| SAFETIES | 0 | 0 |
| FINAL SCORE | 31 | 10 |
| TIME OF POSSESSION | 31:43 | 28:17 |

Tennessee Titans vs Jacksonville Jaguars 12/13/2020 at TIAA Bank Field

Ball Possession And Drive Chart

Tennessee Titans

| # | Time Recd | Time Lost | | How Ball Obtained | Drive Began | # Play | Yds Gain | Yds Pen | Net Yds | 1st Down | Last Scrm | How Given Up |
|----|--------------|--------------|------|----------------------|----------------|-----------|-------------|------------|------------|-------------|--------------|-----------------|
| 1 | 9:08 | 7:56 | 1:12 | Missed FG | TEN 43 | 3 | 52 | 5 | 57 | 2 | JAX 37 | Touchdown |
| 2 | 6:22 | 3:06 | | Punt | TEN 22 | 8 | 28 | 0 | 28 | 2 | 50 | Punt |
| 3 | 1:43 | 9:43 | | Punt | TEN 25 | 13 | 69 | -5 | 64 | 4 | * JAX 9 | Downs |
| 4 | 5:41 | 4:22 | 1:19 | Punt | TEN 20 | 3 | 17 | 0 | 17 | 1 | TEN 32 | Fumble |
| 5 | 3:27 | 0:44 | 2:43 | Kickoff | TEN 25 | 5 | 75 | 0 | 75 | 2 | JAX 36 | Touchdown |
| 6 | 0:09 | 0:00 | 0:09 | Punt | TEN 37 | 3 | 28 | 0 | 28 | 1 | JAX 35 | Field Goal |
| 7 | 15:00 | 12:24 | 2:36 | Kickoff | TEN 25 | 5 | 75 | 0 | 75 | 4 | * JAX 5 | Touchdown |
| 8 | 11:31 | 8:48 | 2:43 | Interception | JAX 48 | 6 | 43 | 5 | 48 | 4 | * JAX 1 | Touchdown |
| 9 | 2:59 | 14:52 | 3:07 | Kickoff | TEN 25 | 6 | 18 | -5 | 13 | 1 | TEN 38 | Punt |
| 10 | 12:18 | 7:54 | 4:24 | Downs | TEN 14 | 8 | 25 | 10 | 35 | 3 | TEN 49 | Punt |
| 11 | 5:03 | 1:49 | 3:14 | Downs | TEN 19 | 6 | 24 | 0 | 24 | 1 | TEN 43 | Punt |

(307) Average TEN 28

| 120 | vcon | villa | 120 | uars |
|-----|------|-------|-----|--------|
| Jac | NJUH | Allic | Jay | ıuaı ə |

| | | _ | | | | | | | | | | |
|----|--------------|--------------|------|----------------------|----------------|-----------|-------------|------------|------------|-------------|--------------|-----------------|
| # | Time Recd | Time Lost | | How Ball Obtained | Drive Began | # Play | Yds Gain | Yds Pen | Net Yds | 1st Down | Last Scrm | How Given Up |
| 1 | 15:00 | 9:08 | 5:52 | Kickoff | JAX 25 | 10 | 40 | 0 | 40 | 2 | TEN 35 | Missed FG |
| 2 | 7:56 | 6:22 | 1:34 | Kickoff | JAX 25 | 4 | 23 | -5 | 18 | 1 | JAX 43 | Punt |
| 3 | 3:06 | 1:43 | 1:23 | Punt | JAX 13 | 3 | 6 | 0 | 6 | 0 | JAX 19 | Punt |
| 4 | 9:43 | 5:41 | 4:02 | Downs | JAX 11 | 8 | 27 | 0 | 27 | 2 | JAX 38 | Punt |
| 5 | 4:22 | 3:27 | 0:55 | Fumble | TEN 40 | 4 | 5 | 0 | 5 | 0 | TEN 35 | Field Goal |
| 6 | 0:44 | 0:09 | 0:35 | Kickoff | JAX 30 | 3 | -5 | -10 | -15 | 0 | JAX 15 | Punt |
| 7 | 12:24 | 11:31 | 0:53 | Kickoff | JAX 25 | 2 | 3 | 0 | 3 | 0 | JAX 28 | Interception |
| 8 | 8:48 | 2:59 | | Kickoff | JAX 40 | 11 | 65 | -5 | 60 | 5 | * TEN 5 | Touchdown |
| 9 | 14:52 | 12:18 | | Punt | JAX 12 | 10 | 74 | 0 | 74 | 3 | * TEN 14 | Downs |
| 10 | 7:54 | 5:03 | 2:51 | Punt | JAX 11 | 11 | 80 | -10 | 70 | 4 | * TEN 19 | Downs |
| 11 | 1:49 | 0:00 | 1:49 | Punt | JAX 19 | 5 | 36 | 8 | 44 | 3 | TEN 45 | End of Game |
| | | | | | | | | | | | | |

(271) Average JAX 25

^{*} inside opponent's 20

| Time of | Possession by Quarter | 1st | 2nd | 3rd | 4th | ОТ | Total |
|---------|-----------------------|------|------|------|------|----|-------|
| Visitor | Tennessee Titans | 6:11 | 9:28 | 8:18 | 7:46 | | 31:43 |
| Home | Jacksonville Jaguars | 8:49 | 5:32 | 6:42 | 7:14 | | 28:17 |

Kickoff Drive No.-Start AverageTitans: 3 - TEN 25
Jaguars: 5 - JAX 29

Tennessee Titans vs Jacksonville Jaguars 12/13/2020 at TIAA Bank Field

Final Defensive Statistics

| Tennessee Titans | | | R | egular | Defens | ive Pl | ays | | | | | S | pecial ' | Геат | S | | | Misc | | |
|------------------|-----|-----|------|--------|--------|--------|-----|----|----|----|----|-----|----------|------|----|----|-----|------|----|----|
| | TKL | AST | СОМВ | SK | / YDS | TFL | Q | IN | PD | FF | FR | TKL | AST | FF | FR | BL | TKL | AST | FF | FR |
| K.Byard | 8 | 3 | 11 | 0 | 0 | 0 | 0 | 0 | 0 | 0 | 0 | 0 | 0 | 0 | 0 | 0 | 0 | 0 | 0 | 0 |
| R.Evans | 6 | 2 | 8 | 0 | 0 | 0 | 0 | 0 | 2 | 0 | 0 | 0 | 0 | 0 | 0 | 0 | 0 | 0 | 0 | 0 |
| A.Hooker | 5 | 2 | 7 | 0 | 0 | 1 | 0 | 0 | 0 | 0 | 0 | 0 | 0 | 0 | 0 | 0 | 0 | 0 | 0 | 0 |
| D.Long | 2 | 3 | 5 | 0 | 0 | 0 | 0 | 0 | 0 | 0 | 0 | 0 | 0 | 0 | 0 | 0 | 0 | 0 | 0 | 0 |
| M.Butler | 3 | 0 | 3 | 0 | 0 | 0 | 0 | 1 | 2 | 0 | 0 | 0 | 0 | 0 | 0 | 0 | 0 | 0 | 0 | 0 |
| M.Dickerson | 3 | 0 | 3 | 0 | 0 | 0 | 0 | 0 | 0 | 0 | 0 | 0 | 0 | 0 | 0 | 0 | 0 | 0 | 0 | 0 |
| D.King | 3 | 0 | 3 | 0 | 0 | 1 | 0 | 0 | 0 | 0 | 0 | 0 | 0 | 0 | 0 | 0 | 0 | 0 | 0 | 0 |
| T.Smith | 2 | 1 | 3 | 0 | 0 | 1 | 0 | 0 | 1 | 0 | 0 | 0 | 0 | 0 | 0 | 0 | 0 | 0 | 0 | 0 |
| H.Landry III | 2 | 0 | 2 | 0 | 0 | 0 | 0 | 0 | 0 | 0 | 0 | 0 | 0 | 0 | 0 | 0 | 0 | 0 | 0 | 0 |
| J.Crawford | 2 | 0 | 2 | 0 | 0 | 0 | 0 | 0 | 0 | 0 | 0 | 0 | 0 | 0 | 0 | 0 | 0 | 0 | 0 | 0 |
| J.Simmons | 1 | 0 | 1 | 0 | 0 | 0 | 0 | 0 | 0 | 0 | 0 | 0 | 0 | 0 | 0 | 0 | 0 | 0 | 0 | 0 |
| J.Kalu | 1 | 0 | 1 | 0 | 0 | 0 | 0 | 0 | 0 | 0 | 0 | 0 | 0 | 0 | 0 | 0 | 0 | 0 | 0 | 0 |
| D.Jones | 0 | 1 | 1 | 0 | 0 | 0 | 1 | 0 | 0 | 0 | 0 | 0 | 0 | 0 | 0 | 1 | 0 | 0 | 0 | 0 |
| T.Skipper | 0 | 1 | 1 | 0 | 0 | 0 | 0 | 0 | 0 | 0 | 0 | 0 | 0 | 0 | 0 | 0 | 0 | 0 | 0 | 0 |
| L.Murchison | 0 | 1 | 1 | 0 | 0 | 0 | 0 | 0 | 0 | 0 | 0 | 0 | 0 | 0 | 0 | 0 | 0 | 0 | 0 | 0 |
| D.Bates | 0 | 0 | 0 | 0 | 0 | 0 | 0 | 0 | 0 | 0 | 0 | 1 | 0 | 0 | 0 | 0 | 0 | 0 | 0 | 0 |
| A.Brown | 0 | 0 | 0 | 0 | 0 | 0 | 0 | 0 | 0 | 0 | 0 | 0 | 0 | 0 | 0 | 0 | 1 | 0 | 0 | 0 |
| Total | 38 | 14 | 52 | 0 | 0 | 3 | 1 | 1 | 5 | 0 | 0 | 1 | 0 | 0 | 0 | 1 | 1 | 0 | 0 | 0 |

TKL = Tackle AST = Assist COMB = Combined QH=QB Hit IN = Interception PD = Pass Defense FF = Forced Fumble FR = Fumble Recovery

| Jacksonville Jaguars | | | Re | egular | Defens | ive Pl | ays | | | | | S | pecial 1 | Team | ıs | | | Misc | | |
|----------------------|-----|-----|------|--------|--------|--------|-----|----|----|----|----|-----|----------|------|----|----|-----|------|----|----|
| | TKL | AST | СОМВ | SK | / YDS | TFL | QH | IN | PD | FF | FR | TKL | AST | FF | FR | BL | TKL | AST | FF | FR |
| M.Jack | 7 | 3 | 10 | 0 | 0 | 1 | 0 | 0 | 0 | 0 | 0 | 0 | 0 | 0 | 0 | 0 | 0 | 0 | 0 | 0 |
| T.Herndon | 7 | 2 | 9 | 0 | 0 | 0 | 0 | 0 | 1 | 0 | 0 | 0 | 0 | 0 | 0 | 0 | 0 | 0 | 0 | 0 |
| J.Schobert | 5 | 3 | 8 | 0 | 0 | 1 | 1 | 0 | 0 | 0 | 0 | 0 | 0 | 0 | 0 | 0 | 0 | 0 | 0 | 0 |
| J.Wilson | 5 | 2 | 7 | 0 | 0 | 1 | 0 | 0 | 0 | 0 | 0 | 0 | 0 | 0 | 0 | 0 | 0 | 0 | 0 | 0 |
| D.Ekuale | 2 | 4 | 6 | 0 | 0 | 0 | 0 | 0 | 0 | 0 | 0 | 0 | 0 | 0 | 0 | 0 | 0 | 0 | 0 | 0 |
| J.Giles-Harris | 2 | 3 | 5 | 1 | 7 | 1 | 1 | 0 | 0 | 0 | 0 | 0 | 0 | 0 | 0 | 0 | 0 | 0 | 0 | 0 |
| D.Costin | 2 | 2 | 4 | 0 | 0 | 0 | 1 | 0 | 0 | 0 | 1 | 0 | 0 | 0 | 0 | 0 | 0 | 0 | 0 | 0 |
| G.Mabin | 2 | 1 | 3 | 0 | 0 | 0 | 0 | 0 | 1 | 0 | 0 | 0 | 0 | 0 | 0 | 0 | 0 | 0 | 0 | 0 |
| A.Wingard | 2 | 1 | 3 | 0 | 0 | 0 | 0 | 0 | 0 | 0 | 0 | 0 | 0 | 0 | 0 | 0 | 0 | 0 | 0 | 0 |
| S.Jones IV | 2 | 1 | 3 | 0 | 0 | 0 | 0 | 0 | 0 | 0 | 0 | 0 | 0 | 0 | 0 | 0 | 0 | 0 | 0 | 0 |
| J.Jones | 1 | 2 | 3 | 0 | 0 | 0 | 0 | 0 | 0 | 0 | 0 | 0 | 0 | 0 | 0 | 0 | 0 | 0 | 0 | 0 |
| A.Gotsis | 0 | 3 | 3 | 0 | 0 | 0 | 1 | 0 | 0 | 0 | 0 | 0 | 0 | 0 | 0 | 0 | 0 | 0 | 0 | 0 |
| D.Smoot | 2 | 0 | 2 | 0 | 0 | 0 | 0 | 0 | 0 | 1 | 0 | 0 | 0 | 0 | 0 | 0 | 0 | 0 | 0 | 0 |
| D.Ogunbowale | 1 | 0 | 1 | 0 | 0 | 0 | 0 | 0 | 0 | 0 | 0 | 0 | 1 | 0 | 0 | 0 | 0 | 0 | 0 | 0 |
| A.Lynch | 1 | 0 | 1 | 0 | 0 | 0 | 0 | 0 | 0 | 0 | 0 | 0 | 0 | 0 | 0 | 0 | 0 | 0 | 0 | 0 |
| J.Scott | 1 | 0 | 1 | 0 | 0 | 1 | 0 | 0 | 0 | 0 | 0 | 0 | 0 | 0 | 0 | 0 | 0 | 0 | 0 | 0 |
| T.Bryan | 0 | 1 | 1 | 0 | 0 | 0 | 0 | 0 | 0 | 0 | 0 | 0 | 0 | 0 | 0 | 0 | 0 | 0 | 0 | 0 |
| K.Chaisson | 0 | 0 | 0 | 0 | 0 | 0 | 3 | 0 | 0 | 0 | 0 | 0 | 0 | 0 | 0 | 0 | 0 | 0 | 0 | 0 |
| D.Allen | 0 | 0 | 0 | 0 | 0 | 0 | 0 | 0 | 0 | 0 | 0 | 1 | 0 | 0 | 0 | 0 | 0 | 0 | 0 | 0 |
| B.Watson | 0 | 0 | 0 | 0 | 0 | 0 | 0 | 0 | 0 | 0 | 0 | 0 | 1 | 0 | 0 | 0 | 0 | 0 | 0 | 0 |
| J.O'Shaughnessy | 0 | 0 | 0 | 0 | 0 | 0 | 0 | 0 | 0 | 0 | 0 | 0 | 0 | 0 | 0 | 0 | 1 | 0 | 0 | 0 |
| Total | 42 | 28 | 70 | 1 | 7 | 5 | 7 | 0 | 2 | 1 | 1 | 1 | 2 | 0 | 0 | 0 | 1 | 0 | 0 | 0 |

Tennessee Titans vs Jacksonville Jaguars 12/13/2020 at TIAA Bank Field

First Half Summary

PERIOD SCORES

15

13

152

11.7

37

Total

TIME OF POSSESSION

| | | Scoring Flays | |
|---------|-----------|----------------------|-------|
| | | ———— Scoring Plays — | |
| Jaguars | 0 3 = 3 | Jaguars | 14:21 |
| Titans | 7 10 = 17 | Titans | 15:39 |

| Team | Qtr | Time | Play Description (Extra Point) (Drive Info) | | Visitor | Home |
|-----------|---------|------|---|------------------|-----------------|--------|
| Titans | 1 | 7:56 | A.Brown 37 yd. pass from R.Tannehill (S.Gostkowski kick) (3-57, 1:12) | | 7 | 0 |
| Jaguars | 2 | 3:27 | A.Rosas 53 yd. Field Goal (4-5, 0:55) | | 7 | 3 |
| Titans | 2 | 0:44 | D.Henry 36 yd. run (S.Gostkowski kick) (5-75, 2:43) | | 14 | 3 |
| Titans | 2 | 0:00 | S.Gostkowski 53 yd. Field Goal (3-28, 0:09) | | 17 | 3 |
| | | | | Tennessee Titans | Jacksonville Ja | iguars |
| TOTAL FIR | AWOU TO | 10 | | 12 | | 5 |

| | Tennessee Titans | Jacksonville Jaguars |
|--|------------------|----------------------|
| TOTAL FIRST DOWNS | 12 | 5 |
| First Downs Rushing-Passing-by Penalty | 5 - 6 - 1 | 0 - 5 - 0 |
| THIRD DOWN EFFICIENCY | 2-5-40% | 3-9-33% |
| TOTAL NET YARDS | 269 | 96 |
| Total Offensive Plays | 34 | 30 |
| NET YARDS RUSHING | 124 | 11 |
| NET YARDS PASSING | 145 | 85 |
| Gross Yards Passing | 152 | 85 |
| Times thrown-yards lost attempting to pass | 1-7 | 0-0 |
| Pass Attempts-Completions-Had Intercepted | 16 - 13 - 0 | 22 - 13 - 0 |
| Punts-Number and Average | 1 - 37 | 4 - 49.8 |
| Penalties-Number and Yards | 2 - 25 | 4 - 25 |
| Fumbles-Number and Lost | 1 - 1 | 0 - 0 |
| Red Zone Efficiency | 0-1-0% | 0-0-0% |
| Average Drive Start | TEN 29 | JAX 27 |

| | Te | ennesse | ee Tita | ns | | | | Jacksonville Jaguars | | | | | | | | | | |
|----------------|-----|---------|---------|-------|-----|----|----|----------------------|----------------|-----|-----|-----|-------|----|----|----|------|--|
| RUSHING | | | ATT | YDS | AV | G | LG | TD | RUSHING | | | ATT | YDS | AV | G | LG | TD | |
| D.Henry | | | 15 | 122 | 8. | .1 | 36 | 1 | J.Robinson | | | 7 | 9 | 1. | 3 | 5 | 0 | |
| A.Hooker | | | 1 | 4 | 4. | .0 | 4 | 0 | L.Shenault Jr. | | | 1 | 2 | 2. | 0 | 2 | 0 | |
| J.McNichols | | | 1 | -2 | -2. | .0 | -2 | 0 | | | | | | | | | | |
| Total | | | 17 | 124 | 7. | .3 | 36 | 1 | Total | | | 8 | 11 | 1. | 4 | 5 | 0 | |
| PASSING | ATT | СМР | YDS | SK/YD | TD | LG | IN | RT | PASSING | ATT | СМР | YDS | SK/YD | TD | LG | IN | RT | |
| R.Tannehill | 16 | 13 | 152 | 1/7 | 1 | 37 | 0 | 127.1 | M.Glennon | 22 | 13 | 85 | 0/0 | 0 | 22 | 0 | 67.4 | |
| Total | 16 | 13 | 152 | 1/7 | 1 | 37 | 0 | 127.1 | Total | 22 | 13 | 85 | 0/0 | 0 | 22 | 0 | 67.4 | |
| PASS RECEIVING | | TAR | REC | YDS | AV | G | LG | TD | PASS RECEIVING | | TAR | REC | YDS | AV | G | LG | TD | |
| A.Brown | | 6 | 4 | 73 | 18. | .3 | 37 | 1 | L.Shenault Jr. | | 7 | 5 | 36 | 7. | 2 | 22 | 0 | |
| C.Davis | | 3 | 3 | 34 | 11. | .3 | 19 | 0 | K.Cole Sr. | | 6 | 4 | 27 | 6. | 8 | 9 | 0 | |
| J.Smith | | 2 | 2 | 20 | 10. | .0 | 11 | 0 | J.Robinson | | 1 | 1 | 9 | 9. | 0 | 9 | 0 | |
| D.Henry | | 2 | 2 | 7 | 3. | .5 | 6 | 0 | D.Chark Jr. | | 3 | 1 | 5 | 5. | 0 | 5 | 0 | |
| G.Swaim | | 1 | 1 | 13 | 13. | .0 | 13 | 0 | T.Eifert | | 1 | 1 | 4 | 4. | 0 | 4 | 0 | |
| A.Firkser | | 1 | 1 | 5 | 5. | .0 | 5 | 0 | E.Saubert | | 1 | 1 | 4 | 4. | 0 | 4 | 0 | |
| | | | | | | | | | C.Johnson | | 1 | 0 | 0 | 0. | 0 | 0 | 0 | |

| Tennessee Titans | Regular Defensive Plays | | | | | | | | | | | Spe | ecial Te | Misc | | | | | | |
|------------------|-------------------------|-----|------|----|-------|-----|---|----|----|----|----|-----|----------|------|----|----|-----|-----|----|----|
| | TKL | AST | СОМВ | SK | / YDS | TFL | Q | IN | PD | FF | FR | TKL | AST | FF | FR | BL | TKL | AST | FF | FR |
| R.Evans | 4 | 0 | 4 | 0 | 0 | 0 | 0 | 0 | 2 | 0 | 0 | 0 | 0 | 0 | 0 | 0 | 0 | 0 | 0 | 0 |
| K.Byard | 3 | 1 | 4 | 0 | 0 | 0 | 0 | 0 | 0 | 0 | 0 | 0 | 0 | 0 | 0 | 0 | 0 | 0 | 0 | 0 |
| M.Butler | 3 | 0 | 3 | 0 | 0 | 0 | 0 | 0 | 0 | 0 | 0 | 0 | 0 | 0 | 0 | 0 | 0 | 0 | 0 | 0 |
| A.Hooker | 2 | 1 | 3 | 0 | 0 | 1 | 0 | 0 | 0 | 0 | 0 | 0 | 0 | 0 | 0 | 0 | 0 | 0 | 0 | 0 |
| Total | 12 | 2 | 14 | 0 | 0 | 1 | 0 | 0 | 2 | 0 | 0 | 0 | 0 | 0 | 0 | 0 | 0 | 0 | 0 | 0 |

Total

20

13

85

6.5

22

0

Tennessee Titans vs Jacksonville Jaguars 12/13/2020 at TIAA Bank Field

First Half Summary

| Jacksonville Jaguars | Regular Defensive Plays | | | | | | | | | | | S | pecial ' | Misc | | | | | | |
|----------------------|-------------------------|-----|------|----|-------|-----|----|----|----|----|----|-----|----------|------|----|----|-----|-----|----|----|
| | TKL | AST | СОМВ | SK | / YDS | TFL | QН | IN | PD | FF | FR | TKL | AST | FF | FR | BL | TKL | AST | FF | FR |
| J.Wilson | 4 | 2 | 6 | 0 | 0 | 1 | 0 | 0 | 0 | 0 | 0 | 0 | 0 | 0 | 0 | 0 | 0 | 0 | 0 | 0 |
| M.Jack | 3 | 3 | 6 | 0 | 0 | 0 | 0 | 0 | 0 | 0 | 0 | 0 | 0 | 0 | 0 | 0 | 0 | 0 | 0 | 0 |
| J.Schobert | 3 | 2 | 5 | 0 | 0 | 0 | 1 | 0 | 0 | 0 | 0 | 0 | 0 | 0 | 0 | 0 | 0 | 0 | 0 | 0 |
| J.Giles-Harris | 2 | 1 | 3 | 1 | 7 | 1 | 1 | 0 | 0 | 0 | 0 | 0 | 0 | 0 | 0 | 0 | 0 | 0 | 0 | 0 |
| Total | 12 | 8 | 20 | 1 | 7 | 2 | 2 | 0 | 0 | 0 | 0 | 0 | 0 | 0 | 0 | 0 | 0 | 0 | 0 | 0 |

Play By Play First Quarter 12/13/2020

JAX wins toss, elects to Receive, and TEN elects to defend the South goal.

S.Gostkowski kicks 65 yards from TEN 35 to end zone, Touchback.

| | 1-10-JAX 25 | (15:00) M.Glennon pass short left to J.Robinson to JAX 34 for 9 yards (H.Landry III). | |
|---|----------------------|---|----|
| | 2-1-JAX 34 | (14:24) J.Robinson up the middle to JAX 33 for -1 yards (A.Hooker). | |
| | 3-2-JAX 33 | (13:48) (Shotgun) M.Glennon pass short middle to K.Cole Sr. to JAX 42 for 9 yards (R.Evans). | P1 |
| | <u>1-10-JAX 42</u> | (13:09) J.Robinson up the middle to JAX 45 for 3 yards (D.Jones; K.Byard). | |
| | 2-7-JAX 45 | (12:36) (Shotgun) M.Glennon pass short right to K.Cole Sr. to JAX 49 for 4 yards (M.Butler). | |
| | 3-3-JAX 49 | (11:56) (Shotgun) M.Glennon pass short middle to L.Shenault Jr. to TEN 40 for 11 yards (K.Byard). | P2 |
| | 1-10-TEN 40 | (11:18) J.Robinson up the middle to TEN 35 for 5 yards (D.Long). | |
| | 2-5-TEN 35 | (10:43) J.Robinson left end to TEN 39 for -4 yards (T.Smith). | |
| | 3-9-TEN 39 | (9:57) (Shotgun) M.Glennon pass short right to T.Eifert to TEN 35 for 4 yards (R.Evans). | |
| | 4-5-TEN 35 | (9:21) A.Rosas 53 yard field goal is BLOCKED (D.Jones), Center-R.Matiscik, Holder-L.Cooke. | |
| T | ennessee Titans at 9 | 0:08 | |
| | 1-10-TEN 43 | (9:08) PENALTY on JAX-D.Ekuale, Neutral Zone Infraction, 5 yards, enforced at TEN 43 - No Play. | |
| | 1-5-TEN 48 | (9:08) D.Henry up the middle to 50 for 2 yards (J.Giles-Harris; J.Jones). | |
| | 2-3-50 | (8:39) R.Tannehill pass short right to G.Swaim pushed ob at JAX 37 for 13 yards (J.Jones). | P1 |
| | <u>1-10-JAX 37</u> | (8:07) R.Tannehill pass deep right to A.Brown for 37 yards, TOUCHDOWN. | P2 |
| | | S.Gostkowski extra point is GOOD, Center-M.Overton, Holder-B.Kern. | |
| | | | |

TEN 7 JAX 0, 3 plays, 57 yards, 1 penalty, 1:12 drive, 7:04 elapsed

S.Gostkowski kicks 65 yards from TEN 35 to end zone, Touchback.

Jacksonville Jaguars at 7:56

| U | | |
|--------------------|--|----|
| 1-10-JAX 25 | (7:56) M.Glennon pass short middle to L.Shenault Jr. to JAX 47 for 22 yards (K.Byard). | P3 |
| <u>1-10-JAX 47</u> | (7:18) J.Robinson up the middle to JAX 48 for 1 yard (M.Dickerson). | |
| 2-9-JAX 48 | (6:42) (Shotgun) M.Glennon pass incomplete short left to C.Johnson (T.Smith). | |
| 3-9-JAX 48 | (6:36) (Shotgun) PENALTY on JAX-T.Shatley, False Start, 5 yards, enforced at JAX 48 - No Play. | |
| 3-1/1-IAY //3 | (6:36) (Shotgun) M Glennon pass incomplete short left | |

3-14-JAX 43 (6:36) (Shotgun) M.Glennon pass incomplete short left.

4-14-JAX 43 (6:30) L.Cooke punts 35 yards to TEN 22, Center-R.Matiscik, out of bounds.

Tennessee Titans at 6:22

| 1-10-TEN 22 | (6:22) D.Henry right end to TEN 24 for 2 yards (J.Giles-Harris, A.Gotsis). | |
|--------------------|--|----|
| 2-8-TEN 24 | (5:48) D.Henry left end to TEN 30 for 6 yards (T.Herndon). | |
| 3-2-TEN 30 | (5:10) (Shotgun) R.Tannehill pass incomplete short right to A.Brown. | |
| 4-2-TEN 30 | (5:05) (Punt formation) Direct snap to A.Hooker. A.Hooker left end ran ob at TEN 34 for 4 yards (D.Ogunbowale). Tennessee Titans lined up in a punt formation and direct snap to 37. | R3 |
| <u>1-10-TEN 34</u> | (4:35) (Shotgun) R.Tannehill pass short middle to J.Smith to TEN 45 for 11 yards (J.Schobert; J.Jones). JAX-J.Jones was injured during the play. He is Out. | P4 |
| <u>1-10-TEN 45</u> | (3:56) D.Henry right tackle to 50 for 5 yards (T.Herndon; J.Schobert). | |
| 2-5-50 | (3:24) R.Tannehill pass incomplete short middle [J.Schobert]. | |
| 3-5-50 | (3:20) (Shotgun) R.Tannehill pass incomplete short right to A.Brown [K.Chaisson]. | |
| 4-5-50 | (3:15) B.Kern punts 37 yards to JAX 13, Center-M.Overton, fair catch by K.Cole Sr | |
| | | |

Jacksonville Jaguars at 3:06

| 1-10-JAX 13 | (3:06) J.Robinson up the middle to JAX 15 for 2 yards (J.Crawford). |
|-------------|--|
| 2-8-JAX 15 | (2:34) M.Glennon pass short left to E.Saubert pushed ob at JAX 19 for 4 yards (M.Butler). |
| 3-4-JAX 19 | (1:57) (Shotgun) M.Glennon pass incomplete short middle to L.Shenault Jr. (R.Evans). |
| 4-4-JAX 19 | (1:53) L.Cooke punts 41 yards to TEN 40, Center-R.Matiscik. K.Raymond to TEN 46 for 6 yards (D.Allen). |
| | PENALTY on TEN-T.Smith, Unsportsmanlike Conduct, 15 yards, enforced at TEN 40. |

Tennessee Titans at 1:43

| 1-10-TEN 25 | (1:43) R.Tannehill pass short left to D.Henry to 50 for 25 yards (M.Jack). |
|-------------|---|
| | PENALTY on TEN-R.Saffold III, Offensive Holding, 10 yards, enforced at TEN 26. |
| 1-19-TEN 16 | (1:15) (Shotgun) R.Tannehill pass short left to A.Brown pushed ob at TEN 22 for 6 yards (J.Wilson). |
| 2-13-TEN 22 | (:45) (Shotgun) R.Tannehill pass short right to D.Henry to TEN 28 for 6 yards (J.Wilson; M.Jack). |

Tennessee Titans vs Jacksonville Jaguars at TIAA Bank Field

| END OF QUARTER | ND OF QUARTER | | First Downs | | | | Efficiencies | | |
|----------------------|---------------|------|-------------|---|---|---|---------------------|--------|--|
| | Score | Poss | R | P | X | T | 3 Down | 4 Down | |
| Tennessee Titans | 7 | 6:11 | 1 | 3 | 0 | 4 | 0/2 | 1/1 | |
| Jacksonville Jaguars | 0 | 8:49 | 0 | 3 | 0 | 3 | 2/5 | 0/0 | |

| | Coand Overter | |
|---------------------|--|------------|
| Play By Play | Second Quarter | 12/13/2020 |
| Tennessee Titans co | ntinued. | |
| 3-7-TEN 28 | (15:00) (Shotgun) R.Tannehill pass short middle to A.Brown to TEN 45 for 17 yards (J.Wilson). | P5 |
| <u>1-10-TEN 45</u> | (14:22) D.Henry left end to JAX 49 for 6 yards (J.Schobert). | |
| 2-4-JAX 49 | (13:57) (No Huddle) PENALTY on JAX-D.Ekuale, Neutral Zone Infraction, 5 yards, enforced at JAX 49 - No Play. | X6 |
| 1-10-JAX 44 | (13:45) D.Henry left end to JAX 42 for 2 yards (A.Wingard). | |
| 2-8-JAX 42 | (13:19) (No Huddle) R.Tannehill pass short left to A.Brown to JAX 29 for 13 yards (T.Herndon). | P7 |
| 1-10-JAX 29 | (12:50) (No Huddle) D.Henry up the middle to JAX 23 for 6 yards (S.Jones IV; J.Wilson). TEN-B.Jones was injured during the play. | |
| 2-4-JAX 23 | (12:10) D.Henry right end pushed ob at JAX 17 for 6 yards (S.Jones IV). | R8 |
| <u>1-10-JAX 17</u> | (11:38) R.Tannehill sacked at JAX 24 for -7 yards (J.Giles-Harris). | |
| 2-17-JAX 24 | (10:52) (Shotgun) R.Tannehill pass short middle to A.Firkser to JAX 19 for 5 yards (J.Schobert) [K.Chaisson]. | |
| 3-12-JAX 19 | (10:10) (Shotgun) R.Tannehill pass short right to C.Davis to JAX 9 for 10 yards (S.Jones IV). | |
| 4-2-JAX 9 | (9:51) (No Huddle) J.McNichols left end to JAX 11 for -2 yards (J.Wilson, M.Jack). | |
| Jacksonville Jaguar | rs at 9:43 | |
| 1-10-JAX 11 | (9:43) (Shotgun) L.Shenault Jr. left end to JAX 13 for 2 yards (H.Landry III). | |
| 2-8-JAX 13 | (9:05) (Shotgun) M.Glennon pass short middle to K.Cole Sr. to JAX 22 for 9 yards (A.Hooker). | P4 |
| 1-10-JAX 22 | (8:30) J.Robinson up the middle to JAX 25 for 3 yards (R.Evans). | |
| 2-7-JAX 25 | (7:56) (Shotgun) M.Glennon pass short middle to L.Shenault Jr. to JAX 31 for 6 yards (D.Long; A.Hooker). | |
| 3-1-JAX 31 | (7:19) (Shotgun) M.Glennon pass short right to L.Shenault Jr. to JAX 33 for 2 yards (K.Byard). | P5 |
| <u>1-10-JAX 33</u> | (6:44) (Shotgun) M.Glennon pass incomplete deep middle to K.Cole Sr. (R.Evans). | |
| 2-10-JAX 33 | (6:38) (Shotgun) M.Glennon pass short middle to D.Chark Jr. to JAX 38 for 5 yards (M.Butler). | |
| 3-5-JAX 38 | (5:53) (Shotgun) M.Glennon pass incomplete short middle to D.Chark Jr | |
| 4-5-JAX 38 | (5:48) L.Cooke punts 62 yards to end zone, Center-R.Matiscik, Touchback. | |
| Tennessee Titans a | t 5:41 | |
| 1-10-TEN 20 | (5:41) D.Henry up the middle to TEN 25 for 5 yards (M.Jack; A.Wingard). | |
| 2-5-TEN 25 | (5:06) D.Henry right end to TEN 32 for 7 yards (J.Schobert). | R9 |
| 1-10-TEN 32 | (4:32) (Shotgun) R.Tannehill pass short left to C.Davis to TEN 37 for 5 yards (D.Smoot). FUMBLES (D.Smoot), RECOVERED by JAX-D.Costin at TEN 40. D.Costin to TEN 40 for no gain (A.Brown). | |
| Jacksonville Jaguar | | |
| 1-10-TEN 40 | (4:22) (Shotgun) M.Glennon pass short left to K.Cole Sr. to TEN 35 for 5 yards (R.Evans). | |
| 2-5-TEN 35 | (3:43) (Shotgun) M.Glennon pass incomplete deep left to D.Chark Jr | |
| 3-5-TEN 35 | (3:36) (Shotgun) M.Glennon pass incomplete short right to L.Shenault Jr | |
| 4-5-TEN 35 | (3:32) A.Rosas 53 yard field goal is GOOD, Center-R.Matiscik, Holder-L.Cooke. | |
| | TEN 7 JAX 3, 4 plays, 5 yards, 0:55 drive, 11:33 elapsed | |
| • | rds from JAX 35 to end zone, Touchback. | |
| Tennessee Titans a | | |
| 1-10-TEN 25 | (3:27) D.Henry up the middle to TEN 33 for 8 yards (J.Wilson). | |
| 2-2-TEN 33 | (2:45) D.Henry left end to JAX 45 for 22 yards (M.Jack). | R10 |
| Two-Minute Warnin | gg | |
| 1-10-JAX 45 | (2:00) D.Henry up the middle to JAX 40 for 5 yards (D.Costin; D.Ekuale). | |
| 2-5-JAX 40 | (1:23) (No Huddle, Shotgun) D.Henry up the middle to JAX 36 for 4 yards (D.Costin; D.Ekuale). | |
| 3-1-JAX 36 | (:53) D.Henry up the middle for 36 yards, TOUCHDOWN. | R11 |
| | S.Gostkowski extra point is GOOD, Center-M.Overton, Holder-B.Kern. | |
| | TEN 14 JAX 3, 5 plays, 75 yards, 2:43 drive, 14:16 elapsed | |
| S.Gostkowski kicks | 51 yards from TEN 35 to JAX 14. N.Cottrell to JAX 30 for 16 yards (D.Bates). | |
| Jacksonville Jagua | rs at 0:44, (1st play from scrimmage 0:41) | |
| 1-10-JAX 30 | (:41) (Shotgun) M.Glennon pass incomplete deep middle to K.Cole Sr | |
| 2-10-JAX 30 | (:36) (Shotgun) M.Glennon pass short right to L.Shenault Jr. to JAX 25 for -5 yards (D.King). | |
| | Timeout #1 by TEN at 00:26. | |
| 3-15-JAX 25 | (:26) (Shotgun) M.Glennon pass incomplete short middle. | |
| | PENALTY on JAX-M.Glennon, Intentional Grounding, 10 yards, enforced at JAX 25. | |
| 4-25-JAX 15 | (:19) L.Cooke punts 61 yards to TEN 24, Center-R.Matiscik. K.Raymond to TEN 37 for 13 yards (B.Watson; D.Ogunbowale). | |

Tennessee Titans vs Jacksonville Jaguars at TIAA Bank Field

Tennessee Titans at 0:09

<u>1-10-JAX 44</u>

1-10-TEN 37 (:09) (Shotgun) R.Tannehill pass deep right to C.Davis ran ob at JAX 44 for 19 yards.

(:05) (Shotgun) R.Tannehill pass short middle to J.Smith to JAX 35 for 9 yards (M.Jack).

2-1-JAX 35 (:01) S.Gostkowski 53 yard field goal is GOOD, Center-M.Overton, Holder-B.Kern.

| TEN 17 JAX 3, 3 plays, 28 yards, 0:09 drive, 15:00 elapsed | | | | | | | | |
|--|-------|------------------|---|---|---|--------------|--------|--------|
| END OF QUARTER | | Time First Downs | | | | Efficiencies | | |
| | Score | Poss | R | P | X | T | 3 Down | 4 Down |
| Tennessee Titans | 17 | 9:28 | 4 | 3 | 1 | 8 | 2/3 | 0/1 |
| Jacksonville Jaguars | 3 | 5:32 | 0 | 2 | 0 | 2 | 1/4 | 0/0 |

P12

Play By Play Third Quarter 12/13/2020

TEN elects to Receive, and JAX elects to defend the North goal.

A.Rosas kicks 65 yards from JAX 35 to end zone, Touchback.

| Tennessee | Titane | af | 15.00 |
|-----------|--------|----|-------|
| | | | |

| 1-10-TEN 25 | (15:00) R.Tannehill pass short left to A.Brown to TEN 38 for 13 yards (T.Herndon) [D.Costin]. | P13 |
|------------------|---|-----|
| 1-10-TEN 38 | (14:17) D.Henry left end to TEN 39 for 1 yard (D.Ekuale). | |
| 2-9-TEN 39 | (13:40) (Shotgun) R.Tannehill pass short left to A.Brown to TEN 48 for 9 yards (T.Herndon) [A.Gotsis]. TEN-A.Brown was injured during the play. | P14 |
| 1-10-TEN 48 | (13:13) D.Henry up the middle to JAX 5 for 47 yards (T.Herndon). | R15 |
| <u>1-5-JAX 5</u> | (12:31) (Shotgun) R.Tannehill pass short left to G.Swaim for 5 yards, TOUCHDOWN. | P16 |
| | S.Gostkowski extra point is GOOD, Center-M.Overton, Holder-B.Kern. | |

TEN 24 JAX 3, 5 plays, 75 yards, 2:36 drive, 2:36 elapsed

S.Gostkowski kicks 65 yards from TEN 35 to end zone, Touchback.

Jacksonville Jaguars at 12:24

| 1-10-JAX 25 | (12:24) J.Robinson u | p the middle to JAX 28 for 3 | vards (R.Evans: T.Skipper). |
|-------------|----------------------|------------------------------|-----------------------------|
| | | | |

2-7-JAX 28 (11:44) (Shotgun) M.Glennon pass deep middle intended for D.Chark Jr. INTERCEPTED by M.Butler at TEN 41. M.Butler to JAX 48 for 11 yards (J.O'Shaughnessy).

Tennessee Titans at 11:31

| 1-10-JAX 48 | (11:31) D.Henry left end to JAX 45 for 3 yards (A.Lynch). | |
|--------------------|---|-----|
| 2-7-JAX 45 | (10:53) D.Henry right end to JAX 35 for 10 yards (G.Mabin). | |
| | PENALTY on TEN-A.Brown, Illegal Block Above the Waist, 10 yards, enforced at JAX 45. | |
| 2-17-TEN 45 | (10:28) R.Tannehill pass short middle to A.Brown to JAX 38 for 17 yards (G.Mabin; T.Herndon). | P17 |
| | PENALTY on JAX-M.Jack, Face Mask (15 Yards), 15 yards, enforced at JAX 38. | X18 |
| <u>1-10-JAX 23</u> | (10:00) D.Henry up the middle to JAX 17 for 6 yards (A.Gotsis; D.Ekuale). | |
| 2-4-JAX 17 | (9:24) R.Tannehill pass short right to G.Swaim to JAX 1 for 16 yards (T.Herndon). | P19 |
| <u>1-1-JAX 1</u> | (8:56) (Shotgun) D.Henry up the middle for 1 yard, TOUCHDOWN. | R20 |
| | S.Gostkowski extra point is GOOD, Center-M.Overton, Holder-B.Kern. | |

TEN 31 JAX 3, 6 plays, 48 yards, 1 penalty, 2:43 drive, 6:12 elapsed

S.Gostkowski kicks 65 yards from TEN 35 to end zone, Touchback.

PENALTY on TEN-C.Milton, Unnecessary Roughness, 15 yards, enforced at JAX 25.

Jacksonville Jaguars at 8:48

| 1-10-JAX 40 | (8:48) (Shotgun) J.Robinson right end to JAX 44 for 4 yards (J.Simmons). | |
|--------------------|---|-----|
| 2-6-JAX 44 | (8:11) (Shotgun) G.Minshew II pass short right to J.Robinson to JAX 46 for 2 yards (K.Byard). | |
| 3-4-JAX 46 | (7:35) (Shotgun) G.Minshew II pass incomplete short middle to K.Cole Sr | |
| 4-4-JAX 46 | (7:31) (Shotgun) G.Minshew II pass short right to K.Cole Sr. to TEN 41 for 13 yards (D.King). | P6 |
| <u>1-10-TEN 41</u> | (6:55) (No Huddle, Shotgun) G.Minshew II pass incomplete short right. | |
| 2-10-TEN 41 | (6:47) (Shotgun) J.Robinson up the middle to TEN 40 for 1 yard (J.Crawford). | |
| 3-9-TEN 40 | (6:06) (Shotgun) G.Minshew II pass short right to J.O'Shaughnessy to TEN 30 for 10 yards (K.Byard; D.Long). | P7 |
| <u>1-10-TEN 30</u> | (5:25) (Shotgun) J.Robinson right end to TEN 27 for 3 yards (K.Byard; R.Evans). | |
| 2-7-TEN 27 | (4:46) (Shotgun) G.Minshew II scrambles left end to TEN 18 for 9 yards (R.Evans). | R8 |
| <u>1-10-TEN 18</u> | (3:59) J.Robinson right end for 18 yards, TOUCHDOWN NULLIFIED by Penalty. | |
| | PENALTY on JAX-D.Chark Jr., Illegal Formation, 5 yards, enforced at TEN 18 - No Play. | |
| 1-15-TEN 23 | (3:52) (Shotgun) G.Minshew II pass short right to T.Eifert to TEN 5 for 18 yards (A.Hooker). | P9 |
| <u>1-5-TEN 5</u> | (3:06) (Shotgun) G.Minshew II pass short left to K.Cole Sr. for 5 yards, TOUCHDOWN. | P10 |
| | A.Rosas extra point is GOOD, Center-R.Matiscik, Holder-L.Cooke. | |
| | | |

TEN 31 JAX 10, 11 plays, 60 yards, 5:49 drive, 12:01 elapsed

A.Rosas kicks 65 yards from JAX 35 to end zone, Touchback.

Tennessee Titans at 2:59

| 1-10-TEN 25 | (2:59) D.Henry right end to TEN 27 for 2 yards (D.Ekuale; A.Gotsis). TEN-R.Saffold III was injured during the play. | |
|-------------|---|-----|
| 2-8-TEN 27 | (2:39) D.Henry up the middle to TEN 25 for -2 yards (J.Scott; K.Chaisson). | |
| | PENALTY on JAX-K.Chaisson, Defensive Offside, 5 yards, enforced at TEN 27 - No Play. | |
| 2-3-TEN 32 | (2:16) D.Henry right end to TEN 37 for 5 yards (D.Costin). | R21 |
| 1-10-TEN 37 | (1:39) D.Henry right end to JAX 45 for 18 yards (M.Jack). | |

Tennessee Titans vs Jacksonville Jaguars at TIAA Bank Field

PENALTY on TEN-N.Davis, Offensive Holding, 10 yards, enforced at TEN 43.

| 1-14-TEN 33 | (1:16) (Shotgun) D.Henr | y right end to TEN 35 for 2 | vards (M.Jack). |
|-------------|-------------------------|-----------------------------|-----------------|
| | | | |

2-12-TEN 35 (:36) (Shotgun) R.Tannehill pass incomplete short left to N.Westbrook-Ikhine (T.Herndon) [K.Chaisson].

3-12-TEN 35 (:32) (Shotgun) J.Smith right end to TEN 38 for 3 yards (A.Wingard).

| END OF QUARTER | | First Downs | | | | Efficiencies | | |
|----------------------|-------|-------------|---|---|---|--------------|--------|--------|
| | Score | Poss | R | P | X | T | 3 Down | 4 Down |
| Tennessee Titans | 31 | 8:18 | 3 | 5 | 1 | 9 | 0/1 | 0/0 |
| Jacksonville Jaguars | 10 | 6:42 | 1 | 4 | 0 | 5 | 1/2 | 1/1 |

Fourth Quarter Play By Play 12/13/2020 Tennessee Titans continued. 4-9-TEN 38 (15:00) B.Kern punts 50 yards to JAX 12, Center-M.Overton, out of bounds. Penalty on JAX-C.Reid, Running Into the Kicker, declined. Jacksonville Jaguars at 14:52 1-10-JAX 12 R11 (14:52) (Shotgun) J.Robinson left end ran ob at TEN 41 for 47 yards (R.Evans). (14:14) (Shotgun) G.Minshew II pass short left to J.Robinson to TEN 40 for 1 yard (M.Dickerson). 1-10-TEN 41 2-9-TEN 40 (13:50) (No Huddle, Shotgun) G.Minshew II pass short left to L.Shenault Jr. to TEN 27 for 13 yards (T.Smith). P12 (13:23) (No Huddle, Shotgun) G.Minshew II pass incomplete deep middle to D.Chark Jr.. 1-10-TEN 27 2-10-TEN 27 (13:18) (Shotgun) G.Minshew II pass incomplete deep left. (13:10) (Shotgun) G.Minshew II scrambles left end to TEN 14 for 13 yards (K.Byard). 3-10-TEN 27 R13 1-10-TEN 14 (12:40) (No Huddle, Shotgun) G.Minshew II pass incomplete short left to D.Chark Jr. (M.Butler). 2-10-TEN 14 (12:35) (Shotgun) G.Minshew II pass incomplete short left. 3-10-TEN 14 (12:30) (Shotgun) G.Minshew II pass incomplete short right to D.Chark Jr.. 4-10-TEN 14 (12:24) (Shotgun) G.Minshew II pass incomplete short right to L.Shenault Jr.. Tennessee Titans at 12:18 1-10-TEN 14 (12:18) J.McNichols left end to TEN 15 for 1 yard (J.Schobert). X22 PENALTY on JAX-D.Ekuale, Defensive Holding, 5 yards, enforced at TEN 15. (11:57) R.Tannehill pass incomplete deep left to K.Raymond (G.Mabin). 1-10-TEN 20 Penalty on TEN-A.Brewer, Ineligible Downfield Pass, declined. 2-10-TEN 20 (11:49) D.Henry right end to TEN 40 for 20 yards (J.Wilson). R23 (11:08) J.McNichols right end to TEN 42 for 2 yards (J.Giles-Harris; J.Schobert). 1-10-TEN 40 2-8-TEN 42 (10:24) J.McNichols up the middle to TEN 42 for no gain (J.Giles-Harris; T.Bryan). PENALTY on JAX-A.Wingard, Unnecessary Roughness, 15 yards, enforced at TEN 42. X24 1-10-JAX 43 (9:49) J.McNichols left end pushed ob at JAX 10 for 33 yards (T.Herndon). PENALTY on TEN-G.Swaim, Offensive Holding, 10 yards, enforced at JAX 43 - No Play. 1-20-TEN 47 (9:26) J.McNichols right end to JAX 49 for 4 yards (D.Costin). (8:50) J.McNichols up the middle to TEN 49 for -2 yards (J.Scott). 2-16-JAX 49 3-18-TEN 49 (8:09) (Shotgun) R. Tannehill pass short right to J.McNichols to TEN 49 for no gain (M.Jack). Timeout #1 by JAX at 08:02. 4-18-TEN 49 (8:02) B.Kern punts 40 yards to JAX 11, Center-M.Overton, fair catch by K.Cole Sr.. Jacksonville Jaguars at 7:54 1-10-JAX 11 (7:54) (Shotgun) G.Minshew II pass short right to J.O'Shaughnessy to JAX 15 for 4 yards (K.Byard). 2-6-JAX 15 (7:30) (No Huddle, Shotgun) G.Minshew II pass short left to D.Chark Jr. to JAX 26 for 11 yards (D.King). P14 1-10-JAX 26 (7:04) (No Huddle, Shotgun) G.Minshew II pass deep right to K.Cole Sr. to JAX 48 for 22 yards (J.Kalu). P15 1-10-JAX 48 (6:40) (No Huddle, Shotgun) G.Minshew II pass incomplete short left to D.Chark Jr.. 2-10-JAX 48 (6:36) (Shotgun) G.Minshew II pass short right to J.Robinson to TEN 26 for 26 yards (K.Byard). PENALTY on JAX-A. Cann, Offensive Holding, 10 yards, enforced at TEN 48. 2-16-JAX 42 (6:11) (Shotgun) G.Minshew II pass short middle to C.Johnson to TEN 31 for 27 yards (A.Hooker; T.Smith). TEN-T.Smith was injured during the P16 (5:47) (Shotgun) G.Minshew II pass short right to D.Ogunbowale pushed ob at TEN 19 for 12 yards (K.Byard). 1-10-TEN 31 P17 1-10-TEN 19 (5:25) (Shotgun) G.Minshew II pass incomplete deep left to K.Cole Sr.. 2-10-TEN 19 (5:20) G.Minshew II pass incomplete deep right to L.Shenault Jr.. 3-10-TEN 19 (5:16) G.Minshew II pass incomplete deep left to L.Shenault Jr. [D.Jones]. 4-10-TEN 19 (5:08) (Shotgun) G.Minshew II pass incomplete deep left to K.Cole Sr.. Tennessee Titans at 5:03 1-10-TEN 19 (5:03) J.McNichols left end to TEN 22 for 3 yards (D.Ekuale). 2-7-TEN 22 (4:22) J.McNichols right end to TEN 28 for 6 yards (D.Smoot). R25 3-1-TEN 28 (3:35) L. Woodside left end to TEN 46 for 18 yards (T. Herndon). Timeout #2 by JAX at 03:27.

1-10-TEN 46

(3:27) J.McNichols up the middle to TEN 48 for 2 yards (G.Mabin).

Timeout #3 by JAX at 03:23.

Tennessee Titans vs Jacksonville Jaguars at TIAA Bank Field

| | Temperature of the state of the | |
|----------------------|--|-----|
| 2-8-TEN 48 | (3:23) J.McNichols up the middle to TEN 44 for -4 yards (J.Schobert). | |
| 3-12-TEN 44 | (2:39) J.McNichols left end to TEN 43 for -1 yards (M.Jack). | |
| Two-Minute Warning | | |
| 4-13-TEN 43 | (2:00) B.Kern punts 38 yards to JAX 19, Center-M.Overton, downed by TEN-M.Overton. | |
| Jacksonville Jaguars | s at 1:49 | |
| 1-10-JAX 19 | (1:49) (Shotgun) G.Minshew II pass short right to D.Ozigbo to JAX 31 for 12 yards (M.Dickerson). | P18 |
| <u>1-10-JAX 31</u> | (1:22) (No Huddle, Shotgun) G.Minshew II pass short right to D.Ozigbo ran ob at JAX 43 for 12 yards (A.Hooker). | P19 |
| <u>1-10-JAX 43</u> | (1:15) (Shotgun) G.Minshew II pass short right to C.Johnson to JAX 49 for 6 yards (A.Hooker). | |
| 2-4-JAX 49 | (:52) (No Huddle, Shotgun) G.Minshew II pass incomplete short left to K.Cole Sr | |
| | PENALTY on TEN-D.King, Defensive Pass Interference, 8 yards, enforced at JAX 49 - No Play. | X20 |
| 1-10-TEN 43 | (:47) (Shotgun) G.Minshew II pass short right to D.Ozigbo to TEN 45 for -2 yards (L.Murchison; D.Long). | |
| 2-12-TEN 45 | (:17) (No Huddle, Shotgun) G.Minshew II pass short middle to D.Ozigbo to TEN 37 for 8 yards (D.Long). | |
| | | |

| END OF QUARTER | | Time | First Downs | | | | Efficiencies | | |
|----------------------|-------|------|-------------|---|--------------|----|--------------|--------|--|
| | Score | Poss | R | P | \mathbf{X} | T | 3 Down | 4 Down | |
| Tennessee Titans | 31 | 7:46 | 2 | 0 | 2 | 4 | 1/3 | 0/0 | |
| Jacksonville Jaguars | 10 | 7:14 | 2 | 7 | 1 | 10 | 1/3 | 0/2 | |

Miscellaneous Statistics Report

Tennessee Titans vs Jacksonville Jaguars 12/13/2020 at TIAA Bank Field

Ten Longest Plays for Tennessee Titans

| Yards | Qtr | Play Start | Play Description |
|-------|-----|-------------|--|
| 47 | 3 | 1-10-TEN 48 | (13:13) D.Henry up the middle to JAX 5 for 47 yards (T.Herndon). |
| 37 | 1 | 1-10-JAX 37 | (8:07) R.Tannehill pass deep right to A.Brown for 37 yards, TOUCHDOWN. |
| 36 | 2 | 3-1-JAX 36 | (:53) D.Henry up the middle for 36 yards, TOUCHDOWN. |
| 32 | 3 | 2-17-TEN 45 | (10:28) R.Tannehill pass short middle to A.Brown to JAX 38 for 17 yards (G.Mabin; T.Herndon). PENALTY on JAX-M.Jack, Face Mask (15 Yards), 15 yards, enforced at JAX 38. |
| 22 | 2 | 2-2-TEN 33 | (2:45) D.Henry left end to JAX 45 for 22 yards (M.Jack). |
| 20 | 4 | 2-10-TEN 20 | (11:49) D.Henry right end to TEN 40 for 20 yards (J.Wilson). |
| 19 | 2 | 1-10-TEN 37 | (:09) (Shotgun) R.Tannehill pass deep right to C.Davis ran ob at JAX 44 for 19 yards. |
| 18 | 4 | 3-1-TEN 28 | (3:35) L.Woodside left end to TEN 46 for 18 yards (T.Herndon). |
| 17 | 2 | 3-7-TEN 28 | (15:00) (Shotgun) R.Tannehill pass short middle to A.Brown to TEN 45 for 17 yards (J.Wilson). |
| 16 | 3 | 2-4-JAX 17 | (9:24) R.Tannehill pass short right to G.Swaim to JAX 1 for 16 yards (T.Herndon). |

Ten Longest Plays for Jacksonville Jaguars

| Yards | Qtr | Play Start | Play Description |
|-------|-----|-------------|--|
| 47 | 4 | 1-10-JAX 12 | (14:52) (Shotgun) J.Robinson left end ran ob at TEN 41 for 47 yards (R.Evans). |
| 27 | 4 | 2-16-JAX 42 | (6:11) (Shotgun) G.Minshew II pass short middle to C.Johnson to TEN 31 for 27 yards (A.Hooker; T.Smith). TEN-T.Smith was |
| 22 | 1 | 1-10-JAX 25 | (7:56) M.Glennon pass short middle to L.Shenault Jr. to JAX 47 for 22 yards (K.Byard). |
| 22 | 4 | 1-10-JAX 26 | (7:04) (No Huddle, Shotgun) G.Minshew II pass deep right to K.Cole Sr. to JAX 48 for 22 yards (J.Kalu). |
| 18 | 3 | 1-15-TEN 23 | (3:52) (Shotgun) G.Minshew II pass short right to T.Eifert to TEN 5 for 18 yards (A.Hooker). |
| 13 | 3 | 4-4-JAX 46 | (7:31) (Shotgun) G.Minshew II pass short right to K.Cole Sr. to TEN 41 for 13 yards (D.King). |
| 13 | 4 | 2-9-TEN 40 | (13:50) (No Huddle, Shotgun) G.Minshew II pass short left to L.Shenault Jr. to TEN 27 for 13 yards (T.Smith). |
| 13 | 4 | 3-10-TEN 27 | (13:10) (Shotgun) G.Minshew II scrambles left end to TEN 14 for 13 yards (K.Byard). |
| 12 | 4 | 1-10-TEN 31 | (5:47) (Shotgun) G.Minshew II pass short right to D.Ogunbowale pushed ob at TEN 19 for 12 yards (K.Byard). |
| 12 | 4 | 1-10-JAX 19 | (1:49) (Shotgun) G.Minshew II pass short right to D.Ozigbo to JAX 31 for 12 yards (M.Dickerson). |

| Touchdown Sco | oring Information | Offense | Defense | Special Teams |
|---------------|----------------------|---------|---------|---------------|
| VISITOR | Tennessee Titans | 4 | 0 | 0 |
| HOME | Jacksonville Jaguars | 1 | 0 | 0 |

Player Scoring Information

| Club | Player | TD | Rush TD | Rec K | O TD | Punt In TD | t TD | Fum TD | Misc TD | FG | XP | 2Pt Rush | 2Pt Rec | Sfty | Points |
|------|--------------|----|------------|-------|------|---------------|------|-----------|------------|----|----|-------------|------------|------|--------|
| TEN | D.Henry | 0 | 2 | 0 | 0 | 0 | 0 | 0 | 0 | 0 | 0 | 0 | 0 | 0 | 12 |
| TEN | S.Gostkowski | 0 | 0 | 0 | 0 | 0 | 0 | 0 | 0 | 1 | 4 | 0 | 0 | 0 | 7 |
| TEN | A.Brown | 0 | 0 | 1 | 0 | 0 | 0 | 0 | 0 | 0 | 0 | 0 | 0 | 0 | 6 |
| TEN | G.Swaim | 0 | 0 | 1 | 0 | 0 | 0 | 0 | 0 | 0 | 0 | 0 | 0 | 0 | 6 |
| JAX | K.Cole Sr. | 0 | 0 | 1 | 0 | 0 | 0 | 0 | 0 | 0 | 0 | 0 | 0 | 0 | 6 |
| JAX | A.Rosas | 0 | 0 | 0 | 0 | 0 | 0 | 0 | 0 | 1 | 1 | 0 | 0 | 0 | 4 |

| Possession Detail | First H | First Half Second Half | | | | Game | | |
|-----------------------------|---------|------------------------|---------|-------|---------|-------|--|--|
| | Visitor | Home | Visitor | Home | Visitor | Home | | |
| Largest Lead | 14 | 0 | 28 | 0 | 28 | 0 | | |
| Drives Leading | 5 | 0 | 5 | 0 | 10 | 0 | | |
| Time of Possession Leading | 14:27 | 0:00 | 16:04 | 0:00 | 30:31 | 0:00 | | |
| Largest Deficit | 0 | -14 | 0 | -28 | 0 | -28 | | |
| Drives Trailing | 0 | 5 | 0 | 5 | 0 | 10 | | |
| Time of Possession Trailing | 0:00 | 8:29 | 0:00 | 13:56 | 0:00 | 22:25 | | |
| Times Score Tied Up | | 0 | | 0 | | 0 | | |
| Lead Changes | | 1 | | 0 | | 1 | | |

Playtime Percentage

Percent of playtime per player on offense, defense and special teams

| | Tei | <i>Perd</i> nnessee Tita | | ime per pla | r player on offense, defense and special teams Jacksonville Jaguars | | | | uars | | |
|----------------|---------|-----------------------------|---------|---------------------|--|-----------------|----|---------|----------|---------------|-------|
| | Offense | | Defense | fense Special Teams | | | - | Offense | Defense | Special Teams | |
| N Davis | G | 66 100% | | 5 | | A Cann | G | 71 100% | | 3 | 12% |
| D Quessenberry | G | 66 100% | | 5 | | C Robinson | T | 71 100% | | 3 | 12% |
| R Tannehill | QB | 60 91% | | | | J Taylor | T | 71 100% | | 3 | 12% |
| D Kelly | Т | 56 85% | | 5 | 20% | B Bartch | T | 71 100% | | 3 | 12% |
| B Jones | С | 55 83% | | | | T Shatley | G | 71 100% | | · · | .270 |
| R Saffold | G | 45 68% | | 5 | 20% | D Chark | WR | 64 90% | | | |
| C Davis | WR | 42 64% | | | | K Cole | WR | 61 86% | | 10 | 40% |
| D Henry | RB | 42 64% | | | | L Shenault | WR | 53 75% | | 10 | 4070 |
| J Smith | TE | 41 62% | | | | T Eifert | TE | 45 63% | | | |
| A Brown | WR | 37 56% | | | | J Robinson | RB | 40 56% | | | |
| M Pruitt | TE | 34 52% | | | | G Minshew | QB | 39 55% | | | |
| G Swaim | TE | 32 48% | | 9 | 36% | M Glennon | QB | 32 45% | | | |
| J McNichols | RB | 22 33% | | 3 | 12% | J O'Shaughnessy | TE | 27 38% | | | |
| C Batson | WR | 21 32% | | | | D Ogunbowale | RB | 27 38% | | 15 | 60% |
| A Brewer | С | 21 32% | | | | C Johnson | WR | 19 27% | | 11 | 44% |
| N Westbrook | WR | 19 29% | | 12 | 48% | E Saubert | | | | | 60% |
| K Raymond | WR | 16 24% | | 12 | 48% | | TE | 9 13% | | 15 | 00% |
| A Firkser | TE | 16 24% | | 3 | 12% | C Conley | WR | 9 13% | | 11 | 4.407 |
| J Douglas | G | 11 17% | | 5 | 20% | D Ozigbo | RB | 6 8% | // 1000/ | 11 | 44% |
| M Newhouse | Т | 10 15% | | | | J Schobert | LB | | 66 100% | | |
| K Blasingame | FB | 8 12% | | 13 | 52% | M Jack | LB | | 66 100% | | |
| L Woodside | QB | 6 9% | | | | T Herndon | СВ | | 66 100% | | |
| A Hooker | FS | | 71 100% | 11 | 44% | J Wilson | SS | | 55 83% | 45 | |
| D Long | LB | | 71 100% | 4 | 16% | A Wingard | FS | | 50 76% | 15 | 60% |
| K Byard | FS | | 71 100% | 1 | | D Costin | DT | | 49 74% | 7 | 28% |
| M Butler | СВ | | 71 100% |) | | D Ekuale | DT | | 48 73% | 6 | 24% |
| D King | СВ | | 63 89% |) | | G Mabin | СВ | | 46 70% | | |
| H Landry | LB | | 62 87% |) | | J Giles-Harris | LB | | 44 67% | 19 | 76% |
| T Smith | СВ | | 60 85% | 3 | 12% | A Gotsis | DE | | 44 67% | 10 | 40% |
| R Evans | LB | | 53 75% | , | | D Smoot | DE | | 42 64% | | |
| J Simmons | DT | | 51 72% | 3 | 12% | S Jones | СВ | | 37 56% | | |
| D Roberson | LB | | 37 52% | 10 | 40% | K Chaisson | DE | | 25 38% | | |
| D Jones | NT | | 37 52% | 8 | 32% | C Reid | DT | | 19 29% | 10 | 40% |
| J Crawford | DT | | 36 51% | 8 | 32% | A Lynch | LB | | 18 27% | 7 | 28% |
| J Kalu | СВ | | 31 44% | 14 | 56% | T Bryan | DT | | 17 26% | | |
| M Dickerson | DT | | 24 34% | 3 | 12% | J Jones | SS | | 16 24% | | |
| L Murchison | DT | | 21 30% |) | | B Rusnak | СВ | | 13 20% | 22 | 88% |
| T Skipper | LB | | 11 15% | 11 | 44% | J Scott | СВ | | 5 8% | | |
| C Jackson | СВ | | 11 15% | 1 | 4% | D Allen | LB | | | 22 | 88% |
| N Dzubnar | LB | | | 20 | 80% | N Cottrell | RB | | | 22 | 88% |
| D Bates | LB | | | 20 | 80% | D Middleton | FS | | | 15 | 60% |
| C Milton | СВ | | | 18 | 72% | S Quarterman | LB | | | 12 | 48% |
| S Perry | RB | | | 14 | 56% | R Matiscik | LS | | | 7 | 28% |
| W Compton | LB | | | 11 | | L Cooke | Р | | | 7 | 28% |
| S Gostkowski | K | | | 10 | 40% | A Rosas | K | | | 6 | 24% |

| B Kern | P | 10 | 40% | Q Meeks | СВ | 4 | 16% |
|-----------|----|----|-----|-----------------|----|---|-----|
| M Overton | LS | 10 | 40% | W Richardson | T | 3 | 12% |
| K Orr | СВ | 9 | 36% | K McDermott | T | 3 | 12% |
| | | | | T Wallace-Simms | G | 3 | 12% |
| | | | | | | | |



| 2 | Mike Glennon | QB |
|----------|--------------------------------------|------------|
| 3 | Chase McLaughlin | K |
| 6 | Jake Luton | QB |
| 9 | Logan Cooke | Р |
| 10 | Laviska Shenault Jr. | WR |
| 15 | Gardner Minshew II | QB |
| 17 | DJ Chark Jr. | WR |
| 18 | Chris Conley | WR |
| 19 | Collin Johnson | WR |
| 22 | Devine Ozigbo | RB |
| 24 | Josiah Scott | CB |
| 26 | Jarrod Wilson | S |
| 29 | Josh Jones | S |
| 30 | James Robinson | RB |
| 31 | Nathan Cottrell | RB |
| 33 | Dare Ogunbowale | RB |
| 34 | Greg Mabin | CB |
| 35 | Sidney Jones IV | CB |
| 36 | Luq Barcoo | CB |
| 37 | Tre Herndon | СВ |
| 39 | Doug Middleton | S |
| 40 | Brandon Rusnak | S |
| 42 | Andrew Wingard | S |
| 43 | Joe Giles-Harris | LB |
| 44 | Myles Jack | LB |
| 45 | | E/LB LS |
| 46 47 | Ross Matiscik | LS |
| | Joe Schobert Shaquille Quarterman | |
| 50 53 | | LB |
| 55 | Dakota Allen Kamalei Correa | LB |
| 56 | Quincy Williams | LB |
| 58 | Doug Costin | DT |
| 59 | | E/LB |
| 60 | A.J. Cann | 0L |
| 62 | KC McDermott | 0L |
| 65 | Brandon Linder | 0L |
| 69 | Tyler Shatley | 0L |
| 74 | Cam Robinson | OL |
| 75 | Jawaan Taylor | OL |
| 76 | Will Richardson Jr. | 0L |
| 78 | Ben Bartch | OL |
| 80 | James O'Shaughnessy | / TE |
| 84 | Keelan Cole Sr. | WR |
| 85 | Eric Saubert | TE |
| 87 | Tyler Davis | TE |
| 88 | Tyler Eifert | TE |
| 90 | Taven Bryan | DL |
| 92 | Caraun Reid | DL |
| 93 | Reggie Gilbert | DE |
| 94 | Dawuane Smoot | DL |
| 96 | Adam Gotsis | DE |
| 99 | Daniel Ekuale | DT |
| | PRACTICE SQUAD | |
| 1 | Trevor Williams | CB |
| 5 | Quenton Meeks | СВ |
| 7 | Aldrick Rosas | K |
| 11 | Damion Willic | \A/D |

| Darnet Endate | _ |
|-----------------------|---|
| PRACTICE SQUAD | |
| Trevor Williams | CE |
| Quenton Meeks | CE |
| Aldrick Rosas | ŀ |
| Damion Willis | WF |
| Terry Godwin | WF |
| Nate Meadors | CE |
| Josh Nurse | CE |
| Craig Reynolds | RI |
| Nate Evans | LE |
| Austen Pleasants | Ol |
| Garrett McGhin | Ol |
| Evan Boehm | Ol |
| Tre'Vour Wallace-Simm | ns Ol |
| Josh Hammond | WF |
| Gabe Wright | D. |
| | Trevor Williams Quenton Meeks Aldrick Rosas Damion Willis Terry Godwin Nate Meadors Josh Nurse Craig Reynolds Nate Evans Austen Pleasants Garrett McGhin Evan Boehm TreVour Wallace-Simm Josh Hammond |

PH LS PR

Luq Barcoo

Taven Bryan

Tvler **Eifert**

Daniel Ekuale

Adam Gotsis

Joe Giles-Harris

K'Lavon Chaisson A.J. Cann Kamalei Correa

84 Keelan Cole Sr. 84 Keelan Cole Sr.

TENNESSEE TITANS AT JACKSONVILLE JAGUARS

SUNDAY, DEC. 13, 2020 I 1 P.M. ET I TIAA BANK FIELD I JACKSONVILLE, FLA.





DE

45 K'Lavon Chaisson



| | | | JAGUARS OFFENSE | |
|----|-----------|----------------------|---|--|
| WR | 17 | DJ Chark Jr. | 19 Collin Johnson | |
| LT | 74 | Cam Robinson | 76 Will Richardson Jr. | |
| LG | 69 | Tyler Shatley | 78 Ben Bartch | |
| С | 65 | Brandon Linder | 69 Tyler Shatley 62 KC McDermott | |
| RG | 60 | A.J. Cann | 78 Ben Bartch | |
| RT | 75 | Jawaan Taylor | 76 Will Richardson Jr. | |
| TE | 80 | James O'Shaughnessy | 88 Tyler Eifert 85 Eric Saubert | |
| | | | 87 Tyler Davis | |
| QB | 2 | Mike Glennon | 15 Gardner Minshew II <u>6 Jake Luton</u> | |
| RB | <u>30</u> | James Robinson | 33 Dare Ogunbowale 22 Devine Ozigbo | |
| | | | 31 Nathan Cottrell | |
| WR | 84 | Keelan Cole Sr. | | |
| WR | <u>10</u> | Laviska Shenault Jr. | 18 Chris Conley | |

| | | | TI | ITANS DEFENSE | | |
|-----|----|-------------------|-----------|-------------------|----|--------------|
| DE | 94 | Jack Crawford | <u>91</u> | Larrell Murchison | | |
| NT | 90 | DaQuan Jones | 92 | Matt Dickerson | | |
| DT | 98 | Jeffery Simmons | <u>93</u> | Teair Tart | | |
| OLB | 50 | Derick Roberson | | | | |
| ILB | 54 | Rashaan Evans | 56 | Daren Bates | | |
| ILB | 51 | David Long Jr. | 53 | Will Compton | 49 | Nick Dzubnar |
| OLB | 58 | Harold Landry III | | | | |
| СВ | 25 | Adoree' Jackson | 33 | Desmond King II | 23 | Tye Smith |
| SS | 24 | Kenny Vaccaro | 46 | Joshua Kalu | | |
| FS | 31 | Kevin Byard | 37 | Amani Hooker | | |
| СВ | 21 | Malcolm Butler | 39 | Breon Borders | 30 | Chris Milton |

JAGUARS SPECIALISTS

Joe Schobert

Dawuane Smoot

Jarrod Wilson

| nase McLaughtin | |
|-----------------|--|
| ogan Cooke | |
| ogan Cooke | |
| oss Matiscik | |
| | |

Eee-gwall-lay

JILES-Harris

| elan Cole Sr. | 31 Nathan Cottrell | |
|--|--|--|
| | | |
| JAGUARS PRON | UNCIATION GUIDE | |
| Luke BAR-koo TAY-ven KAY-luh-vahn CHASE-on | Devine Ozigbo | MATTA-sick SEAN-uh-see oh-ZIG-bo Um |
| CAN KAH-muh-lay core-AY-uh EYE-fert | Dare Ogunbowale DAR-ay OH-gur Caraun Reid Eric Saubert | n-buh-WALL-ay Dov kuh-RAHN SAW-bert Line |

Laviska Shenault Jr. luh-VISK-uh shuh-nault

SH0W-bert

duh-WAHN

WING-urd

Jared

| NT | 58 Doug Costin | 92 Caraun Reid | |
|-----|--------------------|-------------------------|--------------------|
| DT | 99 Daniel Ekuale | 90 Taven Bryan | |
| DE | 96 Adam Gotsis | 94 Dawuane Smoot | |
| WLB | 44 Myles Jack | 53 Dakota Allen | 56 Quincy Williams |
| MLB | 47 Joe Schobert | 50 Shaquille Quarterman | |
| SLB | 55 Kamalei Correa | 43 Joe Giles-Harris | |
| RCB | 35 Sidney Jones IV | 36 Luq Barcoo | |
| FS | 26 Jarrod Wilson | 40 Brandon Rusnak | |
| SS | 29 Josh Jones | 42 Andrew Wingard | 39 Doug Middleton |
| LCB | 37 Tre Herndon | 34 Greg Mabin | 24 Josiah Scott |
| | | TITANS OFFENSE | |

JAGUARS DEFENSE

93 Reggie Gilbert

59 Aaron Lynch

| | | | ſ | ITANS OFFENSE | | |
|----|----|--------------------|-----------|-----------------------|-----------|-----------------------|
| WR | 84 | Corey Davis | <u>15</u> | Nick Westbrook-Ikhine | | |
| TE | 81 | Jonnu Smith | 85 | MyCole Pruitt | 86 | Anthony Firkser |
| | | | | | 87 | Geoff Swaim |
| LT | 72 | David Quessenberry | | | | |
| LG | 76 | Rodger Saffold III | 75 | Jamil Douglas | | |
| С | 60 | Ben Jones | 75 | Jamil Douglas | | |
| RG | 64 | Nate Davis | <u>62</u> | Aaron Brewer | | |
| RT | 71 | Dennis Kelly | <u>79</u> | Isaiah Wilson | | |
| WR | 13 | Cameron Batson | 14 | Kalif Raymond | | |
| WR | 11 | A.J. Brown | | | | |
| QB | 17 | Ryan Tannehill | 5 | Logan Woodside | | |
| RB | 22 | Derrick Henry | 28 | Jeremy McNichols | <u>32</u> | Darrynton Evans |
| | | | 45 | D'Onta Foreman | 41 | Khari Blasingame (FB) |
| | | | | | 20 | Senorise Perry |

TITANS SPECIALISTS 6 Brett Kern 3 Stephen Gostkowski

| | | • | | | | |
|-----|----|--------------------|----|--------------------|----|-----------------|
| KO | 3 | Stephen Gostkowski | 6 | Brett Kern | | |
| Р | 6 | Brett Kern | 3 | Stephen Gostkowski | | |
| Н | 6 | Brett Kern | 5 | Logan Woodside | | |
| LS | 47 | Matt Overton | 60 | Ben Jones | 86 | Anthony Firkser |
| PR | 14 | Kalif Raymond | 33 | Desmond King II | 13 | Cameron Batson |
| KOR | 13 | Cameron Batson | 14 | Kalif Raymond | 33 | Desmond King II |

Rookies Underlined

TODAVIS OFFICIALS

| IUDAT | 3 OLLIPIAL9 |
|-----------------|------------------------|
| Referee | Adrian Hill (29) |
| Jmpire | Paul King (121) |
| Down Judge | Ed Camp (134) |
| ine Judge | Kevin Codey (16) |
| ield Judge | Jim Quirk (5) |
| Side Judge | Keith Washington (7) |
| Back Judge | Greg Steed (12) |
| Replay Official | Billy Smith |
| | |

| | TITANS PRONUN | CIATION GUIDE | |
|---------------------------|---------------|-----------------------|----------------|
| Kevin Byard | BY-urd | Senorise Perry | suh-nah-RISS |
| Jamil Douglas | juh-MILL | David Quessenberry | KWESS-en-berry |
| Nick Dzubnar | duh-Z00B-nar | Derick Roberson | ROW-ber-son |
| Anthony Firkser | FERK-sir | Jonnu Smith | JAH-new |
| Stephen Gostkowski | gost-COW-ski | Ryan Tannehill | TAN-uh-hill |
| DaQuan Jones | day-QUAN | Nick Westbrook-Ikhine | uh-KEEN-uh |
| Joshua Kalu | kuh-L00 | | |



| 3 | Stephen Gostkowsk | |
|----------|-----------------------|-----|
| 5 | Logan Woodside | Q |
| 6 | Brett Kern | |
| 11 | A.J. Brown | W |
| 13 | Cameron Batson | W |
| 14 | Kalif Raymond | W |
| 15 | Nick Westbrook-Ikhine | W |
| 17 | | Q |
| | Ryan Tannehill | R |
| 20 | Senorise Perry | |
| 21 | Malcolm Butler | C |
| 22 | Derrick Henry | R |
| 23 | Tye Smith | С |
| 24 | Kenny Vaccaro | _ |
| 25 | Adoree' Jackson | C |
| 28 | Jeremy McNichols | R |
| 30 | Chris Milton | C |
| 31 | Kevin Byard | |
| 32 | Darrynton Evans | R |
| 33 | Desmond King II | C |
| 37 | Amani Hooker | D |
| 39 | Breon Borders | С |
| 41 | Khari Blasingame FB | R/R |
| 45 | D'Onta Foreman | R |
| 46 | Joshua Kalu | D |
| 47 | Matt Overton | L |
| 49 | Nick Dzubnar | L |
| 50 | Derick Roberson | OL |
| 51 | David Long Jr. | L |
| 53 | Will Compton | L |
| 54 | Rashaan Evans | L |
| 56 | Daren Bates | L |
| 58 | Harold Landry III | OL |
| 60 | Ben Jones | |
| 62 | Aaron Brewer | G/ |
| 64 | Nate Davis | C |
| 71 | Dennis Kelly | |
| 72 | David Quessenberry | C |
| 75 | Jamil Douglas | G/ |
| 76 | Rodger Saffold III | ٠, |
| 79 | Isaiah Wilson | |
| 81 | Jonnu Smith | Т |
| 84 | Corey Davis | W |
| 85 | MyCole Pruitt | Т |
| 86 | Anthony Firkser | Ţ |
| 87 | Geoff Swaim | T |
| 90 | DaQuan Jones | |
| 91 | Larrell Murchison | |
| 92 | Matt Dickerson | |
| 93 | Teair Tart | |
| 73 94 | Jack Crawford | |
| 74 98 | Jeffery Simmons | |
| 70 | Jenery Jimmons | L |
| | | |

PRACTICE SQUAD

| 2 | Sam Sloman | K |
|----|-------------------|-----|
| 4 | DeShone Kizer | QB |
| 16 | Cody Hollister | WR |
| 42 | Brooks Reed | OLB |
| 44 | Matt Orzech | LS |
| 52 | Daniel Munyer | С |
| 57 | Wyatt Ray | OLB |
| 59 | Tuzar Skipper | OLB |
| 66 | Brandon Kemp | Т |
| 73 | Paul Adams | Т |
| 78 | Marshall Newhouse | Т |
| 80 | Chester Rogers | WR |
| 83 | Parker Hesse | TE |
| 89 | Tommy Hudson | TE |
| 95 | Miles Brown | DL |
| | | |

JACKSONVILLE JAGUARS

| 53 Allen, Dakota | |
|--|---------|
| 7 111011, 2411014 | LB |
| 36 Barcoo, Luq | СВ |
| 78 Bartch, Ben | OL |
| 90 Bryan, Taven | DL |
| 60 Cann, A.J. | OL |
| 45 Chaisson, K'Lavon DE/ | LB |
| 17 Chark Jr., DJ \ | ٧R |
| 84 Cole Sr., Keelan \ | ٧R |
| 18 Conley, Chris \ | ٧R |
| 9 Cooke, Logan | Р |
| 55 Correa, Kamalei | LB |
| • | DT |
| | RB |
| | TE |
| 88 Eifert, Tyler | TE |
| 99 Ekuale, Daniel | DT |
| , | DE. |
| | LB |
| | QB |
| | DE |
| • | CB |
| • | LB |
| , , | NR |
| • | |
| , | S CB |
| | |
| , | OL |
| , | QB |
| 59 Lynch, Aaron DE/ | |
| ' ' ' ' ' ' ' ' ' ' ' ' ' ' ' ' ' ' ' | CB |
| 46 Matiscik, Ross | LS |
| 62 McDermott, KC | 0L |
| 3 McLaughlin, Chase | K |
| 39 Middleton, Doug | S |
| • | QB |
| , | RB |
| , , , , , , , , , , , , , , , , , , , | TE |
| 3 , | RB |
| 50 Quarterman, Shaquille | LB |
| 92 Reid, Caraun | DL |
| 76 Richardson Jr., Will | OL |
| 74 Robinson, Cam | OL |
| , | RB |
| 40 Rusnak, Brandon | S |
| 85 Saubert, Eric | TE |
| 47 Schobert, Joe | LB |
| , | СВ |
| 69 Shatley, Tyler | 0L |
| ĺ | ۷R |
| 94 Smoot, Dawuane | DL |
| 75 Taylor, Jawaan | 0L |
| | LB |
| 56 Williams, Quincy | |
| 56 Williams, Quincy26 Wilson, Jarrod42 Wingard, Andrew | S S |

JAGUARS

| | | | | | | JAU | IUAKO | | |
|----------|---------------------------------|-------|------------|------------|----------|--------|----------------------|---------------------------|----------------|
| NO. | NAME | POS. | HT. | WT. | AGE | EXP. | COLLEGE | HOMETOWN | HOW ACQ. |
| 2 | Mike Glennon | QB | 6-7 | 225 | 30 | 8 | North Carolina State | Fairfax County, Va. | FA-'20 |
| 3 | Chase McLaughlin | K | 6-1 | 195 | 24 | 2 | Illinois | Cypress, Texas | PS (MIN)-'20 |
| 6 | Jake Luton | QB | 6-6 | 224 | 24 | R | Oregon State | Marysville, Wash. | D6a-'20 |
| 9 | Logan Cooke | Р | 6-5 | 230 | 25 | 3 | Mississippi State | Darbun, Miss. | D7b-'18 |
| 10 | Laviska Shenault Jr. | WR | 6-1 | 227 | 22 | R | Colorado | Desoto, Texas | D2-'20 |
| 15 | Gardner Minshew II | QB | 6-1 | 225 | 24 | 2 | Washington State | Brandon, Miss. | D6-'19 |
| 17 | DJ Chark Jr. | WR | 6-4 | 198 | 24 | 3 | Louisiana State | Alexandria, La. | D2-'18 |
| 18 | Chris Conley | WR | 6-3 | 205 | 28 | 6 | Georgia | Dallas, Ga. | UFA (K.C.)-'19 |
| 19 | Collin Johnson | WR | 6-6 | 222 | 23 | R | Texas | Los Angeles, Calif. | D5b-'20 |
| 22 | Devine Ozigbo | RB | 6-2 | 225 | 24 | 2 | Nebraska | Sachse, Texas | W (N.O.)-'19 |
| 24 | Josiah Scott | СВ | 5-9 | 185 | 21 | R | Michigan State | Hamilton, Ohio | D4a-'20 |
| 26 | Jarrod Wilson | S | 6-2 | 210 | 26 | 5 | Michigan | Akron, Ohio | FA-'16 |
| 29 | Josh Jones | S | 6-2 | 220 | 26 | 4 | North Carolina State | Walled Lake, Mich. | W (DAL)-'20 |
| 30 | James Robinson | RB | 5-9 | 219 | 22 | R | Illinois State | Rockford, Ill. | FA-'20 |
| 31 | Nathan Cottrell | RB | 5-11 | 193 | 24 | R | Georgia Tech | Knoxville, Tenn. | FA-'20 |
| 33 | Dare Ogunbowale | RB | 5-10 | 205 | 26 | 3 | Wisconsin | Milwaukee, Wisc. | FA-'20 |
| 34 | Greg Mabin | СВ | 6-2 | 200 | 26 | 4 | lowa | Fort Lauderdale, Fla. | W (TEN)-'20 |
| 35 | Sidney Jones IV | СВ | 6-0 | 181 | 24 | 4 | Washington | West Covina, Calif. | PS-'20 |
| 36 | Lug Barcoo | СВ | 6-1 | 175 | 22 | R | San Diego State | San Diego, Calif. | FA-'20 |
| 37 | Tre Herndon | СВ | 5-11 | 185 | 24 | 3 | Vanderbilt | Chattanooga, Tenn. | FA-'18 |
| 39 | Doug Middleton | S | 6-0 | 210 | 27 | 4 | Appalachian State | Winston-Salem, N.C. | FA-'20 |
| 40 | Brandon Rusnak | S | 5-11 | 198 | 25 | 2 | Michigan | Wilmington, Del. | PS (JAX)-'19 |
| 42 | Andrew Wingard | S | 6-0 | 209 | 24 | 2 | Wyoming | Arvada, Colo. | FA-'19 |
| 43 | Joe Giles-Harris | LB | 6-2 | 234 | 23 | 2 | Duke | Nyack, N.Y. | PS-'19 |
| 44 | Myles Jack | LB | 6-1 | 244 | 25 | 5 | UCLA | Scottsdale, Ariz. | D2-'16 |
| 45 | K'Lavon Chaisson | DE/LB | 6-3 | 254 | 21 | R | LSU | Houston, Texas | D1b-'20 |
| 46 | Ross Matiscik | LS | 6-0 | 235 | 24 | R | Baylor | McKinney, Texas | FA-'20 |
| 47 | Joe Schobert | LB | 6-1 | 245 | 27 | 5 | Wisconsin | Waukesha, Wis. | FA-'20 |
| 50 | Shaquille Quarterman | LB | 6-0 | 234 | 23 | R | Miami (Fla.) | Orange Park, Fla. | D4b-'20 |
| 53 | Dakota Allen | LB | 6-1 | 232 | 25 | 2 | Texas Tech | Humble, Texas | PS (LAR)-'19 |
| 55 | Kamalei Correa | LB | 6-4 | 254 | 26 | 5 | Boise State | Honolulu, Hawaii | T (TEN)-'20 |
| 56 | Quincy Williams | LB | 5-11 | 225 | 24 | 2 | Murray State | Birmingham, Ala. | D3b-'19 |
| 58 | Doug Costin | DT | 6-2 | 295 | 23 | R | Miami (Ohio) | West Chester, Pa. | FA-'20 |
| 59 | Aaron Lynch | DE/LB | 6-6 | 270 | 27 | 7 | South Florida | Cape Coral, Fla. | FA-'20 |
| 60 | A.J. Cann | OL OL | 6-3 | 315 | 29 | 6 | South Carolina | Bamberg, S.C. | D3-'15 |
| 62 | KC McDermott | OL | 6-5 | 311 | 24 | 2 | Miami (Fla.) | Wellington, Fla. | FA-'18 |
| 65 | Brandon Linder | OL | 6-6 | 315 | 28 | 7 | Miami (Fla.) | Southwest Ranches, Fla. | D3-'14 |
| 69 | Tyler Shatley | OL | 6-3 | 310 | 29 | 6 | Clemson | Icard, N.C. | FA-'14 |
| 74 | Cam Robinson | OL | 6-6 | 320 | 25 | 4 | Alabama | West Monroe, La. | D2-'17 |
| 75 | Jawaan Taylor | 0L | 6-5 | 312 | 23 | 2 | Florida | Cocoa, Fla. | D2-'19 |
| 76 | Will Richardson Jr. | 0L | 6-6 | 306 | 24 | 3 | North Carolina State | Burlington, N.C. | D4-'18 |
| 78 | Ben Bartch | 0L | 6-6 | 309 | 22 | R | St. John's (Minn.) | Dayton, Ore. | D4a-'20 |
| 80 | James O'Shaughnessy | | 6-4 | 245 | 28 | 6 | Illinois State | Naperville, Ill. | W (N.E.)-'17 |
| 84 | Keelan Cole Sr. | WR | 6-1 | 194 | 27 | 4 | Kentucky Wesleyan | Louisville, Ky. | FA-'17 |
| 85 | Eric Saubert | TE | 6-5 | 253 | 26 | 3 | Drake | Chicago, Ill. | PS-'20 |
| 87 | Tyler Davis | TE | 6-4 | 252 | 23 | R | Georgia Tech | North Bellmore, N.Y. | D6b-'20 |
| 88 | Tyler Eifert | TE | 6-6 | 255 | 30 | 8 | Notre Dame | Fort Wayne, Ind. | FA-'20 |
| 90 | - | DL | | 291 | 24 | | Florida | | D1-'18 |
| | Taven Bryan | | 6-5 4-2 | | | 3 | | Casper, Wyo. | |
| 92 | Caraun Reid | DL | 6-2 | 292 | 29 27 | 5 | Princeton | Bronx, NY. | PS (JAX)-'20 |
| 93 94 | Reggie Gilbert Dawuane Smoot | DE | 6-3 | 260 264 | 27 25 | 4 4 | Arizona Illinois | Sacramento, Calif. | PS (ARI)-'20 |
| | | DL | 6-3 | | | | | Groveport, Ohio | D3-'17 |
| 96 | Adam Gotsis | DE | 6-4 | 287 | 28 | 5 | Georgia Tech | Melbourne, Australia | FA-'20 |
| 99 | Daniel Ekuale | DT | 6-3 | 276 | 26 | 2 | Washington State | Pago Pago, American Samoa | PS (JAX)-'20 |

Assistants: Jay Gruden (Offensive Coordinator), Joe DeCamillis (Special Teams Coordinator), Tom Myslinski (Strength and Conditioning Coordinator), Todd Wash (Defensive Coordinator), Mark Collins (Linebackers Coach), Joe Danna (Secondary Coach -Safeties), Tony Gilbert (assistant linebackers coach), Sean Karpf (Strength and Conditioning Associate), Jess Langvardt (Strength and Conditioning Associate), Mike Mallory (Assistant Special Teams Coordinator), Ben McAdoo (Quarterbacks Coach), Keenan McCardell (Wide Receivers Coach), Ron Middleton (Tight Ends Coach), Chris O'Hara (Offensive Assistant) Eric Price (Offense-Research), Jason Rebrovich (Defensive Line Coach), Denard Robinson (offensive quality control), Terry Robiskie (Running Backs Coach), Cedric Scott (Assistant Strength and Conditioning Coach), Dwayne Stukes (Defensive Assistant), Tony Sparano Jr. (Assistant Offensive Line Coach), Tim Walton (Secondary Coach - Cornerbacks), George Warhop (Offensive Line Coach)

| | | | | | | TIT | ANS | | |
|-----|-----------------------|----------|------------|------------|----------|------|----------------------------|-------------------------|----------------|
| NO. | NAME | POS. | HT. | WT. | AGE | EXP. | COLLEGE | HOMETOWN | HOW ACQ. |
| 3 | Stephen Gostkowski | K | 6-1 | 215 | 36 | 15 | Memphis | Madison, Miss. | FA-'20 |
| 5 | Logan Woodside | QB | 6-1 | 213 | 25 | 1 | Toledo | Frankfort, Ky. | FA-'19 |
| 5 | Brett Kern | Р | 6-2 | 214 | 34 | 13 | Toledo | Grand Island, N.Y. | W (DEN)-'09 |
| 11 | A.J. Brown | WR | 6-1 | 226 | 23 | 2 | Mississippi | Starkville, Miss. | D2-'19 |
| 13 | Cameron Batson | WR | 5-8 | 175 | 24 | 3 | Texas Tech | Oklahoma City, Okla. | FA-'18 |
| 14 | Kalif Raymond | WR | 5-8 | 182 | 26 | 3 | Holy Cross | Lawrenceville, Ga. | FA-'18 |
| 15 | Nick Westbrook-Ikhine | WR | 6-2 | 211 | 23 | R | Indiana | Lake Mary, Fla. | FA-'20 |
| 17 | Ryan Tannehill | QB | 6-4 | 217 | 32 | 9 | Texas A&M | Big Spring, Texas | T (MIA)-'19 |
| 20 | Senorise Perry | RB | 6-0 | 210 | 29 | 6 | Louisville | Summerville, Ga. | FA-'20 |
| 21 | Malcolm Butler | СВ | 5-11 | 190 | 30 | 7 | West Alabama | Vicksburg, Miss. | UFA (N.E.)-'18 |
| 22 | Derrick Henry | RB | 6-3 | 247 | 26 | 5 | Alabama | Yulee, Fla. | D2c-'16 |
| 23 | Tye Smith | СВ | 6-0 | 195 | 27 | 5 | Towson | Raleigh, N.C. | FA-'17 |
| 24 | Kenny Vaccaro | S | 6-0 | 214 | 29 | 8 | Texas | Brownwood, Texas | FA-'18 |
| 25 | Adoree' Jackson | СВ | 5-10 | 186 | 25 | 4 | Southern California | East St. Louis, Ill. | D1b-'17 |
| 28 | Jeremy McNichols | RB | 5-9 | 205 | 24 | 1 | Boise State | Santa Margarita, Calif. | FA-'20 |
| 30 | Chris Milton | СВ | 5-11 | 190 | 28 | 5 | Georgia Tech | Folkston, Ga. | W (IND)-'19 |
| 31 | Kevin Byard | S | 5-11 | 212 | 27 | 5 | Middle Tennessee State | Lithonia, Ga. | D3-'16 |
| 32 | Darrynton Evans | RB | 5-10 | 203 | 22 | R | Appalachian State | Oak Hill, Fla. | D3-'20 |
| 33 | Desmond King II | СВ | 5-10 | 201 | 25 | 4 | lowa | Detroit, Mich. | T (LAC)-'20 |
| 37 | Amani Hooker | DB | 5-11 | 210 | 22 | 2 | lowa | Minneapolis, Minn. | D4-'19 |
| 39 | Breon Borders | СВ | 6-0 | 189 | 25 | 2 | Duke | Statesville, N.C. | FA-'20 |
| 41 | Khari Blasingame | FB/RB | 6-0 | 233 | 24 | 2 | Vanderbilt | New Market, Ala. | FA-'19 |
| 45 | D'Onta Foreman | RB | 6-1 | 236 | 24 | 3 | Texas | Texas City, Texas | FA-'20 |
| 46 | Joshua Kalu | DB | 6-0 | 203 | 25 | 2 | Nebraska | Houston, Texas | FA-'18 |
| 47 | Matt Overton | LS | 6-1 | 243 | 35 | 8 | Western Washington | Tracy, Calif. | FA-'20 |
| 49 | Nick Dzubnar | LB | 6-1 | 240 | 29 | 6 | Cal Poly - San Luis Obispo | Mission Viejo, Calif. | UFA (LAC)-'20 |
| 50 | Derick Roberson | OLB | 6-3 | 250 | 25 | 2 | Sam Houston State | San Antonio, Texas | FA-'19 |
| 51 | David Long Jr. | LB | 5-11 | 227 | 24 | 2 | West Virginia | Cincinnati, Ohio | D6-'19 |
| 53 | Will Compton | LB | 6-1 | 235 | 31 | 7 | Nebraska | Bonne Terre, Mo. | FA-'20 |
| 54 | Rashaan Evans | LB | 6-2 | 232 | 25 | 3 | Alabama | Auburn, Ala. | D1-'18 |
| 56 | Daren Bates | LB | 5-11 | 225 | 30 | 8 | Auburn | Olive Branch, Miss. | FA-'20 |
| 58 | | | | | | 3 | | | D2-'18 |
| 50 | Harold Landry III | OLB C | 6-2 6-3 | 252 308 | 24 31 | 9 | Boston College | Spring Lake, N.C. | |
| | Ben Jones | | | | | | Georgia | Brent, Ala. | UFA (HOU)-'16 |
| 52 | Aaron Brewer | G/C | 6-1 | 274 | 23 | R | Texas State | Dallas, Texas | FA-'20 |
| 54 | Nate Davis | OL - | 6-3 | 316 | 24 | 2 | Charlotte | Ashburn, Va. | D3-'19 |
| 71 | Dennis Kelly | T | 6-8 | 321 | 30 | 9 | Purdue | Chicago Heights, Ill. | T (PHI)-'16 |
| 72 | David Quessenberry | 0L | 6-5 | 305 | 30 | 2 | San Jose State | La Jolla, Calif. | FA-'18 |
| 75 | Jamil Douglas | G/C | 6-4 | 309 | 28 | 3 | Arizona State | Cypress, Calif. | FA-'18 |
| 76 | Rodger Saffold III | G – | 6-5 | 325 | 32 | 11 | Indiana | Bedford, Ohio | UFA (LAR)-'19 |
| 79 | Isaiah Wilson | T | 6-6 | 350 | 21 | R | Georgia | Brooklyn, N.Y. | D1-'20 |
| 31 | Jonnu Smith | TE | 6-3 | 248 | 25 | 4 | Florida International | Ocala, Fla. | D3b-'17 |
| 34 | Corey Davis | WR | 6-3 | 209 | 25 | 4 | Western Michigan | Wheaton, Ill. | D1a-'17 |
| 35 | MyCole Pruitt | TE | 6-2 | 245 | 28 | 5 | Southern Illinois | South Bend, Ind. | FA-'18 |
| 36 | Anthony Firkser | TE | 6-2 | 246 | 25 | 3 | Harvard | Manalapan, N.J. | FA-'18 |
| 37 | Geoff Swaim | TE | 6-4 | 260 | 27 | 6 | Texas | Chico, Calif. | FA-'20 |
| 90 | DaQuan Jones | DL | 6-4 | 322 | 28 | 7 | Penn State | Johnson City, N.Y. | D4a-'14 |

Head Coach: Mike Vrabel

Larrell Murchison

Matt Dickerson

Jack Crawford

Jeffery Simmons

Teair Tart

Assistants: Arthur Smith (Offensive Coordinator), Craig Aukerman (Special Teams), Brian Bell (Strength and Conditioning Assistant), Scott Booker (Safeties), Shane Bowen (Outside Linebackers), Keith Carter (Offensive Line), Ryan Crow (Assistant Special Teams), Tony Dews (Running Backs), Todd Downing (Tight Ends), Matt Edwards (Defensive Assistant), Mondray Gee (Strength and Conditioning Assistant), Jim Haslett (Inside Linebackers), Chandler Henley (Quality Control), Zak Kuhr (Defensive Quality Control), Anthony Midget (Secondary), Rob Moore (Wide Receivers), Pat O'Hara (Quarterbacks), Frank Piraino (Strength and Conditioning), Luke Steckel (Offensive Assistant), Mike Sullivan (Assistant Offensive Line), Terrell Williams (Defensive Line)

North Carolina State

Florida International

Mississippi State

UCLA

Penn State

Elizabethtown, N.C.

San Mateo, Calif.

Philadelphia, Pa.

Macon, Miss.

London, United Kingdom UFA (ATL)-'20

297

6-2 304 23

DT 6-4 305 23 2

DL 6-5 274 32

292 25

23

3

9

TENNESSEE

| | JITAN. |) |
|----|------------------------|------|
| 56 | Bates, Daren | LB |
| 13 | Batson, Cameron | WR |
| 41 | Blasingame, Khari FE | B/RB |
| 39 | Borders, Breon | СВ |
| 62 | Brewer, Aaron | G/C |
| 11 | Brown, A.J. | WR |
| 21 | Butler, Malcolm | СВ |
| 31 | Byard, Kevin | S |
| 53 | Compton, Will | LB |
| 94 | Crawford, Jack | DL |
| 84 | Davis, Corey | WR |
| 64 | Davis, Nate | 0L |
| 92 | Dickerson, Matt | DE |
| 75 | Douglas, Jamil | G/C |
| 49 | Dzubnar, Nick | LB |
| 32 | Evans, Darrynton | RB |
| 54 | Evans, Rashaan | LB |
| 86 | Firkser, Anthony | TE |
| 45 | Foreman, D'Onta | RB |
| 3 | Gostkowski, Stephen | K |
| 22 | Henry, Derrick | RB |
| 37 | Hooker, Amani | DB |
| 32 | Evans, Darrynton | RB |
| 25 | Jackson, Adoree' | СВ |
| 60 | Jones, Ben | С |
| 90 | Jones, DaQuan | DL |
| 46 | Kalu, Joshua | DB |
| 71 | Kelly, Dennis | Т |
| 6 | Kern, Brett | Р |
| 33 | King II, Desmond | СВ |
| 58 | Landry III, Harold | OLB |
| 51 | Long Jr., David | LB |
| 28 | McNichols, Jeremy | RB |
| 30 | Milton, Chris | СВ |
| 91 | Murchison, Larrell | DL |
| 47 | Overton, Matt | LS |
| 20 | Perry, Senorise | RB |
| 85 | Pruitt, MyCole | TE |
| 72 | Quessenberry, David | 0L |
| 14 | Raymond, Kalif | WR |
| 50 | Roberson, Derick | OLB |
| 76 | Saffold III, Rodger | G |
| 98 | Simmons, Jeffery | DT |
| 81 | Smith, Jonnu | TE |
| 23 | Smith, Tye | СВ |
| 87 | Swaim, Geoff | TE |
| 17 | Tannehill, Ryan | QB |
| 93 | Tart, Teair | DT |
| 24 | Vaccaro, Kenny | S |
| 15 | Westbrook-Ikhine, Nick | WR |
| 79 | Wilson, Isaiah | Т |
| 5 | Woodside, Logan | QB |
| | | |

D5-'20

FA-'18

FA-'20



LAST WEEK'S GAME CLIPS

HENRY RUNS WILD, TITANS HAND JAGS 12TH STRAIGHT LOSS, 31-10

BY MARK LONG ASSOCIATED PRESS DECEMBER 13, 2020

JACKSONVILLE, Fla. (AP) — Derrick Henry never asked to stay in the game. His Tennessee teammates made sure coach Mike Vrabel knew just how close the league's leading rusher was to another 200-yard day.

So Vrabel stuck with Henry, who delivered a 20-yard run in the fourth quarter that helped him make NFL history.

Henry ran for 215 yards and two touchdowns, his best performance in five trips to his hometown area, and the Titans dominated Jacksonville 31-10 on Sunday and handed the Jaguars a 12th consecutive loss.

It was Henry's fourth game with at least 200 yards and two scores on the ground, breaking an NFL record he previously held with Hall of Famers Jim Brown, Barry Sanders and LaDainian Tomlinson.

"I love my teammates," Henry said.
"Appreciate them guys every day
for what they do. The unselfishness
that they have for me, it's really a
blessing to have the teammates and
the team that I have. Coach Vrabel
is just trying to look out for me, just
so I didn't take any extra shots. My
body feels good, so it's about my
teammates."

Henry also topped the century mark for the ninth consecutive road game, leaving him one shy of the NFL mark set by Sanders over the 1996 and 1997 seasons.

Enjoying a big performance about 25 miles from his hometown of Yulee was something new for Henry. He hadn't reached triple digits rushing in any of his four previous games in Jacksonville. He managed just 13 yards as a rookie in 2016, followed by outings of 92, 57

and 44 yards in front of friends and family.

He didn't even need a full half to surpass all those outings Sunday against the Jaguars (1-12).

"I don't think we could get any more people up there," said Jacksonville coach Doug Marrone, who stacked the box early and often against Henry.

It didn't work. Henry had 170 yards on 17 carries in the first 30 minutes, including a 36-yard touchdown run. He added a 47-yard scamper early in the third as the AFC South-leading Titans (9-4) started to pull away.

Tennessee scored 17 points in less than four minutes spanning the second and third quarters. Following's Henry's first score, the Titans forced a punt and quickly moved into position for Stephen Gostkowski's 53-yard field goal on the final play of the half.

Tennessee got the ball to start the third and piled on, with Ryan Tannehill finding tight end Geoff Swaim for a 5-yard score. It was Tannehill's second TD pass of the day. His first came on a flea flicker that ended with A.J. Brown's one-handed catch in the end zone.

But Henry ended up stealing the spotlight. His 1-yard plunge in the third put the Titans over 30 points for the fifth consecutive week, helped them clinch their fifth consecutive winning season and move a step closer to securing a playoff berth.

"We realize what Derrick brings to the table each and every game," Tannehill said. "He plays hard. He plays physical. When I turn around and I can see a crease, a 4-foot wide crease in the D-line, I know that's going to be good for the Titans."

GLENNON BENCHED

The Jaguars benched quarterback Mike Glennon following his fourth turnover (plus a safety) in six quarters and turned to Gardner Minshew for the first time since Week 7. Minshew missed several weeks with a right thumb injury, but even after being deemed fully healthy, he remained on the bench behind Glennon.

Minshew immediately led Jacksonville to a touchdown, capping his first drive in nearly two months with a 5-yard throw to Keelan Cole. It was too little too late.

"It's something that I really missed," Minshew said. "I missed the camaraderie with the guys. I missed being out there. As much as you're always a part of the team, it's just something different when you really are out there with the guys. It's always special."

Marrone declined to name a starter moving forward.

ROOKIE RECOGNITION

Jaguars running back James Robinson became the first undrafted rookie in NFL history to top 1,000 yards in the first 14 weeks of a season. Robinson accomplished the feat with a 47-yard run early in the fourth quarter.

He also became the fourth undrafted rookie in NFL history to reach 1,000 yards rushing, joining Indianapolis' Dominic Rhodes (1,104 in 2001), Denver's Phillip Lindsay (1,037 in 2018) and Tampa Bay's LeGarrette Blount (1,007 in 2010).

KEY INJURIES

Titans: Linebacker Tuzar Skipper was ruled out with an elbow injury in the second half. Center Ben Jones hobbled off the field in the first half but later returned.

Jaguars: Safety Josh Jones left the field with a shoulder injury and was later ruled out.

UP NEXT

Titans: Host Detroit next Sunday.

Jaguars: Play at Baltimore next Sunday.

REXRODE: TITANS ARE CHASING DERRICK HENRY HISTORY, NOT JUST THE AFC SOUTH

BY JOE REXRODE THE ATHLETIC DECEMBER 13, 2020

Think of how many times the 2020 Tennessee Titans defense has ripped yards away from Derrick Henry by being bad.

He was finally getting rolling against the Steelers, up to 75 yards after a 1-yard touchdown to cut their lead to 27-24 with 10:15 left. The Steelers then took eight minutes off the clock and he never got another carry.

He could have named his number against the Bengals, but the Titans were so shredded by Joe Burrow in front of a practice-squad offensive line, Henry had to settle for 18 carries and 112 yards.

He was into a second-half rhythm in the first meeting with Indy, but then it all blew up on the Titans (special teams gets primary credit, then the defense). He had 60 yards on 15 carries against the Browns last week, in a game that saw his team trailing 38-7 at halftime.

So now that defense takes would-be Henry production off the board by being too good. Or by playing against a team so bad, he gets the last 10 minutes off on a day that realistically could have seen him break the single-game NFL rushing record.

This is how a blowout over a hated rival to stay in first place and a monster day for Henry can be frustrating for Titans fans. But they should still enjoy the 31-10 trouncing of the Jacksonville Jaguars to improve to 9-4 — the Titans' best 13-game record since their 13-3 season of 2008 — and the ridiculous run their fifth-year superstar running back is on.

"It's really cool to be a part of what he's doing," Titans right tackle Dennis Kelly said after the Titans stayed in first place, by tiebreaker, over Indianapolis with the Colts improving to 9-4 at Las Vegas.

Henry carried the ball 26 times for 215 yards and two touchdowns, giving him an NFL-record four career games with 200 yards and two touchdowns. Jim Brown, Barry Sanders and LaDainian Tomlinson all finished their careers with three. And yes, Henry could have carved up the Jags for another 82 yards to break Adrian Peterson's singlegame rushing record of 296, set in 2007. He could have been the first to 300.

He could be on the doorstep of 2,000 yards right now, with three games to go and one of the great single-season records in sports — Eric Dickerson's 2,105 rushing yards, set in 1984 for the Los Angeles Rams — well within grasp.

As it stands, don't completely rule that out yet. It's a long shot. Henry is now at 1,532 yards on the season, eight away from the career high he achieved in 2019, which was his first full season as the Titans' primary back. He's also 180 yards up on Minnesota's Dalvin Cook in the race to become the NFL's first back-to-back rushing leader since Tomlinson in 2006-07, by the way, and the fact that's a "by the way" should tell you something.

The guy is doing things special enough for everyone around the league to stop and take a look and for Titans fans to remember this season no matter how it ends up for the team. He's going to resist all this talk — the 2015 Heisman Trophy winner at Alabama has come off as genuinely team-oriented from the time he arrived as a second-round pick in 2016 — and he did again Sunday. But this is one of the NFL's top individual stories of the rest of the regular season.

"If we could go 4-0 these last (four) weeks I'd be most happy," Henry said after the first of four, with one win needed to advance the Titans past their streak of four straight 9-7 seasons. "Like I said earlier this

week, I don't care about stats. Last week I was really pissed off about the way I played (against Cleveland), thought I played poorly and I didn't do my job to help my team, so I'm still pissed off about last week. I just want to do my job to help my team and do anything I can to help us win. Stats really don't matter."

Good outlook for a player. Doesn't mean the rest of us have to look at it that way. And by the way, Henry's teammates lobbied with Mike Vrabel to let him come back on the field and hit the 200-yard mark Sunday, which he did by ripping off a 20-yard run early in the fourth. Then he was done.

"Love my teammates," Henry said.

"I gave him one opportunity, he took advantage of it," Vrabel said of Henry. "He is about the team and cares about the team."

Yes, this is not disputed. Vrabel is hyper-focused on team over individual, rarely indulges questions on individual performance, and was right to hand it over to Jeremy McNichols for most of the fourth quarter with a big lead and no need to risk injury to his best player. Now, it should have been Henry or Ryan Tannehill (19-for-24, 212 yards, two touchdowns) asked to make a play in the first half on a fourth-and-2 that saw McNichols stacked up.

But in the fourth quarter of a blowout? Rest the starters. Individual records or team success? Choose the team, always. Should Henry still enjoy being the best in the world at the thing he does best, and the rewards that come with it? Yes. And he's got a chance to make 2020 remembered in a good way.

Henry would have to rush for 574 yards in the last three games to break Dickerson's record, or an average of 191.3 yards per game. Ridiculous, right? Close to it. But the Titans are playing the Lions, Packers and Texans to finish the season. The Lions and Texans have two of the worst five rush defenses

in the NFL. The Packers were 14th entering Sunday's games, but if you watch them play, that's probably more about their offense creating distance between opponents than their own actual stoutness.

These games all have to matter for the Titans. That's more likely after the Colts trounced the Raiders. The Colts finish with the Texans, Steelers and Jaguars. Titans fans would probably prefer not having to win in Houston in the finale for their team to win the AFC South for the first time since 2008, but here's some upside to that scenario.

The Titans need to play from ahead in those games, but not too far ahead, and that's usually not a problem. For anyone who wants to view this defensive performance against Mike Glennon and the Jaguars as a turning point, it was Mike Glennon and the Jaguars. Gardner Minshew came on and gave the Titans some trouble, just to keep everyone humble. Malcolm Butler definitely deserves credit for his work on D.J. Chark, and for being a bright spot all season. But, again: Browns 38, Titans 7, halftime, one week earlier.

This game was about Derrick Henry. And this season is largely about him, too, after so many football whiz kids screamed that you don't pay running backs anymore without grasping how important this running back is to this team. He is dunking on modern NFL convention, over and over. And if he can average 156 yards a game in the last three games, a big but more reasonable number, he can become the eighth NFL running back — and second Titan, joining Chris Johnson in 2009 — to reach 2,000 in a season.

That would be huge in the league and huge in Nashville, where Henry has a tier all to himself right now when it comes to favorite athletes. The point of all of this is to win a Super Bowl, and no Titans fan would put any individual pursuit over that. But while we see if this Henry-betraying defense can get respectable and help the Titans

make a run, I must ask: Does anyone remember how the 1984 Los Angeles Rams did as a team?

JOHN GLENNON'S 10 TAKEAWAYS FROM TITANS' ROUT OF JAGUARS

BY JOHN GLENNON BROADWAY SPORTS MEDIA DECEMBER 13, 2020

Moments into the fourth quarter of Sunday's one-sided win over Jacksonville, the Titans took the field without running back Derrick Henry.

The big man had already steamrolled the Jaguars for 195 yards and two touchdowns on 25 carries at that point, leading the Titans to a 31-10 advantage. So with the game safely in hand, Titans coach Mike Vrabel made the prudent call, choosing to rest the NFL's most physically imposing talent. Why risk injury or exhaustion at that point, given how vital Henry is to the Titans' cause?

But that, apparently, is when Henry's teammates intervened, alerting Vrabel to the fact that Henry was just five yards shy of the fourth 200-yard game of his career.

"So I gave him one opportunity," Vrabel said. "And he took advantage of it."

Henry did just that, taking his final carry of the afternoon for 20 yards, then retiring to the bench for a well-deserved rest during much of the fourth quarter. In a season full of tremendous achievements, the run served as the latest example of Henry making the difficult look easy, using his unique blend of power and speed to dictate his will upon NFL defenses.

Henry's effort in the 31-10 win over Jacksonville left him with 1,532 rushing yards in 13 games, just eight yards short of the 1,540 he totaled last year – in 15 contests. That means Henry would have to average 156 yards over his final three games – about 10 more than he's averaged over the last four contests – to

become the eighth runner in NFL history to hit 2,000 yards.

It's often times more interesting to hear the opposition talk after the kind of performance Henry put together, in front of some family and friends near his hometown of Yulee, Florida.

"I don't think we can get any more people up there and have it covered like that," said Jaguars coach Doug Marrone, who packed eight or more defenders in the box on nearly half of Henry's carries per the NFL's Next Gen Stats. "So, again, it's not from a lack of effort, it's just sometimes those other guys win, too. They win on those plays and they cost us."

"I mean, he's the best running back in the league for a reason and obviously, we put everything on the table to try to stop him today and we weren't able to get that done."

We could go on for paragraph after paragraph about Henry's accomplishments this season, but here are a couple of stats that seem especially impressive:

Henry is the first player in NFL history with four career games with at least 200 rushing yards and two rushing touchdowns.

Henry is now one of just seven running backs in NFL history with more than 1,500 rushing yards and 14 or more touchdowns through 13 games. The others, per Pro Football Reference: Jim Brown, O.J. Simpson, Walter Payton, Eric Dickerson, Terrell Davis and Ricky Williams. That's some pretty good company.

Henry has recorded at least 100 rushing yards in nine consecutive road games, the second-longest streak in NFL history behind Barry Sanders' 10.

And the best news for the Titans, of course, is that Henry sounds rested and refreshed after toting the football 297 times in 13 games, thankful for getting a little breather in the fourth quarter – once his

teammates helped push him over 200 yards, of course.

"I love my teammates," Henry said. "I appreciate those guys every day for what they do. The unselfishness that they have for me – I'm truly blessed to have teammates and the team that I have."

"Coach Vrabel was just trying to look out for me (so I wouldn't) take extra shots. But my body feels good."

Number nine – The Titans' ninth win of the season clinched the team's fifth straight winning record, the longest for the franchise since it put together seven straight from 1987 to 1993.

But the victory also gives the Titans three more shots at improving upon the 9-7 mark the team has finished with for four consecutive seasons. Just one more win would give the Titans their first double-digit win season since 2008, when they went 13-3. That also happened to be the last year the Titans won the AFC South, and the last time they hosted a playoff contest.

"Yeah, it's great," Titans tackle Dennis Kelly said of a fifth straight winning season. "We've been consistent in winning but obviously the theme of this year is that we had a great end of the year last year, but it wasn't enough. So, it's just taking the next step and being able to build on it and put ourselves in the best position to play deep into the playoffs."

Everything clicking — There have been spells in the team's last four games where the offense has been sluggish, but the overall product has been outstanding.

The Titans' win over the Jaguars marked the fourth straight game in which the team's offense had produced more than 400 yards and scored at least 30 points, the first time that has happened in franchise history.

In those games, Henry has run for 586 yards and six touchdowns,

averaging 146.6 yards per contest. Meanwhile, Titans quarterback Ryan Tannehill has posted four straight quarterback ratings over 100.0, the second time he's recorded such a stretch for Tennessee. Tannehill has thrown for a combined eight touchdown passes in those four games.

"We've done some good things," Tannehill said. "I think we're heading in the right direction. We want to play clean and play our best football here late in December. I know we had some penalties today that really hurt us. We'll have to go back and look at those and see how we can fix that, but I feel like if we clean those things up then we would've scored a lot more points ... We need to keep progressing and playing our best football in December."

Peeking ahead to the playoffs — The Titans won't do any looking ahead at playoff possibilities, but we can.

Per fivethirtyeight.com, the Titans' win over the Jaguars gives them a 95 percent chance of reaching the postseason, and a 61 percent chance of winning the AFC South. If Tennessee beats Detroit next week, those numbers rise to 99 percent and 68 percent, respectively.

The New York Times playoff simulator follows a similar path, noting the Titans improved their playoff chances from 87 percent to 95 percent by beating Jacksonville. The Times gives the Titans a 99 percent chance of the postseason if they beat Detroit next week, with an 82 percent chance of winning the division.

Who are the Titans most likely to face? According to ESPN's playoff machine, with Buffalo's victory over Pittsburgh, the Titans are most likely to earn the AFC's fourth seed and open against the fifth-seeded Browns.

A grain of salt — The grain of salt the Titans had to take following their one-sided win was that it came against Jacksonville, which lost its 12th straight game.

Jacksonville hasn't won since beating Indianapolis on opening day, a result that ultimately may pay big dividends for the Titans in the AFC South title chase.

Still, Jacksonville isn't quite the patsy the team's record would indicate. The Jaguars had lost four of their previous five games by a grand total of 11 points – a stretch that included an overtime loss to Minnesota. Jacksonville had only been whipped once in those games, 27-3 by the Steelers.

And Vrabel wasn't about to push aside a three-touchdown win in Jacksonville, especially considering six of the team's previous eight wins had been by seven points or less.

"Every time we come to work there is something to be learned from practice or game," Vrabel said. "Whether you win or lose, there is a lot to be learned from about where you execute the keys and do a good job. There are certain things in situations that we do and taking advantage of things they did, mistakes that we can clean up or fix. We will do that after a win and a loss."

Another 100-yarder — With wide receiver A.J. Brown topping 100 yards receiving on Sunday, the Titans have now totaled nine games of 100 yards receiving or more this season – four by Corey Davis, three by Brown, one by Kalif Raymond and one by Anthony Firkser.

That's the most 100-yard receiving games for the franchise since 1987, when the Houston Oilers had 10.

Brown's first-quarter touchdown was a thing of beauty, as he reached up for a one-handed, 36-yard grab in the end zone despite tight coverage. It was his ninth receiving touchdown of the season, one more than he had as a rookie last season.

"I didn't really see anything until I got to the sideline, that I caught the ball with one hand," Brown said.

"We dream of catches like that, but we don't try to do that. Well, at least I don't. But he was holding my left hand and I just tried to make a play on the ball."

Oddly enough, Brown dropped an easy pass on the Titans' next series, failing to pick up a first down on third-and-two. It was the seventh drop in his last five games, per Pro Football Focus. But it wouldn't overshadow his overall afternoon, as he caught seven passes on nine targets for 112 yards, averaging 16 yards per reception.

"I go back and watch my drops," Brown said. "I'm ready to run after the catch so that's what happens with most of my drops. Like the one today, I knew the guy was coming out, I knew the guy was breaking on me and I was just trying to catch the ball and then make sure I get the first down, but I have to do the little things. I have to make sure I secure the ball with my eyes first and then I can do everything else after."

Smooth operators — The Titans had frustrated themselves for much of the first half offensively, despite scoring on the team's first drive for the fourth time in five weeks.

The next three drives after the opening TD ended in a punt, a failed fourth down in the red zone, and a lost fumble by Davis. But all that sputtering came to an end when the Titans took over with 3:27 left in the opening half. The Titans marched 75 yards on five plays (all Henry carries) in 2:43 for one touchdown, then — following a 35-second possession by the Jags — Tennessee moved 28 yards in just nine seconds for a field goal that put the visitors up 17-3 at halftime.

When the Titans took the opening kickoff of the second half and drove 75 yards for a touchdown in just 2:36, it meant Tennessee had scored 17 points in 5:28 – all but putting the game away with a 24-3 advantage.

In those three consecutive scoring drives, Henry carried eight times for 123 yards and a touchdown, while Tannehill went five-for-five for 55 yards and a touchdown to Geoff Swaim.

"We were moving the ball, (but) we just weren't playing clean enough in order to finish drives in the end zone," Tannehill said. "(But) we were able to execute there at the end of the half, had a huge stop there by the defense backing them up, and then two plays getting in field goal and then Stephen range (Gostkowski) obviously with the kick. That was a huge play for us in order to come into half getting that last few points."

Butler the blanket — The Titans were even more short-handed than usual in the secondary on Sunday, with starting corner Breon Borders out with a hip injury – replaced by Tye Smith.

Whether that situation factored into Vrabel's decision or not, he chose to have cornerback Malcolm Butler shadow the Jags' top receiver – D.J. Chark – all over the field. Butler didn't necessarily cover Chark on each and every play, but he was on him for the vast majority of the contest. And Butler played one of the best games of his career helping hold Chark to two catches on nine targets (for just 16 yards), knocking away two pass attempts and posting his third interception of the season. The Titans scored a touchdown following that thirdquarter pick by Butler, putting Tennessee up 31-3.

Butler sounded as if he was carrying a bit of a grudge against Chark, who – in three previous games against the Titans – had caught 13-of-16 targets for 198 yards and a touchdown.

"That's what I do — I like the challenge," Butler said of tracking Chark. "I like to take on the best of the best, but whatever coach tells me to do, that's what I'm going to do. I owe Chark from the past. Great player, great young player, but whatever coach tells me to do, that's what I'm going to do."

Two defensive keys — The Titans came into Sunday's game ranked

last in the NFL in defensive thirddown percentage (53.6%) and second-to-last in red-zone defense, allowing opponents to score touchdowns on over 72 percent of their trips inside Tennessee's 20yard line.

Jacksonville's offense is certainly nothing special outside of rookie running back James Robinson, but still, the Titans made strides in both of those defensive categories in Sunday's win.

The Titans held the Jaguars to just five-of-14 on third-down conversions (36 percent) and kept Jacksonville out of the end zone on two of their three trips into the red zone. Tennessee turned the Jaguars away twice on downs in the red zone in the fourth quarter, forcing Gardner Minshew incompletions on consecutive drives.

Fast break falls short — Give the Titans credit for an especially aggressive mindset in the first half of Sunday's win.

Facing fourth-and-two at their own 30 with five minutes left in the first quarter, the Titans ran a fake punt, with Amani Hooker taking a short snap and gaining four yards for a first down. Unfortunately for the Titans, the drive stalled at midfield.

One series later, the Titans went for it on fourth down once again, this time needing two yards at the Jaguars' nine-yard line. They hurried to the line following a 10-yard completion and – trying to catch Jacksonville unprepared – quickly ran Jeremy McNichols off left tackle. But the play went nowhere, resulting in a loss of two yards, a missed opportunity at points and a one-score lead at 7-0.

"We went for it in the red zone and I thought we could catch them," Vrabel said. "To their credit, they made a really nice play and that falls on me and the ability not to get it."

DERRICK HENRY BOUNCES BACK WITH 215 YARDS TO KEEP TITANS ON COURSE FOR PLAYOFFS

BY TURRON DAVENPORT ESPN DECEMBER 13, 2020

NASHVILLE, Tenn. -- Derrick Henry continued his dominance against his hometown Jacksonville Jaguars and carried the Tennessee Titans to a 31-10 win on Sunday. The Jaguars simply couldn't stop Henry, who rushed for 215 yards and two touchdowns.

The Titans needed a convincing win to get back on track after losing to the Cleveland Browns last week. The win pushes the Titans to 9-4 and gives them their fourth win over an AFC South opponent. Tennessee holds the No. 4 seed in the AFC playoff standings.

Derrick Henry now has four career games with at least 200 rushing yards and two rushing TDs, the most in NFL history. Julio Aguilar/Getty Images

This game was the fourth time in his career Henry has posted at least 200 rushing yards and two touchdowns, which is the most in NFL history. Two of Henry's four 200-yard rushing games have now come against the Jaguars. Henry turned in his ninth consecutive 100-yard rushing game on the road, the second-longest streak in NFL history behind Hall of Famer Barry Sanders' 10-game run between 1996 and 1997.

Henry broke the game open in the second quarter when he got to the outside and outran the Jaguars defense for a 36-yard touchdown run. His 47-yard scamper in the third quarter set up a 5-yard touchdown pass from Ryan Tannehill to Geoff Swaim to make the score 24-3. Four minutes later, Henry punched it in from the 1-yard line for the Titans final score.

The big day is a bounce-back performance for Henry after only averaging 3.4 yards per carry in his Week 2 matchup against the Jaguars when he finished with 84 rushing yards. Over the past two seasons, Henry has experienced pretty significant rebound games in the second game against Jacksonville after being corralled in the first matchup.

In 2019, Henry had 17 rushes for 44 yards and a touchdown in his first game against the Jaguars but picked up 159 yards and two touchdowns on 19 rushes in the second meeting. Henry scored four touchdowns on the ground and picked up a careerhigh 238 rushing yards including an NFL-record 99-yard touchdown run in the second meeting against his hometown team in 2018 after he only rushed for 57 yards in their first game.

Eye-popping NextGen Stat: Henry hit 21.4 miles per hour on his 47-yard run in the third quarter. That is Henry's second-fastest run this season. His top speed was 21.6 mph which came on a 94-yard touchdown run against the Houston Texans in Week 6.

Pivotal play: The Titans opened the scoring with a 37-yard TD connection from Tannehill to A.J. Brown, who finished with seven catches for 112 yards, on a fleaflicker. Tannehill placed the ball perfectly for Brown to snap out of the air with one hand while Jaguars CB Sidney Jones was in coverage. The TD came on the Titans' opening drive a few plays after the defense blocked a 53-yard field goal attempt. Tennessee needed a fast start after their disgraceful start last week against the Browns.

TITANS BOUNCE BACK WITH COMPLETE PERFORMANCE

GROUND GAME, TRICK PLAYS, SOLID D HELP TEAM MOVE ON FROM CLEVELAND LOSS

BY LOGAN BUTTS NASHVILLE POST DECEMBER 14, 2020

It's no secret Derrick Henry loves playing the Jacksonville Jaguars. The NFL's leading rusher and the Tennessee Titans bounced back in a big way on Sunday, with Henry running for 215 yards and two touchdowns on 26 carries in a 31-10 blowout over the division rivals.

Henry now has four 200-yard, twotouchdown rushing performances since 2018, equaling the combined total for the rest of the NFL in that period.

After last week's worrisome loss to the Cleveland Browns, in which Henry produced his second-lowest rushing output of the season, Sunday was a course-correcting effort for the running back and the team as a whole.

"If we could go 4-0 these last couple of weeks, I'd be most happy," Henry said. "Last week, I was really pissed off about the way I played, thought I played poorly and I didn't do my job to help my team, so I'm still pissed off about last week. [...] Stats really don't matter. You do what you need to do to help your team win. Then everything else takes care of itself."

Henry wasn't the only Titan making plays Sunday. Offensive Coordinator Arthur Smith reached deep into his bag of tricks with a first-quarter flea flicker that ended with a sensational one-handed touchdown grab from A.J. Brown. Tight end Geoff Swain scored his first touchdown as a Titan. Safety Amani Hooker picked up a first down on a gutsy fake punt deep in Tennessee territory. Even backup quarterback Logan Woodside ran

for 18 yards on a bootleg in garbage time.

"That's how we want to play the game," head coach Mike Vrabel said. "When you ask the players to come out and be ready to go, to play fast and aggressive, finish fast, finish strong, it kind of has to reflect that. We are trying not to be reckless. We got a favorable look on the punt team. Flea-flicker, two guys made a play. A.J. made a play with plenty of protection because they were in man coverage."

Ryan Tannehill was also clinically efficient, finishing 19-24 with 212 yards and two touchdowns.

On defense, the Titans had one of their best games of the season. Jacksonville's 10 points were the fewest a Tennessee opponent has scored in 2020. Malcolm Butler made a highlight interception early in the third quarter and the Jaguars gained just 91 yards on the ground. The pass rush is still lacking but the pass coverage was a huge improvement from a week ago.

And on special teams, Stephen Gostkowski made his only field goal attempt and all four extra points. In a season rife with kicking disasters, a perfect afternoon is rare.

Top to bottom, every section of Tennessee's roster stepped up on Sunday versus the week before. But that's how it should be against a nearly winless Jacksonville squad. If the Titans — who are now 9-4 — are going to avoid finishing 9-7 for the fifth consecutive season, they will have to continue firing on all cylinders rather than relying so heavily on the offense.

"It just says we have nine wins, and we have a long way to go," Vrabel said. "We're going to have to go back to work and try to get our 10th win and keep moving from there." THEY DID WHAT WAS NEEDED, BUT TITANS CAN'T MEASURE ANYTHING BASED ON WOEFUL JAGUARS

BY PAUL KUHARSKY PAULKUHARSKY.COM DECEMBER 13, 2020

JACKSONVILLE, Fla. – The Jaguars have been playing some feisty football, threatening to hurt the Vikings, Browns, Texans and Packers.

The Titans weren't having any of that at TIAA Bank Field, where they coasted to a 31-10 win over the Jacksonville, completing a season sweep of their AFC South brethren.

The result ensures the Titans match their win total from each of the last four seasons, with three remaining games to grow it.

"Overall, it was a good day," Corey Davis said.

"We talked about it all week, just having a sense of urgency all day," Kevin Byard said.

Still, beating the 2020 Jaguars on Dec. 13 served as no sort of measuring stick.

The Jaguars lost their 12th in a row and fell to 1-12.

Jacksonville is a bad team with some talent and resolve. Little of that showed up in this one. The team fired its general manager on Nov. 29 and should do the same with coach Doug Marrone as soon as the season concludes.

For who the Titans are and want to be, this is an opponent that should amount to lint on the shoulder of a jacket to be brushed aside. And for the most part, it was.

The Jags didn't even give Tennessee the twists Mike Vrabel was expecting.

"I think we were ready," Vrabel said. "I thought we'd get some more

funky formations out of special teams, maybe some reverses or some things like that that we didn't get, but I thought we were ready for them."

Yes, the defense limited Mike Glennon to 13 completions on 23 attempts for 85 yards and a pick before the Jaguars pulled him. Yes, he's also Mike Glennon.

"I think we had him pretty flustered, especially on third down," Byard said

Everyone who was in uniform played, including backup quarterback Logan Woodside, who took over for the final drive with 5:03 remaining in the game.

Dennis Kelly used to be the kind of guy who got that last series or two and appreciated the chance to play. Now he's the starter who yielded to the relatively new Titans Marshall Newhouse.

"That's always kind of a cool feeling knowing you're in position it should be a win, all the guys get to play," Kelly said. "Obviously I was in kind of that waiting position before in my career. I always appreciated getting a chance to go in, even if it's late in the game. It's a cool thing to be on the other side of it now too."

We learned that Derrick Henry can top 200 against Jacksonville's defense with a long of only 47, that A.J. Brown doesn't need a defender to bite on a flea-flicker to turn it into a touchdown, that an often shaky defense can have a fine day against Glennon and that 15,896 fans were plenty ready to see Gardner Minshew again — a request answered to rousing applause with 8:48 remaining in the third.

"They did a good job of mixing up their looks," said Minshew, who managed 18-of-31 for 178 yards and a TD. "They are very well-coached, super disciplined in what they do. Man, I've played several different corners that they've thrown out there and they've gotten them all to play very well at a high level. So, I

think that's a testament to a good coaching staff."

Byard's been struggling but put in a better effort and led the way with 11 tackles. While the quarterbacks were not comfortable, Tennessee still failed to finish on the pass rush end, with no sacks and one hit, by DaQuan Jones.

The Titans scored a 37-yard TD on that flea-flicker and got a 4-yard run out of up-back Amani Hooker on a fake punt when they needed 2.

Mike Vrabel put on a clinic in clock management at the end of the first half, when the Titans got a 36-yard touchdown run from Henry, forced a three-and-out by the Jaguars and moved 28 yards in three plays to a 53-yard Stephen Gostkowski field goal all in the 44 seconds before intermission.

Then they took the kickoff to open the third quarter and drove 75 yards in five plays for a 5-yard Geoff Swaim scoring catch against a team that regarded him as not particularly useful 2019.

Three possessions, 17 points, 4:26 to make it 24-3 and effectively end it.

"We kind of put it away right there," Ben Jones said.

Ryan Tannehill said the goal is to get as many wins as fast as the Titans can, and they are at nine with chances against Detroit, at Green Bay and at Houston. An 11-5 seems likely, but the AFC South crown matters about as much.

"Last week was a hit in the face," Derrick Henry said, peering back at the 41-35 home loss to Cleveland that was way out of hand before the Titans tightened it up late.

This was a nice bounce back and as I always say, the schedule didn't offer the Titans an alternative to doing what they could against the Jaguars. It's a similar story with the Lions Sunday at Nissan Stadium.

But getting things straight against lesser foes, and they hope at Lambeau Field against the strong Packers in two weeks, is about being ready for the team they will see the opening week of the playoffs and hopefully the one after that and so on.

"You're going to have ups and downs, but for the most part, we've got to find out who we are and stay rising, instead of going up and down like the stock market," said Malcolm Butler, who picked off Glennon. "We've got to set the tone on that and we should be good to go, but you can't predict the future."

BROWN SEIZES THE MOMENT WITH ONE-HANDED GRAB

EARLY TOUCHDOWN
SENDS THE SECONDYEAR TITANS RECEIVER
TO A BIG DAY IN A
VICTORY OVER
JACKSONVILLE.

BY MICHAEL HOGAN SPORTS ILLUSTRATED DECEMBER 13, 2020

It was an all-or-nothing call, and the Tennessee Titans got all they could out of it on their opening possession against the Jacksonville Jaguars on Sunday.

It was a flea-flicker. Running back Derrick Henry took a handoff, ran a few yards forward, turned, and pitched it back to quarterback Ryan Tannehill, who uncorked a 37-yard spiral to A.J. Brown.

With a few steps on his defender, the second-year wide receiver just needed to catch it. And he did. With one hand.

Some would say Brown "Mossed" the defender. The ridiculous catch will be a popular highlight on national networks, and it may even get a few catch-of-the-year votes. It also marked the beginning of a big day for the 6-foot, 227-pound receiver.

"We dream of catches like that," he said. "We don't try to do that, at least I don't, but he was holding my left hand and I just tried to make a play on the ball.

"... It definitely gave me the momentum and the confidence after the catch. I just try to make the most of every opportunity I get. That's what I think about."

In the Titans' 31-10 victory over the Jaguars (1-12), Brown hauled in seven passes (nine targets) for 112 yards and the touchdown. The big play early was his ninth touchdown reception of the season, one more than he had as a rookie.

Brown leads the Titans in touchdown catches as well as receiving yards (837). His 51 receptions are second on the team to Corey Davis' 56.

His performance against the Jaguars came on the heels of a frustrating day in a 41-35 loss to the Cleveland Browns a week earlier. In that one, he caught seven passes for 84 yards but dropped a handful of passes and fumbled twice, losing one.

Drops have been a concern for Brown all season, particularly of late. He said he has changed nothing in his practice and workout routine to put an end to them but did alter his mentality. It was simple. He stopped caring about what his critics think.

And that mindset appears to have paid early dividends Brown, who dropped just one on Sunday.

"I believe in my routine," he said. "Stuff happens. You're not going to catch every ball. I am trying to catch every ball. ... So, each and every opportunity, I am trying to make the most of it.

"I have been in my own head a lot. I just stopped caring what people think."

Brown now has at least one touchdown reception in eight of his 11 games this season, including in three of his last four games. That total would almost surely be higher if he hadn't missed two games earlier in the year with a knee injury.

Brown is currently tied for fifth in receiving touchdowns with Kansas City Chiefs tight end Travis Kelce and Seattle Seahawks wide receiver D.K. Metcalf, one of Brown's collegiate teammates at Ole Miss. Additionally, he needs one to join 2004 Drew Bennett as the only players in the team's Titans era (1999 present) with at least 10 in a season.

Brown, who had 1,051 receiving yards in his first NFL season, is on track to top 1,000 again. He has

registered at least 80 receiving yards in six games this season, including three 100-yard showings. The Titans have a 4-2 record in those games.

But none of the stats matter to him. With the Titans inching closer to their first AFC South Division title since 2008, anything he can do to help the team win is the only thing on his mind.

"We are trying to get wins, we are trying to go to the playoffs," he said. "I am just trying to answer the call when my number gets called. Make plays."

Just as he did on Sunday, and so many other times this season.

TITANS 31, JAGUARS 10: WHAT WE LEARNED

MALCOLM BUTLER AND RYAN TANNEHILL HAD MEANINGFUL PERFORMANCES; A MISSED KICK HELPED SHIFT MOMENTUM.

BY DAVID BOCLAIR SPORTS ILLUSTRATED DECEMBER 13, 2020

There was no tough lesson of what can happen on "any given Sunday."

The Tennessee Titans' 31-10 victory over the Jacksonville Jaguars at TIAA Bank Field on Sunday was largely what you'd expect from a matchup between one team in pursuit of a division title and another that had just one win through the first three-quarters of the season.

Tennessee's star power was evident in the performances of running back Derrick Henry (215 rushing yards, two TDs), wide receiver A.J. Brown (seven receptions, 112 yards, one TD) and others. At 9-4, the Titans maintain control of the AFC South and are assured of a winning record for the fifth consecutive season.

That's not to say the afternoon was not enlightening. Here is some of what we learned about the Titans from this performance:

• Ryan Tannehill never has been better: The Titans quarterback set a career-high four touchdown passes in a season with his second of the day, a 5-yard throw to tight end Geoff Swaim on the opening drive of the second half.

That gave Tannehill 28 for the season. His previous best was 27 back in 2014, his third season with Miami. That year he attempted 590 passes (also a career-high) and threw 12 interceptions. Tannehill has thrown just 403 passes this season and of those just five have ended up in the hands of the opposition.

His touchdown percentage (6.9) and interception percentage (1.2) are both on pace for the best – or close to the best – of his career.

"I just try to go out and play the best football I can each and every week," Tannehill said. "The guys around me are playing really good. [I] have a lot of fun being able to go throw the football with these guys and watch them work, so I'm going to continue just trying to do that."

• Tight ends equal touchdowns: Speaking of Swaim's touchdown reception, he became the fourth at that position to get to the end zone for the Titans this season. Jonnu Smith has seven touchdown receptions (plus one on a running play). MyCole Pruitt has two (plus one on a fumble recovery). Swaim and Anthony Firkser have one each.

That position has now accounted for 11 of Tennessee 28 receiving touchdowns (39.3 percent) and 13 of their 49 total touchdowns (26.5 percent).

Before this season, Swaim played 43 games for Dallas (37) and Jacksonville (six) and had just one touchdown reception. That was Sept. 30, 2018 with the Cowboys against Detroit. In eight games for the Titans, he has nine receptions for 83 yards – and the touchdown.

- "I have a lot of confidence in Swaim," Tannehill said. "... He has a great feel for things on getting himself open, nuances within the route to get himself open. I have a ton of confidence in Geoff and obviously it showed off (Sunday)."
- Misses matter: Tennessee caught a bit of a break when Jaguars kicker Aldrick Rosas slipped on a 53-yard field goal attempt to cap the opening possession of the contest. As a result, the kick was low and within the reach of nose tackle DaQuan Jones, who blocked it.

"The field was slippery, it was soft," coach Mike Vrabel said. "We probably got some push and he slipped and kick it low and we got a hand on it. Anytime you can force

them to kick field goals and they miss them, or we block them, those are good things for us."

It was the fourth time this season that an opponent has missed a kick against the Titans. There have been two PATs (Jacksonville in Week 2 and Houston) and two missed field goals (Minnesota and this one).

Tennessee has won all four of those games. Three times, it answered the miss with points of its own on the ensuing possession. In this case, the offense went 57 yards in three plays, capped by A.J. Brown's 37-yard touchdown reception on a fleaflicker following the block.

Minnesota's missed field goal led to a Titans' touchdown. Jacksonville's missed PAT in the season's first meeting led to a touchdown. Houston's missed PAT preceded a field goal attempt that kicker Stephen Gostkowski missed to the right.

• Malcolm Butler at his best is pretty darn good: Butler has been the Titans' best pass defender all season, which is not to say there weren't times that he could have been better.

The seventh-year veteran said he came into this contest with the feeling that he owed Jacksonville's DJ Chark something. In four career games against Tennessee, Chark had caught 81.3 percent of the passes that were thrown his way, his best catch percentage against any opponent.

Butler matched up with Chark on almost every snap Sunday. Jacksonville's quarterbacks (Gardner Minshew replaced Mike Glennon in the second half) threw his way nine times. Two resulted in completions for 16 yards. One, on the Jaguars' second play of the second half, resulted in an interception, Butler's third of the season (he is tied for the team lead). An earlier one almost ended up the same way.

"I like the challenge," Butler said. "I like to take on the best of the best,

but whatever coach tells me to do, that's what I'm going to do. I owe Chark from the past. Great player. Great young player.

- "... I locked in a lot this week, wrote down a lot of notes, kept reminding myself what I need to go out here and do, what the team needs to do and be a leader and lead by action."
- The offense has found its groove: Since their Thursday night loss to the Indianapolis Colts a month ago, the Titans have scored 30 points or more, topped 400 yards of total offense and averaged better than six yards per play in four straight games.

They did not win all four, but it is a streak unlike any other that unit has had this season -- or any season. It is a franchise record.

In this case, Tennessee had more than 200 yards rushing (249), more than 200 yards passing (205) and scored all 31 of their points before the end of the third quarter. The offense averaged 7.0 yards per play, the highest during the current streak and the third best of the season.

"We're just trying to put it together," Brown said. "... It's a tough league week to week. You have to show up every week. [We're] definitely going to try to use this as momentum going into the next week."

TITANS PUT JAGUARS AWAY WITH POINTS JUST BEFORE, AFTER HALFTIME

TENNESSEE TURNED A SURPRISINGLY CLOSE GAME INTO A BLOWOUT IN A SPAN OF 3:20 OF GAME TIME.

BY IAN KAYANJA SPORTS ILLUSTRATED DECEMBER 13, 2020

In a game many expected to be a blowout, it took until just before halftime for the Tennessee Titans to blow the doors open against Jacksonville Jaguars on Sunday.

Late into the second quarter, Jacksonville trailed the AFC-South-leading Titans 7-3. Yet, in the final minute of the first half Tennessee hung 10 points on Jacksonville's defense. On the first possession of the second half, the offense scored a touchdown.

With that, the Titans had a three-touchdown advantage and never looked back as they cruised to a 31-10 victory at TIAA Bank Stadium.

"We had been moving the ball, but we weren't finishing initially," quarterback Ryan Tannehill said. "We needed the scores. We needed to finish the drives. And we were able to do that. ... We just put full drives together, and we were able to score."

Derrick Henry started the surge. With less than three minutes left in the half, the NFL's leading rusher got loose for 22 yards and got the ball across midfield. Two plays later, Henry broke a 36-yard touchdown run that made it 14-3 lead with 44 seconds to go before halftime.

"I just had to go out there and move north and south to try and move the pile forward," Henry said after the game. "I just tried to get yards to move down the field." Tennessee's defense held and got the ball back to the offense at its own 37 with nine seconds on the clock. Two quick passes for 28-yards later, kicker Stephen Gostkowski nailed a 53-yard field goal as time expired and gave the Titans their biggest lead up to that point, 17-3.

"We just stuck with it, and kept going," Tannehill said. "There at the end of the half, there was a huge stop by the defense. Then we backed them up with two plays getting into field goal range, and then Stephen with the kick. That was a huge play for us, in order to come into half getting those next few points."

To open the second half, the Titans drove 75 yards, and tight end Geoff Swaim caught a 5-yard touchdown grab. The score was set up by Henry, who had a 47-yard run that ended when he was tackled at the Jaguars' 5.

Following a Malcolm Butler interception, Tennessee scored again on its next possession.

Henry's 1-yard touchdown run made it 31-3 just over six minutes into the half. The Pro Bowl running back finished with 215 rushing yards and two touchdowns on 25 rushing attempts against a reeling Jacksonville defense. Seventy-five of his yards came on the drive that got the Titans going.

"I am just happy to play great team football," Henry said. "I am excited to go do my job. We just wanted to play well as an offense and put some drives together that got into the endzone. And I feel like all of us were able to do that."

They also got some help from an intentional grounding penalty with 26 seconds to go before halftime, which cost the Jaguars 10 yards and caused the clock to stop.

There also was Jacksonville's decision to receive the opening kickoff after it won the coin toss, which ensured Tennessee got the ball coming out of halftime. Of course, the Jaguars had no way to

know what the Titans would do going into the break.

"We felt like we were right where we needed to be with (nine) seconds in a down, down, timeout situation," coach Mike Vrabel said. "Then ... (Gostkowski) being able to execute it, then come out in the second half and score. Those are tough to overcome.

"All those things add up in helping you win football games, coming out in the second half and doubling them up in the manner which we did."

DERRICK HENRY GETS TITANS BACK ON TRACK WITH RECORD-SETTING PERFORMANCE VS. JAGUARS

BY MIKE ORGAN THE TENNESSEAN DECEMBER 13, 2020

Derrick Henry is running toward another NFL rushing title and carrying the Titans' hopes for a playoff run with him.

Henry, who surpassed 5,000 career rushing yards earlier this season, punished Jacksonville's defense Sunday on his way to rushing for 215 yards and two touchdowns.

He became the first player in NFL history to rush for 200 yards and two-plus touchdowns in four games in his career and helped the Titans bounce back from last week's loss to Cleveland with a 31-10 victory.

"The record is what it is; but I feel like I always play hard," said Henry, who is from nearby Yulee, Florida. "I had a good game, but those guys (Jacksonville) always play to the whistle. It's always fun getting to come back home and play in front of my family."

The victory secured a fifth consecutive winning season for the Titans (9-4) and left them in first place in the AFC South.

"Every Sunday that I am able to put a jersey on I am very appreciative to be able to live my dream and have the teammates I have," said Henry, who crossed the 1,500-yard rushing threshold for the second consecutive year with 1,532 yards this season. "I never take this for granted. It's a lot of hard work; the season is a grind, and we've just got to keep it going."

The Titans end the regular season with their final home game Sunday against Detroit and then travel to Green Bay and Houston.

Henry's dominance on the sloppy surface at Jacksonville's TIAA Bank Field helped quarterback Ryan Tannehill get the passing game back in gear as the Titans pretty much put the game out of reach midway through the third quarter against the Jaguars (1-12).

For the fourth consecutive week, the Titans had at least 400 total yards and 30 points for the first time in franchise history.

"I appreciate (Henry's) attitude. I appreciate his leadership and his willingness to do what's best for the team," Titans coach Mike Vrabel said. "He puts himself in a position each and every week to be ready to carry that load, and I couldn't be happier for anyone else's success."

Tennessee went up 31-3 on Henry's second touchdown run with 8:48 left in the third quarter.

While Jacksonville fans might have still had some interest in a comeback effort led by Gardner Minshew, who relieved Mike Glennon at quarterback after Henry's second score, all that was left for Titans fans was to keep track of how many yards Henry would gain.

Henry was closing in on 200 rushing yards at that point with 180 yards on 20 carries. Shortly after that, Henry was seen having a conversation with Vrabel on the sideline. Then, even with the game in hand, Henry returned to action and continued to carry the ball.

It appeared Henry might have asked to re-enter the game so that he could get 200 yards. Vrabel and Henry, however, both said that was not the case.

"It was just a conversation – nothing more, nothing less," Henry said. "I didn't say anything about coming back into the game."

Vrabel said it was actually a few other individuals who made him aware of how close Henry was and that's why he put him back in.

"When those others brought it to my attention that he was close to 200 yards I gave him one opportunity

and he took advantage of it," Vrabel

With his two touchdowns, Henry surpassed Chris Johnson (50 touchdowns, 2008-13) and moved to third on the Titans' all-time rushing touchdowns list. He is behind Earl Campbell (73 touchdowns, 1978-84) and Eddie George (64 touchdowns, 1996-2003).

TITANS 31, JAGUARS 10: FIVE OBSERVATIONS AS DERRICK HENRY RUNS FOR 215 YARDS, 2 TDS

BY DRAKE HILLS THE TENNESSEAN DECEMBER 13, 2020

The Jaguars expected the Titans to hand off to Derrick Henry religiously on Sunday at Jacksonville. Instead, the Jaguars got a flea flicker.

On the third play of the Titans' first drive, and after Henry got his first carry for two yards, Henry tossed the ball back to quarterback Ryan Tannehill, who threw a 37-yard pass to A.J. Brown for a one-handed touchdown catch.

Henry got his share of the ball, too. And when he did, he racked up yards in bunches to help the Titans beat the Jaguars 31-10 at TIAA Bank Field.

The NFL's leading rusher had 215 yards and two touchdowns on 26 carries against the Jaguars (1-2), helping the Titans (9-4) maintain their lead in the AFC South.

Here are five things we learned from the Titans win on Sunday:

Derrick Henry racks up yards in chunks

Henry, who now has an NFL-best 1,532 yards, scored his first rushing touchdown in the third quarter and in the process passed Chris Johnson for the third-most touchdowns in franchise history (50).

Henry modestly ran for 15 yards on four carries in the first quarter. He boosted his total to 122 yards from 15 rushes by halftime, thanks to a big gain of 22 just before the two-minute warning and then bouncing outside for a 32-yard touchdown.

A.J. Brown bounces back

Brown fumbled twice last week in the Titans' 41-35 loss to the Browns.On Sunday, he caught seven passes for 112 yards to go along with his one touchdown.

The right-handed catch for the score in the first quarter wasn't Brown's only challenging snag. He had three 13-yard grabs followed by one for 17 yards in coverage.

Titans secondary absences ineffective

The Titans defense was without safety Kenny Vaccaro (illness) and cornerbacks Breon Borders (hip, injured reserve) and Adoree' Jackson (knee). On Sunday, cornerbacks Malcolm Butler and Tye Smith stepped up in their absence.

Jacksonville wide receivers Keelan Cole Sr. and Laviska Shenault Jr. were held to a combined 13 receptions for 116 yards and one touchdown. Butler picked off Mike Glennon for his third interception of the season. Glennon's minimal impact led to the Jaguars replacing him with Gardner Minshew midway through the third quarter.

Glennon was 13-for-23 for 85 yards. Minshew finished 18-for-31 for 178 yards and one touchdown.

The Titans defense held the Jaguars to 5-for-14 on third down.

A fast start pays dividends

Sunday's start was the polar opposite for the Titans, compared to last week against the Browns.

Baker Mayfield threw four touchdowns against the Titans. After Glennon completed his first six passes for 59 yards, the Jaguars' pass offense was controlled.

It allowed for the Titans to have a comfortable 17-3 lead at halftime.

Another winning season

The Titans clinched their fifth straight winning season.

TITANS ARE GOOD, BUT CAN THEY BECOME GREAT? THAT'S STILL THE QUESTION | ESTES

BY GENTRY ESTES THE TENNESSEAN DECEMBER 13, 2020

JACKSONVILLE, Fla. — The First Coast seems a strange place to ponder the idea of NFL greatness.

It sure doesn't live here. Sunday's 31-10 loss to the Titans did nothing to improve the Jaguars' awful season or diminished reputation.

Wasn't always that way, though, and not that long ago.

In 2017, the Jaguars made the AFC title game. Theirs was a surprising run, not unlike what the Titans produced last season. The Jags beat the Bills, upset the Steelers on the road and gamely played the Super Bowl-bound Patriots to a 24-20 defeat.

Since that day, Jacksonville's record: a dismal 12-33. The Jaguars didn't build on success. Instead, they fell apart. Just three years later, their slide might culminate in a one-win season, proving how quickly circumstances can change in the NFL.

For the Titans, this was an example of what not to do.

To their credit, the Titans so far haven't. They've improved this season. Sunday's win pushed them to 9-4 with two very winnable games (Lions and Texans) out there along with a challenging wintry journey to play the Packers.

The Colts are still right there in the standings. If they win out, it would force the Titans to have to finish 3-0 to win the AFC South.

As of Sunday night, though, the smart folks at FiveThirtyEight gave the Titans a 95% chance to make the playoffs. With three weeks left in the regular season, you'll take it. Those are pretty good odds.

And these Titans are pretty good. They have been for a while.

This is the franchise's fifth consecutive winning season. While impressive, it's far less so when all four of those previous records were 9-7. Two of those teams didn't earn a playoff spot. Along the way, the Titans changed head coaches.

So reaching nine wins now means nothing to this bunch.

Their mantra has been a quest to go from good to great.

That's still the case.

"The theme of this year is that we had a great end of the year last year," right tackle Dennis Kelly said, "but it wasn't enough."

Oh, they'll tease, these Titans. Hot streaks like the one to end last season and games like Sunday in Jacksonville – when Derrick Henry is running wild and A.J. Brown is snagging one-handed touchdown receptions and the defense is serviceable and all is going wonderfully – can trick you into believing things that aren't yet proven by the Titans.

For all their good in recent years, we still haven't seen collective, consistent greatness. They are in the top half — maybe even the top quarter — of the NFL. But not at the top.

Last season's finish was progress toward that. So, too, has been this season, even though a dynamite offense has been hindered by a subpar defense and special teams. Can't argue with the record, though.

Can't celebrate it yet, either.

"Nine wins is good," quarterback Ryan Tannehill said, "but that's nowhere near where we want to be. (We) need to keep progressing, need to keep taking advantage of opportunities, find a way to get better here late in the season, and play our best football."

Because of their record, right now represents the Titans' best opportunity for postseason success in the past five years. Better even than last season, when they barely got in the playoffs before rolling and reaching a level few thought they had in them.

I don't know if the 2020 Titans, given their limitations, have another gear like that.

But I didn't think the 2019 Titans did either.

"We've got to find out who we are," cornerback Malcolm Butler said. "You're going to have ups and downs, but for the most part we've got to find out who we are and stay rising, instead of going up and down like the stock market."

Butler is right. After 13 games, we've yet to find out who these Titans really are.

We're about to soon.

TITANS REPORT CARD: ALL A'S IN A DOMINANT OUTING AGAINST THE JAGUARS

BY DRAKE HILLS THE TENNESSEAN DECEMBER 13, 2020

Grading the Titans' 31-10 win over the Jaguars on Sunday at TIAA Bank Field in Jacksonville, Florida:

Passing offense: A

Quarterback Ryan Tannehill surprised Jacksonville with a flea flicker on the third play of the game - a 37-yard touchdown to A.J. Brown. That sparked a bounce-back performance for the second-year wide receiver. Brown finished with seven catches for 112 vards. throw Tannehill didn't interception and was sacked only once by linebacker Joe Giles-Harris. Tannehill finished 19-for-22 for 212 yards.

Rushing offense: A+

Derrick Henry did it again, rushing for more than 200 yards. His 215 yards on 26 carries was the second time he's reached the 200-yard milestone against the Jaguars and was his second 200-plus yard game this season. Henry finished with two rushing touchdowns, surpassing Chris Johnson for third all-time for rushing touchdowns in franchise history.

Passing defense: A-

The Titans secondary was without safety Kenny Vaccaro (illness) and cornerback Breon Borders (hip) on Sunday. And cornerback Adoree' Jackson's expected 2020 debut was delayed (knee). A perfect "A" was lost when Jaguars quarterback Gardner Minshew entered the game in the third quarter and threw for 157 yards and one touchdown on 18-for-31 passing. But for the most part, Malcolm Butler, Tye Smith, Kevin Byard and Amani Hooker shut down quarterback Mike Glennon and the Jaguars.

Rushing defense: A

The Titans held running back James Robinson to 67 yards on 12 touches. That's much better than the 102 yards the rookie racked up against the Titans in Week 2 at Nissan Stadium. Robinson still ranks third in rushing yards in the NFL, but the Titans didn't give up any big plays and, most importantly, kept Robinson out of the end zone.

Special teams: A-

Tye Smith committed a silly unnecessary roughness penalty at the end of the first quarter for 15 yards. Aside from that early mistake, kicker Stephen Gostkowski's 50-yard field goal to end the first half and a solid day for punter Brett Kern helped the Titans retain momentum throughout the win.

Coaching: A

Sure, the Titans made a questionable call on fourth down in the second quarter to run the ball with Jeremy McNichols, who lost two yards on the play, instead of kicking a field goal. But a successful fake punt by Hooker, and the flea flicker on the opening drive, panned out well for the Titans.

TITANS WIDE RECEIVER A.J. BROWN HAS 'STOPPED CARING WHAT PEOPLE THINK'

BY DRAKE HILLS THE TENNESSEAN DECEMBER 14, 2020

A.J. Brown's injured ankle sidelined him for the majority of practice last week. However, the Titans wide receiver was sore about another subject and didn't shy away from telling reporters after Sunday's 31-10 win at Jacksonville.

"To be honest, I just stopped caring," Brown said. "I stopped caring what people think, what people say. I'm going to be me. People don't get that there's going to be highs and lows. You're not going go out there and get 100-plus yards every week.

"So, I had a bad game (last week). Whatever," he said. "I just stopped caring."

Last week's loss against the Browns was more of a low than a high for the wide receiver. He fumbled twice, although one was recovered and run in for a touchdown. The performance was a stark turnaround from a dominant performance the week before against the Colts, when he caught six passes for 98 yards and two touchdowns – including one on an onside kick.

Against the Jaguars (1-12), it was Brown's hands that did the talking for the AFC South leading Titans (9-4).

A 37-yard flea flicker from Ryan Tannehill to Brown, who caught the ball one-handed, on the third play of the game was the highlight of a stellar performance of seven catches for 112 yards and his ninth touchdown of the season.

"It definitely gave me the momentum and the confidence, after the catch," Brown said.

Brown is moving closer to 1,000 yards receiving this season. With a

team-leading 837 yards, Brown needs to average just 54.3 yards over the next three games starting with Detroit (5-8) on Sunday (noon, CBS) at Nissan Stadium.

Additionally, Brown is chasing another receiver who wears No. 11. Sporting an Atlanta Falcons' Julio Jones jersey in warmups, Brown said his desire is to be as good as the All-Pro receiver and it keeps him focused to the task at hand.

"I wanted to show him a little love today," Brown said. "He's the best receiver in the game. That's where I want to be. That's who I'm chasing. I just had to remind myself before the game that's who I'm chasing. To be great."

Brown said he's going to back up up his carefree mantra by sticking to the everyday preparation that's gotten him here.

"I'm catching balls every day. That's been (the case) since day one," he said. "Even when I'm dropping balls, I'm still doing the same routine. Stuff happens. ... I've been in my own head a lot. But like I said, I've stopped caring what people think."

TITANS' WIN OVER JAGUARS WAS EASY, AND LITTLE ELSE HAS BEEN THIS SEASON | ESTES

BY GENTRY ESTES THE TENNESSEAN DECEMBER 13, 2020

JACKSONVILLE, Fla. — There was beauty in the boredom.

Sunday's game was a breather, dull and predictable, as relaxing as a warm, sunny December afternoon on the Florida beach. The only surprise was that, for once with these Titans, there was no surprise.

The Titans beat a bad team soundly.

That's not a huge feat. They were supposed to do that.

Any Titans fan would have every right to expect a 31-10 victory like this in a game that matched a likely playoff-bound team against the one-win Jaguars.

But the NFL isn't like that, and the NFL team that plays in Nashville especially.

Its fans understand that week-toweek presumptions mean nothing with these Titans. Too many instances of inconsistency, too many erratic performances.

Can't assume anything, even that Sunday would be such a simple jog through Jacksonville. Cincinnati was supposed to be simple, too. Remember that? The Titans lost there to a similarly terrible foe.

Just last week, the Titans were blindsided in the first half by the Browns after stirring victories over the Rayens and Colts.

And these Titans, you remember, also had to hold on for dear life to beat the Jags back in Week 2. That's been the case in most of their eight victories.

They seemingly are never out of a game, and their opponents, too.

Their games are so often harrowing stress tests because of it.

But this? This was nice and easy.

"We played the game exactly how we wanted to," Titans coach Mike Vrabel said.

Again, no great achievement, given that these Jaguars are looking more at the NFL Draft order than the rest of the season.

But it was good medicine for the Titans right now. It has to wear on a team to have to win the hard way each week. It had to be nice for it to get backup quarterback Logan Woodside out there taking snaps and running around in the final five minutes.

After that burn-the-tape performance against the Browns, the Titans surely could use an afternoon like this for confidence's sake.

All those annoying issues that have continued to pop up – usually on a defense and less often lately on special teams – just don't seem to matter as much when their offensive stars shine as they did Sunday. Derrick Henry rumbled for 215 yards and a 36-yard touchdown. Ryan Tannehill threw for a pair of touchdowns. A.J. Brown had 112 receiving yards, including a one-handed touchdown grab for the game's first score.

The defense played well this time,

Up front, it whipped the Jaguars' offensive line. The secondary made some plays – even without safety Kenny Vaccaro. There was more of a pass rush.

The Titans looked like a serviceable NFL defense. Wouldn't put a ton of stock in that, considering the opponent (see the Bears game for a prior example), but this was progress.

It was domination on both sides of the football, which these Titans haven't been capable of producing outside of a wonky Tuesday night game against the Bills.

Reaching a 9-4 record was significant, too. That's another winning season, and nine wins matches the total from the past four seasons.

There are still three games to go in this regular season to finally get past that hurdle.

"Nine games will not have won us anything in this league," Vrabel said. "It'll be important to get healthy and get back to it."

Sunday was a small step closer to where the Titans want to be.

Big-picture-wise, it wasn't much more, really.

But every game doesn't have to be a classic. These Titans don't do it enough, but they are good enough to make it this easy on themselves once in a while.

HENRY PROPELS TITANS TO BLOWOUT WIN OVER JAGUARS

BY TERRY MCCORMICK TITAN INSIDER DECEMBER 13, 2020

Thanks to a 215-yard rushing day from Derrick Henry and two touchdown passes from an efficient Ryan Tannehill, the Tennessee Titans and never looked back in rolling past the host Jacksonville Jaguars, 31-10, on Sunday.

It was a 17-point run late in the first half and to start the third quarter that broke the game open and ave the Titans the easy route in running their record to 9-4 and maintaining their lead in the AFC South.

Jacksonville fell to 1-12 and extended the franchise record for consecutive losses to 12 games.

With the Titans up 7-3, and struggling to finish opportunities, the offense took the football with 3:42 to go in the first half. Tennessee marched downfield and went up 14-3 when Henry broke through the line and raced 36 yards untouched to the end zone with 53 seconds left.

Henry, who now has four 200-yard rushing games since 2018, including two against the Jaguars, said he felt he had some unfinished business after gaining just 60 yards in the Titans' home loss to Cleveland a week ago.

"If we can go 4-0 these last couple of weeks, I'd be most happy. Like I said last week, I don't care about stats," Henry said. "Last week, I was really pissed off about the way I played. I thought I played poorly and didn't do my job to help my team"

After the Titans forced Jacksonville to punt, they got the football back with just nine seconds to go. Two Tannehill completions later, Tennessee was kicking a 53-yard field goal from Stephen Gostkowski to make it 17-3 at the half.

"We were able to execute there before the half, and then a huge stop by the defense, backing them up,a and then two plays getting into field goal range, and Stephen made the kick" said Tannehill, who finished his day 19 of 24 for 212 yards and two TD tosses. "That was a huge play for us to be able to come into the half with three extra points."

The Titans received the second-half kickoff and proceeded to put the game away with a scoring drive. Henry got the Titans in position with a 47-yard run to the Jaguars' 5, and Tannehill found Geoff Swaim in the end zone to push the Titans' lead to 24-3.

"Being able to come out in the second half and scoring (after the 10 points at the end of the half), those are tough to overcome," Titans coach Mike Vrabel said.

From there, the Titans never allowed the Jaguars back in the game, adding another Henry touchdown in the third quarter to go up by 28 points before settling for the 31-10 victory.

Tennessee's special teams set the tone early, as DaQuan Jones blocked a field goal when Jags kicker Aldrick Rosas, signed just this week to the active roster, slipped on a 53-yard attempt.

The Titans dialed up a flea-flicker, with A.J. Brown, who had 112 yards receiving, making a one-handed catch for a 30-yard touchdown and a 7-0 lead.

"A guy like A.J., in tight coverage he got his hips in front of his guy. I was able to put it up there, and he made a heck of a catch, holding off the defender and taking into the end zone," Tannehill said.

Jacksonville managed to get a field goal, following a Corey Davis fumble, from Rosas to cut the lead to 7-3 before the points barrage that propelled the Titans to the easy victory.

Tennessee's defense had a solid day. Malcolm Butler had an interception and the third-down defense was much improved over last week against Cleveland, holding the Jaguars to 35 percent on third downs.

MOTIVATED DERRICK HENRY DRIVES TITANS TO VICTORY

BY TERRY MCCORMICK TITAN INSIDER DECEMBER 13, 2020

Whether it is motivation to play well in front of the home folks, or if it was just anger over a mediocre performance in a loss the week before, Derrick Henry was a man on a mission Sunday for the Tennessee Titans.

And Henry's primary mission is to help the Titans win out down the stretch of the regular season and carry momentum into the playoffs. Henry, who rushed the ball 26 times for 215 yards, scored two of the Titans' four touchdowns in a 31-10 rout over the struggling Jaguars.

Henry, who is from nearby Yulee, Fla., had some family and friends in the stands to help root him on on Sunday. But the Titans start running back didn't need a lot of motivation.

He said he had plenty from the week before, when he only had 60 yards on 15 carries in a 41-35 loss to the Cleveland Browns.

While that score might look close, it was a 38-7 Browns halftime lead that basically rendered Henry unable to help in a futile comeback, as quarterback Ryan Tannehill had to loft 45 passes just to try and get the Titans back in the game.

Sunday in Jacksonville was more of a return to the Titans' familiar formula, which starts with Henry getting his share of touches.

"Really, last week I was pissed off by the way I played," Henry said after Sunday's victory. "I thought I played poorly and I didn't help my team. I'm still pissed off about last week. I just want to do my job to help my team do what it takes to win. Stats don't really matter. If you do what you need to do to help your team win, everything else will take care of itself." It is no secret around the Titans and around the NFL that as Henry goes, the Titans often go as well. While most NFL offenses of magnitude in 2020, like the Kansas City Chiefs, Green Bay Packers or New Orleans Saints, are primarily quarterback driven, the Titans are a throwback, where much of what they do is predicated on a strong rushing attack with Henry. If Henry is going well, then it opens up things for Ryan Tannehill and the passing game to add a major element to the attack.

"I think we realize what Derrick brings to the table each and every game. He plays hard, he plays physical. When I turn around and I can see a crease, a four-foot-wide crease in the D-line, I know that's going to be good for the Titans," said Tannehill, who had two TD passes Sunday, giving him a Titansbest 27 for the season. "Once Derrick gets going and he's clean through the D-line, obviously he's explosive and tough to bring down in the open field. The more we can see that happen, the better off it's going to be."

Henry said that after the Browns loss, he challenged himself to be more of a leader.

"I pride myself on being a leader, and being one of the guys that is able to help this team and help the offense by how I play in all aspects of the game when I'm in there to get opportunities. That comes with it, and I accept it and I love it," Henry said. "Sometimes this game will give you adversity, and I don't mean to talk about last week, but last week was a hit in the face and I need to step up and be a better leader and play better. Whatever I've got to do to help this team win, that's what I'm going to do."

While Henry won't dwell on statistics, he is nonetheless amassing them at a high rate this season. He has 1,532 yards rushing, just eight yards shy of what he won the rushing title with in 2019, and still has three games to play. On Sunday, with about 10 minutes to go in the game, Henry was just shy of

his fourth career 200-yard rushing game. Henry was tucked away on the sideline in garbage time with the Titans comfortably ahead. But some of his teammates informed Titans coach Mike Vrabel that Henry was near 200 yards on the day. The coach put Henry back in to get the 200 yards.

"I love my teammates. I appreciate those guys every day for what they do. The unselfishness that they have for me – I'm truly blessed to have teammates and the team that I have," Henry said. "Coach Vrabel was just trying to look out for me and take extra shots. My body feels good. I just love my teammates."

As Vrabel emphasized,"He is about the team. He cares about the team. He puts himself in position each and every week to be ready to go to carry this team."

SIX THINGS THAT STOOD OUT FOR THE TITANS IN SUNDAY'S WIN OVER THE JAGUARS

BY JIM WYATT TENNESSEE TITANS DECEMBER 14, 2020

JACKSONVILLE – The Titans beat the Jaguars 31-10 on Sunday here at TIAA Bank Field.

Here's a look at six things that stood out from the game as the team begins to turn its attention to next Sunday's game vs the Detroit Lions:

Honest A.J.

Titans receiver A.J. Brown is a human highlight reel, because he makes the hard look easy. Case in point: Brown's one-handed snag to cap off a flea-flicker, which gave the Titans a 37-yard touchdown on Sunday. Brown totaled seven receptions for 112 yards and one touchdown against the Jaguars. It was his third 100-yard receiving game of 2020 and the eighth 100yard game of his two-year career. Brown is also human. While the second-vear receiver has been beastly as a pro, he admitted after the game he's beaten himself up of late, after recent drops, fumbles, and criticism. Brown said he plans to lock in, and ignore the noise. "I'm trying to catch every ball. I'm not going out there to drop (it). So, each and every opportunity, I'm just trying to make the most of it. (I've) been in my own head a lot, but that's it, I just stopped caring what people think."

King Henry

Things didn't look so good for the Titans late in the 2nd quarter. The team squandered opportunities, and let the Jaguars hang around. It was 7-3 with 3:27 before halftime. Then Henry took over, and the Titans punished the Jaguars. Henry ran for 215 yards and two of touchdowns, registering his fourth career game with at least 200 rushing yards and two touchdowns. He became the NFL's first player to record four

such performances, breaking Jim Brown's NFL record of three games that was later matched by Barry Sanders and LaDainian Tomlinson. With four career 200-yard rushing games, Henry is tied with Jim Brown, Earl Campbell, Barry Sanders and LaDainian Tomlinson for fourth place in NFL history. Only Adrian Peterson (six), O.J. Simpson (six) and Tiki Barber (five) have had more 200-yard rushing performances than Henry. Henry also registered his ninth consecutive road game with at least 100 rushing yards, passing Chris Johnson (eight games from 2009-10) for the second-longest such streak in NFL history. Only Pro Football Hall of Famer Barry Sanders (10 games from 1996-97) has a longer streak. I could list a ton more Henry accolades. but the simple description is he's special.

Fantastic Flurry

I mentioned how things didn't look good for a while for the Titans. So, this is the time to point out the incredible flurry of points in a short span. A 36-yard touchdown run by Henry with 44 seconds left in the 1st half was followed by a 53-yard field kicker goal from Stephen Gostkowski at the halftime horn, and that kick came after two quick completions by quarterback Ryan Tannehill after the Titans got the ball back with nine seconds at their own 37-vard line. Then came a fivetouchdown pass from Tannehill to tight end Geoff Swaim just 2:36 into the third quarter. Add it all up and that gave the Titans 17 points in a span of three minutes and 20 seconds. I'm not sure I've ever seen the Titans score so many points in such a short period of time.

Scrappy Defense

No, the Titans defense didn't record a sack. Yes, the Jaguars racked up 354 yards of offense. Still, the Titans had a different look on defense on Sunday. During some critical stages of the game, the Titans were able to harass Jacksonville quarterbacks, and force them into throwing the ball away, or into bad spots. They stiffened up

when the Jaguars neared their end zone. Cornerback Malcolm Butler ended up with an interception, and several other Titans had chances. Linebacker Rashaan Evans was especially active, finishing with eight tackles and two passes defensed. Safety Kevin Byard was credited with a team-high 11 tackles. Safety Amani Hooker, cornerback Desmond King, and cornerback Tye Smith were all credited with tackles for a loss. The Titans played with more a swagger on defense on Sunday, and it was good to see.

Special Teams Played Special

The Titans impacted the game in so many different ways on special teams. Defensive lineman DaQuan Jones blocked a field goal on the game's first drive. Hooker took a direct snap, and ran for a first down on a fake punt. Gostkowski made the previously mentioned 53-yarder, and he was perfect on all four of his PATs. Punter Brett Kern was a magician, putting all four of his punts down inside the 20 – at the 11, 12. 13. and 19 to be exact. Titans coach Mike Vrabel deserves credit for being aggressive, special teams coach Craig Aukerman deserves props for a solid plan, and Titans players deserve credit for executing.

Tye Smith Stepped Up

The Titans have been ravaged by injuries in the secondary, especially at cornerback. Adoree' Jackson hasn't played, Kristian Fulton has spent most his year on Injured Reserve, and over the weekend Breon Borders joined him there. The string of bad luck has forced several players to step up when needed. On Sunday, it was cornerback Tve Smith. I wrote Smith's name down several times on Sunday, first for a play on run defense, and then for a nice play in coverage. Smith had a solid day for the Titans when the team needed it, and that's why he's getting extra props here. "My thought process was just to stay prepared," Smith said after the game, "and I believe I was prepared when the opportunity presented itself. ... It's all about preparation, and I believe I was prepared, the coaches help me prepare, and the players helped me prepare. I just wanted to play with confidence and believe in myself and my ability."

###

TITANS DOMINATE JAGUARS IN 31-10 WIN, STAY IN AFC SOUTH LEAD

BY JIM WYATT TENNESSEE TITANS DECEMBER 13, 2020

JACKSONVILLE – A thick fog welcomed the Titans to TIAA Bank Field at the start of the day on Sunday.

By the end of the day, it was sunny skies all around, as the Titans walked away with a clear-cut 31-10 victory over the Jaguars.

"We wanted to start fast, come out there and be physical and run the ball," center Ben Jones said, "and we kept it on track today."

Titans running back Derrick Henry ran for 215 yards and two touchdowns on 26 carries in the win. It was Henry's ninth straight 100-yard contest on the road, and the fourth 200-yard game of his career. Two of Henry's 200-yard performances have come against the Jaguars.

Titans quarterback Ryan Tannehill completed 19 of 24 passes for 212 yards and two touchdowns and a 131.2 passer rating.

Titans receiver A.J. Brown had seven catches for 112 yards and a touchdown in the game.

The defense also played scrappy, holding Jacksonville to just one touchdown while stiffening up when it mattered.

It was a critical bounce-back win for the Titans, who improved to 9-4 and remained in first place in the AFC South with three games to play. The win gave the Titans their fifth ninewin season in a row, and their eighth win in their last 10 meetings against the Jaguars. The Titans are now 4-1 in their five AFC South contests this season.

"We played the game exactly how we wanted to," Titans Coach Mike Vrabel said. "We had a lot of great individual efforts, and then just to be able to close it out the way that we did. I really like how we came out and tried to execute some of the keys, and I thought we were ready.

"... But we have a long way to go. We are going to have to go back to work and try to get our 10th win, and then keep moving from there."

The Titans started off with a bang on offense, scoring in highlight-reel fashion on a flea-flicker that ended with one-handed catch by Brown. On the play, after Tannehill received a pitch back from Henry after handing him the ball, Brown got behind Jaguars cornerback Sidney Jones and made an incredible grab to cap off a 37-yard touchdown, which gave the Titans a 7-0 lead.

Earlier, Titans defensive lineman DaQuan Jones blocked a 53-yard field goal by Jaguars kicker Aldrick Rosas.

"It didn't really set in until I got to the sideline, that I just caught the ball with one hand," Brown said. "You dream of catches like that – you don't try and do that, at least I don't. But he was holding my left hand and I just had to try and make a play on the ball."

Leading 7-0 early in the second quarter, the Titans appeared to be on the verge of getting more points. But a fourth-and-two run by Titans running back Jeremy McNichols from the Jacksonville nine-yard line was stuffed, and the Titans came away without points.

After a turnover by the Titans on their next possession, Rosas kicked a 53-yard field goal to make it 7-3.

But the Titans exploded at the end of the second quarter, scoring 10 points in the final 44 seconds, and they never looked back.

Henry carried the ball five times for 75 yards on a drive in the closing minutes of the half, and he capped it off with a 36-yard touchdown run to

give the Titans a 14-3 lead with 44 seconds left before the half.

After a defensive stop, the Titans quickly got into position for a 53-yard field goal by kicker Stephen Gostkowski, which made it 17-3.

The Titans picked up where they left off at the start of the second half, and the rout was on.

A five-yard touchdown pass from Tannehill to tight end Geoff Swaim gave the Titans a 24-3 lead just 2:36 into the third quarter, as it capped a five-play, 75-yard drive.

Minutes later, the Titans found paydirt again, as the capped off a six-play, 48-yard drive with a one-yard touchdown run by Henry.

The scoring splurge opened up the game.

"We weren't finishing (early)," Tannehill said. "We moved the ball, marched it down the field and then weren't able to convert inside the red zone. ... We were moving the ball, [but] we just weren't playing clean enough in order to finish drives in the end zone. We just kind of stuck with it, kept going."

After Gardner Minshew II replaced Mike Glennon at quarterback for the Jaguars, Jacksonville drove the field and cut the lead to 31-10 on a five-yard touchdown pass from Minshew to Keelan Cole.

The Titans played back-ups on offense to close out the game and got out of town with a win.

"I feel like we played a really good game," Titans linebacker Rashaan Evans said. "The defense started fast, and special teams did what they did. The defense overall, I felt like we played a really good game. We just have to keep this momentum and build on this."

With three games to go, the Titans know they still have plenty of work to do

"We've been consistent in winning but obviously the theme of this year is that we had a great end of the year last year, but it wasn't enough," Titans tackle Dennis Kelly said. "So, it's just taking the next step and being able to build on it and put ourselves in the best position to play deep into the playoffs."

The Titans return to action next Sunday against the Detroit Lions in a noon game at Nissan Stadium.

###

TITANS RB DERRICK HENRY A DOMINANT FORCE IN WIN OVER JAGUARS

BY JIM WYATT TENNESSEE TITANS DECEMBER 13, 2020

JACKSONVILLE – The Titans lost to the Browns last Sunday, and running back Derrick Henry was hardly the reason.

Henry, however, took it personal.

And on Sunday, he let out some frustrations against the Jaguars in the team's 31-10 win.

"Last week I was really pissed off with the way I played," Henry said on Sunday. "I played poorly, and I didn't do my job to help my team. I am still pissed off about last week. So, I just wanted to do my job to help my team. I want to do whatever I can to help my team.

Playing just down the road from his hometown of Yulee, Fla., Henry ran for 215 yards and two touchdowns on 26 carries on Sunday. It was the fourth 200-yard performance of Henry's career, with two of them coming against the Jaguars. Henry now has four career 200-yard rushing games with two rushing touchdowns, which is the most in NFL history.

He did it in front of some familiar faces.

"My family was here, and I saw a good bit of Titans fans," Henry said.
"It's always good to come back home, against a division opponent. I had a good game, but those guys always play to the whistle. It is always fun to be able to come home and play in front of my family."

Henry is the first player with backto-back 1,500 rushing yards seasons since Tiki Barber and Larry Johnson (2005-06), according to ESPN Stats.

It was Henry's ninth straight 100yard contest on the road. Last week, Henry fumbled on a day when he managed just 60 rushing yards in the team's 41-35 loss to the Browns.

Henry now has 1,532 yards on the season, so a 2,000-yard season is not out of reach.

Henry was asked about it after the game, when he made it clear he's more interested in team goals than individual ones. He twice said, "I love my teammates" for the way "they sacrifice for me every day."

"If we can go 4 and 0 (the last quarter of the season), I'll be most happy," Henry said. "I don't care about stats, they really don't matter. You do what you have to do to help your team win, and everything else will take care of itself. I just want to focus on playing team football and helping us win games.

"... I pride myself in being a leader, and being one of the guys who can help the offense by how I play. Sometimes this game will give you adversity, and last week I was a hit in the face about how I need to step up and be a better leader, and play better. Whatever I have to do to help this team win, that's what I have to do."

###



UPDATED BIOS





LINEBACKER - 5'11" - 225 LBS - COLLEGE: AUBURN

ACQUIRED: FREE AGENT - 2020 • NFL EXPERIENCE (NFL/TITANS): 8/4

HOMETOWN: OLIVE BRANCH, MISS.

GAMES PLAYED/GAMES STARTED: 115/0 (PLAYOFFS: 6/0)



Captain: 2018

PRO: Daren Bates is an athletic linebacker that has excelled on special teams coverage units during his NFL career. He joined the Titans in 2017 after spending time with the St. Louis Rams and Oakland Raiders. In 2018, he was named a Titans special teams captain for the first time. Bates, a former rookie free agent, will once again look to make his biggest impact as a core member of the Titans' special teams units and provide veteran depth in the linebacking corps.

CAREER HIGHLIGHTS:

- In 2018, Bates was a team captain (special teams) for the first time and tallied 10 special teams tackles.
- In 2017, Bates set a career high and ranked second on the team with 16 special teams tackles.
- Bates registered back-to-back seasons (2014-2015) of double-digit special teams tackles as a member of the St. Louis Rams.

TITANS TIDBITS:

- In 2018, Bates and NFL defensive end Armonty Bryant opened AstroKids Gym in Austin, Texas. The facility offers children's classes and camps based upon proprioceptive learning.
- Bates is a Memphis native and a huge Memphis Grizzlies fan.
- For the My Cause, My Cleats campaign, Bates has worn specially designed cleats featuring the words "American Heart Association" to raise awareness for the organization's life-saving mission. His mother, Weslynn Bates, was a heart transplant recipient and lived some wonderful years following her surgery. She sadly passed away in 2015 at the age of 56.
- Bates is a tattoo enthusiast and has 107 tattoos.

CAREER TRANSACTIONS:

- The Memphis, Tenn., native was originally signed by St. Louis Rams as an undrafted free agent on May 9, 2013.
- Signed by Oakland Raiders as a free agent on March 14, 2016.
- Signed by the Titans as an unrestricted free agent on March 11, 2017.
- Signed by the Houston Texans as a free agent on Aug. 23, 2020.
- Released by the Texans on Aug. 31, 2020.
- Signed by the Titans to their practice squad on Sept. 13, 2020.
- Activated from the practice squad to the active roster COVID-19 replacement on Oct. 13, 2020.
- Activated from the practice squad to the active roster COVID-19 replacement on Oct. 17, 2020.
- Activated from the practice squad to the active roster standard elevation on Oct. 24, 2020.

SEASON RECAPS:

2020 (10/0 - Tennessee): Ranks second on the team with eight special teams tackles. Has led or tied for the team lead in special teams tackles three times in 2020 (vs. HOU, at BAL, at JAX).

- Against Buffalo (10/13), made his season debut as a reserve on special teams.
- Against Houston (10/18), saw action as a reserve on special teams and notched a tackle on coverage units.
- Against Pittsburgh (10/25), played as a reserve on special teams and registered a tackle on coverage units.
- At Cincinnati (11/1), saw action as a reserve on special teams and collected a tackle on coverage units.
- Against Chicago (11/8), registered two special teams tackles on coverage units.
- Against Indianapolis (11/12), saw action as a reserve on special teams.
- At Baltimore (11/22), led the team with two special teams tackles on

coverage units.

- At Indianapolis (11/29), saw action as a reserve on special teams.
- Against Cleveland (12/6), played as a reserve on special teams.
- At Jacksonville (12/13), led the team with a special teams tackle on coverage units.

2019 (13/0, 3/0 - Tennessee): Played in 13 games and led the team with 11 special teams tackles. Also registered a tackle on defense and a forced fumble with a fumble recovery on special teams. Was inactive for three contests. Appeared in all three postseason games and collected two special teams stops. Led or tied for the team lead in special teams tackles seven times in 2019 (at JAX, vs. TB, at CAR, vs. KC, vs. JAX, at IND, at HOU). Played in his 100th career regular season contest against Tampa Bay (10/27/19).

- At Cleveland (9/8), saw action as a reserve on special teams and as a fullback on the goalline. Collected a solo tackle at linebacker late in the game.
- Against Indianapolis (9/15), registered a special teams tackle on coverage units.
- At Jacksonville (9/19), tied for the team lead with a special teams stop.
- At Atlanta (9/29), saw action on special teams.
- Against Buffalo (10/6), played as a reserve on special teams.
- At Denver (10/13), saw action as a reserve on special teams.
- Against L.A. Chargers (10/20), played as a reserve on special teams.
- Against Tampa Bay (10/27), saw action as a reserve on special teams in his 100th career regular season game and collected a tackle on coverage units.
- At Carolina (11/3), played as a reserve on special teams and tied for the team lead with two tackles on coverage units.
- Against Kansas City (11/10), saw action as a reserve on special teams and registered a tackle on coverage units.
- Against Jacksonville (11/24), played as a reserve on special teams and led the team with three special teams tackles, including a forced fumble and fumble recovery on kickoff coverage. Set up the Titans' fourth touchdown by stonewalling Michael Walker on a kickoff, while forcing and recovering a fumble at the Jaguars' seven-yard line in the third quarter.
- At Indianapolis (12/1), saw action as a reserve on special teams before leaving the game in the second quarter with an injury. Tied for the team lead with a special teams tackle on coverage units.
- At Oakland (12/8), was inactive.
- Against Houston (12/15), was inactive.
- Against New Orleans (12/22), was inactive.
- At Houston (12/29), returned to the lineup as a reserve on special teams and tied for the team lead with a special teams stop.
- At New England (1/4), saw action on special teams.
- At Baltimore (1/11), played as a reserve on special teams and collected a tackle on coverage units.
- At Kansas City (1/19), saw action as a reserve on special teams and notched a tackle on coverage units.

2018 (16/0 - Tennessee): Appeared in all 16 games and ranked second on the team with 10 special teams tackles. Notched six tackles on defense. Led the team in special teams tackles twice in 2018 (at MIA, vs. BAL).

- At Miami (9/9), led the team with two special teams tackles.
- At Buffalo (10/7), played as a reserve at inside linebacker and on special teams.
- Against Baltimore (10/14), saw action as a reserve at linebacker and amassed a career-best three tackles. Led the teams with three special teams tackles on coverage units.

- Against New England (11/11), played as a reserve on special teams and limited snaps at linebacker. Notched three tackles on defense late in the fourth quarter.
- At N.Y. Giants (12/16), collected two tackles on coverage units.

2017 (16/0, 2/0 - Tennessee): Saw action in all 16 games primarily on special teams in his first season with the Titans. Ranked second on the team with a career-best 16 special teams tackles. Played in both postseason contests and notched two special teams tackles. Led or tied for the team lead in special teams tackles four times in 2017 (vs. SEA, at MIA, vs. BAL, at PIT).

- Against Oakland (9/10), saw action as a reserve on special teams in his Titans debut.
- At Miami (10/8), saw action as a reserve on special teams and led the team with three special teams tackles.
- Against Baltimore (11/5), led the team with three special teams tackles on coverage units.

2016 (16/0, 1/0 - Oakland): In his first year with the team played in all 16 games as a reserve and registered seven stops on special teams.

- At New Orleans (9/11), made his Raiders debut, seeing action exclusively as a special teams player and recorded one tackle on the unit.
- At San Diego (12/18), led the team with two special teams tackles, his sixth and seventh of the season.
- At Houston (1/7), in his first career postseason appearance, earned limited playing time on defense while serving primarily as a contributing member of the special teams unit. Recorded a special teams tackle.

2015 (15/0 - St. Louis): Appeared in 15 games as a reserve primarily on special teams. Finished the season with three tackles, a fumble recovery and a pass defensed on defense. Ranked third on the team with 10 special teams tackles.

- At Arizona (10/4), recorded a season-high two tackles while adding his second career fumble recovery.
- At Cincinnati (11/29), earned his first career pass defensed.

2014 (14/0 - St. Louis): Saw action in 14 games, mostly on special teams. Notched a tackle on defense and 10 stops on special teams.

- At Washington (12/7), recorded his first tackle of the season with a solo ston
- Against N.Y. Giants (12/21), blocked a Josh Brown field goal.

2013 (15/0 - St. Louis): Played in 15 games as a rookie on special teams and collected four special teams tackles and a fumble recovery for a score.
At Houston (10/13), grabbed his first career fumble recovery, which he

returned 11 yards for a touchdown.

COLLEGE:

- Appeared in 49 games during his career at Auburn, totaling 316 tackles.
 Registered six double-digit tackle games in his collegiate career.
- As a senior, appeared in 12 games and recorded 94 tackles, two sacks, an interception and a touchdown.
- As a junior, started all 13 games and led the team with 104 tackles.
 Finished fourth in the SEC with eight tackles per game. Notched five

- double-digit tackle efforts, including three in the last four games of the season. Ranked third on team with 8.5 tackles for loss, 2.5 sacks and nine quarterback hurries.
- Moved to linebacker as a sophomore after playing safety as a freshman in 2009 and appeared in 12 games with nine starts. Ranked eighth on team with 48 tackles.
- As a freshman, started all 13 games at safety and totaled 70 tackles and one fumble recovery.
- · Majored in philosophy at Auburn.

PERSONAL:

- Attended Olive Branch (Miss.) High School for his final high school campaign.
- As a senior, collected 90 tackles, four interceptions and had nearly 900 yards of total offense.
- Named to MHSAA All-Region 1 Class-5A team. Selected for the Commercial Appeal Shelby Metro All-Suburban team.
- Named BankPlus Player of the Week by the DeSoto Times following a 49-22 victory over Horn Lake in which he had 107 total yards and three touchdowns on offense and 10 tackles and one interception on defense.
- Played his freshman through junior years at Christian Brothers (Memphis, Tenn.) High School and was a two-time first-team Tennessee All-State safety.
- Follow Bates on Twitter at @DB_5trey.
- Follow Bates on Instagram at @weslynn_son56.
- Born Daren Weston Bates on Nov. 27, 1990 in Memphis, Tenn.

| | | | | | | | | | D/ | ۱R | Ξ | N | BA | V | E§ | ' T | IT/ | NS | GAI | //= | -B | Y- (| GA | M | Œ | | | | | | | | | | |
|------------------|--------------|--------|------------------|---------------|--------|------|-----|-------|-----|-----|---------|-------|------|-----|-------------------|-------|-----|--------------------|-----------------|--------|----------|-------------|--------|------------|-----|-------|-----|-----|---------|---------|------|------|-------|-------|-----|
| 2017 Te | nnessee ' | Titans | s | | | | | | | | | | | | | | | 1 2019 Ta | nnessee | Titans | | | | | | | | | | | | | | | |
| Date | agO | W/L | | Tot S | Solo A | Asst | Sk | - Yds | QBP | TFL | Int- | Yds - | TD P | D F | F FR | - Yds | SnT | Date | Opp | | P/S | Tot S | olo As | c t | Sk | - Yds | QBP | TFL | Int. V | /ds -7 | TD P | D F | F FR- | . Vde | SnT |
| Sept 10 | Oak | L | D | 0 | 0 | 0 | 0.0 | 0.0 | 0 | | 0 | 0 | 0 | |) (| | 0 | Sept 8 | @ Cle | W | n | 1 | 1 | () | 0.0 | 0.0 | 0 | 0 | 0 |) () | ١٠ | 0 1 | 0 0 | 0 | 0 |
| Sept 17 | @ Jax | W | D | 0 | 0 | 0 | 0.0 | 0.0 | 0 | 0 | 0 | 0 | 0 | • | 0 0 | , , | 0 | Sept 15 | Ind | 1 | p n | 0 | 0 | 0 | 0.0 | 0.0 | 0 | 0 | ٥ | 0 | 0 | • | 0 0 | 0 | 1 |
| Sept 24 | Sea | W | D | 0 | 0 | 0 | 0.0 | 0.0 | 0 | 0 | 0 | 0 | 0 | 0 | n |) () | 1 | Sept 19 | @ Jax | ī | n n | 0 | 0 | 0 | 0.0 | 0.0 | 0 | ٥ | ٥ | 0 | 0 | 0 | 0 0 | 0 | 1 |
| Oct 1 | @ Hou | ï. | n n | 0 | 0 | 0 | 0.0 | 0.0 | 0 | 0 | 0 | 0 | 0 | 0 | n |) () | 0 | Sept 19 | @ Atl | W | n n | 0 | 0 | 0 | 0.0 | 0.0 | 0 | ٥ | ٥ | ٥ | 0 | 0 | 0 0 | 0 | 0 |
| Oct 8 | @ Mia | ī | n n | 0 | 0 | 0 | 0.0 | 0.0 | 0 | 0 | n | 0 | 0 | n | n |) () | 3 | Oct 6 | Buf | 1 | p n | 0 | ٥ | 0 | 0.0 | 0.0 | 0 | 0 | ٥ | 0 | 0 | 0 ' | 0 0 | 0 | 0 |
| Oct 16 | Ind | W | D | 0 | 0 | 0 | 0.0 | 0.0 | 0 | 0 | 0 | 0 | 0 | n | nr |) () | n | Oct 13 | @ Den | Ĺ | p n | 0 | 0 | 0 | 0.0 | 0.0 | 0 | 0 | 0 | 0 | 0 | 0 ' | 0 0 | 0 | 0 |
| Oct 22 | @ Cle | W | n n | 0 | 0 | 0 | 0.0 | 0.0 | 0 | 0 | 0 | 0 | 0 | n | nr |) () | n | Oct 20 | LAC | W | p D | 0 | ٥ | 0 | 0.0 | 0.0 | 0 | ٥ | 0 | 0 | 0 | 0 1 | 0 0 | 0 | 0 |
| Nov 5 | Bal | W | D | 0 | 0 | 0 | 0.0 | 0.0 | 0 | ٥ | ٥ | 0 | ٥ | 0 | n |) 0 | 3 | Oct 27 | TB | W | p n | 0 | 0 | 0 | 0.0 | 0.0 | 0 | 0 | 0 | 0 | 0 | 0 1 | 0 0 | 0 | 1 |
| Nov 12 | Cin | W | p D | 0 | 0 | 0 | 0.0 | 0.0 | 0 | ٥ | 0 | 0 | 0 | 0 | nr |) 0 | 2 | Nov 3 | @ Car | L | ۲ | 0 | 0 | 0 | 0.0 | 0.0 | 0 | 0 | 0 | 0 | 0 | 0 1 | 0 0 | 0 | 2 |
| Nov 12 | @ Pit | Ľ | n n | 0 | 0 | 0 | 0.0 | 0.0 | 0 | ٥ | ٥ | 0 | ٥ | 0 | n |) () | 1 | | | | p | 0 | 0 | | | | 0 | 0 | 0 | 0 | 0 | 0 1 | 0 0 | 0 | 4 |
| Nov 26 | @ Ind | W | p D | 0 | 0 | 0 | 0.0 | 0.0 | 0 | 0 | 0 | 0 | ٥ | 0 | n r |) () | ١ | Nov 10 | KC | W | p | 0 | 0 | 0 | 0.0 | 0.0 | 0 | 0 | 0 | 0 | 0 | 0 1 | 0 0 | 0 | 3 |
| Dec 3 | Hou | W | p D | 0 | 0 | 0 | 0.0 | 0.0 | 0 | 0 | 0 | 0 | ٥ | 0 | n r |) () | 1 | Nov 24 | Jax | W | p | 0 | • | 0 | 0.0 | 0.0 | • | • | 0 | • | 0 | 0 1 | 0 0 | • | 3 |
| Dec 3 | @ Ari | L | р | 0 | 0 | 0 | 0.0 | 0.0 | 0 | 0 | ٥ | 0 | ٥ | 0 | o l |) () | 1 | Dec 1 Dec 8 | @ Ind | W | p IA | 0 | 0 | 0 | 0.0 | 0.0 | 0 | 0 | 0 | 0 | 0 | 0 (| 0 0 | 0 | 1 |
| Dec 10 | @ SF | L | p D | 0 | 0 | 0 | 0.0 | 0.0 | 0 | 0 | 0 | 0 | 0 | 0 | 0 0 | , , | 1 | | @ Oak | | IA IA | | | | | | | | | | | | | | |
| Dec 17 | ⊌ SF LAR | L | r | 0 | 0 | 0 | 0.0 | 0.0 | 0 | 0 | 0 | 0 | 0 | 0 | 0 (|) () | 4 | Dec 15 | Hou | L | | | | | | | | | | | | | | | |
| Dec 24 Dec 31 | Jax | W | р | 0 | 0 | 0 | | 0.0 | 0 | 0 | 0 | 0 | 0 | 0 |) (| , , | 2 | Dec 22 | NO | L | IA | | | ^ | | | | | | | | • | | | , |
| Totals | Jax | | p 16/0 | 0 | 0 | 0 | 0.0 | 0.0 | 0 | 0 | 0 | 0 | 0 | 0 | 0 C 0 C | | 16 | Dec 29 | @ Hou | W | p | 0 | 0 | 0 | 0.0 | 0.0 | 0 | 0 | 0 | 0 | | | 0 0 | 0 | 1 |
| | | 9-7 | 10/0 | U | U | U | 0.0 | 0.0 | U | U | U | U | U | U | U U | , , | 10 | Totals | | 9-7 | 13/0 | 1 | 1 | 0 | 0.0 | 0.0 | 0 | 0 | 0 | 0 | 0 | 0 | 0 0 | 0 | 11 |
| Playoffs | @ KC | W | _ | ٥ | 0 | 0 | 0.0 | 0.0 | ٥ | ٥ | ٥ | ٥ | 0 | ^ | | | 4 | Playoffs | | 147 | | | | ^ | | | | | | | | • | | | • |
| Jan 6 | @ NE | VV | p | 0 | 0 | 0 | 0.0 | | 0 | 0 | 0 | 0 | 0 | - | 0 0 | | 1 | Jan 4 | @ NE | W | p | 0 | 0 | 0 | 0.0 | 0.0 | 0 | 0 | 0 | 0 | 0 | 0 (| 0 0 | 0 | 0 |
| Jan 13 Totals | @ NE | 4.4 | p | 0 0 | 0 | 0 | 0.0 | 0.0 | 0 | 0 | 0 | 0 | 0 | | 0 C | | 2 | Jan 11 | @ Bal | W | р | 0 | 0 | 0 | 0.0 | 0.0 | 0 | 0 | 0 | 0 | • | | 0 0 | 0 | 1 |
| lotais | | 1-1 | 2/0 | U | U | 0 | 0.0 | 0.0 | U | U | U | U | U | U | U |) 0 | 2 | Jan 19 | @ KC | L | p | 0 | 0 | 0 | 0.0 | 0.0 | 0 | 0 | 0 | 0 | • | | 0 0 | 0 | 1_ |
| 2010 To | nnessee ' | Titon | | | | | | | | | | | | | | | | Totals | | 2-1 | 3/0 | 0 | 0 | 0 | 0.0 | 0.0 | 0 | 0 | 0 | 0 | 0 | 0 | 0 0 | 0 | 2 |
| Date | Opp | | P/S | Tot S | alo / | leet | Sk | - Yds | QBP | TFL | Int - ' | Vde - | TD P | D E | F FD | - Yds | SnT | 2020 To | nnessee ' | Titono | • | | | | | | | | | | | | | | |
| Sept 9 | @ Mia | L | D D | 0 | 0 | () | 0.0 | 0.0 | 0 | 0 | Λ | 0 | 0 | 0 | n (|) () | 2 | Date | Opp | | P/S | Tot S | olo As | ~ 4 | CI. | Vdo | QBP | TEI | Int \ | /do T | TD B | ם כ | E ED | Vda | enT |
| Sept 16 | Hou | W | p D | 0 | 0 | 0 | 0.0 | 0.0 | 0 | ٥ | 0 | 0 | 0 | • | 0 0 | , , | 1 | Sept 14 | | W | | 1013 | UIU AS | 51 | ЭK | - 1us | WDF | ILL | IIIL- I | u5 -1 | י עו | יז ע | r rk. | ius | opı |
| Sept 23 | @ Jax | W | n n | 0 | 0 | 0 | 0.0 | 0.0 | 0 | 0 | 0 | 0 | 0 | n | nr |) 0 | 'n | Sept 14 Sept 20 | | W | | | | | | | | | | | | | | | |
| Sept 30 | Phi | W | p D | 0 | 0 | 0 | 0.0 | 0.0 | 0 | 0 | n | n | n | 0 | nr |) () | 0 | Sept 20 Sept 27 | Jax | | PS PS | | | | | | | | | | | | | | |
| Oct 7 | @ Buf | L | p n | 0 | 0 | 0 | 0.0 | 0.0 | 0 | 0 | 0 | 0 | n | 0 | o c |) () | 0 | Oct 11 | @ IVIIII Buf | W | PO D | ٥ | ٥ | 0 | 0.0 | 0.0 | 0 | ٥ | ٨ | ٥ | ٥ | ٥ | 0 0 | 0 | 0 |
| Oct 14 | Bal | i | p D | 3 | 1 | 2 | 0.0 | 0.0 | 0 | 0 | ٥ | ٥ | ٥ | 0 | o t |) 0 | 3 | Oct 18 | Hou | W | p n | 0 | 0 | 0 | 0.0 | 0.0 | 0 | 0 | 0 | 0 | 0 | 0 1 | 0 0 | 0 | 4 |
| Oct 21 | @ LAC | Ĺ | p D | 0 | 0 | 0 | 0.0 | 0.0 | 0 | ٥ | 0 | 0 | 0 | 0 | nr |) 0 | ٥ | Oct 16 | Pit | L | ۲ | 0 | 0 | 0 | 0.0 | 0.0 | 0 | 0 | 0 | 0 | 0 | 0 1 | 0 0 | 0 | 1 |
| Nov 5 | @ Dal | W | p D | 0 | 0 | 0 | 0.0 | 0.0 | 0 | 0 | 0 | 0 | 0 | 0 | n r |) 0 | 0 | Nov 1 | @ Cin | L | p | 0 | 0 | 0 | 0.0 | 0.0 | 0 | 0 | ٥ | 0 | 0 | 0 1 | 0 0 | 0 | 1 |
| Nov 11 | NE | W | p D | 3 | 2 | 1 | 0.0 | 0.0 | 0 | 0 | n | n | n | 0 | nr |) 0 | 0 | Nov 8 | @ Cin | W | p n | 0 | 0 | 0 | 0.0 | 0.0 | 0 | 0 | 0 | 0 | 0 | 0 1 | 0 0 | 0 | 2 |
| Nov 18 | @ Ind | Ľ | p D | 0 | 0 | 0 | 0.0 | 0.0 | 0 | 0 | 0 | 0 | n | 0 | o c |) 0 | 1 | Nov 12 | Ind | V V | р | 0 | 0 | 0 | 0.0 | 0.0 | 0 | 0 | 0 | 0 | 0 | 0 1 | 0 0 | 0 | 0 |
| Nov 26 | @ Hou | Ĺ | p D | 0 | 0 | 0 | 0.0 | 0.0 | 0 | 0 | ٥ | ٥ | ٥ | 0 | o t |) 0 | 0 | Nov 12 | @ Bal | W | г | 0 | 0 | 0 | 0.0 | 0.0 | 0 | 0 | 0 | 0 | 0 | 0 1 | 0 0 | 0 | 2 |
| Dec 2 | ₩ Hou NYJ | W | р | 0 | 0 | 0 | 0.0 | 0.0 | 0 | 0 | ٥ | n | ٥ | 0 | o l |) 0 | 0 | Nov 22 Nov 29 | @ Ind | W | p | 0 | 0 | 0 | 0.0 | 0.0 | 0 | 0 | 0 | 0 | 0 | 0 1 | 0 0 | 0 | 0 |
| Dec 2 | Jax | W | р | 0 | 0 | 0 | 0.0 | 0.0 | 0 | 0 | 0 | 0 | n | 0 | o t |) 0 | 1 | | | VV | p | 0 | 0 | - | | | 0 | 0 | 0 | 0 | 0 | 0 1 | 0 0 | 0 | 0 |
| Dec 0 | @ NYG | | р | 0 | 0 | 0 | 0.0 | 0.0 | 0 | 0 | ٥ | ٥ | ٥ | 0 | o t |) 0 | 2 | Dec 6 | Cle @ Jax | W | p | 0 | 0 | 0 | 0.0 | 0.0 | 0 | 0 | 0 | 0 | 0 | 0 1 | 0 0 | 0 | 1 |
| Dec 16 | Was | W | р | 0 | 0 | 0 | 0.0 | 0.0 | 0 | 0 | ٥ | 0 | ٥ | 0 | o l |) 0 | 0 | Dec 13 Dec 20 | @ Jax Det | VV | p | 0 | U | U | 0.0 | U.U | U | U | U | U | U | U | U U | U | ı |
| Dec 22 | Ind | V V | p n | 0 | 0 | 0 | 0.0 | 0.0 | 0 | 0 | ٥ | 0 | 0 | 0 | 0 0 | | 0 | | | | | | | | | | | | | | | | | | |
| Totals | illu | 0_7 | 16/0 | 6 | 3 | 3 | 0.0 | 0.0 | 0 | 0 | 0 | 0 | | • | 0 0 | | 10 | Dec 27 | @ GB | | | | | | | | | | | | | | | | |
| TOTALS | | J-1 | 10/0 | Ū | J | J | 0.0 | 0.0 | U | U | U | U | U | U | | , 0 | 10 | Jan 3 | @ Hou | 0.4 | 40/0 | 0 | 0 | ^ | 0.0 | 0.0 | 0 | ^ | ^ | | | _ | 0 0 | • | 0 |
| | | | | | | | | | | | | | | | | | | Totals | | 9-4 | 10/0 | 0 | 0 | 0 | 0.0 | 0.0 | 0 | 0 | 0 | 0 | 0 | 0 | 0 0 | 0 | 8 |

| | | | | | DA | TRIEN | БА | IE9 | NFL | . 31/ | 41115 | ШС | | | | | | | |
|-------|------------|-----|----|-----|------|-------|-----|-----|-----|--------------|-------|------|-------|----|----|-----|------|-----|-----|
| REGU | LAR SEASON | ı | | TAC | KLES | ; | | | | | INT | ERCE | PTIOI | NS | | FUN | /BLE | S | |
| Year | Team | GP | GS | Tot | Solo | Asst | Sk | Yds | QBP | TFL | No | Yds | Lg | TD | PD | FF | FR | Yds | SpT |
| 2013 | St. Louis | 15 | 0 | 0 | 0 | 0 | 0.0 | 0.0 | NA | NA | 0 | 0 | - | 0 | 0 | 0 | 0 | 0 | 4 |
| 2014 | St. Louis | 14 | 0 | 1 | 1 | 0 | 0.0 | 0.0 | NA | NA | 0 | 0 | - | 0 | 0 | 0 | 0 | 0 | 10 |
| 2015 | St. Louis | 15 | 0 | 3 | 2 | 1 | 0.0 | 0.0 | NA | NA | 0 | 0 | - | 0 | 1 | 0 | 1 | 0 | 10 |
| 2016 | Oakland | 16 | 0 | 3 | 3 | 0 | 0.0 | 0.0 | NA | NA | 0 | 0 | - | 0 | 0 | 0 | 0 | 0 | 7 |
| 2017 | Tennessee | 16 | 0 | 0 | 0 | 0 | 0.0 | 0.0 | 0 | 0 | 0 | 0 | 0 | 0 | 0 | 0 | 0 | 0 | 16 |
| 2018 | Tennessee | 16 | 0 | 6 | 3 | 3 | 0.0 | 0.0 | 0 | 0 | 0 | 0 | 0 | 0 | 0 | 0 | 0 | 0 | 10 |
| 2019 | Tennessee | 13 | 0 | 1 | 1 | 0 | 0.0 | 0.0 | 0 | 0 | 0 | 0 | 0 | 0 | 0 | 0 | 0 | 0 | 11 |
| 2020 | Tennessee | 10 | 0 | 0 | 0 | 0 | 0.0 | 0.0 | 0 | 0 | 0 | 0 | 0 | 0 | 0 | 0 | 0 | 0 | 8 |
| NFL T | otals | 115 | 0 | 14 | 10 | 4 | 0.0 | 0.0 | 0 | 0 | 0 | 0 | 0 | 0 | 1 | 0 | 1 | 0 | 76 |
| PLAY | OFFS | | | TAC | KLES | ; | | | | | INT | ERCE | PTIOI | NS | | FUN | /BLE | S | |

| PLAY | OFFS | | | TAC | KLES | i | | | | | INT | ERCE | PTIO | NS | | FUN | /IBLE | S | |
|-------|-----------|----|----|-----|------|------|-----|-----|-----|-----|-----|------|------|----|----|-----|-------|-----|-----|
| Year | Team | GP | GS | Tot | Solo | Asst | Sk | Yds | QBP | TFL | No | Yds | Lg | TD | PD | FF | FR | Yds | SpT |
| 2016 | Oakland | 1 | 0 | 0 | 0 | 0 | 0.0 | 0.0 | NA | NA | 0 | 0 | - | 0 | 0 | 0 | 0 | 0 | 1 |
| 2017 | Tennessee | 2 | 0 | 0 | 0 | 0 | 0.0 | 0.0 | 0 | 0 | 0 | 0 | 0 | 0 | 0 | 0 | 0 | 0 | 2 |
| 2019 | Tennessee | 3 | 0 | 0 | 0 | 0 | 0.0 | 0.0 | 0 | 0 | 0 | 0 | 0 | 0 | 0 | 0 | 0 | 0 | 2 |
| NFL T | otals | 6 | 0 | 0 | 0 | 0 | 0.0 | 0.0 | 0 | 0 | 0 | 0 | 0 | 0 | 0 | 0 | 0 | 0 | 5 |

Single-Game Highs

Tackles - 3 (Twice, last vs. New England 11/11/18) Fumble Recovery - 1 at Arizona (10/4/15) Passes Defensed - 1 at Cincinnati (11/29/15)

Playoff Single-Game Highs

Special Teams Tackles - 1 (Five times, last at Kansas City 1/19/20)

Additional Statistics

Blocked Field Goal - 1 (2014)

Touchdowns - 1 (11-yard fumble return at Houston, 10/13/13) Special Teams Forced Fumble - 1 vs. Jacksonville (11/24/19) Special Teams Fumble Recovery - 1 vs. Jacksonville (11/24/19)



CAMERON BATSON

WIDE RECEIVER = 5'8" = 175 LBS = COLLEGE: TEXAS TECH ACQUIRED: FREE AGENT - 2018 = NFL EXPERIENCE (NFL/TITANS): 3/3

HOMETOWN: OKLAHOMA CITY, OKLA.

GAMES PLAYED/GAMES STARTED: 20/3 (PLAYOFFS: 0/0)

PRO: The Titans signed Cameron Batson as a rookie free agent following the 2018 NFL Draft. The 5-foot-8-inch, 180-pounder is a shifty route-runner with good burst and run-after-catch ability. The Texas Tech product also has experience in the return game having brought back both kickoffs and punts during his collegiate career. In four seasons with the Red Raiders, Batson collected 157 receptions for 1,499 yards and 14 touchdowns, while returning 22 kickoffs for 417 yards and 65 punts for 394 yards.

CAREER HIGHLIGHTS:

• In 2018, Batson made the Titans' active roster out of training camp as a rookie free agent. He appeared in 11 games with two starts at wide receiver and posted eight catches for 82 yards.

TITANS TIDBITS:

- Batson was the valedictorian of his class at Millwood (Okla.) High School, and at Texas Tech, he graduated cum laude with his accounting degree in just over three years. His valedictorian speech – he had 52 in his graduating class – focused on his class, along with his past, and his journey.
- Batson wasn't necessarily expecting to make the team's 53-man roster as a rookie free agent in 2018. So when he walked into general manager Jon Robinson's office during cutdown day, he was expecting the worst. But things took a nice turn, and then something happened even the GM had never experienced before. Robinson told Batson he'd made the team's 53-man roster, and an impromptu prayer broke out. "I sat there and prayed," Batson said, "and Jon bowed his head with me. He said, "That's the first time anyone had ever done that.' ... I just wanted to give God the glory, with everything that is going on good or bad, because without Him nothing is possible."
- He has a dog named Kookie, and runs an Instagram account for her @ms.kookiemonster.
- Batson was roommates with Kansas City Chiefs quarterback Patrick Mahomes at Texas Tech.

CAREER TRANSACTIONS:

- The Oklahoma City, Okla., native was signed by the Titans as an undrafted free agent on May 11, 2018.
- Waived by the Titans on Sept. 17, 2018 and signed to the team's practice squad a day later.
- Signed by the Titans to their active roster from the practice squad on Oct. 10, 2018.
- Waived by the Titans on Sept. 7, 2020 and signed to the team's practice squad two days later.
- Activated from the practice squad to the active roster standard elevation on Sept. 19, 2020.
- Activated from the practice squad to the active roster COVID-19 replacement on Oct. 17, 2020.
- Signed by the Titans to their active roster from the practice squad on Nov. 7, 2020.

SEASON RECAPS:

2020 (9/1): Scored his first career touchdown against Cleveland (12/6/20).
Against Jacksonville (9/20), returned to the lineup for the first time since 2018 and snared two passes for 26 yards. Rushed once for 11 yards on a jet sweep.

- At Minnesota (9/27), started at wide receiver.
- Against Houston (10/18), played as a reserve at wide receiver and hauled in one reception for 13 yards.

- Against Chicago (11/8), played as a reserve at wide receiver and caught one pass for six yards. Registered his first career kickoff return for 23 yards in the fourth quarter.
- Against Indianapolis (11/12), played as a reserve at wide receiver and snared two passes for eight yards. Returned two kickoffs for 60 yards. Kickstarted the Titans' initial touchdown drive with a 35-yard return on the opening kickoff of the game.
- At Baltimore (11/22), saw action as a reserve at wide receiver and caught two passes for 21 yards. Rushed for four yards on a direct snap. Returned three kickoffs for 47 yards. Kept the Titans' opening scoring drive alive with a 14-yard catch on third-and-11 in the first stanza.
- At Indianapolis (11/29), played as a reserve at wide receiver and rushed once for five yards out of the Wildcat formation. Returned one kickoff for 18 yards. Extended the Titans' fourth touchdown drive by taking a direct snap and gaining five yards off right end on third-and-one late in the second quarter.
- Against Cleveland (12/6), saw action as a reserve at wide receiver and caught three passes for 14 yards with his first career touchdown reception. Returned four kickoffs for 83 yards. Made a leaping eight-yard touchdown grab along the sideline in the end zone for his first career score with less than a minute remaining in the contest.
- At Jacksonville (12/13), played as a reserve at wide receiver and on special teams.

2019 (0/0, 0/0): Spent the entire season on injured reserve after getting injured during training camp.

2018 (11/2): Appeared in 11 games with two starts at wide receiver as a rookie and recorded eight receptions for 82 yards. Carried the ball once for one yard. Returned three punts for four yards. Collected a special teams tackle on coverage units. Was inactive for two games. Spent three weeks on the team's practice squad. Saw action in his first career NFL game against Baltimore (10/14/18). Made his first career reception at L.A. Chargers in London (10/21/18). Made his first career start at Indianapolis (11/18/18).

- Against Baltimore (10/14), made his NFL debut as a reserve on special teams and returned one punt for zero yards.
- At Los Angeles Chargers in London (10/21), played as a reserve at wide receiver and hauled in his first NFL reception for no gain.
- At Dallas (11/5), saw action as a reserve at wide receiver and hauled in two receptions for 21 yards. Kept the Titans' second touchdown drive alive with a 12-yard grab on third-and-seven in the second quarter.
- Against New England (11/11), played as a reserve at wide receiver and collected two receptions for 36 yards. Hauled in a 26-yard reception with a toe-drag catch along the sideline in the third quarter.
- At Indianapolis (11/18), made his first career start at wide receiver and caught one pass for five yards. Rushed once for one yard.
- At Houston (11/26), saw action as a reserve at wide receiver and hauled in one reception for 13 yards. Collected a special teams stop on coverage units
- Against N.Y. Jets (12/2), started at wide receiver and caught one pass for seven yards.

COLLEGE:

- Appeared in 50 games over four seasons at Texas Tech and totaled 157 receptions for 1,499 yards and 14 touchdowns. Also returned 22 kickoffs for 417 yards and returned 65 punts for 394 yards.
- As a senior (2017), saw action in all 13 games with nine starts. Set a single-season career-high with 924 all-purpose yards. Caught 59 passes

for 487 yards and five touchdowns. Returned 14 kicks for 308 yards and 17 punts for 91 yards. Also rushed six times for 38 yards. Named a semifinalist for the Campbell Award given to the best football scholar-athlete in the nation and named first-team Academic All-Big 12.

- As a junior (2016), appeared in all 12 games with 10 starts and his 60 receptions ranked second on the team and his 644 receiving yards ranked fourth on the squad. Scored eight touchdowns on the season. Returned 13 kickoffs for 308 yards and 17 punts for 157 yards. Named first-team Academic All-Big 12.
- As a sophomore (2015), saw action in all 13 games and finished the season with 29 receptions for 327 yards and one touchdown. Returned 13 punts for 81 yards. Named Academic All-Big 12 first-team honoree.
- As a true freshman (2014), played in 12 games and tallied nine receptions for 41 yards. Returned 18 punts for 65 yards.
- Graduated cum laude with a degree in accounting in 2017 from Texas Tech.

PERSONAL:

- Attended Millwood (Okla.) High School where he was named the Oklahoma Gatorade State Player of the Year and The Oklahoman's firstteam All-State selection.
- As a senior, passed for over 2,000 yards, rushed for over 1,200 yards and returned four punts for touchdowns. As a defensive back, tallied 48 tackles and 19 career interceptions, including five interceptions he returned for touchdowns.
- Helped guide his high school basketball team to a state championship as a junior.
- Son of Ericka Batson and Willie Batson III and has twin sisters, Caira and

Carmen

- Follow Batson on Twitter at @KillaCam_3_.
- Follow Batson on Instagram at @Camb_13.
- Born Cameron Malik Batson on Dec. 20, 1995 in Oklahoma City, Okla.

| 2018 Ten | nesse | e Titans | | | RE | CEIVING | | | | 2020 Ten | nesse | e Titans | | | RE | CEIVING | | | |
|----------|-------|----------|-----|------|----|---------|------|----|----|----------|-------|----------|-----|-----|----|---------|------|----|----|
| Date | | Орр. | W/L | P/S | No | Yds | Avg | Lg | TD | Date | | Орр. | W/L | P/S | No | Yds | Avg | Lg | TD |
| Sept 9 | @ | Mia | L | IA | | | | | | Sept 14 | @ | Den | W | PS | | | | | |
| Sept 16 | | Hou | W | IA | | | | | | Sept 20 | | Jax | W | р | 2 | 26 | 13.0 | 18 | 0 |
| Sept 23 | @ | Jax | W | PS | | | | | | Sept 27 | @ | Min | W | S | 0 | 0 | - | 0 | 0 |
| Sept 30 | | Phi | W | PS | | | | | | Oct 13 | | Buf | W | R/C | | | | | |
| Oct 7 | @ | Buf | L | PS | | | | | | Oct 18 | | Hou | W | р | 1 | 13 | 13.0 | 13 | 0 |
| Oct 14 | | Bal | L | р | 0 | 0 | - | 0 | 0 | Oct 25 | | Pit | L | PS | | | | | |
| Oct 21 | @ | LAC | L | p | 1 | 0 | 0.0 | 0 | 0 | Nov 1 | @ | Cin | L | PS | | | | | |
| Nov 5 | @ | Dal | W | р | 2 | 21 | 10.5 | 12 | 0 | Nov 8 | | Chi | W | р | 1 | 6 | 6.0 | 6 | 0 |
| Nov 11 | | NE | W | р | 2 | 36 | 18.0 | 26 | 0 | Nov 12 | | Ind | L | р | 2 | 8 | 4.0 | 5 | 0 |
| Nov 18 | @ | Ind | L | S | 1 | 5 | 5.0 | 5 | 0 | Nov 22 | @ | Bal | W | р | 2 | 21 | 10.5 | 14 | 0 |
| Nov 26 | @ | Hou | L | р | 1 | 13 | 13.0 | 13 | 0 | Nov 29 | @ | Ind | W | р | 0 | 0 | - | 0 | 0 |
| Dec 2 | | NYJ | W | S | 1 | 7 | 7.0 | 7 | 0 | Dec 6 | | Cle | L | р | 3 | 14 | 4.7 | 8t | 1 |
| Dec 6 | | Jax | W | р | 0 | 0 | - | 0 | 0 | Dec 13 | @ | Jax | W | р | 0 | 0 | - | 0 | 0 |
| Dec 16 | @ | NYG | W | p | 0 | 0 | - | 0 | 0 | Dec 20 | | Det | | | | | | | |
| Dec 22 | | Was | W | p | 0 | 0 | - | 0 | 0 | Dec 27 | @ | GB | | | | | | | |
| Dec 30 | | Ind | L | p | 0 | 0 | - | 0 | 0 | Jan 3 | @ | Hou | | | | | | | |
| Totals | | | 9-7 | 11/2 | 8 | 82 | 10.3 | 26 | 0 | Totals | | | 9-4 | 9/1 | 11 | 88 | 8.0 | 18 | 1 |

| REGU | LAR SEASON | | | | REC | EIVING | | | | RUSH | IING | | | |
|-------|------------|----|----|----|-----|--------|----------|-------|-----|------|------|----|----|--|
| Year | Team | GP | GS | No | Yds | Avg | Lg | TD | Att | Yds | Avg | Lg | TD | |
| 2018 | Tennessee | 11 | 2 | 8 | 82 | 10.3 | 26 | 0 | 1 | 1 | 1.0 | 1 | 0 | |
| 2019 | | | 0 | | | Inj | ured Res | serve | | | | | | |
| 2020 | Tennessee | 9 | 1 | 11 | 88 | 8.0 | 18 | 1 | 4 | 20 | 5.0 | 11 | 0 | |
| NFL T | otals | 20 | 3 | 19 | 170 | 8.9 | 26 | 1 | 5 | 21 | 4.2 | 11 | 0 | |

CAMERON BATSON'S NFL STATISTICS

| REGU | LAR SEASON | | Pl | JNT RET | URNS | | | KIC | CKOFF RE | TURNS | | | |
|-------|------------|----|----|---------|------|----------|-------|-----|----------|-------|----|----|--|
| Year | Team | No | FC | Yds | Avg | Lg | TD | No | Yds | Avg | Lg | TD | |
| 2018 | Tennessee | 3 | 1 | 4 | 1.3 | 5 | 0 | 0 | 0 | - | 0 | 0 | |
| 2019 | Tennessee | | | | Inju | ured Res | serve | | | | | | |
| 2020 | Tennessee | 0 | 0 | 0 | - | 0 | 0 | 11 | 231 | 21.0 | 35 | 0 | |
| NFL T | otals | 3 | 1 | 4 | 1.3 | 5 | 0 | 11 | 231 | 21.0 | 35 | 0 | |

Single-Game Highs

Receptions - 3 vs. Cleveland (12/6/20)

Receiving Yards - 36 vs. New England (11/11/18)

Long Reception - 26 vs. New England (11/11/18)

Receiving Touchdown - 1 vs. Cleveland (12/6/20)

Rushes - 1 (Five times, last vs. Cleveland 12/6/20)

Rushing Yards - 11 vs. Jacksonville (9/20/20)

Long Rush - 11 vs. Jacksonville (9/20/20)

Kickoff Returns - 4 vs. Cleveland (12/6/20)

Kickoff Return Yards - 83 vs. Cleveland (12/6/20)

Kickoff Return Long - 35 vs. Indianapolis (11/12/20)

Punt Returns - 2 vs. Jacksonville (12/6/18)


Punt Return Yards - 4 vs. Jacksonville (12/6/18)

Punt Return Long - 5 vs. Jacksonville (12/6/18)

Additional Career Statistics

Special Teams Tackles - 1 (2018)

Fumble Recovery - 1 (2020)





FULLBACK/RUNNING BACK • 6'0" • 233 LBS • COLLEGE: VANDERBILT ACQUIRED: FREE AGENT - 2019 • NFL EXPERIENCE (NFL/TITANS): 2/2 HOMETOWN: NEW MARKET, ALA.

GAMES PLAYED/GAMES STARTED: 18/9 (PLAYOFFS: 3/1)

PRO: The Titans signed fullback/running back Khari Blasingame off the Minnesota Vikings' practice squad during the 2019 season to provide depth in the backfield and on special teams. Blasingame originally signed with the Vikings as a rookie free agent following the 2019 NFL Draft and spent the first 10 weeks of his rookie campaign on the team's practice squad. The 6-foot, 233-pounder amassed 997 rushing yards and 15 rushing scores as well as 35 catches for 380 yards and two receiving touchdowns during his collegiate career at Vanderbilt.

TITANS TIDBITS:

- Blasingame enjoys playing the saxophone.
- Blasingame originally started his Vanderbilt career at linebacker before transitioning to running back as a sophomore in 2016.
- After his football career, Blasingame's goal is to become the CEO of a
 hospital or health care system. Once there, he wants to focus on improving
 health care outcomes for disadvantaged populations. He earned his
 undergraduate degree in medicine, health and society from Vanderbilt in
 2017 and is working towards master's degree in education, after playing
 his final collegiate season in 2018 as a graduate student.

CAREER TRANSACTIONS:

- The New Market, Ala., native was originally signed by the Minnesota Vikings as a rookie free agent on May 3, 2019.
- Waived by the Vikings on Aug. 31, 2019 and signed to the team's practice squad a day later.
- Signed by the Titans to their active roster from the Minnesota Vikings' practice squad on Nov. 13, 2019.

SEASON RECAPS:

2020 (12/6 - Tennessee): Has tied for the team lead in special teams tackles twice in 2020 (vs. IND, vs. CLE).

- At Denver (9/14), saw action as a reserve at fullback and snared one catch for five yards.
- Against Jacksonville (9/20), started at fullback and saw action on special teams.
- At Minnesota (9/27), played as a reserve at fullback and helped the Titans collect 134 yards on the ground.
- Against Buffalo (10/13), missed the game while on reserve/COVID-19.
- Against Houston (10/18), started at fullback and helped open holes for Titans' rushers to gain 263 yards on the ground, including 212 rushing yards by Derrick Henry.
- Against Pittsburgh (10/25), played as a reserve at fullback and on special teams
- At Cincinnati (11/1), saw action as a reserve at fullback and snared a reception for five yards. Returned one kickoff for 11 yards
- Against Chicago (11/8), started at fullback.
- Against Indianapolis (11/12), started at fullback and snared one pass for 13 yards. Registered a special teams tackle on coverage units.
- At Baltimore (11/22), started at fullback and helped open holes for Titans' ball carriers to gain 173 yards on the ground.
- At Indianapolis (11/29), started at fullback and blocked for Titans' rushers to gain 229 yards on 45 carries.
- Against Cleveland (12/6), played as a reserve at fullback and on special teams. Tied for the team lead with a special teams stop on coverage units.
- At Jacksonville (12/13), saw action at fullback and helped open holes for Titans' rushers to gain 249 yards on the ground, including a 215-yard performace by Derrick Henry.

- 2019 (6/3, 3/1 Tennessee): Saw action in six games with three starts at fullback during his rookie campaign. Caught four passes for 54 yards and collected two special teams tackles. Played in all three postseason contests with a start at fullback and notched two special teams tackles and a forced fumble on coverage units. Spent the first 10 weeks of the season on the Minnesota Vikings' practice squad before being signed by the Titans to their active roster on Nov. 13, 2019. Tied for the team lead in special teams tackles twice in 2019 (at IND, at NE). Made his first career start in his NFL debut against Jacksonville (11/24/19).
- Against Jacksonville (11/24), started at fullback in his NFL debut.
 Notched a special teams tackle on coverage units.
- At Indianapolis (12/1), played as a reserve at fullback and on special teams. Tied for the team lead with a special teams tackle on coverage units.
- At Oakland (12/8), saw action as a reserve at fullback and snared two receptions for 47 yards. Helped open holes for Titans' rushers to gain 161 yards on the ground. Set up the Titans' opening score with his first career catch, a 24-yard reception, in the first quarter. Got the Titans offense some breathing room with a 23-yard catch to the Tennessee 34-yard line in the third quarter.
- Against Houston (12/15), played as a reserve at fullback and caught one pass for no gain.
- Against New Orleans (12/22), started at fullback and helped the Titans amass 149 rushing yards on 26 carries.
- \bullet At Houston (12/29), started at fullback and caught one pass for seven yards. Helped open holes for Titans' rushers to gain 245 yards on the ground.
- At New England (1/4), started at fullback in his first career postseason game and blocked for Derrick Henry to amass 182 rushing yards. Tied for the team lead with a special teams tackle and a forced fumble on coverage units.
- At Baltimore (1/11), played as a reserve at fullback and helped open holes for Derrick Henry to collect a franchise postseason record 195 yards on the ground. Played as a reserve on special teams and collected a tackle on coverage units.
- At Kansas City (1/19), saw action as a reserve at fullback and on special teams.

COLLEGE:

- Helped revitalize Vanderbilt's football program, advancing to Independence Bowl against N.C. State in 2016 and Texas Bowl against Baylor in 2018. Capped his collegiate career with CoSIDA Academic All-District honors in 2017 and 2018 and SEC Academic Honor Roll recognition from 2015-17.
- As a graduate student (2018), played in all 13 games with two starts and rushed for 401 yards and five touchdowns on 96 attempts, while adding 25 receptions for 320 yards and a score.
- As a junior (2017), participated in 11 games with one start at running back.
 As the top reserve to Commodores all-time leading rusher Ralph Webb, produced 147 yards on 45 carries.
- As a sophomore (2016), after moving from linebacker to running back in spring drills, played in all 13 games at running back and on special team return units. Finished the season second on the squad with 449 rushing yards and 10 rushing touchdowns on 97 carries. Also registered four receptions.
- As a redshirt freshman (2015), played in 11 games, contributing at inside linebacker and on special teams.
- In 2014, did not see action as a true freshman.
- Earned an undergraduate degree in medicine, health and society from

Vanderbilt in May 2017, and is currently working toward a Master's of | • Son of Stanley and Tara Blasingame and has an older sister, Camara. Education from Vanderbilt's Peabody College.

- Born Khari Thomas Blasingame on July 1, 1996 in Huntsville, Ala.

PERSONAL:

- Named second team All-State as a defensive back at Buckhorn
- Also rushed for 966 yards and 10 touchdowns.
- Started at cornerback during junior and sophomore seasons.
- · Played baseball and did sprints and jumps on the track and field squad at
- · Served as school ambassador and member of National Honor Society.

| (Huntsville, Ala.) High School. | |
|--|---|
| • As a senior, posted 64 solo tackles and pair of interceptions as a safety. | ı |

| | | | | | | | KH | AR | RIE | BLA | SII | NG | AM | E'S (| ЭA | ME | -B | Y-G | AN | ΙE | | | | | | | | |
|----------|-------------|-----|-----|-----|-----|-------|----|----|-----|-----|--------|----|----|---------|------|---------|-----|--------|-----|-----|-------|----|----|----|-----|---------|----|----|
| 2019 Te | nnessee Tit | ans | | | RU | SHING | | | | R | ECEIVI | NG | | 2020 Te | nnes | see Tit | ans | | | RU | SHING | | | | R | ECEIVII | NG | |
| Date | Орр | W/L | P/S | Att | Yds | Avg | Lg | TD | No | Yds | Avg | Lg | TD | Date | | Opp | W/L | P/S | Att | Yds | Avg | Lg | TD | No | Yds | Avg | Lg | TD |
| Nov 24 | Jax | W | S | 0 | 0 | - | 0 | 0 | 0 | 0 | - | 0 | 0 | Sept 14 | @ | Den | W | р | 0 | 0 | - | 0 | 0 | 1 | 5 | 5.0 | 5 | 0 |
| Dec 1 | @ Ind | W | p | 0 | 0 | - | 0 | 0 | 0 | 0 | - | 0 | 0 | Sept 20 | | Jax | W | S | 0 | 0 | - | 0 | 0 | 0 | 0 | - | 0 | 0 |
| Dec 8 | @ Oak | W | p | 0 | 0 | - | 0 | 0 | 2 | 47 | 23.5 | 24 | 0 | Sept 27 | @ | Min | W | р | 0 | 0 | - | 0 | 0 | 0 | 0 | - | 0 | 0 |
| Dec 15 | Hou | L | p | 0 | 0 | - | 0 | 0 | 1 | 0 | 0.0 | 0 | 0 | Oct 13 | | Buf | W | R/C | | | | | | | | | | |
| Dec 22 | NO | L | S | 0 | 0 | - | 0 | 0 | 0 | 0 | - | 0 | 0 | Oct 18 | | Hou | W | S | 0 | 0 | - | 0 | 0 | 0 | 0 | - | 0 | 0 |
| Dec 29 | @ Hou | W | S | 0 | 0 | - | 0 | 0 | 1 | 7 | 7.0 | 7 | 0 | Oct 25 | | Pit | L | р | 0 | 0 | - | 0 | 0 | 0 | 0 | - | 0 | 0 |
| Totals | | 4-2 | 6/3 | 0 | 0 | - | 0 | 0 | 4 | 54 | 13.5 | 24 | 0 | Nov 1 | @ | Cin | L | p | 0 | 0 | - | 0 | 0 | 1 | 5 | 5.0 | 5 | 0 |
| Playoffs | | | | | | | | | | | | | | Nov 8 | | Chi | W | Š | 0 | 0 | - | 0 | 0 | 0 | 0 | - | 0 | 0 |
| Jan 4 | @ NE | W | S | 0 | 0 | - | 0 | 0 | 0 | 0 | - | 0 | 0 | Nov 12 | | Ind | L | S | 0 | 0 | - | 0 | 0 | 1 | 13 | 13.0 | 13 | 0 |
| Jan 11 | @ Bal | W | p | 0 | 0 | - | 0 | 0 | 0 | 0 | - | 0 | 0 | Nov 22 | @ | Bal | W | S | 0 | 0 | - | 0 | 0 | 0 | 0 | - | 0 | 0 |
| Jan 19 | @ KC | L | p | 0 | 0 | - | 0 | 0 | 0 | 0 | - | 0 | 0 | Nov 29 | @ | Ind | W | S | 0 | 0 | - | 0 | 0 | 1 | 16 | 16.0 | 16 | 0 |
| Totals | | 2-1 | 3/1 | 0 | 0 | | 0 | 0 | 0 | 0 | - | 0 | 0 | Dec 6 | | Cle | L | р | 0 | 0 | - | 0 | 0 | 0 | 0 | - | 0 | 0 |
| | | | | | | | | | | | | | | Dec 13 | @ | Jax | W | p p | 0 | 0 | - | 0 | 0 | 0 | 0 | - | 0 | 0 |
| | | | | | | | | | | | | | | Dec 20 | | Det | | | | | | | | | | | | |
| | | | | | | | | | | | | | | Dec 27 | @ | GB | | | | | | | | | | | | |
| | | | | | | | | | | | | | | Jan 3 | @ | Hou | | | | | | | | | | | | |
| | | | | | | | | | | | | | | Totals | | | 9-4 | 12/6 | 0 | 0 | | 0 | 0 | 4 | 39 | 9.8 | 16 | 0 |
| | | | | | | | | | | | | | | | | | | | | | | | | | | | | |
| | | | | | | | | | | | | | | | | | | | | | | | | | | | | |

| | | | K | HARI | BLAS | INGAI | ME'S | NFL S1 | ATIST | ICS | | | | |
|-------|-----------------------|----|----|------|------|-------|------|--------|-------|------|-------|----|----|--|
| REGU | LAR SEASON | | | | RUSI | HING | | | | RECE | IVING | | | |
| Year | Team | GP | GS | No | Yds | Avg | Lg | TD | Att | Yds | Avg | Lg | TD | |
| 2019 | Tennessee | 6 | 3 | 0 | 0 | 0.0 | - | 0 | 4 | 54 | 13.5 | 24 | 0 | |
| 2020 | Tennessee | 12 | 6 | 0 | 0 | - | 0 | 0 | 4 | 39 | 9.8 | 16 | 0 | |
| NFL T | otals | 18 | 9 | 0 | 0 | - | 0 | 0 | 8 | 93 | 11.6 | 24 | 0 | |
| PLAY | OFFS | | | | RUSI | HING | | | | RECE | IVING | | | |
| Year | PLAYOFFS ⁄ear Team | | GS | Att | Yds | Avg | Lg | TD | No | Yds | Avg | Lg | TD | |
| 2019 | Tennessee | 3 | 1 | 0 | 0 | 0.0 | - | 0 | 0 | 0 | 0.0 | - | 0 | |
| NFL T | otals | 3 | 1 | 0 | 0 | 0.0 | - | 0 | 0 | 0 | 0.0 | - | 0 | |

Single-Game Highs

Receptions - 2 at Oakland (12/8/19) Receiving Yards - 47 at Oakland (12/8/19) Long Reception - 24 at Oakland (12/8/19)

Additional Statistics

Special Teams Tackles - 2 (2019) Kickoff Returns - 1 for 11 yards at Cincinnati (11/1/20)

Additional Playoff Statistics

Special Teams Tackles - 2 (2019), 2 (2020) Special Teams Forced Fumble - 1 at New England (1/4/20)





PRO: The Titans signed Aaron Brewer as a rookie free agent following the 2020 NFL Draft. The 6-foot-1-inch, 274-pounder appeared in 48 games with 47 consecutive starts over four seasons (2016-19) at Texas State. The Dallas, Texas native brings versatility to the offensive line room, having made starts at center, left guard, right guard, left tackle and right tackle.

TITANS TIDBITS:

 As an extremely versatile athlete, Brewer has even taught himself to do backflips.

CAREER TRANSACTIONS:

• The Dallas, Texas native was signed by the Titans as a rookie free agent on May 7, 2020.

SEASON RECAPS:

2020 (9/1): Made his NFL debut at Denver (9/14/20). Started his first career NFL contest at Baltimore (11/22/20).

- At Denver (9/14), saw action as a reserve in his first NFL contest.
- Against Jacksonville (9/20), dressed but did not play.
- At Minnesota (9/27), was inactive.
- Against Buffalo (10/13), saw limited action as a reserve tight end in the jumbo package.
- Against Houston (10/18), suited up but did not play.
- Against Pittsburgh (10/25), saw limited action as an extra lineman on goalline packages.
- At Cincinnati (11/1), dressed but did not play.
- Against Chicago (11/8), saw action as a reserve on special teams.
- Against Indianapolis (11/12), played as a reserve at center late in the game and as an extra tight end.
- At Baltimore (11/22), made his first career NFL start at left guard and helped open holes for Titans' ball carriers to gain 173 yards on the ground.
- At Indianapolis (11/29), saw action as an extra tight end in goalline packages.
- Against Cleveland (12/6), saw action as an extra tight end in shortyardage formations.
- At Jacksonville (12/13), played as a reserve at left guard in the second half.

COLLEGE:

- In four seasons at Texas State (2016-19), appeared in 48 games with 47 consecutive starts along the offensive line. Brewer recorded starts at center, left guard, right guard, left tackle and right tackle.
- As a senior (2019), started all 12 games at right tackle. Earned All-Sun Belt second team recognition.
- As a junior (2018), started 12 games with six starts at center and six starts at left tackle. Named to the All-Sun Belt first team Offense by Pro Football Focus and earned honorable mention All-Sun Belt recognition by the league's coaches and media.
- As a sophomore (2017), started all 12 games on the offensive line. Made five starts at center, five games at right guard and two games at left tackle.

Earned All-Sun Belt second team honors by Phil Steele and All-Sun Belt third team recognition by the league's coaches and media.

- At Arkansas State (11/18), caught one pass for seven yards.
- As a freshman (2016), played in 12 games and made 11 starts on the offensive line. Started seven games at left guard and four games at center. Earned All-Sun Belt third team honors by Phil Steele and All-Sun Belt honorable mention recognition by the league's coaches and media.
- · Majored in general studies at Texas State.

PERSONAL:

- Attended Skyline (Texas) High School where he earned All-District 9-6A
 First-Team honors at guard.
- · Rated a two-star recruit by Rivals.
- Also competed in track and field.
- Son of Thedra and Keith Brewer.
- Follow Brewer on Twitter and Instagram @bigtime_ab.
- Born Aaron Jamal Brewer on Oct. 28, 1997 in Dallas, Texas.

AARON BREWER'S NFL STATISTICS

REGULAR SEASON


| Year | Team | GP | GS |
|-------|-----------|----|----|
| 2020 | Tennessee | 9 | 1 |
| NFL T | otals | 9 | 1 |

Starts Breakdown:

2020 - LG 1

Additional Career Statistics

Misc. Tackles -



A.J. BROWN

WIDE RECEIVER • 6'1" • 226 LBS • COLLEGE: MISSISSIPPI
ACQUIRED: 2ND ROUND - 2019 • NFL EXPERIENCE (NFL/TITANS): 2/2

HOMETOWN: STARKVILLE, MISS.

GAMES PLAYED/GAMES STARTED: 27/20 (PLAYOFFS: 3/3)

PRO: The Titans selected A.J. Brown in the second round (51st overall) of the 2019 NFL Draft. The 6-foot-1-inch, 226-pounder owns a complete skill set as a wide receiver, excelling in route-running, blocking, and the ability to get open and catch the ball. As a rookie in 2019, he led all NFL rookies in receiving yards (1,051) and total touchdowns (nine), while his 20.2-yard receiving average ranked second among all players behind only Los Angeles Chargers veteran Mike Williams (20.4).

CAREER HIGHLIGHTS:

- In 2019, Brown led the Titans in every major receiving category, totaling 52 catches for 1,051 yards and eight touchdowns. Among all rookies in franchise history, he ranked third in receiving yards and fifth in receptions, and he tied for the third-highest receiving touchdown total.
- Brown led the 2019 NFL rookie class in receiving yards and total touchdowns, and he tied for the rookie lead in touchdown receptions. He also placed fifth among rookies in receptions. Among all NFL players in 2019—rookies and veterans—Brown finished second in receiving average (20.2), behind only the Los Angeles Chargers' Mike Williams (20.4).
- In his first NFL game at Cleveland on Sept. 8, 2019, he recorded three catches for 100 yards, becoming the franchise's first player with 100 receiving yards in his first career game since Sid Blanks on Sept. 12, 1964.
 In 2018, Brown started all 12 games in his final season at Ole Miss and set school single-season records in receiving yards (1,320) and catches (85). He led the SEC in both categories.

TITANS TIDBITS:

- Brown was selected in the 19th round of the 2016 Major League Baseball Draft by the San Diego Padres as a centerfielder, and he participated in the team's extended spring training program each summer from 2016-18.
- He has a dog, Bentley Juan Brown, and runs an Instagram account for him @bentleyjuan1.
- During a pre-draft visit to San Francisco, Brown was able to link up and work out with Hall of Fame NFL receiver and fellow Mississippian Jerry Rice. Rice took Brown on the horse trail at Edgewood Park in Redwood City, known as one of Rice's training sites, where the pair ran hills as part of their work out. Brown's hometown Starkville, Miss., and Rice's hometown Crawford, Miss., are a 30-minute drive apart.
- In every sport Brown played growing up, he wore jersey No. 1.
- Brown names the 2017 Egg Bowl as his most memorable college football moment. "Playing against Mississippi State in my hometown," he says, "Everything was great. We won, and I had six catches for 167 yards and one touchdown." After reaching the end zone, Brown yelled to the crowd, "This is my city."
- Brown briefly stopped playing football during junior high and his freshman year of high school. He returned to the field his sophomore year after his high school coach suggested he play again.
- He enjoys shooting pool in his free time.
- His transition from college to the pros was made easier due to his older sister, Reva, already living in Nashville before he was drafted by the Titans.

CAREER TRANSACTIONS:

• The Starkville, Miss., native was selected by the Titans in the second round (51st overall) the 2019 NFL Draft.

SEASON RECAPS:

2020 (11/9): Leads the team with nine receiving touchdowns and 837 receiving yards. Ranks second on the squad with 51 receptions. Has led or

tied for the team lead in receptions five times in 2020 (vs. BUF, vs. PIT, vs. CHI, at IND, at JAX). Has led the team in receiving yards five times in 2020 (vs. BUF, vs. PIT, vs. CHI, at IND, at JAX). Has seven career 100-yard receiving performances, including three in 2020 (vs. PIT, vs. CHI, at JAX). Became the franchise's third player to eclipse 1,500 career receiving yards before his 24th birthday at 23 years and 131 days old against Chicago (11/8/20). Became the fourth player in franchise history with at least eight touchdown receptions in back-to-back seasons,

- At Denver (9/14), started at wide receiver and hauled in five passes for 39 yards.
- Against Jacksonville (9/20), was inactive.
- At Minnesota (9/27), was inactive.
- Against Buffalo (10/13), returned to the lineup as a reserve at wide receiver and led the team with seven receptions and 82 receiving yards with a touchdown. Got the Titans on the board early in the first quarter by getting open down the left sideline for a 16-yard touchdown grab in the end zone. Extended the Titans' third touchdown drive by drawing a defensive pass interference penalty on third-and-four late in the second quarter.
- Against Houston (10/18), started at wide receiver and snared five passes for 58 yards with two touchdowns. Registered the 10th and 11th touchdown receptions of his career. In doing so, he became the franchise's first player since the 1970 AFL-NFL merger to reach 10 career touchdown receptions in less than 20 career games. Increased the Titans lead to 14-0 with a six-yard touchdown reception late in the opening quarter. Sent the game to overtime with a seven-yard touchdown grab in the end zone with four seconds left to play in regulation.
- Against Pittsburgh (10/25), started at wide receiver and led the team with career-high tying 153 yards on six catches with a touchdown. Got open over the middle and hauled in a 73-yard catch-and-run touchdown in the third quarter.
- At Cincinnati (11/1), started at wide receiver and collected four receptions for 24 yards with a touchdown. Cut the Bengals' lead to 24-14 by breaking tackles on the way to a nine-yard touchdown reception in the fourth quarter.
- Against Chicago (11/8), started at wide receiver and led the team with four catches and 101 receiving yards with a score. Set up the Titans' opening field goal with a 38-yard catch-and-run reception down to the Bears' 28-yard line in the first quarter. Extended the Titans' first touchdown drive with a 17-yard catch on third-and-six in the second quarter. Got open down the left sideline and hauled in a 40-yard touchdown strike for a 10-0 advantage in the second stanza.
- Against Indianapolis (11/12), saw action as a reserve at wide receiver and caught one pass for 21 yards.
- At Baltimore (11/22), started at wide receiver and snared four receptions for 62 yards with a score. Drew a 39-yard pass interference penalty during the Titans' opening scoring drive in the first quarter. Bulldozed his way into the end zone for a 14-yard touchdown on third-and-10 with 2:26 remaining in the fourth quarter.
- At Indianapolis (11/29), started at wide receiver and led the team with four catches and 98 receiving yards with a touchdown. Scored another touchdown on a 42-yard kickoff return. Became the first player in franchise history with a receiving touchdown and a kickoff return touchdown in the same game. Gave the Titans a 14-7 advantage by getting loose over the middle for a 69-yard catch-and-run touchdown late in the opening stanza. Sealed the victory by hauling in an onside kick and racing 42 yards for a touchdown late in the fourth quarter.
- Against Cleveland (12/6), started at wide receiver and grabbed four receptions for 87 yards. Set up the Titans' first score with a 40-yard catch over the middle early in the second guarter.
- At Jacksonville (12/13), started at wide receiver and led the team with

seven catches and 112 receiving yards with a touchdown. Gave the Titans an early 7-0 lead with a one-handed grab for 37-yard touchdown reception on a flea-flicker in the first quarter. Reached 100 career receptions on a 13-yard reception in the second quarter.

2019 (16/11, 3/3): Received all-rookie first team honors from the Pro Football Writers Association. Appeared in all 16 games with 11 starts at wide receiver. Led the team with 52 receptions, 1,051 receiving yards and eight receiving touchdowns. Led all NFL rookies with 1,051 receiving yards, ranked fifth among all rookies with 52 receptions and tied for first among all NFL rookies with eight touchdown receptions. Led all NFL rookies with five 100-yard receiving games in 2019. His 20.2-yard receiving average in 2019 ranked second among all qualifying NFL players. Also rushed three times for 60 yards with a rushing score. Started all three postseason contests and notched five catches for 64 yards to go along with one rush for nine yards. Led the team in receiving yards eight times (at CLE, at ATL, at CAR, vs. JAX, at IND, at OAK, vs. HOU, at HOU). Led or tied for the team lead in receptions six times (vs. LAC, vs. JAX, at IND, at OAK, vs. HOU, at HOU). Made his first career start in his NFL debut at Cleveland (9/8/19). Collected his first two receiving touchdowns at Atlanta (9/29/19). Became the first rookie in the "Titans era" (1999-present) to have five 100-yard receiving games. Became the first rookie in the "Titans era" (1999-present) with at least five touchdown receptions—he finished with eight. Ranked third in team history for receiving yards by a rookie, fifth in franchise history for receptions by a rookie and tied for third in franchise history for touchdown receptions by a rookie. Posted his fourth touchdown reception of the season of at least 50 yards at Houston (12/29/19), the first rookie to do so since Randy Moss (five in 1998). Named the AFC Offensive Rookie of the Month for December, after hauling in 21 receptions for 470 yards with four touchdowns.

- At Cleveland (9/8), started at wide receiver in his NFL debut and snared three catches for a team-best 100 yards. With his 100 receiving yards, he became the franchise's first player with 100 receiving yards in his first career game since Sid Blanks on Sept. 12, 1964. Got the Titans' opening scoring drive rolling with his first career reception, a 47-yard catch-and-run play, in the first quarter. Kickstarted the Titans' scoring drive early in the third quarter with a 51-yard reception over the middle.
- At Atlanta (9/29), led the team with 94 receiving yards on three catches, including a team-high two touchdowns. Became the first Titans rookie with two or more touchdown receptions in a game since Chris Sanders against the Denver Broncos on Nov. 26, 1995. Gave the Titans an early 7-0 lead with a 55-yard catch-and-run touchdown on the first play of the second possession. Made an acrobatic, toe-drag 11-yard touchdown reception in the corner of the end zone late in the first quarter.
- Against L.A. Chargers (10/20), tied for the team lead with six catches for 64 yards. Totaled three receptions for 42 yards during the Titans' touchdown drive late in the second quarter.
- Against Tampa Bay (10/27), gave the Titans a 27-23 lead with an eight-yard touchdown grab on third-and-eight midway through the fourth quarter.
 At Carolina (11/3), led the team with 81 receiving yards on four catches. Extended the Titans' second touchdown drive with a beautiful over the shoulder catch on a 35-yard bomb.
- Against Jacksonville (11/24), led the team with four catches and a then career-high 135 receiving yards with a touchdown. Kickstarted the Titans' touchdown drive to open the second half with a 35-yard catch early in the third quarter. Increased the Titans lead to 35-3 with a career-long 65-yard catch-and-run touchdown in the third stanza.
- At Oakland (12/8), started at wide receiver and led the team with five catches, a career-high 153 receiving yards and two receiving scores. Gave the Titans a 14-7 advantage with a career-long 91-yard touchdown grab early in the second quarter. His 91-yard touchdown reception was the fourth-longest touchdown catch in franchise history and the longest since 1965. Increased the Titans lead to 21-14 with a physical 16-yard touchdown catch on third-and-13 in the second quarter.
- Against Houston (12/15), started at wide receiver and led the team with a career-high eight catches and 114 receiving yards with a touchdown. Got open deep and hauled in a 60-yard reception down the right sideline in the opening quarter. Extended the Titans' initial touchdown drive with a pair of third-down conversions: a nine-yard catch on third-and-five and an 11-yard reception on third-and-three in the third quarter. Evened the score at 14-14 with a five-yard touchdown grab early in the fourth quarter.
- Against New Orleans (12/22), started at wide receiver and hauled in a 34-yard catch to go along with a 49-yard rushing touchdown. Extended the Titans lead to 14-0 with a 49-yard touchdown jaunt on a reverse in the

first quarter.

- At Houston (12/29), started at wide receiver and led the team with 124 receiving yards while tying for the team lead with four receptions and a receiving touchdown. Evened the score at 7-7 with a 51-yard catch-and-run touchdown down the right sideline on third-and-five in the opening quarter. Eclipsed 1,000 yards receiving for the season with a 24-yard grab from Marcus Mariota during the Titans' second touchdown drive. Set up the Titans' fourth touchdown with a 47-yard catch over double coverage down to the Houston one-yard line early in the fourth quarter.
- At New England (1/4), started at wide receiver in his first career postseason game and caught one pass for four yards.
- At Baltimore (1/11), started at wide receiver and hauled in one reception for nine yards.
- At Kansas City (1/19), started at wide receiver and grabbed three receptions for 51 yards. Kickstarted the Titans' first scoring drive with a 37-yard reception over the middle on the second play from scrimmage.

COLLEGE:

- In three seasons at Ole Miss (2016-18), appeared in 36 games and made 25 starts. He became the program's all-time leading receiver with 2,984 yards, ranked third in school history with 189 receptions, and placed fifth all-time with 19 touchdowns. Brown averaged 15.8 yards per catch and 82.9 yards per game, and he tallied the most 100-yard receiving games in Ole Miss history with 12. He became the third player in school history to top 1,000 yards in a single season and the only receiver in Ole Miss history to tally 60 or more receptions in back-to-back seasons.
- As a junior (2018), played and started all 12 games and set career highs and Ole Miss single-season receiving records with 85 receptions and 1,320 yards. His 1,320 receiving yards led the SEC, were seventh in the nation, and broke the Ole Miss record for single-season receiving yards that he had set in 2017. He added six touchdowns on the year. Brown had six games of 100-plus yards and caught seven or more passes in seven contests. Earned All-America honors from FWAA (second team), Phil Steele (second team), Associated Press (third team), and All-SEC first team honors (Associated Press, coaches). Named a Biletnikoff Award semifinalist and was a finalist for the C Spire Conerly Trophy.
- As a sophomore (2017), played and started all 12 games and caught 75 passes for 1,254 yards and a career-high 11 touchdowns. His 11 scores tied Ole Miss' single-season school record, led the SEC and ranked 11th in the nation. Posted six 100-yard games and became the third receiver in Ole Miss history to record a 1,000-yard season. Brown's 1,254 receiving yards led the SEC, ranked 10th in the nation, and broke the school record for a single season. Scored two touchdowns in four different contests. Earned All-America honors from Phil Steele (second team), Associated Press (third team), All-SEC first team honors (coaches, Associated Press, Phil Steele) and second team honors (Athlon). He was the 2017 recipient of the C Spire Conerly Trophy, and was a semifinalist for the Biletnikoff Award.
- Established an Ole Miss single-game record with 233 receiving yards at South Alabama (9/1/17) and tied a team record with 14 receptions against Louisiana (11/11/17).
- As a freshman (2016), played in all 12 games with one start as a true freshman. He finished fifth on the team with 29 catches and 412 yards, and added a pair of touchdowns. He ranked fourth among SEC freshman with 2.4 catches per game and fifth with 34.4 receiving yards per game.
- Majored in broadcast journalism and minored in criminal justice and education at Ole Miss.

PERSONAL:

- Attended Starkville (Miss.) High School, where he was an Under Armour All-America selection and a consensus 4-star prospect by the major recruiting services.
- Ranked the No. 45 overall recruit by Scout, No. 47 by 24/7 Sports, No. 53 by Rivals, and No. 66 by ESPN.
- As a senior, caught 83 passes for 1,371 yards and 13 touchdowns en route to leading Starkville to a 6A state championship.
- Named first team All-State by USA Today, The Clarion-Ledger, and the Mississippi Association of Coaches.
- Became the second player ever to be selected to both the Under Armour football and baseball All-American games.
- Also played baseball and basketball in high school. Brown batted over .360 for the Yellowjackets.
- List of favorites: (movie) "Bad Boys"; (TV show) "Martin"; (musician) "Kevin Gates"; (dessert) chocolate cake.
- · Has two older sisters.

- Son of Arthur Brown, Josette Robertson and Mellisa Smith.
- Follow Brown on Twitter at @Brown1arthur.
- Follow Brown on Instagram at @1k_alwaysopen.
- Born Arthur Juan Brown on June 30, 1997 in Starkville, Miss.

| 2019 Ten | nesse | e Titans | | | RE | CEIVING | | | | 2020 Ten | nesse | e Titans | | | RE | CEIVING | | | |
|--------------------|-------|----------|-----|-------|----|---------|------|-----|----|----------|-------|----------|-----|------|----|---------|------|-----|----|
| Date | | Орр. | W/L | P/S | No | Yds | Avg | Lg | TD | Date | | Opp. | W/L | P/S | No | Yds | Avg | Lg | TD |
| Sept 8 | @ | Cle | W | S | 3 | 100 | 33.3 | 51 | 0 | Sept 14 | @ | Den | W | S | 5 | 39 | 7.8 | 12 | 0 |
| Sept 15 | | Ind | L | S | 3 | 25 | 8.3 | 11 | 0 | Sept 20 | | Jax | W | IA | | | | | |
| Sept 19 | @ | Jax | L | S | 1 | 4 | 4.0 | 4 | 0 | Sept 27 | @ | Min | W | IA | | | | | |
| Sept 29 | @ | Atl | W | р | 3 | 94 | 31.3 | 55t | 2 | Oct 13 | | Buf | W | р | 7 | 82 | 11.7 | 16t | 1 |
| Oct 6 | | Buf | L | Š | 2 | 27 | 13.5 | 14 | 0 | Oct 18 | | Hou | W | S | 5 | 58 | 11.6 | 18 | 2 |
| Oct 13 | @ | Den | L | S | 2 | 23 | 11.5 | 13 | 0 | Oct 25 | | Pit | L | S | 6 | 153 | 25.5 | 73t | 1 |
| Oct 20 | | LAC | W | р | 6 | 64 | 10.7 | 16 | 0 | Nov 1 | @ | Cin | L | S | 4 | 24 | 6.0 | 9t | 1 |
| Oct 27 | | TB | W | p | 2 | 11 | 5.5 | 8t | 1 | Nov 8 | | Chi | W | S | 4 | 101 | 25.3 | 40t | 1 |
| Nov 3 | @ | Car | L | р | 4 | 81 | 20.3 | 35 | 0 | Nov 12 | | Ind | L | р | 1 | 21 | 21.0 | 21 | 0 |
| Nov 10 | | KC | W | Š | 1 | 17 | 17.0 | 17 | 0 | Nov 22 | @ | Bal | W | S | 4 | 62 | 15.5 | 25 | 1 |
| Nov 24 | | Jax | W | р | 4 | 135 | 33.8 | 65t | 1 | Nov 29 | @ | Ind | W | S | 4 | 98 | 24.5 | 69t | 1 |
| Dec 1 | @ | Ind | W | S | 3 | 45 | 15.0 | 16 | 0 | Dec 6 | | Cle | L | S | 4 | 87 | 21.8 | 40 | 0 |
| Dec 8 | @ | Oak | W | S | 5 | 153 | 30.6 | 91t | 2 | Dec 13 | @ | Jax | W | S | 7 | 112 | 16.0 | 37t | 1 |
| Dec 15 | | Hou | L | S | 8 | 114 | 14.3 | 60 | 1 | Dec 20 | | Det | | | | | | | |
| Dec 22 | | NO | L | S | 1 | 34 | 34.0 | 34 | 0 | Dec 27 | @ | GB | | | | | | | |
| Dec 29 | @ | Hou | W | S | 4 | 124 | 31.0 | 51t | 1 | Jan 3 | @ | Hou | | | | | | | |
| Totals Playoffs | | | 9-7 | 16/11 | 52 | 1,051 | 20.2 | 91t | 8 | Totals | | | 9-4 | 11/9 | 51 | 837 | 16.4 | 73t | 9 |
| Jan 4 | @ | NE | W | S | 1 | 4 | 4.0 | 4 | 0 | | | | | | | | | | |
| Jan 11 | @ | Bal | W | S | 1 | 9 | 9.0 | 9 | 0 | | | | | | | | | | |
| Jan 19 | @ | KC | L | S | 3 | 51 | 17.0 | 37 | 0 | | | | | | | | | | |
| Totals | | | 2-1 | 3/3 | 5 | 64 | 12.8 | 37 | 0 | | | | | | | | | | |

| | | | | A | .J. BRO |)WN'S | NFL | STATIS | STICS | | | | | |
|-------|------------|----|----|-----|---------|--------|-----|--------|-------|------|------|-----|----|--|
| REGU | LAR SEASON | | | | REC | EIVING | | | | RUSH | IING | | | |
| Year | Team | GP | GS | No | Yds | Avg | Lg | TD | Att | Yds | Avg | Lg | TD | |
| 2019 | Tennessee | 16 | 11 | 52 | 1,051 | 20.2 | 91t | 8 | 3 | 60 | 20.0 | 49t | 1 | |
| 2020 | Tennessee | 11 | 9 | 51 | 837 | 16.4 | 73t | 9 | 0 | 0 | - | 0 | 0 | |
| NFL T | otals | 27 | 20 | 103 | 1,888 | 18.3 | 91t | 17 | 3 | 60 | 20.0 | 49t | 1 | |
| PLAY | OFFS | | | | REC | EIVING | | | | RUSH | IING | | | |
| Year | Team | GP | GS | No | Yds | Avg | Lg | TD | Att | Yds | Avg | Lg | TD | |
| 2019 | Tennessee | 3 | 3 | 5 | 64 | 12.8 | 37 | 0 | 1 | 9 | 9.0 | 9 | 0 | |
| NFL T | otals | 3 | 3 | 5 | 64 | 12.8 | 37 | 0 | 1 | 9 | 9.0 | 9 | 0 | |

Single-Game Highs

Receptions - 8 vs. Houston (12/15/19)

Receiving Yards - 153 (Twice, last vs. Pittsburgh 10/25/20)

Long Reception - 91t at Oakland (12/8/19)

Receiving Touchdowns - 2 (Three times, last vs. Houston 10/18/20)

Rushing Attempts - 1 (Three times, last vs. New Orleans 12/22/19)

Rushing Yards - 49 vs. New Orleans (12/22/19)

Long Rush - 49t vs. New Orleans (12/22/19)

Rushing Touchdowns - 1 vs. New Orleans (12/22/19)

Playoff Single-Game Highs

Receptions - 3 at Kansas City (1/19/20)

Receiving Yards - 51 at Kansas City (1/19/20)

Long Reception - 37 at Kansas City (1/19/20)

Rushing Attempts - 1 at Baltimore (1/11/20)

Rushing Yards - 9 at Baltimore (1/11/20)

Long Rush - 9 at Baltimore (1/11/20)

Additional Career Statistics

Kickoff Returns - 1 for 42-yard touchdown at Indianapolis (11/29/20)

Misc. Tackles - 1 (2019), 1 (2020)



71 BUTLER

CORNERBACK • 5'11" • 190 LBS • COLLEGE: WEST ALABAMA
ACQUIRED: UNRESTRICTED FREE AGENT (NEW ENGLAND) - 2018
NFL EXPERIENCE (NFL/TITANS): 7/3 • HOMETOWN: VICKSBURG, MISS.
GAMES PLAYED/GAMES STARTED: 97/81 (PLAYOFFS: 11/7)

B G, MISS.





Pro Bowl: 2015, 2016

PRO: The Titans entered the 2018 offseason looking to add more experience to their secondary. The club found just that when it signed two-time Super Bowl Champion and two-time Pro Bowler Malcolm Butler as an unrestricted free agent on March 16, 2018. The 5-foot-11-inch, 190-pounder arrived in Tennessee having collected nine total interceptions and 56 passes defensed in four seasons (2014-17) with the New England Patriots. Butler originally entered the league as a rookie free agent out of West Alabama.

CAREER HIGHLIGHTS:

- Butler is a two-time Super Bowl champion, having captured the title with the New England Patriots in 2014 and 2016.
- In 2019, he posted his fifth consecutive season with at least two interceptions, and his second consecutive season with an interception returned for a touchdown.
- In 2018, Butler led the Titans with 13 passes defensed and was second on the team with three interceptions in his first season with the Titans.
- In 2016, Butler was named to his second career Pro Bowl and received Associated Press second-team All-Pro honors after notching a career-high four interceptions and 17 passes defensed.
- In 2015, Butler made his first career Pro Bowl after posting 72 tackles, two interceptions and 15 passes defensed.
- As a rookie free agent in 2014, Butler was involved in one of the most clutch plays in Super Bowl history. With 26 seconds left in Super Bowl XLIX, he intercepted a pass intended for Ricardo Lockette at the goal line, preventing a go-ahead touchdown by the Seattle Seahawks, and sealing the Patriots' championship victory.

TITANS TIDBITS:

- Every offseason since 2015, Butler has hosted free skills and multi-sport experience camps in his hometown of Vicksburg, Miss., for 500 boys and girls in first through 12th grades.
- In February 2017, the production company Narrative Capital acquired the rights to the story of Butler for a film tentatively titled "The Secondary."
- Following Butler's crucial goal line interception to seal Super Bowl XLIX, Patriots quarterback Tom Brady, who received a 2015 Chevrolet Colorado as part of his Super Bowl XLIX MVP Award, requested Chevrolet award the truck directly to Butler.
- Prior to securing a rookie free agent tryout with the Patriots in 2014, Butler was operating the fryolator at a Popeye's restaurant.

CAREER TRANSACTIONS:

- The Vicksburg, Miss., native was signed by the New England Patriots as a rookie free agent on May 19, 2014.
- Signed by the Titans as a unrestricted free agent on March 16, 2018.

SEASON RECAPS:

2020 (13/13 - Tennessee): Leads the team with 13 passes defensed. Tied for the team lead with three interceptions. Ranks tied for second on the squad with 79 tackles. Has led or tied for the team lead in passes defensed eight times in 2020 (vs. JAX, at MIN, vs. BUF, vs. HOU, at CIN, vs. CHI, vs. IND, at JAX). Has led or tied for the team lead in tackles three times in 2020 (vs. JAX, vs. PIT, vs. CLE).

- At Denver (9/14), started at cornerback and collected three tackles.
- Against Jacksonville (9/20), started at cornerback and tied for the team lead with a career-high 11 tackles and two passes defensed. Broke up a third-and-three pass intended for Laviska Shenault Jr. in the opening quarter. Batted down a pass intended for Chris Conley in the end zone on the first play of the fourth quarter.

- At Minnesota (9/27), started at cornerback and registered four tackles and a team-best two passes defensed. Broke up a deep pass intended for Justin Jefferson in the end zone late in the second quarter. Forced the Vikings to settle for a field goal by defending a deep third-and-seven pass intended for Adam Thielen in the end zone two plays later.
- Against Buffalo (10/13), started at cornerback and tallied seven tackles, including a stop for loss, while grabbing two interceptions that were returned 97 yards. Registered his second career game with two interceptions. Got the early momentum by intercepting a Josh Allen third-and-four pass intended for Andre Roberts and raced 29 yards to the Buffalo 16-yard line setting up the Titans' first touchdown. Stopped Isaiah McKenzie for a seven-yard loss on a short pass in the third quarter. Picked off a Josh Allen pass intended for Gabriel Davis and manuevered his way 68 yards on the return down to the Bills' 12-yard line setting up another Titans' touchdown.
- Against Houston (10/18), started at cornerback and produced eight tackles and a pass defensed. Broke up a deep pass intended for Will Fuller V late in the fourth quarter.
- Against Pittsburgh (10/25), started at cornerback and tied for the team lead with eight tackles.
- At Cincinnati (11/1), started at cornerback and posted eight tackles and a passes defensed. Broke up a pass intended for A.J. Green early in the second quarter.
- Against Chicago (11/8), started at cornerback and tallied four tackles and a team-high two passes defensed. Broke up a pass intended for Allen Robinson late in the first quarter. Defended another pass intended for Robinson early in the second stanza.
- Against Indianapolis (11/12), started at cornerback and collected seven tackles and a pass defensed. Ended a potential Colts' scoring drive by dropping Jordan Wilkins for no gain on a fourth-and-one rush in the first quarter. Broke up and nearly intercepted a deep pass intended for Marcus Johnson in the end zone in the third quarter.
- At Baltimore (11/22), started at cornerback and totaled four tackles.
- At Indianapolis (11/29), started at cornerback and recorded four tackles.
- Against Cleveland (12/6), started at cornerback and led the team with eight tackles. Stuffed Kareem Hunt for no gain on a rush off left end in the third quarter.
- At Jacksonville (12/13), started at cornerback and notched three tackles and two passes defensed, including an interception. Intercepted a Mike Glennon deep pass intended for DJ Chark Jr. early in the third quarter. Knocked down a pass intended for Chark Jr. in the final stanza.

2019 (9/9, 0/0 - Tennessee): Started nine games at cornerback and collected 30 tackles, two interceptions, including one he returned for a touchdown. Finished tied for second on the team with 10 passes defensed. Placed on injured reserve on Nov. 5, 2019. Led or tied for the team lead in passes defensed twice in 2019 (at DEN, at CAR).

- At Cleveland (9/8), started at cornerback and collected five tackles and an interception he returned 38 yards for a score. Picked off a Baker Mayfield pass intended for Jarvis Landry and returned the interception 38 yards for a touchdown late in the fourth quarter.
- Against Indianapolis (9/15), started at cornerback and tallied seven tackles and a pass defensed. Broke up a third-and-seven pass intended for Deon Cain early in the third quarter.
- At Atlanta (9/29), started at cornerback and registered six tackles and a pass defensed. Stopped Devonta Freeman for a one-yard loss on a short pass in the fourth quarter.
- At Denver (10/13), started at cornerback and recorded two tackles and a team-best two passes defensed. Broke up a third-and-seven pass intended for Courtland Sutton in the opening stanza. Knocked down a pass

intended for Emmanuel Sanders in the first guarter.

- Against L.A. Chargers (10/20), started at cornerback and posted five tackles and a pass defensed. Combined with Wesley Woodyard to stuff Austin Ekeler for no gain on a rush off left end late in the opening quarter.
- Against Tampa Bay (10/27), started at cornerback and tallied a tackle and an interception. Intercepted a Jameis Winston pass intended for Chris Godwin and returned it 23 yards to the Tampa Bay six-yard line late in the first quarter.
- At Carolina (11/3), started at cornerback and produced two passes defensed before leaving the game late in the second quarter with an injury.
- 2018 (16/11 Tennessee): Played in all 16 games with 11 starts at cornerback in his first season with the Titans and led the team with 13 passes defensed. Ranked second on the team with three interceptions. Collected 56 tackles, a sack, three stops for loss, a quarterback pressure and a forced fumble. Led or tied for the team lead in passes defensed seven times (at MIA, vs. HOU, vs. BAL, at IND, vs. NYJ, vs. JAX, vs. IND). Tied for the team lead in sacks once (vs. PHI).
- At Miami (9/9), started at cornerback in his first game with the Titans and collected five tackles, an interception, a stop for loss and two passes defensed. Stuffed Kenyan Drake for a one-yard loss on a short pass to the flat in the second quarter. Intercepted a Ryan Tannehill pass intended for Mike Gesicki in the end zone and returned it 34 yards in the third quarter. Batted down a pass intended for Albert Wilson late in the third stanza.
- Against Houston (9/16), started at cornerback and tallied six tackles and two passes defensed. Broke up a pass intended for DeAndre Hopkins early in the first quarter. Batted down a pass intended for Hopkins during the Texans' final drive late in the fourth quarter.
- Against Philadelphia (9/30), started at cornerback and notched seven tackles, including a sack. Came off the edge on a blitz and dropped Carson Wentz for a nine-yard sack in the first quarter. Forced an Alshon Jeffery fumble that went out of bounds in the second quarter.
- Against Baltimore (10/14), played as a reserve at cornerback and amassed three tackles and two passes defensed. Broke up a deep pass intended for Michael Crabtree late in the second quarter.
- At Indianapolis (11/18), started at cornerback and collected two tackles and a pass defensed. Halted the Colts' opening drive by breaking up a third-and-nine pass intended for Ryan Grant in the first quarter.
- Against N.Y. Jets (12/2), started at cornerback and tallied six tackles, an
 interception and a stop for loss. Halted a Jets' drive by stonewalling Elijah
 McGuire for a four-yard loss on a short third-and-two swing pass in the
 fourth quarter. Sealed the victory by intercepting a Josh McCown pass
 intended for Chris Herndon late in the fourth quarter.
- Against Washington (12/22), started at cornerback and totaled three tackles, an interception returned for a score, a stop for loss and a quarterback pressure. Broke up a pass intended for Josh Doctson in the third quarter. Sealed the victory by intercepting a Josh Johnson pass and racing 56 yards as time expired in the game.
- Against Indianapolis (12/30), started at cornerback and registered six tackles and two passes defensed. Batted down a pass intended for Dontrelle Inman in the second quarter. Broke up a pass intended for Eric Ebron in the third stanza.
- **2017 (16/15, 3/2 New England):** Played in all 16 games with 15 starts at cornerback and amassed 60 tackles, two interceptions, a sack, 12 passes defensed and three forced fumbles. Saw action in all three postseason games with two starts and posted four tackles.
- Against Carolina (10/1), started at cornerback and led the team with eight tackles, while adding a pass defensed and a first quarter interception of Cam Newton that led to the Patriots first touchdown drive.
- At N.Y. Jets (10/15), started at cornerback and was a key contributor with four tackles, three passes defensed and an interception late in the second quarter that led to a Patriots touchdown to tie the game going into halftime. Also forced a fumble of Austin Seferian-Jenkins as he was going into the end zone for a fourth-quarter score which caused the fumble out of bounds to be ruled a touchback and returned possession to the Patriots.
- Against Atlanta (10/22), contributed with six tackles and a pass defensed in a starting role at cornerback. The pass defensed came on a third-and-one pass breakup of a Julio Jones fourth quarter target in the end zone which led to a fourth-down stop on the ensuing play for the Patriots.
- At Buffalo (12/3), made the start at cornerback and finished with a teamhigh eight tackles.
- At Pittsburgh (12/17), started at cornerback and finished with three tackles, including a key stop on the penultimate play of the game when he tackled Darrius Heyward-Bey inbounds to keep the clock running prior

- to Duron Harmon's game-sealing interception on the next play in the win.
- Against Buffalo (12/24), made the start at cornerback and finished with three tackles, a pass defensed and a 13-yard sack of Tyrod Taylor in the fourth quarter.
- Against Jacksonville (1/21), started at cornerback and finished with six tackles total and added a pass defensed in the AFC Championship victory.
- **2016 (16/16, 3/3 New England):** Earned his second career Pro Bowl invitation and named to the Associated Press All-Pro second team after starting all 16 regular season games and recording 63 tackles, one sack, and notched career-high four interceptions and 17 passes defensed. Also forced one fumble and recovered two others. Started all three postseason contests and posted 11 tackles and one pass defensed.
- Against Miami (9/18), led the team with eight tackles and one pass defensed.
- At Pittsburgh (10/23), picked off Landry Jones in the end zone during the first quarter to end a Steelers scoring threat. Finished the game with six tackles and three passes defensed.
- Against Seattle (11/13), led the defense with nine total tackles.
- At San Francisco (11/20), recorded his first ever NFL sack when he took down Colin Kaepernick. Added two tackles.
- At N.Y. Jets (11/27), forced and recovered a fumble to mark the first forced fumble and fumble recovery of his NFL career that led to a Patriots touchdown. Also added five total tackles.
- Against the Los Angeles Rams (12/4), picked off Jared Goff for seven yards. Added one total tackle and three passes defensed.
- Against N.Y. Jets (12/24), had his first career two-interception game in the win when he picked off Bryce Petty on third-and-11 in the first quarter and Ryan Fitzpatrick for a 21-yard gain at the end of the third stanza. Had three total takeaways in the game after adding a fumble recovery in the second quarter to mark the first time that a Patriots player has had three takeaways in the same game since Steve Gregory had three (one interception and two fumble recoveries at N.Y. Jets Nov. 22, 2012).
- Against Pittsburgh (1/22), recorded four tackles and a pass defensed in the AFC Championship.
- **2015** (16/16, 2/2 New England): Earned his first career Pro Bowl invitation after starting all 16 regular season contests and recording 72 tackles, two interceptions and 15 passes defensed. Started both playoff games and posted 12 tackles and three passes defensed.
- At Buffalo (9/20), recorded his first career regular season interception off a Tyrod Taylor pass. Also added six tackles and one pass defensed.
- At Indianapolis (10/18), recorded a single-game career-high nine tackles and two passes defensed.
- At N.Y. Giants (11/15), recorded two solo tackles and three passes defensed. Butler's three passes defensed came against Odell Beckham Jr., who Butler held to four receptions on 12 targets.
- Against Tennessee (12/20), recorded seven tackles, an interception and one pass defensed.
- Against Kansas City (1/16), made his first postseason start and recorded five tackles and one pass defensed in the playoff victory.
- At Denver (1/24), recorded a career playoff-high seven tackles and two passes defensed in the AFC Championship Game.
- **2014** (11/1, 3/0 New England): Made the team as a rookie free agent and appeared in 11 regular season games with one start and totaled 14 tackles, four passes defensed and one special teams tackle. Was inactive for four games and did not play in another contest. Played as a reserve in all three playoff contests and made four tackles, one interception and three passes defensed.
- At Miami (9/7), made his NFL debut on special teams and at cornerback and recorded two tackles.
- Against Denver (11/2), saw significant playing time as a fourth cornerback and finished with four tackles and one pass defensed.
- Against Miami (12/14), made his first NFL start at defensive back and notched two tackles.
- Against Buffalo (12/28), posted four tackles and one special teams stop.
- Against Seattle (2/1), sealed the Patriots' 28-24 Super Bowl XLIX win by intercepting Russell Wilson's pass intended for Ricardo Lockette in the end zone with 26 seconds left to play. He undercut a slant route, picked off the pass and returned it to the two-yard line. It was his first career NFL interception. Two plays before the interception, Butler swatted a deep pass intended for Jermaine Kearse, but Kearse was able to gather the tipped ball before Butler pushed him out of bounds at the five-yard line. Butler led the team with a game-high three passes defensed in just 18 defensive snaps

and posted three tackles.

COLLEGE:

- Played two seasons at West Alabama after transferring from Hinds (Miss.) Community College. Was a two-time first team All-Gulf South Conference selection at cornerback as a junior and senior.
- Played in 25 games at West Alabama and compiled 94 tackles, seven interceptions, 27 passes defensed and blocked a field goal. Also returned kickoffs and punts.
- As a senior (2013), named first-team All-Gulf South Conference selection at cornerback led the GSC with 18 passes defensed. Posted 45 tackles, two interceptions, one returned for a touchdown and blocked a field goal.
- As a junior (2012), selected a first-team All-Gulf South Conference selection after starting 12 games and tallying 49 tackles, five interceptions and 14 passes defensed. Intercepted three passes in a game against West Georgia.
- Recorded 43 tackles with three interceptions and 12 broken up passes as a sophomore at Hinds (Miss.) Community College. Averaged 15 yards per interception return, including one for a score.
- Transferred to Alcorn State University before being invited back to Hinds Community College in 2011.
- Played in five games as a freshman (2010), making 22 tackles and picking off one pass at Hinds.
- · Majored in physical education at West Alabama.

PERSONAL:

• Played for Coach Alonzo Stevens at Vicksburg (Miss.) High School and

averaged five tackles per game as a senior.

- Despite only playing football as a freshman and senior at Vicksburg, Butler earned a scholarship to Hinds Community College in Raymond, Miss.
- Also participated in track & field at Vicksburg, where he competed in sprint events and jumps. Posted personal-bests of 12.07 seconds in the 100-meter dash, 1.83 meters (6'0") in the high jump, and 6.92 meters (22'8.5") in the long jump.
- Son of Deborah Butler and is one of five children.
- Follow Butler on Twitter and Instagram at @Mac_BZ.
- Born Malcolm Terel Butler on March 2, 1990, in Vicksburg, Miss.

| | | | | | | | | | N | IA | LC | 0 | Ц | M | В | <u>UTI</u> | <u> </u> | r's G | AM | E | BY | '-G | Αl | И | Ξ, | | | | | | | | | | |
|--|---|--|---|--|--|--|--|--|--|---|--|--|---|--|---|--|---|---|--|--|---|---|--|--|--|--|---|--|--|--|---|---|--|---|---|
| | w Englan | | | | | | | | | | | | | | | | | 2016 Ne | w Engla | | | | | | | | | | | | | | | | |
| Date | Орр | W/L | P/S | Tot S | | Asst | _ | - Yds | QBP | TFL | Int- | Yds · | -TD | PD F | FF | R - Yds | SpT | Date | Орр | W/L | P/S | Tot S | olo As | st | Sk | - Yds | QBP | TFL | Int- | Yds · | TD F | PD F | F FR | - Yds | SpT |
| Sept 7 | @ Mia | L | р | 2 | 2 | 0 | 0.0 | 0.0 | NA | NA | 0 | 0 | 0 | • | • | 0 0 | 0 | Sept 11 | @ Ari | W | S | 4 | 3 | 1 | 0.0 | 0.0 | NA | NA | 0 | 0 | 0 | 2 | 0 0 | 0 | 0 |
| Sept 14 | @ Min | W | р | 1 | 1 | 0 | 0.0 | 0.0 | NA | NA | 0 | 0 | 0 | | - | 0 0 | 0 | Sept 18 | Mia | W | S | 8 | 7 | 1 | 0.0 | 0.0 | NA | NA | 0 | 0 | 0 | 1 | 0 0 | 0 | 0 |
| Sept 21 | Oak | W | р | 0 | 0 | 0 | 0.0 | 0.0 | NA | NA | 0 | 0 | 0 | | - | 0 0 | 0 | Sept 22 | Hou | W | S | 4 | 2 | 2 | 0.0 | 0.0 | NA | NA | 0 | 0 | 0 | 1 | 0 0 | | 0 |
| Sept 29 | @ KC | L | р | 1 | 1 | 0 | 0.0 | 0.0 | NA | NA | 0 | 0 | 0 | 0 | 0 | 0 0 | 0 | Oct 2 | Buf | L | S | 3 | 3 | 0 | 0.0 | 0.0 | NA | NA | 0 | 0 | 0 | 0 | 0 0 |) 0 | 0 |
| Oct 5 | Cin | | IA | | | | | | | | | | | | | | | Oct 9 | @ Cle | W | S | 1 | 1 | 0 | 0.0 | 0.0 | NA | NA | 0 | 0 | 0 | 0 | 0 0 | , , | 0 |
| Oct 12 Oct 16 | @ Buf NYJ | WD W | | | | | | | | | | | | | | | | Oct 16 | Cin | W | S | 3 | 2 | 1 | 0.0 | 0.0 | NA | NA | 0 | 0 | 0 | 4 | 0 0 | 0 | 0 |
| Oct 26 | Chi | W | p | 0 | 0 | 0 | 0.0 | 0.0 | NA | NA | 0 | 0 | 0 | 2 | 0 | 0 0 | 0 | Oct 23 | @ Pit | W | S S | 6 | 3 | 3 | 0.0 | 0.0 | NA | NA | 1 | 0 | 0 | 3 | 0 0 | | 0 |
| Nov 2 | Den | W | D | 4 | 4 | 0 | 0.0 | 0.0 | NA | NA | 0 | 0 | 0 | _ | - | 0 0 | 0 | Oct 30 Nov 13 | @ Buf Sea | I | S | 9 | 3 7 | 2 | 0.0 | 0.0 | NA NA | NA NA | 0 | 0 | 0 | 0 | 0 0 |) () | 0 |
| Nov 16 | @ Ind | W | D | 0 | 0 | 0 | 0.0 | 0.0 | NA | NA | 0 | 0 | 0 | - | - | 0 0 | - | Nov 20 | @ SF | W | S | 2 | 2 | 0 | 1.0 | 0.0 | NA | NA | 0 | 0 | 0 | 0 | 0 0 | | 0 |
| Nov 23 | Det | W | IA | · | Ü | ٠ | 0.0 | 0.0 | 1471 | 1471 | · | ٠ | Ü | • | • | 0 0 | • | Nov 27 | @ NYJ | W | S | 5 | 5 | 0 | 0.0 | 0.0 | NA | NA | 0 | 0 | ٥ | ٥ | 1 1 | . 0 | 0 |
| Nov 30 | @ GB | Ĺ | IA | | | | | | | | | | | | | | | Dec 4 | LA | W | S | 1 | 1 | 0 | 0.0 | 0.0 | NA | NA | 1 | 7 | 0 | 3 | 0 0 | | 0 |
| Dec 7 | @ SD | W | р | 0 | 0 | 0 | 0.0 | 0.0 | NA | NA | 0 | 0 | 0 | 0 | 0 | 0 0 | 0 | Dec 12 | Bal | W | S | 4 | 3 | 1 | 0.0 | 0.0 | NA | NA | 0 | 0 | 0 | 1 | 0 0 | | 0 |
| Dec 14 | Mia | W | S | 2 | 2 | 0 | 0.0 | 0.0 | NA | NA | 0 | 0 | 0 | 0 | 0 | 0 0 | 0 | Dec 12 | @ Den | W | S | 3 | 3 | 0 | 0.0 | 0.0 | NA | NA | 0 | 0 | 0 | 0 | 0 0 | | 0 |
| Dec 21 | @ NYJ | W | р | 0 | 0 | 0 | 0.0 | 0.0 | NA | NA | 0 | 0 | 0 | 0 | 0 | 0 0 | 0 | Dec 24 | NYJ | W | S | 0 | 0 | 0 | 0.0 | 0.0 | NA | NA | 2 | 21 | 0 | 2 | 0 1 | 0 | 0 |
| Dec 28 | Buf | L | p | 4 | 3 | 1 | 0.0 | 0.0 | NA | NA | 0 | 0 | 0 | 0 | 0 | 0 0 | 1 | Jan 1 | @ Mia | W | S | 6 | 3 | 3 | 0.0 | 0.0 | NA | NA | 0 | 0 | 0 | 0 | 0 0 | 0 (| 0 |
| Totals | | 12-4 | 11/1 | 14 | 13 | 1 | 0.0 | 0.0 | NA | NA | 0 | 0 | 0 | 4 | 0 | 0 0 | 1 | Totals | | 14-2 | 16/16 | 63 | 48 | 15 | 1.0 | 0.0 | NA | NA | 4 | 28 | 0 | 17 | 1 2 | 2 0 | 0 |
| Playoffs | | | | | | | | | | | | | | | | | | Playoffs | | | | | | | | | | | | | | | | | |
| Jan 10 | Bal | W | р | 0 | 0 | 0 | 0.0 | 0.0 | NA | NA | 0 | 0 | 0 | • | • | 0 0 | 0 | Jan 14 | Hou | W | S | 5 | 5 | 0 | 0.0 | 0.0 | NA | NA | 0 | 0 | 0 | 0 | 0 0 | 0 | 0 |
| Jan 18 | Ind | W | р | 1 | 1 | 0 | 0.0 | 0.0 | NA | NA | 0 | 0 | 0 | - | - | 0 0 | | Jan 22 | Pit | W | S | 4 | 3 | 1 | 0.0 | 0.0 | NA | NA | 0 | 0 | 0 | 1 | 0 0 | | 0 |
| Feb 1 | Sea | W | p | 3 | 3 | 0 | 0.0 | 0.0 | NA | NA | 1 | 3 | 0 | _ | _ | 0 0 | 0_ | Feb 5 | Atl | W | S | 2 | 11 | 1 | 0.0 | 0.0 | NA | NA | 0 | 0 | 0 | 0 | 0 0 | | 0 |
| Totals | | 3-0 | 3/0 | 4 | 4 | 0 | 0.0 | 0.0 | NA | NA | 1 | 3 | 0 | 3 | 0 | 0 0 | 0 | Totals | | 3-0 | 3/3 | 11 | 9 | 2 | 0.0 | 0.0 | NA | NA | 0 | 0 | 0 | 1 | 0 0 |) 0 | 0 |
| | | | | | | | | | | | | | | | | | | 1 | | | | | | | | | | | | | | | | | |
| 2015 Ne | w Englan | d Pat | riots | | | | | | | | | | | | | | | 2017 Ne | w Englan | d Pat | riots | | | | | | | | | | | | | | |
| 2015 Ne Date | w Englan Opp | | P/S | Tot S | iolo A | Asst | Sk | - Yds | QBP | TFL | Int- | Yds - | -TD | PD F | FF | R - Yds | SpT | 2017 Ne Date | w Englan Opp | d Pat W/L | riots P/S | Tot S | olo As | st | Sk | - Yds | QBP | TFL | Int- | Yds · | TD F | PD F | F FR | l - Yds | SpT |
| Date Sept 10 | Opp Pit | W/L W | P/S | 5 | 3 | 2 | 0.0 | 0.0 | NA | NA | Int- | 0 | - TD | 0 | 0 | R - Yds 0 0 | 0 | | | | | Tot S | olo As | s st | Sk 0.0 | - Yds 0.0 | QBP NA | TFL NA | Int- | Yds - | TD F | PD F | FF FR | | SpT 0 |
| Date Sept 10 Sept 20 | Opp Pit @ Buf | W/L W W | P/S S S | 5 6 | 3 | 2 | 0.0 | 0.0 | NA NA | NA NA | 0 | 0 | 0 | 0 1 | 0 | 0 0 | 0 | Date | Орр | W/L | P/S | | | | _ | | | | | | | | | 0 | - 1 |
| Date Sept 10 Sept 20 Sept 27 | Opp Pit @ Buf Jax | W/L W W | P/S S S S | 5 | 3 4 4 | 2 2 0 | 0.0 0.0 0.0 | 0.0 0.0 0.0 | NA NA NA | NA NA NA | 0 1 0 | 0 9 0 | 0 | 0 1 3 | 0 0 0 | 0 0 0 0 0 0 | 0 0 0 | Date Sept 7 Sept 17 Sept 24 | Opp KC @ NO Hou | W/L L W W | P/S S p S | 4 2 3 | 4 | 0 | 0.0 0.0 0.0 | 0.0 0.0 0.0 | NA NA NA | NA NA NA | 0 | 0 0 0 | 0 | | 0 0 | 0 | 0 0 0 |
| Date Sept 10 Sept 20 Sept 27 Oct 11 | Opp Pit @ Buf Jax @ Dal | W/L W W W | P/S S S S S | 5 6 4 1 | 3 | 2 2 0 1 | 0.0 0.0 0.0 0.0 | 0.0 0.0 0.0 0.0 | NA NA NA | NA NA NA NA | 0 1 0 0 | 0 9 0 | 0 0 0 | 0 1 3 1 | 0 0 0 0 | 0 0 0 0 0 0 0 0 | 0 0 0 0 | Date Sept 7 Sept 17 Sept 24 Oct 1 | Opp KC @ NO Hou Car | W/L W W L | P/S S p S S | 4 | 4 2 2 7 | 0 0 1 | 0.0 0.0 0.0 0.0 | 0.0 0.0 0.0 0.0 | NA NA NA | NA NA NA NA | 0 0 0 1 | 0 0 0 -2 | 0 | | 0 0 0 0 0 0 0 0 |) 0) 0) 0 | 0 0 0 0 |
| Sept 10 Sept 20 Sept 27 Oct 11 Oct 18 | Opp Pit @ Buf Jax @ Dal @ Ind | W/L W W W W | P/S S S S S S | 5 6 4 1 9 | 3 4 4 0 7 | 2 2 0 1 2 | 0.0 0.0 0.0 0.0 0.0 | 0.0 0.0 0.0 0.0 0.0 | NA NA NA NA | NA NA NA NA | 0 1 0 0 | 0 9 0 0 | 0 | 0 1 3 1 2 | 0 0 0 0 | 0 0 0 0 0 0 0 0 0 0 | 0 0 0 0 | Date Sept 7 Sept 17 Sept 24 Oct 1 Oct 5 | Opp KC @ NO Hou Car @ TB | W/L W W L W | P/S S p S S | 4 2 3 8 4 | 4 2 2 7 3 | 0 0 1 1 | 0.0 0.0 0.0 0.0 0.0 | 0.0 0.0 0.0 0.0 0.0 | NA NA NA NA | NA NA NA NA | 0 | 0 0 0 | 0 | | 0 0 0 0 0 0 0 0 0 0 |) 0) 0) 0) 0 | 0 0 0 0 |
| Sept 10 Sept 20 Sept 27 Oct 11 Oct 18 Oct 25 | Opp Pit @ Buf Jax @ Dal @ Ind NYJ | W/L W W W W | P/S | 5 6 4 1 9 6 | 3 4 4 0 7 4 | 2 2 0 1 2 2 | 0.0 0.0 0.0 0.0 0.0 0.0 | 0.0 0.0 0.0 0.0 0.0 0.0 | NA NA NA NA NA | NA NA NA NA NA | 0 1 0 0 0 | 0 9 0 0 0 | 0 0 0 | 0 1 3 1 | 0 0 0 0 | 0 0 0 0 0 0 0 0 0 0 0 0 | 0 0 0 0 0 | Date Sept 7 Sept 17 Sept 24 Oct 1 Oct 5 Oct 15 | Opp KC @ NO Hou Car @ TB @ NYJ | W/L W W L W | P/S S P S S S | 4 2 3 8 4 4 | 4 2 2 7 3 4 | 0 0 1 1 1 0 | 0.0 0.0 0.0 0.0 0.0 0.0 | 0.0 0.0 0.0 0.0 0.0 0.0 | NA NA NA NA NA | NA NA NA NA NA | 0 0 0 1 0 | 0 0 0 -2 0 | 0 | | 0 0 0 0 0 0 0 0 | 0 0 0 0 0 0 0 0 0 0 | 0 0 0 0 0 |
| Sept 10 Sept 20 Sept 27 Oct 11 Oct 18 Oct 25 Oct 29 | Opp Pit @ Buf Jax @ Dal @ Ind NYJ Mia | W/L W W W W W | P/S S S S S S S S S S | 5 6 4 1 9 6 4 | 3 4 4 0 7 4 4 | 2 2 0 1 2 2 | 0.0 0.0 0.0 0.0 0.0 0.0 0.0 | 0.0 0.0 0.0 0.0 0.0 0.0 0.0 | NA NA NA NA NA NA | NA NA NA NA NA NA | 0 1 0 0 0 0 | 0 9 0 0 0 | 0 0 0 | 0 1 3 1 2 0 | 0 0 0 0 0 | 0 0 0 0 0 0 0 0 0 0 0 0 0 0 | 0 0 0 0 0 0 | Date Sept 7 Sept 17 Sept 24 Oct 1 Oct 5 Oct 15 Oct 22 | Opp KC @ NO Hou Car @ TB @ NYJ Atl | W/L W W L W W | P/S S P S S S S | 4 2 3 8 4 | 4 2 2 7 3 | 0 0 1 1 1 0 0 | 0.0 0.0 0.0 0.0 0.0 0.0 0.0 | 0.0 0.0 0.0 0.0 0.0 0.0 0.0 | NA NA NA NA NA NA | NA NA NA NA NA NA | 0 0 0 1 | 0 0 0 -2 0 1 | 0 | | 0 0 0 0 0 0 0 0 0 0 | 0 | 0 0 0 0 0 0 |
| Sept 10 Sept 20 Sept 27 Oct 11 Oct 18 Oct 25 Oct 29 Nov 8 | Opp Pit @ Buf Jax @ Dal @ Ind NYJ Mia Was | W/L W W W W W W | P/S S S S S S S S S S S S S S S S S S S | 5 6 4 1 9 6 4 5 | 3 4 4 0 7 4 4 4 | 2 2 0 1 2 2 0 1 | 0.0 0.0 0.0 0.0 0.0 0.0 0.0 | 0.0 0.0 0.0 0.0 0.0 0.0 0.0 0.0 | NA NA NA NA NA NA | NA NA NA NA NA NA NA | 0 1 0 0 0 0 0 | 0 9 0 0 0 0 | 0 0 0 | 0 1 3 1 2 0 0 | 0 0 0 0 0 0 | 0 0 0 0 0 0 0 0 0 0 0 0 0 0 0 0 | 0 0 0 0 0 0 | Sept 7 Sept 17 Sept 24 Oct 1 Oct 5 Oct 15 Oct 22 Oct 29 | Opp KC @ NO Hou Car @ TB @ NYJ Atl LAC | W/L W W L W W W | P/S S P S S S S S S S | 4 2 3 8 4 4 6 | 4 2 2 7 3 4 6 1 | 0 0 1 1 1 0 0 | 0.0 0.0 0.0 0.0 0.0 0.0 0.0 0.0 | 0.0 0.0 0.0 0.0 0.0 0.0 0.0 0.0 | NA NA NA NA NA NA | NA NA NA NA NA NA NA | 0 0 0 1 0 1 0 | 0 0 0 -2 0 1 0 | 0 | | 0 0 0 0 0 0 0 0 0 0 1 0 0 0 0 0 | 0 | 0 0 0 0 0 0 |
| Date Sept 10 Sept 20 Sept 27 Oct 11 Oct 18 Oct 25 Oct 29 Nov 8 Nov 15 | Opp Pit @ Buf Jax @ Dal @ Ind NYJ Mia Was @ NYG | W/L W W W W W W W | P/S S S S S S S S S S S S S S S S S S S | 5 6 4 1 9 6 4 5 | 3 4 4 0 7 4 4 4 2 | 2 2 0 1 2 2 0 1 0 | 0.0 0.0 0.0 0.0 0.0 0.0 0.0 0.0 | 0.0 0.0 0.0 0.0 0.0 0.0 0.0 0.0 | NA NA NA NA NA NA NA | NA NA NA NA NA NA NA | 0 1 0 0 0 0 0 | 0 9 0 0 0 0 0 | 0 0 0 0 0 0 | 0 1 3 1 2 0 0 1 3 | 0 0 0 0 0 0 0 | 0 0 0 0 0 0 0 0 0 0 0 0 0 0 0 0 0 0 | 0 0 0 0 0 0 0 | Date Sept 7 Sept 17 Sept 24 Oct 1 Oct 5 Oct 15 Oct 22 Oct 29 Nov 12 | Opp KC @ NO Hou Car @ TB @ NYJ Atl LAC @ Den | W/L W W L W W W | P/S S S S S S S S S | 4 2 3 8 4 4 6 1 3 | 4 2 2 7 3 4 6 1 3 | 0 0 1 1 1 0 0 0 | 0.0 0.0 0.0 0.0 0.0 0.0 0.0 0.0 0.0 | 0.0 0.0 0.0 0.0 0.0 0.0 0.0 0.0 | NA NA NA NA NA NA NA | NA NA NA NA NA NA NA NA | 0 0 0 1 0 1 0 0 | 0 0 0 -2 0 1 0 0 | 0 0 0 0 0 0 0 | | 0 0 0 0 0 0 0 0 0 0 1 0 0 0 0 0 | 0 | 0 0 0 0 0 0 0 |
| Sept 10 Sept 20 Sept 27 Oct 11 Oct 18 Oct 25 Oct 29 Nov 8 Nov 15 Nov 23 | Opp Pit @ Buf Jax @ Dal @ Ind NYJ Mia Was @ NYG Buf | W/L W W W W W W W | P/S S S S S S S S S S S S S S S S S S S | 5 6 4 1 9 6 4 5 2 | 3 4 4 0 7 4 4 4 | 2 2 0 1 2 2 0 1 0 0 | 0.0 0.0 0.0 0.0 0.0 0.0 0.0 0.0 0.0 | 0.0 0.0 0.0 0.0 0.0 0.0 0.0 0.0 0.0 | NA NA NA NA NA NA NA NA | NA NA NA NA NA NA NA NA | 0 1 0 0 0 0 0 | 0 9 0 0 0 0 0 | 0 0 0 | 0 1 3 1 2 0 0 1 3 | 0 0 0 0 0 0 0 | 0 | 0 0 0 0 0 0 | Date Sept 7 Sept 17 Sept 24 Oct 1 Oct 5 Oct 15 Oct 22 Oct 29 Nov 12 Nov 19 | Opp KC @ NO Hou Car @ TB @ NYJ Atl LAC @ Den @ Oak | W/L W W L W W W W | P/S S P S S S S S S S S S S | 4 2 3 8 4 4 6 1 3 2 | 4 2 2 7 3 4 6 1 3 2 | 0 0 1 1 1 0 0 0 | 0.0 0.0 0.0 0.0 0.0 0.0 0.0 0.0 0.0 | 0.0 0.0 0.0 0.0 0.0 0.0 0.0 0.0 0.0 | NA NA NA NA NA NA NA NA | NA NA NA NA NA NA NA NA | 0 0 0 1 0 1 0 0 0 | 0 0 0 -2 0 1 0 0 | 0 | | 0 | 0 | 0 0 0 0 0 0 0 |
| Sept 10 Sept 20 Sept 27 Oct 11 Oct 18 Oct 25 Oct 29 Nov 8 Nov 15 Nov 23 Nov 29 | Opp Pit @ Buf Jax @ Dal @ Ind NYJ Mia Was @ NYG Buf @ Den | W/L W W W W W W W W | P/S S S S S S S S S S S S S S S S S S S | 5 6 4 1 9 6 4 5 2 3 7 | 3 4 4 0 7 4 4 4 2 3 7 | 2 2 0 1 2 2 0 1 0 0 | 0.0 0.0 0.0 0.0 0.0 0.0 0.0 0.0 0.0 0.0 | 0.0 0.0 0.0 0.0 0.0 0.0 0.0 0.0 0.0 0.0 | NA NA NA NA NA NA NA NA | NA NA NA NA NA NA NA NA | 0 1 0 0 0 0 0 0 0 | 0 9 0 0 0 0 0 0 | 0 0 0 0 0 0 | 0 1 3 1 2 0 0 1 3 | 0 0 0 0 0 0 0 | 0 | 0 0 0 0 0 0 0 | Date Sept 7 Sept 17 Sept 24 Oct 1 Oct 5 Oct 15 Oct 22 Oct 29 Nov 12 Nov 19 Nov 26 | Opp KC @ NO Hou Car @ TB @ NYJ Atl LAC @ Den @ Oak Mia | W/L W W W W W W W W W W | P/S S S S S S S S S S S S | 4 2 3 8 4 4 6 1 3 2 4 | 4 2 2 7 3 4 6 1 3 | 0 0 1 1 1 0 0 0 | 0.0 0.0 0.0 0.0 0.0 0.0 0.0 0.0 0.0 0.0 | 0.0 0.0 0.0 0.0 0.0 0.0 0.0 0.0 0.0 0.0 | NA NA NA NA NA NA NA NA | NA NA NA NA NA NA NA NA NA | 0 0 0 1 0 1 0 0 0 | 0 0 0 -2 0 1 0 0 0 | 0 0 0 0 0 0 0 | 0 1 0 1 1 3 1 0 1 1 1 | 0 0 0 0 0 0 0 0 0 0 1 0 0 0 0 0 | 0 | 0 0 0 0 0 0 0 0 |
| Sept 10 Sept 20 Sept 27 Oct 11 Oct 18 Oct 25 Oct 29 Nov 8 Nov 15 Nov 23 Nov 29 Dec 6 | Opp Pit @ Buf Jax @ Dal @ Ind NYJ Mia Was @ NYG Buf @ Den Phi | W/L W W W W W W W L L | P/S S S S S S S S S S S S S S S S S S S | 5 6 4 1 9 6 4 5 2 | 3 4 4 0 7 4 4 4 2 | 2 2 0 1 2 2 0 1 0 0 0 | 0.0 0.0 0.0 0.0 0.0 0.0 0.0 0.0 0.0 0.0 | 0.0 0.0 0.0 0.0 0.0 0.0 0.0 0.0 0.0 0.0 | NA NA NA NA NA NA NA NA NA | NA NA NA NA NA NA NA NA NA | 0 1 0 0 0 0 0 | 0 9 0 0 0 0 0 | 0 0 0 0 0 0 | 0 1 3 1 2 0 0 1 3 0 1 1 | 0 0 0 0 0 0 0 0 0 0 | 0 | 0 0 0 0 0 0 0 0 | Sept 7 Sept 17 Sept 24 Oct 1 Oct 5 Oct 15 Oct 22 Oct 29 Nov 12 Nov 19 Nov 26 Dec 3 | Opp KC @ NO Hou Car @ TB @ NYJ Atl LAC @ Den @ Oak Mia @ Buf | W/L W W U W W W W W W W W W W W W W W W W | P/S S P S S S S S S S S S S S S S S S S | 4 2 3 8 4 4 6 1 3 2 4 8 | 4 2 7 3 4 6 1 3 2 3 7 | 0 0 1 1 1 0 0 0 0 0 | 0.0 0.0 0.0 0.0 0.0 0.0 0.0 0.0 0.0 0.0 | 0.0 0.0 0.0 0.0 0.0 0.0 0.0 0.0 0.0 0.0 | NA NA NA NA NA NA NA NA NA | NA NA NA NA NA NA NA NA NA | 0 0 0 1 0 1 0 0 0 0 | 0 0 0 -2 0 1 0 0 0 | 0 0 0 0 0 0 0 | | 0 | 0 | 0 0 0 0 0 0 0 0 0 |
| Sept 10 Sept 20 Sept 27 Oct 11 Oct 18 Oct 25 Oct 29 Nov 8 Nov 15 Nov 23 Nov 29 Dec 6 Dec 13 | Opp Pit @ Buf Jax @ Dal @ Ind NYJ Mia Was @ NYG Buf @ Den Phi @ Hou | W/L W W W W W W W W L L W W | P/S S S S S S S S S S S S S S S S S S S | 5 6 4 1 9 6 4 5 2 3 7 | 3 4 4 0 7 4 4 4 2 3 7 | 2 2 0 1 2 2 0 1 0 0 0 0 | 0.0 0.0 0.0 0.0 0.0 0.0 0.0 0.0 0.0 0.0 | 0.0 0.0 0.0 0.0 0.0 0.0 0.0 0.0 0.0 0.0 | NA NA NA NA NA NA NA NA NA | NA NA NA NA NA NA NA NA NA | 0 1 0 0 0 0 0 0 0 | 0 9 0 0 0 0 0 0 | 0 0 0 0 0 0 | 0 1 3 1 2 0 0 1 3 0 1 1 | 0 0 0 0 0 0 0 0 0 0 | 0 | 0 0 0 0 0 0 0 0 0 | Sept 7 Sept 17 Sept 24 Oct 1 Oct 5 Oct 15 Oct 22 Oct 29 Nov 12 Nov 19 Nov 26 Dec 3 Dec 11 | KC @ NO Hou Car @ TB @ NYJ Atl LAC @ Den @ Oak Mia @ Buf @ Mia | \(\begin{align*} \be | P/S S P S S S S S S S S S S S S S S S S | 4 2 3 8 4 4 6 1 3 2 4 8 3 | 4 2 7 3 4 6 1 3 2 3 7 3 | 0 0 1 1 1 1 0 0 0 0 0 0 | 0.0 0.0 0.0 0.0 0.0 0.0 0.0 0.0 0.0 0.0 | 0.0 0.0 0.0 0.0 0.0 0.0 0.0 0.0 0.0 0.0 | NA NA NA NA NA NA NA NA NA | NA NA NA NA NA NA NA NA NA NA | 0 0 0 1 0 1 0 0 0 0 | 0 0 0 -2 0 1 0 0 0 0 | 0 0 0 0 0 0 0 | 0 1 0 1 1 3 1 0 1 1 1 | 0 | 0 | 0 0 0 0 0 0 0 0 0 |
| Sept 10 Sept 20 Sept 27 Oct 11 Oct 18 Oct 25 Oct 29 Nov 8 Nov 15 Nov 23 Nov 29 Dec 6 | Opp Pit @ Buf Jax @ Dal @ Ind NYJ Mia Was @ NYG Buf @ Den Phi | W/L W W W W W W W L L | P/S S S S S S S S S S S S S S S S S S S | 5 6 4 1 9 6 4 5 2 3 7 2 | 3 4 4 0 7 4 4 4 2 3 7 2 | 2 2 0 1 2 2 0 1 0 0 0 | 0.0 0.0 0.0 0.0 0.0 0.0 0.0 0.0 0.0 0.0 | 0.0 0.0 0.0 0.0 0.0 0.0 0.0 0.0 0.0 0.0 | NA NA NA NA NA NA NA NA NA | NA NA NA NA NA NA NA NA NA | 0 1 0 0 0 0 0 0 0 | 0 9 0 0 0 0 0 0 0 | 0 0 0 0 0 0 | 0 1 3 1 2 0 0 0 1 3 0 1 1 1 1 | 0 0 0 0 0 0 0 0 0 | 0 | 0 0 0 0 0 0 0 0 0 | Date Sept 7 Sept 17 Sept 24 Oct 1 Oct 5 Oct 15 Oct 22 Oct 29 Nov 19 Nov 26 Dec 3 Dec 11 Dec 17 | Opp KC @ NO Hou Car @ TB @ NYJ Atl LAC @ Den @ Oak Mia @ Buf @ Mia @ Pit | \(\forall \) \(\text{W} \) \(\tex | P/S S P S S S S S S S S S S S S S S S S | 4 2 3 8 4 4 6 1 3 2 4 8 | 4 2 2 7 3 4 6 1 3 2 3 7 3 3 | 0 0 1 1 1 0 0 0 0 0 1 1 1 0 0 | 0.0 0.0 0.0 0.0 0.0 0.0 0.0 0.0 0.0 0.0 | 0.0 0.0 0.0 0.0 0.0 0.0 0.0 0.0 0.0 0.0 | NA NA NA NA NA NA NA NA NA NA | NA NA NA NA NA NA NA NA NA NA | 0 0 0 1 0 1 0 0 0 0 | 0 0 0 -2 0 1 0 0 0 0 0 | 0 0 0 0 0 0 0 0 0 0 | 0 1 0 1 1 3 1 0 1 1 1 2 0 | 0 | 0 | 0 0 0 0 0 0 0 0 0 0 |
| Sept 10 Sept 20 Sept 27 Oct 11 Oct 18 Oct 25 Oct 29 Nov 8 Nov 15 Nov 23 Nov 29 Dec 6 Dec 13 Dec 20 | Opp Pit @ Buf Jax @ Dal @ Ind NYJ Mia Was @ NYG Buf @ Den Phi @ Hou Ten | W/L W W W W W W W W W W W W W W W W W W | P/S S S S S S S S S S S S S S S S S S S | 5 6 4 1 9 6 4 5 2 3 7 2 1 7 | 3 4 4 0 7 4 4 4 2 3 7 2 1 5 | 2 2 0 1 2 2 0 1 0 0 0 0 0 | 0.0 0.0 0.0 0.0 0.0 0.0 0.0 0.0 0.0 0.0 | 0.0 0.0 0.0 0.0 0.0 0.0 0.0 0.0 0.0 0.0 | NA NA NA NA NA NA NA NA NA | NA NA NA NA NA NA NA NA NA NA | 0 1 0 0 0 0 0 0 0 0 0 | 0 9 0 0 0 0 0 0 0 0 | 0 0 0 0 0 0 0 0 0 | 0 1 3 1 2 0 0 0 1 3 0 1 1 1 1 | 0 0 0 0 0 0 0 0 0 0 0 0 | 0 | 0 0 0 0 0 0 0 0 0 | Sept 7 Sept 17 Sept 24 Oct 1 Oct 5 Oct 22 Oct 29 Nov 12 Nov 19 Nov 26 Dec 3 Dec 11 Dec 17 Dec 24 | Opp KC @ NO Hou Car @ TB @ NYJ Atl LAC @ Den @ Oak Mia @ Buf @ Mia @ Pit Buf | \(\begin{align*} \be | P/S S P S S S S S S S S S S S S S S S S | 4 2 3 8 4 4 6 1 3 2 4 8 3 3 3 3 3 3 3 3 3 3 3 3 3 3 3 3 3 3 | 4 2 7 3 4 6 1 3 2 3 7 3 | 0 0 1 1 1 1 0 0 0 0 0 1 1 1 0 0 | 0.0 0.0 0.0 0.0 0.0 0.0 0.0 0.0 0.0 0.0 | 0.0 0.0 0.0 0.0 0.0 0.0 0.0 0.0 0.0 0.0 | NA NA NA NA NA NA NA NA NA NA | NA NA NA NA NA NA NA NA NA NA NA NA NA N | 0 0 0 1 0 1 0 0 0 0 0 0 | 0 0 0 -2 0 1 0 0 0 0 | 0 0 0 0 0 0 0 0 0 0 0 | 0 1 0 1 1 3 1 0 1 1 2 0 0 | 0 | | 0 0 0 0 0 0 0 0 0 0 |
| Sept 10 Sept 20 Sept 27 Oct 11 Oct 18 Oct 25 Oct 29 Nov 28 Nov 15 Nov 23 Nov 29 Dec 6 Dec 13 Dec 20 Dec 27 | Opp Pit @ Buf Jax @ Dal @ Ind NYJ Mia Was @ NYG Buf @ Den Phi @ Hou Ten @ NYJ | W/L W W W W W W W W W W U L L | P/S S S S S S S S S S S S S S S S S S S | 5 6 4 1 9 6 4 5 2 3 7 2 1 7 3 | 3 4 4 0 7 4 4 4 2 3 7 2 1 5 2 | 2 2 0 1 2 2 0 1 0 0 0 0 0 0 | 0.0 0.0 0.0 0.0 0.0 0.0 0.0 0.0 0.0 0.0 | 0.0 0.0 0.0 0.0 0.0 0.0 0.0 0.0 0.0 0.0 | NA NA NA NA NA NA NA NA NA NA | NA NA NA NA NA NA NA NA NA NA NA NA NA | 0 1 0 0 0 0 0 0 0 0 0 | 0 9 0 0 0 0 0 0 0 0 0 | 0 0 0 0 0 0 0 0 0 | 0 1 3 1 2 0 0 1 3 0 1 1 1 1 1 0 0 | 0 0 0 0 0 0 0 0 0 0 0 0 0 0 0 0 0 0 0 | 0 | 0 0 0 0 0 0 0 0 0 0 | Date Sept 7 Sept 17 Sept 24 Oct 1 Oct 5 Oct 15 Oct 22 Oct 29 Nov 19 Nov 26 Dec 3 Dec 11 Dec 17 | Opp KC @ NO Hou Car @ TB @ NYJ Atl LAC @ Den @ Oak Mia @ Buf @ Mia @ Pit | \(\begin{align*} \be | P/S S P S S S S S S S S S S S S S S S S | 4 2 3 8 4 4 6 1 3 2 4 8 3 3 3 | 4 2 2 7 3 4 6 1 3 2 3 7 3 3 3 3 | 0 0 1 1 1 0 0 0 0 0 1 1 1 0 0 | 0.0 0.0 0.0 0.0 0.0 0.0 0.0 0.0 0.0 0.0 | 0.0 0.0 0.0 0.0 0.0 0.0 0.0 0.0 0.0 0.0 | NA NA NA NA NA NA NA NA NA NA | NA NA NA NA NA NA NA NA NA NA | 0 0 0 1 1 0 0 0 0 0 0 0 | 0 0 0 -2 0 1 0 0 0 0 0 0 | 0 0 0 0 0 0 0 0 0 0 0 0 | 0 1 0 1 1 1 3 1 0 1 1 1 2 0 0 0 | 0 1 0 0 0 0 0 0 0 0 1 0 0 0 0 0 1 0 | 0 0 0 0 0 0 0 0 0 0 0 0 0 0 0 0 0 0 0 | 0 0 0 0 0 0 0 0 0 0 |
| Sept 10 Sept 20 Sept 27 Oct 11 Oct 18 Oct 25 Oct 29 Nov 29 Nov 23 Nov 29 Dec 6 Dec 13 Dec 20 Dec 27 Jan 3 | Opp Pit @ Buf Jax @ Dal @ Ind NYJ Mia Was @ NYG Buf @ Den Phi @ Hou Ten @ NYJ | W/L W W W W W W W W W W U L L | P/S S S S S S S S S S S S S S S S S S S | 5 6 4 1 9 6 4 5 2 3 7 2 1 7 3 7 | 3 4 4 0 7 4 4 4 2 3 7 2 1 5 2 5 | 2 2 0 1 2 2 0 0 0 0 0 0 0 2 1 2 | 0.0 0.0 0.0 0.0 0.0 0.0 0.0 0.0 0.0 0.0 | 0.0 0.0 0.0 0.0 0.0 0.0 0.0 0.0 0.0 0.0 | NA NA NA NA NA NA NA NA NA NA | NA NA NA NA NA NA NA NA NA NA NA NA | 0 1 0 0 0 0 0 0 0 0 0 | 0 9 0 0 0 0 0 0 0 0 0 0 | 0 0 0 0 0 0 0 0 0 0 0 | 0 1 3 1 2 0 0 1 3 0 1 1 1 1 0 0 | 0 0 0 0 0 0 0 0 0 0 0 0 0 0 0 0 0 0 0 | 0 | 0 0 0 0 0 0 0 0 0 0 0 | Sept 7 Sept 17 Sept 24 Oct 1 Oct 5 Oct 15 Oct 22 Oct 29 Nov 12 Nov 19 Nov 26 Dec 3 Dec 11 Dec 17 Dec 24 Dec 31 | Opp KC @ NO Hou Car @ TB @ NYJ Atl LAC @ Den @ Oak Mia @ Buf @ Mia @ Pit Buf | \(\begin{align*} \be | P/S S | 4 2 3 8 4 4 6 1 3 2 4 8 3 3 3 2 4 2 4 8 3 2 2 4 8 3 2 4 8 3 2 4 8 3 2 4 8 3 2 4 8 3 2 4 8 3 2 4 8 3 3 2 4 8 3 3 3 3 2 4 8 3 3 3 3 3 2 3 3 3 3 3 3 3 3 3 2 3 | 4 2 2 7 3 4 6 1 3 2 3 7 3 3 3 3 2 | 0 0 1 1 1 0 0 0 0 0 1 1 0 0 0 | 0.0 0.0 0.0 0.0 0.0 0.0 0.0 0.0 0.0 0.0 | 0.0 0.0 0.0 0.0 0.0 0.0 0.0 0.0 0.0 0.0 | NA NA NA NA NA NA NA NA NA NA NA NA NA N | NA NA NA NA NA NA NA NA NA NA NA NA NA N | 0 0 0 1 0 0 0 0 0 0 0 0 | 0 0 0 -2 0 1 0 0 0 0 0 0 0 | 0 0 0 0 0 0 0 0 0 0 0 0 | 0 1 0 1 1 3 1 0 1 1 2 0 0 0 0 | 0 0 0 0 0 0 0 0 0 0 0 0 0 0 0 0 0 0 0 | 0 0 0 0 0 0 0 0 0 0 0 0 0 0 0 0 0 0 0 | 0 0 0 0 0 0 0 0 0 0 0 |
| Sept 10 Sept 20 Sept 27 Oct 11 Oct 18 Oct 25 Oct 29 Nov 8 Nov 15 Nov 23 Nov 29 Dec 6 Dec 13 Dec 20 Dec 27 Jan 3 | Opp Pit @ Buf Jax @ Dal @ Ind NYJ Mia Was @ NYG Buf @ Den Phi @ Hou Ten @ NYJ | W/L W W W W W W W W W W U L L | P/S S S S S S S S S S S S S S S S S S S | 5 6 4 1 9 6 4 5 2 3 7 2 1 7 3 7 | 3 4 4 0 7 4 4 4 2 3 7 2 1 5 2 5 | 2 2 0 1 2 2 0 0 0 0 0 0 0 2 1 2 | 0.0 0.0 0.0 0.0 0.0 0.0 0.0 0.0 0.0 0.0 | 0.0 0.0 0.0 0.0 0.0 0.0 0.0 0.0 0.0 0.0 | NA NA NA NA NA NA NA NA NA NA | NA NA NA NA NA NA NA NA NA NA NA NA | 0 1 0 0 0 0 0 0 0 0 0 | 0 9 0 0 0 0 0 0 0 0 0 0 | 0 0 0 0 0 0 0 0 0 0 0 | 0 1 3 1 2 0 0 0 1 3 0 1 1 1 1 0 0 0 1 1 1 0 0 0 1 1 | 0 0 0 0 0 0 0 0 0 0 0 0 0 0 0 0 0 0 0 | 0 | 0 0 0 0 0 0 0 0 0 0 0 | Date Sept 7 Sept 17 Sept 24 Oct 1 Oct 5 Oct 22 Oct 29 Nov 12 Nov 19 Nov 26 Dec 3 Dec 11 Dec 17 Dec 24 Dec 31 Totals | Opp KC @ NO Hou Car @ TB @ NYJ Atl LAC @ Den @ Oak Mia @ Buf @ Mia @ Pit Buf | \(\begin{align*} \be | P/S S | 4 2 3 8 4 4 6 1 3 2 4 8 3 3 3 2 4 2 4 8 3 2 2 4 8 3 2 4 8 3 2 4 8 3 2 4 8 3 2 4 8 3 2 4 8 3 2 4 8 3 3 2 4 8 3 3 3 3 2 4 8 3 3 3 3 3 2 3 3 3 3 3 3 3 3 3 2 3 | 4 2 2 7 3 4 6 1 3 2 3 7 3 3 3 3 2 | 0 0 1 1 1 0 0 0 0 0 1 1 0 0 0 | 0.0 0.0 0.0 0.0 0.0 0.0 0.0 0.0 0.0 0.0 | 0.0 0.0 0.0 0.0 0.0 0.0 0.0 0.0 0.0 0.0 | NA NA NA NA NA NA NA NA NA NA NA NA NA N | NA NA NA NA NA NA NA NA NA NA NA NA NA N | 0 0 0 1 0 0 0 0 0 0 0 0 | 0 0 0 -2 0 1 0 0 0 0 0 0 0 | 0 0 0 0 0 0 0 0 0 0 0 0 | 0 1 0 1 1 3 1 0 1 1 2 0 0 0 0 | 0 0 0 0 0 0 0 0 0 0 0 0 0 0 0 0 0 0 0 | 0 0 0 0 0 0 0 0 0 0 0 0 0 0 0 0 0 0 0 | 0 0 0 0 0 0 0 0 0 0 0 |
| Date Sept 10 Sept 20 Sept 27 Oct 11 Oct 18 Oct 25 Oct 29 Nov 8 Nov 15 Nov 23 Nov 29 Dec 6 Dec 13 Dec 20 Dec 27 Jan 3 Totals Playoffs | Opp Pit @ Buf Jax @ Dal @ Ind NYJ Mia Was @ NYG Buf @ Den Phi @ Hou Ten @ NYJ @ Mia | W/L W W W W W W W W W L L U T2-4 | P/S S S S S S S S S S S S S S S S S S S | 5 6 4 1 9 6 4 5 2 3 7 2 1 7 7 7 7 | 3 4 4 0 7 4 4 4 2 3 7 2 1 5 2 5 5 7 | 2 2 0 1 2 2 0 1 0 0 0 0 0 2 1 2 1 2 1 1 1 2 1 1 1 1 | 0.0 0.0 0.0 0.0 0.0 0.0 0.0 0.0 0.0 0.0 | 0.0 0.0 0.0 0.0 0.0 0.0 0.0 0.0 0.0 0.0 | NA NA NA NA NA NA NA NA NA NA NA NA | NA NA NA NA NA NA NA NA NA NA NA NA NA N | 0 1 0 0 0 0 0 0 0 0 0 0 0 0 0 0 0 0 0 0 | 0 9 0 0 0 0 0 0 0 0 0 0 0 0 0 0 0 0 0 0 | 0 0 0 0 0 0 0 0 0 0 0 0 0 | 0 1 3 1 2 0 0 0 1 3 0 1 1 1 1 0 0 0 1 1 1 1 1 1 1 | 0 0 0 0 0 0 0 0 0 0 0 0 0 0 0 0 0 0 0 | 0 | 0 0 0 0 0 0 0 0 0 0 0 0 0 0 0 0 0 0 0 | Sept 7 Sept 17 Sept 17 Sept 24 Oct 1 Oct 5 Oct 15 Oct 22 Oct 29 Nov 12 Nov 19 Nov 26 Dec 3 Dec 11 Dec 17 Dec 24 Dec 31 Totals Playoffs | Opp KC @ NO Hou Car @ TB @ NYJ Atl LAC @ Den @ Oak Mia @ Buf @ Mia @ Pit Buf NYJ | W/L | P/S S S S S S S S S S S S S S S S S S S | 4 2 3 8 4 4 6 1 3 2 4 8 3 3 3 3 2 6 6 6 6 6 6 6 6 6 6 6 6 6 6 6 | 4 2 2 7 3 4 6 1 3 2 3 7 3 3 3 3 2 | 0 0 1 1 1 0 0 0 0 0 0 1 1 0 0 0 0 0 0 0 | 0.0 0.0 0.0 0.0 0.0 0.0 0.0 0.0 | 0.0 0.0 0.0 0.0 0.0 0.0 0.0 0.0 0.0 0.0 | NA NA NA NA NA NA NA NA NA NA NA NA NA N | NA NA NA NA NA NA NA NA NA NA NA NA NA N | 0 0 0 1 0 1 0 0 0 0 0 0 0 0 0 0 0 0 0 0 | 0 0 0 -2 0 1 0 0 0 0 0 0 0 0 0 0 | 0 0 0 0 0 0 0 0 0 0 0 0 0 0 0 0 0 0 0 | 0 1 0 1 1 1 3 1 0 1 1 1 2 0 0 0 0 0 | 0 0 0 0 0 0 0 0 0 0 0 0 0 0 0 0 0 0 0 | 0 0 0 0 0 0 0 0 0 0 0 0 0 0 0 0 0 0 0 | 0 0 0 0 0 0 0 0 0 0 0 0 0 |
| Date Sept 10 Sept 20 Sept 27 Oct 11 Oct 18 Oct 25 Oct 29 Nov 8 Nov 15 Nov 23 Dec 6 Dec 13 Dec 20 Dec 27 Jan 3 Totals Playoffs Jan 16 | Opp Pit @ Buf Jax @ Dal @ Ind NYJ Mia Was @ NYG Buf @ Den Phi @ Hou Ten @ NYJ @ Mia | W/L W W W W W W W W W W W W W W W W W W | P/S S S S S S S S S S S S S S S S S S S | 5 6 4 1 9 6 4 5 2 3 7 2 1 7 7 7 72 | 3 4 4 0 7 4 4 4 4 2 3 7 2 1 5 2 5 5 7 | 2 2 0 1 2 2 0 1 0 0 0 0 0 2 1 2 1 2 1 1 1 2 1 1 1 1 | 0.0 0.0 0.0 0.0 0.0 0.0 0.0 0.0 0.0 0.0 | 0.0 0.0 0.0 0.0 0.0 0.0 0.0 0.0 | NA NA NA NA NA NA NA NA NA NA NA NA NA N | NA NA NA NA NA NA NA NA NA NA NA NA NA N | 0 1 0 0 0 0 0 0 0 0 0 0 0 0 0 0 0 0 0 0 | 0 9 0 0 0 0 0 0 0 0 0 0 0 0 0 0 0 0 0 0 | 0 0 0 0 0 0 0 0 0 0 0 0 0 0 0 0 0 0 0 | 0 1 3 1 2 0 0 0 1 3 0 1 1 1 1 0 0 0 1 1 1 1 1 1 1 | 0 0 0 0 0 0 0 0 0 0 0 0 0 0 0 0 0 0 0 | 0 0 0 0 0 0 0 0 0 0 0 0 0 0 0 0 0 0 0 | 0 0 0 0 0 0 0 0 0 0 0 0 0 0 0 0 0 0 0 | Sept 7 Sept 17 Sept 17 Sept 24 Oct 1 Oct 5 Oct 15 Oct 22 Oct 29 Nov 12 Nov 19 Nov 26 Dec 3 Dec 11 Dec 17 Dec 24 Dec 31 Totals Playoffs Jan 13 | Opp KC @ NO Hou Car @ TB @ NYJ Atl LAC @ Den @ Oak Mia @ Buf @ Mia @ Pit Buf NYJ | W/L | P/S S P S S S S S S S S S S S S S S S S | 4 2 3 8 4 4 6 1 3 2 4 8 3 3 3 2 60 60 60 60 60 60 60 60 60 60 60 60 60 | 4 2 2 7 3 4 6 1 1 3 2 3 3 7 3 3 3 3 2 5 5 5 5 5 6 7 7 8 7 8 7 8 7 8 7 8 7 8 7 8 7 8 7 8 | 0 0 1 1 1 0 0 0 0 0 0 0 0 0 0 0 0 0 0 5 | 0.0 0.0 0.0 0.0 0.0 0.0 0.0 0.0 | 0.0 0.0 0.0 0.0 0.0 0.0 0.0 0.0 0.0 0.0 | NA NA NA NA NA NA NA NA NA NA NA NA NA N | NA NA NA NA NA NA NA NA NA NA NA NA NA N | 0 0 0 1 0 1 0 0 0 0 0 0 0 0 0 0 0 0 0 0 | 0 0 0 -2 0 1 0 0 0 0 0 0 0 0 0 0 0 | 0 0 0 0 0 0 0 0 0 0 0 0 0 0 0 0 0 0 0 | 0 1 0 1 1 1 3 1 0 1 1 1 2 0 0 0 0 0 0 | 0 0 0 0 0 0 0 0 0 0 0 0 0 0 0 0 0 0 0 | 0 0 0 0 0 0 0 0 0 0 0 0 0 0 0 0 0 0 0 | 0 0 0 0 0 0 0 0 0 0 0 0 0 0 0 0 0 0 0 |
| Date Sept 10 Sept 20 Sept 27 Oct 11 Oct 18 Oct 25 Oct 29 Nov 8 Nov 15 Nov 23 Nov 23 Dec 6 Dec 13 Dec 20 Dec 27 Jan 3 Totals Playoffs Jan 16 Jan 24 | Opp Pit @ Buf Jax @ Dal @ Ind NYJ Mia Was @ NYG Buf @ Den Phi @ Hou Ten @ NYJ @ Mia | W/L W W W W W W W W W W W W W W W W W W | P/S S S S S S S S S S S S S S S S S S S | 5 6 4 1 9 6 4 5 2 3 7 2 1 7 7 7 7 | 3 4 4 0 7 4 4 4 2 3 7 2 1 5 2 5 5 7 4 6 | 2 2 0 1 2 2 0 1 0 0 0 0 0 2 1 2 1 2 1 1 1 2 1 1 1 1 | 0.0 0.0 0.0 0.0 0.0 0.0 0.0 0.0 | 0.0 0.0 0.0 0.0 0.0 0.0 0.0 0.0 0.0 0.0 | NA NA NA NA NA NA NA NA NA NA NA NA | NA NA NA NA NA NA NA NA NA NA NA NA NA N | 0 1 0 0 0 0 0 0 0 0 0 0 0 0 0 0 0 0 0 0 | 0 9 0 0 0 0 0 0 0 0 0 0 0 0 0 0 0 0 0 0 | 0 0 0 0 0 0 0 0 0 0 0 0 0 0 0 0 0 0 0 | 0 1 3 1 2 0 0 0 1 3 0 1 1 1 1 0 0 0 1 1 1 1 1 1 1 | 0 0 0 0 0 0 0 0 0 0 0 0 0 0 0 0 0 0 0 | 0 0 0 0 0 0 0 0 0 0 0 0 0 0 0 0 0 0 0 | 0 0 0 0 0 0 0 0 0 0 0 0 0 0 0 0 0 0 0 | Sept 7 Sept 17 Sept 24 Oct 1 Oct 5 Oct 15 Oct 22 Oct 29 Nov 12 Nov 19 Nov 26 Dec 3 Dec 11 Dec 17 Dec 24 Dec 31 Totals Playoffs Jan 13 Jan 21 | Opp KC @ NO Hou Car @ TB @ NYJ Atl LAC @ Den @ Oak Mia @ Buf @ Mia @ Pit Buf NYJ Ten Jax | W/L | P/S S S S S S S S S S S S S S S S S S S | 4 2 3 8 4 4 6 1 3 2 4 8 3 3 3 3 2 60 | 4 2 2 7 3 4 6 1 1 3 2 3 3 7 3 3 3 3 2 5 5 5 5 5 6 7 7 8 7 8 7 8 7 8 7 8 7 8 7 8 7 8 7 8 | 0 0 1 1 1 1 0 0 0 0 0 0 0 0 0 0 0 0 0 5 | 0.0 0.0 0.0 0.0 0.0 0.0 0.0 0.0 | 0.0 0.0 0.0 0.0 0.0 0.0 0.0 0.0 0.0 0.0 | NA NA NA NA NA NA NA NA NA NA NA NA NA N | NA NA NA NA NA NA NA NA NA NA NA NA NA N | 0 0 0 1 0 1 0 0 0 0 0 0 0 0 0 0 0 0 0 0 | 0 0 0 -2 0 1 0 0 0 0 0 0 0 0 0 0 0 0 0 0 0 0 0 | 0 0 0 0 0 0 0 0 0 0 0 0 0 0 0 0 0 0 0 | 0 1 0 1 1 1 3 1 0 0 1 1 1 2 0 0 0 0 0 | 0 0 0 0 0 0 0 0 0 0 0 0 0 0 0 0 0 0 0 | 0) 0 0 0 0 0 0 0 0 0 0 0 0 0 0 0 0 0 0 | 0 0 0 0 0 0 0 0 0 0 0 0 0 0 0 0 0 0 0 |
| Date Sept 10 Sept 20 Sept 27 Oct 11 Oct 18 Oct 25 Oct 29 Nov 8 Nov 15 Nov 23 Nov 23 Dec 6 Dec 13 Dec 20 Dec 27 Jan 3 Totals Playoffs Jan 16 Jan 24 | Opp Pit @ Buf Jax @ Dal @ Ind NYJ Mia Was @ NYG Buf @ Den Phi @ Hou Ten @ NYJ @ Mia | W/L W W W W W W W W W W W W W W W W W W | P/S S S S S S S S S S S S S S S S S S S | 5 6 4 1 9 6 4 5 2 3 7 2 1 7 7 7 7 | 3 4 4 0 7 4 4 4 2 3 7 2 1 5 2 5 5 7 4 6 | 2 2 0 1 2 2 0 1 0 0 0 0 0 2 1 2 1 2 1 1 1 2 1 1 1 1 | 0.0 0.0 0.0 0.0 0.0 0.0 0.0 0.0 | 0.0 0.0 0.0 0.0 0.0 0.0 0.0 0.0 0.0 0.0 | NA NA NA NA NA NA NA NA NA NA NA NA | NA NA NA NA NA NA NA NA NA NA NA NA NA N | 0 1 0 0 0 0 0 0 0 0 0 0 0 0 0 0 0 0 0 0 | 0 9 0 0 0 0 0 0 0 0 0 0 0 0 0 0 0 0 0 0 | 0 0 0 0 0 0 0 0 0 0 0 0 0 0 0 0 0 0 0 | 0 1 3 1 2 0 0 0 1 3 0 1 1 1 1 0 0 0 1 1 1 1 1 1 1 | 0 0 0 0 0 0 0 0 0 0 0 0 0 0 0 0 0 0 0 | 0 0 0 0 0 0 0 0 0 0 0 0 0 0 0 0 0 0 0 | 0 0 0 0 0 0 0 0 0 0 0 0 0 0 0 0 0 0 0 | Sept 7 Sept 17 Sept 24 Oct 1 Oct 5 Oct 15 Oct 22 Oct 29 Nov 12 Nov 19 Nov 26 Dec 3 Dec 11 Dec 17 Dec 24 Dec 31 Totals Playoffs Jan 13 Jan 21 Feb 4 | Opp KC @ NO Hou Car @ TB @ NYJ Atl LAC @ Den @ Oak Mia @ Buf @ Mia @ Pit Buf NYJ Ten Jax | W/L | P/S S P S S S S S S S S S S S S S S S S | 4 2 3 8 4 4 6 1 3 2 4 8 3 3 3 2 60 0 0 0 0 0 0 0 0 0 0 0 0 0 0 0 0 0 0 | 4 2 2 7 3 4 6 1 3 2 3 7 3 3 3 3 2 5 5 5 5 5 6 4 0 0 0 0 0 0 0 0 0 0 0 0 0 0 0 0 0 0 | 0 0 1 1 1 0 0 0 0 0 0 0 0 0 0 0 0 0 0 5 | 0.0 0.0 0.0 0.0 0.0 0.0 0.0 0.0 | 0.0 0.0 0.0 0.0 0.0 0.0 0.0 0.0 0.0 0.0 | NA NA NA NA NA NA NA NA NA NA NA NA NA N | NA NA NA NA NA NA NA NA NA NA NA NA NA N | 0 0 0 1 0 1 0 0 0 0 0 0 0 0 0 0 0 0 0 0 | 0 0 0 -2 0 1 0 0 0 0 0 0 0 0 0 0 0 0 0 0 0 0 0 | 0 0 0 0 0 0 0 0 0 0 0 0 0 0 0 0 0 0 0 | 0 1 0 1 1 3 1 0 1 1 1 2 0 0 0 0 0 0 0 | 0 0 0 0 0 0 0 0 0 0 0 0 0 0 0 0 0 0 0 | 0) 0 0 0 0 0 0 0 0 0 0 0 0 0 0 0 0 0 0 | 0 0 0 0 0 0 0 0 0 0 0 0 0 0 0 0 0 0 0 |

| | | | | | | | | | 1 | IA | L | 0 | | M | : | BU | TL | E | 'S G | AM | E | BY | - G | A | M | Ε | | | | | | | | | | |
|----------|-------------|--------|-------|-------|--------|------|-----|-------|----------------------|--------------------|-------------|-------|-----|----|----|--------|-------|-----|---------|---------|--------|-------|------------|--------|-----|-----|-------|-----|-----|------|-------|------|-----|------|-------|-----|
| 2018 Ten | nessee ' | Titans | 3 | | | | | | | | | | | | | | | | 2020 Te | nnessee | Titans | 3 | | | | | | | | | | | | | | |
| Date | Opp | W/L | P/S | Tot S | Solo / | Asst | Sk | - Yds | QBP | TFL | Int- | Yds · | -TD | PD | FF | FR - \ | Yds (| SpT | Date | Opp | W/L | P/S | Tot S | olo As | sst | Sk | - Yds | QBP | TFL | Int- | Yds - | TD F | D F | F FR | - Yds | SpT |
| Sept 9 | @ Mia | L | S | 5 | 4 | 1 | 0.0 | 0.0 | 0 | 1 | 1 | 34 | 0 | 1 | 0 | 0 | 0 | 0 | Sept 14 | @ Den | W | S | 3 | 3 | 0 | 0.0 | 0.0 | 0 | 0 | 0 | 0 | 0 | 0 | 0 0 | 0 | 0 |
| Sept 16 | Hou | W | S | 6 | 6 | 0 | 0.0 | 0.0 | 0 | 0 | 0 | 0 | 0 | 2 | 0 | 0 | 0 | 0 | Sept 20 | Jax | W | S | 11 | 8 | 3 | 0.0 | 0.0 | 0 | 0 | 0 | 0 | 0 | 2 | 0 0 | 0 | 0 |
| Sept 23 | @ Jax | W | S | 3 | 3 | 0 | 0.0 | 0.0 | 0 | 0 | 0 | 0 | 0 | 0 | 0 | 0 | 0 | 0 | Sept 27 | @ Min | W | S | 4 | 4 | 0 | 0.0 | 0.0 | 0 | 0 | 0 | 0 | 0 | 2 | 0 0 | 0 | 0 |
| Sept 30 | Phi | W | S | 7 | 7 | 0 | 1.0 | 9.0 | 0 | 0 | 0 | 0 | 0 | 0 | 1 | 0 | 0 | 0 | Oct 13 | Buf | W | S | 7 | 7 | 0 | 0.0 | 0.0 | 0 | 1 | 2 | 97 | 0 | 2 | 0 0 | 0 | 0 |
| Oct 7 | @ Buf | L | S | 1 | 0 | 1 | 0.0 | 0.0 | 0 | 0 | 0 | 0 | 0 | 0 | 0 | 0 | 0 | 0 | Oct 18 | Hou | W | S | 8 | 8 | 0 | 0.0 | 0.0 | 0 | 0 | 0 | 0 | 0 | 1 | 0 0 | 0 | 0 |
| Oct 14 | Bal | L | р | 3 | 3 | 0 | 0.0 | 0.0 | 0 | 0 | 0 | 0 | 0 | 2 | 0 | 0 | 0 | 0 | Oct 25 | Pit | L | S | 8 | 7 | 1 | 0.0 | 0.0 | 0 | 0 | 0 | 0 | 0 | 0 | 0 0 | 0 | 0 |
| Oct 21 | @ LAC | L | р | 1 | 1 | 0 | 0.0 | 0.0 | 0 | 0 | 0 | 0 | 0 | 0 | 0 | 0 | 0 | 0 | Nov 1 | @ Cin | L | S | 8 | 4 | 4 | 0.0 | 0.0 | 0 | 0 | 0 | 0 | 0 | 1 | 0 0 | 0 | 0 |
| Nov 5 | @ Dal | W | р | 3 | 3 | 0 | 0.0 | 0.0 | 0 | 0 | 0 | 0 | 0 | 0 | 0 | 0 | 0 | 0 | Nov 8 | Chi | W | S | 4 | 3 | 1 | 0.0 | 0.0 | 0 | 0 | 0 | 0 | 0 | 2 | 0 0 | 0 | 0 |
| Nov 11 | NE | W | S | 3 | 3 | 0 | 0.0 | 0.0 | 0 | 0 | 0 | 0 | 0 | 0 | 0 | 0 | 0 | 0 | Nov 12 | Ind | L | S | 7 | 5 | 2 | 0.0 | 0.0 | 0 | 0 | 0 | 0 | 0 | 1 | 0 0 | 0 | 0 |
| Nov 18 | @ Ind | L | S | 2 | 2 | 0 | 0.0 | 0.0 | 0 | 0 | 0 | 0 | 0 | 1 | 0 | 0 | 0 | 0 | Nov 22 | @ Bal | W | S | 4 | 4 | 0 | 0.0 | 0.0 | 0 | 0 | 0 | 0 | 0 | 0 | 0 0 | 0 | 0 |
| Nov 26 | @ Hou | L | р | 2 | 2 | 0 | 0.0 | 0.0 | 0 | 0 | 0 | 0 | 0 | 0 | 0 | 0 | 0 | 0 | Nov 29 | @ Ind | W | S | 4 | 4 | 0 | 0.0 | 0.0 | 0 | 0 | 0 | 0 | 0 | 0 | 0 0 | 0 | 0 |
| Dec 2 | NYJ | W | S | 6 | 3 | 3 | 0.0 | 0.0 | 0 | 1 | 1 | 0 | 0 | 1 | 0 | 0 | 0 | 0 | Dec 6 | Cle | L | S | 8 | 7 | 1 | 0.0 | 0.0 | 0 | 0 | 0 | 0 | 0 | 0 | 0 0 | 0 | 0 |
| Dec 6 | Jax | W | S | 4 | 3 | 1 | 0.0 | 0.0 | 0 | 0 | 0 | 0 | 0 | 2 | 0 | 0 | 0 | 0 | Dec 13 | @ Jax | W | S | 3 | 3 | 0 | 0.0 | 0.0 | 0 | 0 | 1 | 11 | 0 | 2 | 0 0 | 0 | 0 |
| Dec 16 | @ NYG | W | р | 1 | 1 | 0 | 0.0 | 0.0 | 0 | 0 | 0 | 0 | 0 | 1 | 0 | 0 | 0 | 0 | Dec 20 | Det | | | | | | | | | | | | | | | | |
| Dec 22 | Was | W | S | 3 | 3 | 0 | 0.0 | 0.0 | 1 | 1 | 1 | 56 | 1 | 1 | 0 | 0 | 0 | 0 | Dec 27 | @ GB | | | | | | | | | | | | | | | | |
| Dec 30 | Ind | L | S | 6 | 5 | 1 | 0.0 | 0.0 | 0 | 0 | 0 | 0 | 0 | 2 | 0 | 0 | 0 | 0 | Jan 3 | @ Hou | | | | | | | | | | | | | | | | |
| Totals | | 9-7 | 16/11 | 56 | 49 | 7 | 1.0 | 9.0 | 1 | 3 | 3 | 90 | 1 | 13 | 1 | 0 | 0 | 0 | Totals | | 9-4 | 13/13 | 79 | 67 | 12 | 0.0 | 0.0 | 0 | 1 | 3 | 108 | 0 | 13 | 0 0 | 0 | 0 |
| 2019 Ten | nessee' | Titans | : | | | | | | | | | | | | | | | | | | | | | | | | | | | | | | | | | |
| Date | Opp | | P/S | Tot S | Solo | Acct | Sk | - Yds | QBP | TFL | Int. | Vde | .TD | ΡD | FF | FP. | Vde (| SnT | | | | | | | | | | | | | | | | | | |
| Sept 8 | @ Cle | W | S | 5 | 3 | 2 | 0.0 | 0.0 | 0 | 0 | 1 | 38 | 1 | 1 | ١١ | 0 | nus v | 0 | | | | | | | | | | | | | | | | | | |
| Sept 15 | Ind | ï | S | 7 | 5 | 2 | 0.0 | 0.0 | 0 | 0 | 'n | 00 | n | 1 | n | 0 | 0 | 0 | | | | | | | | | | | | | | | | | | |
| Sept 19 | @ Jax | ī | S | 'n | ٥ | 0 | 0.0 | 0.0 | 0 | 0 | ٥ | ٥ | ٥ | 1 | ٥ | ٥ | 0 | 0 | | | | | | | | | | | | | | | | | | |
| Sept 19 | @ Atl | W | S | 6 | 6 | 0 | 0.0 | 0.0 | 0 | 0 | ٥ | 0 | 0 | 1 | ٥ | 0 | 0 | 0 | | | | | | | | | | | | | | | | | | |
| Oct 6 | Buf | 1 | S | 4 | 2 | 1 | 0.0 | 0.0 | 0 | 0 | ٥ | 0 | ٥ | ٨ | ٥ | 0 | 0 | 0 | | | | | | | | | | | | | | | | | | |
| Oct 13 | @ Den | L | S | 2 | 1 | 1 | 0.0 | 0.0 | 0 | 0 | 0 | 0 | 0 | 2 | ٥ | ٥ | 0 | 0 | | | | | | | | | | | | | | | | | | |
| Oct 20 | LAC | W | S | 5 | 1 | 1 | 0.0 | 0.0 | 0 | 0 | 0 | 0 | 0 | 1 | 0 | 0 | 0 | 0 | | | | | | | | | | | | | | | | | | |
| Oct 27 | TB | W | S | 1 | 4 | 0 | 0.0 | 0.0 | 0 | 0 | 1 | 22 | 0 | 1 | 0 | ٥ | 0 | 0 | | | | | | | | | | | | | | | | | | |
| Nov 3 | @ Car | L | S | 0 | 0 | 0 | 0.0 | 0.0 | 0 | 0 | ı | 23 | 0 | 2 | 0 | 0 | 0 | 0 | | | | | | | | | | | | | | | | | | |
| Nov 10 | ₩ Car KC | L | 3 | U | U | • | | | red rese | U ND/O OF | U Mov | • | 110 | ۷ | U | U | U | U | | | | | | | | | | | | | | | | | | |
| Totals | ΝU | 4-5 | 9/9 | 30 | 23 | 7 | 0.0 | | rea rese n | rve or n | 1 INOV 2 | 5, ZU | | 10 | 0 | 0 | 0 | 0 | | | | | | | | | | | | | | | | | | |
| iotais | | 4-3 | 919 | 30 | 25 | ı | 0.0 | 0.0 | U | U | 2 | 01 | Т | 10 | U | U | U | U | | | | | | | | | | | | | | | | | | |

| | | | | M | ALC | OLM | BU | TLE | R'S | NFL | STA | TIST | rics | | | | | | |
|--------|-------------|----|----|-----------------------|------|-------------|-----|------|----------------|----------------|--------|-------|-----------|----------|---------------|------|-------|--------|-----|
| REGU | LAR SEASON | | | TAC | KLES | | | | | | INT | ERCE | PTIO | NS | | FUN | IBLE: | S | |
| Year | Team | GP | GS | Tot | Solo | Asst | Sk | Yds | QBP | TFL | No | Yds | Lg | TD | PD | FF | FR | Yds | SpT |
| 2014 | New England | 11 | 1 | 14 | 13 | 1 | 0.0 | 0.0 | NA | NA | 0 | 0 | - | 0 | 3 | 0 | 0 | 0 | 1 |
| 2015 | New England | 16 | 16 | 67 | 56 | 11 | 0.0 | 0.0 | NA | NA | 2 | 9 | 9 | 0 | 15 | 0 | 0 | 0 | 0 |
| 2016 | New England | 16 | 16 | 63 | 48 | 15 | 1.0 | 0.0 | NA | NA | 4 | 28 | 21 | 0 | 17 | 1 | 2 | 0 | 0 |
| 2017 | New England | 16 | 15 | 60 | 55 | 5 | 1.0 | 13.0 | NA | NA | 2 | -1 | 1 | 0 | 12 | 3 | 0 | 0 | 0 |
| 2018 | Tennessee | 16 | 11 | 56 | 49 | 7 | 1.0 | 9.0 | 1 | 3 | 3 | 90 | 56t | 1 | 13 | 1 | 0 | 0 | 0 |
| 2019 | Tennessee | 9 | 9 | 30 | 23 | 7 | 0.0 | 0.0 | 0 | 0 | 2 | 61 | 38t | 1 | 10 | 0 | 0 | 0 | 0 |
| 2020 | Tennessee | 13 | 13 | 79 | 67 | 12 | 0.0 | 0.0 | 0 | 1 | 3 | 108 | 68 | 0 | 13 | 0 | 0 | 0 | 0 |
| NFL To | otals | 97 | 81 | 369 | 311 | 58 | 3.0 | 22.0 | 1 | 4 | 16 | 295 | 68 | 2 | 83 | 5 | 2 | 0 | 1 |
| PLAYO | DEES | | | TAC | KLES | | | | | | INIT | ERCE | DTIO | NIC | | ELIN | IBLE: | 2 | |
| Year | | GP | GS | Tot | _ | Asst | Sk | Yds | QBP | TFL | No | Yds | Lq | TD | PD | FF. | FR | Yds | SpT |
| 2014 | New England | _ | 0 | 4 | 4 | A331 | 0.0 | 0.0 | NA | NA | 110 | 3 | <u>-y</u> | 0 | 3 | 0 | 0 | 0 | 0 |
| 2014 | New England | | 2 | 12 | 10 | 2 | 0.0 | 0.0 | NA | NA | 0 | 0 | - | 0 | 3 | 0 | 0 | 0 | 0 |
| 2015 | New England | | 3 | 11 | 9 | 2 | 0.0 | 0.0 | NA | NA | 0 | 0 | - | 0 | 1 | 0 | 0 | 0 | 0 |
| | • | | 2 | 10 | 8 | 2 | 0.0 | 0.0 | NA | NA | 0 | 0 | - | 0 | 1 | 0 | 0 | 0 | 0 |
| 2017 | New England | | _ | . 0 | • | _ | | | | | ı ۲ | • | | Ü | 1 | 0 | 0 | • | ŭ |
| 2019 | Tennessee | 0 | 0 | <u>0</u> 37 | 0 | 0 | 0.0 | 0.0 | 0 NA | 0 NA | 0 1 | 0 | 3 | <u> </u> | 0 8 | 0 | 0 | 0 0 | 0 |
| Plavot | f Totals | 11 | | 37 | 31 | 6 | 0.0 | 0.0 | NΔ | NΙΔ | 1 1 | | | 0 | × | 0 | 0 | () | 0 |

Single-Game Highs

Tackles - 11 vs. Jacksonville (9/20/20)

Interceptions - 2 (Twice, last vs. Buffalo 10/13/20)

Interception Long - 56t vs. Washington (12/22/18)

Sacks - 1 (Three times, last vs. Philadelphia 9/30/18)

Passes Defensed - 4 vs. Cincinnati (10/16/16)

Forced Fumbles - 1 (Five times, last vs. Philadelphia 9/30/18)

Fumble Recoveries - 1 (Twice, last vs. N.Y. Jets 12/24/16)

Playoff Single-Game Highs

Tackles - 7 at Denver (1/24/15)

Interceptions - 1 vs. Seattle (2/1/15)

Interception Long - 3 vs. Seattle (2/1/15)

Passes Defensed - 3 vs. Seattle (2/1/15)

Additional Statistics

Touchdown - 2 (56-yard interception return vs. Washington, 12/22/18; 38-yard interception at Cleveland, 9/8/19)



ST BYARD

SAFETY • 5'11" • 212 LBS • COLLEGE: MIDDLE TENNESSEE STATE ACQUIRED: 3RD ROUND - 2016 • NFL EXPERIENCE (NFL/TITANS): 5/5 HOMETOWN: LITHONIA, GA.

GAMES PLAYED/GAMES STARTED: 77/68 (PLAYOFFS: 5/5)



Captain: 2019, 2020



Pro Bowl: 2017



Community Man of the Year: 2020

PRO: The Titans selected Kevin Byard with the first pick of the third round in the 2016 NFL Draft, and he is now considered one of the top safeties in the NFL. Following his second season, during which he tied for the NFL lead in interceptions (eight) and led the NFL in total takeaways (10), he was named first-team Associated Press All-Pro and earned his first Pro Bowl berth. From 2017 through 2019, no player had more interceptions than Byard, who totaled 17. The 5-foot-11-inch, 212-pound defender was named a team captain for the defense for the first time in 2019. A product of Middle Tennessee State University, Byard has a reputation as a sideline-to-sideline, ball-hawking safety who plays with tremendous intelligence and effort.

CAREER HIGHLIGHTS:

- From 2017 through 2019, Byard led the NFL with 17 interceptions.
- In 2019, Byard led the team in interceptions (five) for the third consecutive season, while starting every contest for the third consecutive season.
- In 2018, Byard led the team with four interceptions and ranked third on the team with 96 tackles and 10 passes defensed.
- In 2017, Byard was named to the Pro Bowl and earned first-team Associated Press All-Pro honors after tying Detroit's Darius Slay for the NFL lead with eight interceptions. He added a pair of fumble recoveries to pace the league with 10 total takeaways.
- His eight interceptions in 2017 tied for seventh in franchise history and made up the highest total by any franchise player since Oilers cornerback Richard Johnson picked off eight passes in 1990.
- In 2016, Byard saw action in all 16 games with seven starts and compiled 63 tackles, a sack, five tackles for loss, three quarterback pressures, four passes defensed and 10 special teams tackles. His seven starts were the most by a Titans rookie safety since Michael Griffin (10) in 2007.

TITANS TIDBITS:

- In July 2020, Byard was named the official spokesperson for the United Way of Greater Nashville. His first order of business was to participate in the organization's virtual Stuff the Bus school supply drive.
- Byard credits his mother, Artina Stanley, for much of his success. Following a divorce when Byard was in ninth grade, his mother moved with the children from Philadelphia to Atlanta. Although it was a financial struggle, Stanley worked long hours to make sure her children received what they needed. Byard claims he and his older brother "had to grow up really fast" as they helped their mother with taking care of the younger kids in the family. In May 2020, Byard was able to accomplish a goal of helping to purchase his mother her "forever home."
- During the 2019 offseason, Byard hosted 200-plus youngsters at the inaugural Kevin Byard Football Camp at Ensworth School. He plans to hold the camp—which is free—every year.
- The Titans had an inside track in their scouting of Byard. Titans general manager Jon Robinson received glowing reports on Byard from his friend and MTSU recruiting coordinator Steve Ellis. When Robinson was a linebackers coach at Nicholls State, Ellis was one of his pupils, and the two remained close through the years. Additionally, Patrick Callaway, college scout for the Titans, was Byard's high school teammate.
- Byard says his football role models are Ed Reed, Brian Dawkins and Troy Polamalu.
- Byard has aspirations to travel the world, and his bucket list includes setting foot on every continent.

CAREER TRANSACTIONS:

• The Lithonia, Ga., native was selected by the Titans in the third round

(64th overall) of the 2016 NFL Draft.

SEASON RECAPS:

2020 (13/13): Ranks second in the NFL with 17 regular season interceptions since the beginning of the 2017 season. Leads the team with 87 tackles. Has led the team in tackles three times in 2020 (at DEN, vs. IND, at JAX). Has tied for the team lead in passes defensed twice in 2020 (at DEN, at CIN). Has tied for the team lead in quarterback pressures once in 2020 (at CIN).

- At Denver (9/14), started at safety and led the team with nine tackles. Also posted his first career forced fumble and a pass defensed. Gave the Titans offense great field position by forcing a Melvin Gordon III fumble that was recovered by Jeffery Simmons at the Broncos' 23-yard line early in the second quarter. Stuffed Gordon III for no gain on a rush off left end in the final stanza. Broke up a pass intended for Noah Fant late in the fourth quarter.
- Against Jacksonville (9/20), started at safety and posted three tackles.
- At Minnesota (9/27), started at safety and registered four tackles and a pass defensed. Sealed the victory by popping loose a deep pass intended for Adam Thielen that was then intercepted by Amani Hooker late in the fourth quarter.
- Against Buffalo (10/13), started at safety and tallied two tackles and a pass defensed. Halted a Bills' drive by breaking up a third-and-six pass intended for Stefon Diggs late in the first quarter.
- Against Houston (10/18), started at safety and produced eight tackles. Stopped Brandin Cooks for no gain on a short pass near the goalline in the third quarter. Teamed with Jayon Brown to stonewall David Johnson for a two-yard loss on a rush off right tackle in the third stanza.
- Against Pittsburgh (10/25), started at safety and registered six tackles.
- At Cincinnati (11/1), started at safety and posted seven tackles, a quarterback pressure and a pass defensed. Broke up a pass intended for Tee Higgins in the third quarter.
- Against Chicago (11/8), started at safety and tallied seven tackles with a quarterback pressure.
- Against Indianapolis (11/12), started at safety and led the team with 10 tackles. Teamed with Kenny Vaccaro to stuff Jonathan Taylor for no gain on a rush off left guard in the third quarter.
- At Baltimore (11/22), started at safety and totaled seven tackles and a pass defensed. Broke up a pass intended for Mark Andrews in the end zone in the first quarter.
- At Indianapolis (11/29), started at safety and recorded seven tackles.
- Against Cleveland (12/6), started at safety and tallied six tackles.
- At Jacksonville (12/13), started at safety and led the team with 11 tackles.

2019 (16/16, 3/3): Started all 16 games for the third consecutive season and led the team and tied for fourth in the NFL with five interceptions. Tied for second on the squad with 10 passes defensed. Also posted 91 tackles, including two stops for loss, a quarterback pressure and five special teams tackles. Also caught one pass for 11 yards in 2019. Started all three postseason contests and registered 20 tackles, an interception and a special teams tackle. Led or tied for the team lead in passes defensed four times (at ATL, vs. BUF, at IND, at HOU).

- At Cleveland (9/8), collected seven tackles and an interception. Intercepted a Baker Mayfield pass intended for Odell Beckham Jr. and returned it 28 yards early in the fourth quarter.
- At Atlanta (9/29), registered eight tackles and a team-best two passes defensed. Broke up a pass intended for Austin Hooper late in the third quarter.
- Against Buffalo (10/6), notched seven tackles and two passes defensed,

including an interception. Set up the Titans' touchdown by intercepting a Josh Allen third-and-five pass in the third quarter. Halted a Bills' drive by knocking down a third-and-six pass intended for Dawson Knox late in the third quarter.

- At Denver (10/13), recorded three tackles and an interception. Notched a special teams tackle on coverage units. Halted a Broncos' drive by intercepting Joe Flacco's deep pass intended for Noah Fant and returning it 25 yards in the third quarter.
- Against L.A. Chargers (10/20), posted eight tackles and a pass defensed.
 Posted his first career reception on a fake punt. Halted the Chargers' opening drive by breaking up a fourth-and-two pass intended for Hunter Henry. Extended the Titans' opening scoring drive with an 11-yard reception from Brett Kern on the fake punt on fourth-and-eight in the opening stanza.
- Against Jacksonville (11/24), notched a season-high 11 tackles and a special teams tackle on coverage units.
- At Indianapolis (12/1), posted four tackles, an interception and a quarterback pressure. Intercepted a Jacoby Brissett pass and returned it 21 yards to the Colts' 14-yard line setting up a Titans' field goal in the third quarter.
- At Houston (12/29), recorded six tackles and an interception. Intercepted an A.J. McCarron pass intended for Jordan Akins late in the fourth quarter.
 At New England (1/4), posted five tackles. Tied for the team lead with a

special teams tackle on coverage units.

- At Baltimore (1/11), recorded 11 tackles and an interception. Intercepted
 a Lamar Jackson pass intended for Mark Andrews and returned it 31
 yards setting up the Titans' opening touchdown in the first quarter. Stuffed
 Andrews for no gain on a short pass in the right flat early in the fourth
 quarter.
- At Kansas City (1/19), registered four tackles.

2018 (16/16): Started all 16 games for the second consecutive season and led the team with four interceptions. Ranked third on the team with 96 tackles and 10 passes defensed. Collected two sacks, four quarterback pressures and six special teams tackles. Also posted a 66-yard touchdown pass on a fake punt. Led the team in tackles once (vs. WAS). Tied for the team lead in passes defensed six times (at MIA, vs. PHI, at DAL, vs. NE, at NYG, vs. WAS). Tied for the team lead in quarterback pressures once (vs. NYJ). Tied for the team lead in sacks once (at NYG). Set a career-high with 16 tackles against Washington (12/22/18).

- Against Houston (9/16), tallied four tackles. Gave the Titans a 7-0 lead with a 66-yard touchdown pass to Dane Cruikshank on a fake punt early in the first quarter. It was the longest touchdown pass by a defensive player in the Super Bowl era. Byard became the first primarily defensive player in franchise history to record a touchdown pass. Posted a special teams stop on coverage units.
- Against Philadelphia (9/30), tied a then career-high with 10 tackles, and added a quarterback pressure and a pass defensed.
- Against Baltimore (10/14), amassed five tackles, an interception and two quarterback pressures. Registered two special teams stops on coverage units. Teamed with Jayon Brown to stop Hayden Hurst for no gain on a jet sweep in the first quarter. Collected his first interception of the season on a Joe Flacco pass that was deflected by Logan Ryan late in the second quarter.
- At Dallas (11/5), posted five tackles with an interception. Stuffed Ezekiel Elliott for a one-yard loss on a rush off right end early in the first quarter.
 Halted a potential Cowboys' scoring drive by intercepting a pass intended for Amari Cooper in the back of the end zone in the first quarter.
- Against New England (11/11), notched five tackles and two passes defensed. Halted a Patriots' drive by knocking down a third-and-four pass intended for Jacob Hollister in the third quarter.
- Against Jacksonville (12/6), amassed three tackles, including a sack and a quarterback pressure. Ended a Jaguars' drive by sacking Cody Kessler for an eight-yard loss on third-and-nine in the first quarter.
- At N.Y. Giants (12/16), posted three tackles, including a sack, an interception and another pass defensed in the Titans' first shutout win since 2000. Collected a special teams tackle on coverage units. Ended the first half by sacking Eli Manning for a 10-yard loss on third-and-10. Halted a potential Giants' scoring drive by intercepting an Eli Manning pass intended for Russell Shepard on third-and-20 in the third quarter. Sealed the shutout by breaking up a fourth-and-goal pass intended for Evan Engram late in the fourth quarter.
- Against Washington (12/22), led the team with a career-best 16 tackles, an interception and another pass defensed. Broke up a deep pass over the middle intended for Michael Floyd in the third quarter. Intercepted a Josh Johnson third-and-three pass intended for Josh Doctson late in the fourth

quarter.

2017 (16/16, 2/2): Selected first-team Associated Press All-Pro at safety and named to his first career Pro Bowl. Started all 16 games and tied for the NFL lead with eight interceptions. Ranked second on the team with 18 passes defensed and third on the squad with a career-high 87 tackles. Notched three quarterback pressures, four tackles for loss and two fumble recoveries. Started both postseason contests and led the team with 16 tackles. Named AFC Defensive Player of the Week after tallying eight tackles and two interceptions against Jacksonville (12/31/17). Named AFC Defensive Player of the Week after tying a single-game franchise record with three interceptions at Cleveland (10/22/17). His eight interceptions in 2017 were the most by any franchise player since Oilers cornerback Richard Johnson picked off eight passes in 1990. Collected his first career NFL interception at Houston (10/1/17). Tied a career-high with 10 tackles at Houston (10/1/17). Led or tied for the team lead in passes defensed six times (at JAX, at HOU, at CLE, vs. CIN, at PIT, vs. JAX).

- At Jacksonville (9/17), collected nine tackles and a pass defensed. Combined with Derrick Morgan to stonewall Leonard Fournette for no gain on a rush off left end in the second quarter. Halted a Jaguars' drive by batting down a pass intended for Marcedes Lews on third-and-14 in the third quarter.
- At Houston (10/1), tied a career-high with 10 tackles while posting a teambest two passes defensed, including his first career interception. Broke up a pass intended for DeAndre Hopkins in the second quarter. Halted a potential Texans' scoring drive by intercepting a Deshaun Watson pass intended for DeAndre Hopkins just before halftime.
- At Miami (10/8), totaled four tackles, including two stops for loss and a fumble recovery. Stuffed Jarvis Landry for no gain on a short pass in the first quarter. Recovered a Jay Ajayi fumble that was forced by Adoree' Jackson and returned it six yards in the second quarter. Stuffed Ajayi for a one-yard loss on a rush off right guard in the final stanza.
- At Cleveland (10/22), named AFC Defensive Player of the Week after posting two tackles, including a stop for loss and a career-high three interceptions. Tied a single-game franchise record with three interceptions and the feat had only happened nine previous times in team annals. Stonewalled Duke Johnson for a three-yard loss on a short pass in the second quarter. Halted a potential Browns' scoring drive by intercepting a DeShone Kizer pass intended for Rashard Higgins late in the second quarter. Intercepted Kizer for a second time by jumping in front of a pass intended for Bryce Treggs early in the third quarter. Collected his third interception of the afternoon by picking off a Cody Kessler pass intended for David Njoku on third-and-13 in the fourth quarter.
- Against Baltimore (11/5), collected six tackles, two interceptions and another pass defensed. With three interceptions at Cleveland and two interceptions against the Ravens, became the first player in franchise history to record five interceptions in a two-game span. Intercepted a Joe Flacco pass intended for Breshad Perriman after Logan Ryan deflected the ball in the first quarter. Hauled in his second interception of the afternoon by picking off a deep pass intended for Benjamin Watson early in the third quarter. Batted down a deep pass intended for Mike Wallace in the end zone late in the fourth quarter.
- At Indianapolis (11/26), registered four tackles and a fumble recovery. Set up the Titans' first touchdown by pouncing on a Marlon Mack fumble on the Colts' four-yard line in the third quarter.
- Against Jacksonville (12/31), named AFC Defensive Player of the Week after tallying eight tackles and two interceptions. Picked off a Blake Bortles pass intended for Allen Hurns on third-and-nine early in the fourth quarter. Sealed the victory by intercepting a Bortles pass intended for James O'Shaughnessy with 10 seconds left in the game.
- At Kansas City (1/6), started at safety and recorded six tackles in his first career postseason game. Stuffed Kareem Hunt for no gain on a short pass in the left flat in the second quarter.
- At New England (1/13), started at safety and finished second on the team with 10 tackles. Teamed with Avery Williamson to stop James White for no gain on a rush up the middle early in the second quarter.

2016 (16/7): Played in all 16 games with seven starts as a rookie and finished fifth on the team with 63 tackles. Ranked second on the squad with 10 special teams tackles. Collected a sack, five tackles for loss, three quarterback pressures and four passes defensed. Led or tied for the team lead in tackles twice in 2016 (at SD, vs. GB). Tied for the team lead in passes defensed twice in 2016 (vs. IND, at SD). Led or tied for the team lead in special teams tackles seven times in 2016 (vs. MIN, at DET, at MIA, vs. JAX, at SD, at CHI, vs. DEN). Appeared in his first career NFL game

against Minnesota (9/11/16). Made his first NFL start at safety against Green Bay (11/13/16).

- Against Minnesota (9/11), made his NFL debut as a reserve safety and collected four tackles, including a stop for loss. Notched a special teams tackle on coverage units. Burst through the line and stuffed Adrian Peterson for a five-yard loss on a rush off right tackle at the end of the third quarter.
- Against Jacksonville (10/27), played significant snaps as a reserve at safety and posted five tackles, including two stops for loss. Tied for the team lead with a special teams tackle. Pounced on Chris Ivory for no gain after the running back recovered his own fumble late in the first quarter.
 Stuffed Blake Bortles for a one-yard loss on a rush off left end in the final quarter.
- At San Diego (11/6), saw significant action as a reserve at safety and tied for the team lead with a career-best 10 tackles, including a stop for loss and a pass defensed. Tied for the team lead with a special teams tackle on coverage units. Ended a Chargers' drive by breaking up a third-and-two pass intended for Antonio Gates late in the second quarter. Stuffed Melvin Gordon for a two-yard loss on a rush off left guard late in the second quarter.
- Against Green Bay (11/13), made his first career NFL start at safety and notched a team-leading nine tackles, including a sack. Ended a Packers' drive by registering his first career sack when he dropped Aaron Rodgers for an eight-yard loss on third-and-eight in the opening stanza.
- At Chicago (11/27), started at safety and registered seven tackles. Led the team with two special teams tackles on coverage units. Defended a deep pass intended for Cameron Meredith in the fourth quarter.
- Against Denver (12/11), started at safety and collected five tackles, two quarterback pressures and a pass defensed. Tied for the team lead with a special teams stop.
- Against Houston (1/1), started at safety and registered five tackles, including a stop for loss and a pass defensed. Broke up a pass intended for Alfred Blue in the first quarter. Stuffed Jonathan Grimes for no gain on a rush off left tackle on the final play of the first quarter. Stuffed Alfred Blue for no gain on a third-and-goal rush off right tackle in the fourth quarter.

COLLEGE:

- During a four-year career at Middle Tennessee State, he appeared in 49 games and notched 46 starts at safety. He set school records with 19 career interceptions, 377 interception return yards and four interception returns for touchdowns. He finished sixth in MTSU history with 312 career tackles. In 49 career games, he had a hand in 25 turnovers (19 interceptions, five forced fumbles and one fumble recovery). Had 17 additional career passes defensed and five tackles for loss. He was twice named first-team All-Conference USA
- As a senior (2015), appeared in 12 games with nine starts as a permanent team captain. Ranked fourth on the team with 66 tackles and led the squad with four interceptions and six additional pass breakups. Ranked second among safeties with 718 snaps played. Named first-team All-Conference USA for the second consecutive season. Against North Texas on Nov. 21, 2015, he set the Middle Tennessee State record with his 18th career interception. He picked off another pass the following week to finish his career with 19 interceptions.
- As a junior (2014), played and started all 12 games and led the team with six interceptions. Ranked fourth on the team with 66 tackles, including three tackles for loss, and added four pass breakups, two forced fumbles and a blocked kick. Ranked seventh nationally and first in Conference USA in interceptions. Played a team-high 980 snaps. Named first-team All-Conference USA.
- As a sophomore (2013), played and started all 13 games. Registered a
 career-best 106 tackles to finish second on the team. Led the team with
 five interceptions. Also finished with an additional five pass breakups, a
 forced fumble and a fumble recovery. Equaled his own school mark with

two interceptions returned for touchdowns. Led the team with 996 snaps played. Voted honorable mention All-Conference USA.

- As a redshirt freshman (2012), started all 12 games and led the team with four interceptions. Tied for third on the team with 74 tackles and added two pass breakups, two forced fumbles and a hurry. Equaled the school record with two interception returns for touchdowns and set the single-season record for interception return yards with 167. Led the entire team with 925 total snaps played and had 80 or more snaps four times. Named FWAA Freshman All-American, second-team All-SBC. Against Troy (11/24), forced three turnovers in win with two interceptions and a forced fumble to go with a pass breakup and six tackles. Second pick went for 77 yards and game-winning score late in fourth quarter. Named the SBC Defensive Player of the Week and the College Performance Awards National Defensive Back of the Week.
- · As a freshman (2011), redshirted.
- Graduated in May 2015 with a degree in liberal studies.

PERSONAL:

- He splits time between Nashville and Lithonia, Ga., with his wife, Clarke, and their daughter, Eliana.
- Attended M.L. King (Lithonia, Ga.), where as a senior he totaled 94 tackles, two interceptions, two blocked punts, and two fumble recoveries on defense. On offense, he recorded 35 receptions for 723 yards and six touchdowns, as well as 245 rushing yards and two rushing touchdowns.
 Also returned 12 kickoffs for 350 yards and a touchdown.
- Voted Class AAAAA first-team all-state by the Atlanta Journal Constitution and the Associated Press. Earned all-region honors on offense and defense, while also garnering all-area and all-county accolades.
- · Also lettered in track as a high school athlete.
- Byard has three brothers and three sisters and is the second oldest of the group.
- List of favorites: (TV show) "Martin"; (movie) "Wolf of Wall Street" and "Paid in Full"; (musician or band) Future; (food) Philadelphia cheesesteaks and hot wings; (childhood sports teams) Philadelphia 76ers; (athlete as a child) Allen Iverson; and (guilty pleasure) late-night snacks.
- Follow Byard on Twitter at @KB31_Era.
- Follow Byard on Instagram at @kb31_savage.
- Born Kevin Leon Byard Jr. on Aug. 17, 1993 in Philadelphia, Pa.

| KEVIN BYARD'S | GAME-BY-GAME |
|--|--|
| 2016 Tennessee Titans | Nov 26 @ Hou L S |
| Date Opp W/L P/S Tot Solo Asst Sk - Yds QBP TFL Int- Yds -TD PD FF FR - Yds SpT | Dec 2 NYJ W S 5 2 3 0.0 0.0 1 0 0 0 0 0 0 0 1 |
| Sept 11 Min L p 4 3 1 0.0 0.0 0 1 0 0 0 0 0 0 1 | Dec 6 Jax W S 3 2 1 1.0 8.0 1 0 0 0 0 0 0 0 0 |
| Sept 18 @ Det W p 2 2 0 0.0 0.0 0 0 0 0 0 0 0 0 2 | Dec 16 @ NYG W S 3 2 1 1.0 10.0 0 0 1 0 0 2 0 0 0 1 |
| Sept 25 Oak L p 3 3 0 0.0 0.0 0 0 0 0 0 0 0 0 1 | Dec 22 Was W S 16 10 6 0.0 0.0 0 0 1 1 0 2 0 0 0 0 |
| Oct 2 @ Hou L p 1 1 0 0.0 0.0 0 0 0 0 0 0 0 0 0 | Dec 30 Ind L S 10 6 4 0.0 0.0 0 0 0 0 0 0 0 0 0 |
| Oct 9 @ Mia W p 2 2 0 0.0 0.0 0 0 0 0 0 0 0 0 1 | Totals 9-7 16/16 96 64 32 2.0 18.0 4 0 4 1 0 10 0 0 6 |
| Oct 16 Cle W p 2 2 0 0.0 0.0 0 0 0 0 0 0 0 0 0 | |
| Oct 23 Ind L p 0 0 0 0.0 0.0 0 0 0 0 1 0 0 0 | 2019 Tennessee Titans |
| Oct 27 Jax W p 5 3 2 0.0 0.0 0 2 0 0 0 0 0 0 1 | Date Opp W/L P/S Tot Solo Asst Sk - Yds QBP TFL Int - Yds -TD PD FF FR - Yds SpT |
| Nov 6 @ SD L p 10 5 5 0.0 0.0 0 1 0 0 0 1 0 0 0 1 | Sept 8 @ Cle W S 7 3 4 0.0 0.0 0 0 1 28 0 1 0 0 0 |
| Nov 13 GB W S 9 7 2 1.0 8.0 0 0 0 0 0 0 0 0 0 | Sept 15 Ind L S 4 4 0 0.0 0.0 0 0 0 0 0 0 0 0 1 |
| Nov 20 @ Ind L S 2 1 1 0.0 0.0 0 0 0 0 0 0 0 0 0 | Sept 19 @ Jax L S 5 4 1 0.0 0.0 0 1 0 0 0 0 0 0 0 |
| Nov 27 @ Chi W S 7 4 3 0.0 0.0 0 0 0 0 0 0 0 0 2 | Sept 29 @ Atl W S 8 5 3 0.0 0.0 0 0 0 0 2 0 0 0 0 |
| Dec 11 Den W S 5 3 2 0.0 0.0 2 0 0 0 1 0 0 0 1 | Oct 6 Buf L S 7 5 2 0.0 0.0 0 0 1 5 0 2 0 0 0 0 |
| Dec 18 @ KC W S 4 2 2 0.0 0.0 1 0 0 0 0 0 0 0 0 0 0 0 0 0 0 0 | Oct 13 @ Den L S 3 3 0 0.0 0.0 0 0 1 25 0 1 0 0 0 1 |
| Dec 24 @ Jax L S 2 2 0 0.0 0.0 0 0 0 0 0 0 0 0 0 0 Jan 1 Hou W S 5 2 3 0.0 0.0 0 1 0 0 0 1 0 0 0 0 | Oct 20 LAC W S 8 4 4 0.0 0.0 0 0 0 0 1 0 0 0 0 |
| Jan 1 Hou W S 5 2 3 0.0 0.0 0 1 0 0 0 1 0 0 0 0 0 0 0 0 0 0 | Oct 27 TB W S 3 3 0 0.0 0.0 0 1 0 0 0 0 0 0 0 0 0 0 0 0 0 |
| 10tais 3-1 1011 03 42 21 1.0 0.0 3 3 0 0 0 4 0 0 10 | Nov 3 @ Car L S 6 3 3 0.0 0.0 0 0 0 0 0 1 0 0 0 1 Nov 10 KC W S 6 5 1 0.0 0.0 0 0 0 0 0 0 0 0 0 |
| 2017 Tennessee Titans | |
| Date Opp W/L P/S Tot Solo Asst Sk - Yds QBP TFL Int - Yds -TD PD FF FR - Yds SpT | Nov 24 Jax W S 11 4 7 0.0 0.0 0 0 0 0 0 0 0 0 0 1 Dec1 @ Ind W S 4 1 3 0.0 0.0 1 0 1 21 0 1 0 0 0 0 |
| Sept 10 Oak L S 9 7 2 0.0 0.0 1 0 0 0 0 0 0 0 0 0 | Dec8 @ Oak W S 8 5 3 0.0 0.0 0 0 0 0 0 0 0 0 0 0 |
| Sept 17 @ Jax W S 9 8 1 0.0 0.0 0 0 0 0 1 0 0 0 0 | Dec 15 Hou L S 2 1 1 0.0 0.0 0 0 0 0 0 0 0 0 0 0 |
| Sept 24 Sea W S 1 0 1 0.0 0.0 1 0 0 0 1 0 0 0 0 | Dec 22 NO L S 3 3 0 0.0 0.0 0 0 0 0 0 0 0 0 1 |
| Oct 1 @ Hou L S 10 5 5 0.0 0.0 0 0 1 7 0 2 0 0 0 0 | Dec 29 @ Hou W S 6 4 2 0.0 0.0 0 0 1 0 0 1 0 0 0 |
| Oct 8 @ Mia L S 4 3 1 0.0 0.0 0 2 0 0 0 0 1 6 0 | Totals 9-7 16/16 91 57 34 0.0 0.0 1 2 5 79 0 10 0 0 5 |
| Oct 16 Ind W S 3 3 0 0.0 0.0 0 0 0 0 0 0 0 0 0 | Playoffs |
| Oct 22 @ Cle W S 2 2 0 0.0 0.0 0 1 3 60 0 3 0 0 0 | Jan 4 @ NE W S 5 4 1 0.0 0.0 0 0 0 0 0 0 0 0 1 |
| Nov 5 Bal W S 6 4 2 0.0 0.0 0 0 2 33 0 3 0 0 0 | Jan 11 @ Bal W S 11 8 3 0.0 0.0 0 0 1 31 0 1 0 0 0 |
| Nov 12 Cin W S 5 3 2 0.0 0.0 0 1 0 0 2 0 0 0 0 | Jan 19 @ KC L S 4 3 1 0.0 0.0 0 0 0 0 0 0 0 0 0 |
| Nov 16 @ Pit L S 1 1 0 0.0 0.0 0 0 0 0 3 0 0 0 0 | Totals 2-1 3/3 20 15 5 0.0 0.0 0 0 1 31 0 1 0 0 0 1 |
| Nov 26 @ Ind W S 4 3 1 0.0 0.0 0 0 0 0 0 0 1 0 0 | |
| Dec 3 Hou W S 8 6 2 0.0 0.0 0 0 0 0 1 0 0 0 | 2020 Tennessee Titans |
| Dec 10 @ Ari L S 6 4 2 0.0 0.0 0 0 0 0 0 0 0 0 0 | Date Opp W/L P/S Tot Solo Asst Sk - Yds QBP TFL Int - Yds -TD PD FF FR - Yds SpT |
| Dec 17 @ SF L S 5 4 1 0.0 0.0 0 0 0 0 0 0 0 0 0 | Sept 14 @ Den W S 9 8 1 0.0 0.0 0 0 0 0 1 1 0 0 0 |
| Dec 24 LAR L S 6 4 2 0.0 0.0 1 0 0 0 0 0 0 0 0 | Sept 20 Jax W S 3 2 1 0.0 0.0 0 0 0 0 0 0 0 0 0 |
| Dec 31 Jax W S 8 7 1 0.0 0.0 0 0 2 30 0 2 0 0 0 0 | Sept 27 @ Min W S 4 1 3 0.0 0.0 0 0 0 0 1 0 0 0 0 |
| Totals 9-7 16/16 87 64 23 0.0 0.0 3 4 8 130 0 18 0 2 6 0 | Oct 13 Buf W S 2 2 0 0.0 0.0 0 0 0 0 1 0 0 0 0 |
| Playoffs Jan 6 @ KC W S 6 5 1 0.0 0.0 0 0 0 0 0 0 0 0 0 | Oct 18 Hou W S 8 6 2 0.0 0.0 0 0 0 0 0 0 0 0 0 0 0 0 0 0 0 |
| | Oct 25 Pit L S 6 6 0 0.0 0.0 0 0 0 0 0 0 0 0 0 0 0 0 0 |
| Jan 13 @ NE L S 10 9 1 0.0 0.0 0 0 0 0 0 0 0 0 0 0 0 0 0 0 0 | |
| 1-1 44 10 1 1 2 0.0 0.0 0 0 0 0 0 0 0 0 0 0 | Nov 8 Chi W S 7 4 3 0.0 0.0 1 0 0 0 0 0 0 0 0 0 0 Nov 12 Ind L S 10 6 4 0.0 0.0 0 0 0 0 0 0 0 0 0 0 0 |
| 2018 Tennessee Titans | Nov 12 Ind |
| Date Opp W/L P/S Tot Solo Asst Sk - Yds QBP TFL Int- Yds -TD PD FF FR- Yds SpT | Nov 29 @ Ind W S 7 7 0 0.0 0.0 0 0 0 0 0 0 0 0 0 0 0 |
| Sept 9 @ Mia L S 5 4 1 0.0 0.0 0 0 0 0 0 1 0 0 0 0 | Dec 6 Cle L S 6 4 2 0.0 0.0 0 0 0 0 0 0 0 0 0 0 |
| Sept 16 Hou W S 4 3 1 0.0 0.0 0 0 0 0 0 0 0 0 0 1 | Dec 13 @ Jax W S 11 8 3 0.0 0.0 0 0 0 0 0 0 0 0 0 0 |
| Sept 23 @ Jax W S 2 1 1 0.0 0.0 0 0 0 0 0 0 0 0 0 | Dec 20 Det |
| Sept 30 Phi W S 10 7 3 0.0 0.0 1 0 0 0 1 0 0 0 0 | Dec 27 @ GB |
| Oct 7 @ Buf L S 7 6 1 0.0 0.0 0 0 0 0 0 0 0 0 0 | Jan 3 @ Hou |
| Oct 14 Bal L S 5 2 3 0.0 0.0 1 0 1 0 0 1 0 0 2 | Totals 9-4 13/13 87 63 24 0.0 0.0 2 0 0 0 5 1 0 0 0 |
| Oct 21 @ LAC L S 4 2 2 0.0 0.0 0 0 0 0 0 0 0 0 0 | |
| Nov 5 @ Dal W S 5 4 1 0.0 0.0 0 0 1 0 0 1 0 0 0 | |
| Nov 11 NE W S 5 4 1 0.0 0.0 0 0 0 0 2 0 0 0 0 | |
| Nov 18 @ Ind L S 8 7 1 0.0 0.0 0 0 0 0 0 0 0 0 0 | |
| | |

| REGU | LAR SEASON | l | | TAC | KLES | | | | | | INT | ERCE | PTIO | NS | | FUN | /IBLE | S | |
|-------|------------|----|----|-----|------|------|-----|------|-----|-----|-----|------|------|----|----|-----|-------|-----|-----|
| Year | Team | GP | GS | Tot | Solo | Asst | Sk | Yds | QBP | TFL | No | Yds | Lg | TD | PD | FF | FR | Yds | SpT |
| 2016 | Tennessee | 16 | 7 | 63 | 42 | 21 | 1.0 | 8.0 | 3 | 5 | 0 | 0 | 0 | 0 | 4 | 0 | 0 | 0 | 10 |
| 2017 | Tennessee | 16 | 16 | 87 | 64 | 23 | 0.0 | 0.0 | 3 | 4 | 8 | 130 | 33 | 0 | 18 | 0 | 2 | 6 | 0 |
| 2018 | Tennessee | 16 | 16 | 96 | 64 | 32 | 2.0 | 18.0 | 4 | 0 | 4 | 1 | 1 | 0 | 10 | 0 | 0 | 0 | 6 |
| 2019 | Tennessee | 16 | 16 | 91 | 57 | 34 | 0.0 | 0.0 | 1 | 2 | 5 | 79 | 28 | 0 | 10 | 0 | 0 | 0 | 5 |
| 2020 | Tennessee | 13 | 13 | 87 | 63 | 24 | 0.0 | 0.0 | 2 | 0 | 0 | 0 | 0 | 0 | 5 | 1 | 0 | 0 | 0 |
| NFL T | otals | 77 | 68 | 424 | 290 | 134 | 3.0 | 26.0 | 13 | 11 | 17 | 210 | 33 | 0 | 47 | 1 | 2 | 6 | 21 |
| | | | | | | | | | | | • | | | | | • | | | |

KEVIN BYARD'S NFL STATISTICS

| PLAY | OFFS | | | TAC | KLES | | | | | | INT | ERCE | PTIO | NS | | FUN | IBLE | S | |
|-------|-----------|----|----|-----|------|------|-----|-----|-----|-----|-----|------|------|----|----|-----|-------------|-----|-----|
| Year | Team | GP | GS | Tot | Solo | Asst | Sk | Yds | QBP | TFL | No | Yds | Lg | TD | PD | FF | FR | Yds | SpT |
| 2017 | Tennessee | 2 | 2 | 16 | 14 | 2 | 0.0 | 0.0 | 0 | 0 | 0 | 0 | 0 | 0 | 0 | 0 | 0 | 0 | 0 |
| 2019 | Tennessee | 3 | 3 | 20 | 15 | 5 | 0.0 | 0.0 | 0 | 0 | 1 | 31 | 31 | 0 | 1 | 0 | 0 | 0 | 1 |
| NFL T | otals | 5 | 5 | 36 | 29 | 7 | 0.0 | 0.0 | 0 | 0 | 1 | 31 | 31 | 0 | 1 | 0 | 0 | 0 | 1 |

Single-Game Highs

Tackles - 16 vs. Washington (12/22/18) Interceptions - 3 at Cleveland (10/22/17)

Sacks - 1 (Three times, last at N.Y. Giants 12/16/18) Tackles for Loss - 2 (Twice, last at Miami 10/8/17)

Quarterback Pressures - 2 vs. Denver (12/11/16)

Forced Fumble - 1 at Denver (9/14/20)

Fumble Recovery - 1 (Twice, last at Indianapolis 11/26/17)
Passes Defensed - 3 (Three times, last at Pittsburgh 11/16/17)

Special Teams Tackles - 2 (Three times, last vs. Baltimore 10/14/18)

Playoff Single-Game Highs

Tackles - 11 at Baltimore (1/11/20) Interceptions - 1 at Baltimore (1/11/20) Special Teams Tackles - 1 at New England (1/4/20)

Additional Statistics

Pass Attempts - 1 for 66 yards and a touchdown vs. Houston (9/16/18)

Receptions - 1 for 11 yards vs. L.A. Chargers (10/20/19)



53 COMPTON

LINEBACKER • 6'1" • 235 LBS • COLLEGE: NEBRASKA ACQUIRED: FREE AGENT - 2020 • NFL EXPERIENCE (NFL/TITANS): 7/2 HOMETOWN: BONNE TERRE, MD.

GAMES PLAYED/GAMES STARTED: 87/40 (PLAYOFFS: 1/1)

: 7/2

PRO: The Titans brought back free agent Will Compton during 2020 training camp to add depth and competition to the linebacker unit. The 6-foot-1-inch, 235-pounder is a hard-nosed defender that has a reputation as an aggressive, sure-tackling inside linebacker. He spent part of 2019 campaign with the Oakland Raiders after playing in 12 games with the Titans in 2018. Prior to his initial arrival in Tennessee, the University of Nebraska product spent his first five seasons as a member of the Washington Football Team after entering the NFL as a rookie free agent in 2013. Compton provides veteran leadership having served as a team captain for Washington in 2016.

CAREER HIGHLIGHTS:

- In 2018, Compton led the Titans with 11 special teams tackles.
- In 2016, Compton registered 104 tackles, five passes defensed, two fumble recoveries, one forced fumble and an interception.
- In 2015, Compton posted a career-best 122 tackles, a sack, an interception, six passes defensed and a fumble recovery.
- In 2014, Compton ranked second on Washington with 18 special teams stops.

TITANS TIDBITS:

- Prior to his first training camp as a rookie free agent, Compton typed out five personal goals in his iPad that he wanted to accomplish over the next five years. Although he truly never imagined being able to achieve each of the goals, he checked off all the boxes. They included playing a vital role on Washington, earning a starting spot, being named a captain, reaching a specific financial goal by age 27 and doing at least three speaking engagements a year despite no prior experience.
- Compton is the co-founder of the popular podcast Bussin' With The Boys with teammate Taylor Lewan. The two friends host guests on an old Monte Carlo Budweiser bus and discuss any and everything.

CAREER TRANSACTIONS:

- The Bonne Terre, Mo., native was originally signed by the Washington Football Team as a rookie free agent on May 2, 2013.
- Waived by Washington on Aug. 31, 2013 and signed to the team's practice squad a day later.
- Signed by Washington to their active roster from the practice squad on Dec. 24, 2013.
- Signed by the Titans as an unrestricted free agent on April 6, 2018.
- Signed by the New Orleans Saints as a free agent on Aug. 21, 2019.
- · Waived injured by the Saints on Aug. 30, 2019.
- Signed by the Oakland Raiders as a free agent on Oct. 30, 2019.
- Signed by the Titans as a free agent on Aug. 27, 2020.
- Released by the Titans on Oct. 26, 2020 and signed to the team's practice squad a day later.
- Activated from the practice squad to the active roster standard elevation on Nov. 21, 2020.
- Activated from the practice squad to the active roster standard elevation on Nov. 28, 2020.
- Signed by the Titans to their active roster from the practice squad on Dec. 1, 2020.

SEASON RECAPS:

2020 (9/1 - Tennessee): Has led the team in special teams tackles twice in 2020 (vs. PIT, vs. CLE).

- At Denver (9/14), saw significant action at linebacker after Rashaan Evans was ejected in the first quarter and collected three tackles.
- Against Jacksonville (9/20), played as a reserve on special teams.

- At Minnesota (9/27), saw action as a reserve on special teams.
- Against Buffalo (10/13), played as a reserve at linebacker and tallied a tackle.
- Against Houston (10/18), was inactive.
- Against Pittsburgh (10/25), led the team with two special teams tackles.
 Also saw action as a reserve at linebacker.
- At Baltimore (11/22), entered the game as a reserve at linebacker late in the second quarter and totaled six tackles.
- At Indianapolis (11/29), made his first start of the season at linebacker and recorded three tackles.
- Against Cleveland (12/6), played as a reserve at linebacker and tallied a tackle. Tied for the team lead with a special teams stop on coverage units.
- At Jacksonville (12/13), saw action as a reserve on special teams.

2019 (9/4 - Oakland): Joined the Raiders as a free agent on Oct. 30, 2019. Appeared in nine games with four starts and totaled 39 tackles and two special teams stops.

- Against Detroit (11/3), made his Raiders debut and recorded three tackles. Also recorded a stop on special teams.
- At N.Y. Jets (11/24), registered four tackles.
- Against Tennessee (12/8), made his first start for the Raiders at linebacker and registered three tackles.
- Against Jacksonville (12/15), started consecutive contests at middle linebacker and led the team with nine tackles.
- At L.A. Chargers (12/22), led the team in tackles for the second consecutive game, finishing with a season-high 12 tackles.

2018 (12/2 - Tennessee): Played in 12 games with two starts at linebacker in his first season with the Titans. Led the team with 11 special teams tackles. Posted 11 tackles and a pass defensed on defense. Was inactive for four contests. Led or tied for the team lead in special teams tackles five times in 2018 (at JAX, vs. PHI, at BUF, at NYG, vs. IND). Tied for the team lead in passes defensed once in 2018 (vs. PHI).

- At Miami (9/9), started at inside linebacker in his first game with the Titans and collected four tackles. Teamed with Kamalei Correa to stuff Kenyan Drake for a three-yard loss on a rush off right end late in the final stanza.
- Against Philadelphia (9/30), saw action as a reserve at linebacker and notched two tackles and a pass defensed. Led the team with two special teams tackles. Broke up a third-and-12 pass intended for Zach Ertz in overtime.
- At Buffalo (10/7), played as a reserve at linebacker and on special teams. Recorded two tackles on defense and notched a special teams stop on coverage units.
- At Houston (11/26), saw action as a reserve on special teams and collected a tackle and a forced fumble on coverage units. Forced a DeAndre Carter fumble that was recovered by the Texans on a kickoff return.
- At N.Y. Giants (12/16), played as a reserve on special teams and led the team with four tackles on coverage units.
- Against Indianapolis (12/30), played as a reserve on special teams and tied for the team lead with a tackle on coverage units.

2017 (9/3 - Washington): Started three of the nine games in which he played and recorded 17 tackles and an interception. Collected four special teams tackles on coverage units. Was placed on injured reserve on Nov. 14, 2017.

- Against Dallas (10/29), recorded seven tackles.
- At Seattle (11/5), registered eight tackles, a career-high three passes defensed and his first interception of the season in a win.

2016 (15/15 - Washington): Voted a defensive captain prior to the season. Started all 15 games in which he appeared and compiled 104 tackles, five passes defensed, two fumble recoveries, one forced fumble and an interception. Posted two special teams tackle on coverage units. Was inactive for one game.

- At Pittsburgh (9/12), recorded 13 tackles in a start.
- Against Dallas (9/18), tied for team lead with 10 tackles in addition to registering a pass defensed.
- Against Cleveland (10/2), led the team with 11 tackles, a forced fumble and a fumble recovery in a win.
- Against Baltimore (10/9), tied for team lead with nine tackles and made the hit on the game-clinching fourth down incompletion in a win.
- Against Cincinnati (10/30), led the team with 10 tackles and recorded his second career interception in the London matchup.
- Against Green Bay (11/20), notched nine tackles and a fumble recovery in a win.

2015 (16/10, 1/1 - Washington): Played in all 16 regular season games with 10 starts and notched 122 tackles, a sack, an interception, six passes defensed and a fumble recovery. Collected five special teams tackles. Started his first postseason contest and amassed 12 tackles with a special teams tackle on coverage units.

- At N.Y. Giants (9/24), posted 14 tackles.
- At Atlanta (10/11), notched two tackles and recorded his first career fumble recovery.
- At New England (11/8), led the team with 10 tackles.
- At Philadelphia (12/26), registered nine tackles and his first career sack in a division-clinching win.
- At Dallas (1/3), registered five solo tackles and his first career interception in regular season finale.
- Against Green Bay (1/10), led the squad with 12 tackles in his postseason debut in the NFC Wild Card matchup.

2014 (16/5 - Washington): Appeared in all 16 games with five starts and compiled 61 tackles, three quarterback pressures, two tackles for loss and a pass defensed. Finished second on the team with 18 special teams tackles.

- At Arizona (10/12), made his first career start at linebacker and recorded three tackles.
- Against Tennessee (10/19), started at linebacker and registered eight tackles
- Against St. Louis (12/7), earned his third start of the season and posted a then-career-high 14 tackles.
- At N.Y. Giants (12/14), finished second on the team with 11 tackles.
- Against Philadelphia (12/20), recorded a career-high 15 tackles.

2013 (1/0 - Washington): Spent the first 16 weeks of the season on the team's practice squad. Signed to the team's active roster in Week 17.

 At N.Y. Giants (12/29), made his NFL debut on special teams and posted a tackle on coverage units.

COLLEGE:

- Appeared in 50 games with 37 starts as a linebacker at Nebraska and finished his career with 247 tackles, ranking 12th all-time for the Cornhuskers.
- Was a two-time All-Big Ten selection who posted four fumble recoveries,

- one interception returned for a touchdown, five sacks and 14.5 tackles for a loss during his career.
- As a senior (2012), named to the All-Big Ten team after recording a teamhigh three fumble recoveries and 110 tackles. Returned an interception 24 yards for a touchdown and had three sacks.
- As a junior (2011), played in all 13 games with 11 starts and recorded 82 tackles and seven tackles for a loss, earning an All-Big Ten selection. Had three games with at least 10 tackles, and recorded six or more stops in five Big Ten Conference contests.
- As a sophomore (2010), saw action in the final nine games with four starts and collected 15 tackles and one sack.
- As a redshirt freshman (2009), won the starting linebacker job and earned freshman All-Big 12 honors. Played in all 14 games with eight starts and helped Nebraska lead the nation in scoring defense with 40 tackles and half a sack.
- · Redshirted in 2008.
- Graduated with a degree in business administration from Nebraska in December of 2011.

PERSONAL:

- · Attended North County (Bonne Terre, Mo.) High School.
- As a senior, registered 107 tackles, four sacks, two interceptions, one forced fumble and one fumble recovery. On offense, had 500 rushing yards, 1,000 all-purpose yard and 14 touchdowns.
- Received first-team all-state honors from Missouri Sportswriters and Broadcasters Association.
- As a junior, recorded 71 tackles and an interception, earning all-district and all-conference honors. Finished with 455 rushing yards and 855 receiving yards, earning first-team all-state honors as a receiver.
- Will's younger brother, Cody, was a member of the Nebraska wrestling team.
- Follow Compton on Twitter and Instagram at @_willcompton.
- Born William Compton on Sept. 19, 1989 in Bonne Terre, Mo.

| WILL COMPTON'S | S GAME-BY-GAME |
|--|---|
| 2014 Washington Redskins | 2017 Washington Redskins |
| Date Opp W/L P/S Tot Solo Asst Sk - Yds QBP TFL Int - Yds -TD PD FF FR - Yds SpT | Date Opp W/L P/S Tot Solo Asst Sk - Yds QBP TFL Int - Yds -TD PD FF FR - Yds SpT |
| Sept 7 @ Hou L p 0 0 0.0 0.0 NA NA 0 0 0 0 0 NA Sept 14 Jax W p 0 0 0 0 0 NA NA 0 0 0 0 0 NA | Sept 10 Phi L p 0 0 0 0.0 0.0 NA NA 0 0 0 0 0 0 NA |
| Sept 14 Jax W p 0 0 0 0.0 0.0 NA NA 0 0 0 0 0 0 0 NA Sept 21 @ Phi L p 1 1 0 0.0 0.0 NA NA 0 0 0 0 0 0 0 NA | Sept.27 @ LAR W p |
| Sept 25 NYG L p 4 1 3 0.0 0.0 NA NA 0 0 0 0 0 0 NA | Oct 2 @ KC L p 0 0 0 0.0 0.0 NA NA 0 0 0 0 0 0 NA |
| Oct 6 Sea L p 2 2 0 0.0 0.0 NA NA 0 0 0 0 0 0 NA | Oct 15 SF W p 0 0 0 0.0 0.0 NA NA 0 0 0 0 0 0 NA |
| Oct 12 @ Ari L S 3 2 1 0.0 0.0 NA NA 0 0 0 0 0 0 NA | Oct 23 @ Phi L p 0 0 0.0 0.0 NA NA 0 0 0 0 0 0 NA |
| Oct 19 Ten W S 8 5 3 0.0 0.0 NA NA 0 0 0 0 0 0 0 NA Oct 27 @ Dal W p 1 0 1 0.0 0.0 NA NA 0 0 0 0 0 0 0 NA | Oct 29 Dal L p 7 3 4 0.0 0.0 NA NA 0 0 0 0 0 0 NA |
| Oct 27 @ Dal W p 1 0 1 0.0 0.0 NA NA 0 0 0 0 0 0 0 NA Nov 2 @ Min L p 0 0 0 0.0 0.0 NA NA 0 0 0 0 0 0 0 NA | Nov 5 |
| Nov 16 TB L p 0 0 0 0.0 0.0 NA NA 0 0 0 0 0 0 NA | Nov 19 @ NO Placed on injured reserve on Nov. 14, 2017 |
| Nov 23 @ SF L p 0 0 0 0.0 0.0 NA NA 0 0 0 0 0 0 NA | Totals 4-5 9/3 17 12 5 0.0 0.0 NA NA 1 2 0 3 0 0 0 4 |
| Nov 30 @ Ind L p 0 0 0 0.0 0.0 NA NA 0 0 0 0 0 0 NA | |
| Dec 7 StL L S 14 7 7 0.0 0.0 NA NA 0 0 0 1 0 0 0 NA Dec 14 @ NYG L S 11 5 6 0.0 0.0 NA NA 0 0 0 0 0 0 0 NA | 2018 Tennessee Titans |
| Dec 14 @ NYG L S 11 5 6 0.0 0.0 NA NA 0 0 0 0 0 0 0 NA Dec 20 Phi W S 15 11 4 0.0 0.0 NA NA 0 0 0 0 0 0 0 NA | Date Opp W/L P/S Tot Solo Asst Sk - Yds QBP TFL Int- Yds-TD PD FF FR- Yds SpT Sept 9 @ Mia L S 4 1 3 0.0 0.0 0 </td |
| Dec 28 Dal L p 0 0 0 0.0 0.0 NA NA 0 0 0 0 0 0 NA | Sept 16 Hou W S 2 2 0 0.0 0.0 0 0 0 0 0 0 0 0 0 |
| Totals 4-12 16/5 59 34 25 0.0 0.0 NA NA 0 0 0 1 0 0 18 | Sept 23 @ Jax W p 0 0 0 0.0 0.0 0 0 0 0 0 0 0 1 |
| MAT World or Building | Sept 30 Phi W p 2 2 0 0.0 0.0 0 0 0 0 1 0 0 0 2 |
| 2015 Washington Redskins Date Opp W/L P/S Tot Solo Asst Sk - Yds QBP TFL Int-Yds-TD PD FF FR-Yds SpT | Oct 7 @ Buf L p 2 1 1 0.0 0.0 0 0 0 0 0 0 0 0 1 |
| Sept 13 Mia L p 0 0 0 0.0 0.0 NA NA 0 0 0 0 0 0 0 NA | Oct 14 Bal L IA Oct 21 @ LAC L IA |
| Sept 20 StL W p 3 2 1 0.0 0.0 NA NA 0 0 0 0 0 0 NA | Nov 5 @ Dal W IA |
| Sept 24 @ NYG L S 14 6 8 0.0 0.0 NA NA 0 0 0 0 0 0 NA | Nov 11 NE W p 0 0 0 0.0 0.0 0 0 0 0 0 0 0 1 |
| Oct 4 Phi W S 8 5 3 0.0 0.0 NA NA 0 0 0 0 0 0 NA | Nov 18 @ Ind L IA |
| Oct 11 @ Atl L p 2 1 1 0.0 0.0 NA NA 0 0 0 0 0 1 0 NA Oct 18 @ NYJ L p 2 1 1 0.0 0.0 NA NA 0 0 0 0 0 0 0 NA | Nov 26 @ Hou L p 0 0 0 0.0 0.0 0 0 0 0 0 0 0 0 1 Dec 2 NYJ W p 0 0 0 0.0 0.0 0 0 0 0 0 0 0 0 0 0 |
| Oct 25 TB W p 8 3 5 0.0 0.0 NA NA 0 0 0 0 0 0 NA | Dec 6 Jax W p 1 1 0 0.0 0.0 0 0 0 0 0 0 0 0 0 0 |
| Nov 8 @ NE L p 10 3 7 0.0 0.0 NA NA 0 0 0 0 0 0 NA | Dec 16 @ NYG W p 0 0 0 0.0 0.0 0 0 0 0 0 0 0 0 4 |
| Nov 15 NO W S 9 3 6 0.0 0.0 NA NA 0 0 0 1 0 0 NA | Dec 22 Was W p 0 0 0 0.0 0.0 0 0 0 0 0 0 0 0 0 |
| Nov 22 @ Car L S 13 6 7 0.0 0.0 NA NA 0 0 0 1 0 0 0 NA NA NA 0 0 0 1 0 0 0 NA NA NA 0 0 0 1 0 0 0 NA NA NA 0 0 0 1 0 0 0 NA NA 0 0 0 0 1 0 0 0 NA NA 0 0 0 0 1 0 0 0 NA NA 0 0 0 0 1 0 0 0 NA NA 0 0 0 0 1 0 0 0 NA NA 0 0 0 0 1 0 0 0 NA NA 0 0 0 0 1 0 0 0 NA NA 0 0 0 0 1 0 0 0 NA NA 0 0 0 0 1 0 0 0 NA NA 0 0 0 0 1 0 0 0 NA NA 0 0 0 0 1 0 0 0 NA NA 0 0 0 0 1 0 0 0 NA NA 0 0 0 0 1 0 0 0 NA NA 0 0 0 0 1 0 0 0 NA NA 0 0 0 0 1 0 0 0 NA NA 0 0 0 0 1 0 0 0 NA NA 0 0 0 0 1 0 0 0 NA NA 0 0 0 0 1 0 0 0 NA NA 0 0 0 0 0 1 0 0 0 NA NA 0 0 0 0 1 0 0 0 NA NA 0 0 0 0 1 0 0 0 NA NA 0 0 0 0 1 0 0 0 NA NA 0 0 0 0 1 0 0 0 NA NA 0 0 0 0 1 0 0 0 NA NA 0 0 0 0 1 0 0 0 NA NA 0 0 0 0 1 0 0 0 NA NA 0 0 0 0 1 0 0 0 NA NA 0 0 0 0 1 0 0 0 NA NA 0 0 0 0 1 0 0 0 NA NA 0 0 0 0 1 0 0 0 NA NA 0 0 0 0 1 0 0 0 NA NA 0 0 0 0 1 0 0 0 NA NA 0 0 0 0 1 0 0 0 NA NA 0 0 0 0 1 0 0 0 NA NA 0 0 0 0 0 1 0 0 0 NA NA 0 0 0 0 0 1 0 0 0 NA NA 0 0 0 0 0 1 0 0 0 NA NA 0 0 0 0 0 1 0 0 0 NA NA 0 0 0 0 0 1 0 0 0 NA NA 0 0 0 0 0 1 0 0 0 NA NA 0 0 0 0 0 1 0 0 0 NA NA 0 0 0 0 0 1 0 0 0 NA NA 0 0 0 0 0 1 0 0 0 NA NA 0 0 0 0 0 1 0 0 0 NA NA 0 0 0 0 0 1 0 0 0 NA NA 0 0 0 0 0 1 0 0 0 NA NA 0 0 0 0 0 1 0 0 0 NA NA 0 0 0 0 0 1 0 0 0 NA NA 0 0 0 0 0 1 0 0 0 NA NA 0 0 0 0 0 1 0 0 0 NA NA 0 0 0 0 0 1 0 0 0 NA NA 0 0 0 0 0 0 0 0 NA NA 0 0 0 0 | Dec 30 Ind L p 0 0 0 0.0 0.0 0 0 0 0 0 0 0 1 |
| Nov 29 NYG W S 11 6 5 0.0 0.0 NA NA 0 0 0 1 0 0 0 NA Dec 7 Dal L S 8 4 4 0.0 0.0 NA NA 0 0 0 0 0 0 0 NA | Totals 9-7 12/2 11 7 4 0.0 0.0 0 0 0 0 1 0 0 0 11 |
| Dec 13 @ Chi W S 9 4 5 0.0 0.0 NA NA 0 0 0 1 0 0 0 NA | 2019 Oakland Raiders |
| Dec 20 Buf W S 7 5 2 0.0 0.0 NA NA 0 0 0 1 0 0 NA | Date Opp W/L P/S Tot Solo Asst Sk - Yds QBP TFL Int- Yds -TD PD FF FR- Yds SpT |
| Dec 26 @ Phi W S 9 5 4 1.0 7.0 NA NA 0 0 0 0 0 0 NA | Nov 3 Det W p 3 3 0 0.0 0.0 0 0 0 0 0 0 0 0 1 |
| Jan 3 @ Dal W S 5 5 0 0.0 0.0 NA NA 1 24 0 1 0 0 0 NA Totals 9-7 16/10 122 63 59 1.0 7.0 NA NA 1 24 0 6 0 1 0 5 | Nov 7 LAC W p 1 0 1 0.0 0.0 0 0 0 0 0 0 0 0 0 0 0 Nov 17 Cin W p 0 0 0 0.0 0.0 0 0 0 0 0 0 0 0 1 |
| Playoffs | Nov 17 Cin W p 0 0 0 0.0 0.0 0 0 0 0 0 0 0 0 0 1 Nov 24 @ NYJ L p 4 2 2 0.0 0.0 0 0 0 0 0 0 0 0 0 0 |
| Jan 10 GB L S 12 5 7 0.0 0.0 NA NA 0 0 0 0 0 0 1 | Dec1 @ KC L p 2 1 1 0.0 0.0 0 0 0 0 0 0 0 0 0 |
| Totals 0-1 1/1 12 5 7 0.0 0.0 NA NA 0 0 0 0 0 0 1 | Dec 8 Ten L S 3 2 1 0.0 0.0 0 0 0 0 0 0 0 0 0 |
| 2040 Maskington Badakina | Dec 15 Jax L S 9 5 4 0.0 0.0 0 0 0 0 0 0 0 0 0 |
| 2016 Washington Redskins Date Opp W/L P/S Tot Solo Asst Sk - Yds QBP TFL Int-Yds-TD PD FF FR-Yds SpT | Dec 22 @ LAC W S 12 10 2 0.0 0.0 0 0 0 0 0 0 0 0 0 0 0 0 0 0 |
| Sept 12 Pit L S 13 5 8 0.0 0.0 NA NA 0 0 0 0 0 0 0 NA | Totals 4-5 9/4 39 25 14 0.0 0.0 0 0 0 0 0 0 0 0 0 2 |
| Sept 18 Dal L S 10 4 6 0.0 0.0 NA NA 0 0 0 1 0 0 NA | |
| Sept 25 @ NYG W S 2 1 1 0.0 0.0 NA NA 0 0 0 1 0 0 0 NA | 2020 Tennessee Titans |
| Oct 2 Cle W S 11 5 6 0.0 0.0 NA NA 0 0 0 0 1 1 0 NA Oct 9 @ Bal W S 9 8 1 0.0 0.0 NA NA 0 0 0 0 0 0 0 NA | Date Opp W/L P/S Tot Solo Asst Sk - Yds QBP TFL Int - Yds -TD PD FF FR - Yds SpT |
| Oct 9 @ Bal W S 9 8 1 0.0 0.0 NA NA 0 0 0 0 0 0 0 NA Oct 16 Phi W S 6 3 3 0.0 0.0 NA NA 0 0 0 1 0 0 0 NA | Sept 14 @ Den W p 3 1 2 0.0 0.0 0 0 0 0 0 0 0 0 0 0 0 Sept 20 Jax W p 0 0 0 0.0 0.0 0 0 0 0 0 0 0 0 0 0 0 |
| Oct 23 @ Det L S 7 5 2 0.0 0.0 NA NA 0 0 0 1 0 0 0 NA | Sept 27 @ Min W p 0 0 0 0.0 0.0 0 0 0 0 0 0 0 0 0 0 |
| Oct 30 @ Cin T S 10 8 2 0.0 0.0 NA NA 1 5 0 1 0 0 NA | Oct 13 Buf W p 1 1 0 0.0 0.0 0 0 0 0 0 0 0 0 0 |
| Nov 13 Min W S 8 1 7 0.0 0.0 NA NA 0 0 0 0 0 0 NA | Oct 18 Hou W IA |
| Nov 20 GB W S 9 6 3 0.0 0.0 NA NA 0 0 0 0 0 1 0 NA Nov 24 @ Dal L S 4 2 2 0.0 0.0 NA NA 0 0 0 0 0 0 0 NA | Oct 25 Pit L p 0 0 0 0.0 0.0 0 0 0 0 0 0 0 0 2 |
| Dec 4 @ Ari L S 6 6 0 0.0 0.0 NA NA 0 0 0 0 0 0 NA | Nov 1 @ Cin L PS Nov 8 Chi W PS |
| Dec 11 @ Phi W S 4 3 1 0.0 0.0 NA NA 0 0 0 0 0 0 NA | Nov 12 Ind L PS |
| Dec 19 Car L IA | Nov 22 @ Bal W p 6 3 3 0.0 0.0 0 0 0 0 0 0 0 0 0 |
| Dec 24 @ Chi W S 2 2 0 0.0 0.0 NA NA 0 0 0 0 0 0 NA | Nov 29 @ Ind W S 3 2 1 0.0 0.0 0 0 0 0 0 0 0 0 0 0 0 0 0 0 0 |
| Jan 1 NYG L S 3 1 2 0.0 0.0 NA NA 0 0 0 0 0 0 0 0 NA Totals 8-7-1 15/15 104 60 44 0.0 0.0 NA NA 1 5 0 5 1 2 0 2 | Dec6 Cle L p 1 1 0 0.0 0.0 0 0 0 0 0 0 0 0 0 1 Dec13 @ Jax W p 0 0 0 0.0 0.0 0 0 0 0 0 0 0 0 0 |
| יו און הוו און שני שני די של דיין שו און די טיי דיין שו און דיין שניין און און דיין שניין און און דיין או | Dec 20 Det |
| | Dec 27 @ GB |
| | Jan 3 @ Hou |
| | Totals 9-4 9/1 14 8 6 0.0 0.0 0 0 0 0 0 0 0 3 |
| | 10tais 3-4 3/1 14 0 0 0.0 0.0 0 0 0 0 0 0 0 3 |

| | | | | | WIL | L CO | MP' | TON | 'S N | FL S | TAT | ISTI | CS | | | | | | |
|--------|------------|----|----|-----|------|------|-----|-----|------|------|-----|------|-------|----|----|-----|-------|-----|-----|
| REGU | LAR SEASON | | | TAC | KLES | | | | | | INT | ERCE | PTIO | NS | | FUN | /IBLE | s | |
| Year | Team | GP | GS | Tot | Solo | Asst | Sk | Yds | QBP | TFL | No | Yds | Lg | TD | PD | FF | FR | Yds | SpT |
| 2013 | Washington | 1 | 0 | 0 | 0 | 0 | 0.0 | 0.0 | NA | NA | 0 | 0 | - | 0 | 0 | 0 | 0 | 0 | 1 |
| 2014 | Washington | 16 | 5 | 59 | 34 | 25 | 0.0 | 0.0 | NA | NA | 0 | 0 | - | 0 | 1 | 0 | 0 | 0 | 18 |
| 2015 | Washington | 16 | 10 | 122 | 63 | 59 | 1.0 | 7.0 | NA | NA | 1 | 24 | 24 | 0 | 6 | 0 | 1 | 0 | 5 |
| 2016 | Washington | 15 | 15 | 104 | 60 | 44 | 0.0 | 0.0 | NA | NA | 1 | 5 | 5 | 0 | 5 | 1 | 2 | 0 | 2 |
| 2017 | Washington | 9 | 3 | 17 | 12 | 5 | 0.0 | 0.0 | NA | NA | 1 | 2 | 2 | 0 | 3 | 0 | 0 | 0 | 4 |
| 2018 | Tennessee | 12 | 2 | 11 | 7 | 4 | 0.0 | 0.0 | 0 | 0 | 0 | 0 | 0 | 0 | 1 | 0 | 0 | 0 | 11 |
| 2019 | Oakland | 9 | 4 | 39 | 25 | 14 | 0.0 | 0.0 | NA | NA | 0 | 0 | 0 | 0 | 0 | 0 | 0 | 0 | 2 |
| 2020 | Tennessee | 9 | 1 | 14 | 8 | 6 | 0.0 | 0.0 | 0 | 0 | 0 | 0 | 0 | 0 | 0 | 0 | 0 | 0 | 3_ |
| NFL T | otals | 87 | 40 | 366 | 209 | 157 | 1.0 | 7.0 | 0 | 0 | 3 | 31 | 24 | 0 | 16 | 1 | 3 | 0 | 46 |
| PLAYO | OFFS | | | TAC | KLES | | | | | | INT | ERCE | PTIOI | NS | | FUN | /IBLE | S | |
| Year | Team | GP | GS | Tot | Solo | Asst | Sk | Yds | QBP | TFL | No | Yds | Lg | TD | PD | FF | FR | Yds | SpT |
| 2015 | Washington | 1 | 1 | 12 | 5 | 7 | 0.0 | 0.0 | 0 | 0 | 0 | 0 | - | 0 | 0 | 0 | 0 | 0 | 1 |
| NFL To | otals | 1 | 1 | 12 | 5 | 7 | 0.0 | 0.0 | 0 | 0 | 0 | 0 | - | 0 | 0 | 0 | 0 | 0 | 1 |

Single-Game Highs

Tackles - 15 vs. Philadelphia (12/20/14)

Sacks - 1 at Philadelphia (12/26/15)

Interceptions - 1 (Three times, last at Seattle 11/5/17)

Forced Fumbles - 1 vs. Cleveland (10/2/16)


Fumble Recovery - 1 (Three times, last vs. Green Bay 11/20/16) Special Teams Forced Fumble - 1 at Houston (11/26/18) Passes Defensed - 3 at Seattle (11/5/17)

Playoff Single-Game Highs

Tackles - 12 vs. Green Bay (1/10/16)

Special Teams Tackles - 1 vs. Green Bay (1/10/16)

Additional Career Statistics





PRO: The Titans signed unrestricted free agent Jack Crawford in the 2020 offseason to strengthen the team's depth and experience on the defensive front. The 6-foot-5-inch, 274-pounder saw action in 93 games with 26 starts while totaling 132 tackles, 16 sacks and 30 quarterback hits during his first eight seasons with the Oakland Raiders (2012-13), Dallas Cowboys (2014-16) and the Atlanta Falcons (2017-19). A physically imposing player, Crawford was born in London, England and did not play football until his junior year of high school when he moved to the United States. His versatility will allow him to be a key component on the defensive line with the Titans, as he has experience playing both inside and at the end positions.

CAREER HIGHLIGHTS:

- In 2018, Crawford played in all 16 games with a career-best 11 starts for the Falcons and recorded career-bests with 35 tackles and six sacks.
- In 2016, Crawford saw action in all 16 games for the Cowboys and posted 27 tackles, 3.5 sacks, and 12 quarterback pressures.
- In 2015, Crawford played in all 16 games for the first time in his career and registered 18 tackles, four sacks which ranked fourth on the team, 10 quarterback pressures and three tackles for loss.

TITANS TIDBITS:

 Crawford was born in London, England and moved to the United States in 2005. That year as a junior in high school marked his first year playing football. He initially moved to the United States to pursue a career playing basketball.

CAREER TRANSACTIONS:

- The London, United Kingdom, native was selected by the Oakland Raiders in the fifth round (158th overall) of the 2012 NFL Draft.
- Released by the Raiders on Aug. 30, 2014.
- Signed by the Dallas Cowboys as a free agent on Sept. 2, 2014.
- Signed by the Atlanta Falcons as an unrestricted free agent on March 9, 2017.
- Signed by the Titans as an unrestricted free agent on April 8, 2020.

SEASON RECAPS:

2020 (13/8 - Tennessee): Registered a career-high seven tackles against Cleveland (12/6/20). Has tied for the team lead in sacks once in 2020 (vs. JAX). Has tied for the team lead in quarterback pressures once in 2020 (vs. IND).

- At Denver (9/14), made his Titans debut as a reserve on the defensive front.
- Against Jacksonville (9/20), started at defensive end and posted a sack and a quarterback pressure. Chased down and dropped Gardner Minshew II for a 20-yard sack in the second quarter.
- At Minnesota (9/27), started at defensive end and registered a tackle.
- Against Buffalo (10/13), started on the defensive front and tallied a tackle and a quarterback pressure.
- Against Houston (10/18), saw action as a reserve on the defensive front and produced a tackle and a quarterback pressure.
- Against Pittsburgh (10/25), played as a reserve at defensive end and registered two tackles.
- At Cincinnati (11/1), saw action as a reserve on the defensive line in his 100th regular season contest.
- Against Chicago (11/8), started at defensive end and tallied a tackle and two quarterback pressures. Halted the Bears' opening drive by combining with Jayon Brown to stuff David Montgomery on a fourth-and-one rush in

the first quarter.

- Against Indianapolis (11/12), played as a reserve at defensive end and collected five tackles and a quarterback pressure.
- At Baltimore (11/22), started at defensive end.
- At Indianapolis (11/29), started at defensive end and recorded two tackles.
- Against Cleveland (12/6), started at defensive end and tallied a
 career-high seven tackles, including a stop for loss and a forced fumble.
 Stonewalled Nick Chubb for a one-yard loss on a rush off left end late in
 the first quarter. Stuffed Kareem Hunt for no gain on a rush off right tackle
 in the final period. Set up the Titans' final touchdown by forcing a Baker
 Mayfield fumble that was recovered by Kenny Vaccaro and returned 53
 yards to the Browns' 13-yard line late in the fourth quarter.
- At Jacksonville (12/13), started at defensive end and notched two tackles.

2019 (16/4 - Atlanta): Played all 16 games with four starts and recorded 27 tackles, one tackle for loss and a half sack.

- At Minnesota (9/8), notched four tackles in the regular season opener.
- Against L.A. Rams (10/20), posted four tackles.
- Against Jacksonville (12/22), collected a half sack and a quarterback hit.

2018 (16/11 - Atlanta): Saw action in all 16 games with a career-best 11 starts and recorded career-highs with 35 tackles and six sacks. Notched seven tackles for loss, a pass defensed, a forced fumble and nine quarterback hits.

- Against Cincinnati (9/30), posted four tackles and a half sack.
- Against Tampa Bay (10/14), collected two tackles, including a sack.
- Against N.Y. Giants (10/22), registered an eight-yard sack, his second in as many games.
- At Washington (11/4), tallied four tackles, including a pair of sacks and a quarterback hit.
- At New Orleans (11/22), notched three tackles, including a three-yard sack of Drew Brees.

2017 (4/0, 0/0 - Atlanta): Played in four games in his first season with the Falcons and amassed five tackles and three quarterback hits before being placed on injured reserve on Oct. 3, 2017.

 Against Green Bay (9/17), collected two tackles and a quarterback hit in the victory.

2016 (16/10, 1/0 - Dallas): Saw action in all 16 games with a then careerhigh 10 starts, mostly at left defensive end, posting 27 tackles, 3.5 sacks, and 12 quarterback pressures. Finished fifth on the team with 3.5 sacks and 12 pressures.

- At Washington (9/18), posted four tackles, a six-yard sack and a quarterback hit.
- Against Cincinnati (10/9), recorded two tackles and a half sack.
- Against Baltimore (11/20), notched a two-yard sack.
- At Philadelphia (1/1), collected three tackles, including a five-yard sack, a stop for loss and two quarterback hits in the regular season finale.
- Against Green Bay (1/15), made his postseason debut as a reserve and notched a tackle.

2015 (16/1 - Dallas): Played in all 16 games for the first time in his career and registered then career-highs with 18 tackles, four sacks which ranked fourth on the team, 10 quarterback pressures and three tackles for loss.

- Against Atlanta (9/27), made his first career NFL start and assisted on a tackle.
- At New Orleans (10/4), had his first sack of the season to go along with two tackles and a hurry as a reserve lineman.

- Against New England (10/11), notched a sack and a pressure.
- At N.Y. Giants (10/25), collected a sack in his third straight game and added a pressure and a tackle.
- At Miami (11/22), posted a sack with a tackle.
- At Washington (1/3), tied his career-high with four tackles in the season finale.

2014 (6/0 - Dallas): Played in six games in his first season with the Cowboys and posted seven tackles, two sacks, a tackle for a loss, two pressures and a forced fumble. Was placed on injured reserve on Nov. 26, 2014. Was inactive for one contest.

- Against New Orleans (9/28), collected his first career sack when he took down the punter on a fake in the win.
- At Jacksonville (11/9), saw action in front of his countrymen for the win in London. Registered two tackles, a sack, his first career tackle for a loss, one pressure and his first career forced fumble.

2013 (15/0 - Oakland): Played both inside and outside in his second year on the Raiders defensive line, appearing in 15 games and contributing 12 tackles, two quarterback pressures and a tackle for loss. Was inactive for one contest.

- Against Washington (9/29), saw significant action along the defensive line, establishing a career-high with four solo tackles.
- Against Philadelphia (11/3), dropped Nick Foles for a four-yard loss in the fourth quarter. The play was originally ruled a sack, then reclassified as a tackle on a designed run.

2012 (4/0 - Oakland): Played in four games and posted five tackles as a rookie for the Raiders. Was inactive for 12 contests.

 Against Pittsburgh (9/23), made his NFL debut as a reserve and recorded his first two career tackles.

COLLEGE:

 Played four years at Penn State and saw action in 49 games with 33 starts and tallied 89 tackles, 14 sacks, 26.5 stops for loss, 11 passes defensed, three fumble recoveries and a forced fumble.

- As a senior (2011), started all 13 games and totaled 42 stops with 7.5 tackles, 6.5 sacks, six passes defensed and two fumble recoveries.
- As a junior (2010), played in 10 games with seven starts and compiled 14 tackles, with 4.5 tackles for loss and two sacks.
- As a sophomore (2009), started every game at defensive end and was among the Big Ten leaders in minus-yardage plays. Ranked ninth in the Big Ten with 14.5 tackles for losses and 10th with 5.5 sacks. Finished second on the team in minus-yardage hits, earning honorable-mention all-conference honors. Posted 31 tackles, was tied for the team lead with two fumble recoveries, had one forced fumble and three pass breakups.
- As a freshman (2008), was one of only three true freshmen to play in every game. Saw action at defensive tackle and tight end and made four tackles with two pass breakups.
- Studied anthropology at Penn State.

PERSONAL:

- After moving to the United States from London, England as a junior in 2006, Crawford attended St. Augustine (Longport, N.J.) High School. He joined the football team and found immediate success.
- During his senior season, he emerged as a standout playing defensive end and tight end and earned all-area and All-Parochial honors. He collected 12 touchdown receptions his senior season.
- · Also played basketball and soccer.
- Follow Crawford on Twitter at @Sack_Religious and on Instagram at @j_crawford58.
- Born Jack Justin Crawford on Sept. 7, 1988 in London, England.

| | | | | | | | | | J | A(| CK | C | R | A | W | F | DF | RD | 'S G | AM | E- | BY | -G | AN | 1 | | | | | | | | | | | |
|---------|---------------|-------|--------|-------|--------|------|-----|-------|------|-----|------|-------|------|------|----|-----|------|-----|---------|----------|------|------|-------|---------|-----|-------|-------------------|-----|-----|------|--------|------|------|-------|-----|-----|
| 2012 Oa | kland Ra | iders | | | | | | | | | | | | | | | | | 2014 Da | llas Cow | boys | | | | | | | | | | | | | | | |
| Date | Орр | W/L | P/S | Tot S | iolo A | Asst | Sk | - Yds | QBP | TFL | Int- | Yds - | TD I | PD F | FF | R-Y | ds S | SpT | Date | Opp | W/L | P/S | Tot S | Solo As | sst | Sk | - Yds | QBP | TFL | Int- | Yds - | TD P | D F | FR- | Yds | SpT |
| Sept 10 | SD | L | IA | | | | | | | | | | | | | | | | Sept 7 | SF | L | IA | | | | | | | | | | | | | | |
| Sept 16 | @ Mia | L | IA | | | | | | | | | | | | | | | | Sept 14 | @ Ten | W | D | 0 | 0 | 0 | 0.0 | 0.0 | NA | NA | 0 | 0 | 0 | 0 (| 0 (| 0 | 0 |
| Sept 23 | Pit | W | р | 2 | 1 | 1 | 0.0 | 0.0 | NA | NA | 0 | 0 | 0 | 0 | 0 | 0 | 0 | 0 | Sept 21 | @ Stl | W | p | 1 | 1 | 0 | 0.0 | 0.0 | NA | NA | 0 | 0 | 0 | 0 . | 0 | 0 | 0 |
| Sept 30 | @ Den | L | p | 2 | 1 | 1 | 0.0 | 0.0 | NA | NA | 0 | 0 | 0 | 0 | 0 | 0 | 0 | 0 | Sept 28 | NO | W | D | 3 | 1 | 2 | 1.0 | 2.0 | NA | NA | 0 | 0 | 0 | 0 (|) () | 0 | 0 |
| Oct 14 | @ Atl | L | ΙÀ | | | | | | | | | | | | | | | | Oct 5 | Hou | W | D | 0 | 0 | 0 | 0.0 | 0.0 | NA | NA | 0 | 0 | 0 | 0 (|) () | 0 | 0 |
| Oct 21 | Jac | W | IA | | | | | | | | | | | | | | | | Oct 12 | @ Sea | W | D | 2 | 2 | 0 | 1.0 | 8.0 | NA | NA | 0 | 0 | 0 | 0 (|) () | 0 | 0 |
| Oct 28 | @ KC | | IA | | | | | | | | | | | | | | | | Oct 19 | NYG | W | p | 2 | 2 | 0 | 0.0 | 0.0 | NA | NA | 0 | ٥ | ٥ | 0 (|) (| 0 | 0 |
| Nov 4 | TB | Ĺ | IA | | | | | | | | | | | | | | | | Oct 13 | Was | Ľ | ΙA | 2 | 2 | U | 0.0 | 0.0 | INA | INA | U | U | U | 0 (| , , | U | U |
| Nov 11 | @ Bal | Ĺ | IA | | | | | | | | | | | | | | | | Nov 2 | Ari | Ĺ | IA | | | | | | | | | | | | | | |
| Nov 18 | NO | ī | p | 1 | 1 | 0 | 0.0 | 0.0 | NA | NA | 0 | Λ | 0 | 0 | 0 | 0 | 0 | 0 | Nov 9 | @ Jac | W | IA | | | | | | | | | | | | | | |
| Nov 25 | @ Cin | Ĺ | ΙÄ | ' | ' | U | 0.0 | 0.0 | INA | INA | U | U | U | U | U | U | U | U | Nov 23 | @ NYO | | | | | | | | | | | | | | | | |
| Dec 2 | Cle | Ĺ | IA | | | | | | | | | | | | | | | | Nov 27 | Phi | , VV | IA | | | DI | اممما | an inius | | | May | 20. 20 | 14.4 | | | | |
| Dec 2 | Den | Ĺ | IA | | | | | | | | | | | | | | | | Totals | PIII | 8-3 | 6/0 | 8 | | 2 | | on injure 10.0 | NA | NA | 0 | 20, 20 | | 0 ' | 1 0 | 0 | 0 |
| Dec 0 | KC | | IA | | | | | | | | | | | | | | | | Totals | | 0-3 | 0/0 | 0 | 6 | 2 | 2.0 | 10.0 | NA | NA | U | U | U | U | U | U | U |
| | | | | 0 | ^ | 0 | 0.0 | 0.0 | NIA | NIA | 0 | 0 | ^ | ^ | ^ | ^ | ^ | ^ | | | | | | | | | | | | | | | | | | |
| Dec 23 | @ Car @ SD | L | р | 0 | 0 | 0 | 0.0 | 0.0 | NA | NA | 0 | U | U | 0 | U | U | 0 | 0 | | llas Cow | | - 10 | | | | • | | | | | | | | | | |
| Dec 30 | @ SD | LD | | - | • | • | 0.0 | 0.0 | NIA | NIA | 0 | • | 0 | 0 | 0 | 0 | ^ | _ | Date | Opp | | P/S | lot S | Solo As | sst | _ | - Yds | | | | Yds - | ו עו | ו טי | · FR- | | - 1 |
| Totals | | 4-12 | 4/0 | 5 | 3 | 2 | 0.0 | 0.0 | NA | NA | U | U | U | U | U | U | 0 | 0 | Sept 13 | | W | р | 1 | 0 | 1 | 0.0 | 0.0 | NA | NA | 0 | 0 | 0 | 0 (|) () | 0 | 0 |
| 0040 0 | | | | | | | | | | | | | | | | | | | Sept 20 | | W | р | 1 | 0 | 1 | 0.0 | 0.0 | NA | NA | 0 | 0 | 0 | 0 (| 0 | 0 | 0 |
| 2013 Oa | | | - 10 | | | | • | | | | | | | | | | | | Sept 27 | Atl | L | S | 1 | 0 | 1 | 0.0 | 0.0 | NA | NA | 0 | 0 | 0 | 0 (|) () | 0 | 0 |
| Date | Opp | W/L | | Tot S | 010 A | | _ | | | TFL | | ras - | | | | | | | Oct 4 | @ NO | L | р | 2 | 1 | 1 | 1.0 | 6.0 | NA | NA | 0 | 0 | 0 | 0 (| 0 | 0 | 0 |
| Sept 8 | @ Ind | L | p | 1 | 1 | 0 | 0.0 | 0.0 | NA | NA | 0 | 0 | 0 | 0 | 0 | 0 | 0 | 0 | Oct 11 | NE | L | р | 1 | 1 | 0 | 1.0 | 4.0 | NA | NA | 0 | 0 | 0 | 0 (| 0 | 0 | 0 |
| Sept 15 | Jac | W | IA | | | | | | | | | | | | | | | | Oct 25 | @ NYG | i L | р | 2 | 2 | 0 | 1.0 | 8.0 | NA | NA | 0 | 0 | 0 | 0 (| 0 (| 0 | 0 |
| Sept 23 | @ Den | L | p | 0 | 0 | 0 | 0.0 | 0.0 | NA | NA | 0 | 0 | 0 | 0 | 0 | 0 | 0 | 0 | Nov 1 | Sea | L | р | 0 | 0 | 0 | 0.0 | 0.0 | NA | NA | 0 | 0 | 0 | 0 (| 0 (| 0 | 0 |
| Sept 29 | Was | L | p | 4 | 4 | 0 | 0.0 | 0.0 | NA | NA | 0 | 0 | 0 | 0 | 0 | 0 | 0 | 0 | Nov 8 | Phi | L | р | 0 | 0 | 0 | 0.0 | 0.0 | NA | NA | 0 | 0 | 0 | 0 (| 0 (| 0 | 0 |
| Oct 6 | SD | W | р | 2 | 1 | 1 | 0.0 | 0.0 | NA | NA | 0 | 0 | 0 | 0 | 0 | 0 | 0 | 0 | Nov 15 | @ TB | L | р | 0 | 0 | 0 | 0.0 | 0.0 | NA | NA | 0 | 0 | 0 | 0 (| 0 (| 0 | 0 |
| Oct 13 | @ KC | L | p | 0 | 0 | 0 | 0.0 | 0.0 | NA | NA | 0 | 0 | 0 | 0 | 0 | 0 | 0 | 0 | Nov 22 | @ Mia | W | р | 3 | 3 | 0 | 1.0 | 11.0 | NA | NA | 0 | 0 | 0 | 0 (| 0 (| 0 | 0 |
| Oct 27 | Pit | W | p | 0 | 0 | 0 | 0.0 | 0.0 | NA | NA | 0 | 0 | 0 | 0 | 0 | 0 | 0 | 0 | Nov 26 | Car | L | р | 1 | 1 | 0 | 0.0 | 0.0 | NA | NA | 0 | 0 | 0 | 0 (| 0 (| 0 | 0 |
| Nov 3 | Phi | L | р | 1 | 1 | 0 | 0.0 | 0.0 | NA | NA | 0 | 0 | 0 | 0 | 0 | 0 | 0 | 0 | Dec 7 | @ Was | W | p | 2 | 2 | 0 | 0.0 | 0.0 | NA | NA | 0 | 0 | 0 | 0 (| 0 (| 0 | 0 |
| Nov 10 | @ NYC | 3 L | p | 0 | 0 | 0 | 0.0 | 0.0 | NA | NA | 0 | 0 | 0 | 0 | 0 | 0 | 0 | 0 | Dec 13 | @ GB | L | p | 1 | 1 | 0 | 0.0 | 0.0 | NA | NA | 0 | 0 | 0 | 0 (| 0 (| 0 | 0 |
| Nov 17 | @ Hou | W | p | 1 | 1 | 0 | 0.0 | 0.0 | NA | NA | 0 | 0 | 0 | 0 | 0 | 0 | 0 | 0 | Dec 19 | NYJ | L | p | 0 | 0 | 0 | 0.0 | 0.0 | NA | NA | 0 | 0 | 0 | 0 (| 0 (| 0 | 0 |
| Nov 24 | Ten | L | р | 1 | 1 | 0 | 0.0 | 0.0 | NA | NA | 0 | 0 | 0 | 0 | 0 | 0 | 0 | 0 | Dec 27 | @ Buf | L | р | 2 | 1 | 1 | 0.0 | 0.0 | NA | NA | 0 | 0 | 0 | 0 (| 0 (| 0 | 0 |
| Nov 28 | @ Dal | L | p | 0 | 0 | 0 | 0.0 | 0.0 | NA | NA | 0 | 0 | 0 | 0 | 0 | 0 | 0 | 0 | Jan 3 | Was | L | D | 4 | 2 | 2 | 0.0 | 0.0 | NA | NA | 0 | 0 | 0 | 0 (| 0 (| 0 | 0 |
| Dec 8 | @ NYJ | L | D | 2 | 2 | 0 | 0.0 | 0.0 | NA | NA | 0 | 0 | 0 | 0 | 0 | 0 | 0 | 0 | Totals | | 4-12 | 16/1 | 21 | 14 | 7 | 4.0 | 29.0 | NA | NA | 0 | 0 | 0 | 0 (| | 0 | 0 |
| Dec 15 | KC | Ĺ | D | 0 | 0 | 0 | 0.0 | 0.0 | NA | NA | 0 | 0 | 0 | 0 | 0 | 0 | 0 | 0 | 10.0.0 | | 7 12 | 10/1 | | | • | 7.0 | 20.0 | | | ٠ | ٠ | ٠ | • | | • | ٠ |
| Dec 22 | @ SD | ī | n n | 0 | 0 | 0 | 0.0 | 0.0 | NA | NA | 0 | 0 | 0 | 0 | 0 | 0 | 0 | 0 | 1 | | | | | | | | | | | | | | | | | |
| Dec 29 | Den | ī | n n | 0 | 0 | 0 | 0.0 | 0.0 | NA | NA | 0 | 0 | 0 | 0 | 0 | 0 | 0 | 0 | 1 | | | | | | | | | | | | | | | | | |
| Totals | DOII | 4-12 | 15/0 | _ | 11 | 1 | 0.0 | 0.0 | NA | NA | 0 | 0 | 0 | 0 | 0 | 0 | 0 | 0 | 1 | | | | | | | | | | | | | | | | | |
| iotais | | 7 12 | 1010 | 12 | • • • | • | 0.0 | 0.0 | 14/4 | IIA | ٠ | ٠ | ٠ | ٠ | • | • | ٠ | v | I | | | | | | | | | | | | | | | | | |
| | | | | | | | | | | | | | | | | | | | | | | | | | | | | | | | | | | | | |

| JACK CRAWFORD'S (| GAME-BY-GAME CONT. |
|--|---|
| 2016 Dallas Cowboys | 2019 Atlanta Falcons |
| Date Opp W/L P/S Tot Solo Asst Sk - Yds QBP TFL Int - Yds -TD PD FF FR - Yds SpT | Date Opp W/L P/S Tot Solo Asst Sk - Yds QBP TFL Int- Yds -TD PD FF FR- Yds SpT |
| Sept 11 NYG L S 3 1 2 0.0 0.0 0 0 0 0 0 0 0 0 0 0 | Sept 8 @ Min L p 4 1 3 0.0 0.0 0 0 0 0 0 0 0 0 0 |
| Sept 18 @ Was W S 4 3 1 1.0 6.0 0 1 0 0 0 0 0 0 0 0 | Sept 15 Phi W S 1 0 1 0.0 0.0 0 0 0 0 0 0 0 0 0 |
| Sept 25 Chi W S 0 0 0 0.0 0.0 0 0 0 0 0 0 0 0 0 0 0 0 | Sept 22 @ Ind L S 1 1 0 0.0 0.0 0 0 0 0 0 0 0 0 0 |
| Oct 2 @ SF W S 1 0 1 0.0 1.5 0 0 0 0 0 0 0 0 0 0 0 0 0 0 0 0 0 0 0 | Sept 29 Ten L p 1 0 1 0.0 0.0 0 0 0 0 0 0 0 0 0 0 0 0 0 |
| Oct 16 @ GB W S 2 0 2 0.0 0.0 0 0 0 0 0 0 0 0 0 0 | Oct 13 @ Ari L S 1 1 0 0.0 0.0 0 0 0 0 0 0 0 0 0 0 |
| Oct 30 Phi W-OTS 1 1 0 0.0 0.0 0 0 0 0 0 0 0 0 0 | Oct 20 Stl L p 4 0 4 0.0 0.0 0 0 0 0 0 0 0 0 0 |
| Nov 6 @ Cle W S 0 0 0 0.0 0.0 0 0 0 0 0 0 0 0 0 | Oct 27 Sea L p 1 1 0 0.0 0.0 0 0 0 0 0 0 0 0 0 |
| Nov 13 @ Pit W S 0 0 0 0.0 0.0 0 0 0 0 0 0 0 0 0 | Nov 10 @ NO W p 0 0 0 0.0 0.0 0 0 0 0 1 0 0 0 |
| Nov 20 Bal W p 1 1 0 1.0 2.0 0 1 0 0 0 0 0 0 0 | Nov 17 @ Car W p 3 0 3 0.0 0.0 0 0 0 0 0 0 0 0 0 |
| Nov 24 Was W p 0 0 0 0.0 0.0 0 0 0 0 0 0 0 0 0 0 0 0 | Nov 24 TB L p 2 2 0 0.0 0.0 0 1 0 0 0 1 0 0 0 |
| Dec 1 @ Min W p 1 1 0 0.0 0.0 0 0 0 0 0 0 0 0 0 0 0 0 0 | Nov 28 NO L p 2 0 2 0.0 0.0 0 0 0 0 1 0 0 0 0 |
| Dec 11 @ NYG L p 3 1 2 0.0 0.0 0 0 0 0 0 0 0 0 0 0 0 0 0 0 0 | Dec 8 Car W p 1 0 1 0.0 0.0 0 0 0 0 0 0 0 0 0 0 0 0 0 |
| Dec 26 Det W p 4 1 3 0.0 0.0 0 0 0 0 0 0 0 0 0 0 0 | Dec 22 Jac W p 1 0 1 0.5 1.0 0 0 0 0 0 0 0 0 0 0 |
| Jan 1 @ Phi W S 3 3 0 1.0 5.0 0 2 0 0 0 0 0 0 0 | Dec 29 @ TB W p 1 0 1 0.0 0.0 0 0 0 0 0 0 0 0 0 |
| Totals 13-3 16/10 25 13 12 3.5 14.5 0 4 0 0 0 0 0 0 0 0 | Totals 7-9 16/4 24 6 18 0.5 1.0 0 1 0 0 3 0 0 0 |
| Playoffs | |
| Jan 15 GB L p 1 0 1 0.0 0.0 NA NA 0 0 0 0 0 0 0 0 0 0 0 0 0 0 0 0 | 2020 Tennessee Titans |
| Totals 0-1 1/0 1 0 1 0.0 0.0 NA NA 0 0 0 0 0 0 0 | Date Opp W/L P/S Tot Solo Asst Sk - Yds QBP TFL Int - Yds - TD PD FF FR - Yds SpT Sept 14 @ Den W p 0 0 0 0 0 0 0 0 0 |
| 2017 Atlanta Falcons | Sept 14 @ Den W p 0 0 0 0.0 0.0 0 0 0 0 0 0 0 0 0 0 0 0 |
| Date Opp W/L P/S Tot Solo Asst Sk - Yds QBP TFL Int- Yds -TD PD FF FR - Yds SpT | Sept 27 @ Min W S 1 1 0 0.0 0.0 0 0 0 0 0 0 0 0 0 |
| Sept 10 @ Chi W p 0 0 0 0.0 0.0 0 NA 0 0 0 1 0 0 0 | Oct 13 Buf W S 1 1 0 0.0 0.0 1 0 0 0 0 0 0 0 0 |
| Sept 17 GB W p 2 1 1 0.0 0.0 0 NA 0 0 0 1 0 0 0 | Oct 18 Hou W p 1 1 0 0.0 0.0 1 0 0 0 0 0 0 0 |
| Sept 24 @ Det W p 1 0 1 0.0 0.0 0 NA 0 0 0 0 0 0 0 | Oct 25 Pit L p 2 1 1 0.0 0.0 0 0 0 0 0 0 0 0 0 |
| Oct 1 Buf L p 2 2 0 0.0 0.0 0 NA 0 0 0 0 0 0 0 0 | Nov1 @ Cin L p 0 0 0 0.0 0.0 0 0 0 0 0 0 0 0 0 |
| Oct 15 Mia L Placed on injured reserve on Oct. 3, 2017 Totals 3-2 4/0 5 3 2 0.0 0 0 NA 0 0 0 0 0 0 | Nov 8 Chi W S 1 0 1 0.0 0.0 2 0 0 0 0 0 0 0 0 0 0 0 0 0 0 0 |
| Totals 3-2 4/0 3 3 2 0.0 0.0 0 NA 0 0 0 0 0 0 0 | Nov 12 Ind L p 5 2 3 0.0 0.0 1 0 0 0 0 0 0 0 0 0 Nov 22 @ Bal W S 0 0 0 0.0 0.0 0 0 0 0 0 0 0 0 0 0 |
| 2018 Atlanta Falcons | Nov 29 @ Ind W S 2 2 0 0.0 0.0 0 0 0 0 0 0 0 0 0 |
| Date Opp W/L P/S Tot Solo Asst Sk - Yds QBP TFL Int - Yds -TD PD FF FR - Yds SpT | Dec 6 Cle L S 7 6 1 0.0 0.0 0 1 0 0 0 1 0 0 0 |
| Sept 6 @ Phi L p 1 1 0 0.0 0.0 0 0 0 0 0 0 0 0 0 | Dec 13 @ Jax W S 2 2 0 0.0 0.0 0 0 0 0 0 0 0 0 0 |
| Sept 16 Car W p 0 0 0 0.0 0.0 0 0 0 0 0 0 0 0 0 0 | Dec 20 Det |
| Sept 23 NO L p 1 0 1 0.0 0.0 0 0 0 0 0 0 0 0 0 0 0 0 0 | Dec 27 @ GB |
| Sept 30 Cin L S 4 3 1 0.5 5.0 0 0 0 0 0 0 0 0 0 0 0 0 0 0 0 0 | Jan 3 @ Hou Totals 9-4 13/8 23 17 6 1.0 20.0 6 2 0 0 0 1 0 0 0 |
| Oct 14 TB W S 2 1 1 1.0 6.0 0 1 0 0 0 0 0 0 0 0 | Totals 9-4 13/8 23 17 6 1.0 20.0 6 2 0 0 0 1 0 0 0 |
| Oct 22 NYG W S 2 1 1 1.0 8.0 0 1 0 0 0 0 0 0 0 0 | |
| Nov 4 @ Was W S 4 4 0 2.0 10.0 0 2 0 0 0 0 0 0 0 | |
| Nov 11 @ Cle L p 2 0 2 0.0 0.0 0 0 0 0 0 0 0 0 0 | |
| Nov 18 Dal L S 2 2 0 0.0 0.0 0 0 0 0 0 1 0 0 0 | |
| Nov 22 @ NO L S 3 1 2 1.0 3.0 0 1 0 0 0 0 0 0 0 | |
| Dec 2 Bal L S 2 2 0 0.0 0.0 0 0 0 0 0 0 0 0 0 0 0 0 0 | |
| Dec 9 @ GB L S 3 2 1 0.0 0.0 0 1 0 0 0 0 0 0 0 0 0 0 0 0 0 | |
| Dec 23 @ Car W S 3 0 3 0.5 3.0 0 0 1 6 0 1 0 0 0 0 | |
| Dec 30 @ TB W S 1 0 1 0.0 0.0 0 0 0 0 0 0 0 0 0 0 | |
| Totals 7-9 16/11 35 19 16 6.0 35.0 0 7 1 6 0 1 1 0 0 0 | |
| | 1 |
| | |

| | | | | J | IACK | CR | AW | ORI |)'S | NFL S | STA' | TIST | ICS | | | | | | |
|-------------|------------|-----|----|-----|------|------|------|-------|-----|-------|------|------|-------|----|----|-----|-------|-----|-----|
| REGUI | LAR SEASON | I | | TAC | KLES | | | | | | INT | ERCE | PTIOI | NS | | FUN | /BLE | S | |
| Year | Team | GP | GS | Tot | Solo | Asst | Sk | Yds | QBP | TFL | No | Yds | Lg | TD | PD | FF | FR | Yds | SpT |
| 2012 | Oakland | 4 | 0 | 3 | 2 | 1 | 0.0 | 0.0 | NA | 0 | 0 | 0 | 0 | 0 | 0 | 0 | 0 | 0 | 0 |
| 2013 | Oakland | 15 | 0 | 11 | 5 | 6 | 0.0 | 0.0 | NA | 1 | 0 | 0 | 0 | 0 | 0 | 0 | 0 | 0 | 4 |
| 2014 | Dallas | 6 | 0 | 8 | 6 | 2 | 2.0 | 10.0 | NA | 2 | 0 | 0 | 0 | 0 | 0 | 1 | 0 | 0 | 0 |
| 2015 | Dallas | 16 | 1 | 21 | 13 | 8 | 4.0 | 29.0 | NA | 7 | 0 | 0 | 0 | 0 | 0 | 0 | 0 | 0 | 0 |
| 2016 | Dallas | 16 | 10 | 25 | 13 | 12 | 3.5 | 14.5 | NA | 4 | 0 | 0 | 0 | 0 | 0 | 0 | 0 | 0 | 0 |
| 2017 | Atlanta | 4 | 0 | 5 | 3 | 2 | 0.0 | 0.0 | NA | 0 | 0 | 0 | 0 | 0 | 0 | 0 | 0 | 0 | 0 |
| 2018 | Atlanta | 16 | 11 | 35 | 19 | 16 | 6.0 | 35.0 | NA | 7 | 1 | 6 | 6 | 0 | 1 | 1 | 0 | 0 | 0 |
| 2019 | Atlanta | 16 | 4 | 24 | 6 | 18 | 0.5 | 1.0 | NA | 1 | 0 | 0 | 0 | 0 | 3 | 0 | 0 | 0 | 0 |
| 2020 | Tennessee | 13 | 8 | 23 | 17 | 6 | 1.0 | 20.0 | 6 | 2 | 0 | 0 | 0 | 0 | 0 | 1 | 0 | 0 | 0 |
| NFL To | otals | 106 | 34 | 155 | 84 | 71 | 17.0 | 109.5 | 6 | 24 | 1 | 6 | 6 | 0 | 4 | 3 | 0 | 0 | 4 |
| | | | | | | | | | | | | | | | | | | | |
| PLAYO | DFFS | | | TAC | KLES | | | | | | INT | ERCE | PTIOI | NS | | | /IBLE | | |
| <u>Year</u> | Team | GP | GS | Tot | Solo | Asst | Sk | Yds | QBP | TFL | No | Yds | Lg | TD | PD | FF | FR | Yds | SpT |
| 2016 | Dallas | 1 | 0 | 1 | 0 | 1 | 0.0 | 0.0 | NA | 0 | 0 | 0 | 0 | 0 | 0 | 0 | 0 | 0 | 0 |

0.0

0.0

0.0

Single-Game Highs

Atlanta

2017

NFL Totals

Tackles - 7 vs. Cleveland (12/6/20)

Sacks - 2 at Washington (11/4/18)

Tackles for Loss - 2 (Twice, last at Washington 11/4/18)

Forced Fumbles - 1 (Three times, last vs. Cleveland 12/6/20)

0

Interceptions - 1 at Carolina (12/23/18)

Interception Return Yards - 6 at Carolina (12/23/18)

Passes Defensed - 1 (Four times, last vs. New Orleans 11/28/19)

Special Teams Tackles - 2 at Houston (11/17/13)

Playoff Single-Game Highs

Tackles - 1 vs. Green Bay (1/15/17)

Additional Career Statistics

Punt Returns - 1 for -1 yard at N.Y. Giants (12/23/18)

0





WIDE RECEIVER • 6'3" • 209 LBS • COLLEGE: WESTERN MICHIGAN ACQUIRED: 1ST ROUND - 2017 • NFL EXPERIENCE (NFL/TITANS): 4/4 HOMETOWN: WHEATON, ILL.

GAMES PLAYED/GAMES STARTED: 53/45 (PLAYOFFS: 5/5)



PRO: The Titans selected Corey Davis with the fifth-overall pick in the 2017 NFL Draft, which was obtained in a 2016 trade with the Los Angeles Rams. During his first three seasons (2017-19), Davis led the Titans in total receptions (142), receiving yards (1,867) and receiving first downs (97), and his six touchdown catches tied for third place on the club. The 6-foot-3-inch, 209-pound wide receiver brings a complete skill set to his position, excelling in route running, making plays after the catch, and blocking. His 5,285 receiving yards at Western Michigan set an all-time FBS record, and he became the second player in FBS history to record 52 career receiving touchdowns. Davis became the highest drafted player from Western Michigan and the first first-rounder from the school since Jason Babin in 2004. The fifth pick was the highest selection ever used by the Titans/Oilers on a wide receiver by 11 slots, topping the 1998 choice of Kevin Dyson with the 16th pick.

CAREER HIGHLIGHTS:

- Davis' 2019 statistics included 43 receptions for 601 yards and a pair of touchdowns in 15 games. He added 68 yards and a touchdown on six receptions during the playoffs.
- In 2018, Davis led the Titans with 65 receptions, 891 receiving yards and four touchdowns. His yardage total ranked ninth among all AFC wide receivers.
- In a playoff game at New England on Jan. 13, 2018, Davis caught two touchdown passes to tie the franchise single-game postseason record (five previous times). He became the first player to accomplish the feat in the postseason since wide receiver Haywood Jeffires did so at Buffalo on Jan. 3, 1993. Davis was the first NFL rookie with two touchdown receptions in a playoff game since Panthers receiver Kelvin Benjamin on Jan. 10, 2015.
- In Week 1 of the 2017 season, Davis caught six passes for 69 yards. This reception total ranks second among all rookies in Week 1 games in the "Titans era" (1999–present).
- During his time at Western Michigan, Davis set an FBS all-time record with 5,285 career receiving yards.
- Davis set Western Michigan records for single-season touchdown receptions (19), single-game receiving yards (272), touchdown receptions in a bowl game (three), career receptions (332), career touchdown receptions (52) and career receiving yards (5,285).

TITANS TIDBITS:

- Davis and his six siblings survived a tough economic upbringing in Wheaton, III. While he has always maintained a loving relationship with his parents, Olasheni Timson and Michelle Davis, he made the decision as a high school junior to move into the home of Robin and Dan Graham, who became his legal guardians. Dan, Corey Davis' youth football coach, was an offensive lineman for the Tampa Bay Buccaneers. His son, Ryan Graham, played youth and high school football with Davis and currently plays quarterback at Northern Illinois.
- Davis' late brother, Titus, played football at Central Michigan and was signed by the Chargers as a rookie free agent in 2015. Titus also spent time with the Jets, Bills and Bears.
- One of Davis' favorite quotes is "Never die easy" by Walter Payton, who used the saying as the title to his autobiography.

CAREER TRANSACTIONS:

 The Wheaton, Ill., native was selected by the Titans in the first round (fifth overall) of the 2017 NFL Draft.

SEASON RECAPS:

2020 (11/9): Leads the team with 56 receptions and ranks second on the squad with 835 receiving yards. Has posted six career 100-yard receiving performances, including four in 2020 (at DEN, at CIN, at BAL, vs. CLE). Has led or tied for the team lead in receptions seven times in 2020 (at DEN, at MIN, vs. PIT, at CIN, vs. IND, at BAL, vs. CLE). Has led the team in receiving yards five times in 2020 (at DEN, at CIN, vs. IND, at BAL, vs. CLE). Posted career-highs with 11 catches and 182 receiving yards against Cleveland (12/6/20). Notched his 150th career reception and eclipsed the 2,000-yard career receiving mark against Jacksonville (9/20/20). Reached the 2,500-yard career receiving mark against Cleveland (12/6/20).

- At Denver (9/14), started at wide receiver and led the team with seven catches and 101 receiving yards. Extended the Titans' second touchdown drive with a seven-yard grab on third-and-two in the third quarter.
- Against Jacksonville (9/20), started at wide receiver and grabbed three receptions for 36 yards with a touchdown. Increased the lead to 14-0 with an acrobatic nine-yard touchdown catch in the back of the end zone in the first stanza. Reached 150 career receptions on his nine-yard touchdown catch and eclipsed the 2,000-yard career receiving mark on his 17-yard catch in the third quarter.
- At Minnesota (9/27), started at wide receiver and tied for the team lead with five catches for 69 yards. Hauled in a 38-yard reception over the middle down to the Vikings' eight-yard line setting up Derrick Henry's first touchdown in the third quarter. Kept a Titans' scoring drive alive with an eight-yard grab on third-and-two in the fourth quarter.
- Against Buffalo (10/13), missed the game while on reserve/COVID-19.
- Against Houston (10/18), missed the game while on reserve/COVID-19.
- Against Pittsburgh (10/25), started at wide receiver and tied for the team lead with six receptions for 35 yards with a touchdown. Got the Titans on the scoreboard with a four-yard touchdown catch on third-and-goal in the second quarter.
- At Cincinnati (11/1), started at wide receiver and led the team with eight receptions and 128 receiving yards with a touchdown. Hauled in a 27-yard catch down the left sideline in the first quarter. Got open in the end zone for a 12-yard, toe-drag touchdown in the final quarter.
- Against Chicago (11/8), started at wide receiver.
- Against Indianapolis (11/12), started at wide receiver and led the team with five receptions and 67 receiving yards. Extended the Titans' first touchdown drive with a 20-yard grab on third-and-two in the first quarter.
- At Baltimore (11/22), saw action as a reserve in his 50th career regular season game and led the team with five receptions and 113 receiving yards. Helped set up a Titans' field goal with a 50-yard reception along the right sideline in the third quarter.
- At Indianapolis (11/29), started at wide receiver and snared three receptions for 70 yards with all three of his catches resulting in first downs. Drew a 13-yard pass interference penalty on third-and-five and then on the next play hauled in a 21-yard catch to the Colts' four-yard line in the second quarter. Set up the Titans' fifth and final touchdown of the first half with a diving, 37-yard catch down to the Colts' one-yard line late in the second quarter.
- Against Cleveland (12/6), started at wide receiver and led the team with a career-best 11 receptions for a career-high 182 receiving yards with a touchdown. Became the first Titans player with 11 or more receptions in a game since Kendall Wright on Dec. 15, 2013. Reached the 2,500-yard career receiving mark on his first reception. Got the Titans on the scoreboard with a leaping 17-yard touchdown grab in the second stanza. Set up the Titans' second touchdown with a 43-yard catch along the left sideline in the third quarter. Extended a Titans' touchdown drive in the fourth quarter with an 18-yard reception on fourth-and-11.

 At Jacksonville (12/13), started at wide receiver and snared three receptions for 34 yards.

2019 (15/11, 3/3): Played in 15 games with 11 starts at wide receiver and ranked second on the team with 601 receiving yards and 43 receptions to go along with two touchdowns. Started all three postseason contests at wide receiver and tied for the team lead with six catches for a teambest 68 receiving yards with a touchdown. Led or tied for the team lead in receptions four times (at ATL, vs. LAC, at HOU, at KC). Led the team in receiving yards twice (vs. LAC, at KC).

- Against Indianapolis (9/15), caught three passes for 38 yards. In the first quarter, recorded his 100th career catch on a six-yard grab. Set up the Titans' second touchdown with a 25-yard reception down to the Colts' three-yard line in the third quarter.
- At Atlanta (9/29), started at wide receiver and led the team with five catches for 91 yards with a touchdown. Extended the Titans' second touchdown drive with a 16-yard catch on third-and-15 in the first quarter. Increased the Titans lead to 24-7 with a 23-yard touchdown reception on third-and-five late in the second quarter.
- Against L.A. Chargers (10/20), started at wide receiver and tied for the team lead with six receptions for a team-best 80 receiving yards with a touchdown. Evened the score at 10-10 with an eight-yard touchdown catch late in the second quarter. Kept the Titans' final touchdown drive alive with a 38-yard catch-and-run reception on third-and-one in the final stanza.
- Against Kansas City (11/10), was inactive.
- Against Jacksonville (11/24), started at wide receiver and snared two receptions for 29 yards. Set up the Titans' opening touchdown with a 24-yard catch in the second quarter.
- At Oakland (12/8), started at wide receiver and grabbed two receptions for 34 yards. Helped set up the Titans' third touchdown with a 24-yard catch down to the Raiders' 13-yard line in the second quarter.
- Against Houston (12/15), played as a reserve at wide receiver and hauled in three passes for 57 yards. Helped set up the Titans first touchdown with a 16-yard reception in the third quarter.
- At Houston (12/29), started at wide receiver and tied for the team lead with four catches for 44 yards. Extended the Titans' second touchdown drive with a pair of third-down conversions: a 12-yard catch on third-and-nine and a five-yard grab to the Texans' one-yard line on third-and-two.
- At Baltimore (1/11), started at wide receiver and snared a touchdown.
 Extended the Titans lead to 21-6 by grabbing a three-yard touchdown pass from Derrick Henry out of the wildcat formation midway through the third stanza.
- At Kansas City (1/19), started at wide receiver and led the team with five catches and 65 receiving yards.

2018 (16/16): Started all 16 games at wide receiver and led the team with 65 catches, 891 receiving yards and four receiving touchdowns which were all career-highs. Rushed six times for 55 yards. Led or tied for the team lead in receptions 10 times (at MIA, vs. HOU, vs. PHI, at BUF, at DAL, vs. NE, vs. NYJ, at NYG, vs. WAS, vs. IND). Led the team in receiving yards eight times (at MIA, at JAX, vs. PHI, at BUF, vs. NE, at HOU, at NYG, vs. IND). Posted two career 100-yard receiving performances (vs. PHI, vs. NE). Posted his first career regular season touchdown against Philadelphia (9/30/18). Posted career-highs with nine receptions and 161 receiving yards against Philadelphia (9/30/18).

- At Miami (9/9), led the team with six receptions and 62 receiving yards.
 Extended the Titans' first scoring drive with a 17-yard reception on third-and-six in the first quarter. Kept the Titans' scoring drive alive with a 15-yard catch on third-and-nine on the first play of the fourth quarter.
- Against Houston (9/16), led the team with five receptions for 55 yards. Kept the Titans' second touchdown drive alive with a seven-yard catch on third-and-four late in the first quarter.
- At Jacksonville (9/23), snared two receptions for a team-high 34 yards. Kept the Titans' game-winning scoring drive alive with a 12-yard grab on third-and-five in the fourth quarter.
- Against Philadelphia (9/30), led the team with a career-best 161 receiving yards on a career-high nine receptions with his first career touchdown grab in the regular season. Became the third player in NFL history to score a touchdown in the final 10 seconds of overtime. Kept the Titans' initial scoring drive alive with a 28-yard grab on third-and-three in the first quarter. Extended the Titans' first touchdown drive with a 20-yard catch on third-and-one in the third stanza. Kickstarted a Titans' touchdown drive with a career-long 51-yard bomb from Marcus Mariota midway through the fourth quarter. Gave the Titans' 26-23 overtime victory with a leaping, 10-yard touchdown grab on third-and-10 with five seconds remaining in the

extra session.

- At Dallas (11/5), led the team with six catches for 56 yards. Extended the Titans' initial touchdown drive with a 17-yard grab on third-and-nine in the opening quarter. Kept the Titans' final touchdown drive alive with an eight-yard catch on third-and-six in the fourth quarter.
- Against New England (11/11), led the team with seven catches and 125 receiving yards with a touchdown. Kickstarted the Titans' opening touchdown drive with a 24-yard grab over the middle. Increased the Titans lead to 14-3 with a 23-yard touchdown grab midway through the first quarter. Extended the Titans' third touchdown drive with a 20-yard reception on third-and-14 in the second quarter.
- At Houston (11/26), led the team with 96 receiving yards on four receptions, including a touchdown. On a 19-yard catch in the first quarter, reached the 1,000-yard receiving mark for his career. Took a reverse handoff from Derrick Henry and scampered 39 yards in the second quarter. Cut the Texans lead to 27-17 with a 48-yard touchdown catch on third-and-seven late in the third quarter.
- Against N.Y. Jets (12/2), snared three receptions for 42 yards with the game-winning touchdown. Gave the Titans a 26-22 lead with an 11-yard touchdown grab on third-and-seven with 36 seconds left in the game.
- At N.Y. Giants (12/16), tied for the team lead with three catches for a team-best 33 receiving yards. Converted a pair of third downs, an 11-yard catch on third-and-nine and a 17-yard reception on third-and-12, during the Titans' opening touchdown drive in the first quarter.

2017 (11/9, 2/2): Played in 11 games with nine starts at wide receiver during his rookie campaign and recorded 34 receptions for 375 yards. Was inactive for five games. Started his first two career postseason contests and tied for the team lead with nine catches for 98 yards with a team-best two receiving touchdowns. Tied for the team lead in receptions twice in 2017 (at IND, vs. LAR). Led the team in receiving yards once in 2017 (vs. LAR). Appeared in his first career NFL game against Oakland (9/10/17). Made his first career NFL start at Jacksonville (9/17/17).

- Against Oakland (9/10), played as a reserve at wide receiver in his NFL debut and finished second on the team with six receptions for 69 yards. In the team's "Titans era" (1999-2017), his reception total ranks second among all rookies in Week 1 games. Only Tajaé Sharpe had more, with seven catches (9/11/16). Only Sharpe (76 yards) and Kenny Britt (85 yards on 9/10/09) had more receiving yards than Davis in a rookie Week 1 debut. Registered his first career reception and extended the Titans' opening touchdown drive with a leaping 23-yard catch down the right sideline on third-and-eight in the first quarter.
- At Jacksonville (9/17), made his first career start at wide receiver and caught one pass for four yards before leaving the game in the second quarter with an injury.
- Against Baltimore (11/5), returned to the lineup as a starter at wide receiver and snared two receptions for 28 yards. Helped set up the Titans' first touchdown of the afternoon with a 23-yard, toe-drag reception along the right sideline in the first quarter.
- At Pittsburgh (11/16), started at wide receiver and grabbed three receptions for 27 yards. Extended the Titans' first touchdown drive with a 15-yard, toe-drag reception along the sideline in the first quarter.
- At Indianapolis (11/26), started at wide receiver and tied for the team lead with four receptions for 39 yards. Hauled in a leaping 19-yard reception during the Titans' game-winning touchdown drive in the fourth quarter.
- Against Los Angeles Rams (12/24), started at wide receiver and tied for the team lead with six receptions for a team-best 91 receiving yards. Extended the Titans' opening scoring drive with a leaping, 18-yard catch on third-and-six. Hauled in a season-long 37-yard reception.
- At Kansas City (1/6), started at wide receiver and hauled in four passes for 35 yards in his first career postseason game.
- At New England (1/13), started at wide receiver and grabbed five passes for 63 yards with his first two career touchdowns. Gave the Titans a 7-0 lead with an acrobatic, one-handed 15-yard touchdown catch with 1:14 left to play in the opening quarter. Kept the Titans' final touchdown drive alive with a 17-yard catch on fourth-and-11. Got open in the corner of the end zone and hauled in an 11-yard touchdown reception with 1:55 left to play in the fourth quarter.

COLLEGE:

 In four seasons at Western Michigan (2013-16), Davis played and started 50 games. He registered 332 career receptions for 5,285 yards and 52 touchdowns, setting the Mid-American Conference record in each category and becoming the only player in FBS history with 300 catches, 5,000 yards and 50 touchdowns. His 5,285 career receiving yards were the most in FBS history, and he ended his career ranked second all-time in FBS history with 52 career receiving touchdowns (60 by Jarett Dillard). Davis' 332 career receptions ranked fourth all-time in FBS annals.

- As a senior (2016), played and started 13 games and set career highs with 97 receptions, 1,500 receiving yards and 19 touchdowns. He helped his team win the MAC and go undefeated until a Cotton Bowl loss. He had five games of 100-plus yards and six games of two or more receiving touchdowns. His receiving yardage total ranked seventh in FBS, while his reception total was eighth. Named a Biletnikoff Award semifinalist and earned All-American honors from Associated Press (first-team), FWAA (first-team), Phil Steele (first-team), USA Today, Sporting News and Sports Illustrated. Named Mid-American Conference Offensive Player of the Year. At Ball State (11/1), posted 12 catches for a WMU-record 272 yards with three touchdowns and was named MAC Player of the Week.
- As a junior (2015), played and started 13 games and caught 90 passes for 1,436 yards and 12 touchdowns. Finished fifth in the nation and second in the MAC in receiving yards, and his 6.9 receptions per game ranked third in the league and 11th nationally. He ended the season with seven consecutive 100-yard games and nine total for the year and was named first-team All-MAC.
- As a sophomore (2014), finished with 78 receptions for 1,408 yards and 15 touchdowns in 12 games (all starts). Ranked seventh in the nation and first in the MAC in receiving yards. Named first-team All-MAC and Phil Steele first-team All-MAC. Went over 100 yards receiving in eight games.
- As a freshman (2013), played and started 11 games and set WMU

freshman records for receiving yards (941), receptions (67) and 100-yard games (five). Named MAC Freshman of the Year, earned Freshman All-America honors from FWAA and College Football News, and was a second-team All-MAC selection.

• Majored in sports management at Western Michigan.

PERSONAL:

- Attended Wheaton-Warrenville (III.) High School, where he totaled 45 receptions and six receiving touchdowns as a senior. He added three touchdowns on returns and was named all-conference and all-area.
- Follow Davis on Twitter at @c_davis_81, on Instagram at @coreydavis84, and on Snapchat at coreydavis3.
- List of favorites: (TV show) "Game of Thrones"; (movie) "Friday Night Lights"; (musician) Future; (athlete as a child) Walter Payton; (food) deep dish pizza; and (song on his pregame playlist) "Over" by Drake.
- Born Corey Damon Davis on Jan. 11, 1995 in Chicago, Ill.

| 2017 Ten | | | | | | | | | | | | | AM | | | | | | |
|------------------|--------|------------|---------|--------|--------|----------|--------------|----------|----|------------------|-------|------------|--------|------------|--------|----------|------|----------|--------|
| TOIL ICII | nesse | e Titans | | | RE | CEIVING | | | | 2019 Ten | nesse | e Titans | | | RE | CEIVING | | | |
| Date | | Орр. | W/L | P/S | No | Yds | Avg | Lg | TD | Date | | Орр. | W/L | P/S | No | Yds | Avg | Lg | TD |
| Sept 10 | | Oak | L | р | 6 | 69 | 11.5 | 23 | 0 | Sept 8 | @ | Cle | W | S | 0 | 0 | - | 0 | 0 |
| Sept 17 | @ | Jax | W | S | 1 | 4 | 4.0 | 4 | 0 | Sept 15 | _ | Ind | L | p | 3 | 38 | 12.7 | 25 | 0 |
| Sept 24 | _ | Sea | W | IA | | | | | | Sept 19 | @ | Jax | L | S | 3 | 44 | 14.7 | 19 | 0 |
| Oct 1 | @ | Hou | L | IA | | | | | | Sept 29 | @ | Atl | W | S | 5 | 91 | 18.2 | 23t | 1 |
| Oct 8 | @ | Mia | L | IA | | | | | | Oct 6 | _ | Buf | L | р | 2 | 28 | 14.0 | 23 | 0 |
| Oct 16 | | Ind | W | IA | | | | | | Oct 13 | @ | Den | L | p | 3 | 36 | 12.0 | 18 | 0 |
| Oct 22 | @ | Cle | W | IA | 0 | 00 | 440 | 00 | 0 | Oct 20 | | LAC TB | W | S | 6 2 | 80 | 13.3 | 38 | 0 |
| Nov 5 | | Bal | W | S | 2 | 28 | 14.0 | 23 | 0 | Oct 27 | @ | | | S S | 4 | 9 | 4.5 | 8 | 0 |
| Nov 12 Nov 16 | @ | Cin Pit | W L | S S | 4 | 48 27 | 12.0 9.0 | 19 15 | 0 | Nov 3 Nov 10 | @ | Car KC | L W | IA | 4 | 48 | 12.0 | 18 | U |
| Nov 16 | @ @ | Ind | W | S | 3 4 | 39 | 9.0 | 19 | 0 | Nov 24 | | Jax | W | S | 2 | 29 | 14.5 | 24 | 0 |
| Dec 3 | w | Hou | W | S | 2 | 12 | 6.0 | 13 | 0 | Dec 1 | @ | Ind | W | S | 1 | 23 | 23.0 | 23 | 0 |
| Dec 3 | @ | Ari | VV L | p | 3 | 29 | 9.7 | 22 | 0 | Dec 1 | @ | Oak | W | S | 2 | 23 34 | 17.0 | 23 24 | 0 |
| Dec 10 Dec 17 | @ | SF | Ĺ | S | 3 | 28 | 9.7 | 13 | 0 | Dec 0 | • | Hou | L | р | 3 | 57 | 19.0 | 22 | 0 |
| Dec 17 | ٣ | LAR | Ī | S | 6 | 91 | 15.2 | 37 | 0 | Dec 13 | | NO | Ĺ | S | 3 | 40 | 13.3 | 22 | 0 |
| Dec 31 | | Jax | W | S | 0 | 0 | - | 0 | 0 | Dec 29 | @ | Hou | W | S | 4 | 44 | 11.0 | 16 | 0 |
| Totals | | Jun | 9-7 | 11/9 | 34 | 375 | 11.0 | 37 | 0 | Totals | | | 9-7 | 15/11 | 43 | 601 | 14.0 | 38 | 2 |
| Playoffs | | | | | • | | | | | Playoffs | | | | | | | | - | _ |
| Jan 6 | @ | KC | W | S | 4 | 35 | 8.8 | 13 | 0 | Jan 4 | @ | NE | W | S | 0 | 0 | - | 0 | 0 |
| Jan 13 | @ | NE | L | S | 5 | 63 | 12.6 | 17 | 2 | Jan 11 | @ | Bal | W | S | 1 | 3 | 3.0 | 3t | 1 |
| Totals | | | 1-1 | 2/2 | 9 | 98 | 10.9 | 17 | 2 | Jan 19 | @ | KC | L | S | 5 | 65 | 13.0 | 22 | 0 |
| | | | | | | | | | | Totals | | | 2-1 | 3/3 | 6 | 68 | 11.3 | 22 | 1 |
| 2018 Teni | nesse | | | | | CEIVING | | | | | | | | | | | | | |
| Date | _ | Орр. | W/L | P/S | No | Yds | Avg | Lg | TD | 2020 Ten | nesse | | 14/0 | D/0 | | CEIVING | | | |
| Sept 9 | @ | Mia | L | S | 6 | 62 | 10.3 | 18 | 0 | Date | | Орр. | W/L | P/S | No | Yds | Avg | Lg | TD |
| Sept 16 | | Hou | W | S | 5 | 55 | 11.0 | 18 | 0 | Sept 14 | @ | Den | W | S | 7 | 101 | 14.4 | 23 | 0 |
| Sept 23 | @ | Jax | W | S | 2 | 34 | 17.0 | 22 | 0 | Sept 20 | @ | Jax | W | S S | 3 5 | 36 69 | 12.0 | 17 | 1 0 |
| Sept 30 | @ | Phi | W | S | 9 4 | 161 | 17.9 | 51 | 1 | Sept 27 | @ | Min Buf | W | R/C | Э | 09 | 13.8 | 38 | U |
| Oct 7 Oct 14 | @ | Buf Bal | L L | S S | 4 1 | 49 24 | 12.3 24.0 | 23 24 | 0 | Oct 13 Oct 18 | | Hou | W | R/C R/C | | | | | |
| Oct 14 | @ | LAC | L | S | 3 | 24 10 | 3.3 | 24 5 | 0 | Oct 16 | | Pit | L VV | S S | 6 | 35 | 5.8 | 7 | 1 |
| Nov 5 | @ | Dal | W | S | 5 6 | 56 | 3.3 9.3 | ว 17 | 0 | Nov 1 | @ | Cin | L | S | 8 | 128 | 16.0 | 27 | 1 |
| Nov 11 | w | NE | W | S | 7 | 125 | 17.9 | 27 | 1 | Nov 8 | ٣ | Chi | W | S | 0 | 0 | 10.0 | 0 | 0 |
| Nov 18 | @ | Ind | L VV | S | 2 | 30 | 15.0 | 23 | 0 | Nov 12 | | Ind | Ľ | р | 5 | 67 | 13.4 | 20 | 0 |
| Nov 26 | @ | Hou | Ĺ | S | 4 | 96 | 24.0 | 48t | 1 | Nov 22 | @ | Bal | W | p | 5 | 113 | 22.6 | 50 | 0 |
| Dec 2 | ۳ | NYJ | W | S | 3 | 42 | 14.0 | 22 | 1 | Nov 29 | @ | Ind | W | S | 3 | 70 | 23.3 | 37 | 0 |
| Dec 6 | | Jax | W | S | 2 | 21 | 10.5 | 13 | 0 | Dec 6 | _ | Cle | Ľ | S | 11 | 182 | 16.5 | 43 | 1 |
| Dec 16 | @ | NYG | W | S | 3 | 33 | 11.0 | 17 | 0 | Dec 13 | @ | Jax | W | S | 3 | 34 | 11.3 | 19 | 0 |
| Dec 22 | - | Was | W | S | 3 | 45 | 15.0 | 16 | 0 | Dec 20 | - | Det | | - | - | - | - | - | - |
| Dec 30 | | Ind | Ĺ | S | 5 | 48 | 9.6 | 18 | 0 | Dec 27 | @ | GB | | | | | | | |
| Totals | | | 9-7 | 16/16 | 65 | 891 | 13.7 | 51 | 4 | Jan 3 | @ | Hou | | | | | | | |
| | | | | | | | | | | Totals | | | 9-4 | 11/9 | 56 | 835 | 14.9 | 50 | 4 |

| | | | | CC | DREY I | DAVIS | ' NFL | STATIS | STICS | | | | | |
|-------|------------|----|----|-----|--------|--------|-------|--------|-------|------|------|----|----|--|
| REGU | LAR SEASON | | | | RECI | EIVING | | | | RUSH | IING | | | |
| Year | Team | GP | GS | No | Yds | Avg | Lg | TD | Att | Yds | Avg | Lg | TD | |
| 2017 | Tennessee | 11 | 9 | 34 | 375 | 11.0 | 37 | 0 | 0 | 0 | - | 0 | 0 | |
| 2018 | Tennessee | 16 | 16 | 65 | 891 | 13.7 | 51 | 4 | 6 | 55 | 9.2 | 39 | 0 | |
| 2019 | Tennessee | 15 | 11 | 43 | 601 | 14.0 | 38 | 2 | 0 | 0 | - | 0 | 0 | |
| 2020 | Tennessee | 11 | 9 | 56 | 835 | 14.9 | 50 | 4 | 0 | 0 | - | 0 | 0 | |
| NFL T | otals | 53 | 45 | 198 | 2,702 | 13.6 | 51 | 10 | 6 | 55 | 9.2 | 39 | 0 | |
| PLAY | OFFS | | | | RECI | EIVING | | | | RUSH | IING | | | |
| Year | Team | GP | GS | No | Yds | Avg | Lg | TD | Att | Yds | Avg | Lg | TD | |
| 2017 | Tennessee | 2 | 2 | 9 | 98 | 10.9 | 17 | 2 | 0 | 0 | - | 0 | 0 | |
| 2019 | Tennessee | 3 | 3 | 6 | 68 | 11.3 | 22 | 1 | 0 | 0 | - | 0 | 0 | |
| NFL T | otals | 5 | 5 | 15 | 166 | 11.1 | 22 | 3 | 0 | 0 | - | 0 | 0 | |

Single-Game Highs

Receptions - 11 vs. Cleveland 12/6/20)
Receiving Yards - 182 vs. Cleveland 12/6/20)
Long Reception - 51 vs. Philadelphia (9/30/18)
Touchdowns - 1 (10 times, last vs. Cleveland 12/6/20)

Playoff Single-Game Highs

Receptions - 5 (Twice, last at Kansas City 1/19/20) Receiving Yards - 65 at Kansas City (1/19/20) Long Reception - 22 at Kansas City (1/19/20) Touchdowns - 2 at New England (1/13/18)

Additional Career Statistics

Misc. Tackles - 1 (2017), 1 (2018), 1 (2019), 1 (2020) Forced Fumble - 1 (2018)





OFFENSIVE LINEMAN = 6'3" = 316 LBS = COLLEGE: CHARLOTTE ACQUIRED: 3RD ROUND = 2019 = NFL EXPERIENCE (NFL/TITANS): 2/2 HOMETOWN: ASHBURN, VA.

GAMES PLAYED/GAMES STARTED: 26/25 (PLAYOFFS: 3/3)

2/2

PRO: The Titans selected Nate Davis in the third round (82nd overall) of the 2019 NFL Draft. The 6-foot-3-inch, 316-pounder brings quick feet and physicality to the trenches of the offensive line. The Ashburn, Va., native appeared in 13 games with 12 starts at right guard as a rookie, and also started all three postseason contests in 2019.

CAREER HIGHLIGHTS:

 As a rookie in 2019, Davis appeared in 13 games with 12 starts at right guard, assuming starting duties in Week 5. Davis also started all three playoff games.

TITANS TIDBITS:

- Growing up, Davis was 'always a pretty big kid.' He played on the offensive or defensive line during Pop Warner, and estimates that in the fourth grade he weighed around 200 pounds.
- Davis was invited to the 2019 Senior Bowl, which he credits for helping him during the draft process. He went head-to-head with defensive linemen from larger conferences, and as an athlete from a smaller conference, he credits his performance at the Senior Bowl for helping put his name into the conversation ahead of the draft.
- Davis' father purchased him a fishing rod as a child and would take him to the pond near their home in Ashburn, Va., to fish and relax.
- Davis is a car enthusiast who has a knack for identifying the year, make and model of a car. He lists his dream car as a Rolls-Royce.

CAREER TRANSACTIONS:

• The Ashburn, Va., native was selected by the Titans in the third round (82nd overall) of the 2019 NFL Draft.

SEASON RECAPS:

2020 (13/13 - Tennessee):

- At Denver (9/14), started at right guard and was a part of an offensive front that allowed the Titans to amass 377 total yards. Member of a line that allowed just one sack on 43 pass attempts.
- Against Jacksonville (9/20), started at right guard and helped the offense post 354 total yards.
- At Minnesota (9/27), started at right guard and was a member of an offensive front that allowed the Titans to collect 134 yards on the ground.
- Against Buffalo (10/13), started at right guard and was a part of an offensive line that blocked for Titans' rushers to gain 139 yards on the ground while not allowing a sack on 28 pass attempts.
- Against Houston (10/18), started at right guard and helped the offense become the first unit in NFL history to have a passer reach 350 yards (364 by Ryan Tannehill) and a rusher reach 200 yards (212 by Derrick Henry) in a game.
- Against Pittsburgh (10/25), started at right guard.
- At Cincinnati (11/1), started at right guard and blocked for Titans' rushers to gain 218 yards on 29 carries.
- Against Chicago (11/8), started at right guard.
- Against Indianapolis (11/12), started at right guard and helped open holes for Titans' ball carriers to gain 157 rushing yards on 32 carries (4.9 avg.).
- At Baltimore (11/22), started at right guard and helped open holes for Titans' ball carriers to gain 173 yards on the ground.
- At Indianapolis (11/29), started at right guard and blocked for Titans' rushers to gain 229 yards on 45 carries. Member of an offensive front that allowed just one sack on 22 pass attempts.
- Against Cleveland (12/6), started at right guard.
- At Jacksonville (12/13), started at right guard and helped open holes

for Titans' rushers to gain 249 yards on the ground, including a 215-yard performace by Derrick Henry.

2019 (13/12, 3/3): Played in 13 games with 12 starts at right guard and helped Derrick Henry lead the NFL with 1,540 rushing yards. Was inactive for the first three regular season contests. Started all three postseason contests at right guard. Appeared in his first career NFL contest at Atlanta (9/29/19). Made his first career NFL start against Buffalo (10/6/19).

- At Atlanta (9/29), made his NFL debut as a reserve at right guard. Was a part of an offensive front that did not allow a sack on 27 pass attempts, while opening holes for Titans' ball carriers to gain 138 yards on the ground.
- Against Buffalo (10/6), started his first career NFL contest at right guard.
- Against Kansas City (11/10), started at right guard and helped open holes for Titans' rushers to gain 225 yards on the ground.
- Against Jacksonville (11/24), started at right guard and blocked for Titans' ball carriers to gain 219 rushing yards.
- At Indianapolis (12/1), started at right guard and helped open holes for Derrick Henry to collect 149 rushing yards on 26 carries.
- At Oakland (12/8), started at right guard and was a part of an offensive front that blocked for Titans' ball carriers to gain 161 yards on the ground, while also not allowing a sack on 27 pass attempts.
- Against Houston (12/15), started at right guard and was a member of an offensive line that opened holes for Titans' rushers to gain 163 yards on the ground.
- Against New Orleans (12/22), started at right guard and helped the Titans amass 149 rushing yards on 26 carries.
- At Houston (12/29), started at right guard and was a part of an offensive front that blocked for Derrick Henry to amass 211 yards on the ground and become the NFL's leading rusher in 2019.
- At New England (1/4), started at right guard in his first career postseason game and was a member of an offensive front that opened holes for Derrick Henry to collect 182 yards on the ground.
- At Baltimore (1/11), started at right guard and was a part of an offensive line that blocked for Derrick Henry to collect a franchise postseason record 195 rushing yards.

COLLEGE:

- In four seasons at Charlotte (2015-18), Davis appeared in 41 career games with 37 starts. A four-year starter on the offensive line, Davis started at guard from 2015-17 before switching to right tackle for his senior season in 2018.
- As a senior (2018), appeared in eight games with seven starts at tackle.
 Blocked for the league's fifth-best rushing attack which averaged 159.9 yards per game. Helped create lanes for running back Benny LeMay to record a 1,000-yard season. Earned First Team All-C-USA recognition by Phil Steele and Second Team All-C-USA recognition by the league's coaches. Named Charlotte's Best Offensive Player for 2018 by SB Nation.
- As a junior (2017), started all 12 games at right guard. Helped the 49ers rushing offense rank eighth in C-USA, averaging 166.2 yards per game. Was part of an offensive line that ranked fifth in sacks allowed with 22. Earned Honorable Mention All-C-USA honors.
- As a sophomore (2016), saw action in nine games with eight starts at right guard and helped the 49ers run game rank sixth in C-USA averaging 176.2 yards per game. Earned Honorable Mention All-C-USA honors.
- As a freshman (2015), appeared in all 12 games with 10 starts at right guard.
- Redshirted in 2014.
- Majored in Africana studies and minored in American studies at Charlotte.

PERSONAL:

- Attended Stone Bridge (Va.) High School and was a first-team all-state and 5A North All-Region First Team lineman. Davis was a four-year letterman in high school.
- Helped lead the Bulldogs to a Liberty District Championship as a senior in 2014.
- In 2013, he was named team MVP, captain, and first-team All-Liberty conference en route to helping the Bulldogs win the Virginia AAA Div. 5 Championship.
- Has one older sister, Kimberley.
- · Son of Ken and Natalie Davis.
- Follow Davis on Twitter at @Nate_Davis73.
- Follow Davis on Instagram at @Nate.Davis64.
- List of favorites: (TV show) "Black-ish"; (movie) "The Dark Knight"; (musician) Drake; (food) chicken wings; and (dessert) ice cream.
- Born Nathaniel Matthew Eugene Davis on Sept. 23, 1996 in York, Maine.

NATE DAVIS' NFL STATISTICS

REGULAR SEASON GP Year **Team** GS 2019 Tennessee 13 12 Tennessee 2020 13 13 **NFL Totals** 26 25

PLAYOFFS


| Year | Team | GP | GS | |
|-------|-----------|----|----|--|
| 2019 | Tennessee | 3 | 3 | |
| NFL T | otals | 3 | 3 | |

Starts Breakdown:

2019 - RG 12 (Playoffs - RG 3); 2020 - RG 13

Additional Career Statistics

Misc. Tackles - 3 (2019)



12 DICKERSON

DEFENSIVE END • 6'5" • 292 LBS • COLLEGE: UCLA

ACQUIRED: FREE AGENT - 2018 • NFL EXPERIENCE (NFL/TITANS): 3/3

HOMETOWN: SAN MATEO, CALIF.

GAMES PLAYED/GAMES STARTED: 15/0 (PLAYOFFS: 3/0)

PRO: The Titans signed Matt Dickerson as a rookie free agent following the 2018 NFL Draft. He has appeared in 11 games, including three postseason contests in his first two NFL campaigns. The 6-foot-5-inch, 292-pounder is an athletic defensive lineman with good size that moves well along the line of scrimmage. In four seasons at UCLA, Dickerson saw action in 44 games and notched 97 tackles, seven tackles for loss, four passes defensed and 1.5 sacks.

TITANS TIDBITS:

- Dickerson originally committed to play for Notre Dame. However, his father, Clarence, was diagnosed with prostate cancer before he left for South Bend. Dickerson decided to stay in-state to play for the Bruins to be an hour flight from home rather than across the country. His father is in remission.
- Dickerson's father, Clarence, played college football at Henderson State (Ark.).
- Dickerson has a twin sister named Megan.

CAREER TRANSACTIONS:

- The San Mateo, Calif., native was signed by the Titans as an undrafted free agent on May 11, 2018.
- Released by the Titans on Oct. 19, 2019.
- · Signed by the Titans as a free agent on Oct. 22, 2019.
- Released by the Titans on Oct. 26, 2019.
- Signed by the Titans as a free agent on Oct. 29, 2019.

SEASON RECAPS:

2020 (7/0):

- At Denver (9/14), saw action as a reserve on the defensive front.
- Against Jacksonville (9/20), played as a reserve at defensive end.
- At Minnesota (9/27), was inactive.
- Against Buffalo (10/13), saw action as a reserve on the defensive front and tallied two tackles.
- Against Houston (10/18), was inactive.
- Against Pittsburgh (10/25), was inactive.
- At Cincinnati (11/1), was inactive.
- Against Chicago (11/8), was inactive.
- Against Indianapolis (11/12), was inactive.
- At Baltimore (11/22), entered the lineup as a reserve at defensive end and totaled two tackles.
- At Indianapolis (11/29), played as a reserve at defensive end and recorded a tackle and a quarterback pressure.
- Against Cleveland (12/6), saw action as a reserve at defensive end and tallied a tackle.
- At Jacksonville (12/13), played as a reserve at defensive end and notched a career-best three tackles.

2019 (5/0, 3/0): Saw action as a reserve in five games and posted two tackles, a quarterback pressure and a stop for loss. Was inactive for nine games. Saw action in all three postseason contests and notched a tackle.

- Against Indianapolis (9/15), played as a reserve on the defensive front and tallied a quarterback pressure.
- Against Buffalo (10/6), saw action as a reserve on the defensive front and notched a tackle.
- Against New Orleans (12/22), played as a reserve at defensive end and produced a tackle for loss. Teamed with Rashaan Evans to stonewall Latavius Murray for a one-yard loss on a rush off left guard in the final quarter.
- At New England (1/4), made his postseason debut as a reserve on the

defensive front and posted a tackle.

- At Baltimore (1/11), saw limited action as a reserve at defensive end.
- At Kansas City (1/19), played limited snaps as a reserve on the defensive front.

2018 (3/0): Played in three games as a rookie and collected three tackles. Was inactive for 12 games and did not play in another contest. Saw action in his first career NFL game at Jacksonville (9/23/18).

- At Jacksonville (9/23), made his NFL debut as a reserve at defensive end.
- Against Baltimore (10/14), played as a reserve on the defensive front and amassed a tackle.
- Against Indianapolis (12/30), saw his first action since Week 6 as a reserve on the defensive front and registered two tackles.

COLLEGE:

- Appeared in 44 games with 16 starts over four seasons at UCLA and totaled 97 tackles, seven tackles for loss, four passes defensed and 1.5 sacks
- As a senior (2017), started all seven games he saw action in before missing the remainder of the season due to injury. Recorded 21 tackles and a tackle for loss on the season. Posted a season-high five tackles three times as a senior, against Texas A&M (9/3), at Stanford (9/23) and at Arizona (10/14).
- As a junior (2016), appeared in 12 contests with eight starts along the defensive line and totaled 37 tackles and 1.5 tackles for loss. Notched a single-game career-high seven tackles at Washington State (10/15).
- As a sophomore (2015), saw action in all 13 games with one start and tallied 38 tackles, four tackles for loss, four passes defensed and a sack. Earned second-team Academic All-Conference recognition.
- As a freshman (2014), played in 12 contests as a reserve on the defensive front and on special teams. Credited with one tackle, a half tackle for loss and a half sack.
- Graduated from UCLA in 2017 with a degree in political science.

PERSONAL:

- Attended Juniperro Serra (Calif.) High School and played football for the first time as a freshman.
- Son of Clarence and Pamela Dickerson.
- His hobbies include fishing and golfing.
- Follow Dickerson on Twitter at @doublemdicky.
- Follow Dickerson on Instagram at @mattdicky.
- Born Matthew Miller Dickerson on Nov. 9, 1995 in San Francisco, Calif.

| | | | | | | | M | AT | T D | IC | K | Εŀ | 25 | 0 | N | 'S | | E | FENS | SIVE | | A£ | M | -1 | 3 Y | -G | AN | ΙE | | | | | | | | | |
|----------|--------|--------|-----|-------|--------|-----|-----|-------|-----|-----|-------|-------|------|------|----|--------|------|-----|----------|-----------|-------|-----|-------|-------|------------|-----|-------|-----|-----|---------|-------|------|------|------|--------|------|----|
| 2018 Ter | nessee | Titans | s | | | | | | | | | | | | | | | | Nov 24 | Jax | W | IA | | | | | | | | | | | | | | | |
| Date | Opp | | - | Tot S | Solo A | sst | Sk | - Yds | QBP | TFL | Int - | Yds - | TD I | D F | FF | -R - Y | ds S | SnT | Dec 1 | @ Ind | W | IA | | | | | | | | | | | | | | | |
| Sept 9 | @ Mia | LD | | | | | - | | | | | | | | | | | | Dec 8 | @ Oak | W | IA | | | | | | | | | | | | | | | |
| Sept 16 | Hou | W | | | | | | | | | | | | | | | | | Dec 15 | Hou | ï | IA | | | | | | | | | | | | | | | |
| Sept 23 | @ Jax | W | D | 0 | 0 | 0 | 0.0 | 0.0 | 0 | 0 | 0 | 0 | 0 | 0 | 0 | 0 | 0 | 0 | Dec 22 | NO | ī | p | 1 | 1 | 0 | 0.0 | 0.0 | 0 | 1 | 0 | 0 | 0 | 0 | 0 | 0 | 0 | 0 |
| Sept 30 | Phi | W | ΙÀ | | | | | | | | | | | | | | | | Dec 29 | @ Hou | W | | | • | ٠ | 0.0 | 0.0 | | · | · | • | • | • | • | • | • | ŭ |
| Oct 7 | @ Buf | L | IA | | | | | | | | | | | | | | | | Totals | 0 | 9-7 | 5/0 | 2 | 2 | 0 | 0.0 | 0.0 | 1 | 1 | 0 | 0 | 0 | 0 | 0 | 0 | 0 | 0 |
| Oct 14 | Bal | L | р | 1 | 0 | 1 | 0.0 | 0.0 | 0 | 0 | 0 | 0 | 0 | 0 | 0 | 0 | 0 | 0 | Playoffs | ; | | | | | | | | | | | | | | | | | |
| Oct 21 | @ LAC | L | ΙÀ | | | | | | | | | | | | | | | | Jan 4 | @ NE | W | р | 1 | 0 | 1 | 0.0 | 0.0 | 0 | 0 | 0 | 0 | 0 | 0 | 0 | 0 | 0 | 0 |
| Nov 5 | @ Dal | W | IA | | | | | | | | | | | | | | | | Jan 11 | @ Bal | W | p | 0 | 0 | 0 | 0.0 | 0.0 | 0 | 0 | 0 | 0 | 0 | 0 | 0 | 0 | 0 | 0 |
| Nov 11 | NE | W | IA | | | | | | | | | | | | | | | | Jan 19 | @ KC | L | p | 0 | 0 | 0 | 0.0 | 0.0 | 0 | 0 | 0 | 0 | 0 | 0 | 0 | 0 | 0 | 0 |
| Nov 18 | @ Ind | L | IA | | | | | | | | | | | | | | | | Totals | | 2-1 | 3/0 | 1 | 0 | 1 | 0.0 | 0.0 | 0 | 0 | 0 | 0 | 0 | 0 | 0 | 0 | 0 | 0 |
| Nov 26 | @ Hou | L | IA | | | | | | | | | | | | | | | | | | | | | | | | | | | | | | | | | | |
| Dec 2 | NYJ | W | IA | | | | | | | | | | | | | | | | 2020 Te | nnessee ' | Titan | S | | | | | | | | | | | | | | | |
| Dec 6 | Jax | W | IA | | | | | | | | | | | | | | | | Date | Opp | W/L | P/S | Tot S | olo A | sst | Sk | - Yds | QBP | TFL | Int - \ | Yds - | TD F | PD I | FF F | R - Yo | ds S | pΤ |
| Dec 16 | @ NYG | W | IA | | | | | | | | | | | | | | | | Sept 14 | @ Den | W | р | 0 | 0 | 0 | 0.0 | 0.0 | 0 | 0 | 0 | 0 | 0 | 0 | 0 | 0 | 0 | 0 |
| Dec 22 | Was | W | IA | | | | | | | | | | | | | | | | Sept 20 | Jax | W | p | 0 | 0 | 0 | 0.0 | 0.0 | 0 | 0 | 0 | 0 | 0 | 0 | 0 | 0 | 0 | 0 |
| Dec 30 | Ind | L | р | 2 | 2 | 0 | 0.0 | 0.0 | 0 | 0 | 0 | 0 | 0 | 0 | 0 | 0 | 0 | 0 | Sept 27 | @ Min | W | ΙÀ | | | | | | | | | | | | | | | |
| Totals | | 9-7 | 3/0 | 3 | 2 | 1 | 0.0 | 0.0 | 0 | 0 | 0 | 0 | 0 | 0 | 0 | 0 | 0 | 0 | Oct 13 | Buf | W | р | 2 | 0 | 2 | 0.0 | 0.0 | 0 | 0 | 0 | 0 | 0 | 0 | 0 | 0 | 0 | 0 |
| | | | | | | | | | | | | | | | | | | | Oct 18 | Hou | W | ΙÀ | | | | | | | | | | | | | | | |
| 2019 Ter | nessee | | - | | | | | | | | | | | | | | | | Oct 25 | Pit | L | IA | | | | | | | | | | | | | | | |
| Date | Орр | W/L | P/S | Tot S | Solo A | sst | Sk | - Yds | QBP | TFL | Int- | Yds - | TD I | PD F | FF | -R - Y | ds S | SрТ | Nov 1 | @ Cin | L | IA | | | | | | | | | | | | | | | |
| Sept 8 | @ Cle | W | IA | | | | | | | | | | | | | | | | Nov 8 | Chi | W | IA | | | | | | | | | | | | | | | |
| Sept 15 | Ind | L | р | 0 | 0 | 0 | 0.0 | 0.0 | 1 | 0 | 0 | 0 | 0 | 0 | 0 | 0 | 0 | 0 | Nov 12 | Ind | L | IA | | | | | | | | | | | | | | | |
| Sept 19 | @ Jax | L | IA | | | | | | | | | | | | | | | | Nov 22 | @ Bal | W | р | 2 | 1 | 1 | 0.0 | 0.0 | 0 | 0 | 0 | 0 | 0 | 0 | 0 | 0 | 0 | 0 |
| Sept 29 | @ Atl | W | IA | | | | | | | | | | | | | | | | Nov 29 | @ Ind | W | p | 1 | 0 | 1 | 0.0 | 0.0 | 1 | 0 | 0 | 0 | 0 | 0 | 0 | 0 | 0 | 0 |
| Oct 6 | Buf | L | р | 1 | 1 | 0 | 0.0 | 0.0 | 0 | 0 | 0 | 0 | 0 | 0 | 0 | 0 | 0 | 0 | Dec 6 | Cle | L | р | 1 | 0 | 1 | 0.0 | 0.0 | 0 | 0 | 0 | 0 | 0 | 0 | 0 | 0 | 0 | 0 |
| Oct 13 | @ Den | _ | IA | | | | | | | | | | | | | | | | Dec 13 | @ Jax | W | p | 3 | 3 | 0 | 0.0 | 0.0 | 0 | 0 | 0 | 0 | 0 | 0 | 0 | 0 | 0 | 0 |
| Oct 20 | LAC | | NOR | | | | | | | | | | | | | | | | Dec 20 | Det | | | | | | | | | | | | | | | | | |
| Oct 27 | TB | W | NOR | | | | | | | | | | | | | | | | Dec 27 | @ GB | | | | | | | | | | | | | | | | | |
| Nov 3 | @ Car | L | р | 0 | 0 | 0 | 0.0 | 0.0 | 0 | 0 | 0 | 0 | 0 | 0 | 0 | 0 | 0 | 0 | Jan 3 | @ Hou | | | | | | | | | | | | | | | | | |
| Nov 10 | KC | W | p | 0 | 0 | 0 | 0.0 | 0.0 | 0 | 0 | 0 | 0 | 0 | 0 | 0 | 0 | 0 | 0 | Totals | | 9-4 | 7/0 | 9 | 4 | 5 | 0.0 | 0.0 | 1 | 0 | 0 | 0 | 0 | 0 | 0 | 0 | 0 | 0 |
| | | | | | | | | | | | | | | | | | | | I | | | | | | | | | | | | | | | | | | |
| | | | | | | | | | | | | | | | | | | | | | | | | | | | | | | | | | | | | | |

| | | | | I | TAN | DIC | KEF | RSO | V'S I | NFL: | STA | TIST | ICS | ; | | | | | |
|-------|------------|----|----|-----|------|------|-----|-----|-------|------|-----|------|-------|----|----|-----|-------|-----|-----|
| REGU | LAR SEASON | | | TAC | KLES | | | | | | INT | ERCE | PTIOI | NS | | FUN | /IBLE | S | |
| Year | Team | GP | GS | Tot | Solo | Asst | Sk | Yds | QBP | TFL | No | Yds | Lg | TD | PD | FF | FR | Yds | SpT |
| 2018 | Tennessee | 3 | 0 | 3 | 2 | 1 | 0.0 | 0.0 | 0 | 0 | 0 | 0 | 0 | 0 | 0 | 0 | 0 | 0 | 0 |
| 2019 | Tennessee | 5 | 0 | 2 | 2 | 0 | 0.0 | 0.0 | 1 | 1 | 0 | 0 | 0 | 0 | 0 | 0 | 0 | 0 | 0 |
| 2020 | Tennessee | 7 | 0 | 9 | 4 | 5 | 0.0 | 0.0 | 1 | 0 | 0 | 0 | 0 | 0 | 0 | 0 | 0 | 0 | 0 |
| NFL T | otals | 15 | 0 | 14 | 8 | 6 | 0.0 | 0.0 | 2 | 1 | 0 | 0 | 0 | 0 | 0 | 0 | 0 | 0 | 0 |
| PLAY | OFFS | | | TAC | KLES | | | | | | INT | ERCE | PTIOI | NS | | FUN | /IBLE | S | |
| Year | Team | GP | GS | Tot | Solo | Asst | Sk | Yds | QBP | TFL | No | Yds | Lg | TD | PD | FF | FR | Yds | SpT |
| 2019 | Tennessee | 3 | 0 | 1 | 0 | 1 | 0.0 | 0.0 | 0 | 0 | 0 | 0 | 0 | 0 | 0 | 0 | 0 | 0 | 0 |
| | 1011100000 | - | | | | | | | | | | | | | | | | | |


<u>Single-Game Highs</u> Tackles - 3 at Jacksonville (12/13/20)

Quarterback Pressures - 1 (Twice, last at Indianapolis 11/29/20)

Tackles for Loss - 1 vs. New Orleans (12/22/19)

Playoff Single-Game Highs

Tackles - 1 at New England (1/4/20)





GUARD • 6'4" • 309 LBS • COLLEGE: ARIZONA STATE ACQUIRED: FREE AGENT - 2018 • NFL EXPERIENCE (NFL/TITANS): 3/2

HOMETOWN: CYPRESS, CALIF.

GAMES PLAYED/GAMES STARTED: 43/11 (PLAYOFFS: 3/0)

PRO: The Titans signed offensive lineman Jamil Douglas to the practice squad during Week 5 of the 2018 season. The 6-foot-4-inch, 309-pounder was originally drafted by the Miami Dolphins in the fourth round (114th overall) of the 2015 NFL Draft and has also spent time with the New England Patriots, Atlanta Falcons and Indianapolis Colts. He appeared in 15 games with four starts at right guard and one at center for the Titans in 2019.

CAREER HIGHLIGHTS:

- In 2019, Douglas appeared in 15 games for the Titans and made four starts at right guard and one start at center. Made his postseason debut and saw action in all three playoff contests.
- Douglas helped open holes for Derrick Henry to lead the NFL with 1,540 rushing yards in 2019.
- In 2015, rookie Douglas saw action in a career-high 16 games for the Dolphins and made a career-high six starts with four at right guard and two at center.

TITANS TIDBITS:

- First name is pronounced "Juh-MILL."
- Douglas was on the New England Patriots practice squad when the team won Super Bowl LI.

CAREER TRANSACTIONS:

- The Cypress, Calif., native was selected by the Miami Dolphins in the fourth round (114th overall) of the 2015 NFL Draft.
- Waived by the Dolphins on Sept. 3, 2016 and signed to the practice squad a day later.
- Signed by the Dolphins to the active roster off of the practice squad on Sept. 29, 2016.
- Waived by the Dolphins on Oct. 11, 2016.
- Signed by the New England Patriots to the team's practice squad on Oct. 18, 2016.
- Signed by the Patriots to a future's contract on Feb. 7, 2017.
- · Waived by the Patriots on Sept. 2, 2017.
- Signed by the Atlanta Falcons to the team's practice squad on Sept. 5, 2017.
- Signed to the Falcons active roster off of the practice squad on Dec. 29, 2017.
- · Waived by the Falcons on Sept. 2, 2018.
- Signed by the Indianapolis Colts to the practice squad on Sept. 3, 2018.
- Waived by the Colts on Sept. 10, 2018.
- Signed by the Titans to the practice squad on Oct. 3, 2018.

SEASON RECAPS:

2020 (11/0 - Tennessee): Has tied the team lead in special teams tackles once in 2020 (vs. HOU).

- At Denver (9/14), was inactive.
- Against Jacksonville (9/20), was inactive.
- At Minnesota (9/27), made his season debut as a reserve on special teams.
- Against Buffalo (10/13), saw limited action as a reserve at left guard late in the game.
- Against Houston (10/18), played as a reserve on special teams and collected a tackle after a blocked field goal in the third quarter.
- Against Pittsburgh (10/25), saw action as a reserve on special teams.
- At Cincinnati (11/1), played as a reserve on special teams and two snaps at left guard after Rodger Saffold III left the game briefly in the fourth

quarter.

- Against Chicago (11/8), saw significant action as a reserve at left guard after Rodger Saffold left the game in the second quarter with an injury.
- Against Indianapolis (11/12), saw significant action as a reserve at left guard and center while helping open holes for Titans' ball carriers to gain 157 rushing yards on 32 carries (4.9 avg.).
- At Baltimore (11/22), played as a reserve on special teams and one snap at center.
- At Indianapolis (11/29), saw action as a reserve on special teams.
- Against Cleveland (12/6), played as a reserve on special teams.
- At Jacksonville (12/13), saw action as a reserve at center late in the fourth quarter.

2019 (15/5, 3/0 - Tennessee): Played in 15 games with four starts at right guard and one start at center while helping Derrick Henry lead the NFL with 1,540 rushing yards. Dressed but did not play in one game. Saw action as a reserve in all three postseason contests.

- At Cleveland (9/8), started at right guard in his Titans debut and opened holes for Titans' ball carriers to gain 123 yards on the ground. It marked his first start since his 2015 rookie season as a member of the Miami Dolphins.
- Against Indianapolis (9/15), started at right guard.
- At Jacksonville (9/19), started at right guard.
- At Atlanta (9/29), started at right guard and was a part of an offensive front that did not allow a sack on 27 pass attempts, while opening holes for Titans' ball carriers to gain 138 yards on the ground.
- Against L.A. Chargers (10/20), entered the game as a reserve at right guard in the second quarter and helped the offense amass 403 total yards.
- Against Tampa Bay (10/27), saw significant action as a reserve at left guard after Rodger Saffold left the game in the first quarter with an injury.
- At Carolina (11/3), made his first start of the season at center.
- At New England (1/4), made his postseason debut as a reserve on special teams.

2018 (0/0 - Atlanta, Indianapolis, Tennessee): Spent the preseason with the Atlanta Falcons before being waived during roster cuts. Signed by the Indianapolis Colts to the team's practice squad during Week 1 but was waived the following week. Signed by the Titans to the practice squad during Week 5 where he spent the remainder of the season.

2017 (0/0 - New England, Atlanta): Spent the preseason with the New England Patriots before being waived during roster cuts. Signed by the Atlanta Falcons to the team's practice squad during Week 1 where he spent majority of the season. Signed to the Falcons' active roster during Week 17 but did not appear in a contest.

2016 (1/0 - Miami, New England): Began the season on the Miami Dolphins practice squad. Was signed to the active roster and appeared in one contest before being waived in Week 6. Signed by the New England Patriots to the team's practice squad in Week 7 where he spent the rest of the season.

• At Cincinnati (9/29), saw action at guard as a reserve.

2015 (16/6 - Miami): Appeared in 16 games with six starts as a rookie.At Washington (9/13), made his NFL debut and started at right guard.

COLLEGE:

• In four seasons at Arizona State (2011-14), Douglas appeared in 53 games and made 40 consecutive starts. A three-year starter, Douglas made 27 starts at guard and 13 at tackle.

- As a senior (2014), started all 13 games at left tackle after switching over from guard. Earned All-Pac-12 First Team and Phil Steele's All-Pac-12 First Team recognition.
- As a junior (2013), started all 14 games at guard and named to the All-Pac-12 Second Team.
- As a sophomore (2012), started all 13 games at guard.
- As a redshirt freshman (2011), appeared in all 13 contests.
- As a freshman (2010), redshirted.
- Graduated from Arizona State in fall 2013 with a degree in criminal justice.

PERSONAL:

- Attended Cypress (Calif.) High School where he played tight end and halfback. He caught three passes for 79 yards and one touchdown as a senior.
- · Follow Douglas on Twitter at @JamilDouglas_.
- Follow Douglas on Instagram at @jamil.
- Born Jamil Douglas on Feb. 28, 1992 in Cypress, Calif.

JAMIL DOUGLAS' NFL STATISTICS

| REGU | LAR SEASON | | | |
|-------|-------------|----|----|---|
| Year | Team | GP | GS | |
| 2015 | Miami | 16 | 6 | |
| 2016 | Miami | 1 | 0 | |
| 2017 | NE/ATL | PS | | |
| 2018 | ATL/IND/TEN | PS | | |
| 2019 | Tennessee | 15 | 5 | |
| 2020 | Tennessee | 11 | 0 | _ |
| NFL T | otals | 43 | 11 | |

PLAYOFFS


| Year | Team | GP | GS | |
|-------|-----------|----|----|--|
| 2019 | Tennessee | 3 | 0 | |
| NFL T | otals | 3 | 0 | |

Starts Breakdown:

2015 - 4 RG, 2 C; 2019 - 4 RG, 1 C

Additional Career Statistics

Fumble Recovery - 1 (2019) Special Teams Tackles - 1 (2020)





LINEBACKER • 6'1" • 240 LBS • COLLEGE: CAL POLY — SAN LUIS OBISPO ACQUIRED: UNRESTRICTED FREE AGENT (LOS ANGELES CHARGERS) - 2020 NFL EXPERIENCE (NFL/TITANS): 6/1 • HOMETOWN: MISSION VIEJO, CALIF. GAMES PLAYED/GAMES STARTED: 78/0 (PLAYOFFS: 2/0)

PRO: Nick Dzubnar is a savvy linebacker that has excelled on special teams coverage units during his NFL career. The 6-foot-1-inch, 240-pounder joined the Titans as a free agent in 2020 after spending time his first five seasons with the Chargers organization. Dzubnar, a former rookie free agent, will look to make his biggest impact as a core member of the Titans' special teams units having collected 61 special teams stops in 65 career games, as well as provide veteran depth in the linebacking corps.

CAREER HIGHLIGHTS:

- In 2019, Dzubnar appeared in all 16 games for the third time in his career, posting 12 special teams tackles.
- In 2018, Dzubnar collected 15 special teams tackles on coverage units and tied for the team lead with three special teams tackles in the 2018 postseason.
- In 2017, Dzubnar led the Chargers with a career-best 21 special teams tackles.

TITANS TIDBITS:

- Dzubnar feels he was better at hockey than football in high school. He participated as a Junior Anaheim Duck in his youth.
- Dzubnar's last name is pronounced duh-ZOOB-nar.

CAREER TRANSACTIONS:

- The Mission Viejo, Calif., native was originally signed by the San Diego Chargers as undrafted free agent on May 12, 2015.
- Waived by the Los Angeles Chargers on Sept. 4, 2017 and signed to the team's practice squad two days later.
- Signed by the Chargers to their active roster from the practice squad on Sept. 23, 2017.
- Signed by the Titans as an unrestricted free agent on March 26, 2020.

SEASON RECAPS:

2020 (13/0 - Tennessee): Leads the team with nine special teams tackles. Has led or tied for the team lead in special teams tackles three times in 2020 (vs. BUF, vs. HOU, vs. CLE).

- At Denver (9/14), made his Titans debut as a reserve at linebacker and on special teams coverage units. Collected a tackle on defense. Stuffed Melvin Gordon III for no gain on a third-and-goal rush from the one-yard line in the second quarter.
- Against Jacksonville (9/20), saw action as a reserve on special teams.
- At Minnesota (9/27), played as a reserve on special teams.
- Against Buffalo (10/13), led the team with three special teams tackles on coverage units.
- Against Houston (10/18), registered a special teams tackle on coverage units.
- Against Pittsburgh (10/25), posted a special teams tackle on coverage units
- At Cincinnati (11/1), notched a special teams tackle on coverage units.
- Against Chicago (11/8), tallied a special teams tackle on coverage units.
- Against Indianapolis (11/12), played as a reserve on special teams.
- At Baltimore (11/22), totaled a special teams tackle on coverage units.
- At Indianapolis (11/29), played as a reserve on special teams.
- Against Cleveland (12/6), tied for the team lead with a special teams stop on coverage units.
- At Jacksonville (12/13), saw action as a reserve on special teams.

2019 (16/0 - L.A. Chargers): Saw action as a reserve in all 16 games and tallied 12 tackles on special teams.

• Against Indianapolis (9/8), appeared on special teams in his 50th career

game

- At Oakland (11/7), notched two tackles on special teams.
- At Jacksonville (12/8), recorded three tackles on special teams coverage units
- Against Oakland (12/22), posted a pair of stops on special teams, reaching 60 career special teams tackles.

2018 (16/0 - L.A. Chargers): Appeared as a reserve in all 16 games and recorded 15 special teams tackles. Saw action in both postseason games and registered three special teams tackles.

- Against San Francisco (9/30), posted his third special teams tackle of the season. Provided a block on Desmond King II's 56-yard punt return at the end of the first half.
- At Pittsburgh (12/2), registered two special teams tackles, giving him 10 on the season. Threw a key block on Desmond King II's 73-yard punt return for a touchdown.
- Against Cincinnati (12/9), posted three tackles on special teams.
- At Denver (12/30), posted two special teams tackles.
- At Baltimore (1/6), made his NFL postseason debut in the wild card matchup and finished with a tackle on special teams.
- At New England (1/13), registered a pair of special teams tackles in the divisional playoff contest.

2017 (13/0 - L.A. Chargers): Appeared in 13 games as a reserve and tallied a team-high 21 special teams tackles with 13 on kickoff coverage and eight on punt coverage. Was inactive for one contest. Spent the first two weeks of the season on the Chargers' practice squad. Named Pro Football Journal second team All-AFC as a special teamer.

- At N.Y. Giants (10/8), recorded two special teams tackles on kickoff coverage and one on punt coverage.
- Against Denver (10/22), registered two special teams tackles on punt coverage, including one that forced Denver to start the ensuing drive inside the 20-yard line.
- Against Buffalo (11/19), collected a season-high five special teams tackles on kickoff coverage with one pinning the Bills inside their 20.
- Against Washington (12/10), appeared in the 30th game of his career, totaling three special teams tackles on kickoff coverage, including one that pinned Washington inside their 20. Added another special teams tackle on punt coverage.

2016 (4/0 - San Diego): Appeared in four games, finishing with six tackles. Was inactive for one contest. Suffered a season-ending injury and was placed on injured reserve on Oct.10.

• At Indianapolis (9/25), posted a career-high four tackles.

2015 (16/0 - San Diego): Appeared in all 16 games as a reserve, finishing with two assisted tackles. Led the team with 13 special teams tackles.

- At Green Bay (10/18), tied for a team high with two tackles on special teams
- Against Oakland (10/25), saw the first action of his career on defense and assisted on two tackles.

COLLEGE:

- Played four seasons (2011-14) at Cal Poly San Luis Obispo, ending his Mustang career as the second-leading tackler in school history with 414 stops.
- Added 24 tackles for loss, four sacks, seven forced fumbles, five interceptions and 15 passes defensed.
- · As a senior (2014), after setting a single-season school record with 167

tackles, earned All-America, first-team All-Big Sky and team MVP honors.

- Finished sixth in voting for the Buck Buchanan Award, which recognizes the top defensive player in Football Championship Subdivision.
- · Recognized as third-team All-Big Sky as a junior and was named honorable mention All-Big Sky as a sophomore.
- Redshirted during the 2010 campaign.
- Earned a degree in construction management from Cal Poly San Luis Obispo.

PERSONAL:


- Earned All-Orange County and All-CIF Southern Section Pac-5 honors at Mission Viejo (Calif.) High School.
- Recognized as a team captain, first-team All-League and as the league's Defensive MVP.
- Wrestled at 215 pounds and helped the school to its first league title since 1972.
- Was Senior class president and a four-year ASB member.
- · Grew up surfing, wrestling and playing hockey.
- His brother-in-law is former Chargers offensive tackle Cory Lekkerkerker.
- Follow Dzubnar on Twitter and Instagram at @NickDzubnar.
- Born Nicholas David Dzubnar on Aug. 15, 1991 in Anaheim, Calif.

| | | | | | | | | N | IIC | K | D | ZU | B | N | A | R' | S | Ш | ANS | GA | W | E- | BY | - G | A | M | Ξ | | | | | | | | | |
|------------------|----------|---------------|---|-------|-------|-----|-----|-------|-----|-----|---------|-------|----|----|------|--------|--------|----|------------------|----------------|-----|--------|----|------------|---|-----|-----|---|---|---|---|---|---|-----|---|---|
| 2020 Ten Date | nessee T | Γitans W/L | | Tot S | olo A | cct | Sk. | - Yds | QBP | TFL | Int - 1 | Vdc - | TD | חם | CC 1 | ED . V | 'de C | οT | Nov 12 | Ind | L | р | 0 | 0 | 0 | 0.0 | 0.0 | 0 | 0 | 0 | 0 | 0 | 0 | 0 0 | 0 | |
| Sept 14 | @ Den | W | p | 1 | 1 | 0 | 0.0 | 0.0 | 0 | 0 | 0 | 0 | 0 | 0 | 0 | 0 | 0 0 | 0 | Nov 22 Nov 29 | @ Bal @ Ind | W | p p | 0 | 0 | 0 | 0.0 | 0.0 | 0 | 0 | 0 | 0 | 0 | 0 | 0 0 | 0 | |
| Sept 20 | Jax | W | p | 0 | 0 | 0 | 0.0 | 0.0 | 0 | 0 | 0 | 0 | 0 | 0 | 0 | 0 | 0 | 0 | Dec 6 | Cle | L | p | 0 | 0 | 0 | 0.0 | 0.0 | 0 | 0 | 0 | 0 | 0 | 0 | 0 0 | 0 | |
| Sept 27 | @ Min | W | p | 0 | 0 | 0 | 0.0 | 0.0 | 0 | 0 | 0 | 0 | 0 | 0 | 0 | 0 | 0 | 0 | Dec 13 | @ Jax | W | p p | 0 | 0 | 0 | 0.0 | 0.0 | 0 | 0 | 0 | 0 | 0 | 0 | 0 0 | 0 | |
| Oct 13 | Buf | W | р | 0 | 0 | 0 | 0.0 | 0.0 | 0 | 0 | 0 | 0 | 0 | 0 | 0 | 0 | 0 | 3 | Dec 20 | Det | | | | | | | | | | | | | | | | |
| Oct 18 | Hou | W | р | 0 | 0 | 0 | 0.0 | 0.0 | 0 | 0 | 0 | 0 | 0 | 0 | 0 | 0 | 0 | 1 | Dec 27 | @ GB | | | | | | | | | | | | | | | | |
| Oct 25 | Pit | L | p | 0 | 0 | 0 | 0.0 | 0.0 | 0 | 0 | 0 | 0 | 0 | 0 | 0 | 0 | 0 | 1 | Jan 3 | @ Hou | | | | | | | | | | | | | | | | |
| Nov 1 | @ Cin | L | р | 0 | 0 | 0 | 0.0 | 0.0 | 0 | 0 | 0 | 0 | 0 | 0 | 0 | 0 | 0 | 1 | Totals | | 9-4 | 13/0 | 1 | 1 | 0 | 0.0 | 0.0 | 0 | 0 | 0 | 0 | 0 | 0 | 0 0 | 0 | ! |
| Nov 8 | Chi | W | p | 0 | 0 | 0 | 0.0 | 0.0 | 0 | 0 | 0 | 0 | 0 | 0 | 0 | 0 | 0 | 1 | | | | | | | | | | | | | | | | | | |

| | | | | | NIC | K DZ | UBI | NAR' | 'S N | FL S | TAT | ISTIC | CS | | | | | | |
|--------|-----------------------------------|--------|----------|------|------|------|-----|------|------|------|-----|-----------------------|-------|----|--------|--------|--------|-----|-----|
| REGUI | LAR SEASON | | | TAC | KLES | | | | | | INT | ERCE | PTIOI | NS | | FUN | /BLE | S | |
| Year | Team | GP | GS | Tot | Solo | Asst | Sk | Yds | QBP | TFL | No | Yds | Lg | TD | PD | FF | FR | Yds | SpT |
| 2015 | San Diego | 16 | 0 | 2 | 0 | 2 | 0.0 | 0.0 | 0 | 0 | 0 | 0 | - | 0 | 0 | 0 | 0 | 0 | 13 |
| 2016 | San Diego | 4 | 0 | 6 | 3 | 3 | 0.0 | 0.0 | 0 | 0 | 0 | 0 | - | 0 | 0 | 0 | 0 | 0 | 0 |
| 2017 | L.A. Charger | s 13 | 0 | 0 | 0 | 0 | 0.0 | 0.0 | 0 | 0 | 0 | 0 | - | 0 | 0 | 0 | 0 | 0 | 21 |
| 2018 | L.A. Charger | | 0 | 0 | 0 | 0 | 0.0 | 0.0 | 0 | 0 | 0 | 0 | - | 0 | 0 | 0 | 0 | 0 | 15 |
| 2019 | L.A. Charger | s 16 | 0 | 0 | 0 | 0 | 0.0 | 0.0 | 0 | 0 | 0 | 0 | - | 0 | 0 | 0 | 0 | 0 | 12 |
| 2020 | Tennessee | 13 | 0 | 1 | 1 | 0 | 0.0 | 0.0 | 0 | 0 | 0 | 0 | 0 | 0 | 0 | 0 | 0 | 0 | 9 |
| NFL To | otals | 78 | 0 | 9 | 4 | 5 | 0.0 | 0.0 | 0 | 0 | 0 | 0 | 0 | 0 | 0 | 0 | 0 | 0 | 70 |
| PLAYO | OFFS | | | TAC | KLES | | | | | | INT | ERCE | PTIOI | NS | | FUN | /IBLE | S | |
| Year | Team | GP | GS | Tot | Solo | Asst | Sk | Yds | QBP | TFL | No | Yds | Lg | TD | PD | FF | FR | Yds | SpT |
| 2018 | L.A. Charger | s 2 | 0 | 0 | 0 | 0 | 0.0 | 0.0 | 0 | 0 | 0 | 0 | - | 0 | 0 | 0 | 0 | 0 | 3 |
| NFL To | otals | 2 | 0 | 0 | 0 | 0 | 0.0 | 0.0 | 0 | 0 | 0 | 0 | - | 0 | 0 | 0 | 0 | 0 | 3 |
| | e-Game Highs es - 4 at Indiana | apolis | i (9/25/ | /16) | | | | | | | | Game Tackle | | _ | v Engl | and (1 | 1/13/1 | 9) | |

4 at Indianapolis (9/25/16)

Special Teams Tackles - 5 vs. Buffalo (11/19/17)





LINEBACKER = 6'2" = 232 LBS = COLLEGE: ALABAMA ACQUIRED: 1ST ROUND = 2018 = NFL EXPERIENCE (NFL/TITANS): 3/3

HOMETOWN: AUBURN, ALA.

GAMES PLAYED/GAMES STARTED: 44/36 (PLAYOFFS: 3/3)

PRO: The Titans traded up to select Rashaan Evans with the 22nd overall pick in the first round of the 2018 NFL Draft. The 6-foot-2 inch, 232-pound defender was identified as a playmaker that could quickly bolster the linebacking corps and develop into a leader on defense. He appeared in all but one game in his first two campaigns, including starts at inside linebacker in every game of 2019. He led the Titans defense with 139 tackles and 11 tackles for loss in his second season. At Alabama, Evans tied for a team-leading 74 tackles as a senior while helping the Crimson Tide capture a 2018 College Football Playoff National Championship title.

CAREER HIGHLIGHTS:

- In 2019, Evans started every game during the regular season and playoffs. He led the team with 139 tackles and 11 tackles for loss.
- As a rookie in 2018, Evans played in 15 games with seven starts at inside linebacker and totaled 63 tackles, six quarterback pressures, two tackles for loss and three passes defensed.

TITANS TIDBITS:

- Upon being drafted by Tennessee, Evans was reunited with former Crimson Tide teammate Derrick Henry. Henry phoned Evans immediately after he was selected with the 22nd pick to congratulate him.
- He has two pregame rituals. Evans prays before each game and pulls grass from the field early in pregame to get a feel for the turf.
- His nickname is 'Razor, because I cut up.'
- At Alabama, Evans shared the field with his brother, Alex, a member of the Crimson Tide spirit squad.
- Two of his football role models are DeMarcus Ware and Lawrence Taylor.
 He met Ware, who also is from Auburn, Ala., at the 2018 NFL Draft. He later had a chance to meet Taylor during a trip to Miami and calls each experience an "amazing moment."
- Growing up in rural Alabama, Evans would chase wild horses to work on improving his speed and athleticism.
- Evans' father, Alan, was a star running back at Auburn. Evans' mother, Chenavis, received four degrees from Auburn, including her doctorate. Evans' older sister was a cheerleader at Auburn, and despite the family ties including his cousins attending Auburn, Evans stuck with his gut and instead chose Alabama.

CAREER TRANSACTIONS:

 The Auburn, Ala., native was selected by the Titans in the first round (22nd overall) of the 2018 NFL Draft.

SEASON RECAPS:

2020 (13/13): Tied for second on the team with 79 tackles. Has led the team in tackles twice in 2020 (vs. BUF, at BAL). Has led or tied for the team lead in quarterback pressures twice in 2020 (at BAL, vs. CLE). Has tied for the team lead in passes defensed once in 2020 (at JAX).

- At Denver (9/14), started at linebacker and collected a tackle before being ejected late in the first quarter.
- Against Jacksonville (9/20), started at linebacker and posted seven tackles.
- At Minnesota (9/27), started at linebacker and registered seven tackles and a fumble recovery. Recovered a Dalvin Cook fumble that was forced by Johnathan Joseph and returned it 25 yards to the Vikings' 20-yard line setting up a Titans' field goal in the opening quarter.
- Against Buffalo (10/13), started at linebacker and led the team with eight tackles.
- Against Houston (10/18), started at linebacker and produced seven

tackles and a quarterback pressure. Combined with Jeffery Simmons to stuff David Johnson for no gain on a goalline rush in the second quarter. Shot through the line and stuffed David Johnson for no gain on a goalline rush in the fourth quarter.

- Against Pittsburgh (10/25), started at linebacker and registered five tackles and a pass defensed.
- At Cincinnati (11/1), started at linebacker and posted seven tackles. Combined with Jayon Brown to stop Samaje Perine for a one-yard loss on a rush off right guard in the fourth quarter.
- Against Chicago (11/8), started at linebacker and tallied four tackles, including a half sack and a quarterback pressure. Teamed with DaQuan Jones to drop Nick Foles for a sack early in the fourth quarter.
- Against Indianapolis (11/12), started at linebacker and collected six tackles. Finished off a goalline stand by stuffing Jordan Wilkins for no gain a fourth-down rush off right guard in the third quarter.
- At Baltimore (11/22), started at linebacker and led the team with nine tackles. Combined with Harold Landry III to stuff Lamar Jackson for no gain on a rush early in the fourth quarter.
- At Indianapolis (11/29), started at linebacker and recorded four tackles and a pass defensed. Broke up a pass intended for Zach Pascal on the first play of the fourth quarter.
- Against Cleveland (12/6), started at linebacker and tallied six tackles, including a stop for loss and a quarterback pressure. Teamed with Jeffery Simmons to stonewall Kareem Hunt for a one-yard loss on a rush up the middle in the opening stanza.
- At Jacksonville (12/13), started at linebacker and notched eight tackles and two passes defensed. Ended a Jaguars' drive by breaking up a thirdand-four pass intended for Laviska Shenault Jr. late in the first quarter. Batted down a deep pass intended for Keelan Cole Sr. in the second stanza.

2019 (16/16, 3/3): Started all 16 games at linebacker and led the team with a career-best 139 tackles and 11 stops for loss. Also posted 2.5 sacks, 11 quarterback pressures, a pass defensed and a fumble recovery he returned for a touchdown. Started all three postseason contests and recorded 22 tackles, two quarterback pressures and three stops for loss. Led the team in tackles seven times (at ATL, vs. BUF, at DEN, vs. LAC, vs. TB, at CAR, at NE). Tied for the team lead in sacks twice (vs. KC, vs. JAX).

- At Atlanta (9/29), led the team with 10 tackles, a half sack, a stop for loss and two quarterback pressures. Combined with Isaiah Mack to drop Matt Ryan for a five-yard sack in the final quarter.
- Against Buffalo (10/6), led the team with 10 tackles, including a stop for loss. Stonewalled Frank Gore for a one-yard loss in the first quarter.
- At Denver (10/13), led the team with 11 tackles. Forced the Broncos to kick a field goal by stonewalling Phillip Lindsay for no gain on a third-and-one rush in the second quarter.
- Against L.A. Chargers (10/20), led the team with 11 tackles, including a stop for loss and a quarterback pressure. Combined with Logan Ryan to stuff Melvin Gordon for a two-yard loss on a rush off right guard in the opening quarter. Combined with Jeffery Simmons to stop Gordon for no gain on first-and-goal during the final goal-line stand.
- Against Tampa Bay (10/27), led the team with a career-best 14 tackles, including a stop for loss. Shot through the line and stuffed Dare Ogunbowale for a two-yard loss on a third-and-four rush up the middle in the second quarter.
- At Carolina (11/3), led the team with 12 tackles to go along with a quarterback pressure.
- Against Kansas City (11/10), registered seven tackles, a sack, two stops for loss, two quarterback pressures and a fumble recovery he returned for

a touchdown. Stopped Darwin Thompson for a one-yard loss on a rush off left end in the second quarter. Scooped up a Damien Williams' fumble that was forced by David Long Jr. and raced 53 yards for a touchdown, his first career score, in the second stanza. Halted a Chiefs' drive by dropping Patrick Mahomes for a five-yard sack on third-and-two late in the fourth quarter.

- Against Jacksonville (11/24), notched three tackles, a sack, a stop for loss and a quarterback pressure. Dropped Nick Foles for a six-yard sack late in the fourth quarter.
- Against New Orleans (12/22), started at linebacker and produced 10 tackles, including two stops for loss. Stuffed Alvin Kamara for a one-yard loss on a rush up the middle in the first quarter. Stopped Deonte Harris for no gain on a short pass in the fourth quarter. Teamed with Matt Dickerson to stonewall Latavius Murray for a one-yard loss on a rush off left guard in the final quarter.
- At New England (1/4), started at linebacker in his first career postseason game and led the team with 12 tackles, including a team-high three tackles for loss. Stuffed Rex Burkhead for a one-yard loss on a rush off left guard in the first quarter. Combined with Jayon Brown to stonewall Sony Michel for no gain on a rush off right tackle in the opening quarter. Stopped Michel for a one-yard loss on a first-and-goal rush off left tackle during the Titans' goal-line stand in the second quarter. Shot through the line and stuffed Michel for a two-yard loss on a third-and-goal rush during the Titans' goal-line stand in the second quarter.
- At Baltimore (1/11), recorded nine tackles and two quarterback pressures.
 Stopped Mark Ingram II for no gain on a rush off right guard in the opening quarter.
- At Kansas City (1/19), started at linebacker but was in and out of the lineup because of injury. Registered a tackle on defense.

2018 (15/7): Played in 15 games with seven starts at linebacker as a rookie. Collected 63 tackles, six quarterback pressures, two tackles for loss and three passes defensed. Was inactive for one contest. Led the team in tackles twice (vs. BAL, vs. NYJ). Tied for the team lead in passes defensed once (vs. PHI). Saw action in his first career NFL game against Houston (9/16/18). Made his first career start at Jacksonville (9/23/18).

- Against Houston (9/16), made his NFL debut on special teams.
- At Jacksonville (9/23), made his first career start at linebacker and posted a tackle.
- Against Philadelphia (9/30), saw significant action as a reserve at linebacker and notched four tackles, a quarterback pressure and a pass defensed
- Against Baltimore (10/14), started at linebacker and led the team with nine tackles, including a stop for loss. Combined with Brian Orakpo to stuff Alex Collins for a one-yard loss on a rush off right end in the first quarter.
 Stopped Gus Edwards for no gain on a rush off right tackle late in the fourth quarter.
- Against New England (11/11), played as a reserve at linebacker and notched two tackles, two quarterback pressures and a pass defensed.
 Combined with Austin Johnson to stop Sony Michel for no gain on a rush up the middle in the second quarter.
- At Houston (11/26), started at linebacker and recorded seven tackles and a quarterback pressure. Halted a Texans' drive by stuffing Alfred Blue for no gain on a third-and-one rush early in the fourth quarter.
- Against N.Y. Jets (12/2), played as a reserve at linebacker and led the team with eight tackles. Stuffed Isaiah Crowell for no gain on a rush off right guard in the second quarter. Ended a Jets' drive by stonewalling Crowell for no gain on a run up the middle on third-and-two in the second stanza. Stopped Elijah McGuire for no gain on a rush off right tackle in the fourth quarter.
- Against Jacksonville (12/6), saw action as a reserve at linebacker and amassed five tackles and a quarterback pressure. Shot through the line and stonewalled Leonard Fournette for no gain on a fourth-and-goal rush from the one-yard line in the second quarter. Combined with Adoree' Jackson to stuff Carlos Hyde for a two-yard loss on a short pass in the second quarter.
- At N.Y. Giants (12/16), started at linebacker and posted five tackles, including a stop for loss and a quarterback pressure in the Titans' first shutout win since 2000. Stuffed Saquon Barkley for no gain on a rush up the middle late in the first quarter. Stonewalled Barkley for a four-yard loss on a rush off left end to begin the second half.
- Against Washington (12/22), played as a reserve at linebacker and totaled six tackles. Halted a drive by combining with Jayon Brown to stuff Adrian Peterson for no gain on a third-and-one rush off left guard in the first quarter.

• Against Indianapolis (12/30), saw action as a reserve at linebacker and registered three tackles and a pass defensed. Broke up a third-and-10 pass intended for T.Y. Hilton late in the second quarter.

COLLEGE:

- In four seasons at Alabama (2014-17), Evans appeared in 53 games with 14 starts and totaled 152 tackles, 15.0 sacks, 23.5 tackles for loss, five passes defensed, 19 quarterback hurries, two forced fumbles and two fumble recoveries. He started 14 games over his final two seasons and appeared in three CFP National Championship contests with two victories.
- As a senior (2017), played and started 12 games and tied for the team lead in tackles with 74. He led the Crimson Tide with 13 tackles for loss despite missing a pair of games due to injury. Also posted seven quarterback hurries, six sacks, three passes defensed, one forced fumble and one fumble recovery. Named First Team All-American by the AFCA, Associated Press First Team All-SEC and Second Team All-SEC by conference coaches. Chosen as one of 15 semifinalists for the Butkus Award. Tabbed to the Nagurski Trophy Preseason Watch Lists and earned Second Team Preseason All-American recognition by Phil Steele.
- As a junior (2016), saw action in 14 games with two starts in his first season at inside linebacker, entering the starting lineup after an injury to Shaun Dion Hamilton. Totaled 53 tackles, four sacks, 4.5 tackles for loss, two passes defensed, six quarterback hurries, one forced fumble and one fumble recovery.
- As a sophomore (2015), saw action in 14 games as outside linebacker and on special teams. Totaled 10 tackles, four sacks, four tackles for loss and three quarterback hurries.
- As a freshman (2014), appeared in 13 games as a true freshman and totaled 15 tackles, a sack, two tackles for loss and three quarterback hurries.
- Graduated from Alabama in December 2017 with a degree in psychology.

PERSONAL:

- Attended Auburn (Ala.) High School where he became a five-star prospect. Ranked as the No. 2 outside linebacker in the nation and No. 52 overall player by ESPN. Rated as ESPN's No. 4 player in Alabama and No. 30 player in the Southeast Region. Named First Team 6A All-State by the Alabama Sports Writers Association as a senior, and named ASWA 6A Lineman of the Year.
- As a senior, finished with 77 tackles, 17.5 sacks, five passes defensed, three forced fumbles, one fumble recovery and one blocked punt.
- Son of Chenavis and Alan Evans.
- Evans is the second oldest of five children. He has one younger brother and three sisters.
- List of favorites: (TV show) "Martin"; (movies) "Transformers"; (musicians) Green Day, Boys II Men, James Brown, Michael Jackson, Prince, Jodeci; (song on his pregame playlist) "No Heart" by 21 Savage; (athlete as a child) LeBron James; (food) chicken fettuccine; and (guilty pleasure) cheesecake.
- Follow Evans on Twitter at @616evans4.
- Follow Evans on Instagram at @r.blade_.
- Born Alan Rashaan Evans on Nov. 8, 1995 in Auburn, Ala.

| | | | | | | | R | RAS | SH | A A | N | Ξ | V | A N | S | " | D | ΕF | ENSI | VE | G | AN | Ε | -B | Y- | G٨ | M | Ξ | | | | | | | | | |
|---------|---|--------|--------|-------|-------|-----|-----|-------|-----|------------|---------|--------|------|-----|-----|----------|----------|-------|----------|-------|--------|-------|-----|-------|-----|-----|------|-------|------|------|------|---------|----|---|-------|-----|---|
| 2018 Te | nnessee | Titan: | S | | | | | | | | | | | | | | | | Dec 1 | @ Ind | W | S | 4 | 2 | 2 | 0.0 | 0.0 | 1 | 0 | 0 | 0 | 0 | 0 | 0 | 0 (|) (| 0 |
| Date | Opp | W/L | P/S | Tot S | olo A | sst | Sk | - Yds | QBP | TFL | Int - Y | 'ds -1 | TD F | D F | F F | R-Y | ds S | βpΤ | Dec 8 | @ Oak | W | S | 7 | 5 | 2 | 0.0 | 0.0 | 0 | 0 | 0 | 0 | 0 | 0 | 0 | 0 0 |) (| 0 |
| Sept 9 | @ Mia | L | IA | | | | | | | | | | | | | | | | Dec 15 | Hou | L | S | 12 | 5 | 7 | 0.0 | 0.0 | 2 | 0 | 0 | 0 | 0 | 0 | 0 | 0 0 |) (| 0 |
| Sept 16 | Hou | W | р | 0 | 0 | 0 | 0.0 | 0.0 | 0 | 0 | 0 | 0 | 0 | 0 | 0 | 0 | 0 | 0 | Dec 22 | NO | L | S | 10 | 6 | 4 | 0.0 | 0.0 | 0 | 2 | 0 | 0 | 0 | 0 | 0 | 0 0 |) (| 0 |
| Sept 23 | @ Jax | W | S | 1 | 1 | 0 | 0.0 | 0.0 | 0 | 0 | 0 | 0 | 0 | 0 | 0 | 0 | 0 | 0 | Dec 29 | @ Hou | W | S | 7 | 4 | 3 | 0.0 | 0.0 | 0 | 1 | 0 | 0 | 0 | 0 | 0 | 0 0 |) (| 0 |
| Sept 30 | Phi | W | р | 4 | 2 | 2 | 0.0 | 0.0 | 1 | 0 | 0 | 0 | 0 | 1 | 0 | 0 | 0 | 0 | Totals | | 9-7 | 16/16 | 139 | 84 | 55 | 2.5 | 13.5 | 11 | 11 | 0 | 0 | 0 | 1 | 0 | 1 53t | t (| 0 |
| Oct 7 | @ Buf | L | S | 6 | 5 | 1 | 0.0 | 0.0 | 0 | 0 | 0 | 0 | 0 | 0 | 0 | 0 | 0 | 0 | Playoffs | | | | | | | | | | | | | | | | | | |
| Oct 14 | Bal | L | S | 9 | 8 | 1 | 0.0 | 0.0 | 0 | 1 | 0 | 0 | 0 | 0 | 0 | 0 | 0 | 0 | Jan 4 | @ NE | W | S | 12 | 8 | 4 | 0.0 | 0.0 | 0 | 3 | 0 | 0 | 0 | 0 | 0 | 0 0 |) (| 0 |
| Oct 21 | @ LAC | L | S | 2 | 1 | 1 | 0.0 | 0.0 | 0 | 0 | 0 | 0 | 0 | 0 | 0 | 0 | 0 | 0 | Jan 11 | @ Bal | W | S | 9 | 8 | 1 | 0.0 | 0.0 | 2 | 0 | 0 | 0 | 0 | 0 | 0 | 0 0 |) (| 0 |
| Nov 5 | @ Dal | W | S | 4 | 2 | 2 | 0.0 | 0.0 | 0 | 0 | 0 | 0 | 0 | 0 | 0 | 0 | 0 | 0 | Jan 19 | @ KC | L | S | 1 | 0 | 1 | 0.0 | 0.0 | 0 | 0 | 0 | 0 | 0 | 0 | 0 | 0 0 |) (| 0 |
| Nov 11 | NE | W | р | 2 | 2 | 0 | 0.0 | 0.0 | 2 | 0 | 0 | 0 | 0 | 1 | 0 | 0 | 0 | 0 | Totals | | 2-1 | 3/3 | 22 | 16 | 6 | 0.0 | 0.0 | 2 | 3 | 0 | 0 | 0 | 0 | 0 | 0 0 |) (| 0 |
| Nov 18 | 26 @ Hou L S 7 4 3 0.0 0.0 1 0 0 0 0 0 0 0 0 | | | | | | | | | | | | | | | | | | | | | | | | | | | | | | | | | | | | |
| Nov 26 | 26 @ Hou L S | | | | | | | | | | | | | | | 2020 Tei | nessee 1 | itans | 3 | | | | | | | | | | | | | | | | | | |
| Dec 2 | NYJ W p 8 6 2 0.0 0.0 0 0 0 0 0 0 0 0 0 0 0 0 0 0 0 | | | | | | | | | | | | | | | Date | Opp | W/L | P/S | Tot S | Solo A | Asst | Sk | - Yds | QBP | TFL | Int- | Yds - | TD I | PD F | FF F | R - Yds | Sp | Т | | | |
| Dec 6 | Jax | W | p p | 5 | 4 | 1 | 0.0 | 0.0 | 1 | 0 | 0 | 0 | 0 | 0 | 0 | 0 | 0 | 0 | Sept 14 | @ Den | W | S | 1 | 0 | 1 | 0.0 | 0.0 | 0 | 0 | 0 | 0 | 0 | 0 | 0 | 0 0 |) (| 0 |
| Dec 16 | @ NYG | W | Š | 5 | 4 | 1 | 0.0 | 0.0 | 1 | 1 | 0 | 0 | 0 | 0 | 0 | 0 | 0 | 0 | Sept 20 | Jax | W | S | 7 | 6 | 1 | 0.0 | 0.0 | 0 | 0 | 0 | 0 | 0 | 0 | 0 | 0 0 |) (| 0 |
| Dec 22 | Was | W | р | 6 | 2 | 4 | 0.0 | 0.0 | 0 | 0 | 0 | 0 | 0 | 0 | 0 | 0 | 0 | 0 | Sept 27 | @ Min | W | S | 7 | 4 | 3 | 0.0 | 0.0 | 0 | 0 | 0 | 0 | 0 | 0 | 0 | 1 25 | 5 (| 0 |
| Dec 30 | Ind | L | p | 3 | 0 | 3 | 0.0 | 0.0 | 0 | 0 | 0 | 0 | 0 | 1 | 0 | 0 | 0 | 0 | Oct 13 | Buf | W | S | 8 | 6 | 2 | 0.0 | 0.0 | 0 | 0 | 0 | 0 | 0 | 0 | 0 | 0 0 |) (| 0 |
| Totals | | 9-7 | 15/7 | 63 | 42 | 21 | 0.0 | 0.0 | 6 | 2 | 0 | 0 | 0 | 3 | 0 | 0 | 0 | 0 | Oct 18 | Hou | W | S | 7 | 5 | 2 | 0.0 | 0.0 | 1 | 0 | 0 | 0 | 0 | 0 | 0 | 0 0 |) (| 0 |
| | | | | | | | | | | | | | | | | | | | Oct 25 | Pit | L | S | 5 | 2 | 3 | 0.0 | 0.0 | 0 | 0 | 0 | 0 | 0 | 1 | 0 | 0 0 |) (| 0 |
| 2019 Te | nnessee | Titan: | S | | | | | | | | | | | | | | | | Nov 1 | @ Cin | L | S | 7 | 3 | 4 | 0.0 | 0.0 | 0 | 0 | 0 | 0 | 0 | 0 | 0 | 0 0 |) (| 0 |
| Date | Opp | W/L | P/S | Tot S | olo A | sst | Sk | - Yds | QBP | TFL | Int - Y | 'ds - | TD F | D F | F F | R-Y | ds S | ∂pT | Nov 8 | Chi | W | S | 4 | 1 | 3 | 0.5 | 0.5 | 1 | 0 | 0 | 0 | 0 | 0 | 0 | 0 0 |) (| 0 |
| Sept 8 | @ Cle | W | S | 8 | 6 | 2 | 0.0 | 0.0 | 0 | 0 | 0 | 0 | 0 | 1 | 0 | 0 | 0 | 0 | Nov 12 | Ind | L | S | 6 | 4 | 2 | 0.0 | 0.0 | 0 | 0 | 0 | 0 | 0 | 0 | 0 | 0 0 |) (| 0 |
| Sept 15 | Ind | L | S | 6 | 4 | 2 | 0.0 | 0.0 | 0 | 1 | 0 | 0 | 0 | 0 | 0 | 0 | 0 | 0 | Nov 22 | @ Bal | W | S | 9 | 5 | 4 | 0.0 | 0.0 | 1 | 0 | 0 | 0 | 0 | 0 | 0 | 0 0 |) (| 0 |
| Sept 19 | @ Jax | L | S | 7 | 2 | 5 | 0.0 | 0.0 | 1 | 0 | 0 | 0 | 0 | 0 | 0 | 0 | 0 | 0 | Nov 29 | @ Ind | W | S | 4 | 3 | 1 | 0.0 | 0.0 | 0 | 0 | 0 | 0 | 0 | 1 | 0 | 0 0 |) (| 0 |
| Sept 29 | @ Atl | W | S | 10 | 8 | 2 | 0.5 | 2.5 | 2 | 1 | 0 | 0 | 0 | 0 | 0 | 0 | 0 | 0 | Dec 6 | Cle | L | S | 6 | 3 | 3 | 0.0 | 0.0 | 1 | 1 | 0 | 0 | 0 | 0 | 0 | 0 0 |) (| 0 |
| Oct 6 | Buf | L | S | 10 | 8 | 2 | 0.0 | 0.0 | 0 | 1 | 0 | 0 | 0 | 0 | 0 | 0 | 0 | 0 | Dec 13 | @ Jax | W | S | 8 | 6 | 2 | 0.0 | 0.0 | 0 | 0 | 0 | 0 | 0 | 2 | 0 | 0 0 |) (| 0 |
| Oct 13 | @ Den | L | S | 11 | 7 | 4 | 0.0 | 0.0 | 0 | 0 | 0 | 0 | 0 | 0 | 0 | 0 | 0 | 0 | Dec 20 | Det | | | | | | | | | | | | | | | | | |
| Oct 20 | LAC | W | S | 11 | 8 | 3 | 0.0 | 0.0 | 1 | 1 | 0 | 0 | 0 | 0 | 0 | 0 | 0 | 0 | Dec 27 | @ GB | | | | | | | | | | | | | | | | | |
| Oct 27 | TB | W | S | 14 | 6 | 8 | 0.0 | 0.0 | 0 | 1 | 0 | 0 | 0 | 0 | 0 | 0 | 0 | 0 | Jan 3 | @ Hou | | | | | | | | | | | | | | | | | |
| Nov 3 | @ Car | L | S | 12 | 9 | 3 | 0.0 | 0.0 | 1 | 0 | 0 | 0 | 0 | 0 | 0 | 0 | 0 | 0 | Totals | | 9-4 | 13/13 | 79 | 48 | 31 | 0.5 | 0.5 | 4 | 1 | 0 | 0 | 0 | 4 | 0 | 1 25 | ; (| 0 |
| Nov 10 | KC | W | S | 7 | 3 | 4 | 1.0 | 5.0 | 2 | 2 | 0 | 0 | 0 | 0 | 0 | 1 5 | 53t | 0 | | | | | | | | | | | | | | | | | | | |
| Nov 24 | Jax | W | S | 3 | 1 | 2 | 1.0 | 6.0 | 1 | 1 | 0 | 0 | 0 | 0 | 0 | 0 | 0 | 0 | | | | | | | | | | | | | | | | | | | |
| | | | | | | | | | | | | | | | | | | | | | | | | | | | | | | | | | | | | | |

| | | | | | RAS | HAA | NE | VAN | S' N | FL S | TAT | ISTI | CS | | | | | | |
|-------|------------|----|----|-----|------|------|-----|------|------|------|-----|------|------|----|----|-----|-------|-----|-----|
| REGU | LAR SEASON | | | TAC | KLES | | | | | | INT | ERCE | PTIO | NS | | FUN | /IBLE | S | |
| Year | Team | GP | GS | Tot | Solo | Asst | Sk | Yds | QBP | TFL | No | Yds | Lg | TD | PD | FF | FR | Yds | SpT |
| 2018 | Tennessee | 15 | 7 | 63 | 42 | 21 | 0.0 | 0.0 | 6 | 2 | 0 | 0 | - | 0 | 3 | 0 | 0 | 0 | 0 |
| 2019 | Tennessee | 16 | 16 | 139 | 84 | 55 | 2.5 | 13.5 | 11 | 11 | 0 | 0 | 0 | 0 | 1 | 0 | 1 | 53t | 0 |
| 2020 | Tennessee | 13 | 13 | 79 | 48 | 31 | 0.5 | 0.5 | 4 | 1 | 0 | 0 | 0 | 0 | 4 | 0 | 1 | 25 | 0 |
| NFL T | otals | 44 | 36 | 281 | 174 | 107 | 3.0 | 14.0 | 21 | 14 | 0 | 0 | 0 | 0 | 8 | 0 | 2 | 53t | 0 |
| PLAY | OFFS | | | TAC | KLES | | | | | | INT | ERCE | PTIO | NS | | FUN | /BLE | S | |
| Year | Team | GP | GS | Tot | Solo | Asst | Sk | Yds | QBP | TFL | No | Yds | Lg | TD | PD | FF | FR | Yds | SpT |
| 2019 | Tennessee | 3 | 3 | 22 | 16 | 6 | 0.0 | 0.0 | 2 | 3 | 0 | 0 | 0 | 0 | 0 | 0 | 0 | 0 | 0 |
| NFL T | otals | 3 | 3 | 22 | 16 | 6 | 0.0 | 0.0 | 2 | 3 | 0 | 0 | 0 | 0 | 0 | 0 | 0 | 0 | 0 |
| | | | | | | | | | | | | | | | | | | | |

Single-Game Highs

Tackles - 14 vs. Tampa Bay (10/27/19)

Sacks - 1 (Twice, last vs. Jacksonville 11/24/19)

Tackles for Loss - 2 (Twice, last vs. New Orleans 12/22/19)

Quarterback Pressures - 2 (Four times, vs. Houston 12/15/19)

Fumble Recovery - 1 (Twice, last at Minnesota 9/27/20)

Passes Defensed - 2 at Jacksonville (12/13/20)

Playoff Single-Game Highs

Tackles - 12 at New England (1/4/20)

Tackles For Loss - 3 at New England (1/4/20)

Additional Statistics

Touchdowns - 1, 53-yard fumble return vs. Kansas City (11/10/19)





TIGHT END = 6'2" = 246 LBS = COLLEGE: HARVARD ACQUIRED: FREE AGENT - 2018 • NFL EXPERIENCE (NFL/TITANS): 3/3 HOMETOWN: MANALAPAN, N.J.

GAMES PLAYED/GAMES STARTED: 40/2 (PLAYOFFS: 3/0)

PRO: The Titans signed Anthony Firkser during the 2018 offseason to • Against Houston (10/18), played as a reserve at tight end and led the add competition and depth to the tight end position. The 6-foot-2-inch, team with career-bests in receptions (8) and receiving yards (118) to go along with a touchdown. Totaled two catches for 30 yards during the 246-pounder out of Harvard appeared in 15 contests with one start during game-tying drive late in the fourth quarter. Gave the Titans a 7-0 lead with his second season in Tennessee in 2019. He was originally signed as a a seven-yard touchdown catch in the opening stanza. Kept the Titans' third rookie free agent by the New York Jets following the 2017 NFL Draft and touchdown drive alive with a five-yard grab on third-and-five in the second has also spent time on the Kansas City Chiefs practice squad.

CAREER HIGHLIGHTS:

- In his second season with the Titans, Firkser appeared in a career-best 15 games and posted 14 receptions for 204 yards with a touchdown.
- In 2019, Firkser made his postseason debut and appeared in all three games while leading the team with two touchdown catches. He became the first NFL player from Harvard to score a touchdown in a postseason game.
- In 2018, Firkser made his NFL debut against Houston (9/16) and scored his first career touchdown against New York Jets (12/2). He appeared in 12 contests on the season.

TITANS TIDBITS:

- · Firkser grew up playing basketball and both roller and ice hockey at elite levels and didn't begin playing football until his sophomore year of high school.
- · In the offseason, Firkser volunteers with his former high school football coach to help train and give advice to aspiring young football players in his hometown community of Manalapan, N.J.

CAREER TRANSACTIONS:

- The Manalapan, N.J., native was originally signed by the New York Jets as an undrafted free agent on May 5, 2017.
- Released by the Jets on Sept. 2, 2017.
- · Signed by the Kansas City Chiefs to the team's practice squad on Nov. 29, 2017.
- Signed by the Chiefs to a future's contract on Jan. 8, 2018.
- · Released by the Chiefs on April 30, 2018.
- · Signed by the Titans as a free agent on May 14, 2018 following a rookie minicamp tryout.
- Waived by the Titans on Sept. 17, 2018 and signed to the team's practice squad a day later.
- · Signed by the Titans to their active roster from the practice squad on Oct. 9, 2018.

SEASON RECAPS:

2020 (13/1 - Tennessee): Ranks third on the team with a career-high 35 receptions and fourth on the squad with a career-best 338 receiving yards. Registered a career-best eight receptions and 113 receiving yards against Houston (10/18/20). Has led the team lead in receptions once in 2020 (vs. HOU). Has led the team in receiving yards once in 2020 (vs. HOU).

- At Denver (9/14), saw action as a reserve at tight end and hauled in two receptions for five yards.
- · Against Jacksonville (9/20), played as a reserve at tight end and snared four catches for 45 yards. Extended the Titans' second touchdown drive with a 14-yard grab on third-and-six in the first quarter. Hauled in a 16-yard pass setting up a 51-yard Stephen Gostkowski field goal as time expired in the first half. Drew a key pass interference penalty on third-and-five during during the game-winning scoring drive in the fourth quarter.
- At Minnesota (9/27), saw action as a reserve at tight end.
- Against Buffalo (10/13), started at tight end and hauled in three passes for 19 yards. Kept the Titans' third touchdown drive alive with a 12-yard catch on third-and-four in the second quarter.

- quarter. Hauled in a career-long 45-yard reception over the middle in the third quarter. • Against Pittsburgh (10/25), saw action as a reserve at tight end and
- caught two passes for seven vards.
- At Cincinnati (11/1), played as a reserve at tight end and collected two receptions for 36 yards.
- Against Chicago (11/8), saw action as a reserve at tight end and caught three passes for 19 yards. Extended the Titans' first touchdown drive with a nine-yard catch on third-and-seven in the second quarter. Extended the Titans' final touchdown drive with a 12-yard reception on third-and-four in the final stanza.
- Against Indianapolis (11/12), played as a reserve at tight end and caught one pass for five yards. Kept a Titans' scoring drive alive with a five-yard catch on third-and-two early in the second quarter.
- At Baltimore (11/22), saw action as a reserve at tight end and hauled in four receptions for 33 yards. Hauled in a 12-yard catch on third-and-10 late in the third quarter to extend a Titans' scoring drive.
- At Indianapolis (11/29), played as a reserve at tight end.
- Against Cleveland (12/6), saw action as a reserve at tight end and grabbed five receptions for 51 yards. Extended a Titans' touchdown drive in the fourth quarter with a six-yard grab on third-and-five.
- At Jacksonville (12/13), played as a reserve at tight end and caught one pass for five yards.

2019 (15/1, 3/0 - Tennessee): Saw action in 15 games with one start at tight end and hauled in 14 passes for 204 yards with a touchdown. Was inactive for one contest. Played as a reserve in all three postseason games and snared three receptions for 45 yards with a team-best two receiving touchdowns. Tied for the team lead in receptions twice in 2019 (at IND, at NE). Led the team in receiving yards once in 2019 (at NE).

- At Denver (10/13), played as a reserve at tight end and snared one reception for 25 yards. Made a leaping 25-yard grab over the middle on third-and-12 late in the fourth quarter.
- Against L.A. Chargers (10/20), saw action as a reserve at tight end and hauled in one pass for 27 yards. Helped set up a Titans' touchdown with a 27-yard catch late in the third stanza.
- Against Tampa Bay (10/27), played as a reserve at tight end and hauled in three receptions for 43 yards.
- Against Kansas City (11/10), played as a reserve at tight end and snared three receptions for 36 yards with a touchdown. Cut the Chiefs' lead to 10-7 with a diving nine-yard touchdown catch in the second quarter. Set up the game-winning score with a 20-yard grab over the middle with less than a minute remaining in the fourth quarter.
- At Indianapolis (12/1), saw action as a reserve at tight end and tied for the team lead with three catches for 22 yards. Extended the Titans' opening touchdown drive with a four-yard grab on third-and-two in the first quarter.
- At Oakland (12/8), played as a reserve at tight end and hauled in one reception for 39 yards. Set up a Titans' field goal attempt with a career-long 39-yard reception late in the second quarter.
- Against Houston (12/15), made his first career start at tight end and posted one catch for seven yards.
- At New England (1/4), played as a reserve at tight end in his postseason debut and tied for the team lead with two catches for a team-best 23 yards

and a touchdown. Became the first NFL player from Harvard to score a touchdown in a postseason game. Gave the Titans a 7-3 lead with a 12-yard touchdown grab on third-and-10 in the first quarter. Converted a key third-and-eight with an 11-yard catch along the sideline allowing the offense to run more clock late in the fourth quarter.

• At Kansas City (1/19), played as a reserve at tight end and snared a touchdown. Cut the Chiefs' lead to 35-24 with a 22-yard touchdown reception in the final quarter.

2018 (12/0 - Tennessee): Played in 12 games in his first season with the Titans. Collected 19 receptions for 225 yards with a touchdown. Was inactive for one contest. Spent three weeks on the team's practice squad early in the season. Tied for the team lead in receptions twice in 2018 (vs. BAL, vs. NYJ). Tied for the team lead in receiving yards once in 2018 (at IND). Saw action in his first career NFL game against Houston (9/16/18). Registered his first career touchdown against N.Y. Jets (12/2/18).

- Against Houston (9/16), made his NFL debut as a reserve tight end and on special teams.
- Against Baltimore (10/14), played as a reserve at tight end and tied for the team lead with two receptions for 25 yards. Snared his first career reception on an 18-yard pass on third-and-six in the second quarter.
- Against New England (11/11), saw action as a reserve at tight end and hauled in one reception for 11 yards. Extended the Titans' third touchdown drive with a leaping, 11-yard grab on third-and-two late in the second quarter.
- At Indianapolis (11/18), played as a reserve at tight end and tied for the team lead with 44 receiving yards on three catches. Extended the Titans' touchdown drive with a 28-yard reception on third-and-eight in the fourth quarter.
- At Houston (11/26), saw action as a reserve at tight end and set career highs with four receptions and 52 receiving yards.
- Against N.Y. Jets (12/2), played as a reserve at tight end and snared three catches for 42 yards with his first career touchdown. Cut the Jets' lead to 16-6 with his first career touchdown, a 12-yard reception, just before halftime. Hauled in a 25-yard catch during the Titans' game-winning touchdown drive.
- Against Jacksonville (12/6), saw action as a reserve at tight end and snagged three passes for 27 yards. Kept the Titans' initial touchdown drive of the second half alive with a 10-yard catch on third-and-eight in the third quarter.
- Against Washington (12/22), saw action as a reserve at tight end and hauled in two receptions for 16 yards. Kept the Titans' second scoring drive alive with a 12-yard catch-and-run reception on third-and-11 in the second quarter.

2017 (0/0 - Kansas City): Spent training camp with the Jets but was released prior to the start of the regular season. Signed to the Chiefs practice squad for the final five weeks of the regular season and during the playoffs.

COLLEGE:

 Appeared in 29 games with 24 starts over four seasons at Harvard (2013-16) and caught 99 passes for 1,559 yards and 14 touchdowns. Ranks 12th

all-time in school history in receptions, ninth all-time in receiving yards and sixth all-time in touchdown receptions. Named to the All-Ivy League second team as both a junior and sophomore.

- As a senior (2016), started all 10 games for Harvard and made 45 receptions for 702 yards and seven touchdowns.
- As a junior (2015), started nine games and caught 22 passes for 372 yards and three touchdowns. Named to the All-Ivy League second team for the second consecutive season.
- As a sophomore (2014), appeared in 10 games for Harvard and made 32 catches for 485 yards and four touchdowns. Tied for first on the team in touchdown receptions and ranked second on the squad in both catches and vards. Named to the All-Ivv second team.
- As a freshman (2013), did not see game action.
- Graduated from Harvard in 2017 with a degree in applied mathematics.

PERSONAL

- Attended Manalapan (N.J.) High School, where he was named All-Shore
 Offensive Player of the Year as a senior wide receiver. Also was a two-time
 All-Shore first team selection.
- Set Manalapan's records in receptions (110), receiving yards (2,118) and touchdown receptions (19).
- Was also a four-year letter winner in basketball.
- He enjoys pencil drawings, jigsaw puzzles and playing online collectible card games.
- Brother, Josh, played football at Wagner.
- Son of Alex and Donna Firkser.
- Follow Firkser on Instagram at @asapfirk.
- Born Anthony Paul Firkser on Feb. 19, 1995 in Manalapan, N.J.

| | | | | | 1 | ANTH | ONY | FIR | KSEF | r's g/ | AM | E-B | Y-G | AME | | | | | |
|-----------|-------|----------|----------|------|----|---------|------|-----|------|----------|-----------|------|-----|------|----|---------|------|-----|----|
| 2018 Teni | nesse | e Titans | | | RE | CEIVING | | | | Nov 24 | | Jax | W | р | 0 | 0 | - | 0 | 0 |
| Date | | Opp. | W/L | P/S | No | Yds | Avq | Lq | TD | Dec 1 | @ | Ind | W | p | 3 | 22 | 7.3 | 13 | 0 |
| Sept 9 | @ | Mia | L | IA | | | | | | Dec 8 | @ | Oak | W | р | 1 | 39 | 39.0 | 39 | 0 |
| Sept 16 | | Hou | W | р | 0 | 0 | - | 0 | 0 | Dec 15 | | Hou | L | S | 1 | 7 | 7.0 | 7 | 0 |
| Sept 23 | @ | Jax | W | PS | | | | | | Dec 22 | | NO | L | р | 0 | 0 | - | 0 | 0 |
| Sept 30 | | Phi | W | PS | | | | | | Dec 29 | @ | Hou | W | р | 1 | 5 | 5.0 | 5 | 0 |
| Oct 7 | @ | Buf | L | PS | | | | | | Totals | | | 9-7 | 15/1 | 14 | 204 | 14.6 | 39 | 1 |
| Oct 14 | | Bal | L | р | 2 | 25 | 12.5 | 18 | 0 | Playoffs | | | | | | | | | |
| Oct 21 | @ | LAC | L | р | 0 | 0 | - | 0 | 0 | Jan 4 | @ | NE | W | р | 2 | 23 | 11.5 | 12t | 1 |
| Nov 5 | @ | Dal | W | р | 0 | 0 | - | 0 | 0 | Jan 11 | @ | Bal | W | р | 0 | 0 | - | 0 | 0 |
| Nov 11 | | NE | W | р | 1 | 11 | 11.0 | 11 | 0 | Jan 19 | @ | KC | L | р | 1 | 22 | 22.0 | 22t | 11 |
| Nov 18 | @ | Ind | L | р | 3 | 44 | 14.7 | 28 | 0 | Totals | | | 2-1 | 3/0 | 3 | 45 | 15.0 | 22t | 2 |
| Nov 26 | @ | Hou | L | р | 4 | 52 | 13.0 | 20 | 0 | | | | | | | | | | |
| Dec 2 | | NYJ | W | р | 3 | 42 | 14.0 | 25 | 1 | 2020 Ten | nesse | | | | | CEIVING | | | |
| Dec 6 | | Jax | W | р | 3 | 27 | 9.0 | 16 | 0 | Date | | Орр. | W/L | P/S | No | Yds | Avg | Lg | TD |
| Dec 16 | @ | NYG | W | р | 0 | 0 | - | 0 | 0 | Sept 14 | @ | Den | W | р | 2 | 5 | 2.5 | 6 | 0 |
| Dec 22 | | Was | W | р | 2 | 16 | 8.0 | 12 | 0 | Sept 20 | | Jax | W | р | 4 | 45 | 11.3 | 16 | 0 |
| Dec 30 | | Ind | L | р | 1 | 8 | 8.0 | 8 | 0 | Sept 27 | @ | Min | W | р | 0 | 0 | - | 0 | 0 |
| Totals | | | 9-7 | 12/0 | 19 | 225 | 11.8 | 28 | 1 | Oct 13 | | Buf | W | S | 3 | 19 | 6.3 | 12 | 0 |
| | | _ | | | | | | | | Oct 18 | | Hou | W | р | 8 | 113 | 14.1 | 45 | 1 |
| 2019 Teni | nesse | | | | | CEIVING | | | | Oct 25 | | Pit | L | р | 2 | 7 | 3.5 | 4 | 0 |
| Date | _ | Орр. | W/L | P/S | No | Yds | Avg | Lg | TD | Nov 1 | @ | Cin | L | р | 2 | 36 | 18.0 | 26 | 0 |
| Sept 8 | @ | Cle | W | р | 0 | 0 | - | 0 | 0 | Nov 8 | | Chi | W | р | 3 | 19 | 6.3 | 12 | 0 |
| Sept 15 | _ | Ind | L | р | 0 | 0 | - | 0 | 0 | Nov 12 | | Ind | L | р | 1 | 5 | 5.0 | 5 | 0 |
| Sept 19 | @ | Jax | L | р | 0 | 0 | - | 0 | 0 | Nov 22 | @ | Bal | W | р | 4 | 33 | 8.3 | 12 | 0 |
| Sept 29 | @ | Atl | W | IA | • | • | | | • | Nov 29 | @ | Ind | W | р | 0 | 0 | - | 0 | 0 |
| Oct 6 | | Buf | L | p | 0 | 0 | - | 0 | 0 | Dec 6 | | Cle | L | р | 5 | 51 | 10.2 | 14 | 0 |
| Oct 13 | @ | Den | L \// | p | 1 | 25 | 25.0 | 25 | 0 | Dec 13 | @ | Jax | W | р | 1 | 5 | 5.0 | 5 | 0 |
| Oct 20 | | LAC | W | p | | 27 | 27.0 | 27 | 0 | Dec 20 | | Det | | | | | | | |
| Oct 27 | | TB | W | p | 3 | 43 | 14.3 | 23 | 0 | Dec 27 | @ | GB | | | | | | | |
| Nov 3 | @ | Car | L | p | 0 | 0 | 40.0 | 0 | 0 | Jan 3 | @ | Hou | | | | | | | |
| Nov 10 | | KC | W | р | 3 | 36 | 12.0 | 20 | 1 | Totals | | | 9-4 | 13/1 | 35 | 338 | 9.7 | 45 | 1 |
| | | | | | | | | | | - | | | | | | | | | |

| | | | | ANTHO | ONY F | IRKSE | R'S N | IFL ST | ATISTI | CS | | | | |
|-------|-------------|----|----|-------|-------|--------|-----------|--------|--------|------|------|----|----|--|
| REGU | LAR SEASON | | | | REC | EIVING | | | | RUSH | IING | | | |
| Year | Team | GP | GS | No | Yds | Avg | Lg | TD | Att | Yds | Avg | Lg | TD | |
| 2017 | Kansas City | | | | | Pr | actice So | quad | | | | | | |
| 2018 | Tennessee | 12 | 0 | 19 | 225 | 11.8 | 28 | 1 | 0 | 0 | - | 0 | 0 | |
| 2019 | Tennessee | 15 | 1 | 14 | 204 | 14.6 | 39 | 1 | 0 | 0 | - | 0 | 0 | |
| 2020 | Tennessee | 13 | 1 | 35 | 338 | 9.7 | 45 | 1 | 0 | 0 | - | 0 | 0 | |
| NFL T | otals | 40 | 2 | 68 | 767 | 11.3 | 45 | 3 | 0 | 0 | - | 0 | 0 | |
| PLAY | OFFS | | | | REC | EIVING | | | | RUSH | IING | | | |
| Year | Team | GP | GS | No | Yds | Avg | Lg | TD | Att | Yds | Avg | Lg | TD | |
| 2019 | Tennessee | 3 | 0 | 3 | 45 | 15.0 | 22t | 2 | 0 | 0 | - | 0 | 0 | |
| NFL T | otals | 3 | 0 | 3 | 45 | 15.0 | 22t | 2 | 0 | 0 | - | 0 | 0 | |

Single-Game Highs
Receptions - 8 vs. Houston (10/18/20) Receiving Yards - 113 vs. Houston (10/18/20) Long Reception - 45 vs. Houston (10/18/20)

Touchdowns - 1 (Three times, last vs. Houston 10/18/20)

Playoff Single-Game Highs

Receptions - 2 at New England (1/4/20) Receiving Yards - 23 at New England (1/4/20) Long Reception - 22t at Kansas City (1/19/20) Touchdowns - 1 (Twice, last at Kansas City 1/19/20)





GAMES PLAYED/GAMES STARTED: 17/1 (PLAYOFFS: 1/0)

PRO: The Titans signed D'Onta Foreman to the practice squad during Week 4 of the 2020 season to bring depth and experience to the running back corps. The 6-foot-1-inch, 236-pounder was originally drafted by the Houston Texans in the third round (89th overall) of the 2017 NFL Draft. The University of Texas product has appeared in 11 NFL contests with one start over two seasons (2017-18) for the Texans and posted 326 rushing yards on 85 carries with two rushing touchdowns, as well as eight catches for 111 yards with a receiving score. The Texas City, Texas native has also spent time with the Indianapolis Colts prior to arriving in Tennessee.

TITANS TIDBITS:

- Foreman was a consensus All-American in 2016, making him the first Texas running back to earn those honors since Ricky Williams in 1998. Foreman also won the 2016 Doak Walker Award, the 2016 Earl Campbell Tyler Rose Award, and was a 2016 Heisman Trophy candidate.
- His twin brother, Armanti, was a wide receiver for the Longhorns.
- Foreman's son, D'Onta Jr., was born prematurely in September 2016 and passed away on Nov. 5, 2016 due to an intestinal infection. On the day of his passing, Foreman carried Texas to a road win at Texas Tech and rushed 33 times for 341 yards and three touchdowns, all career-high marks. "It was just something about that game, it was like, 'I'm doing it for my son. I'm leaving it all out here," Foreman said.
- Foreman founded the D'Onta Foreman Family Foundation, which advocates for fathers to become more involved in their children's lives.

CAREER TRANSACTIONS:

- The Texas City, Texas native was originally selected by the Houston Texans in the third round (89th overall) of the 2017 NFL Draft.
- Waived by the Texans on Aug. 4, 2019.
- Claimed off of waivers by the Indianapolis Colts on Aug. 5, 2019.
- · Waived by the Colts on Aug. 24, 2019.
- Signed by the Titans to the team's practice squad on Sept. 29, 2020.
- Activated from the practice squad to the active roster standard elevation on Oct. 31, 2020.
- Signed by the Titans to their active roster from the practice squad on Nov. 7. 2020.

SEASON RECAPS:

2020 (6/0 - Tennessee):

- At Cincinnati (11/1), made his Titans debut as a reserve at running back and rushed five times for 37 yards. It was his first appearance in an NFL contest since 2018.
- Against Chicago (11/8), played as a reserve at running back and carried the ball fives times for 11 yards.
- Against Indianapolis (11/12), saw action as a reserve at running back and rushed seven times for 18 yards while adding a touchdown reception.
 Gave the Titans and early 7-0 lead with a five-yard touchdown catch in the right flat in the opening stanza.
- At Baltimore (11/22), saw limited action at running back and rushed once for one yard.
- At Indianapolis (11/29), played as a reserve at running back and rushed four times for 28 yards.
- Against Cleveland (12/6), saw action as a reserve on special teams.
- At Jacksonville (12/13), was inactive.

2019 (0/0 - Indianapolis): Spent a portion of training camp with the Colts before being waived-injured.

- **2018 (1/0; 1/0 Houston):** Appeared in one game and one postseason contest while with the Houston Texans. Finished with two receptions for 28 yards and one touchdown, and rushed seven times for -1 yard in the regular season. Carried the ball once for three yards in the playoffs. Was on the physically unable to perform list Weeks 1-13. Was inactive for Weeks 14-15 and Week 17.
- At Philadelphia (12/23), caught two passes for 28 yards and one touchdown, his first career receiving score, in his season debut.
- Against Indianapolis on Wild Card Weekend (1/5/19), carried the ball once for three yards.
- **2017 (10/1 Houston):** Saw action in 11 games with one start as a rookie before being placed on injured reserve. Rushed 78 times for 327 yards and two touchdowns, and caught six passes for 83 yards.
- Against Jacksonville (9/10), made his NFL debut and carried the ball once for four yards.
- At New England (9/24), tallied eight rushes for 25 yards and made two catches for a career-best 65 yards. Led the team with 90 all-purpose yards.
- Against Tennessee (10/1), recorded a career-high 13 carries for 45 yards.
- Against Cleveland (10/15), carried the ball 12 times for 59 yards including a career-long 39-yard gain.
- At Los Angeles Rams (11/12), made his first career start and rushed seven times for 18 yards.
- Against Arizona (11/19), carried the ball 10 times for a career-high 65 yards and two touchdowns. Also caught three passes for 15 yards.

COLLEGE:

- Played in 28 games with 10 starts over three seasons at the University of Texas (2014-16). Totaled 433 carries for 2,782 yards and 20 touchdowns as a Longhorn. His 2,782 rushing yards ranks ninth in school history. Posted 15 career 100-yard rushing games, including a school-best 13 consecutive performances to end his career at Texas. Added 13 receptions for 146 yards.
- As a junior (2016), appeared in 11 games with 10 starts and carried the ball 323 times for 2,028 yards and 15 touchdowns. Posted 100-yard rushing games in all 11 contests. Added seven catches for 75 yards. His 2,028 rushing yards were the second-most in program history and in the top 20 for most in a single season in NCAA history. Was a consensus All-American, making him the first Texas running back to earn that honor since Ricky Williams in 1998. Awarded the 2016 Doak Walker Award, the 2016 Earl Campbell Tyler Rose Award, and finished eighth in Heisman Trophy voting. Was a unanimous first-team All-Big 12 selection by conference coaches and Associated Press. Earned first-team All-American recognition by Associated Press, Sporting News, Football Writers Association of America, American Football Coaches Association, ESPN.com, Sports Illstrated, FOX Sports, CBS Sports, Phil Steele and USA Today.
- As a sophomore (2015), saw action in 10 games and rushed 95 times for 681 yards and five touchdowns. Added five receptions for 64 yards.
 Finished eighth in the Big 12 with a team-high 681 rush yards. Ranked seventh in the league with four 100-yard games. Earned second-team Academic All-Big 12 recognition.
- As a true freshman (2014), played in seven games as a reserve and on special teams. Rushed 15 times for 73 yards and caught one seven-yard pass.

PERSONAL:

• Attended Texas City (Texas) High School where he rushed for 4,382 yards and 61 touchdowns in his career.

- Four-time district honoree and named second-team 4A All-State as a running back by the Associated Press as a senior in 2013 after rushing for 2,102 yards and 31 touchdowns on 202 carries.
- Shared District 24-4A MVP honors with his twin brother, Armanti, in 2013.
- Tabbed first-team All-District 24-4A as a running back and second-team All-District 24-4A as a linebacker as a junior in 2012. Rushed 112 times for 1,073 and 18 touchdowns.
- Ranked as the No. 67 running back nationally and No. 143 player in Texas by 247 Sports.
- Has one brother, Armanti.
- Has a daughter, Nike, and a son, Master.
- Son of Derrick Foreman and Shawn Smith.
- Follow Foreman on Twitter @D33_foreman and Instagram at @iamdeeforeman.
- Born D'Onta Foreman on April 24, 1996 in Texas City, Texas.

| 2017 Ho | usto | n Texa | ns | | RUS | HING | | | R | ECEIV | ING | | | | Nov 26 | | Ten | W F | PUP | | | | | | ı | | | | |
|---------|------|------------|------------|------|-----|----------|----------|---------|---------|-------|---------|------|----|----|----------|-----|-----|------|-----|-----|-----|-------|----|----|----|-----|--------|-----|----|
| Date | | Орр | W/L | P/S | Att | Yds | Avg | Lg | TD | No | Yds | Avg | Lg | TD | Dec 2 | | Cle | W F | PUP | | | | | | | | | | |
| Sept 10 | | Jax | L | р | 1 | 4 | 4.0 | 4 | 0 | 0 | 0 | - | - | 0 | Dec 9 | | Ind | L | IA | | | | | | | | | | |
| Sept 14 | @ | Cin | W | р | 12 | 40 | 3.3 | 9 | 0 | 0 | 0 | - | - | 0 | Dec 15 | @ | NYJ | W | IA | | | | | | | | | | |
| Sept 24 | @ | NE | L | р | 8 | 25 | 3.1 | 5 | 0 | 2 | 65 | 32.5 | 34 | 0 | Dec 23 | @ | Phi | L | р | 7 | -1 | -0.1 | 2 | 0 | 2 | 28 | 14.0 | 20t | 1 |
| Oct 1 | | Ten | W | р | 13 | 45 | 3.5 | 16 | 0 | 0 | 0 | - | - | 0 | Dec 30 | | Jax | W | IA | | | | | | | | | | |
| Oct 8 | | KC | L | р | 4 | 34 | 8.5 | 25 | 0 | 1 | 3 | 3.0 | 3 | 0 | Totals | | | 11-5 | 1/0 | 7 | -1 | -0.1 | 2 | 0 | 2 | 28 | 14.0 | 20t | 1 |
| Oct 15 | | Cle | W | р | 12 | 59 | 4.9 | 39 | 0 | 0 | 0 | - | - | 0 | | | | | | | | | | | | | | | |
| Oct 29 | @ | Sea | L | р | 0 | 0 | - | - | 0 | 0 | 0 | - | - | 0 | Playoffs | | | | | | | | | | | | | | |
| Nov 5 | | Ind | L | р | 11 | 37 | 3.4 | 8 | 0 | 0 | 0 | - | - | 0 | Date | | Орр | W/L | P/S | Att | Yds | Avg | Lg | TD | No | Yds | Avg | Lg | TD |
| Nov 12 | @ | LAR | L | S | 7 | 18 | 2.6 | 6 | 0 | 0 | 0 | - | - | 0 | Jan 5 | | Ind | L | р | 1 | 3 | 3.0 | 3 | 0 | 0 | 0 | - | - | |
| Nov 19 | | Ari | W | р | 10 | 65 | 6.5 | 34t | 2 | 3 | 15 | 5.0 | 8 | 0 | Totals | | | 0-1 | 1/0 | 1 | 3 | 3.0 | 3 | 0 | 0 | 0 | - | - | 0 |
| Nov 27 | @ | Bal | L | | Pl | laced or | n injure | ed rese | erve on | Nov. | 22, 201 | 7 | | | | | | | | | | | | | | | | | |
| Dec 3 | @ | Ten | L | | | | | | | | | | | | 2020 Ten | nes | | | | | | SHING | | | | | ECEIVI | | |
| Dec 10 | _ | SF | L | | | | | | | | | | | | Date | | Орр | W/L | | Att | Yds | Avg | Lg | TD | No | Yds | Avg | Lg | TD |
| Dec 17 | @ | Jax | L | | | | | | | | | | | | Oct 13 | | Buf | W | PS | | | | | | | | | | |
| Dec 25 | _ | Pit | L | | | | | | | | | | | | Oct 18 | | Hou | W | PS | | | | | | | | | | |
| Dec 31 | @ | Ind | L | | | | | | | | | | | | Oct 25 | _ | Pit | L | PS | | | | | | | | | | |
| Totals | | | 4-12 | 10/1 | 78 | 327 | 4.2 | 39 | 2 | 6 | 83 | 13.8 | 34 | 0 | Nov 1 | @ | | L | р | 5 | 37 | 7.4 | 15 | 0 | 0 | 0 | - | 0 | 0 |
| 004011 | | _ | | | _ | | _ | | | _ | | | | | Nov 8 | | Chi | W | р | 5 | 11 | 2.2 | 3 | 0 | 0 | 0 | - | 0 | 0 |
| 2018 Ho | usto | | | | | RUSHIN | | | | | ECEIVI | | | | Nov 12 | _ | Ind | L | р | 7 | 18 | 2.6 | 8 | 0 | 1 | 5 | 5.0 | 5t | 1 |
| Date | _ | Opp | W/L | | Att | Yds | Avg | Lg | TD | No | Yds | Avg | Lg | TD | Nov 22 | @ | Bal | W | р | 1 | 1 | 1.0 | 1 | 0 | 0 | 0 | - | 0 | 0 |
| Sept 9 | _ | NE | L P | | | | | | | | | | | | Nov 29 | @ | Ind | W | р | 4 | 28 | 7.0 | 12 | 0 | 0 | 0 | - | 0 | 0 |
| Sept 16 | @ | Ten | L P | | | | | | | | | | | | Dec 6 | | Cle | L | р | 0 | 0 | - | 0 | 0 | 0 | 0 | - | 0 | 0 |
| Sept 23 | _ | NYG | L P | | | | | | | | | | | | Dec 13 | @ | Jax | W | IA | | | | | | | | | | |
| Sept 30 | @ | Ind | W P | | | | | | | | | | | | Dec 20 | | Det | | | | | | | | | | | | |
| Oct 7 | | Dal | WP | | | | | | | | | | | | Dec 27 | @ | | | | | | | | | | | | | |
| Oct 14 | @ | Buf | WP | | | | | | | | | | | | Jan 3 | @ | Hou | C 4 | C/O | 20 | 0.5 | 4.0 | 45 | _ | 4 | - | F.C | F. | |
| Oct 21 | @ | Jax | WP | | | | | | | | | | | | Totals | | | 6-4 | 6/0 | 22 | 95 | 4.3 | 15 | 0 | 1 | 5 | 5.0 | 5t | 1 |
| Oct 25 | @ | Mia Den | W P W P | | | | | | | | | | | | | | | | | | | | | | | | | | |
| Nov 4 | | Hen | VV P | UP | | | | | | | | | | | 1 | | | | | | | | | | | | | | |

| | | | | D UN | IA FU | REMA | IN SIN | rl Sia | | • | | | | |
|-------|------------|----|----|------|-------|------|--------|--------|-----|------|-------|-----|----|--|
| REGU | LAR SEASON | | | | RUSI | HING | | | | RECE | IVING | | | |
| Year | Team | GP | GS | No | Yds | Avg | Lg | TD | Att | Yds | Avg | Lg | TD | |
| 2017 | Houston | 10 | 1 | 78 | 327 | 4.2 | 39 | 2 | 6 | 83 | 13.8 | 34 | 0 | |
| 2018 | Houston | 1 | 0 | 7 | -1 | -0.1 | 2 | 0 | 2 | 28 | 14.0 | 20t | 1 | |
| 2020 | Tennessee | 6 | 0 | 22 | 95 | 4.3 | 15 | 0 | 1 | 5 | 5.0 | 5t | 1 | |
| NFL T | otals | 17 | 1 | 107 | 421 | 3.9 | 39 | 2 | 9 | 116 | 12.9 | 34 | 2 | |

| PLAY | OFFS | | | | R | USHING | | | RE | CEIVING | G | | | |
|-------|---------|----|----|----|-----|--------|----|----|-----|---------|-----|----|----|--|
| Year | Team | GP | GS | No | Yds | Avg | Lg | TD | Att | Yds | Avg | Lg | TD | |
| 2018 | Houston | 1 | 0 | 1 | 3 | 3.0 | 3 | 0 | 0 | 0 | - | - | 0 | |
| NFL T | otals | 1 | 0 | 1 | 3 | 3.0 | 3 | 0 | 0 | 0 | - | - | 0 | |


Single-Game Highs

Rushes - 13 vs. Tennessee (10/1/17) Rushing Yards - 65 vs. Arizona (11/19/17) Long Rush - 39 vs. Cleveland (10/15/17) Rushing Touchdowns - 2 vs. Arizona (11/19/17) Receptions - 3 vs. Arizona (11/19/17)

Receiving Yards - 65 at New England (9/24/17) Long Reception - 34 at New England (9/24/17) Receiving Touchdowns - 1 (Twice, last vs. Indianapolis 11/12/20)

Playoff Single-Game Highs

Rushes - 1 vs. Indianapolis (1/5/19) Rushing Yards - 3 vs. Indianapolis (1/5/19) Long Rush - 3 vs. Indianapolis (1/5/19)



STKOWSKI

KICKER = 6'1" = 215 LBS = COLLEGE: MEMPHIS

ACQUIRED: FREE AGENT - 2020 • NFL EXPERIENCE (NFL/TITANS): 15/1

HOMETOWN: MADISON, MISS.

GAMES PLAYED/GAMES STARTED: 217/0 (PLAYOFFS: 28/0)



Super Bowl: 2014, 2016, 2018



Pro Bowl: 2008, 2013, 2014, 2015

PRO: The Titans signed veteran kicker Stephen Gostkowski following training camp in early September 2020. After entering the NFL as a fourth-round pick of the New England Patriots in 2006, the 6-foot-1-inch, 215-pounder spent the next 14 years with the club, earning four Pro Bowl selections and three Super Bowl championships. He became the franchise's all-time leading scorer with 1,775 points over 204 regular season games and also added 205 points in the postseason to rank second in NFL history in playoff scoring. At the end of the 2019 campaign, his 87.4 percent success rate on field goals made him the fifth-most accurate kicker in NFL history.

CAREER HIGHLIGHTS:

- Finished his Patriots' career as the franchise's all-time leader with 1,775 career points and 374 field goals. Enters 2020 in 12th place on the NFL's all-time scoring list and 15th in field goals.
- During his time in New England (2006-19), Gostkowski hit 374 of 428 career field goal attempts, and his 87.4 percent accuracy rate is the highest in Patriots history and is fifth-best in NFL history.
- Gostkowski has been selected to the Pro Bowl four times (2008, 13-15), named Associated Press All-Pro first team in 2008 and 2015 and AP All-Pro second team in 2014.
- With 151 points in 2015, Gostkowski became one of three players to lead the league in scoring for at least five seasons, and with 156 points in 2017, became the first player in NFL history with five separate 150-point seasons.
- . In 2013, Gostkowski finished with a career-high and NFL-leading 158 points, surpassing Gino Cappelletti's Patriots record of 155 set in 1964. The 158 points tied for fifth-most in NFL history among kickers. Also broke his own Patriots single-season record and led the NFL with 38 successful field goals, tied for sixth-most in NFL history.
- · Gostkowski became the first player in NFL history to reach the 1,000point plateau in under 120 games (119).
- · Gostkowski converted 478 consecutive extra points in the regular season from 2006-16, an NFL record.
- · Gostkowski is tied for second all-time with 39 postseason field goals and second on the NFL postseason points list with 205.

TITANS TIDBITS:

· Coming out of high school, Gostkowski received an athletic scholarship to pitch for the University of Memphis baseball team. He made the football team as a walk-on and finished his college career as the team's all-time leading scorer with 369 points.

CAREER TRANSACTIONS:

- · The Madison, Miss., native was originally selected by the New England Patriots in the fourth round (118th overall) of the 2006 NFL Draft.
- Signed by the Patriots as an unrestricted free agent on April 10, 2019.
- Released by the Patriots on March 23, 2020.
- Signed by the Titans as a free agent on Sept. 3, 2020.

SEASON RECAPS:

2020 (13/0 - Tennessee): Has connected on 12 career game-winning field goals (including playoffs), including three in 2020 (at DEN, vs. JAX, at MIN). Became the first player since the 1970 NFL-AFL merger to kick a game-winning field goal in the final two minutes of regulation in each of his team's first three games of the season. Named AFC Special Teams Player of the Week after connecting on a career-best six-of-six field goals (39, 31, 30, 51, 54, 55) and his lone extra point chance tying his career-high with 19 points for Week 3 at Minnesota (9/27/20). Named AFC Special Teams Player of the Month for September after making good on nine of 12 field goals, including game-winning field goals in each of the Titans' victories.

- At Denver (9/14), made his Titans debut and connected on one of four field goals (25) and one of two extra point chances. Posted four touchbacks on four kickoffs. Gave the Titans a 16-14 victory by nailing a 25-yard field goal with 17 seconds remaining in the game.
- · Against Jacksonville (9/20), nailed both field goals (51, 49) and three of four extra points. Posted five touchbacks on six kickoffs. Increased the Titans lead to 24-10 with a 51-yard field goal as time expired in the first half. Made good on a 49-yard game-winning field goal with 1:36 remaining in the game. Became the first kicker since Adam Vinatieri with New England in 1999 to make a game-winning field goal in the final two minutes of regulation in each of his team's first two games of a season.
- At Minnesota (9/27), named AFC Special Teams Player of the Week after connecting on a career-best six-of-six field goals (39, 31, 30, 51, 54, 55) and his lone extra point chance tying his career-high with 19 points. In his 15-year career, he previously made five total field goals on two occasions, most recently against Kansas City on Oct. 14, 2018. Hit three field goals of at least 50 yards in distance for the first time in his career. Gave the Titans an early 3-0 lead with a 39-yard field goal in the first quarter. Extended the Titans' lead to 6-0 with a 31-yard field goal in the opening stanza. Nailed a 30-yard field goal which cut the Vikings advantage to 14-9 in the second quarter. Made a 51-yard field goal midway through the third quarter to cut the Vikings' lead to 17-12. Trimmed the Minnesota lead to 30-28 with a 54-yard field goal in the fourth quarter. Made his third game-winning field goal in as many games with a 55-yard connection with 1:44 left to play in the final stanza.
- Against Buffalo (10/13), connected on all six extra point chances in the victory.
- Against Houston (10/18), made good on all four extra point chances. Missed a field goal (37) and had another attempt blocked (27). Collected four touchbacks on six kickoffs.
- Against Pittsburgh (10/25), converted one of two field goals (51) and all three extra point tries. Cut the Steelers lead to 27-17 with a 51-yard field goal late in the third quarter.
- At Cincinnati (11/1), connected on both extra point chances and had a 53-yard field goal hit off the upright.
- Against Chicago (11/8), made good on his lone field goal (40) and all three extra point chances. Gave the Titans a 3-0 lead with a 40-yard field goal in the opening quarter.
- Against Indianapolis (11/12), connected on one of two field goals (50) and both extra point chances. Gave the Titans a 10-3 advantage with a 50-yard field goal early in the second quarter.
- At Baltimore (11/22), made good on all three field goals (40, 40, 22) and his lone extra point chance. Cut the Ravens' lead to 14-10 with a 40-yard field goal with less than a minute remaining in the second guarter. Nailed another 40-yard field goal in the third stanza. Inched the Titans closer with a 22-yard field goal making the score 21-16 early in the fourth quarter.
- At Indianapolis (11/29), made goal on his lone field goal attempt (49) and all six extra point chances. Increased the Titans' lead to 38-14 with a 49-yard field goal late in the third quarter.
- · Against Cleveland (12/6), connected on all three extra point chances. Posted four touchbacks on six kickoffs with two failed onside kicks.
- At Jacksonville (12/13), made good on his lone field goal attempt (53) and all four extra point opportunities. Nailed a 53-yard field goal to increase the Titans lead to 17-3 as time expired in the first half. Improved his season totals to seven successful field goals in eight attempts from 50 yards and beyond in 2020. His previous career high the most field goals in a season of 50-plus yards was five in 2013 with the New England Patriots.

2019 (4/0, 0/0 - New England): Played in four regular season contests and converted seven of eight field goal attempts and 11 of 15 extra points before being placed on injured reserve on Oct. 2.

- Against Pittsburgh (9/8), contributed to the season-opening victory by making all four of his field goal attempts and all three extra points.
- At Miami (9/15), made a 28-yard field goal and four extra points in the win.
- Against N.Y. Jets (9/22), converted three of four extra point attempts and a 37-yard field goal in the win. Registered seven touchbacks on nine kickoffs.

2018 (16/0, 3/0 - New England): Played in all 16 regular season games and converted 27 of 32 field goal attempts and 49 of 50 extra points, good for fifth in the NFL with 130 points. Appeared in all three playoff contests and successfully converted five of six field goals and all 10 extra point attempts. Earned AFC Special Teams Player of the Month for October after converting 11 of 12 field goal attempts, 15 of 15 extra points and booting 17 touchbacks over a four-game span during the month.

- Against Kansas City (10/14), connected on all five of his field goal attempts to tie a career-high, including a game-winning 28-yard attempt as time expired to give the Patriots the win. Also converted a 50-yard field goal with three minutes remaining to push the Patriots lead to seven before Kansas City tied the game on the next possession, leading to the game-winning kick by Gostkowski on the ensuing possession. Also made all four of his extra point attempts. His 19 points tied a single-game career high.
- At N.Y. Jets (11/25), converted field goal attempts of 34 and 32 yards and all three extra point attempts in the victory.
- At Kansas City (1/20), made his lone field goal attempt of 47 yards and made all four extra point attempts in the AFC Championship victory.
- Against the L.A. Rams (2/3), nailed field goals of 42 and 41 yards, with the latter effectively icing the game with under two minutes left to play by extending the New England lead to two scores in the Super Bowl LIII victory. Also converted his lone extra point attempt.

2017 (16/0, 3/0 - New England): Played in all 16 regular season games and converted 37 of 40 field goal attempts and 45 of 47 extra points, finishing second in the NFL in scoring with 156 points. Appeared in all three postseason contests and converted three-of-five field goals and 11-of-12 extra points.

- Against Carolina (10/1), converted all four field goal attempts including a then-franchise record 58-yard field goal at the end of the first half that was the longest field goal ever made at Gillette Stadium. Also made both extra point attempts.
- Against L.A. Chargers (10/29), made four of six field goal attempts, including a 26-yarder with 1:08 left in the fourth quarter that gave the Patriots an eight-point lead in their victory. Also converted his lone extra point attempt.
- At Oakland (11/19), named AFC Special Teams Player of the Week following his performance in the Week 11 win in Mexico City, in which he set a new franchise record by converting a 62-yard field goal. Converted all three extra point attempts and all four field goal attempts. Also converted a 51-yard attempt, marking the third time in his career he successfully converted two 50-yard attempts in a single game. His 15 total points moved him into the top-20 all-time in total points.

2016 (16/0, 3/0 - New England): Played in all 16 regular season games and converted 27 of 32 field goals and 46 of 49 extra points. Appeared in all three postseason contests, converting all seven field goal attempts and seven of nine extra point attempts. His 28 points helped move him into third place on the all-time postseason scoring list with 160 points. Earned AFC Special Teams Player of the Week honors following his performances in a Week 1 victory at Arizona and Week 13 win vs. Los Angeles.

- At Arizona (9/11), converted all three field goal attempts, including a 47-yarder, a 53-yarder and the game-winning 32-yarder, and connected on both extra point attempts in the season-opener. Earned AFC Special Teams Player of the Week honors for his Week 1 performance.
- At Buffalo (10/30), finished the game with two successful field goal attempts, including a 51-yard field goal in the win. Was perfect on extra point attempts, converting all five tries.
- At N.Y. Jets (11/27), made good on three of four field goal attempts in the win, including a 41-yarder in the fourth quarter to pull within one point of the Jets in a 22-17 comeback victory. Also was successful on his lone extra point try.
- Against Los Angeles (12/4), converted all four field goal attempts and both extra points. Earned his second AFC Special Teams Player of the

Week award of the season for his performance.

- At Denver (12/18), accounted for 10 of the Patriots 16 points in the win after making good on three of three field goal attempts and succeeding on the game's lone extra point attempt.
- Against N.Y. Jets (12/24), became the 30th NFL player to reach 300 career field goals with a 29-yard field goal in the first quarter of the win. Finished the day two of two on field goal attempts and made good on all five extra point attempts.
- Against Houston (1/14), moved past Jerry Rice into sole possession of fourth place in most postseason points in NFL history after making good on two field goal attempts and four extra points to put up 10 total points in the Divisional Round victory. Also tied Adam Vinatieri with 26 field goals made in Patriots postseason history.
- Against Pittsburgh (1/22), became the Patriots' all-time leader in postseason field goals after his 31-yard field goal in the first quarter of the AFC Championship Game. Finished the day three of three on field goal attempts and three of four on extra point attempts.
- Against Atlanta (2/5), successfully converted field goals of 41 and 33 yards in Super Bowl LI and kickoff duty limited Atlanta's field position throughout the game, especially in the fourth quarter. Moved into fourth all-time in postseason field goals with 31, becoming one of only four players in NFL history with 30 postseason field goals.

2015 (16/0, 2/0 - New England): Selected to his fourth career Pro Bowl. Earned Associated Press All Pro first-team honors, named to the Sporting News All-Pro team and to the Pro Football Writers Association All-NFL team. Played in all 16 regular season games and led the NFL in scoring (151 points) for the fourth consecutive season and fifth time in his career. Became the first player in NFL history with four seasons of 150 or more points and entered 2016 with an NFL record 463 consecutive extra points made. Moved past Adam Vinatieri (263) to become the Patriots all-time leader with 276 field goals and set a new team record by converting 31 consecutive field goals. Earned AFC Special Teams Player of the Month honors for September and AFC Special Teams Player of the Week following his performances in Week 7 and Week 10. Appeared in both playoff games, converting three of four extra point attempts and all four field goal attempts.

- Against Jacksonville (9/27), converted all six extra points and all three field goals in the win.
- At Dallas (10/11), converted three of three field goals and all three extra point attempts in the win, including a career-long 57-yarder that tied Adam Vinatieri's record for the longest field goal in team history.
- At N.Y. Giants (11/15), connected on two of two field goals and three of three extra points in the win. Gostkowski's second field goal was from 54 yards with one second remaining in the game. The kick marked the seventh game-winning field goal of his career.
- At Denver (11/29), converted three of three extra points and a 47-yard field goal in the snow during the final seconds of the fourth quarter to send the game into overtime.
- Against Philadelphia (12/6), made all four extra point attempts and executed a successful onside kick in the fourth quarter, marking the third successful onside kick of his career.

2014 (16/0, 3/0 - New England): Named to his third career Pro Bowl and earned Associated Press All-Pro second-team honors after leading the league in points (156) and field goals made (35). Also set a team record with his 94.6 field goal percentage (35-of-37).

- Against Cincinnati (10/5), connected on a career high five of five field goals and tacked on four of four extra points for a career-high 19 points in the win.
- At Buffalo (10/12), converted three of four field goals, including a season-long 53-yarder, and tacked on four extra points in the win.
- Against Detroit (11/23), passed Gino Cappelletti for second on the Patriots all-time scoring list after converting two-of-two field goals and tacking on four-of-four extra points in the win.
- Against Miami (12/14), became the Patriots all-time leading scorer (1,165 points) after converting two-of-two field goals and five-of-five extra points in the win.
- Against Baltimore (1/10), converted five of five extra points in the AFC Divisional win, becoming just the seventh player in NFL history with at least 100 kicking points in the postseason.
- Against Indianapolis (1/18), made a 21-yard field goal and tacked on six of six extra points in the AFC Championship Game win, becoming just the 11th player to make at least 20 career postseason field goals.
- Against Seattle (2/1), converted four-of-four extra points in the Super

Bowl XLIX win to tie Adam Vinatieri (117) for most postseason kicking points in Patriots history and move into fourth place on the NFL's all-time postseason kicking points list. Kicked touchbacks on all five kickoff attempts in the Super Bowl, becoming the first kicker in NFL history to prevent a kickoff return in a Super Bowl in NFL history.

2013 (16/0, 2/0 - New England): Earned Pro Bowl honors for the second time in his career. Played in all 16 regular season games and finished first in the NFL with 158 total points, a single-season career high and a Patriots team record, surpassing the 155 total points scored by Gino Cappelletti in 1964. Became one of six players in NFL history to lead the league in scoring in three separate seasons. Converted 38 of 41 field goals, setting the franchise record for most field goals in a season. His 92.7 conversion rate was second-highest in team history. The 38 field goals tied for fifthmost in a single season in NFL history. Reached the 1,000 point mark in his 119th career game, the only player in NFL history to reach that mark in fewer than 120 games. Set a then career-high with 21 consecutive field goals made in 2013, falling just two games shy of Adam Vinatieri's franchise record. Earned AFC Special Teams Player of the Month honors for October. Played in both playoff games and converted all six extra points and the lone field goal he attempted.

- At Buffalo (9/8), nailed a game-winning 35-yard field goal with five seconds left to give the Patriots a 23-21 season-opening win.
- Against New Orleans (10/13), connected on all three field goal attempts, including a then career-long 54-yarder in the third quarter.
- At N.Y. Jets (10/20), successfully converted three extra points and two field goal attempts, including a 44-yard try with 16 seconds left to tie the score and send the game into overtime.
- Against Denver (11/24), hit his third career regular season game-winning field goal in overtime to cap a Patriots 34-31 comeback win. Also set a new team record by scoring in his 102nd straight game.
- At Houston (12/1), connected on a game-winning field goal for the second straight game and fourth time in his regular-season career. Ended his then career-long streak of 21 straight conversions when he missed a 55-yard attempt in the second quarter. It was the second-longest streak in a single season in team history.
- Against Cleveland (12/8), made his 200th career field goal and reached 30 field goals in a season for the second time after setting the franchise record with 36 in 2008. Squibbed the first onside kick recovered by the Patriots since 1995, and first that led to a win since 1964, with 1:01 left that led to the game-winning touchdown. Gostkowski's 50-yard field goal in the fourth quarter was his 13th in 2013 of 40 or more yards to set a new team mark.
- At Baltimore (12/22), became the third player in team history to reach 1,000 points after two extra points in the first quarter, joining Adam Vinatieri (1,158) and Gino Cappelletti (1,130).
- Against Indianapolis (1/11), converted all six extra point attempts in the Divisional Playoff and was forced into punting duties for the first time in his career after Ryan Allen left in the second quarter with a shoulder injury and did not return. Finished with five punts for 209 yards (41.8 avg), including two 50-plus yard kicks.

2012 (16/0, 2/0 - New England): Finished the regular season with an NFL-best and then-career-high 153 points, connecting on all 66 extra point attempts and 29 of 35 field goals.

- Against Arizona (9/16), hit four-of-five field goal attempts. Became the
 first player in Patriots history to connect on two 50-yard field goals in the
 same game when he drilled a 51-yarder in the third quarter and tied his
 career long with a 53-yarder in the fourth quarter.
- Against N.Y. Jets (10/21), converted two key field goals in the overtime win. The first was a 43-yard field goal to tie the game as time expired in regulation; the second was a 48-yarder in overtime to give the Patriots a 29-26 lead and the eventual victory.

2011 (16/0, 3/0 - New England): Played in all 16 games and finished the regular season 59 for 59 on extra points and 28 for 33 on field goal attempts, scoring 143 points, fourth most in team history. Added six special teams tackles. Appeared in all three playoff games, kicking 10 extra points and successfully converting five field goal attempts.

- At N.Y. Jets (11/13), connected on field goals from 36, 37 and a season-long 50 yards, accounting for a season-high 13 points in the 37-16 win. Made two special teams tackles.
- Against Miami (12/24), made a touchdown-saving special teams tackle during the third quarter of the Patriots 17-point come-from-behind win.
- Against Baltimore (1/22), made all three field goal attempts from 29, 35

and 24 yards and both extra points in a three-point AFC Championship win.

2010 (8/0, 0/0 - New England): Played in the first eight games of the season, converting 10 of 13 field goal attempts and all 26 of his attempted extra points. Placed on injured reserve with a thigh injury on Nov. 10, 2010.

 Against Baltimore (10/17), nailed a game-winning 35-yard field goal with 1:56 remaining in overtime, marking his first career game-winning overtime field goal in his first career opportunity. Also made a 24-yard field goal to tie the game at 20 with 1:51 remaining in regulation and a 26-yard field goal in the first quarter.

2009 (16/0, 1/0 - New England): Kicked in all 16 games and connected on 26 of 31 field goals and 47 of 47 extra points for 125 total points. Finished the season with 513 career points to move into fourth place on the franchise scoring list.

- Against Buffalo (9/14), recovered a key fumble in the fourth quarter of the season-opener, diving on a Leodis McKelvin fumble on a kickoff return that was forced by Pierre Woods, giving the Patriots possession at the 31-yard line to help set up the go-ahead touchdown in a come-from-behind 25-24 Patriots win.
- Against Atlanta (9/27), passed Stanley Morgan (408 points) to move into fifth place on the Patriots all-time scoring list during the victory. Tied his career-high with four field goals in the win over the Falcons.
- At Denver (10/11), set a then-career-long with a 53-yard field goal, besting a 52-yard field goal he had vs. Chicago (11/26/06).
- Against Tennessee (10/18), tied a team record with eight extra points.
- Against Miami (11/8), named AFC Special Teams Player of the Week after tying his then-career-high with four field goals (30, 38, 34 and 40) in the Patriots 27-17 victory.
- Against Carolina (12/13), went over 100 points on the season with two field goals and two extra points. His 47-yard field goal was the 100th field goal of his career.

2008 (16/0 - New England): Selected to the Pro Bowl for the first time in his career and named to the Associated Press All-Pro first team. Set a Patriots single-season record and led the NFL with 36 field goals. Led the NFL with 148 points, the most by a Patriots player since the 1970 AFL-NFL merger and the second highest total in team history (Gino Cappelletti, 155 in 1964). Connected on 90 percent of his field goal tries (36 of 40), tying the third highest single-season field goal percentage in team history. Also selected as an All-Pro by ESPN.com, Sl.com, The Sporting News and Pro Football Weekly. Named AFC Special Teams Player of the Month for the month of October, when he made nine of 10 field goal attempts.

- At N.Y. Jets (9/14), tied a then single-game career high with four field goals attempted.
- Against Arizona (12/21), set a then-single-game career high with 17 points (five extra point attempts and four field goals) in a snowstorm.

2007 (16/0, 3/0 - New England): Finished with a then-career-high 137 points for the season while successfully making 21 of 24 field goal attempts. Set a then-NFL record for extra point attempts while going a perfect 74 for 74.

- At Dallas (10/14), tallied a season-high 12 points while going six of six on extra point attempts and two of two on field goal attempts.
- At Buffalo (11/18), set career-highs in extra points made and extra points attempted with eight in the Patriots' dominating 56-10 win.
- At N.Y. Giants (12/29), tied a season-high with 12 points in the season finale, kicking a season-high three field goals and knocking in three extra points to finish the season a perfect 74 for 74 in extra point attempts.
- Against Jacksonville (1/12), connected on all four extra point attempts while making one-of-two field goal tries in the Patriots win in the AFC Divisional Playoff.

2006 (16/0, 3/0 - New England): Saw action in all 16 regular season contests and three postseason games and made good on 20 of 26 field goals and 43 of 44 extra point opportunities in his rookie season. Made 18 of his last 21 field goal attempts in the regular season. Finished fifth in the AFC with 12 touchbacks. Connected on all eight of his field goal attempts in the 2006 postseason.

- Against Buffalo (9/10), connected on his first career NFL field goal from 32 yards out in the Patriots 19-17 victory.
- Against Houston (12/17), made on all four field goal attempts and all of his extra point opportunities.
- Against N.Y. Jets (1/7), made good on all three field goal attempts and all four extra point opportunities in the Wild Card game.

- At San Diego (1/14), gave the Patriots a 3-0 lead with a 50-yard field goal in the first quarter of the Divisional Playoff game. Then connected on his first career game-winning field goal from 31 yards out to give the Patriots a 24-21 lead with 1:10 remaining in the fourth quarter.
- At Indianapolis (1/21) in the AFC Championship Game, gave the Patriots a 31-28 lead with a 28-yard field goal in the fourth quarter. Nailed a 43-yard field goal with 3:49 left to play in the game, giving the Patriots a 34-31 lead.

COLLEGE:

- Finished his collegiate career placing 13th in NCAA Division 1-A history with 369 points and 14th with 70 successful field goals.
- His 369 career points set a Memphis record, shattering the old mark of 263 points by Joe Allison (1990-93).
- Made 70 of 92 field goals during his career, good for a 76.1 percent accuracy rate.
- Over his final two seasons, made 85.7 percent of his field goal attempts (42-of-49).
- Held the top three spots on the Tigers' single-season record list for points scored by a kicker, totaling 101 points in 2003, 108 in 2004 and 101 in 2005.
- His 44 successful extra points in 2003 topped the old school singleseason record of 42 by John Cobb (1949), and his 48 extra points in 2004 broke the previous record of 44, which he had established a year earlier.
- Majored in exercise and sport science at Memphis.

PERSONAL:

- Attended Madison (Miss.) Central High School, where he lettered for four years in football and soccer and three years in baseball.
- · Earned all-state honors in all three sports.
- Holds the school record for the longest field goal at 55 yards.
- Completed his prep baseball career with a 16-2 record and a 1.00 ERA, leading Madison Central to the 2002 Mississippi state championship.
- · Also played baseball at the University of Memphis.
- Stephen and his wife, Hallie, have two sons, Slayden Kyle and Gannon William, and a daughter, Lyla.
- Born Stephen Carroll Gostkowski on Jan. 28, 1984 in Baton Rouge, La.

| | | | STE | PHEN | GOS | TKC | W | SKI | ľS | GA | ME | E-B | Y-G | AME | | | | |
|----------------------------------|---------------|--------------|---------------|----------------------|-------------------|---------|---------------|----------------|---------------|----------------|---------------|----------------|----------|-------------------------------|---------|-----------|-------------|---------------|
| 2006 New England Patri | iots | | | | | | | | | | | | | | | | | |
| Ĭ | PAT | FG | | 1-19 | 20-29 | |)-39 | | -49 | | i0+ | | | | | | koffs | |
| Date Opp W/L Sept 10 Buf W | Ma Att | Ma Att | Pct 100.0 | Ma Att 0 0 | Ma Att 0 0 | Ma 1 | Att 1 | Ma 0 | Att 0 | Ma 0 | Att 0 | LG 32 | Pts 5 | Kick-by-Kick 32 | No 4 | InEZ 4 | TB 0 | PctTB 0.0 |
| Sept 17 @ NYJ W | 3 3 | 1 2 | 50.0 | 0 0 | 1 2 | 0 | 0 | 0 | 0 | 0 | 0 | 20 | 6 | 20, 29b | 5 | 3 | 1 | 20.0 |
| Sept 24 Den L | 1 1 | 0 1 | 0.0 | 0 0 | 0 0 | 0 | 1 | 0 | 0 | 0 | 0 | 0 | 1 | 37b | 2 | 1 | 1 | 50.0 |
| Oct 1 @ Cin W | 5 5 | 1 2 | 50.0 | 0 0 | 1 1 | 0 | 0 | 0 | 1 | 0 | 0 | 24 | 8 | 48n, 24 | 7 | 6 | 4 | 57.1 |
| Oct 8 Mia W Oct 22 @ Buf W | 2 2 4 4 | 2 2 0 0 | 100.0 | 0 0 | 0 0 | | 2 | 0 | 0 | 0 | 0 | 35 0 | 8 4 | 31, 31 | 5 5 | 3 | 1 | 20.0 20.0 |
| Oct 30 @ Min W | 4 4 | 1 1 | 100.0 | 0 0 | 1 1 | 0 | 0 | 0 | 0 | 0 | 0 | 23 | 7 | 23 | 6 | 1 | 1 | 16.7 |
| Nov 5 Ind L | 2 2 | 2 3 | 66.7 | 0 0 | 1 1 | 0 | 1 | 1 | 1 | 0 | 0 | 49 | 8 | 49, 36n, 26 | 5 | 0 | 0 | 0.0 |
| Nov 12 NYJ L Nov 19 @ GB W | 0 0 5 5 | 2 2 0 0 | 100.0 | 0 0 | 1 1 0 0 | 1 0 | 1 | 0 | 0 | 0 | 0 | 31 0 | 6 5 | 31, 21 | 4 | 1 | 0 | 0.0 |
| Nov 19 @ GB W | 2 2 | 1 1 | 0.0 100.0 | 0 0 | 0 0 | | 0 | 0 | 0 | 1 | 1 | 52 | 5 5 | 52 | 4 | 3 2 | 0 | 0.0 0.0 |
| Dec 3 Det W | 2 2 | 2 2 | | 0 0 | 2 2 | 0 | 0 | 0 | 0 | 0 | 0 | 27 | 8 | 25, 27 | 5 | 0 | 0 | 0.0 |
| Dec 10 @ Mia L | 0 0 | 0 0 | 0.0 | 0 0 | 0 0 | | 0 | 0 | 0 | 0 | 0 | 0 | 0 | 00 00 04 04 | 1 | 1 | 1 | 100.0 |
| Dec 17 Hou W Dec 24 @ Jax W | 4 4 3 3 | 4 4 | 100.0 50.0 | 0 0 | 1 1 0 0 | 3 | 3 0 | 0 | 0 2 | 0 | 0 | 36 48 | 16 6 | 26, 32, 31, 21 48, 49n | 9 5 | 3 2 | 1 | 11.1 20.0 |
| Dec 24 @ Jax W Dec 31 @ Ten W | 4 5 | 2 3 | 66.7 | 0 0 | 2 2 | | 1 | 0 | 0 | 0 | 0 | 28 | 10 | 28, 26, 33n | 8 | 2 | 0 | 0.0 |
| Totals 12-4 | 43 44 | 20 26 | 76.9 | 0 0 | 10 11 | 7 | 10 | 2 | 4 | 1 | 1 | 52 | 103 | | 81 | 35 | 12 | 15.0 |
| Playoffs | | | 400.0 | | | | • | | | | | 40 | 40 | 00.40.00 | | • | | 440 |
| Jan 1 NYJ W Jan 14 @ SD W | 4 4 | 3 3 3 | | 0 0 | 2 2 0 0 | 0 2 | 0 2 | 1 0 | 1 0 | 0 | 0 1 | 40 50 | 13 10 | 20, 40, 28 50, 34, 31 | 8 | 3 0 | 1 | 14.3 0.0 |
| Jan 21 @ IND L | 4 4 | 2 2 | 100.0 | 0 0 | 1 1 | 0 | 0 | 1 | 1 | 0 | 0 | 43 | 10 | 28, 43 | 7 | 4 | 2 | 28.6 |
| Totals 2-1 | 9 9 | 8 8 | 100.0 | 0 0 | 3 3 | 2 | 2 | 2 | 2 | 1 | 1 | 50 | 33 | -, - | 21 | 7 | 3 | 15.0 |
| 2007 Novy England Betsi | ! | | | | | | | | | | | | | | | | | |
| 2007 New England Patri | PAT | FG | ì | 1-19 | 20-29 | 30 |)-39 | 40 | -49 | 5 | i0+ | | | | | Kic | koffs | |
| Date Opp W/L | Ma Att | Ma Att | Pct | Ma Att | Ma Att | | Att | Ma | Att | Ma | Att | LG | Pts | Kick-by-Kick | No | InEZ | TB | PctTB |
| Sept 9 @ NYJ W | 5 5 | 1 1 | 100.0 | 0 0 | 1 1 | 0 | 0 | 0 | 0 | 0 | 0 | 22 | 8 | 22 | 7 | 5 | 1 | 14.3 |
| Sept 16 SD W Sept 23 Buf W | 5 5 5 5 | 1 2 | 50.0 100.0 | 0 0 | 1 1 | 0 | 0 | 0 | 1 0 | 0 | 0 | 24 24 | 8 8 | 41n, 24 24 | 7 7 | 2 5 | 1 2 | 14.3 28.6 |
| Oct 1 @ Cin W | 4 4 | 2 2 | | 0 0 | 0 0 | | 2 | 0 | 0 | 0 | 0 | 36 | 10 | 31, 36 | 7 | 3 | 1 | 14.3 |
| Oct 7 Cle W | 4 4 | 2 2 | | 0 0 | 2 2 | | 0 | 0 | 0 | 0 | 0 | 25 | 10 | 20, 25 | 7 | 0 | 0 | 0.0 |
| Oct 14 @ Dal W | 6 6 | 2 2 | | 0 0 | 1 1 | 0 | 0 | 1 | 1 | 0 | 0 | 45 | 12 | 45, 22 | 9 | 6 | 2 | 22.2 |
| Oct 21 @ Mia W Oct 28 Was W | 7 7 7 7 | 0 0 | 0.0 100.0 | 0 0 | 0 0 | | 0 1 | 0 | 0 | 0 | 0 | 0 36 | 7 10 | 36 | 8 | 5 2 | 3 | 37.5 22.2 |
| Nov 4 @ Ind W | 3 3 | 1 1 | 100.0 | 0 0 | 0 0 | | 1 | 0 | 0 | 0 | 0 | 34 | 6 | 34 | 5 | 3 | 2 | 40.0 |
| Nov 18 @ Buf W | 8 8 | 0 0 | 0.0 | 0 0 | 0 0 | | 0 | 0 | 0 | 0 | 0 | 0 | 8 | | 9 | 1 | 0 | 0.0 |
| Nov 25 Phi W | 4 4 | 1 2 | 50.0 | 0 0 | 1 1 | 0 | 1 | 0 | 0 | 0 | 0 | 23 | 7 | 23, 32n | 6 | 2 | 0 | 0.0 |
| Dec 3 @ Bal W Dec 9 Pit W | 3 3 4 4 | 2 2 2 2 | 100.0 66.7 | 0 0 | 1 1 | 1 0 | 1 | 0 | 0 2 | 0 | 0 0 | 38 42 | 9 10 | 21, 38 48n, 42, 28 | 6 | 2 | 1 | 16.7 0.0 |
| Dec 3 Til W | 2 2 | 2 2 | 100.0 | 0 0 | 1 1 | 1 | 1 | 0 | 0 | 0 | 0 | 34 | 8 | 26, 34 | 5 | 0 | 0 | 0.0 |
| Dec 23 Mia W | 4 4 | 0 0 | 0.0 | 0 0 | 0 0 | | 0 | 0 | 0 | 0 | 0 | 0 | 4 | | 5 | 0 | 0 | 0.0 |
| Dec 29 @ NYG W | 3 3 | 3 3 | 100.0 | 0 0 | 0 0 | | 2 | 1 | 1 | 0 | 0 | 45 | 12 | 37, 45, 37 | 8 | 0 | 0 | 0.0 |
| Totals 16-0 Playoffs | 74 74 | 21 24 | 87.5 | 0 0 | 10 10 | 8 | 9 | 3 | 5 | 0 | 0 | 45 | 137 | | 112 | 38 | 15 | 13.4 |
| Jan 12 Jax W | 4 4 | 1 2 | 50.0 | 0 0 | 0 0 | 1 | 2 | 0 | 0 | 0 | 0 | 35 | 7 | 35n, 35 | 6 | 2 | 1 | 16.7 |
| Jan 20 SD W | 3 3 | 0 0 | 0.0 | 0 0 | 0 0 | | 0 | 0 | 0 | 0 | 0 | 0 | 3 | | 4 | 1 | 0 | 0.0 |
| Feb 3 NYG L | 2 2 9 9 | 0 0 1 2 | 0.0 | 0 0 0 0 | 0 0 0 0 | | 0 2 | 0 0 | 0 0 | 0 0 | 0 0 | 0 35 | 2 12 | | 3 13 | 1 4 | 0 1 | 0.0 |
| Totals 2-1 | 9 9 | 1 2 | 50.0 | 0 0 | 0 0 | 1 | 2 | U | U | U | U | აე | 12 | | 13 | 4 | 1 | 7.7 |
| 2008 New England Patri | | | | | | | | | | | | | | | | | | |
| Date One W/I | PAT Ma Att | FG Ma Att | | 1-19 Ma Att | 20-29 Ma Att | 1 |)-39 ^++ | | -49 ^++ | | 60+ ^++ | 10 | Dia | Kick-by-Kick | N. | | koffs | DotTD |
| Date Opp W/L Sept 7 KC W | Ma Att | Ma Att | Pct 100.0 | Ma Att 0 0 | Ma Att | | Att 1 | Ma 0 | Att 0 | Ma 0 | Att 0 | LG 37 | Pts 5 | 37 | NO 4 | InEZ 2 | TB | PctTB 0.0 |
| Sept 14 @ NYJ W | 1 1 | 4 4 | | 0 0 | 3 3 | | 1 | 0 | 0 | 0 | 0 | 37 | 13 | 21, 37, 28, 27 | 6 | 6 | 5 | 83.3 |
| Sept 21 Mia L | 1 1 | 2 2 | | 0 0 | 0 0 | | 1 | 1 | 1 | 0 | 0 | 44 | 7 | 37, 44 | 4 | 1 | 1 | 25.0 |
| Oct 5 @ SF W Oct 12 @ SD L | 3 3 | 3 3 1 2 | | 0 0 | 0 0 | | 1 | 2 | 2 | 0 | 0 | 49 47 | 12 | 35, 40, 49 | 7 | 4 1 | 3 1 | 42.9 33.3 |
| Oct 12 @ SD L Oct 20 Den W | 5 5 | 1 2 2 | | 0 0 | 0 0 | | 1 | 1 | 1 | 0 | 0 | 47 40 | 4 11 | 48n, 47 31, 40 | 8 | 2 | 1 | 33.3 12.5 |
| Oct 26 StL W | 2 2 | 3 3 | | 0 0 | 1 1 | 1 | 1 | 1 | 1 | 0 | 0 | 41 | 11 | 30, 27, 41 | 5 | 2 | 1 | 20.0 |
| Nov 2 @ Ind L | 0 0 | 3 3 | | 0 0 | 2 2 | | 1 | 0 | 0 | 0 | 0 | 35 | 9 | 29, 35, 25 | 5 | 2 | 1 | 20.0 |
| Nov 9 Buf W | 2 2 2 2 | 2 3 | 66.7 | 0 0 | 0 0 | | 2 | 0 | 1 | 0 | 0 | 37 47 | 8 | 32, 49n, 37 | 5 8 | 1 | 1 | 20.0 |
| Nov 13 NYJ L Nov 23 @ Mia W | 6 6 | 3 3 2 2 | | 0 0 | 0 0 | | 2 | 2 | 2 | 0 | 0 | 47 30 | 11 12 | 42, 31, 47 30, 30 | 9 | 2 5 | 1 | 14.29 11.1 |
| Nov 30 Pit L | 1 1 | 1 2 | 50.0 | 0 0 | 1 2 | | 0 | 0 | 0 | 0 | 0 | 29 | 4 | 29, 27n | 3 | 0 | 0 | 0.0 |
| Dec 7 @ Sea W | 1 1 | 3 3 | | 0 0 | 1 1 | 1 | 0 | 1 | 1 | 1 | 1 | 50 | 10 | 50, 42, 27 | 6 | 0 | 0 | 0.0 |
| Dec 14 @ Oak W Dec 21 Ari W | 7 7 5 5 | 0 0 | 0.0 100.0 | 0 0 | 0 0 | 0 | 0 | 0 | 0 | 0 0 | 0 | 0 38 | 7 17 | 38 35 24 30 | 8 10 | 2 | 0 | 0.0 0.0 |
| Dec 21 Ari W Dec 28 @ Buf W | 5 5 | 4 4 2 3 | 100.0 66.7 | 0 0 | 1 1 | | 3 1 | 0 | 0 | 0 | 0 | 38 | 17 7 | 38, 35, 24, 30 33, 26n, 23 | 10 | 1 | 1 | 0.0 25.0 |
| Totals 11-5 | 40 40 | 36 40 | 90.0 | 0 0 | 10 12 | | 16 | 9 | 11 | 1 | 1 | 50 | 148 | -5, -6, -0 | 95 | 31 | 17 | 18.1 |
| | · | | | | | | | | | | | | | | | | | |

| | | | | | S | TE | PH | EN G | DST | KO | WS | SKI | 'S | GA | ME | -B) | Y-G | AN | IE CONT. | | | | |
|---|--|--------------------|---|---|----------------------------------|----------------------------------|---|--|------------------------------------|-------------------------------|------------------------------|--------------------|-----------------------|--------------------------|-----------------------|-------------------------|-----------------------------------|----------------------------------|---|--------------------------------|------------------------------------|-----------------------------|---|
| 2009 Ne | w Engla | nd Pat | | AT | | FG | | 1-19 | 20 | -29 | 20 |)-39 | 40 | -49 | | 50+ | | | | | V: | ckoffs | |
| Date | Opp | W/L | Ma | Att | Ma | Att | Pct | Ma Att | Ma | Att | Ma | Att | Ma | Att | Ma | Att | LG | Pts | Kick-by-Kick | No | InEZ | TB | PctTB |
| Sept 14 | Buf | W | 1 1 | 1 | 2 | 3 | 66.7 | 0 0 | 2 | 2 | 0 | 0 | O O | 1 | 0 | 0 | 28 | 7 | 41n, 20, 28 | 5 | 4 | 1 | 20.0 |
| Sept 20 | @ NY | | 0 | 0 | 3 | 3 | 100.0 | 0 0 | 2 | 2 | 0 | 0 | 1 | 1 | 0 | 0 | 45 | 9 | 45, 25, 29 | 4 | 2 | 0 | 0.0 |
| Sept 27 | Atl | W | 2 | 2 | 4 | 4 | 100.0 | 0 0 | 2 | 2 | 2 | 2 | 0 | 0 | 0 | 0 | 33 | 14 | 21, 33, 22, 33 | 7 | 4 | 2 | 28.6 |
| Oct 4 | Bal | W | 3 | 3 | 2 | 2 | 100.0 | 0 0 | 0 | 0 | 2 | 2 | 0 | 0 | 0 | 0 | 33 | 9 | 32, 33 | 6 | 6 | 2 | 33.3 |
| Oct 4 | @ De | | 2 | 2 | 1 | 2 | 50.0 | 0 0 | 0 | 0 | 0 | 0 | 0 | 1 | 1 | 1 | 53 | 5 | 53, 40n | 5 | 4 | 3 | 60.0 |
| Oct 11 | Ten | W | 8 | 8 | 1 | 2 | 50.0 | 0 0 | 0 | 0 | 1 | 2 | 0 | 0 | 0 | 0 | 33 | 11 | 39n, 33 | 10 | 2 | 2 | 20.0 |
| Oct 15 | @ TB | W | 5 | 5 | 0 | 0 | 0.0 | 0 0 | 0 | 0 | 0 | 0 | 0 | 0 | 0 | 0 | 0 | 5 | Jon, Jo | 6 | 3 | 3 | 50.0 |
| Nov 8 | Mia | W | 1 | 1 | 4 | 4 | 100.0 | 0 0 | 0 | 0 | 3 | 3 | 1 | 1 | 0 | 0 | 40 | 13 | 30, 38, 34, 40 | 6 | 3 | 2 | 33.3 |
| Nov 15 | @ Ind | | 4 | 4 | 2 | 2 | 100.0 | 0 0 | 0 | 0 | 2 | 2 | 0 | 0 | 0 | 0 | 36 | 10 | 31, 36 | 7 | 6 | 3 | 42.9 |
| Nov 22 | NYJ | W | 4 | 4 | 1 | 2 | 50.0 | 0 0 | 1 | 1 | 0 | 0 | 0 | 1 | 0 | 0 | 26 | 7 | 26, 40n | 6 | 4 | 1 | 16.7 |
| Nov 30 | @ NO | | 2 | 2 | i | 2 | 50.0 | 0 0 | 0 | 0 | 1 | 1 | 0 | 0 | 0 | 1 | 36 | 5 | 36, 50n | 4 | 2 | 0 | 0.0 |
| Dec 6 | @ Mia | | 3 | 3 | 0 | 0 | 0.0 | 0 0 | 0 | 0 | 0 | 0 | 0 | 0 | 0 | 0 | 0 | 3 | 00, 0011 | 4 | 2 | 0 | 0.0 |
| Dec 13 | Car | W | 2 | 2 | 2 | 2 | 100.0 | 0 0 | 0 | 0 | 0 | 0 | 2 | 2 | 0 | 0 | 48 | 8 | 48, 47 | 5 | 0 | 0 | 0.0 |
| Dec 20 | @ But | | 2 | 2 | 1 | 1 | 100.0 | 0 0 | 0 | 0 | 1 | 1 | 0 | 0 | 0 | 0 | 30 | 5 | 30 | 4 | 0 | 0 | 0.0 |
| Dec 27 | Jax | W | 5 | 5 | 0 | 0 | 0.0 | 0 0 | 0 | 0 | 0 | 0 | 0 | 0 | 0 | 0 | 0 | 5 | •• | 6 | 2 | 1 | 16.7 |
| Jan 3 | @ Ho | | 3 | 3 | 2 | 2 | 100.0 | 0 0 | 0 | 0 | 0 | 0 | 1 | 1 | 1 | 1 | 51 | 9 | 51, 43 | 6 | 3 | 1 | 16.7 |
| Totals | | 10-6 | 47 | 47 | 26 | 31 | 83.9 | 0 0 | 7 | 7 | 12 | 13 | 5 | 8 | 2 | 3 | 53 | 125 | | 91 | 47 | 21 | 23.1 |
| Playoffs | | - | | | | | | | | | | - | | | | - | | - | | | | | |
| Jan 10 | Bal | L | 2 | 2 | 0 | 1 | 0.0 | 0 0 | 0 | 0 | 0 | 0 | 0 | 1 | 0 | 0 | 0 | 2 | 44n | 3 | 1 | 0 | 0.0 |
| Totals | | 0-1 | 2 | 2 | 0 | 1 | 0.0 | 0 0 | 0 | 0 | 0 | 0 | 0 | 1 | 0 | 0 | 0 | 2 | | 3 | 1 | 0 | 0.0 |
| | | | | | | | | | | | | | | | | | | | | | | | |
| 2010 Ne | w Engla | nd Pat | riots | | | | | | | | | | | | | | | | | | | | |
| | | | | AΤ | | FG | | 1-19 | 20 | -29 | |)-39 | | -49 | | 50+ | | | | | | ckoffs | |
| Date | Орр | W/L | Ma | Att | Ma | Att | Pct | Ma Att | Ma | Att | Ma | Att | Ma | Att | Ma | Att | LG | Pts | Kick-by-Kick | No | InEZ | TB | PctTB |
| Sept 12 | Cin | W | 5 | 5 | 1 | 3 | 33.3 | 0 0 | 0 | 0 | 1 | 1 | 0 | 1 | 0 | 1 | 32 | 8 | 32, 47n, 56n | 7 | 3 | 3 | 42.9 |
| Sept 19 | @ NY | | 2 | 2 | 0 | 1 | 0.0 | 0 0 | 0 | 0 | 0 | 1 | 0 | 0 | 0 | 0 | 0 | 2 | 37n | 3 | 1 | 1 | 33.3 |
| Sept 26 | Buf | W | 5 | 5 | 1 | 1 | 100.0 | 0 0 | 0 | 0 | 0 | 0 | 1 | 1 | 0 | 0 | 43 | 8 | 43 | 6 | 3 | 1 | 16.7 |
| Oct 4 | @ Mia | | 5 | 5 | 2 | 2 | 100.0 | 0 0 | 1 | 1 | 1 | 1 | 0 | 0 | 0 | 0 | 30 | 11 | 23, 30 | 7 | 7 | 5 | 71.4 |
| Oct 17 | Bal | W | 2 | 2 | 3 | 3 | 100.0 | 0 0 | 1 | 1 | 2 | 2 | 0 | 0 | 0 | 0 | 38 | 11 | 38, 24, 35 | 6 | 5 | 3 | 50.0 |
| Oct 24 | @ SD | | 2 | 2 | 3 | 3 | 100.0 | 0 0 | 0 | 0 | 2 | 2 | 1 | 1 | 0 | 0 | 40 | 11 | 40, 35, 35 | 6 | 4 | 1 | 16.7 |
| Oct 31 | Min | W | 4 | 4 | 0 | 0 | 0.0 | 0 0 | 0 | 0 | 0 | 0 | 0 | 0 | 0 | 0 | 0 | 4 | | 5 | 1 | 1 | 20.0 |
| Nov 7 | @ Cle | L | 1 | 1 | 0 | 0 | 0.0 | 0 0 | 0 | • | | • | 2010 | 0 | 0 | 0 | 0 | 1 | | 2 | 0 | 0 | 0.0 |
| Totals | | 6-2 | 26 | 26 | 10 | 13 | 76.9 | 0 0 | on injure 2 | 2 | 6 | 7 | 2010 | 3 | 0 | 1 | 43 | 56 | | 42 | 24 | 15 | 35.7 |
| Iotais | | 0-2 | 20 | 20 | 10 | 13 | 10.3 | 0 0 | | - | U | ' | _ | J | U | ' | 45 | 30 | | 42 | 44 | 13 | 33.1 |
| 2011 Ne | w Engla | nd Pat | riots | | | | | | | | | | | | | | | | | | | | |
| | • | | | AΤ | | FG | | 1-19 | 20 | -29 | 30 |)-39 | 40 | -49 | 5 | 50÷ | | | | | Ki | ckoffs | |
| Date | Орр | W/L | Ma | Att | Ma | Att | Pct | Ma Att | Ma | Att | Ma | Att | Ma | Att | Ma | Att | LG | Pts | Kick-by-Kick | No | InEZ | TB | PctTB |
| Sept 12 | @ Mia | ı W | 5 | 5 | 1 | 2 | 50.0 | 0 0 | 1 | 1 | 0 | 0 | 0 | 1 | 0 | 0 | 20 | 8 | 48n, 20 | 7 | 4 | 1 | 14.3 |
| Sept 18 | SD | W | 3 | 3 | 2 | 2 | 100.0 | 0 0 | 1 | 1 | 0 | 0 | 1 | 1 | 0 | 0 | 47 | 9 | 22, 47 | 6 | 5 | 3 | 50.0 |
| Sept 25 | @ But | | 4 | 4 | 1 | 1 | 100.0 | 0 0 | 1 | 1 | 0 | 0 | 0 | 0 | 0 | 0 | 23 | 7 | 23 | 6 | 6 | 5 | 83.3 |
| Oct 2 | @ Oa | | 4 | 4 | 1 | 1 | 100.0 | 0 0 | 0 | 0 | 0 | 0 | 1 | 1 | 0 | 0 | 44 | 7 | 44 | 6 | 4 | 1 | 16.7 |
| Oct 9 | NYJ | W | 3 | 3 | 3 | 3 | 100.0 | 0 0 | 2 | 2 | 0 | 0 | 1 | 1 | 0 | 0 | 44 | 12 | 44, 24, 28 | 7 | 7 | 2 | 28.6 |
| Oct 16 | Dal | W | 2 | 2 | 2 | 2 | 100.0 | 0 0 | 1 | 1 | 1 | 1 | 0 | 0 | 0 | 0 | 31 | 8 | 31, 26 | 5 | 4 | 3 | 60.0 |
| Oct 30 | @ Pit | L | 2 | 2 | 1 | 2 | 50.0 | 0 0 | 0 | 0 | 0 | 0 | 1 | 2 | 0 | 0 | 46 | 5 | 46, 42n | 5 | 2 | 0 | 0.0 |
| Nov 6 | NYG | L | 2 | 2 | 2 | 3 | 66.7 | 0 0 | 0 | 1 | 1 | 1 | 1 | 1 | 0 | 0 | 45 | 8 | 27n, 32, 45 | 5 | 3 | 1 | 20.0 |
| Nov 13 | @ NY | | 4 | 4 | 3 | 3 | 100.0 | 0 0 | 1 | 1 | 1 | 1 | 0 | 0 | 1 | 1 | 50 | 13 | 50, 36, 27 | 8 | 4 | 2 | 25.0 |
| Nov 21 | KC | W | 4 | 4 | 2 | 2 | 100.0 | 1 1 | 1 | 1 | 0 | 0 | 0 | 0 | 0 | 0 | 21 | 10 | 21, 19 | 7 | 4 | 1 | 14.3 |
| | @ DL | W | 5 | 5 | 1 | 2 | 50.0 | 0 0 | 0 | 0 | 0 | 1 | 1 | 1 | 0 | 0 | 45 | 8 | 39n, 45 | 7 | 7 | 5 | 71.4 |
| Nov 27 | @ Phi | | | | 1 | 1 | 100.0 | 0 0 | 0 2 | 0 | 1 | 1 | 0 | 0 | 0 | 0 | 39 | 7 | 39 | 6 | 6 | 4 | 66.7 |
| Nov 27 Dec 4 | Ind | W | 4 | 4 | | 0 | 100 0 | | / | 2 | 0 | 0 | 0 | 0 | 0 | 0 | 24 | 10 | 23, 24 | 6 | 3 | () | 0.0 |
| Nov 27 Dec 4 Dec 11 | Ind @ Wa | w s W | 4 | 4 | 2 | 2 | 100.0 | 0 0 | | 4 | - 4 | - 4 | Λ | // | (1) | // | | | 21 21 | 7 | | | 42 n |
| Nov 27 Dec 4 Dec 11 Dec 18 | Ind @ Wa @ De | w s W n W | 4 5 | 4 5 | 2 | 2 | 100.0 | 0 0 | 1 | 1 | 1 | 1 | 0 | 0 | 0 | 0 | 34 45 | 11 | 21, 34 51p, 45, 42 | 7 | 7 | 3 | 42.9 |
| Nov 27 Dec 4 Dec 11 Dec 18 Dec 24 | Ind @ Wa @ De Mia | w s W n W | 4 5 3 | 4 5 3 | 2 2 2 | 2 | 100.0 66.7 | 0 0 0 | 1 | 0 | 0 | 1 0 0 | 2 | 2 | 0 | 1 | 45 | 9 | 51n, 45, 42 | 6 | 7 5 | 3 | 50.0 |
| Nov 27 Dec 4 Dec 11 Dec 18 Dec 24 Jan 1 | Ind @ Wa @ De | W W W W | 4 5 3 5 | 4 5 3 5 | 2 2 2 2 | 2 3 2 | 100.0 66.7 100.0 | 0 0 0 0 0 0 | 1 0 1 | 0 1 | 0 0 | 0 | 2 | 2 1 | 0 | 1 0 | 45 47 | 9 11 | | 6 9 | 7 5 9 | 3 3 7 | 50.0 77.8 |
| Nov 27 Dec 4 Dec 11 Dec 18 Dec 24 Jan 1 Totals | Ind @ Wa @ De Mia Buf | w s W n W | 4 5 3 | 4 5 3 | 2 2 2 | 2 | 100.0 66.7 | 0 0 0 | 1 | 0 | 0 | | 2 | 2 | 0 | 1 | 45 | 9 | 51n, 45, 42 | 6 | 7 5 | 3 | 50.0 |
| Nov 27 Dec 4 Dec 11 Dec 18 Dec 24 Jan 1 Totals Playoffs | Ind @ Wa @ Del Mia Buf | W W W W 13-3 | 4 5 3 5 59 | 4 5 3 5 59 | 2 2 2 2 2 28 | 2 3 2 | 100.0 66.7 100.0 84.8 | 0 0 0 0 0 0 1 1 | 1 0 1 12 | 0 1 13 | 0 0 5 | 0 6 | 2 1 9 | 2 1 11 | 0 0 1 | 1 0 2 | 45 47 50 | 9 11 143 | 51n, 45, 42 47, 20 | 6 9 103 | 7 5 9 80 | 3 7 41 | 50.0 77.8 40.6 |
| Nov 27 Dec 4 Dec 11 Dec 18 Dec 24 Jan 1 Totals Playoffs Jan 14 | Ind @ Wa @ Dei Mia Buf | W S W N W W W T3-3 | 4 5 3 5 59 | 4 5 3 5 59 6 | 2 2 2 2 2 28 | 2 3 2 33 | 100.0 66.7 100.0 84.8 | 0 0 0 0 0 0 1 1 | 1 0 1 12 | 0 1 13 | 0 0 | 0 6 0 | 2 1 9 | 2 1 11 0 | 0 0 1 | 1 0 2 0 | 45 47 50 20 | 9 11 143 9 | 51n, 45, 42 47, 20 | 6 9 103 8 | 7 5 9 80 | 3 3 7 41 | 50.0 77.8 40.6 50.0 |
| Nov 27 Dec 4 Dec 11 Dec 18 Dec 24 Jan 1 Totals Playoffs Jan 14 Jan 22 | Ind @ Wa @ Del Mia Buf Den Bal | W W W W 13-3 | 4 5 3 5 59 6 2 | 4 5 3 5 59 6 2 | 2 2 2 2 28 1 3 | 2 3 2 33 | 100.0 66.7 100.0 84.8 100.0 100.0 | 0 0 0 0 0 0 1 1 0 0 0 0 | 1 0 1 12 | 0 1 13 1 2 | 0 0 5 0 1 | 0 6 0 1 | 2 1 9 0 0 | 2 1 11 0 0 | 0 0 1 0 0 | 1 0 2 0 0 | 45 47 50 20 35 | 9 11 143 9 11 | 51n, 45, 42 47, 20 20 29, 35, 24 | 6 9 103 | 7 5 9 80 | 3 7 41 | 50.0 77.8 40.6 50.0 83.3 |
| Nov 27 Dec 4 Dec 11 Dec 18 Dec 24 Jan 1 Totals Playoffs Jan 14 | Ind @ Wa @ Dei Mia Buf | W S W N W W W T3-3 | 4 5 3 5 59 | 4 5 3 5 59 6 | 2 2 2 2 2 28 | 2 3 2 33 1 3 1 | 100.0 66.7 100.0 84.8 | 0 0 0 0 0 0 1 1 | 1 0 1 12 1 2 | 0 1 13 | 0 0 5 | 0 6 0 | 2 1 9 | 2 1 11 0 | 0 0 1 | 1 0 2 0 | 45 47 50 20 | 9 11 143 9 | 51n, 45, 42 47, 20 | 6 9 103 8 6 | 7 5 9 80 6 5 | 3 3 7 41 4 5 | 50.0 77.8 40.6 50.0 |

| | | STEPH | EN GO | OSTKO | WSKI | 'S GA | ME-B | Y-GA | ME CONT. | |
|-----------------------------------|---------------|-------------------------|-------------------|----------------------|----------------------|-----------------|----------------------|-------------------|--------------------------------|-----------------------------|
| 2012 New England Pa | | F0 | 4.40 | 20.00 | 20.00 | 40.40 | | | | W-1-W- |
| Date Opp W/L | PAT Ma Att | FG Ma Att Pct | 1-19 Ma Att | 20-29 Ma Att | 30-39 Ma Att | 40-49 Ma Att | 50+ Ma Att | LG F | Pts Kick-by-Kick | Kickoffs No InEZ TB PctTB |
| Sept 9 @ Ten W | 4 4 | 2 2 100.0 | 0 0 | 1 1 | 1 1 | 0 0 | 0 0 | | 10 25, 31 | 7 6 3 42.9 |
| Sept 16 Ari L | 0 0 | 4 5 80.0 | 0 0 | 0 0 | 1 1 | 1 2 | 2 2 | | 12 46, 34, 51, 53, 42n | 6 5 4 66.7 |
| Sept 23 @ Bal L | 3 3 | 3 3 100.0 | 0 0 | 1 1 | 1 1 | 1 1 | 0 0 | 49 | 12 37, 49, 20 | 7 5 3 42.9 |
| Sept 30 @ Buf W | 7 7 | 1 3 33.3 | 0 0 | 0 0 | 1 1 | 0 2 | 0 0 | 30 | 10 49n, 42n, 30 | 9 9 8 88.9 |
| Oct 7 Den W | 4 4 | 1 1 100.0 | 0 0 | 1 1 | 0 0 | 0 0 | 0 0 | 23 | 7 23 | 6 5 2 33.3 |
| Oct 14 @ Sea L Oct 21 NYJ W | 2 2 3 | 3 3 100.0 2 2 100.0 | 0 0 | 1 1 | 2 2 0 0 | 0 0 | 0 0 | | 11 25, 35, 35 | 6 6 4 66.7 5 4 1 20.0 |
| Oct 21 NYJ W Oct 28 @ StL W | 6 6 | 2 2 100.0 1 1 100.0 | 0 0 | 0 0 | 0 0 | 2 2 0 0 | 0 0 | 48 26 | 9 43, 48 9 26 | 5 4 1 20.0 8 5 3 37.5 |
| Nov 11 Buf W | 4 4 | 3 3 100.0 | 0 0 | 1 1 | 0 0 | 2 2 | 0 0 | | 13 43, 48, 27 | 8 8 6 75.0 |
| Nov 18 Ind W | 8 8 | 1 2 50.0 | 0 0 | 0 0 | 1 2 | 0 0 | 0 0 | | 11 36n, 31 | 10 4 3 30.0 |
| Nov 22 @ NYJ W | 7 7 | 0 1 0.0 | 0 0 | 0 0 | 0 1 | 0 0 | 0 0 | 0 | 7 39n | 8 7 1 12.5 |
| Dec 2 @ Mia W | 2 2 | 3 4 75.0 | 0 0 | 1 1 | 1 1 | 1 2 | 0 0 | | 11 49n, 43, 32, 20 | 6 6 5 83.3 |
| Dec 10 Hou W | 6 6 | 0 0 0.0 | 0 0 | 0 0 | 0 0 | 0 0 | 0 0 | 0 | 6 | 7 7 5 71.4 |
| Dec 12 SF L Dec 23 @ Jax W | 4 4 2 2 | 2 2 100.0 3 3 100.0 | 0 0 | 0 0 | 1 1 | 1 1 | 0 0 | 41 49 | 10 32, 41 11 25, 49, 38 | 7 4 1 16.7 6 2 1 16.7 |
| Dec 30 Mia W | 4 4 | 0 0 0.0 | 0 0 | 0 0 | 0 0 | 0 0 | 0 0 | 0 | 4 | 5 4 2 40.0 |
| Totals 12-4 | 66 66 | 29 35 82.9 | 0 0 | 8 8 | 10 12 | 9 13 | 2 2 | | 53 | 111 87 52 47.3 |
| Playoffs | | | | | | | | | | |
| Jan 13 Hou W | 5 5 | 2 2 100.0 | 0 0 | 0 0 | 2 2 | 0 0 | 0 0 | | 11 37, 38 | 8 6 3 37.5 |
| Jan 20 Bal L | 1 1 | 2 2 100.0 | 0 0 | 1 1 | 1 1 | 0 0 | 0 0 | 31 | 7 31, 25 | 3 0 0 0.0 |
| Totals 1-1 | 6 6 | 4 4 100.0 | 0 0 | 1 1 | 3 3 | 0 0 | 0 0 | 38 | 18 | 11 6 3 27.3 |
| 2013 New England Pa | triots | | | | | | | | | |
| | PAT | FG | 1-19 | 20-29 | 30-39 | 40-49 | 50+ | | | Kickoffs |
| Date Opp W/L | Ma Att | Ma Att Pct | Ma Att | Ma Att | Ma Att | Ma Att | Ma Att | | Pts Kick-by-Kick | No InEZ TB PctTB |
| Sept 8 @ Buf W Sept 12 NYJ W | 2 2 | 3 3 100.0 2 3 66.7 | 0 0 | 0 0 | 2 2 | 1 1 0 1 | 0 0 | 48 30 | 11 48, 33, 35 7 21, 30, 43n | 6 6 5 83.3 4 4 4 100.0 |
| Sept 22 TB W | 2 2 | 3 3 100.0 | 0 0 | 0 0 | 1 1 | 1 1 | 1 1 | | 11 53, 46, 33 | 5 5 5 100.0 |
| Sept 29 @ Atl W | 3 3 | 3 3 100.0 | 0 0 | 1 1 | 0 0 | 2 2 | 0 0 | | 12 48, 22, 49 | 7 7 6 85.7 |
| Oct 6 @ Cin L | 0 0 | 2 2 100.0 | 1 1 | 0 0 | 0 0 | 1 1 | 0 0 | 42 | 6 42, 19 | 3 3 2 66.7 |
| Oct 13 NO W | 3 3 | 3 3 100.0 | 0 0 | 1 1 | 1 1 | 0 0 | 1 1 | | 12 35, 54, 23 | 7 6 4 57.1 |
| Oct 20 @ NYJ L | 3 3 | 2 2 100.0 | 0 0 | 0 0 | 1 1 | 1 1 | 0 0 | 44 | 9 39, 44 | 6 6 5 83.3 |
| Oct 27 Mia W Nov 3 Pit W | 3 3 7 | 2 2 100.0 2 2 100.0 | 0 0 | 0 0 | 1 1 | 1 1 0 0 | 0 0 | 48 32 | 9 34, 48 13 20, 32 | 6 5 3 50.0 10 6 4 40.0 |
| Nov 13 @ Car L | 2 2 | 2 2 100.0 | 0 0 | 1 1 | 0 0 | 1 1 | 0 0 | 42 | 8 42, 26 | 5 5 2 40.0 |
| Nov 24 Den W | 4 4 | 2 2 100.0 | 0 0 | 0 0 | 2 2 | 0 0 | 0 0 | | 10 31, 31 | 7 4 4 57.1 |
| Dec 1 @ Hou W | 4 4 | 2 3 66.7 | 0 0 | 0 0 | 0 0 | 0 0 | 2 3 | 53 | 10 55n, 53, 53 | 7 7 5 71.4 |
| Dec 8 Cle W | 1 1 | 2 2 100.0 | 0 0 | 0 0 | 1 1 | 0 0 | 1 1 | 50 | 7 33, 50 | 6 3 2 40.0 |
| Dec 15 @ Mia L | 2 2 | 2 3 66.7 | 0 0 | 2 2 | 0 0 | 0 1 | 0 0 | 23 | 8 22, 48n, 23 | 5 3 2 40.0 |
| Dec 22 @ Bal W | 5 5 | 2 2 100.0 | 0 0 | 0 0 | 0 0 | 2 2 | 0 0 | - | 11 45, 42 | 8 8 6 75.0 |
| Dec 29 Buf W Totals 12-4 | 2 2 44 44 | 4 4 100.0 38 41 92.7 | 0 0 | 8 8 | 2 2 13 13 | 1 1 13 | 0 0 5 6 | | 14 43, 35, 29, 35 | 7 6 6 85.7 99 84 65 66.3 |
| Playoffs | 44 44 | 30 41 92.1 | ' ' | 0 0 | 13 13 | 11 13 | 5 6 | J4 I | 58 | 99 84 65 66.3 |
| Jan 11 Ind W | 5 5 | 0 0 0.0 | 0 0 | 0 0 | 0 0 | 0 0 | 0 0 | 0 | 5 | 7 7 7 100.0 |
| Jan 19 @ Den L | 1 1 | 1 1 100.0 | 0 0 | 0 0 | 0 0 | 1 1 | 0 0 | 47 | 4 47 | 4 2 2 66.7 |
| Totals 1-1 | 6 6 | 1 1 100.0 | 0 0 | 0 0 | 0 0 | 1 1 | 0 0 | 47 | 9 | 11 9 9 90.0 |
| 2014 New England Pa | triots | | | | | | | | | |
| | PAT | FG | 1-19 | 20-29 | 30-39 | 40-49 | 50+ | | No. 181-1-181-1 | Kickoffs |
| Date Opp W/L Sept 7 @ Mia L | Ma Att | Ma Att Pct 2 2 100.0 | Ma Att | Ma Att 0 0 | Ma Att 0 0 | Ma Att 2 2 | Ma Att 0 0 | LG F | Pts Kick-by-Kick 8 45, 47 | No InEZ TB PctTB 5 4 2 40.0 |
| Sept 7 @ Mia L Sept 14 @ Min W | 2 2 3 3 | 2 2 100.0 3 3 100.0 | 0 0 | 0 0 | 0 0 | 2 2 2 2 | 0 0 | | 8 45, 47 12 48, 47, 27 | 5 4 2 40.0 7 5 4 57.1 |
| Sept 21 Oak W | 1 1 | 3 3 100.0 | 0 0 | 2 2 | 1 1 | 0 0 | 0 0 | | 10 21, 20, 36 | 4 4 4 100.0 |
| Sept 29 @ KC L | 2 2 | 0 0 0.0 | 0 0 | 0 0 | 0 0 | 0 0 | 0 0 | 0 | 2 | 3 2 1 33.3 |
| Oct 5 Cin W | 4 4 | 5 5 100.0 | 1 1 | 1 1 | 1 1 | 2 2 | 0 0 | | 19 48, 19, 23, 47, 35 | 10 8 3 30.0 |
| Oct 12 @ Buf W | 4 4 | 3 4 75.0 | 0 0 | 0 0 | 0 1 | 2 2 | 1 1 | | 13 36n, 42, 53, 40 | 7 7 5 71.4 |
| Oct 16 NYJ W | 3 3 | 2 2 100.0 | 0 0 | 0 0 | 2 2 | 0 0 | 0 0 | 39 | 9 39, 36 | 5 5 3 60.0 |
| Oct 26 Chi W Nov 2 Den W | 6 6 | 3 3 100.0 3 3 100.0 | 0 0 | 2 2 | 1 1 0 0 | 0 0 2 2 | 0 0 | | 15 23, 27, 39 13 49 29 45 | 10 8 5 50.0 9 3 3 33.3 |
| Nov 16 @ Ind W | 6 6 | 0 0 0.0 | 0 0 | 0 0 | 0 0 | 0 0 | 0 0 | 0 | 13 49, 29, 45 6 | 7 6 5 71.4 |
| Nov 23 Det W | 4 4 | 2 2 100.0 | 0 0 | 0 0 | 1 1 | 1 1 | 0 0 | | 10 35, 43 | 6 6 5 83.3 |
| Nov 30 @ GB L | 3 3 | 0 1 0.0 | 0 0 | 0 0 | 0 0 | 0 1 | 0 0 | 0 | 3 47n | 4 2 0 0.0 |
| Dec 7 @ SD W | 2 2 | 3 3 100.0 | 0 0 | 2 2 | 1 1 | 0 0 | 0 0 | | 11 22, 22, 38 | 6 5 4 66.7 |
| Dec 14 Mia W | 5 5 | 2 2 100.0 | 0 0 | 0 0 | 2 2 | 0 0 | 0 0 | | 11 35, 36 | 8 6 6 75.0 |
| Dec 21 @ NYJ W | 2 2 | 1 1 100.0 | 0 0 | 1 1 | 0 0 | 0 0 | 0 0 | 24 | 5 24 | 4 2 1 25.0 |
| Dec 28 Buf L Totals 9-7 | 0 0 31 33 | 3 3 100.0 35 42 83.3 | 0 0 0 0 | 10 10 | 7 7 | 1 1 1 | 0 0 2 5 | 44 52 1 | 9 24, 44, 35 36 | 4 3 2 50.0 80 66 47 58.8 |
| 101013 3-1 | 1 00 | J 72 00.3 | , , , | 10 10 | ' ' | 10 20 | , - J | VE | ~~ | 00 00 TI 30.0 |

| | | | | | S | ΤE | PH | EN | GO | ST | KO | WS | KI | 'S (| GA | ME | -B) | /-G | AM | IE CONT. | | | | |
|--|---|---------------------------------------|--|--|---|---|--|---|---|---|---|---|---|--|---|---|---|--|--|---|--|---|---|---|
| Playoffs Jan 10 Jan 18 Feb 1 Totals | Bal Ind Sea | W W W 3-0 | 5 6 4 15 | 5 6 4 15 | 0 1 0 | 0 1 0 | 0.0 100.0 0.0 100.0 | 0 0 0 | 0 0 0 | 0 1 0 | 0 1 0 | 0 0 0 | 0 0 0 | 0 0 0 | 0 0 0 | 0 0 0 | 0 0 0 | 0 21 0 21 | 5 9 4 18 | 21 | 6 8 5 19 | 2 6 5 | 0 4 5 9 | 0.0 50.0 100.0 47.4 |
| 2015 Ne | w Engla | ınd Pat | | 1 | | | | | | | | | | | 1 | | | | | | 1 | | | |
| Date Sept 10 Sept 20 Sept 27 Oct 11 Oct 18 Oct 25 Oct 29 | Opp Pit @ Buf Jax @ Dal @ Ind NYJ Mia | W/L W W W W W | PA 4 4 6 3 4 3 4 4 | 4 4 6 3 4 3 4 | Ma 0 4 3 3 2 3 2 2 | FG Att 0 4 3 3 2 3 2 | 90.0 100.0 100.0 100.0 100.0 100.0 100.0 | 1-1 Ma | 9 Att 0 0 0 0 0 0 0 0 0 0 0 0 0 0 | 0 2 1 0 0 1 | Att 0 2 1 0 0 0 1 0 0 | Ma 0 0 0 1 1 1 1 1 1 1 | -39 Att 0 0 0 0 1 1 1 1 1 1 | Ma 0 1 2 1 1 1 0 | 0 1 2 1 1 1 0 | Ma 0 1 0 1 0 0 1 1 1 1 1 1 1 1 1 1 1 1 1 | 0+ Att 0 1 0 1 0 0 1 | 0 50 46 57 40 46 52 | Pts 4 16 15 12 10 12 10 | Kick-by-Kick 46, 21, 50, 25 46, 20, 46 49, 57, 34 40, 35 38, 46, 24 52, 36 | 5 9 10 7 7 7 7 | 5 8 9 7 7 7 7 | 4 7 7 6 6 5 | 80.0 77.8 70.0 85.7 85.7 71.4 71.4 |
| Nov 8 Nov 15 Nov 23 Nov 29 Dec 6 Dec 13 Dec 20 Dec 27 Jan 3 Totals | Was @ NY Buf @ Der Phi @ Hou Ten @ NY @ Mia | W L L W W | 3 3 2 3 4 3 3 2 1 | 3 2 3 4 3 2 1 | 2 2 2 1 0 2 4 2 1 | 2 2 3 1 0 2 5 2 2 | 100.0 100.0 66.7 100.0 0.0 100.0 80.0 100.0 50.0 | 0 0 0 0 0 0 0 | 0 0 0 0 0 0 0 | 2 0 0 0 0 0 0 0 | 2 0 0 0 0 0 0 0 0 | 0 1 2 0 0 0 2 1 1 | 0 1 2 0 0 0 2 1 1 | 0 0 1 0 2 2 1 0 | 0 0 0 1 0 2 3 1 1 | 0 1 0 0 0 0 0 0 | 0 1 1 0 0 0 0 0 | 21 54 35 47 0 49 43 44 34 | 9 9 8 6 4 9 15 8 4 | 21, 21 31, 54 35, 54n, 35 47 43, 49 43, 48 43, 48n, 38, 42, 32 | 6 6 5 4 3 6 8 6 3 | 4 5 4 4 1 6 7 5 3 | 2 3 3 2 0 5 6 5 3 | 40.0 50.0 60.0 50.0 0.0 83.3 75.0 83.3 100.0 |
| Playoffs Jan 16 | KC | W | 3 | 3 | 2 | 2 | 100.0 | 0 | 0 | 0 | 0 | 1 | 1 | 1 | 1 | 0 | 0 | 40 | 9 | 40, 32 | 6 | 6 | 3 | 50.0 |
| Jan 24 Totals | @ Der | 1-1 | 0 3 | 4 | 2 4 | 2 4 | 100.0 100.0 | 0 | 0 0 | 0 0 | 0 0 | 1 2 | 1 2 | 1 2 | 1 2 | 0 0 | 0 0 | 46 46 | 6 15 | 46, 38 | 5 11 | 10 | 7 | 100.0 70.0 |
| 2016 Ne | w Engla | ınd Pat | | _ | | | | | | | | | | | | _ | | | | | | .,, | | |
| Date Sept 11 Sept 18 Sept 22 Oct 2 Oct 9 Oct 16 Oct 23 Oct 23 Nov 23 Nov 20 Nov 27 Dec 4 Dec 12 Dec 18 Dec 24 Jan 1 Totals Playoffs Jan 14 Jan 22 Feb 5 Totals | Hou Pit Atl | W W W W W W W W W W W W W W W W W W W | 2 4 3 0 4 3 3 5 3 3 1 2 4 4 1 5 5 3 4 6 6 6 6 7 7 7 7 7 7 7 7 7 7 7 7 7 7 7 | T Att 2 4 3 0 4 4 4 5 5 3 4 1 5 3 49 4 4 1 9 | Ma 3 1 2 0 1 2 0 2 1 1 3 4 0 3 2 2 27 7 | 1 4 4 0 3 2 3 3 32 2 3 2 3 2 2 3 | Pct 100.0 10 | 1-1 Ma | 9 Att 0 | 20- Ma 0 0 0 2 0 0 0 0 0 0 0 1 2 1 9 0 1 1 0 1 | 29 Att 0 | 30 Ma 1 1 1 0 0 1 1 1 1 0 0 0 0 0 0 0 0 7 7 0 1 1 1 2 2 | -39 Att 1 2 0 0 1 1 1 1 1 1 1 1 | 40 Ma 1 0 0 0 0 0 1 0 0 0 0 0 1 3 3 0 0 2 0 0 1 1 9 9 1 1 1 1 3 3 | -49 Att 1 | 50 Ma 1 0 0 0 0 0 0 0 0 0 0 0 0 0 0 0 0 0 0 | Att 1 | 53 34 25 0 31 46 0 51 30 38 41 48 0 45 29 40 53 43 47 41 | Pts 11 7 9 0 7 9 3 11 6 6 10 14 4 10 11 9 127 10 12 6 28 | Kick-by-Kick 47, 53, 32 34, 39n 24, 25 48n 50n, 31 46, 31 51, 32 30 38 28, 39n, 29, 41 28, 48, 45, 45 45, 40, 21 29, 22 40, 26, 52n 19, 43 31, 47, 26 41, 33 | No 6 6 6 6 1 1 6 7 7 5 5 6 6 6 7 7 5 5 8 8 7 93 7 8 6 6 21 | Inex 4 6 6 4 1 2 5 3 5 5 4 7 7 5 4 4 5 5 67 4 6 6 1 1 1 1 1 1 1 1 | Ref Ref | 900 PctTB 33.3 83.3 50.0 100.0 33.3 57.1 40.0 57.1 60.0 83.3 50.0 42.9 60.0 60.0 50.0 71.4 55.9 57.1 62.5 0.0 45.0 |
| Date Sept 7 Sept 17 Sept 24 Oct 1 Oct 5 Oct 15 Oct 22 Oct 29 Nov 12 Nov 19 Nov 26 | Opp KC @ NO Hou Car @ TB @ NY Atl LAC @ Der @ Oal Mia | W/L W W L W W W W W W W | PA | T Att 3 4 4 3 1 3 2 1 5 3 5 | Ma 2 3 0 3 4 1 3 4 2 4 0 | FG Att 2 3 0 3 4 2 3 6 2 4 0 | Pct 100.0 100.0 100.0 100.0 100.0 100.0 66.7 100.0 100.0 0.0 100.0 0.0 | 1-1 Ma 0 0 0 0 0 0 0 0 0 0 | 9 Att 0 0 0 0 0 0 0 0 0 0 | 20- Ma 1 3 0 0 2 1 2 2 2 1 0 | 29 Att 1 3 0 0 2 1 2 2 2 1 0 0 | 30 Ma 1 0 0 1 0 0 1 1 0 0 0 0 0 0 0 0 0 0 0 0 | -39 Att 1 0 0 0 1 0 0 1 1 0 0 0 0 0 0 0 0 0 0 | 40 Ma 0 0 0 1 2 0 0 1 0 1 0 | -49 Att 0 0 0 0 1 2 1 0 3 0 1 0 0 | 50 Ma 0 0 0 1 0 0 0 0 0 0 0 0 0 0 0 0 0 0 0 | 0+ Att 0 0 0 0 1 0 0 0 0 0 0 0 0 0 0 0 0 0 0 | 28 0 58 48 28 38 43 28 62 0 | Pts 9 12 4 12 13 6 11 13 11 15 5 | Kick-by-Kick 25, 32 28, 24, 27 41, 35, 58 27, 23, 45, 48 47n, 28 29, 21, 38 25, 36, 43n, 43, 43n, 26 25, 28 62, 51, 40, 29 | 6 7 6 6 6 6 5 6 6 8 7 6 | Kid InEZ 6 3 4 4 5 4 1 5 3 6 4 | 2 2 2 3 5 2 1 2 1 6 | PctTB 33.3 28.6 33.3 50.0 83.3 40.0 16.7 33.3 12.5 85.7 33.3 |

| | | | | | S | ΠĒ | PH | EN | GC | DST | KO | WS | SKI | 'S | GA | ME | - B \ | Y-G | AM | IE CONT. | | | | |
|---|--|---|---|---|---|--|--|---|--|---|--|---|---|--|---|--|---|--|---|---|---|---|--|--|
| Dec 3 | @ Buf | W | 2 | 2 | 3 | | 100.0 | 0 | 0 | 0 | 0 | 2 | 2 | 0 | 0 | 1 | 1 | 50 | 11 | 50, 31, 39 | 6 | 5 | 3 | 50.0 |
| Dec 11 Dec 17 | @ Mia @ Pit | L W | 2 1 | 2 | 2 2 | | 100.0 100.00 | 0 | 0 0 | 0 | 0 | 1 1 | 1 1 | 1 | 1 | 0 | 0 | 46 46 | 8 7 | 46, 33 32, 46 | 5 6 | 1 2 | 1 1 | 25.0 16.7 |
| Dec 24 | Buf | W | 4 | 4 | 3 | 3 | 100.0 | 0 | 0 | 1 | 1 | 1 | 1 | 1 | 1 | 0 | 0 | 40 | 13 | 21, 40, 34 | 8 | 6 | 6 | 75.0 |
| Dec 31 Totals | NYJ | W 13-3 | 3 45 | 3 47 | 1 37 | 40 | 100.0 92.5 | 0 | 0 0 | 1 16 | 1 16 | 0 9 | 0 9 | 0 8 | 0 11 | 0 4 | 0 4 | 21 62 | 6 156 | 21 | 5 99 | 60 | 1 40 | 20.0 40.8 |
| Playoffs Jan 13 | Ten | W | 5 | 5 | 0 | 1 | 0.0 | 0 | 0 | 0 | 0 | 0 | 0 | 0 | 0 | 0 | 1 | 0 | 5 | 53n | 6 | 5 | 2 | 33.3 |
| Jan 21 | Jax | W | 3 | 3 | 1 | 1 | 100.0 | 0 | 0 | 0 | 0 | 1 | 1 | 0 | 0 | 0 | 0 | 31 | 6 | 31 | 5 | 4 | 3 | 60.0 |
| Feb 4 Totals | Phi | 2-1 | 3 11 | 4 12 | 2 3 | 3 5 | 66.7 60.0 | 0 | 0 0 | 1 | 2 2 | 0 1 | 0 1 | 1 1 | 1 1 | 0 0 | 0 1 | 45 45 | 9 20 | 26, 26n, 45 | 7 18 | 13 | 3 8 | 42.9 44.4 |
| 2018 Ne | w Engla | | | ** | - | - | ** * 1 | - | ~ 1 | ı | • 1 | | | | 1 | - | 1 | | | | - | - | - | |
| | | | PA | | | FG | 5 | I . | 19 | 1 | -29 | |)-39 | I |)-49 | | 0+ | | 54. | | L | | ckoffs | |
| Date Sept 9 | Opp Hou | W/L W | Ma 3 | Att 3 | Ma 2 | Att 2 | Pct 100.0 | Ma 0 | Att 0 | Ma 0 | Att 0 | Ma 2 | Att 2 | Ma 0 | Att 0 | Ma 0 | Att 0 | LG 39 | Pts 9 | Kick-by-Kick 39, 35 | No | InEZ 4 | TB | 16.7 |
| Sept 16 | @ Jax | L | 2 | 2 | 2 | 3 | 66.7 | 0 | 0 | 1 | 1 | 0 | 0 | 1 | 1 | 0 | 1 | 46 | 8 | 54n, 29, 46 | 5 | 3 | 2 | 40.0 |
| Sept 23 Sept 30 | @ Det Mia | L W | 1 5 | 1 5 | 1 1 | 1 1 | 100.0 100.0 | 0 | 0 | 0 | 0 | 1 0 | 1 0 | 0 | 0 | 0 | 0 | 36 20 | 4 8 | 36 20 | 3 7 | 3 6 | 3 5 | 100.0 71.4 |
| Oct 4 | Ind | W | 5 | 5 | 1 | 1 | 100.0 | 0 | 0 | 0 | 0 | 0 | 0 | 1 | 1 | 0 | 0 | 45 | 8 | 45 | 7 | 6 | 6 | 85.7 |
| Oct 14 Oct 21 | KC | W | 4 5 | 4 5 | 5 1 | 5 1 | 100.0 100.0 | 0 | 0 | 2 | 2 | 1 0 | 1 0 | 1 | 1 0 | 1 0 | 1 0 | 50 29 | 19 8 | 48, 24, 39, 50, 28 29 | 9 7 | 6 6 | 4 | 44.4 42.9 |
| Oct 21 | @ Buf | W | 1 | 1 | 4 | 5 | 80.0 | 0 | 0 | 2 | 2 | 1 | 1 | 1 | 1 | 0 | 1 | 40 | 13 | 25, 40, 28, 50n, 25 | 7 | 4 | 4 | 57.1 |
| Nov 4 | GB @ Ten | W | 4 1 | 4 1 | 1 1 | 1 | 100.0 | 0 | 0 | 1 | 1 | 0 | 0 | 0 | 0 | 0 1 | 0 2 | 28 52 | 7 4 | 28 | 6 | 4 1 | 4 1 | 66.7 33.3 |
| Nov 11 Nov 24 | @ NYJ | | 3 | 3 | 2 | 2 | 50.0 100.0 | 0 | 0 | 0 | 0 | 2 | 2 | 0 | 0 | 0 | 0 | 52 34 | 9 | 52, 52n 34, 32 | 6 | 5 | 4 | 33.3 66.7 |
| Dec 2 | Min | W | 3 | 3 | 1 | 2 | 50.0 | 0 | 0 | 1 | 1 | 0 | 0 | 0 | 1 | 0 | 0 | 20 | 6 | 20, 48n | 5 | 3 | 3 | 60.0 |
| Dec 9 Dec 16 | @ Mia @ Pit | L | 3 1 | 4 1 | 2 1 | 3 1 1 | 66.7 100.00 | 0 | 0 | 1 0 | 1 0 | 1 | 1 1 | 0 | 1 | 0 | 0 | 32 33 | 9 4 | 42n, 32, 22 33 | 7 3 | 6 2 | 5 2 | 71.4 66.7 |
| Dec 23 | Buf | W | 3 | 3 | 1 | 1 | 100.0 | 0 | 0 | 1 | 1 | 0 | 0 | 0 | 0 | 0 | 0 | 24 | 6 | 24 | 5 | 2 | 1 | 20.0 |
| Dec 30 | NYJ | W 11-5 | 5 49 | 5 50 | 1 27 | 1 32 | 100.0 | 0 0 | 0 0 | 0 11 | 0 11 | 1 10 | 1 10 | 0 4 | 0 6 | 0 2 | 0 5 | 38 52 | 8 130 | 38 | 7 93 | 3 64 | 2 50 | 28.6 53.8 |
| Totals Playoffs | | 11-5 | 45 | υ | 21 | 32 | 84.4 | U | U | 11 | 11 | ΙU | 10 | 4 | Ū | 4 | J | 92 | 130 | | 30 | 04 | Эυ | ეა.ი |
| Jan 13 | LAC | W | 5 | 5 | 2 | 2 | 100.0 | 0 | 0 | 1 | 1 | 1 | 1 | 0 | 0 | 0 | 0 | 30 | 11 | 28, 30 | 8 | 2 | 2 | 25.0 |
| Jan 20 Feb 3 | @ KC LAR | W | 4 1 | 4 1 | 1 2 | 1 | 100.0 66.7 | 0 | 0 | 0 | 0 | 0 | 0 0 | 1 2 | 1 | 0 | 0 | 47 42 | 7 7 | 47 46n, 42, 41 | 6 | 2 | 1 | 16.7 75.0 |
| Totals | | 3-0 | 10 | 10 | 5 | 6 | 83.3 | 0 | 0 | 1 | 1 | 1 | 1 | 3 | 4 | 0 | 0 | 47 | 25 | , | 18 | 7 | 6 | 33.3 |
| 2019 Ne | w Engla | nd Pat | | | | | | | | | | | | | | | | | | | | | | |
| Date | Орр | | PA Ma | T Att | Ma | FG Att | Pct | 1- Ma | ·19 Att | 20- Ma | -29 Att | 30 Ma |)-39 Att | 40 Ma |)-49 Att | 5 Ma | 0+ Att | LG | Pts | Kick-by-Kick | No | Kid InEZ | ckoffs TB | PctTB |
| | | W/L | Ma | | | | 100.0 | 0 | 0 | 1 | 1 | 2 | 2 | 1 | 1 | 0 | 0 | 41 | 15 | 25, 41, 35, 39 | 8 | | 6 | 75.0 |
| Sept 8 | Pit | W/L W | 3 | 3 | 4 | 4 | | | | | | 1 | | 1 | | _ | Λ | 28 | 7 | 48n, 28 | | 6 | | 87.5 |
| Sept 8 Sept 15 | Pit @ Mia | W | 3 4 | 3 6 | 4 1 1 | 2 | 50.0 | 0 | 0 | 1 | 1 | 0 1 | 0 1 | 0 | 1 | 0 | 0 | | | | 8 | 8 | 7 | |
| Sept 8 | Pit @ Mia NYJ | W W W | 3 | 3 | 1 | 2 | | 0 0 0 | 0 0 0 | 1 0 1 | 0 1 | 1 | 1 0 | 0 | 1 0 0 | 0 0 0 | 0 | 37 23 | 6 | 37 23 | | - | | 100.0 50.0 |
| Sept 8 Sept 15 Sept 22 Sept 29 | Pit @ Mia NYJ | W W W | 3 4 3 1 | 3 6 4 | 1 1 | 2 | 50.0 100.0 100.0 | 0 0 0 | 0 0 0 | 1 0 | 0 1 | 1 | 1 0 | 0 | 0 | 0 | 0 | 37 | 6 | 37 | 8 | 8 | 7 6 | 100.0 50.0 |
| Sept 8 Sept 15 Sept 22 Sept 29 Totals | Pit @ Mia NYJ @ Buf | W W W W | 3 4 3 1 | 3 6 4 2 | 1 1 1 | 2 1 1 | 50.0 100.0 | 0 0 0 Pla | 0 0 0 aced o | 1 0 1 on injured | 0 1 d reser | 1 0 rve on C | 1 0 Oct. 2, | 0 0 2019 | 0 | 0 | 0 | 37 23 | 6 4 | 37 | 8 6 4 | 8 6 3 | 7 6 2 | 100.0 |
| Sept 8 Sept 15 Sept 22 Sept 29 Totals 2020 Ter | Pit @ Mia NYJ @ Buf | W W W W 4-0 | 3 4 3 1 | 3 6 4 2 15 | 1 1 1 | 2 1 1 8 | 50.0 100.0 100.0 87.5 | 0 0 0 Pla 0 | 0 0 0 aced o 0 | 1 0 1 nn injured 3 | 0 1 d reser 3 | 1 0 rve on C 3 | 1 0 Oct. 2, 3 3 | 0 0 2019 1 | 0 0 2 0-49 | 0 0 0 | 0 0 0 | 37 23 41 | 6 4 32 | 37 23 | 8 6 4 26 | 8 6 3 23 | 7 6 2 21 ckoffs | 100.0 50.0 80.8 |
| Sept 8 Sept 15 Sept 22 Sept 29 Totals 2020 Tel | Pit @ Mia NYJ @ Buf | W W W 4-0 | 3 4 3 1 11 6 PA | 3 6 4 2 15 | 1 1 1 7 | 2 1 1 8 FG Att | 50.0 100.0 100.0 87.5 | 0 0 0 Pla 0 | 0 0 0 aced o 0 | 1 0 1 n injured 3 | 0 1 d reser 3 -29 Att | 1 0 ve on C 3 30 Ma | 1 0 Oct. 2, 3 3 0-39 Att | 0 0 2019 1 40 Ma | 0 0 2 0-49 Att | 0 0 0 5 Ma | 0 0 0 0+ Att | 37 23 41 LG | 6 4 32 Pts | 37 23 Kick-by-Kick | 8 6 4 26 | 8 6 3 23 Kid | 7 6 2 21 ckoffs TB | 100.0 50.0 80.8 PctTB |
| Sept 8 Sept 15 Sept 22 Sept 29 Totals 2020 Ter | Pit @ Mia NYJ @ Buf | W W W 4-0 | 3 4 3 1 | 3 6 4 2 15 | 1 1 1 | 2 1 1 8 | 50.0 100.0 100.0 87.5 | 0 0 0 Pla 0 | 0 0 0 aced o 0 | 1 0 1 nn injured 3 | 0 1 d reser 3 | 1 0 rve on C 3 | 1 0 Oct. 2, 3 3 | 0 0 2019 1 | 0 0 2 0-49 | 0 0 0 | 0 0 0 | 37 23 41 | 6 4 32 | 37 23 | 8 6 4 26 | 8 6 3 23 | 7 6 2 21 ckoffs | 100.0 50.0 80.8 |
| Sept 8 Sept 15 Sept 22 Sept 29 Totals 2020 Tet Date Sept 14 Sept 20 Sept 27 | Pit @ Mia NYJ @ Buf nnessee Opp @ Den Jax @ Min | W W W 4-0 Titans W/L W W | 3 4 3 1 11 S PA Ma 1 3 1 | 3 6 4 2 15 T Att 2 4 1 | 1 1 1 7 7 Ma 1 2 6 | 2 1 1 8 FG Att 4 2 6 | 50.0 100.0 100.0 87.5 Pct 25.0 | 0 0 0 0 0 1- Ma 0 0 | 0 0 0 acced o 0 | 1 0 1 0 1 1 0 1 1 1 1 1 1 1 1 1 1 1 1 1 | 0 1 d reser 3 -29 Att 1 0 0 | 30 Ma 0 0 3 | 1 0 Oct. 2, 3 3 0-39 Att 0 0 3 | 0 0 2019 1 40 Ma 0 1 0 | 0 0 2 2 0-49 Att 3 1 0 | 0 0 0 5 <u>Ma</u> 0 1 3 | 0 0 0 0+ Att 0 1 3 | 37 23 41 LG 25 51 55 | 6 4 32 Pts 4 9 19 | 37 23 Kick-by-Kick 47wr, 44b, 42wl, 25 | 8 6 4 26 No 4 6 9 | 8 6 3 23 Kid InEZ 4 5 7 | 7 6 2 21 ckoffs TB 4 5 7 | 100.0 50.0 80.8 PctTB 100.0 83.3 77.8 |
| Sept 8 Sept 15 Sept 22 Sept 29 Totals 2020 Tet Date Sept 14 Sept 20 Sept 27 Oct 13 | Pit @ Mia NYJ @ Buf mnessee Opp @ Den Jax | W W W 4-0 Titans | 3 4 3 1 11 6 P A Ma 1 3 | 3 6 4 2 15 T Att | 1 1 1 7 7 Ma 1 2 | 2 1 1 8 FG Att 4 2 | 50.0 100.0 100.0 87.5 Pct 25.0 100.0 | 0 0 0 Pla 0 1-' Ma | 0 0 0 aced o 0 | 1 0 1 nn injured 3 20- Ma 1 0 | 0 1 d reser 3 -29 Att 1 0 | 1 0 ove on C 3 30 Ma 0 0 | 1 0 Oct. 2, 3 3 0-39 Att 0 0 | 0 0 2019 1 40 Ma 0 1 | 0 0 2 2 0-49 Att 3 1 | 0 0 0 50 Ma 0 1 | 0 0 0 0+ Att 0 1 | 37 23 41 LG 25 51 | 6 4 32 Pts 4 9 | 37 23 Kick-by-Kick 47wr, 44b, 42wl, 25 51, 49 | 8 6 4 26 No 4 6 | 8 6 3 23 Kid InEZ 4 5 | 7 6 2 21 ckoffs TB 4 5 | 100.0 50.0 80.8 PctTB 100.0 83.3 |
| Sept 8 Sept 15 Sept 22 Sept 29 Totals 2020 Tet Date Sept 14 Sept 20 Sept 27 Oct 13 Oct 18 Oct 25 | Pit @ Mia NYJ @ Buf nnessee Opp @ Den Jax @ Min Buf Hou Pit | W W W W W W W W W W W L | 3 4 3 1 11 6 Ma 1 6 4 3 | 3 6 4 2 15 T Att 2 4 1 6 4 3 | 1 1 1 1 7 Ma 1 2 6 0 0 | 2 1 1 8 FG Att 4 2 6 0 2 2 | 50.0 100.0 100.0 87.5 Pct 25.0 100.0 100.0 - 0.0 50.0 | 0 0 0 Pla 0 1-1 Ma 0 0 0 0 0 0 0 0 0 0 0 0 0 0 0 0 0 0 | 0 0 0 aced o 0 19 Att 0 0 0 0 | 1 0 1 1 0 1 1 1 1 1 1 1 1 1 1 1 1 1 1 1 | 0 1 d reser 3 -29 Att 1 0 0 0 1 | 30 Ma 0 0 0 0 0 0 0 0 0 0 0 0 0 0 0 0 0 0 | 1 0 Oct. 2, 3 3 O-39 Att 0 0 3 0 1 0 | 0 0 2019 1 40 Ma 0 1 0 0 0 0 | 0 0 2 0-49 Att 3 1 0 0 0 | 0 0 0 50 Ma 0 1 3 0 0 1 | 0 0 0 0+ Att 0 1 3 0 0 1 | 37 23 41 LG 25 51 55 | 6 4 32 Pts 4 9 19 6 4 6 | 37 23 Kick-by-Kick 47wr, 44b, 42wl, 25 51, 49 39, 31, 30, 51, 54, 55 27b, 37wr 51, 45wr | 8 6 4 26 No 4 6 9 7 6 5 | 8 6 3 23 Kii (InEZ 4 5 7 4 5 4 5 | 7 6 2 21 ckoffs TB 4 5 7 1 4 4 | 100.0 50.0 80.8 PctTB 100.0 83.3 77.8 14.3 66.7 80.0 |
| Sept 8 Sept 15 Sept 22 Sept 29 Totals 2020 Tel Date Sept 14 Sept 20 Sept 27 Oct 13 Oct 18 Oct 25 Nov 1 | Pit @ Mia NYJ @ Buf mnessee Opp @ Den Jax @ Min Buf Hou Pit @ Cin | W W W W A-0 R Titans | 3 4 3 1 1 11 S PA Ma 1 3 1 6 4 3 2 2 | 3 6 4 2 15 T Att 2 4 1 6 4 3 2 | 1 1 1 7 Ma 1 2 6 0 0 | 2 1 1 8 FG Att 4 2 6 0 0 2 2 1 | 50.0 100.0 100.0 87.5 Pct 25.0 100.0 100.0 - 0.0 50.0 0.0 | 0 0 0 Pla 0 1-1 Ma 0 0 0 0 0 0 0 0 0 0 0 0 0 0 0 0 0 0 | 0 0 0 0 0 0 119 Att 0 0 0 0 | 1 0 1 1 0 1 1 1 1 1 1 1 1 1 1 1 1 1 1 1 | 0 1 d reser 3 -29 Att 1 0 0 0 1 0 | 30 Ma 0 0 0 0 0 0 0 0 0 0 0 0 0 0 0 0 0 0 | 1 0 0 0ct. 2, 2 3 0-39 Att 0 0 3 0 1 0 0 | 0 0 2019 1 40 Ma 0 1 0 0 0 0 | 0 0 2 2 0-49 Att 3 1 0 0 0 1 | 0 0 0 5 Ma 0 1 3 0 0 1 0 | 0 0 0 0+ Att 0 1 3 0 0 0 1 1 | 37 23 41 LG 25 51 55 - | 6 4 32 Pts 4 9 19 6 4 6 2 | 37 23 Kick-by-Kick 47wr, 44b, 42wl, 25 51, 49 39, 31, 30, 51, 54, 55 27b, 37wr 51, 45wr 53ru | 8 6 4 26 No 4 6 9 7 6 5 4 | 8 6 3 23 Kii InEZ 4 5 7 4 5 4 5 4 0 | 7 6 2 21 ckoffs TB 4 5 7 1 4 4 4 0 | 100.0 50.0 80.8 PctTB 100.0 83.3 77.8 14.3 66.7 80.0 0.0 |
| Sept 8 Sept 15 Sept 22 Sept 29 Totals 2020 Tel Date Sept 14 Sept 20 Oct 13 Oct 18 Oct 25 Nov 1 Nov 8 Nov 12 | Pit @ Mia NYJ @ Buf nnessee Opp @ Den Jax @ Min Buf Hou Pit @ Cin Chi Ind | W W W W W W W W W W W L | 3 4 3 1 11 6 Ma 1 6 4 3 | 3 6 4 2 15 15 Att 2 4 1 6 6 4 3 2 3 2 2 | 7 Ma 1 2 6 0 0 1 0 1 1 | 2 1 1 8 FG Att 4 2 6 0 0 2 2 1 1 1 2 | 50.0 100.0 100.0 87.5 Pct 25.0 100.0 100.0 50.0 0.0 100.0 50.0 | 0 0 0 Pla 0 1 Ma 0 0 0 0 0 0 0 0 0 0 0 0 0 0 0 0 0 0 | 0 0 0 0 0 119 Att 0 0 0 0 0 | 1 0 1 1 0 1 1 1 1 1 1 1 1 1 1 1 1 1 1 1 | 0 1 1 d reser 3 | 30 Ma 0 0 0 0 0 0 0 0 0 0 0 0 0 0 0 0 0 0 | 1 0 0 Oct. 2, 1 3 3 3 4 4 1 0 0 0 3 0 0 0 0 0 0 0 0 0 0 0 0 0 0 0 | 0 0 2019 1 40 Ma 0 1 0 0 0 0 0 | 0 0 2 2 Att 3 1 0 0 0 0 1 0 1 | 0 0 0 Ma 0 1 3 0 0 1 0 1 0 | 0 0 0 0 4 Att 0 1 3 0 0 0 1 1 1 0 0 1 | 37 23 41 LG 25 51 55 | 6 4 32 Pts 4 9 19 6 4 6 | 37 23 Kick-by-Kick 47wr, 44b, 42wl, 25 51, 49 39, 31, 30, 51, 54, 55 27b, 37wr 51, 45wr | 8 6 4 4 26 No 4 6 9 7 6 5 4 5 4 | 8 8 6 3 3 23 KiinEZ 4 5 7 4 4 5 5 4 4 0 0 3 3 2 2 | 7 6 2 21 ckoffs TB 4 5 7 1 4 4 0 0 2 1 1 | 100.0 50.0 80.8 PctTB 100.0 83.3 77.8 14.3 66.7 80.0 |
| Sept 8 Sept 15 Sept 22 Sept 29 Totals 2020 Tel Date Sept 14 Sept 27 Oct 13 Oct 18 Oct 25 Nov 1 Nov 8 Nov 12 Nov 22 | Pit @ Mia NYJ @ Buf nnessee Opp @ Den Jax @ Min Buf Hou Pit @ Cin Chi Ind @ Bal | W W W W W W W W W W W W W W W W W W W | 3 4 3 1 1 11 S PA Ma 1 3 1 6 4 3 2 3 2 1 1 | 3 6 4 2 15 15 Att 2 4 1 6 6 4 3 2 2 3 2 1 | 7 Ma 1 2 6 0 0 1 1 0 1 1 3 | 2 1 1 8 FG Att 4 2 6 6 0 2 2 2 1 1 1 2 3 | 50.0 100.0 100.0 87.5 Pct 25.0 100.0 0.0 50.0 0.0 100.0 50.0 100.0 | 0 0 0 0 1-' Ma 0 0 0 0 0 0 0 0 | 0 0 0 0 aced o 0 0 119 Att 0 0 0 0 0 | 1 0 1 1 0 1 1 1 1 1 1 1 1 1 1 1 1 1 1 1 | 0 1 1 erser 3 | 30 Ma 0 0 0 0 0 0 0 0 0 0 0 0 0 0 0 0 0 0 | 1 0 0 0 0 0 0 0 0 0 0 0 0 0 0 0 0 0 0 0 | 0 0 2019 1 40 Ma 0 1 0 0 0 0 0 0 1 | 0 0 2 2 Att 3 1 0 0 0 0 1 1 1 2 | 0 0 0 56 Ma 0 1 3 0 0 1 0 0 1 0 0 1 | 0 0 0 0 0 4 Att 0 1 3 0 0 0 1 1 1 0 1 0 0 1 | 37 23 41 LG 25 51 55 - - 40 50 40 | 6 4 32 Pts 4 9 19 6 4 6 2 6 5 10 | 37 23 Kick-by-Kick 47wr, 44b, 42wl, 25 51, 49 39, 31, 30, 51, 54, 55 27b, 37wr 51, 45wr 53ru 40 50, 44wr 40, 40, 22 | 8 6 4 26 No 4 6 9 7 6 5 4 7 | 8 8 6 3 3 23 KiinEZ 4 5 7 4 4 5 5 4 4 0 0 3 3 2 7 | 7 6 2 21 21 ckoffs TB 4 5 7 1 4 4 0 0 2 1 5 | 100.0 50.0 80.8 PctTB 100.0 83.3 77.8 14.3 66.7 80.0 0.0 40.0 25.0 71.4 |
| Sept 8 Sept 15 Sept 22 Sept 29 Totals 2020 Tel Date Sept 14 Sept 20 Oct 13 Oct 18 Oct 25 Nov 1 Nov 8 Nov 12 | Pit @ Mia NYJ @ Buf nnessee Opp @ Den Jax @ Min Buf Hou Pit @ Cin Chi Ind | W W W W W W W W W W W W W W W L L W L | 3 4 3 1 1 11 S PA Ma 1 3 1 6 4 3 2 3 | 3 6 4 2 15 15 Att 2 4 1 6 6 4 3 2 3 2 2 | 7 Ma 1 2 6 0 0 1 0 1 1 | 2 1 1 8 FG Att 4 2 6 0 0 2 2 1 1 1 2 | 50.0 100.0 100.0 87.5 Pct 25.0 100.0 100.0 50.0 0.0 100.0 50.0 | 0 0 0 Pla 0 1 Ma 0 0 0 0 0 0 0 0 0 0 0 0 0 0 0 0 0 0 | 0 0 0 0 0 119 Att 0 0 0 0 0 | 1 0 1 1 1 1 1 1 1 1 1 1 1 1 1 1 1 1 1 1 | 0 1 1 d reser 3 | 30 Ma 0 0 0 0 0 0 0 0 0 0 0 0 0 0 0 0 0 0 | 1 0 0 Oct. 2, 1 3 3 3 4 4 1 0 0 0 3 0 0 0 0 0 0 0 0 0 0 0 0 0 0 0 | 0 0 2019 1 40 Ma 0 1 0 0 0 0 0 | 0 0 2 2 Att 3 1 0 0 0 0 1 0 1 | 0 0 0 Ma 0 1 3 0 0 1 0 1 0 | 0 0 0 0 4 Att 0 1 3 0 0 0 1 1 1 0 0 1 | 37 23 41 LG 25 51 55 - - 51 - 40 50 | 9 19 6 4 6 5 5 10 9 3 | 37 23 Kick-by-Kick 47wr, 44b, 42wl, 25 51, 49 39, 31, 30, 51, 54, 55 27b, 37wr 51, 45wr 53ru 40 50, 44wr | 8 6 4 4 26 No 4 6 9 7 6 5 4 5 4 | 8 8 6 3 3 23 KiinEZ 4 5 7 4 4 5 5 4 4 0 0 3 3 2 2 | 7 6 2 21 ckoffs TB 4 5 7 1 4 4 0 0 2 1 1 | 100.0 50.0 80.8 PctTB 100.0 83.3 77.8 14.3 66.7 80.0 0.0 40.0 25.0 |
| Sept 8 Sept 15 Sept 22 Sept 29 Totals 2020 Tel Date Sept 14 Sept 20 Sept 27 Oct 13 Oct 18 Oct 25 Nov 1 Nov 8 Nov 12 Nov 22 Nov 29 Dec 6 Dec 13 | Pit @ Mia NYJ @ Buf nnessee Opp @ Den Jax @ Min Buf Hou Pit @ Cin Chi Ind @ Bal @ Ind Cle @ Jax | W W W W Titans W/L W W W W W W W W W W W L L W W W W W | 3 4 3 1 111 S PA Ma 1 3 1 6 4 3 2 3 2 1 6 | 3 6 4 2 2 1 5 T Att 2 4 1 6 4 3 2 2 3 2 1 6 6 | Ma 1 2 6 0 0 0 1 1 3 3 1 | 2 1 1 8 FG Att 4 2 6 0 2 2 2 1 1 1 2 3 1 0 0 | 50.0 100.0 100.0 87.5 Pct 25.0 100.0 0.0 50.0 0.0 100.0 50.0 100.0 | 0 0 0 Pla 0 0 0 0 0 0 0 0 0 0 0 0 0 0 0 0 0 0 0 | 0 0 0 0 119 Att 0 0 0 0 0 0 | 1 0 1 1 0 1 1 1 1 1 1 1 1 1 1 1 1 1 1 1 | 0 1 1 29 Att 1 0 0 0 0 1 0 0 0 0 1 | 30 Ma 0 0 0 0 0 0 0 0 0 0 0 0 0 0 0 0 0 0 | 1 0 0 0 0 0 0 0 0 0 0 0 0 0 0 0 0 0 0 0 | 0 0 2019 1 40 Ma 0 1 0 0 0 0 0 0 1 0 0 2 1 | 0 0 0 2 2 Att 3 1 0 0 0 1 1 0 1 1 2 1 | 0 0 0 50 Ma 0 1 1 3 0 0 0 1 1 0 0 0 1 1 0 0 0 0 0 0 | 0 0 0 0 0 4 Att 0 1 3 0 0 0 1 1 0 1 0 0 1 0 0 0 0 0 0 0 | 37 23 41 LG 25 51 55 - 40 50 40 49 | 9 19 6 4 6 5 10 9 | 37 23 Kick-by-Kick 47wr, 44b, 42wl, 25 51, 49 39, 31, 30, 51, 54, 55 27b, 37wr 51, 45wr 53ru 40 50, 44wr 40, 40, 22 | 8 6 4 26 No 4 6 9 7 6 5 4 4 7 8 | 8 8 6 3 3 23 KilnEZ 4 5 7 4 4 5 4 0 0 3 2 7 7 7 | 7 6 2 21 ckoffs TB 4 5 7 1 4 4 0 0 2 1 5 6 | 100.0 50.0 80.8 PctTB 100.0 83.3 77.8 14.3 66.7 80.0 0.0 40.0 25.0 71.4 75.0 |
| Sept 8 Sept 15 Sept 22 Sept 29 Totals 2020 Tel Date Sept 14 Sept 20 Sept 27 Oct 13 Oct 18 Oct 25 Nov 1 Nov 8 Nov 12 Nov 22 Nov 29 Dec 6 Dec 13 Dec 20 | Pit @ Mia NYJ @ Buf nnessee Opp @ Den Jax @ Min Buf Hou Pit @ Cin Chi Ind @ Bal @ Ind Cle @ Jax Det | W W W W Titans W/L W W W W W W W W W W W L L W W W W W | 3 4 3 1 111 111 S PAMa 1 3 1 6 4 4 3 2 2 3 2 1 6 3 3 | 3 6 4 2 2 15 Att 2 4 1 6 4 3 2 2 3 2 1 6 3 3 | Ma 1 2 6 0 0 1 1 0 1 1 3 3 1 0 0 | 2 1 1 8 FG Att 4 2 6 0 2 2 2 1 1 1 2 3 1 0 0 | 50.0 100.0 100.0 100.0 87.5 Pct 25.0 100.0 100.0 50.0 0.0 100.0 50.0 100.0 | 0 0 0 Pla 0 0 0 0 0 0 0 0 0 0 0 0 0 0 0 0 0 0 0 | 0 0 0 0 acced o 0 0 119 Att 0 0 0 0 0 0 0 | 1 0 1 1 0 1 1 1 1 1 1 1 1 1 1 1 1 1 1 1 | 0 1 1 29 Att 1 0 0 0 0 1 0 0 0 0 1 0 0 | 30 Ma 0 0 0 0 0 0 0 0 0 0 0 0 0 0 0 0 0 0 | 1 0 0 0 0 0 0 0 0 0 0 0 0 0 0 0 0 0 0 0 | 0 0 0 2019 1 1 40 Ma 0 1 0 0 0 0 0 0 0 0 0 0 1 1 0 0 0 0 0 | 0 0 0 2 2 Att 3 1 0 0 0 1 1 0 1 1 2 1 0 0 | 0 0 0 5/ Ma 0 1 1 3 0 0 0 1 1 0 0 1 1 0 0 0 0 0 0 0 | 0 0 0 0 Att 0 1 3 0 0 1 1 0 1 0 0 | 37 23 41 LG 25 51 55 - - 40 40 40 49 - | 9 19 6 4 6 5 5 10 9 3 | 37 23 Kick-by-Kick 47wr, 44b, 42wl, 25 51, 49 39, 31, 30, 51, 54, 55 27b, 37wr 51, 45wr 53ru 40 50, 44wr 40, 40, 22 49 | 8 6 4 4 26 No 4 6 9 7 6 5 4 4 7 8 6 6 | 8 8 6 3 3 | 7 6 2 21 ckoffs TB 4 5 7 1 4 4 4 0 0 2 1 5 6 6 4 | 100.0 50.0 80.8 PctTB 100.0 83.3 77.8 14.3 66.7 80.0 0.0 40.0 25.0 71.4 75.0 66.7 |
| Sept 8 Sept 15 Sept 22 Sept 29 Totals 2020 Tet Date Sept 14 Sept 20 Sept 27 Oct 13 Oct 18 Oct 25 Nov 1 Nov 8 Nov 12 Nov 22 Nov 29 Dec 6 Dec 13 Dec 20 Dec 27 Jan 3 | Pit @ Mia NYJ @ Buf nnessee Opp @ Den Jax @ Min Buf Hou Pit @ Cin Chi Ind @ Bal @ Ind Cle @ Jax | W W W W W W W W W W W W W W W W W W W | 3 4 3 1 11 6 4 3 2 2 3 2 1 6 6 3 4 | 3 6 4 2 15 TT Att 2 4 1 6 4 3 2 3 2 1 6 3 4 | Ma 1 2 6 6 0 0 1 1 1 3 3 1 0 1 1 | 2 1 1 8 FG Att 4 2 6 0 2 2 2 1 1 1 2 3 3 1 0 0 1 | 50.0 100.0 100.0 87.5 Pct 25.0 100.0 100.0 50.0 0.0 100.0 100.0 100.0 100.0 | 0 0 0 Pla 0 0 0 0 0 0 0 0 0 0 0 0 0 0 0 0 0 0 0 | 0 0 0 0 119 Att 0 0 0 0 0 0 0 0 | 1 0 1 1 0 1 1 1 1 1 1 1 1 1 1 1 1 1 1 1 | 0 1 1 d reser 3 | 1 0 0 3 30 Ma 0 0 0 0 0 0 0 0 0 0 0 0 0 0 0 0 0 0 | 1 0 0 0ct. 2, 1 3 3 3 4 4 tt 0 0 0 0 0 0 0 0 0 0 0 0 0 0 0 0 | 0 0 0 2019 1 40 Ma 0 1 0 0 0 0 0 0 2 1 1 0 0 | 0 0 0 2 Att 3 1 0 0 0 1 1 1 2 1 1 0 0 | 0 0 0 50 Ma 0 1 3 0 0 1 1 0 0 1 0 0 1 0 0 0 1 0 0 0 0 | 0 0 0 0 4 4tt 0 1 3 0 0 0 1 1 1 0 0 1 0 0 0 0 0 0 0 0 | 37 23 41 LG 25 51 55 - - - 40 40 40 49 - 53 | Pts 4 9 19 6 4 6 2 6 5 10 9 3 7 | 37 23 Kick-by-Kick 47wr, 44b, 42wl, 25 51, 49 39, 31, 30, 51, 54, 55 27b, 37wr 51, 45wr 53ru 40 50, 44wr 40, 40, 22 49 | 8 6 4 4 26 No 4 6 9 7 6 5 5 4 7 8 6 6 5 | 8 6 3 23 Kid InEZ 4 5 7 4 4 5 5 4 4 0 0 3 2 2 7 7 7 4 4 4 4 | 7 6 2 21 ckoffs TB 4 5 7 1 4 4 4 0 2 1 1 5 6 6 4 4 4 4 4 4 4 4 4 4 4 4 4 4 4 4 4 | 100.0 50.0 80.8 PctTB 100.0 83.3 77.8 14.3 66.7 80.0 0.0 40.0 25.0 71.4 75.0 66.7 80.0 |
| Sept 8 Sept 15 Sept 22 Sept 29 Totals 2020 Tel Date Sept 14 Sept 20 Sept 27 Oct 13 Oct 18 Oct 25 Nov 1 Nov 8 Nov 12 Nov 22 Nov 29 Dec 6 Dec 13 Dec 20 Dec 27 | Pit @ Mia NYJ @ Buf nnessee @ Opp @ Den Jax @ Min Buf Hou Pit @ Cin Chi Ind @ Bal @ Ind Cle @ Jax Det @ GB | W W W W W W W W W W L L W W W W W W W W | 3 4 3 1 111 111 S PAMa 1 3 1 6 4 4 3 2 2 3 2 1 6 3 3 | 3 6 4 2 2 15 Att 2 4 1 6 4 3 2 2 3 2 1 6 3 3 | Ma 1 2 6 0 0 1 1 0 1 1 3 3 1 0 0 | 2 1 1 8 FG Att 4 2 6 0 2 2 2 1 1 1 2 3 1 0 0 | 50.0 100.0 100.0 100.0 87.5 Pct 25.0 100.0 100.0 50.0 0.0 100.0 50.0 100.0 | 0 0 0 Pla 0 0 0 0 0 0 0 0 0 0 0 0 0 0 0 0 0 0 0 | 0 0 0 0 acced o 0 0 119 Att 0 0 0 0 0 0 0 | 1 0 1 1 0 1 1 1 1 1 1 1 1 1 1 1 1 1 1 1 | 0 1 1 29 Att 1 0 0 0 0 1 0 0 0 0 1 0 0 | 30 Ma 0 0 0 0 0 0 0 0 0 0 0 0 0 0 0 0 0 0 | 1 0 0 0 0 0 0 0 0 0 0 0 0 0 0 0 0 0 0 0 | 0 0 0 2019 1 1 40 Ma 0 1 0 0 0 0 0 0 0 0 0 0 1 1 0 0 0 0 0 | 0 0 0 2 2 Att 3 1 0 0 0 1 1 0 1 1 2 1 0 0 | 0 0 0 5/ Ma 0 1 1 3 0 0 0 1 1 0 0 1 1 0 0 0 0 0 0 0 | 0 0 0 0 Att 0 1 3 0 0 1 1 0 1 0 0 | 37 23 41 LG 25 51 55 - - 40 40 40 49 - | 9 19 6 4 6 5 5 10 9 3 | 37 23 Kick-by-Kick 47wr, 44b, 42wl, 25 51, 49 39, 31, 30, 51, 54, 55 27b, 37wr 51, 45wr 53ru 40 50, 44wr 40, 40, 22 49 | 8 6 4 4 26 No 4 6 9 7 6 5 4 4 7 8 6 6 | 8 8 6 3 3 | 7 6 2 21 ckoffs TB 4 5 7 1 4 4 4 0 0 2 1 5 6 6 4 | 100.0 50.0 80.8 PctTB 100.0 83.3 77.8 14.3 66.7 80.0 0.0 40.0 25.0 71.4 75.0 66.7 |

STEPHEN GOSTKOWSKI'S NFL STATISTICS **REGULAR SEASON** PAT 1-19 20-29 30-39 40-49 50+ **Kickoffs** Date Team GP Ma Att Ma Att Pct Ma Att Ma Att Ma Att Ma Att Ma Att LG Pts No InEZ TB PctTB New England 16 76.9 15.0 87.5 New England 16 13.4 New England 16 90.0 18.1 New England 16 83.9 23.1 35.7 New England 76.9 New England 16 84.8 40.6 New England 16 82.9 47.3 New England 16 92.7 66.3 New England 16 94.6 53.5 New England 16 91.7 71.1 New England 16 84.4 55.9 New England 92.5 40.8 84.4 53.8 New England 16 New England 87.5 8.08 Tennessee 68.0 61.8 43 62 1,865 1,319 **NFL Totals** 86.3 3 125 130 130 143 101 861 570 43.2

| PLAYO | DFFS | | P/ | AΤ | | FG | | 1- | 19 | 20 | -29 | 30- | 39 | 40- | 49 | 5 | 0+ | | | | Kick | offs | |
|--------|-------------|----|----|-----|----|-----|-------|----|-----|----|-----|-----|-----|-----|-----|----|-----|----|-----|-----|------|------|--------------|
| Date | Team | GP | Ma | Att | Ma | Att | Pct | Ма | Att | Ма | Att | Ma | Att | Ma | Att | Ма | Att | LG | Pts | No | InEZ | TB | PctTB |
| 2006 | New England | 3 | 9 | 9 | 8 | 8 | 100.0 | 0 | 0 | 3 | 3 | 2 | 2 | 2 | 2 | 1 | 1 | 50 | 33 | 21 | 7 | 3 | 15.0 |
| 2007 | New England | 3 | 9 | 9 | 1 | 2 | 50.0 | 0 | 0 | 0 | 0 | 1 | 2 | 0 | 0 | 0 | 0 | 35 | 12 | 13 | 4 | 1 | 7.7 |
| 2009 | New England | 1 | 2 | 2 | 0 | 1 | 0.0 | 0 | 0 | 0 | 0 | 0 | 0 | 0 | 1 | 0 | 0 | 0 | 2 | 3 | 1 | 0 | 0.0 |
| 2011 | New England | 3 | 10 | 10 | 5 | 5 | 100.0 | 0 | 0 | 4 | 4 | 1 | 1 | 0 | 0 | 0 | 0 | 35 | 25 | 18 | 12 | 10 | 55.6 |
| 2012 | New England | 2 | 6 | 6 | 4 | 4 | 100.0 | 0 | 0 | 1 | 1 | 3 | 3 | 0 | 0 | 0 | 0 | 38 | 18 | 11 | 6 | 3 | 27.3 |
| 2013 | New England | 2 | 6 | 6 | 1 | 1 | 100.0 | 0 | 0 | 0 | 0 | 0 | 0 | 1 | 1 | 0 | 0 | 47 | 9 | 11 | 9 | 9 | 90 |
| 2014 | New England | 3 | 15 | 15 | 1 | 1 | 100.0 | 0 | 0 | 1 | 1 | 0 | 0 | 0 | 0 | 0 | 0 | 21 | 18 | 19 | 13 | 9 | 47.4 |
| 2015 | New England | 2 | 3 | 4 | 4 | 4 | 100.0 | 0 | 0 | 0 | 0 | 2 | 2 | 2 | 2 | 0 | 0 | 46 | 15 | 11 | 10 | 7 | 70 |
| 2016 | New England | 3 | 7 | 9 | 7 | 7 | 100.0 | 1 | 1 | 1 | 1 | 2 | 2 | 3 | 3 | 0 | 0 | 47 | 28 | 21 | 11 | 9 | 45 |
| 2017 | New England | 3 | 11 | 12 | 3 | 5 | 60.0 | 0 | 0 | 1 | 2 | 1 | 1 | 1 | 1 | 0 | 1 | 45 | 20 | 18 | 13 | 8 | 44.4 |
| 2018 | New England | 3 | 10 | 10 | 5 | 6 | 83.3 | 0 | 0 | 1 | 1 | 1 | 1 | 3 | 4 | 0 | 0 | 47 | 25 | 18 | 7 | 6 | 33.3 |
| Playof | f Totals | 28 | 88 | 92 | 39 | 44 | 88.6 | 1 | 1 | 12 | 13 | 13 | 14 | 12 | 14 | 1 | 2 | 50 | 205 | 164 | 93 | 65 | 40.6 |

Single-Game Highs

Field Goals Made - 6 at Minnesota (9/27/20)

Field Goal Attempts - 6 (Twice, last at Minnesota 9/27/20)

Longest Field Goal - 62 at Oakland (11/19/17)

PATs Made - 8 (Three times, last vs. Indianapolis 11/18/12)

PATs Attempted - 8 (Three times, last vs. Indianapolis 11/18/12)

Points - 19 (Three times, last at Minnesota 9/27/20)

Consecutive Field Goals Made - 31 (12/7/14-11/23/15)

Consecutive Extra Points Made - 478 (2006-16)

Touchbacks - 8 at Buffalo (9/30/12)

Additional Career Statistics

Special Teams Tackles - 3 (2006), 3 (2007), 2 (2008), 6 (2009), 1 (2010), 6 (2011), 3 (2012), 1 (2013), 2 (2014), 3 (2019)

Fumble Recovery - 1 vs. Buffalo (9/14/09)

Playoff Single-Game Highs

Field Goals Made - 3 (Four times, last vs. Pittsburgh 1/22/17)

Field Goals Attempts - 3 (Six times, last vs. Los Angeles Rams 2/3/19)

Longest Field Goal - 50 at San Diego Chargers (1/14/07)

PATs Made - 6 (Twice, last vs. Indianapolis 1/18/15)

PATs Attempted - 6 (Twice, last vs. Indianapolis 1/18/15)

Points - 13 vs. New York Jets (1/7/07)

Additional Career Playoff Statistics

Punts - 5 for 209 yards, 41.8 avg., 36.6 net avg., 1 TB, 2 In 20, 53 Lg vs. Indianapolis (1/11/14)

Special Teams Tackles - 1 vs. Houston (1/13/13), 1 vs. Philadelphia (2/4/18)

Game-Winning Field Goals*

1/14/07 at San Diego^ (31 yards)

10/17/10 vs. Baltimore (35 yards, OT)

10/21/12 vs. N.Y. Jets (48 yards, OT)

9/8/13 at Buffalo (35 yards)

11/24/13 vs. Denver (31 yards, OT)

12/1/13 at Houston (53 yards)

11/15/15 at N.Y. Giants (54 yards)

9/11/16 at Arizona (32 yards)

10/14/18 vs. Kansas City (28 yards)

9/14/20 at Denver (25 yards)

9/20/20 vs. Jacksonville (49 yards)

9/27/20 at Minnesota (55 yards)

- * A game-winning field goal is defined as one that was the final score of the game and gave the kicker's team the lead at any time in the fourth quarter or overtime.
- ^ Denotes postseason game



77 HENRY

RUNNING BACK • 6'3" • 247 LBS • COLLEGE: ALABAMA ACQUIRED: 2ND ROUND - 2016 • NFL EXPERIENCE (NFL/TITANS): 5/5 HOMETOWN: YULEE, FLA.

GAMES PLAYED/GAMES STARTED: 75/44 (PLAYOFFS: 5/5)



Pro Bowl: 2019



Captain: 2020

PRO: The Titans selected Heisman Trophy winner Derrick Henry in the second round of the 2016 NFL Draft out of the University of Alabama. The 6-foot-3-inch, 247-pounder is a powerful, downhill runner who displays tremendous speed and balance. In 2019, Henry was the NFL's leading rusher with 1,540 yards and 16 rushing scores. He racked up 3,833 rushing yards and scored 38 rushing touchdowns during his first four NFL seasons, including back-to-back 1,000-yard seasons in 2018 and 2019. At Alabama, the Heisman Trophy winner set numerous school and SEC records while leading his team to a National Championship in 2015.

CAREER HIGHLIGHTS:

- In 2019, Henry was the NFL's leading rusher with a career-best 1,540 rushing yards on a career-high 303 carries for a career-high 16 rushing touchdowns.
- In 2019, Henry received numerous awards and recognition, including the NFL's FedEx Ground Player of the Year, second-team All-Pro by the Associated Press and his first career Pro Bowl selection.
- In 2019, led the AFC, ranked third in the NFL, and led the team with a career-high 18 total touchdowns.
- Ranked second in the AFC and fourth in the NFL with a career-high 1,746 yards from scrimmage in 2019.
- In 2019, Henry recorded eight 100-yard rushing performances including the postseason.
- In 2019, moved into fifth place on the franchise's all-time rushing touchdowns list after passing Lorenzo White (29) against Kansas City (11/10/19). In the same game, Henry also became the ninth player in franchise history to reach 3,000 career rushing yards.
- In Week 17 of the 2019 season, he was named AFC Offensive Player of the Week after his performance at Houston (12/29/19), where he rushed a season-high 32 times for a season-best 211 yards with three touchdowns to secure the NFL's rushing title.
- In 2019, became the sixth player in franchise history with at least 12 touchdowns in two or more consecutive seasons.
- In 2019, joined Napoleon Kaufman (1997-99) and Robert Smith (1997-2000) as the only players in NFL history to record a rushing touchdown of at least 70 yards in three consecutive seasons.
- Passed Steve McNair (3,439 career rushing yards) for sixth place on the team's all-time rushing list, and later passed Hoyle Granger (3,514) for fifth place on the team's all-time rushing list in 2019.
- In 2019, Henry started all three of the team's playoff games and finished the postseason with 83 carries for a league-best 446 yards and two touchdowns, all of which set career-highs. His 446 rushing yards in the postseason ranked second in franchise playoff history behind Eddie George's 449 rushing yards during the 1999 playoffs.
- In 2019, during Wild Card Weekend at New England (1/4/20), Henry set a then-franchise playoff record with 182 rushing yards on 34 carries and a touchdown, which marked the second-most yards on the road in an NFL playoff game since 1950. The following week during the Divisional Round at Baltimore (1/11/20), set a franchise playoff record with 195 rushing yards on 30 carries.
- In 2018, Henry was named to the PFWA All-AFC team after setting then single-season career highs in carries (215), rushing yards (1,059), rushing long (99t), and touchdowns (12).
- 2018 marked Henry's first career 1,000-yard season. He finished sixth in the NFL in rushing yards.
- In 2018, named AFC Offensive Player of the Week for Week 13 after collecting a franchise-best 238 rushing yards with a franchise-tying four

rushing touchdowns against Jacksonville on Thursday Night Football (12/6). In the same game, he scored four rushing touchdowns to tie the franchise's single-game record (Earl Campbell, Lorenzo White).

- In Week 13 of the 2018 season, recorded the second 99-yard touchdown run in NFL history (Tony Dorsett). The run also set the mark for the longest touchdown run in franchise history and tied for the longest scrimmage play in NFL history. He also became the second player in NFL history with a rushing touchdown of at least 90 yards and a rushing touchdown of at least 50 yards in the same game (Chris Johnson).
- In 2018, named AFC Offensive Player of the Month for December after registering 97 carries for 625 yards and eight touchdowns.
- In 2018, became the seventh NFL player since the 1970 AFL-NFL merger with at least four rushing touchdowns and at least 200 rushing yards in a game (Clinton Portis, Barry Sanders, Doug Martin, Jonas Gray, Mike Anderson and Corey Dillon). Henry became the first to accomplish the feat in fewer than 20 carries (17).
- In 2017, Henry led the Titans with 744 rushing yards on 176 carries, and he rushed for five touchdowns for the second consecutive season.
- In the team's Wild Card playoff victory at Kansas City on Jan. 6, 2018, Henry recorded a franchise postseason record of 191 scrimmage yards (156 rushing, 35 receiving), breaking a 57-year-old postseason record set on Jan. 1, 1961, when Billy Cannon had 178 scrimmage yards against the Los Angeles Chargers. Henry's 156 rushing yards ranked second in franchise postseason history (162 by Eddie George on Jan. 16, 2000).
- In 2016, Henry rushed for 490 yards and five touchdowns to become the third rookie for the franchise in the "Titans era" to score at least five touchdowns in a season, joining Vince Young (seven rushing touchdowns in 2006) and Chris Johnson (nine rushing and one receiving in 2008).
- Despite playing just three seasons and not seeing extensive action in his first campaign at Alabama, Henry finished his career as the school's all-time rushing leader with 3,591 yards.
- As a senior in 2015, Henry claimed the Heisman Trophy and led his team to the College Football Playoff National Championship. He also won the Doak Walker and Maxwell Award and was selected as the Walter Camp Player of the Year after rushing for an Alabama and Southeastern Conference record 2,219 yards.

TITANS TIDBITS:

- In high school, Henry broke the 51-year-old national high school rushing record with 12,124 yards after compiling 4,261 rushing yards as a senior.
- Henry sealed an Iron Bowl victory with an epic, career-best 271 rushing yards against the Tigers in 2015. He put the Crimson Tide on his back by carrying the ball a school-record 46 times. His 271 rushing yards were 11 more yards than Auburn had in total offense (260). He ended the game with 14 consecutive rushes to run out the clock.
- His late grandmother, Gladys Henry, helped raise him and played a key inspirational role in his development. In 2018, he fulfilled a promise to her and graduated from Alabama with his bachelor's degree. He has a portrait tattoo of her on his chest.
- Gladys Henry nicknamed him "Shocka" as a baby because he "shocked the whole family" when he was born.
- Henry has been growing out his hair since he was in elementary school.

CAREER TRANSACTIONS:

• The Yulee, Fla., native was selected by the Titans in the second round (45th overall) the 2016 NFL Draft.

SEASON RECAPS:

2020 (13/13): Leads the NFL with 1,532 rushing yards. Ranks second in the NFL with 1,641 yards from scrimmage. Tied for third in the NFL with 14 touchdowns. Has 21 career 100-yard rushing performances (including the playoffs), including eight in 2020 (at DEN, at MIN, vs. HOU, at CIN, vs. IND, at BAL, at IND, at JAX). Has led the team in rushing yards 13 times in 2020 (at DEN, vs. JAX, at MIN, vs. BUF, vs. HOU, vs. PIT, at CIN, vs. CHI, vs. IND, at BAL, at IND, vs. CLE, at JAX). Named AFC Offensive Player of the Month for October after averaging a league-high 114.7 rushing yards per game, totaling an AFC-high 344 yards on 61 attempts and scoring an NFL-best five rushing touchdowns. Became the third player in franchise history to rush for 1.200 yards and 10 touchdowns in at least two consecutive seasons. Passed Lorenzo White (4,079 career rushing yards) for fourth place on the franchise's all-time rushing list at Minnesota (9/27/20). Became the fourth player in franchise history to hit 40 career rushing touchdowns at Minnesota (9/27/20). Registered his 50th career touchdown (rushing and receiving) at Baltimore (11/22/20), becoming the fifth player in franchise history to score at least 50 career touchdowns of any kind. Became the first player in NFL history with multiple game-winning overtime touchdowns in a single season (vs. HOU, at BAL). Went over the 5,000-yard career rushing mark and became the fourth player in franchise history to reach the plateau at Indianapolis (11/29/20). Logged his fourth career game with at least 200 rushing yards and two touchdowns at Jacksonville (12/13/20), becoming the NFL's first player to record four such performances, breaking Jim Brown's NFL record of three games that was later matched by Barry Sanders and LaDainian Tomlinson. Became the NFL's fifth player to rush for at least 175 and two touchdowns three times in a season, joining Baltimore's Jamal Lewis (2003), the New York Giants' Joe Morris (1986), San Diego's LaDainian Tomlinson (2006) and Miami's Ricky Williams (2002).

- At Denver (9/14), led the team with 116 rushing yards on 31 carries. Caught three passes for 15 yards out of the backfield. Became the third player in franchise history to record 10 consecutive regular season games with at least 80 scrimmage yards. Extended the Titans' initial scoring drive with an 11-yard rush on third-and-one in the second quarter.
- Against Jacksonville (9/20), rushed 25 times for 84 yards. Became the second player in franchise history to record 11 consecutive regular season games with at least 80 scrimmage yards. Extended the Titans' third touchdown drive with a seven-yard run on third-and-three in the second quarter.
- At Minnesota (9/27), rushed 26 times for 119 yards with two touchdowns. Snared two passes for 11 yards. Extended the Titans' scoring drive in the second quarter with a one-yard rush on fourth-and-one. Cut the Vikings' lead to 24-19 with a one-yard touchdown plunge in the third quarter. Gave the Titans a 25-24 lead with a one-yard touchdown rumble late in the third stanza.
- Against Buffalo (10/13), started at running back and carried the ball 19 times for 57 yards with two touchdowns. It was his 10th career game with at least two rushing touchdowns. Caught one pass for six yards. Gave the Titans a 14-7 advantage with a one-yard touchdown plunge on the third play of the second quarter. Increased the Titans lead to 35-16 with a nine-yard touchdown jaunt off right end in the final quarter.
- Against Houston (10/18), named AFC Offensive Player of the Week after recording 22 carries for a team-best 212 yards and two touchdowns, recording his third career 200-yard rushing game. His 212 rushing yards rank fifth in franchise history, and he now owns three of the top six single-game rushing performances in team annals. Kickstarted the Titans' second touchdown drive with a 34-yard run up the middle in the first quarter. Extended the Titans' second touchdown drive with a two-yard rumble on third-and-one in the opening quarter. Allowed the Titans to regain the lead with a 94-yard touchdown run in the fourth quarter. Became the fifth NFL player to record two career rushing touchdowns of 90 or more yards. Kickstarted the Titans' game-winning drive with a 53-yard catch-and-run down the right sideline in overtime. Sealed the 42-36 victory with a game-winning five-yard touchdown run out the Wildcat formation in overtime.
- Against Pittsburgh (10/25), started at running back and rushed 20 times for 75 yards with a score. Caught two passes out of the backfield. Cut the Steelers lead to 27-24 with a one-yard touchdown plunge in the fourth quarter.
- At Cincinnati (11/1), led the team with 112 rushing yards on 18 carries with a score. Rushed seven times for 46 yards during the Titans' initial scoring drive in the second quarter. Extended the Titans initial touchdown drive with a four-yard run on third-and-one. Cut the Bengals' lead to 10-7 with a three-yard touchdown jaunt off right guard in the second quarter. Kept the Titans' second touchdown drive alive with a seven-yard run on third-and-

one in the fourth quarter.

- Against Chicago (11/8), rushed 21 times for a team-high 68 yards. Extended the Titans' first touchdown drive with a two-yard run on third-and-two in the second quarter. Kickstarted the Titans' final touchdown drive with a 26-yard jaunt off right end in the fourth quarter.
- Against Indianapolis (11/12), led the team with 103 rushing yards on 19 carries. Hauled in one pass for six yards.
- At Baltimore (11/22), carried the ball 28 times for 133 yards with the gamewinning score, his 50th career touchdown. Extended a Titans' scoring drive with a three-yard run on third-and-one late in the second quarter. Ran for a 24-yard gain in the fourth quarter, which put him over the 1,000-yard rushing mark for the third consecutive season. Gave the Titans a 30-24 victory with a 29-yard game-winning, walkoff touchdown run in overtime.
- At Indianapolis (11/29), led the team with 178 rushing yards on 27 carries with three rushing scores. Extended his streak to eight consecutive regular season road games with at least 100 rushing yards. Registered his third career game with at least three rushing touchdowns. Caught two passes for seven yards. Gave the Titans an early 7-0 lead by taking a sweep lateral and sprinting 12 yards for the opening touchdown. Increased the Titans lead to 21-14 with a one-yard touchdown run off right end in the second quarter. On his second touchdown of the day, he passed Charlie Hennigan (51) for fourth place on the franchise's all-time touchdowns list. Kickstarted the Titans' fourth touchdown drive with a 31-yard jaunt off right tackle in the second stanza. Slashed his way to an 11-yard touchdown run and a 28-14 lead with less than two minutes remaining in the first half.
 Against Cleveland (12/6), rushed 15 times for 60 yards and caught one pass for nine yards.
- At Jacksonville (12/13), carried the ball 26 times for 215 yards (8.3 avg.) with two touchdowns. Logged his fourth career game with at least 200 rushing yards and two touchdowns, becoming the NFL's first player to record four such performances, breaking Jim Brown's NFL record of three games that was later matched by Barry Sanders and LaDainian Tomlinson. Registered his ninth consecutive road game with at least 100 rushing yards. Caught two passes for seven yards out of the backfield. Increased the Titans lead to 14-3 with a 36-yard touchdown run up the middle late in the second quarter. Set up the Titans third touchdown of the day with a 47-yard scamper down to the Jaguars' five-yard line early in the third stanza. Gave the Titans a commanding 31-3 advantage with a one-yard touchdown plunge in the third quarter.

2019 (15/15, 3/3): Named the NFL's FedEx Ground Player of the Year. Named second-team All-Pro by the Associated Press. Selected to his first career Pro Bowl. Started 15 games at running back and led the NFL with a career-best 1,540 rushing yards. Led the AFC, ranked third in NFL and led the squad with a career-high 18 total touchdowns. Hauled in 18 receptions for 206 yards with two receiving touchdowns. Ranked second in the AFC and fourth in the NFL with a career-best 1,746 yards from scrimmage. Has posted 24 rushing touchdowns in his past 20 regular season games, which leads the NFL in that time period. Finished with the fourth-best rushing yardage total in franchise history and second in franchise history with 16 rushing touchdowns. Was inactive for one contest. Started all three playoff contests and finished the postseason with 83 rushing attempts for a league-best 446 yards and two touchdowns. His rushing yardage total ranked second in franchise postseason history behind Eddie George's 449 rushing yards during the 1999 playoffs. Hauled in five passes for 21 yards and threw a three-yard touchdown pass. Led the team in rushing yards 17 times in 2019 (at CLE, vs. IND, at ATL, vs. BUF, at DEN, vs. LAC, vs. TB, at CAR, vs. KC, vs. JAX, at IND, at OAK, vs. HOU, at HOU, at NE, at BAL, at KC). Tied for the team lead in receptions once in 2019 (at BAL). With two rushing touchdowns against Kansas City (11/10/19), passed Lorenzo White (29) for fifth place on the franchise's all-time rushing touchdowns list. Became the sixth player in franchise history with at least 12 touchdowns in two or more consecutive seasons. With his 74-yard touchdown run against Jacksonville (11/24/19), he joined Napoleon Kaufman (1997-1999) and Robert Smith (1997-2000) as the only players in NFL history to record a rushing touchdown of at least 70 yards in three consecutive seasons. Passed Steve McNair (3,439 career rushing yards) for sixth place on the team's all-time rushing list and later passed Hoyle Granger (3,514) for fifth place on the team's all-time rushing list at Oakland (12/8/19). Set a franchise playoff record with 182 rushing yards at New England (1/4/20) and then reset it with 195 rushing yards at Baltimore (1/11/20).

• At Cleveland (9/8), started at running back and rushed a game-high 19 times for a team-best 84 yards with a touchdown. Snared one reception for a career-best 75-yard touchdown. It was his first career performance with a rushing touchdown and receiving touchdown in a game. Gave the

Titans a 10-6 lead with a one-yard touchdown plunge in the second quarter. Answered a Browns touchdown with a 75-yard touchdown reception on a screen to give the Titans a 22-13 lead late in the third quarter.

- Against Indianapolis (9/15), started at running back and led the team with 82 rushing yards on 15 carries with a touchdown. Caught two passes for 12 yards. Gave the Titans a 14-13 lead with a one-yard touchdown plunge in the third stanza.
- At Atlanta (9/29), started at running back and led the team with 100 rushing yards on 27 carries. Hauled in one reception for eight yards out of the backfield.
- Against Buffalo (10/6), started at running back and led the team with 78 rushing yards on 20 carries with a touchdown. Rumbled for 24 yards on a rush off right end late in the first quarter. Evened the score at 7-7 with a one-yard touchdown plunge on third-and-one in the third quarter.
- Against L.A. Chargers (10/20), started at running back and led the team with 90 rushing yards on 22 rushes with a touchdown. Snagged one reception for 18 yards. Extended the Titans' lead to 23-13 with an 11-yard touchdown rumble off left end in the fourth quarter. On an eight-yard run in the fourth quarter, he passed Ronnie Coleman (2,769 career rushing yards) for ninth place on the franchise's all-time rushing list.
- At Carolina (11/3), started at running back and carried the ball 13 times for 63 yards with a touchdown. Snared three passes for 36 yards with a receiving score. During the Titans' initial touchdown drive in the third quarter, rushed seven times for 47 yards and finished the march with an eight-yard touchdown run up the middle. Cut the Panthers' lead to 24-14 with a 23-yard touchdown reception on a screen early in the final quarter.
- Against Kansas City (11/10), started at running back and rushed 23 times for a then-season-best 188 rushing yards with two touchdowns. Caught two passes for three yards. Gave the Titans a 20-19 with a 68-yard touchdown run up the middle in the third quarter. On his 68-yard touchdown, became the ninth player in franchise history to reach 3,000 career rushing yards. Cut the Chiefs' lead to 29-27 with a one-yard touchdown plunge midway through the fourth quarter.
- Against Jacksonville (11/24), started at running back and rushed 19 times for 159 yards with two touchdowns. Caught one pass for 16 yards. Set up the Titans' second touchdown with a pass to Jonnu Smith which drew a 16-yard pass interference penalty in the end zone in the third quarter. Broke the game open with a 74-yard touchdown run down the left sideline in the third quarter. Less than 30 seconds later after a Titans' fumble recovery on the ensuing kickoff, gave the team a commnading 28-3 lead with a seven-yard touchdown plunge.
- At Indianapolis (12/1), started at running back and carried the ball 26 times for 149 yards with a touchdown. Tied for the team lead with three receptions for 17 yards. Posted his third consecutive 100-yard+ rushing performance. Kept the Titans' opening touchdown drive alive with a three-yard run on third-and-one in the first quarter. Kickstarted the Titans' second touchdown march with a 34-yard run off right end in the third stanza. Cut the Colts lead to 17-14 with a 13-yard touchdown jaunt on fourth-and-one in the third quarter.
- At Oakland (12/8), started at running back and posted his fourth consecutive 100-yard rushing performance with a team-best 103 yards on the ground on 18 carries with two rushing scores. Caught one pass for six yards. Extended the Titans' first touchdown drive with a 12-yard rumble on third-and-one in the opening quarter. Evened the score at 7-7 with a 12-yard touchdown run off left end in the opening quarter. Gave the Titans a 28-21 lead with a 10-yard touchdown jaunt up the middle in the third stanza.
- At Houston (12/29), named AFC Offensive Player of the Week. Rushed a season-high 32 times for a season-best 211 yards with three touchdowns to become the NFL's leading rusher in 2019. Carried the ball seven times for 46 yards during the Titans' touchdown march to start the second half. Increased the Titans lead to 21-7 with a three-yard touchdown plunge in the third quarter. Gave the Titans a 28-14 advantage with a one-yard touchdown run early in the final stanza. Sealed the victory and captured the 2019 NFL rushing title with a 53-yard touchdown jaunt late in the fourth quarter.
- At New England (1/4), started at running back and led the team with a then franchise playoff record 182 rushing yards on 34 carries with a touchdown. Snared a 22-yard reception out of the backfield. Rushed for the second-most yards on the road in an NFL playoff game since 1950. Fueled the Titans' opening touchdown march with seven carries for 49 yards. Kickstarted the Titans' second touchdown drive with a 29-yard jaunt off right tackle in the second quarter. Set up the Titans' second touchdown with a 22-yard catch on a screen down to the Patriots' one-yard line late in the second quarter. Gave the Titans a 14-13 lead with a one-yard

- touchdown plunge late in the second stanza. Accounted for all 75 yards during the Titans' second touchdown drive.
- At Baltimore (1/11), started at running back. Collected a franchise postseason record 195 rushing yards on 30 carries and threw his first career touchdown pass. Tied for the team lead with two catches for seven yards. Set up the Titans' third touchdown of the afternoon with a 66-yard jaunt up the middle to the Ravens' six-yard line in the third quarter. Extended the Titans lead to 21-6 with a three-yard touchdown pass to Corey Davis out of the wildcat formation midway through the third stanza.
- At Kansas City (1/19), started at running back and rushed 19 times for 69 yards with a touchdown. Hauled in two passes for minus-eight yards. Gave the Titans a 10-0 lead with a four-yard touchdown run on a direct snap in the first quarter. Extended the Titans' second touchdown drive with a three-yard run on third-and-one in the second stanza.

2018 (16/12): Named to the PFWA's All-AFC team. Played in all 16 games with 12 starts at running back. Led the team and tied for the AFC lead with a then career-best 12 rushing touchdowns. Led the team and ranked second in the AFC with a then career-high 1,059 rushing yards on 215 carries. Hauled in 15 receptions for 99 yards. Completed two of three passes for 14 yards. Set a franchise record with 238 rushing yards and tied a franchise mark with four rushing touchdowns, including an NFL-recordtying 99-yard rushing score against Jacksonville (12/6/18). Led the team in rushing yards eight times in 2018 (vs. HOU, at JAX, at BUF, vs. NE, at IND, vs. JAX, at NYG, vs. WAS). Named AFC Offensive Player of the Week after collecting a franchise-best 238 rushing yards with a franchisetying four rushing touchdowns against Jacksonville (12/6/18). Named AFC Offensive Player of the Month for December 2018 after registering 97 carries for 625 yards and eight touchdowns. Henry authored one of only four calendar months for the franchise since 1970 in which a player rushed for at least 600 vards.

- Against Houston (9/16), started at running back and led the team with 18 carries and 56 rushing yards. Posted his first career completion with a toss to Taywan Taylor for eight yards on a play out of the Wildcat formation. Extended the Titans' second scoring drive with a five-yard jaunt out of the Wildcat on third-and-one in the first quarter.
- At Los Angeles Chargers in London (10/21), started at running back and carried the ball 12 times for 33 yards with a touchdown. Snared two receptions for 32 yards out of the backfield. Ignited the Titans' second scoring drive with a 21-yard catch in the second stanza. Cut the Chargers' lead to 17-13 with a one-yard touchdown plunge with 9:43 left to play in the third quarter. Kept the Titans' final touchdown drive alive with a three-yard run on third-and-one in the fourth quarter.
- Against New England (11/11), started at running back and led the team with 58 rushing yards on 11 carries with a then career-high-tying two rushing scores. Extended the Titans lead to 24-10 with a one-yard touchdown plunge late in the second quarter. Sealed the Titans' victory with a 10-yard touchdown run out of the Wildcat to make the score 34-10 in the fourth quarter.
- Against Jacksonville (12/6), named AFC Offensive Player of the Week after rushing 17 times for a franchise-best 238 rushing yards with a franchise-tying four rushing touchdowns. His 238 rushing yards set a new franchise record, breaking Chris Johnson's mark of 228 yards against the Jaguars on Nov. 1, 2009. Became the seventh NFL player since the 1970 AFL-NFL merger with at least four rushing touchdowns and at least 200 rushing yards in a game. Matched Johnson as the only players in NFL history with a rushing touchdown of at least 90 yards and a rushing touchdown of at least 50 yards in the same game. Gave the Titans an early 7-0 lead with a three-yard touchdown plunge in the first guarter. Gave the Titans a commading 13-2 lead with an NFL record-tying long 99-yard touchdown jaunt that featured multiple stiff arms in the second quarter. Notched his third rushing touchdown of the evening with a 16-yard rumble up the middle in the third quarter. Tied the franchise record with his fourth rushing score on a 54-yard sprint down the right sideline in the third stanza. With his four touchdowns in the game, he set a new career high with nine rushing touchdowns on the season.
- At N.Y. Giants (12/16), started at running back and posted a career-high 33 rushes for 170 yards and two touchdowns. Grabbed one reception out of the backfield. Recorded a team-best 10 first downs. Gave the Titans an early 7-0 lead with a one-yard touchdown plunge on fourth-and-goal in the first stanza. On a 22-yard run in the second quarter, surpassed 2,000 career rushing yards. Increased the Titans lead to 14-0 with his second one-yard touchdown run of the afternoon with 2:20 left to play in the third quarter.
- Against Washington (12/22), started at running back and rushed 21 times

for 84 yards with a touchdown. Caught one pass for eight yards. Gave the Titans an early 6-3 lead with a one-yard touchdown plunge in the first quarter. Set up the Titans' game-winning touchdown with an 18-yard rumble down to the Redskins' two-yard line in the final stanza.

 Against Indianapolis (12/30), started at running back and led the team with 93 rushing yards on 16 carries. Hauled in one reception for 13 yards.
 Set up a Titans' touchdown by rumbling 33 yards to the Colts' 22-yard line late in the third quarter.

2017 (16/2, 2/2): Saw action in all 16 games with two starts at running back and led the team with a career-best 744 rushing yards on 176 carries. Tied for second on the squad with five rushing touchdowns. Caught 11 passes for 136 yards with a touchdown. Started his first two career postseason contests and led the squad with 184 rushing yards on 35 carries with a touchdown. Recorded five catches for 56 yards. Led the team in rushing yards eight times in 2017 (at JAX, vs. IND, vs. BAL, vs. CIN, at PIT, at IND, vs. HOU, at KC). Had three 100-yard rushing performances (including the playoffs) in 2017 (vs. IND, vs. HOU, at KC). Collected a career-best 131 rushing yards against Indianapolis (10/16/17). Set a new single-game postseason franchise record with 191 scrimmage yards at Kansas City (1/6/18), breaking a 57-year-old record.

- At Jacksonville (9/17), saw action as a reserve at running back and led the team with a then career-best 92 rushing yards on 14 carries with a touchdown. Posted 87 of his rushing yards in the second half. Kept the Titans' second scoring drive alive with a two-yard run on third-and-one in the second quarter. Gave the Titans a 16-3 lead with a punishing 17-yard touchdown run up the middle with 6:36 left to play in the third quarter. Extended the Titans' final touchdown drive with a three-yard plunge on third-and-one in the final quarter.
- Against Indianapolis (10/16), saw action as a reserve at running back and led the team with a career-best 131 rushing yards on a career-high 19 rushes with a touchdown. Caught one pass for 14 yards out of the backfield. Sealed the Titans' win with a 72-yard touchdown rumble down the left sideline on third-and-five with 47 second left to play in the game.
- Against Baltimore (11/5), played as a reserve at running back and led the team with 26 rushing yards on eight carries including a touchdown.
 Caught two passes for 10 yards. Increased the Titans lead to 16-6 with a one-yard touchdown run on third-and-one in the second quarter. Extended the Titans' game-winning touchdown drive with a six-yard catch on thirdand-three in the fourth quarter.
- At Indianapolis (11/26), saw action as a reserve at running back and led the team with 79 rushing yards on 13 carries. Hauled in one reception for 10 yards out of the backfield. During the team's game-winning drive in the fourth quarter, posted five carries for 42 yards and one reception for 10 yards. Helped seal the game with a 16-yard run on the first play after the two-minute warning.
- Against Houston (12/3), played as a reserve at running back and led the team with 109 rushing yards on 11 carries with a score. Set up the Titans' first touchdown with a 24-yard rumble down to the Texans' nine-yard line. Extended the Titans' second touchdown drive with a three-yard run on fourth-and-one late in the third quarter. Clinched the victory with a 75-yard touchdown run on third-and-five late in the fourth quarter.
- At Arizona (12/10), started at running back as the team opened in a two-back set and rushed eight times for 20 yards with a touchdown. Gave the Titans a 7-0 lead with a six-yard touchdown run off left end with 7:16 remaining in the first half.
- Against Jacksonville (12/31), started at running back and carried the ball a career-high 28 times for 51 yards. Led the team with 66 receiving yards and a touchdown. Gave the Titans a 6-0 lead with a 66-yard touchdown catch on a screen pass early in the second quarter.
- At Kansas City (1/6), started at running back and led the team with 156 rushing yards on 23 carries with a touchdown in his first career postseason game. Caught two passes for 35 yards out of the backfield. His 191 scrimmage yards set a new single-game postseason record for the franchise, breaking a 57-year-old record. Cut the Chiefs' lead to 21-16 with a 35-yard touchdown jaunt with 14:08 left to play in the game. Sealed the victory with a 22-yard rumble for a first down on third-and-10 with 1:53 remaining in the game.

2016 (15/2): Played in 15 games with two starts at running back as a rookie and ranked second on the team with 490 rushing yards on 110 carries with five touchdowns. Became the third rookie for the franchise in the "Titans era" to score at least five touchdowns in a season. Hauled in 13 receptions for 137 yards. Did not play in one contest after suffering an injury in pregame warmups. Led the team in rushing yards twice (at CHI, vs. HOU).

Tied for the team lead in receptions once (vs. JAX). Appeared in his first career NFL game and started at running back against Minnesota (9/11/16). Posted his first career touchdown against Jacksonville (10/27/16).

- Against Minnesota (9/11), made his NFL debut and started in a tworunning back set. Carried the ball five times for three yards and caught two passes for 41 yards. Set up the Titans' opening field goal by hauling in his first career catch and reversing field for a 29-yard gain in the first quarter.
- At Detroit (9/18), played as a reserve at running back and rushed nine times for 40 yards. Caught one pass for nine yards. Extended the Titans' first scoring drive with a five-yard jaunt on third-and-one late in the opening stanza.
- At Miami (10/9), started at running back as the team opened the game in a two-running back set. Rushed seven times for 54 yards with a long rush of 22 yards. Set up the Titans' second touchdown with a 22-yard dash up the middle in the second quarter.
- Against Jacksonville (10/27), played significant snaps as a reserve at running back and rushed 16 times for 60 yards with his first career touchdown. Tied for the team lead with four receptions for 37 yards. Increased the Titans lead to 17-0 with his first career rushing touchdown on a six-yard run off right end in the second quarter. Kept the Titans' final scoring drive alive with a two-yard rumble on third-and-one on the first play of the fourth quarter.
- At San Diego (11/6), did not play after being injured in pregame warmups.
 At Chicago (11/27), played as a reserve at running back and led the team with 60 rushing yards on eight carries with a touchdown. Evened the score at 7-7 with an 11-yard touchdown run off left tackle with four seconds left to play in the first quarter.
- At Kansas City (12/18), played as a reserve at running back and carried the ball nine times for 58 yards with two touchdowns. Carried the ball five times for 41 yards during the Titans' initial touchdown drive that was punctuated by his four-yard touchdown run with 11:58 left to play in the second quarter. Cut the Chiefs' lead to 17-16 with his second touchdown of the afternoon, a one-yard jaunt, with 3:12 left to play in the fourth quarter.
- Against Houston (1/1), played as a reserve at running back and led the team with a career-best 65 rushing yards on 15 carries with a touchdown. Caught one pass for three yards. Kept the Titans' final touchdown drive alive with a 14-yard run on third-and-one in the third quarter. Gave the Titans a 21-7 advantage with a two-yard touchdown jaunt with 4:44 left to play in the third stanza.

COLLEGE:

- In three seasons at Alabama (2013-15), Henry played in 39 games and totaled 602 carries for a school-record 3,591 yards and 42 rushing touchdowns and added 285 yards on 17 career receptions with three receiving scores. Henry won numerous awards including the Heisman Trophy, the Doak Walker Award, Walter Camp Award, and Maxwell Award. During Alabama's victory over Clemson in the 2016 College Football Playoff National Championship, he broke Shaun Alexander's record for most career rushing yards in Alabama history.
- As a junior (2015), claimed the Crimson Tide's second Heisman Trophy and led his team to the College Football Playoff National Championship. Also won the Doak Walker and Maxwell Award and was selected as the Walter Camp Player of the Year. Named a unanimous first team All-American and first team All-SEC by the league's coaches and the Associated Press. Selected as the SEC Offensive Player of the Year by both outlets. Rushed for a school- and Southeastern Conference record 2,219 yards, which led the nation and was the fifth most in a single-season by an FBS player in college football history. Averaged 147.9 yards per game, which was second in the country. His 28 rushing touchdowns were a national best and an SEC record, snapping Tim Tebow and Tre Mason's old mark of 23. Led the SEC in rushing in conference games with a 179.2 yards per game average, including 13 touchdowns. Had multiple rushing touchdowns in nine games and set the Alabama single-season record with 10 100-yard rushing games and four 200-yard games, which broke Bobby Humphrey's school record (3) set in 1986. Only the third running back in SEC history (Herschel Walker and Bo Jackson) to have four 200yard games in a single season. Set the school record with 11 consecutive games with a rushing touchdown and finished his career 20 straight, which was the most in the SEC history. Caught 11 passes for 91 yards. Accounted for a team-high 109 first down rushes on a school-record 395 carries. Was a five-time SEC Offensive Player of the Week (Wisconsin, Georgia, Texas A&M, Mississippi State and Auburn).
- At Auburn (11/28/15), produced a Heisman-worthy performance as he rushed his way past the Tigers on the Plains to the tune of a career-

high 271 yards on the ground on a school-record 46 carries. Scored a ranks fifth all time, including 55 scores in 2012. touchdown on his 46th and final carry on a 25-yard jaunt that capped 14 straight rushes to end the game. Earned Walter Camp National Player of the Week honors and SEC Player of the Week accolades.

- Against Clemson (1/11/16), rushed for 158 yards and three touchdowns as the Crimson Tide claimed a 45-40 victory to win the national championship. Carried 36 times, including a 50-yard touchdown scamper in the first guarter and then sealed the win with a one-yard plunge with 1:07 remaining in the game.
- As a sophomore (2014), finished the year with 990 rushing yards on 172 carries with 11 rushing touchdowns. Had five receptions for 133 yards and two receiving touchdowns. Played in all 14 games with two starts and had 21 explosive rushes of 12 yards or more while converting 47 first downs, including four on third down. Three of his five receptions were explosive, taking screen passes 29, 41 and 52 yards.
- · As a freshman (2013), as a true freshman saw action in 12 games and totaled 382 rushing yards on 35 carries for a 10.9 yards per carry average. Rushed 10 times (28.6 percent) for 12 yards or more while converting 17 first downs. Took his one pass reception to the end zone for a 61-yard catch and run in the Sugar Bowl. Contributed three tackles on special teams. Registered two 100-yard game (111 vs. Arkansas and 100 vs. Oklahoma).
- · Graduated from Alabama in May 2018 with a degree in communications.

PFRSONAL ·

- Single, splits time between Nashville and Yulee, Fla.
- · Attended Yulee (Fla.) High School, where he was five-star prospect that was listed as the nation's No. 1 athlete and No. 4 running back prospect.
- · Was a member of the 2012 All-USA Football Team, chosen by USA Today and also was named the 2012 Maxwell Football Club National High School Player of the Year.
- · Broke Ken Hall's 51-year-old national high school rushing record with 12,124 yards after rushing for 4,261 yards as a senior in 2012. Was a Parade Magazine All-American and the publication's National Player of the
- · Played for the East squad in the U.S. Army All-American Bowl, rushing for 53 yards with a touchdown and a two-point conversion.
- Named MaxPreps National Player of the Year and first-team All-American after finishing his high school career with 153 rushing touchdowns, which

- · Set the Florida high school record with a 510-yard performance against Jacksonville Jackson and averaged 9.2 yards per carry and 327.8 yards per game as a senior.
- Named 2012 first-team All-State selection by the Associated Press and was the Player of the Year on the All-First Coast team.
- Named the 2012 Columbus (Ohio) Touchdown Club National High School Player of the Year as a senior.
- · As a junior (2011), rushed for 2,610 yards and 34 scores to earn firstteam All-Coast honors from the Florida Times-Union.
- As a sophomore (2010) was named first-team All-Coast running back after rushing for 2,788 yards and 38 touchdowns while averaging 8.9 yards per attempt.
- As a freshman (2009), rushed for 2,465 yards and 26 scores.
- Also played basketball and ran track (100, 400, 4x100, 4x400) in high
- · As a standout track & field athlete, he competed as a sprinter and posted a personal-best time of 11.11 seconds in the 100-meter dash at the 2011 FHSAA 2A District 3 Championships, where he placed seventh.
- List of favorites: (movie) "Remember the Titans"; (musician) Kevin Gates; (place to get away) anywhere with his family; (food) wings; (athletes as a child) LaDainian Tomlinson and Eddie George; (sports teams as a child) New York Yankees, Los Angeles Lakers.
- · Has a dog, Nino.
- Follow Henry on Twitter at @kinghenry_2.
- Follow Henry on Instagram at @last_king_2.
- Born Derrick Lamar Henry, Jr. on Jan. 4, 1994 in Yulee, Fla.

| | | | | | | | | D | E | R | ICK | HI | ΕN | RY | 'S GA | M | IE-I | BY- | GA | ME | | | | | | | | | |
|--------------------|-------|------------|--------|------------------|------------------|------------------|-------------------|-----------------|--------|----|-----------------|--------------------|----------------|----------|------------------|--------|------------|---------|----------|----------|------------|------------|-----------|----|-----|---------|-------------|----------|--------|
| 2016 Te | nnes | see Tit | tans | | | RUS | SHING | | | | R | ECEIVI | NG | | Nov 26 | @ | Hou | L | р | 8 | 30 | 3.8 | 8 | 0 | 2 | 19 | 9.5 | 11 | 0 |
| Date | | Орр | W/L | P/S | Att | Yds | Avg | Lg | TD | No | Yds | Avg | Lg | TD | Dec 2 | | NYJ | W | р | 10 | 40 | 4.0 | 12 | 1 | 2 | 5 | 2.5 | 4 | 0 |
| Sept 11 | | Min | L | S | 5 | 3 | 0.6 | 5 | 0 | 2 | 41 | 20.5 | 29 | 0 | Dec 6 | | Jax | W | р | 17 | 238 | 14.0 | 99t | 4 | 0 | 0 | - | 0 | 0 |
| Sept 18 | @ | Det | W | p | 9 | 40 | 4.4 | 9 | 0 | 1 | 9 | 9.0 | 9 | 0 | Dec 16 | @ | NYG | W | S | 33 | 170 | 5.2 | 22 | 2 | 1 | 0 | 0.0 | 0 | 0 |
| Sept 25 | | Oak | L | р | 10 | 45 | 4.5 | 13 | 0 | 0 | 0 | - | 0 | 0 | Dec 22 | | Was | W | S | 21 | 84 | 4.0 | 18 | 1 | 1 | 8 | 8.0 | 8 | 0 |
| Oct 2 | @ | Hou | L | p | 3 | 9 | 3.0 | 6 | 0 | 0 | 0 | - | 0 | 0 | Dec 30 | | Ind | L | S | 16 | 93 | 5.8 | 33 | 0 | 1 | 13 | 13.0 | 13 | 0 |
| Oct 9 | @ | Mia | W | S | / | 54 7 | 7.7 | 22 | 0 | 0 | 0 | 40.0 | 0 | 0 | Totals | | | 9-7 | 16/12 | 215 | 1,059 | 4.9 | 99t | 12 | 15 | 99 | 6.6 | 21 | 0 |
| Oct 16 Oct 23 | | Cle Ind | W L | p p | 2 | 3 | 3.5 | 4 | 0 | 0 | 20 | 10.0 | 12 0 | 0 | 2019 Te | nnac | reas Tit | ane | | | RIIG | SHING | | | | R | ECEIVI | NG | |
| Oct 27 | | Jax | W | p D | 16 | 60 | 3.8 | 15 | 1 | 4 | 37 | 9.3 | 15 | 0 | Date | 111100 | Opp | W/L | P/S | Att | Yds | Avg | Lg | TD | No | Yds | Avg | | TD |
| Nov 6 | @ | SD | | NP | | • | 0.0 | | | | ٠. | 0.0 | | · | Sept 8 | @ | Cle | W | S | 19 | 84 | 4.4 | 18 | 1 | 1 | 75 | 75.0 | 75t | 1 |
| Nov 13 | | GB | W | р | 9 | 31 | 3.4 | 19 | 0 | 0 | 0 | - | 0 | 0 | Sept 15 | | Ind | L | S | 15 | 82 | 5.5 | 18 | 1 | 2 | 12 | 6.0 | 9 | 0 |
| Nov 20 | @ | Ind | L | p | 0 | 0 | - | 0 | 0 | 0 | 0 | - | 0 | 0 | Sept 19 | @ | Jax | L | S | 17 | 44 | 2.6 | 11 | 1 | 1 | 2 | 2.0 | 2 | 0 |
| Nov 27 | @ | Chi | W | p | 8 | 60 | 7.5 | 17 | 1 | 0 | 0 | - | 0 | 0 | Sept 29 | @ | Atl | W | S | 27 | 100 | 3.7 | 16 | 0 | 1 | 8 | 8.0 | 8 | 0 |
| Dec 11 | | Den | W | p | 12 | 42 | 3.5 | 6 | 0 | 1 | 5 | 5.0 | 5 | 0 | Oct 6 | _ | Buf | L | S | 20 | 78 | 3.9 | 24 | 1 | 0 | 0 | - | 0 | 0 |
| Dec 18 | @ | KC | W | p | 9 | 58 | 6.4 | 15 | 2 | 0 | 0 | - | 0 | 0 | Oct 13 | @ | Den | L | S | 15 | 28 | 1.9 | 6 | 0 | 1 | 5 | 5.0 | 5 | 0 |
| Dec 24 | @ | Jax | L | р | 4 | 13 | 3.3 | 10 | 0 | 2 | 22 | 11.0 | 11 | 0 | Oct 20 | | LAC | W | S | 22 | 90 75 | 4.1 | 12 | 1 | 1 | 18 | 18.0 | 18 | 0 |
| Jan 1 Totals | | Hou | 9-7 | p 15/2 | 15 110 | 65 490 | 4.3 4.5 | 14 22 | 1 5 | 13 | 3 137 | 3.0 10.5 | 3 29 | <u>0</u> | Oct 27 Nov 3 | @ | TB Car | W L | S S | 16 13 | 75 63 | 4.7 4.8 | 34 12 | 0 | 1 3 | 8 36 | 8.0 12.0 | 8 23t | 0 1 |
| iolais | | | J-1 | 13/2 | 110 | 430 | 4.3 | 22 | ij | 13 | 131 | 10.3 | 23 | U | Nov 10 | w | KC | W | S | 23 | 188 | 8.2 | 68t | 2 | 2 | 30 | 12.0 | 23l 6 | 0 |
| 2017 Te | nnes | see Tit | tans | | | RUS | SHING | | | | R | ECEIVI | NG | | Nov 24 | | Jax | W | S | 19 | 159 | 8.4 | 74t | 2 | 1 | 16 | 16.0 | 16 | 0 |
| Date | | Орр | W/L | P/S | Att | Yds | Avg | Lg | TD | No | Yds | Avg | Lg | TD | Dec 1 | @ | Ind | W | S | 26 | 149 | 5.7 | 34 | 1 | 3 | 17 | 5.7 | 9 | 0 |
| Sept 10 | | Oak | L | р | 6 | 25 | 4.2 | 8 | 0 | 0 | 0 | - | 0 | 0 | Dec 8 | @ | Oak | W | S | 18 | 103 | 5.7 | 24 | 2 | 1 | 6 | 6.0 | 6 | 0 |
| Sept 17 | @ | Jax | W | p | 14 | 92 | 6.6 | 17t | 1 | 0 | 0 | - | 0 | 0 | Dec 15 | | Hou | L | S | 21 | 86 | 4.1 | 23 | 0 | 0 | 0 | - | 0 | 0 |
| Sept 24 | | Sea | W | p | 13 | 54 | 4.2 | 25 | 0 | 1 | 10 | 10.0 | 10 | 0 | Dec 22 | | NO | L | IA | | | | | | | | | | |
| Oct 1 | @ | Hou | L | р | 6 | 7 | 1.2 | 3 | 0 | 0 | 0 | - | 0 | 0 | Dec 29 | @ | Hou | W | S | 32 | 211 | 6.6 | 53t | 3 | 0 | 0 | - | 0 | 0 |
| Oct 8 | @ | Mia | L | p | 4 | 9 | 2.3 | 11 | 0 | 0 | 0 | - | 0 | 0 | Totals | | | 9-7 | 15/15 | 303 | 1,540 | 5.1 | 74t | 16 | 18 | 206 | 11.4 | 75t | 2 |
| Oct 16 | @ | Ind | W | р | 19 | 131 | 6.9 | 72t | 1 | 1 | 14 | 14.0 | 14 | 0 | Playoffs | | NIΓ | 14/ | c | 24 | 100 | E 1 | 20 | 4 | , | 22 | 22.0 | 22 | 0 |
| Oct 22 Nov 5 | @ | Cle Bal | W | p n | 13 8 | 13 26 | 1.0 3.3 | 9 10 | 0 | 2 | 11 10 | 5.5 5.0 | 8 6 | 0 | Jan 4 Jan 11 | @ | NE Bal | W | S S | 34 30 | 182 195 | 5.4 6.5 | 29 66 | 0 | 1 2 | 22 7 | 22.0 | 22 8 | 0 |
| Nov 12 | | Cin | W | р | 0 11 | 52 | 3.3 4.7 | 23 | 0 | 0 | 0 | 5.0 | 0 | 0 | Jan 19 | @ | | VV I | S | 19 | 69 | 3.6 | 13 | 1 | 2 | -8 | -4.0 | -2 | 0 |
| Nov 16 | @ | Pit | Ľ | n n | 7 | 32 | 4.6 | 16 | 0 | 0 | 0 | _ | 0 | 0 | Totals | • | 110 | 2-1 | 3/3 | 83 | 446 | 5.4 | 66 | 2 | 5 | 21 | 4.2 | 22 | 0 |
| Nov 26 | @ | Ind | W | р | 13 | 79 | 6.1 | 16 | 0 | 1 | 10 | 10.0 | 10 | 0 | | | | | 0,0 | ••• | | • | | - | | | | | Ť |
| Dec 3 | | Hou | W | p p | 11 | 109 | 9.9 | 75t | 1 | 0 | 0 | - | 0 | 0 | 2020 Te | nnes | ssee Tit | tans | | | RUS | SHING | | | | R | ECEIVI | NG | |
| Dec 10 | @ | Ari | L | S | 8 | 20 | 2.5 | 9 | 1 | 0 | 0 | - | 0 | 0 | Date | | Орр | W/L | P/S | Att | Yds | Avg | Lg | TD | No | Yds | Avg | Lg | TD |
| Dec 17 | @ | SF | L | р | 7 | 19 | 2.7 | 10 | 0 | 2 | 9 | 4.5 | 8 | 0 | Sept 14 | @ | | W | S | 31 | 116 | 3.7 | 13 | 0 | 3 | 15 | 5.0 | 6 | 0 |
| Dec 24 | | LAR | L | p | 8 | 25 | 3.1 | 10 | 0 | 1 | 6 | 6.0 | 6 | 0 | Sept 20 | _ | Jax | W | S | 25 | 84 | 3.4 | 14 | 0 | 0 | 0 | | 0 | 0 |
| Dec 31 | | Jax | W | S 46/2 | 28 | 51 | 1.8 | 13 | 0 | 1 | 66 | 66.0 | 66t | 1 | Sept 27 | @ | Min | W | S | 26 | 119 | 4.6 | 16 | 2 | 2 | 11 | 5.5 | 6 | 0 |
| Totals Playoff: | • | | 9-7 | 16/2 | 176 | 744 | 4.2 | 75t | 5 | 11 | 136 | 12.4 | 66t | 1 | Oct 13 Oct 18 | | Buf Hou | W | S S | 19 22 | 57 212 | 3.0 9.6 | 12 94t | 2 | 1 2 | 6 52 | 6.0 26.0 | 6 53 | 0 |
| Jan 6 | | KC | W | S | 23 | 156 | 6.8 | 35t | 1 | 2 | 35 | 17.5 | 29 | 0 | Oct 18 | | Pit | ۱ | S | 20 | 75 | 3.8 | 94t 17 | 1 | 2 | -3 | -1.5 | ეა -1 | 0 |
| Jan 13 | | NE | L | S | 12 | 28 | 2.3 | 4 | 0 | 3 | 21 | 7.0 | 14 | 0 | Nov 1 | @ | Cin | L | S | 18 | 112 | 6.2 | 21 | 1 | 0 | 0 | - | 0 | 0 |
| Totals | | | 1-1 | 2/2 | 35 | 184 | 5.3 | 35t | 1 | 5 | 56 | 11.2 | 29 | 0 | Nov 8 | _ | Chi | W | S | 21 | 68 | 3.2 | 26 | 0 | 0 | 0 | - | 0 | 0 |
| | | | | | | | | | | | | | | | Nov 12 | | Ind | L | S | 19 | 103 | 5.4 | 20 | 0 | 1 | 6 | 6.0 | 6 | 0 |
| 2018 Te | ennes | | | | | | SHING | | | | | ECEIVI | | | Nov 22 | @ | | W | S | 28 | 133 | 4.8 | 29t | 1 | 1 | -1 | -1.0 | -1 | 0 |
| Date | - | Opp | W/L | | Att | | Avg | _ | TD | No | Yds | Avg | _ | | Nov 29 | @ | Ind | W | S | 27 | 178 | 6.6 | 31 | 3 | 2 | 7 | 3.5 | 4 | 0 |
| Sept 9 | | Mia | L | S | 10 | 26 | 2.6 | 5 | 0 | 1 | 5 | 5.0 | 5 | 0 | Dec 6 | _ | Cle | L | S | 15 | 60 | 4.0 | 10 | 0 | 1 | 9 | 9.0 | 9 | 0 |
| Sept 16 | | Hou | W | S | 18 | 56 | 3.1 | 9 | 0 | 0 | 0 | - | 0 | 0 | Dec 13 | @ | Jax | W | S | 26 | 215 | 8.3 | 47 | 2 | 2 | 7 | 3.5 | 6 | 0 |
| Sept 23 Sept 30 | | Jax Phi | W | S S | 18 8 | 57 24 | 3.2 | 14 14 | 0 | 0 | 0 7 | 3.5 | 0 13 | 0 | Dec 20 Dec 27 | ⋒ | Det GB | | | | | | | | | | | | |
| Oct 7 | | Buf | ۷۷ | S | 0 11 | 56 | 5.1 | 14 | 0 | 2 | 0 | ა.ა | 0 | 0 | Jan 3 | | Hou | | | | | | | | | | | | |
| Oct 14 | ٥ | Bal | Ĺ | S | 7 | 21 | 3.0 | 6 | 0 | 1 | 5 | 5.0 | 5 | 0 | Totals | ت | 1100 | 9-4 | 13/13 | 297 | 1,532 | 5.2 | 94t | 14 | 17 | 109 | 6.4 | 53 | 0 |
| Oct 21 | @ | LAC | Ĺ | S | 12 | 33 | 2.8 | 7 | 1 | 2 | 32 | 16.0 | 21 | 0 | | | | ٠. | . 3, . 0 | | -, | | | | 1 | | | -• | - |
| Nov 5 | | Dal | W | S | 6 | 27 | 4.5 | 13 | 1 | 2 | 5 | 2.5 | 3 | 0 | | | | | | | | | | | | | | | |
| Nov 11 | | NE | W | S | 11 | 58 | 5.3 | 14 | 2 | 0 | 0 | - | 0 | 0 | | | | | | | | | | | | | | | |
| Nov 18 | @ | Ind | L | p | 9 | 46 | 5.1 | 16 | 0 | 0 | 0 | - | 0 | 0 | | | | | | | | | | | | | | | |
| | | | | | | | | | | | | | | | | | | | | | | | | | | | | | |

| | | | | DER | RICK H | IENR | ľS NI | FL STAT | TISTIC | S | | | | |
|-------|------------|----|----|-------|--------|------|-------|---------|---------------|------|-------|-----|----|--|
| REGU | LAR SEASON | | | | RUSI | HING | | | | RECE | IVING | | | |
| Year | Team | GP | GS | Att | Yds | Avg | Lg | TD | No | Yds | Avg | Lg | TD | |
| 2016 | Tennessee | 15 | 2 | 110 | 490 | 4.5 | 22 | 5 | 13 | 137 | 10.5 | 29 | 0 | |
| 2017 | Tennessee | 16 | 2 | 176 | 744 | 4.2 | 75t | 5 | 11 | 136 | 12.4 | 66t | 1 | |
| 2018 | Tennessee | 16 | 12 | 215 | 1,059 | 4.9 | 99t | 12 | 15 | 99 | 6.6 | 21 | 0 | |
| 2019 | Tennessee | 15 | 15 | 303 | 1,540 | 5.1 | 74t | 16 | 18 | 206 | 11.4 | 75t | 2 | |
| 2020 | Tennessee | 13 | 13 | 297 | 1,532 | 5.2 | 94t | 14 | 17 | 109 | 6.4 | 53 | 0 | |
| NFL T | otals | 75 | 44 | 1,101 | 5,365 | 4.9 | 99t | 52 | 74 | 687 | 9.3 | 75t | 3 | |
| PLAY | OFFS | | | | RUSI | HING | | | | RECE | IVING | | | |
| Year | Team | GP | GS | Att | Yds | Avg | Lg | TD | No | Yds | Avg | Lg | TD | |
| 2017 | Tennessee | 2 | 2 | 35 | 184 | 5.3 | 35t | 1 | 5 | 56 | 11.2 | 29 | 0 | |
| 2019 | Tennessee | 3 | 3 | 83 | 446 | 5.4 | 66 | 2 | 5 | 21 | 4.2 | 22 | 0 | |
| NFL T | otals | 5 | 5 | 118 | 630 | 5.3 | 66 | 3 | 10 | 77 | 7.7 | 29 | 0 | |

Single-Game Highs

Rushes - 33 at N.Y. Giants (12/16/18)

Rushing Yards - 238 vs. Jacksonville (12/6/18)

Long Rush - 99t vs. Jacksonville (12/6/18)

Touchdowns - 4 vs. Jacksonville (12/6/18)

Receptions - 4 vs. Jacksonville (10/27/16)

Receiving Yards - 75 at Cleveland (9/8/19)

Long Reception - 75t at Cleveland (9/8/19)

Touchdowns - 1 (Three times, last at Carolina 11/3/19)

Additional Statistics

Pass Attempts - 2 for 3 for 14 yards (2018)

Tackles - 4 (2018), 1 (2019)

Fumble Recoveries - 1 (2020)

Playoff Single-Game Highs

Rushes - 34 at New England (1/4/20)

Rushing Yards - 195 at Baltimore (1/11/20)

Long Rush - 66 at Baltimore (1/11/20)

Touchdowns - 1 (Three times, last at Kansas City 1/19/20)

Receptions - 3 at New England (1/13/18)


Receiving Yards - 35 at Kansas City (1/6/18)

Long Reception - 29 at Kansas City (1/6/18)

Additional Playoff Statistics

Pass Attempts - 1 for 1 for 3-yard touchdown at Baltimore (1/11/20)

Fumble Recoveries - 1 (2019)





DEFENSIVE BACK • 5'11" • 210 LBS • COLLEGE: IOWA ACQUIRED: 4TH ROUND - 2019 • NFL EXPERIENCE (NFL/TITANS): 2/2 HOMETOWN: MINNEAPOLIS, MINN.

GAMES PLAYED/GAMES STARTED: 29/2 (PLAYOFFS: 3/0)



PRO: The Titans traded up to select Amani Hooker with the 116th overall pick in the fourth round of the 2019 NFL Draft. The 5-foot-11-inch, 210-pound defender was coveted for his versatility, having played safety, and a hybrid linebacker/cornerback position at Iowa. As a rookie with the Titans, he played in all 16 games and collected 13 tackles, while ranking third on the team with eight special teams tackles.

CAREER HIGHLIGHTS:

- In 2019, Hooker played as a reserve safety in all 16 games as a rookie and collected 13 tackles while ranking third on the team with eight special teams tackles.
- As a junior in 2018, Hooker received the Tatum-Woodson award given to the best defensive back in the Big Ten.

TITANS TIDBITS:

- Hooker was named a finalist for Minnesota's Mr. Football in 2015. Yet he
 had just two FBS scholarship offers. When the in-state university showed
 hesitancy after multiple workouts, Hooker knew he belonged at lowa
 saying, "love who loves me."
- In February 2019, Hooker helped crowdfund about \$1,200 for the Park Center high school football program through a Pledge-It campaign raising a dollar amount for every inch of his vertical jump at the NFL Scouting Combine. His 37-inch jump ranked fifth among safeties and equaled money for better equipment at his alma mater.
- Amani's brother, Quinton, played basketball for North Dakota and helped take the team to the NCAA tournament his senior year. Quinton was Minnesota's Mr. Basketball in high school and currently plays basketball professionally in France.

CAREER TRANSACTIONS:

• The Minneapolis, Minn., native was selected by the Titans in the fourth round (116th overall) of the 2019 NFL Draft.

SEASON RECAPS:

2020 (13/2): Tied for the team lead with three interceptions. Tied for third on the team with six special teams tackles. Has tied for the team lead in passes defensed once at 2020 (at BAL). Collected his first career interception at Minnesota (9/27/20). Made his first career NFL start at Baltimore (11/22/20).

- At Denver (9/14), tied for the team lead with a stop on special teams.
- Against Jacksonville (9/20), played as a reserve at safety and posted two tackles and a pass defensed. Broke up a deep pass intended for Collin Johnson in the end zone late in the second quarter.
- At Minnesota (9/27), saw action as a reserve at safety and registered a tackle and his first career interception. Sealed the victory by intercepting a deep pass intended for Adam Thielen that was originally deflected by Kevin Byard late in the fourth quarter.
- Against Buffalo (10/13), played as a reserve at safety and tallied two tackles. Posted a special teams stop on coverage units.
- Against Houston (10/18), saw action as a reserve at safety and produced a tackle.
- Against Pittsburgh (10/25), played as a reserve at safety and registered three tackles and two passes defensed, including an interception. Notched a special teams tackle on coverage units. Broke up a pass intended for James Conner in the second quarter. Intercepted a Ben Roethlisberger pass in the end zone that was initially deflected by Jayon Brown late in the final quarter.
- At Cincinnati (11/1), saw action as a reserve at safety and posted a tackle.

Recorded a special teams tackle on coverage units.

- Against Chicago (11/8), played as a reserve at safety and tallied a career-high seven tackles. Registered two special teams tackles on coverage units. Sealed the victory by recovering an onside kick late in the fourth quarter.
- Against Indianapolis (11/12), played as a reserve at safety and collected a tackle.
- At Baltimore (11/22), made his first career start at safety and totaled six tackles with an interception and another pass defensed. Defended a deep pass intended for Marquise Brown in the end zone in the second quarter. Intercepted Lamar Jackson's deep pass intended for Devin Duvernay late in the third quarter.
- At Indianapolis (11/29), played as a reserve at safety and recorded a pass defensed. Ended a Colts' drive by breaking up a third-and-seven pass intended for Trey Burton early in the third quarter.
- Against Cleveland (12/6), saw action as a reserve at safety and tallied two tackles. Combined with Kenny Vaccaro to stuff Kareem Hunt for no gain on a third-and-10 reception in the fourth quarter.
- At Jacksonville (12/13), started at safety and notched seven tackles, including a stop for loss. Rushed for a first down on a four-yard carry on a fake punt. Stuffed James Robinson for a one-yard loss on a rush up the middle early in the first quarter.

2019 (16/0, 3/0): Played as a reserve safety in all 16 games as a rookie and collected 13 tackles. Ranked third on the team with eight special teams tackles. Saw action as a reserve in all three postseason contests and notched three tackles on defense and a special teams stop on coverage units. Caught one pass for 28 yards on a fake punt. Tied for the team lead in special teams tackles five times in 2019 (at JAX, vs. BUF, vs. TB, at IND, at HOU). Appeared in his first career NFL contest at Cleveland (9/8/19).

- At Cleveland (9/8), made his NFL debut as a reserve at safety and on special teams. Notched a stop on special teams coverage units.
- At Jacksonville (9/19), saw action as a reserve at safety and on special teams. Tied for the team lead with a special teams stop.
- At Atlanta (9/29), played as a reserve at safety and registered four tackles.
- Against Tampa Bay (10/27), saw action as a reserve at safety and tallied a tackle. Notched a special teams tackle on coverage units.
- Against Kansas City (11/10), saw action as a reserve at safety and registered two tackles.
- Against Jacksonville (11/24), played as a reserve at safety and on special teams. Notched two tackles on special teams coverage units.
- At Indianapolis (12/1), saw action as a reserve at safety and posted two tackles. Tied for the team lead with a special teams tackle on coverage units.
- At Oakland (12/8), saw significant action as a reserve at safety and amassed three tackles.
- Against Houston (12/15), played as a reserve at safety and on special teams.
- At Houston (12/29), played as a reserve at safety and on special teams.
 Tied for the team lead with a special teams stop on coverage units.
- At New England (1/4), saw action as a reserve safety in his postseason debut and posted two tackles.
- At Kansas City (1/19), saw action as a reserve at safety and on special teams. Posted a special teams tackle on coverage units and hauled in his first career reception on a fake punt. Extended the Titans' final touchdown drive with a 28-yard reception from Brett Kern on a fake punt in the fourth quarter.

COLLEGE:

- During a three-year career at lowa, played in 36 games with 19 starts and totaled 125 tackles, six interceptions, a sack, 3.5 tackles for loss and nine passes defensed. Declared for the NFL Draft following his junior campaign.
- As a junior (2018), named Tatum-Woodson Defensive Back of the Year in the Big Ten. Selected second-team All-America by The Associated Press and USA Today and All-Big Ten by league coaches and media. Selected as Roy Carver Most Valuable Player for the lowa defense. Started all 13 games and shared the team lead with four interceptions and seven pass break-ups, while ranking second with 65 tackles.
- As a sophomore (2017), saw action in 10 games with six starts and recorded 56 tackles, two interceptions with a touchdown return, and two passes defensed. Named to Associated Press All-Bowl team following his performance in Pinstripe Bowl win over Boston College.
- As a freshman (2016), saw action in all 13 games, primarily on special teams, recording three solo tackles and one assist.
- Majored in sports and recreation management with a minor in entrepreneurship at lowa.

PERSONAL:

 Attended Parker Center (Brooklyn Park, Minn.), High School where he played primarily safety and wide receiver, but also lined up as cornerback,

running back, quarterback and linebacker.

- As a senior, was selected Conference MVP, named first-team All-State and was a finalist for "Mr. Football."
- In his final high school campaign, the team captain set the school record for interceptions in a season (11) and helped team post a 9-3 record, while reaching state playoffs.
- Named second-team All-State as a junior and third-team All-State as a sophomore and was selected first-team All-Conference for three straight seasons.
- · Also played basketball.
- List of favorites: (TV show) "Naruto"; (movies) "Transformers" series; (musician) Drake; (meal) My mom's chicken and rice; (dessert) My mom's brownies or her scotcheroos; (childhood sports team) Miami Heat because of Dwyane Wade and LeBron James; and (hidden talent) Fortnite.
- Follow Hooker on Twitter at @amaniball.
- Follow Hooker on Instagram at @amanihooker27.
- Born Amani Corvelle Hooker on June 14, 1998 in Minneapolis, Minn.

| 2019 Ten | nessee ' | Titans | | | | | | | | | | | | | | | | | 2020 Tei | nessee ' | Titans | | | | | | | | | | | | | | | |
|--------------------|----------|--------|--------|-------|-------|-----|-----|-------|-----|-----|------|-------|------|------|----|-----|------|----|----------|----------|--------|------|-------|-------|-----|-----|-------|-----|-----|------|-------|------|------|------|-------|-----|
| Date | Орр | W/L | P/S | Tot S | olo A | sst | Sk | - Yds | QBP | TFL | Int- | Yds - | TD I | PD F | FF | R-Y | ds S | pΤ | Date | Орр | | P/S | Tot S | olo A | sst | Sk | - Yds | QBP | TFL | Int- | Yds - | TD F | PD F | F FR | - Yds | TaS |
| Sept 8 | @ Cle | W | р | 0 | 0 | 0 | 0.0 | 0.0 | 0 | 0 | 0 | 0 | 0 | 0 | 0 | 0 | 0 | 1 | Sept 14 | @ Den | W | р | 0 | 0 | 0 | 0.0 | 0.0 | 0 | 0 | 0 | 0 | 0 | 0 | 0 0 | 0 | 1 |
| Sept 15 | Ind | L | p | 0 | 0 | 0 | 0.0 | 0.0 | 0 | 0 | 0 | 0 | 0 | 0 | 0 | 0 | 0 | 0 | Sept 20 | Jax | W | p | 2 | 2 | 0 | 0.0 | 0.0 | 0 | 0 | 0 | 0 | 0 | 1 | 0 0 | 0 | 0 (|
| Sept 19 | @ Jax | L | p | 0 | 0 | 0 | 0.0 | 0.0 | 0 | 0 | 0 | 0 | 0 | 0 | 0 | 0 | 0 | 1 | Sept 27 | @ Min | W | p | 1 | 1 | 0 | 0.0 | 0.0 | 0 | 0 | 1 | 3 | 0 | 1 | 0 0 | 0 | 0 |
| Sept 29 | @ Atl | W | p | 4 | 3 | 1 | 0.0 | 0.0 | 0 | 0 | 0 | 0 | 0 | 0 | 0 | 0 | 0 | 0 | Oct 13 | Buf | W | p | 2 | 2 | 0 | 0.0 | 0.0 | 0 | 0 | 0 | 0 | 0 | 0 | 0 0 | 0 | 1 |
| Oct 6 | Buf | L | p | 0 | 0 | 0 | 0.0 | 0.0 | 0 | 0 | 0 | 0 | 0 | 0 | 0 | 0 | 0 | 1 | Oct 18 | Hou | W | p | 1 | 1 | 0 | 0.0 | 0.0 | 0 | 0 | 0 | 0 | 0 | 0 | 0 0 | 0 | 0 |
| Oct 13 | @ Den | L | p | 0 | 0 | 0 | 0.0 | 0.0 | 0 | 0 | 0 | 0 | 0 | 0 | 0 | 0 | 0 | 0 | Oct 25 | Pit | L | p | 3 | 2 | 1 | 0.0 | 0.0 | 0 | 0 | 1 | 0 | 0 | 2 | 0 0 | 0 | 1 |
| Oct 20 | LAC | W | p | 1 | 1 | 0 | 0.0 | 0.0 | 0 | 0 | 0 | 0 | 0 | 0 | 0 | 0 | 0 | 0 | Nov 1 | @ Cin | L | p | 1 | 0 | 1 | 0.0 | 0.0 | 0 | 0 | 0 | 0 | 0 | 0 | 0 0 | 0 | 1 |
| Oct 27 | TB | W | p | 1 | 0 | 1 | 0.0 | 0.0 | 0 | 0 | 0 | 0 | 0 | 0 | 0 | 0 | 0 | 1 | Nov 8 | Chi | W | p | 7 | 5 | 2 | 0.0 | 0.0 | 0 | 0 | 0 | 0 | 0 | 0 | 0 0 | 0 |) 2 |
| Nov 3 | @ Car | L | p | 0 | 0 | 0 | 0.0 | 0.0 | 0 | 0 | 0 | 0 | 0 | 0 | 0 | 0 | 0 | 0 | Nov 12 | Ind | L | p | 1 | 1 | 0 | 0.0 | 0.0 | 0 | 0 | 0 | 0 | 0 | 0 | 0 0 | 0 | 0 |
| Nov 10 | KC | W | p | 2 | 1 | 1 | 0.0 | 0.0 | 0 | 0 | 0 | 0 | 0 | 0 | 0 | 0 | 0 | 0 | Nov 22 | @ Bal | W | S | 6 | 3 | 3 | 0.0 | 0.0 | 0 | 0 | 1 | 6 | 0 | 2 | 0 0 | 0 | 0 |
| Nov 24 | Jax | W | p | 0 | 0 | 0 | 0.0 | 0.0 | 0 | 0 | 0 | 0 | 0 | 0 | 0 | 0 | 0 | 2 | Nov 29 | @ Ind | W | р | 0 | 0 | 0 | 0.0 | 0.0 | 0 | 0 | 0 | 0 | 0 | 1 | 0 0 | 0 | 0 |
| Dec 1 | @ Ind | W | p | 2 | 2 | 0 | 0.0 | 0.0 | 0 | 0 | 0 | 0 | 0 | 0 | 0 | 0 | 0 | 1 | Dec 6 | Cle | L | p | 2 | 1 | 1 | 0.0 | 0.0 | 0 | 0 | 0 | 0 | 0 | 0 | 0 0 | 0 | 0 (|
| Dec 8 | @ Oak | W | p | 3 | 1 | 2 | 0.0 | 0.0 | 0 | 0 | 0 | 0 | 0 | 0 | 0 | 0 | 0 | 0 | Dec 13 | @ Jax | W | S | 7 | 5 | 2 | 0.0 | 0.0 | 0 | 1 | 0 | 0 | 0 | 0 | 0 0 | 0 | 0 (|
| Dec 15 | Hou | L | p | 0 | 0 | 0 | 0.0 | 0.0 | 0 | 0 | 0 | 0 | 0 | 0 | 0 | 0 | 0 | 0 | Dec 20 | Det | | | | | | | | | | | | | | | | |
| Dec 22 | NO | L | p | 0 | 0 | 0 | 0.0 | 0.0 | 0 | 0 | 0 | 0 | 0 | 0 | 0 | 0 | 0 | 0 | Dec 27 | @ GB | | | | | | | | | | | | | | | | |
| Dec 29 | @ Hou | | р | 0 | 0 | 0 | 0.0 | 0.0 | 0 | 0 | 0 | 0 | 0 | 0 | 0 | 0 | 0 | 1_ | Jan 3 | @ Hou | | | | | | | | | | | | | | | | |
| Totals Playoffs | | 9-7 | 16/0 | 13 | 8 | 5 | 0.0 | 0.0 | 0 | 0 | 0 | 0 | 0 | 0 | 0 | 0 | 0 | 8 | Totals | | 9-4 | 13/2 | 33 | 23 | 10 | 0.0 | 0.0 | 0 | 1 | 3 | 9 | 0 | 7 | 0 0 | 0 |) 6 |
| Jan 4 | @ NE | W | р | 2 | 0 | 2 | 0.0 | 0.0 | 0 | 0 | 0 | 0 | 0 | 0 | 0 | 0 | 0 | 0 | | | | | | | | | | | | | | | | | | |
| Jan 11 | @ Bal | W | p | 1 | 0 | 1 | 0.0 | 0.0 | 0 | 0 | 0 | 0 | 0 | 0 | 0 | 0 | 0 | 0 | | | | | | | | | | | | | | | | | | |
| Jan 19 | @ KC | L | p p | 0 | 0 | 0 | 0.0 | 0.0 | 0 | 0 | 0 | 0 | 0 | 0 | 0 | 0 | 0 | 1_ | | | | | | | | | | | | | | | | | | |
| Totals | | 2-1 | 3/0 | 3 | 0 | 3 | 0.0 | 0.0 | 0 | 0 | 0 | 0 | 0 | 0 | 0 | 0 | 0 | 1 | | | | | | | | | | | | | | | | | | |

| | | | | | AM/ | VNI H | 100 | KER | 'S N | FL S | TAT | isti | CS | | | | | | |
|-------|------------|----|----|-----|------|-------|-----|-----|------|------|-----|------|-------|----|----|-----|-------|-----|-----|
| REGU | LAR SEASON | l | | TAC | KLES | | | | | | INT | ERCE | PTIOI | NS | | FUN | /IBLE | S | |
| Year | Team | GP | GS | Tot | Solo | Asst | Sk | Yds | QBP | TFL | No | Yds | Lg | TD | PD | FF | FR | Yds | SpT |
| 2019 | Tennessee | 16 | 0 | 13 | 8 | 5 | 0.0 | 0.0 | 0 | 0 | 0 | 0 | Ō | 0 | 0 | 0 | 0 | 0 | 8 |
| 2020 | Tennessee | 13 | 2 | 33 | 23 | 10 | 0.0 | 0.0 | 0 | 1 | 3 | 9 | 6 | 0 | 7 | 0 | 0 | 0 | 6 |
| NFL T | otals | 29 | 2 | 46 | 31 | 15 | 0.0 | 0.0 | 0 | 1 | 3 | 9 | 6 | 0 | 7 | 0 | 0 | 0 | 14 |
| PLAY | OFFS | | | TAC | KLES | | | | | | INT | ERCE | PTIOI | NS | | FUN | /IBLE | S | |
| Year | Team | GP | GS | Tot | Solo | Asst | Sk | Yds | QBP | TFL | No | Yds | Lg | TD | PD | FF | FR | Yds | SpT |
| 2019 | Tennessee | 3 | 0 | 3 | 0 | 3 | 0.0 | 0.0 | 0 | 0 | 0 | 0 | Ō | 0 | 0 | 0 | 0 | 0 | 1 |
| NFL T | otals | 3 | 0 | 3 | 0 | 3 | 0.0 | 0.0 | 0 | 0 | 0 | 0 | 0 | 0 | 0 | 0 | 0 | 0 | 1 |

Single-Game Highs

Tackles - 7 (Twice, last at Jacksonville 12/13/20) Interceptions - 1 (Three times, last at Baltimore 11/22/20) Passes Defensed - 2 (Twice, last at Baltimore 11/22/20) Special Teams Tackles - 2 (Twice, last vs. Chicago 11/8/20)

Additional Statistics


Rushes - 1 for 4 yards at Jacksonville (12/13/20)

Playoff Single-Game Highs

Tackles - 2 at New England (1/4/20) Special Teams Tackles - 1 at Kansas City (1/19/20)

Additional Playoff Statistics

Receptions - 1 for 28 yards at Kansas City (1/19/20)



ADDREE' JACKSON

CORNERBACK • 5'11" • 185 LBS • COLLEGE: SOUTHERN CALIFORNIA ACQUIRED: 1ST ROUND - 2017 • NFL EXPERIENCE (NFL/TITANS): 4/4 HOMETOWN: EAST ST. LOUIS, ILL.

GAMES PLAYED/GAMES STARTED: 43/39 (PLAYOFFS: 5/5)



PRO: The Titans added the versatile and electric Adoree' Jackson with the 18th overall pick in the first round of the 2017 NFL Draft, and Jackson proceeded to start every game during his rookie season at cornerback while also serving as the team's primary returner. He has played in 43 games during his first three NFL campaigns and has collected 176 tackles and 41 passes defensed, including two interceptions. The 5-foot-11-inch, 185-pound playmaker possesses game-breaking speed but is also a proven and willing tackler.

CAREER HIGHLIGHTS:

- In 2019, Jackson saw action in 11 games with 10 starts at cornerback and posted 40 tackles, seven passes defensed and two stops for loss.
- In 2018, Jackson set single-season career highs in tackles (69) and interceptions (2). His two interceptions ranked third on the team.
- In 2018, he appeared in all 16 games for the second consecutive season.
- In 2017, Jackson was the first rookie cornerback for the team in the "Titans era" (1999–present) to record 16 starts. His 1,260 total plays (1,017 defensive snaps, 231 special teams snaps and 12 offensive snaps) ranked second in the NFL among all players behind only Arizona Cardinals safety Tyrann Mathieu (1,261).
- Jackson led the Titans with 23 passes defensed as a rookie.
- Jackson was awarded the 2016 Jim Thorpe Award as college football's top defensive back.
- During his three-year stint at Southern California, he scored 15 total touchdowns in four different ways: via reception (six), interception (one), punt return (four) and kickoff return (four).
- At Southern California, Jackson tied two NCAA records with eight career touchdowns on kick returns and nine touchdowns on all runbacks. He also set USC career records with 2,141 kickoff return yards and 79 kickoff returns.

TITANS TIDBITS:

- Jackson was a long jumper and sprinter on USC's track team in the springs of 2015 and 2016, winning the Pac-12 outdoor long jump title both years (and placing second in the Pac-12 100 meters in 2016) and earning All-American status both years after twice placing fifth in the NCAA long jump. He also placed 10th in the long jump during the U.S. Olympic Trials.
- Jackson lists his parents, Chris and Vianca Jackson, as the people that inspire him the most. "They've always steered me in the right direction.
 All of their experiences and guidance helped get me where I'm at."
- Vianca Jackson, a survivor of breast cancer, served as the team's Honorary 12th Titan prior to the team's 2017 Breast Cancer Awareness Game (Oct. 16).
- Jackson's father, Chris Jackson, is the ultimate grill master and can be found at Titans home games smoking turkey legs, Cornish hams, chicken, rabbits, alligator and frog legs for a pre-game tailgate among family and friends, as well as a post-game meal with players and coaches. He makes all of his own rubs and sauces and has been cooking since 1984.
- Jackson, business partner James Moore, and Jay Levine co-founded Kor Media Entertainment (KME), a Los Angeles-based entertainment agency under the Warner Brothers Digital umbrella. Their tagline is "Where Creatives Come to Play" and their goal is to create culture relevance for both creators and brands through interactive and labs with a focus on gaming and esports.
- Jackson is a Reese's Peanut Butter Cups enthusiast. He names creator Harry Burnett Reese as a historical person he would have loved to meet.

- "He's a genius. That's by far and away my favorite candy. I eat that like it ain't nothing."
- Jackson watched the movie "Space Jam" continuously as a child to the point he memorized most of the movie.
- During the 2018 offseason, Jackson worked with Microsoft to host children from the Boys & Girls Club in Nashville and Los Angeles at parties where they could compete with him in video games Fortnite and Forza Motorsport.
- In May 2018, Jackson and his business partner James Moore paid for the burial costs of Jaylon McKenzie, an eighth-grade football player who was killed by a stray bullet. McKenzie, a St. Louis, Ill., native, grew up idolizing Jackson.

CAREER TRANSACTIONS:

 The East St. Louis, Ill., native was selected by the Titans in the first round (18th overall) of the 2017 NFL Draft.

SEASON RECAPS:

2020 (0/0): Placed on injured reserve on Sept. 14, 2020. Activated from injured reserve designated for return on Nov. 11, 2020.

- Against Indianapolis (11/12), was inactive.
- At Baltimore (11/22), was inactive.
- At Indianapolis (11/29), was inactive.
- Against Cleveland (12/6), was inactive.
- At Jacksonville (12/13), was inactive.
- 2019 (11/10, 3/3): Played in 11 games with 10 starts at cornerback and posted 40 tackles, seven passes defensed and two stops for loss. Returned three punts for 26 yards and two kickoffs for 23 yards. Was inactive for five games. Started all three postseason contests and collected nine tackles and a team-best six passes defensed. Led or tied for the team lead in passes defensed four times in 2019 (at CAR, vs. JAX, at NE, at BAL).
- At Atlanta (9/29), started at cornerback and registered four tackles and a pass defensed. Ended the Falcons' opening drive by breaking up a thirdand-six pass intended for Calvin Ridley in the first stanza.
- Against Buffalo (10/6), started at cornerback and notched two tackles and a pass defensed. Ended a Bills' drive by breaking up a third-and-nine pass intended for Dawson Knox in the second quarter.
- At Carolina (11/3), started at cornerback and produced three tackles, a stop for loss and two passes defensed. Stopped Jarius Wright for a seven-yard loss on a reverse in the opening stanza. Broke up a deep pass intended for Curtis Samuel in the third guarter.
- Against Kansas City (11/10), started at cornerback and registered seven tackles and two passes defensed. Broke up a deep shot intended for Tyreek Hill early in the fourth quarter. Batted down a deep pass intended for Hill late in the final quarter.
- Against Jacksonville (11/24), started at cornerback and notched a careerbest 10 tackles, including a stop for loss and a pass defensed. Stonewalled Leonard Fournette for a three-yard loss on a rush off left end in the opening stanza. Stuffed Dede Westbrook for no gain on a short pass late in the third quarter. Defended a deep pass intended for Keelan Cole late in the fourth quarter.
- At Indianapolis (12/1), started at cornerback and posted a tackle before leaving the game early in the second quarter with an injury. Stuffed Jonathan Williams for no gain on a rush off right end in the first quarter.
- At New England (1/4), returned to the lineup as a starter at cornerback and posted two tackles and two passes defensed. Ended a Patriots' drive by breaking up a third-and-six pass intended for N'Keal Harry late in the

third quarter.

 At Baltimore (1/11), started at cornerback and recorded three tackles and a team-best four passes defensed. Knocked down a deep pass intended for Marquise Brown down the right sideline in the second quarter.
 Deflected a deep pass intended for Miles Boykin in the third stanza. Broke up a deep pass intended for Chris Moore late in the fourth quarter.

2018 (16/13): Played in all 16 games with 13 starts at cornerback. Ranked third on the team with two interceptions and second on the squad with 11 passes defensed. Collected 69 tackles, three stops for loss and a quarterback pressure. Returned 16 punts for 148 yards. Tied for the team lead in passes defensed five times in 2018 (vs. HOU, at JAX, at BUF, vs. NE, vs. WAS). Collected his first career interception against Houston (9/16/18).

- Against Houston (9/16), started at cornerback and tallied eight tackles, an interception and two passes defensed. Teamed with Derrick Morgan to stuff Lamar Miller for a two-yard loss on a short pass in the first quarter.
 Posted his first career interception with a leaping grab on a Deshaun Watson deep pass intended for DeAndre Hopkins in the end zone during the second quarter.
- At Jacksonville (9/23), played as a reserve at cornerback and posted a pass defensed before leaving the game in the second quarter with an injury. Broke up a pass intended for Austin Seferian-Jenkins in the first stanza.
- At Buffalo (10/7), started at cornerback and recorded two tackles and an interception. Picked off a Josh Allen pass intended for Andre Holmes and returned it seven yards in the fourth quarter.
- Against New England (11/11), started at cornerback and notched five tackles, including a stop for loss, and two passes defensed. Stuffed Josh Gordon for no gain on a short pass in the first quarter. Halted a Patriots' drive by breaking up a deep pass intended for Josh Gordon on third-andsix in the second stanza. Knocked down a pass intended for Gordon in the fourth quarter.
- Against Jacksonville (12/6), started at cornerback and amassed five tackles, a stop for loss and a pass defensed. Broke up a deep pass intended for James O'Shaughnessy late in the first quarter. Combined with Rashaan Evans to stuff Carlos Hyde for a two-yard loss on a short pass in the second quarter.
- At N.Y. Giants (12/16), started at cornerback and posted four tackles, including a stop for loss, a quarterback pressure and a pass defensed in the Titans' first shutout win since 2000. Stopped Sterling Shepard for a one-yard loss on a short pass in the third quarter.
- Against Washington (12/22), started at cornerback and totaled four tackles and two passes defensed. Returned one punt for 16 yards. Broke up a third-and-seven pass intended for Jamison Crowder in the third quarter. Knocked down a pass intended for Michael Floyd late in the final stanza.

2017 (16/16, 2/2): Started all 16 games at cornerback as a rookie and led the team with 23 passes defensed. Registered 67 tackles, a quarterback pressure, four tackles for loss and three forced fumbles. Returned 34 punts for 290 yards (8.5 avg.) and 25 kickoffs for 578 yards (23.1 avg.). Started his first two career postseason contests and tallied seven tackles and three passes defensed. Returned four punts for 18 yards and six kickoffs for 126 yards. Tied for the team lead in tackles once in 2017 (at PIT). Led or tied for the team lead in passes defensed eight times in 2017 (vs. OAK, at JAX, vs. BAL, vs. CIN, at SF, vs. LAR, vs. JAX, at NE). Appeared in his first career NFL game and made his first career start against Oakland (9/10/17).

- Against Oakland (9/10), started at cornerback in his NFL debut and posted five tackles and a team-high two passes defensed. Returned one kickoff for 35 yards and one punt for five yards. Broke up a pass intended Amari Cooper late in the first quarter. Halted a Raiders' drive by defending a third-and-three pass intended for Michael Crabtree in the third quarter.
- At Jacksonville (9/17), collected six tackles, including a stop for loss and a pass defensed. Set up the Titans first touchdown of the afternoon with an electric 46-yard punt return in the third quarter.
- At Miami (10/8), totaled two tackles, a forced fumble and a pass defensed.
 Returned two punts for 14 yards and one kickoff for 21 yards. Forced an Ajayi fumble that was recovered by Kevin Byard in the second quarter.
- Against Indianapolis (10/16), recorded two tackles and a pass defensed. Brought back two kickoffs for 46 yards with a long return of 40 yards to kickstart the Titans' opening scoring drive.
- Against Baltimore (11/5), collected five tackles, a team-high four passes defensed and a stop for loss. Returned two punts for 22 yards and one

kickoff for four yards. Helped set up the Titans' opening field goal with a 20-yard rush off left guard in the first quarter.

- Against Cincinnati (11/12), recorded five tackles, including two stops for loss, and a team-best two passes defensed. Carried the ball three times for 30 yards out of the backfield. Returned three kickoffs for 71 yards and three punts for 17 yards. Totaled a season-high 118 all-purpose yards which was the most all-purpose yards by a non-offensive Titans player since defensive back/returner Chris Carr had 144 yards (all on kickoff and punt returns) at the Detroit Lions on Nov. 27, 2008.
- At Pittsburgh (11/16), tied for the team lead with nine tackles. Notched two passes defensed and a forced fumble. Returned five kickoffs for 103 yards and one punt for 10 yards. Carried the ball once for five yards. Forced an Antonio Brown fumble that was recovered by Pittsburgh late in the second quarter.
- At San Francisco (12/17), started at cornerback and posted six tackles, a team-high three passes defensed and a quarterback pressure. Returned one kickoff for 21 yards.
- Against Los Angeles Rams (12/24), notched a tackle and a pass defensed. Kickstarted the Titans' touchdown drive with a season-long 57-yard kickoff return in the third quarter.
- Against Jacksonville (12/31), tallied four tackles, two passes defensed and a forced fumble. Returned four punts for 19 yards with a long return of 16 yards. Halted a Jaguars' drive by breaking up a pass intended for Keelan Cole on third-and-four in the first quarter. Knocked down a pass intended for Dede Westbrook early in the second quarter. Punched out the ball from Keelan Cole and the fumble was recovered by Jayon Brown late in the second quarter.
- At Kansas City (1/6), recorded four tackles and a pass defensed in his first career postseason game. Returned two kickoffs for 43 yards and three punts for 18 yards.

COLLEGE:

- In three seasons at Southern California, posted 139 tackles, 29 passes defensed, six interceptions including one for a touchdown, six stops for loss, three fumble recoveries and two forced fumbles on defense. Notched 39 receptions for 628 yards with six touchdowns and 15 carries for 92 yards on offense. As a return specialist, notched 79 kickoff returns for 2,141 yards with four touchdowns and 46 punt returns for 578 yards with four touchdowns on special teams. In his career, he scored 15 touchdowns in four different ways: via reception (six), interception (one), punt return (four) and kickoff return (four). Registered 37 career starts (34 at cornerback, one at safety, one at wide receiver and one concurrently at cornerback and wide receiver).
- Tied the NCAA records for most career touchdowns on kick returns (eight) and all runbacks (nine). Owns the USC career records for kickoff return yardage (2,141 yards) and kickoff returns (79) and his 27.1 career kick return average is second in USC annals. Ranks fifth on USC's all-time punt return list (578 yards) and his four career punt return touchdowns is tied for the school record.
- As a junior (2016), started all 13 games at cornerback, and collected 55 tackles, a team-best 11 deflections, a team-high five interceptions, a team-best two fumble recoveries and two tackles for loss on defense. Returned 26 kickoffs for 767 yards with two touchdowns and 20 punts for 315 yards with two touchdowns on special teams. Notched seven carries for 51 yards and two receptions for 76 yards with a touchdown while playing 18 plays on offense. Ranked second nationally in punt return touchdowns (two, first in Pac-12), second in kickoff return touchdowns (two, first in Pac-12), 18th in interceptions (0.4, third in Pac-12) and 19th in passes defended (1.2, third in Pac-12).
- Won the 2016 Thorpe Award and was among four finalists for the Hornung Award and four finalists for the Lott IMPACT Trophy. Was named a 2016 consensus All-American first teamer by AP (cornerback), Football Writers (punt returner), Football Coaches (all-purpose player), Walter Camp (defensive back; second team kick returner), Sporting News (cornerback), ESPN (all-purpose player), Sports Illustrated (all-purpose player; second team returner), Phil Steele (punt returner; second team all-purpose player and third team defensive back and kick returner) and a second teamer by USA Today (returner).
- Named the 2016 Pac-12 Defensive Player of the Year and made the All-Pac-12 first team at two positions (defensive back and return specialist).
- As a team captain, named USC's 2016 Most Valuable Player (the first Trojan to repeat as team MVP since 2004-05 and only the ninth to win the

honor twice since the award was first presented in 1967), as well as USC's Special Teams Player of the Year and Defensive Perimeter Player of the Year.

- As a sophomore (2015), started 12 games at cornerback, one contest at safety and one game at wide receiver. Notched 35 tackles, eight pass deflections, a forced fumble and an interception for a touchdown on defense. Registered 27 receptions for 414 yards with two touchdowns and seven carries for 36 yards on offense. Recorded 30 kickoff returns for 690 yards and 24 punt returns for 251 yards with two touchdowns on special teams. He was the only player nationally with at least 400 receiving yards, 600 kickoff return yards, 200 punt return yards and 30 tackles.
- Was named to the 2015 All-Pac-12 first team (defensive back) and second team (return specialist), AP All-Pac-12 first team (defensive back) and Phil Steele All-Pac-12 first team (defensive back) and second team (punt returner). He was also named USC's MVP.
- As a freshman (2014), made an impact on defense, offense and special teams as a cornerback, wide receiver and returner. Appeared in all 13 games with 10 starts at cornerback and one start concurrently at wide receiver. Recorded 49 tackles, including four stops for losses, 10 passes defensed, a forced fumble and a fumble recovery on defense. Added 10 receptions for 138 yards with three touchdowns and one carry for five yards on offense. Posted 23 kickoff returns for 684 yards with two touchdowns and two punt returns for 12 yards.
- Named Sporting News Freshman All-American first team, USA Today Freshman All-American first team and ESPN.com True Freshman All-American first team.
- Named the 2014 Pac-12 Defensive Freshman of the Year and made All-Pac-12 honorable mention (all-purpose player).
- Majored in communications with a real estate minor at Southern California.

PERSONAL:

- Attended Serra (Gardena, Calif.) High School and was named 2013 USA Today All-USA first team, Parade All-American first team, Prep Star All-American Dream Team, Max Preps All-American first team, Student Sports All-American first team, ESPN 300, Max Preps All-American Medium Schools first team, Cal-Hi Sports California Mr. Football, Cal-Hi Sports All-State first team, Max Preps All-State Division II first team, All-CIF Western Division Defensive Player of the Year, Los Angeles Times All-Area, Orange County Register Fab 15 first team, South Bay Daily Breeze All-South Bay Player of the Year, Wave Newspapers All-West Region Player of the Year and All-Mission League MVP.
- As a senior (2013), played wide receiver, running back, defensive back and return specialist. He ran for 639 yards on 66 carries with five touchdowns and caught 38 passes for 812 yards with seven touchdowns on offense, plus he had 36 tackles, six interceptions (three for touchdowns), eight deflections and a forced fumble on defense and he had three additional touchdowns on returns. He played in the 2013 CIF Western Division final and had a 92-yard punt return and a 93-yard kickoff return in the game.
- As a junior (2012), he was named Cal-Hi Sports All-State first team, Cal-Hi Sports All-State Junior first team, All-CIF Western Division Defensive Player of the Year, Los Angeles Times All-Area, South Bay Daily Breeze All-South Bay Player of the Year, Los Angeles Wave Player of the Year and All-Mission League Defensive MVP. He had 33 receptions for 546 yards with five touchdowns and 175 yards on seven carries with five

touchdowns on offense, plus he had 56 tackles, five interceptions, seven passes defensed, two forced fumbles and a fumble recovery on defense and averaged 37.8 yards on 12 punts. Serra won the 2012 CIF Western Division and he had a 78-yard touchdown run on a fake punt in the game. Serra also won the CIF state championship Division II bowl game and he had a 95-yard run on a fake punt in the game.

- As a sophomore (2011), had two receptions for 39 yards and made 23 tackles, six interceptions and 10 pass deflections.
- During his freshman year in high school, he went to Belleville (III.) East High School. He moved to California prior to his sophomore year in high school.
- Was also on Serra's track team and finished with career bests of 10.68 in the 100 meters, 21.59 in the 200 and 25-5.25 in the long jump. Serra won the 2013 CIF state championship while he placed second in the long jump at 24-7. He won the 2012 state long jump title at 20-0.5 and was named the 2012 Cal-Hi Sports California Sophomore Athlete of the Year and 2013 Cal-Hi Sports California Junior Athlete of the Year.
- · Was also a guard on Serra's basketball team.
- List of favorites: (movie) "Space Jam"; (TV show) Food Network shows, "Love & Hip Hop," "Scandal," "How To Get Away with Murder"; (musician or band) Drake, ASAP Rocky; (food) Chinese food and Imo's Pizza; (guilty pleasure) Reese's Peanut Butter Cups; (sports teams as a child) Chicago Bulls, St. Louis Rams, St. Louis Cardinals and (athlete as a child) Reggie Bush.
- Follow Jackson on Twitter, Instagram and Snapchat at @AdoreeKnows.
- Born Adoree' Jackson on Sept. 18, 1995 in East St. Louis, III.

| 2017 | | | | | | | | AD | 0 | RE | Ε' | JA | C | K | 5(| 10 | ľ | S | DE | F | EN: | SIV | E (| GA | M | E- | B | Y-(| A | ME | | | | | | | | |
|--|----------|----------|--------|-------|-------|--------|------|-----|-------|-----|-----|---------|-------|----|----|------|--------|-------|-----|---|----------|----------|--------|-------|-------|--------|----------|-----|-------|-----|-----|---------|-------|------|-----|------|------|-------|
| Date Opp Wil. Pis Tot Solo Asst Sx Vide ORP TEL Int Vide Till Pis Fir Vide SyT | 2017 Ten | nessee 1 | Titans | 3 | | | | | | | | | | | | | | | | ī | 2019 Ter | nessee 1 | Titans | | | | | | | | | | | | | | | |
| Sept 17 | | | | | Tot | Solo A | Asst | Sk | - Yds | QBP | TFL | Int- | Yds - | TD | PD | FF I | FR - ' | Yds (| SpT | | | | | | Tot S | Solo A | sst | Sk | - Yds | QBP | TFL | Int - \ | Yds - | TD P | D F | F FR | - Yd | s SpT |
| Sept 24 Sea | Sept 10 | Oak | L | S | 5 | 5 | 0 | 0.0 | 0.0 | 0 | 0 | 0 | 0 | 0 | 2 | 0 | 0 | 0 | 0 | П | Sept 8 | | W | S | 5 | 4 | 1 | | | | 0 | | 0 | 0 | 0 | 0 (|) | 0 0 |
| Cat | Sept 17 | @ Jax | W | S | 6 | 5 | 1 | 0.0 | 0.0 | 0 | 1 | 0 | 0 | 0 | 1 | 0 | 0 | 0 | 0 | 1 | Sept 15 | Ind | L | S | 1 | 1 | 0 | 0.0 | 0.0 | 0 | 0 | 0 | 0 | 0 | 0 | 0 (|) | 0 0 |
| Oct | Sept 24 | Sea | W | S | 5 | 5 | 0 | 0.0 | 0.0 | 0 | 0 | 0 | 0 | 0 | 2 | 0 | 0 | 0 | 0 | 1 | Sept 19 | @ Jax | L | р | 2 | 2 | 0 | 0.0 | 0.0 | 0 | 0 | 0 | 0 | 0 | 0 | 0 (|) | 0 0 |
| Doct Ind W S 2 2 0 0.0 0.0 0 0 0 0 0 0 | Oct 1 | | L | | 3 | 3 | 0 | 0.0 | | 0 | 0 | 0 | 0 | 0 | 1 | 0 | 0 | 0 | 0 | 1 | Sept 29 | @ Atl | W | S | 4 | 4 | 0 | 0.0 | 0.0 | 0 | 0 | 0 | 0 | 0 | 1 | 0 (|) | 0 0 |
| Oct 22 BCL6 W S 5 5 4 1 10 10 10 0 0 0 0 0 | | _ | L | - | _ | 1 | 1 | | | - | 0 | 0 | 0 | 0 | 1 | 1 | 0 | 0 | - | 1 | Oct 6 | Buf | L | S | 2 | 2 | 0 | 0.0 | 0.0 | 0 | 0 | 0 | 0 | 0 | 1 | 0 (|) | 0 0 |
| Nov 12 | | | | - | _ | _ | 0 | | | • | 0 | 0 | 0 | 0 | 1 | 0 | 0 | 0 | - | 1 | Oct 13 | | L | - | 3 | 3 | 0 | 0.0 | 0.0 | 0 | 0 | 0 | 0 | 0 | 0 | 0 (|) | 0 0 |
| Nov12 Cin | | | | - | - | | 1 | | | - | 0 | 0 | 0 | 0 | 0 | 0 | 0 | 0 | - | | | | | - | 2 | 1 | 1 | 0.0 | 0.0 | 0 | 0 | 0 | 0 | 0 | 0 | 0 (|) | 0 0 |
| Nov 16 | | | | | - | - | | | | • | 1 | 0 | 0 | 0 | 4 | 0 | 0 | • | • | | | | | | | | | | | | | | | | | | | |
| Nov 24 Jax W S 1 1 0 0 0 0 0 0 0 0 | | | | - | • | • | _ | | | • | 2 | 0 | 0 | 0 | 2 | 0 | 0 | 0 | • | | | | _ | - | - | - | - | 0.0 | 0.0 | • | 1 | 0 | 0 | 0 | - | 0 (| | |
| Dec 3 Hou W S | | | | | 9 | 8 | | | | - | 0 | 0 | 0 | 0 | 2 | 1 | 0 | 0 | - | | | | | - | | | - | | | • | 0 | 0 | 0 | 0 | 2 | • | | |
| Dec 10 | | | | - | 1 | 1 | | | | • | 0 | 0 | 0 | 0 | 0 | 0 | 0 | 0 | • | | | | | | 10 | | | | | | 1 | • | 0 | • | 1 | | | |
| Dec 1 | | | | | 4 | - | 1 | | | - | 0 | 0 | 0 | 0 | 1 | 0 | 0 | 0 | - | | | | | | 1 | 1 | 0 | 0.0 | 0.0 | 0 | 0 | 0 | 0 | 0 | 0 | 0 (|) | 0 0 |
| Dec 24 | | | | | | - | 1 | | | 0 | 0 | 0 | 0 | 0 | 0 | 0 | 0 | | - | | | | | | | | | | | | | | | | | | | |
| Dec 2 Jax | | | | | - | | - | | | 1 | 0 | 0 | 0 | 0 | 3 | - | 0 | - | | | | | _ | | | | | | | | | | | | | | | |
| Totals 97 16/16 67 58 9 0.0 0.0 1 4 0 0 0 0 23 3 0 0 0 Totals 97 11/10 40 36 4 0.0 0.0 0 0 0 0 0 0 0 0 0 0 0 0 0 0 0 | | | | | | - | | | | • | • | 0 | • | | 1 | 0 | | • | - | | | | | | | | | | | | | | | | | | | |
| Playoffs | | Jax | | | | _ | | | | 4 | _ | 0 | _ | _ | 2 | 1 | - | _ | _ | | | @ Hou | | | | | | | | | _ | _ | _ | _ | _ | | | |
| Jan 6 | | | 9-7 | 10/10 | 0/ | 30 | 9 | 0.0 | 0.0 | 1 | 4 | U | U | U | 23 | 3 | U | U | U | | | | 9-7 | 11/10 | 40 | 36 | 4 | 0.0 | 0.0 | 0 | 2 | 0 | 0 | 0 | 7 | 0 (|) | 0 0 |
| Jan 13 | | @ KC | ۱۸/ | c | 1 | 1 | ٥ | 0.0 | 0.0 | ٥ | ۸ | ۸ | ٨ | ٥ | 1 | Λ | ٥ | ٨ | ٥ | | • | ⊚ NE | 14/ | c | 2 | 2 | ٥ | 0.0 | 0.0 | 0 | ٥ | ٥ | ٨ | ۸ | 2 | 0 0 | ١ | 0 0 |
| Totals | | | 1 | | | | | | | - | - | - | | | 2 | | | - | | | | | | | | | | | | - | 0 | 0 | 0 | - | | | | |
| Totals Control Contr | | @ INL | 1_1 | | | | | | | | | | | | | | | | | | | | VV | | - | - | - | | | - | • | | 0 | | | | | |
| Date Opp WIL P/S Tot Solo Asst Sk - Yds OBP TFL Int- Yds - TD PD FF FR - Yds SpT | Totals | | | 212 | ' | ٠ | | 0.0 | 0.0 | ٠ | ٠ | ٠ | ٠ | ۰ | ٠ | ٠ | ۰ | ٠ | ٠ | | | ⊚ NC | 2-1 | | | | _ | | | _ | | | | • | _ | - | | |
| Sept 9 9 Mile No No No No No No No N | 2018 Ten | nessee 1 | Titans | | | | | | | | | | | | | | | | | ı | IUlais | | 4-1 | 3/3 | 9 | 9 | U | 0.0 | 0.0 | U | U | U | U | U | U | 0 (| , | 0 0 |
| Sept 9 @ Mia L p 4 4 0 0.0 0.0 0.0 0 0 0 0 0 0 0 0 0 0 0 | | | | | Tot : | Solo A | Asst | Sk | - Yds | QBP | TFL | Int - ' | Yds - | TD | PD | FF I | FR - ' | Yds (| SpT | 1 | 2020 Ten | nessee 1 | Titans | 5 | | | | | | | | | | | | | | |
| Sept 16 Hou W S 8 8 0 0.0 0 0 1 0 0 2 0 <th< td=""><td>Sept 9</td><td>@ Mia</td><td>L</td><td>р</td><td>4</td><td>4</td><td>0</td><td>0.0</td><td>0.0</td><td>0</td><td>0</td><td>0</td><td>0</td><td>0</td><td>0</td><td>0</td><td>0</td><td>0</td><td>0</td><td></td><td></td><td></td><td></td><td></td><td>Tot S</td><td>Solo A</td><td>sst</td><td>Sk</td><td>- Yds</td><td>QBP</td><td>TFL</td><td>Int - \</td><td>Yds -</td><td>TD P</td><td>D F</td><td>F FR</td><td>- Yd</td><td>s SpT</td></th<> | Sept 9 | @ Mia | L | р | 4 | 4 | 0 | 0.0 | 0.0 | 0 | 0 | 0 | 0 | 0 | 0 | 0 | 0 | 0 | 0 | | | | | | Tot S | Solo A | sst | Sk | - Yds | QBP | TFL | Int - \ | Yds - | TD P | D F | F FR | - Yd | s SpT |
| Sept 30 Phi W S 4 3 1 0.0 0.0 < | | Hou | W | Š | 8 | 8 | 0 | 0.0 | 0.0 | 0 | 0 | 1 | 0 | 0 | 2 | 0 | 0 | 0 | 0 | П | Sept 14 | | W | IR | | | | | | | | | | | | | | |
| Sept 30 Phi W S 4 3 1 0.0 0.0 < | Sept 23 | @ Jax | W | р | 0 | 0 | 0 | 0.0 | 0.0 | 0 | 0 | 0 | 0 | 0 | 1 | 0 | 0 | 0 | 0 | ı | Sept 20 | Jax | W | IR | | | | | | | | | | | | | | |
| Oct 14 Bal L S 8 6 2 0.0 0.0 0 0 0 0 0 0 0 0 0 0 0 0 0 0 0 | Sept 30 | Phi | W | S | 4 | 3 | 1 | 0.0 | 0.0 | 0 | 0 | 0 | 0 | 0 | 0 | 0 | 0 | 0 | 0 | | | @ Min | W | IR | | | | | | | | | | | | | | |
| Oct 21 | Oct 7 | @ Buf | L | р | 2 | 2 | 0 | 0.0 | 0.0 | 0 | 0 | 1 | 7 | 0 | 1 | 0 | 0 | 0 | 0 | 1 | Oct 13 | Buf | W | IR | | | | | | | | | | | | | | |
| Nov 5 @ Dal W S 4 4 0 0.0 0.0 0 0 0 0 0 0 0 0 0 0 0 0 0 | Oct 14 | Bal | L | S | 8 | 6 | 2 | 0.0 | 0.0 | 0 | 0 | 0 | 0 | 0 | 0 | 0 | 0 | 0 | 0 | 1 | Oct 18 | Hou | W | IR | | | | | | | | | | | | | | |
| Nov 11 NE W S 5 4 1 0.0 0.0 0 1 0 0 0 2 0 0 0 0 0 Nov 8 Chi W IR Nov 18 @ Ind L S 7 6 1 0.0 0.0 0 0 0 0 0 0 0 0 0 0 0 0 0 0 0 | Oct 21 | @ LAC | L | S | 1 | 1 | 0 | 0.0 | 0.0 | 0 | 0 | 0 | 0 | 0 | 0 | 0 | 0 | 0 | 0 | 1 | Oct 25 | Pit | L | IR | | | | | | | | | | | | | | |
| Nov 18 @ Ind L S 7 6 1 0.0 0.0 0 0 0 0 0 0 0 0 0 0 0 0 0 0 0 | Nov 5 | | | - | 4 | 4 | 0 | 0.0 | 0.0 | 0 | 0 | 0 | 0 | 0 | 0 | 0 | 0 | 0 | 0 | | Nov 1 | @ Cin | L | IR | | | | | | | | | | | | | | |
| Nov 26 | | | W | | 5 | | 1 | | | • | 1 | 0 | 0 | 0 | 2 | 0 | 0 | 0 | • | | Nov 8 | Chi | W | IR | | | | | | | | | | | | | | |
| Dec 2 NYJ W S 7 7 0 0.0 0.0 0 0 0 0 0 0 0 0 0 0 0 0 0 | Nov 18 | | L | • | 7 | 6 | 1 | 0.0 | 0.0 | 0 | 0 | 0 | 0 | 0 | 0 | 0 | 0 | 0 | 0 | | Nov 12 | Ind | L | IA | | | | | | | | | | | | | | |
| Dec 6 Jax W S 5 5 0 0.0 0.0 0 1 0 0 0 1 0 0 0 0 Dec 6 Cle L IA Dec 16 @ NYG W S 4 3 1 0.0 0.0 1 1 0 0 0 1 0 0 0 0 Dec 13 @ Jax W IA Dec 22 Was W S 4 4 0 0.0 0.0 0 0 0 0 0 0 0 0 0 0 Dec 20 0 0 Dec 20 Det Dec 30 Ind L S 3 3 0 0.0 0.0 0 0 0 0 0 1 0 0 0 0 Dec 20 | | | _ | | 3 | _ | 1 | | | - | 0 | 0 | 0 | 0 | 0 | 0 | 0 | • | - | | Nov 22 | @ Bal | W | IA | | | | | | | | | | | | | | |
| Dec 16 @ NYG W S 4 3 1 0.0 0.0 1 1 0 0 0 1 0 0 0 0 Dec 13 @ Jax W IA Dec 22 Was W S 4 4 0 0.0 0.0 0 0 0 0 0 0 0 0 0 0 Dec 20 Det Dec 30 Ind L S 3 3 0 0.0 0.0 0 0 0 0 0 1 0 0 0 0 Dec 20 Dec | | | | - | | | • | | | • | 0 | 0 | 0 | 0 | 0 | 0 | 0 | 0 | • | | Nov 29 | @ Ind | W | IA | | | | | | | | | | | | | | |
| Dec 22 Was W S 4 4 0 0.0 0.0 0 0 0 0 0 0 2 0 0 0 0 0 0 Dec 20 Det Dec 30 Ind L S 3 3 0 0.0 0.0 0 0 0 0 0 1 0 0 0 0 0 Dec 27 @ GB Totals 9-7 16/13 69 62 7 0.0 0.0 1 3 2 7 0 11 0 0 0 0 0 Dec 20 Det Dec 20 Det Dec 20 Det Dec 20 Det Dec 20 Det Dec 20 Det Dec 20 Det | | | | | - | | - | | | 0 | 1 | 0 | 0 | 0 | 1 | 0 | 0 | 0 | | | Dec 6 | | L | | | | | | | | | | | | | | | |
| Dec 30 Ind L S 3 3 0 0.0 0.0 0 0 0 0 0 1 0 0 0 0 0 0 Dec 27 @ GB Totals 9-7 16/13 69 62 7 0.0 0.0 1 3 2 7 0 11 0 0 0 0 Jan 3 @ Hou | | | | | | - | | | | 1 | 1 | 0 | 0 | 0 | 1 | 0 | 0 | | | | | | W | IA | | | | | | | | | | | | | | |
| Totals 9-7 16/13 69 62 7 0.0 0.0 1 3 2 7 0 11 0 0 0 0 Jan 3 @ Hou | | | | | | | | | | - | - | 0 | • | - | 2 | - | - | - | | | | | | | | | | | | | | | | | | | | |
| the state of the s | | Ind | | | | | | | | | | | _ | _ | 1 | - | | _ | | | Dec 27 | | | | | | | | | | | | | | | | | |
| ■ ' Totals 9-4 0/0 0 0 0.0 0.0 0 0 0 0 0 0 0 0 0 0 0 0 | Totals | | 9-7 | 16/13 | 69 | 62 | 7 | 0.0 | 0.0 | 1 | 3 | 2 | 7 | 0 | 11 | 0 | 0 | 0 | 0 | | | @ Hou | | | | | | | | | | | | | | | | |
| | | | | | | | | | | | | | | | | | | | | 1 | Totals | | 9-4 | 0/0 | 0 | 0 | 0 | 0.0 | 0.0 | 0 | 0 | 0 | 0 | 0 | 0 | 0 (|) | 0 0 |

| | | | | | | AD | OR | 1= | Ε', | JA | CK | SO | N' | S R | RET | UR | N G | AN | IE-E | BY- | GA | M | E | | | | | | | |
|-----------|------------|-----|-------|--------|------|-----|------|----|-----|-------|------|-----------|----|-----|-----|---------|------------|-----|-------|--------|------|-----|------|----|-----|-------|------|------|----|----|
| 2017 Tenn | essee Tita | ans | PUN | T RETU | JRNS | | | | KI | CKOFF | RETU | RNS | | | Nov | v 11 | NE | W | S | 3 | 1 | 42 | 14.0 | 15 | 0 | l 0 | 0 | _ | 0 | 0 |
| Date | Opp | W-L | P/S | No | FC | Yds | Avg | Lg | TD | No | Yds | Avg | Lg | TD | | v 18 | @ Ind | Ľ | S | 0 | 1 | | - | 0 | 0 | 0 | 0 | - | 0 | 0 |
| Sept 10 | Oak | L | S | 1 | 0 | 5 | 5.0 | 5 | 0 | 1 | 35 | 35.0 | 35 | 0 | | v 26 | @ Hou | L | S | 2 | 1 | 19 | 9.5 | 16 | 0 | 0 | 0 | - | 0 | 0 |
| Sept 17 | @ Jax | W | S | 2 | 2 | 55 | 27.5 | 46 | 0 | 0 | 0 | - | 0 | 0 | Dec | | NYJ | W | S | 0 | 2 | 0 | | 0 | 0 | 0 | 0 | - | 0 | 0 |
| Sept 24 | Sea | W | S | 5 | 0 | 51 | 10.2 | 22 | 0 | 2 | 27 | 13.5 | 25 | 0 | Dec | c 6 | Jax | W | S | 1 | 0 | 8 | 8.0 | 8 | 0 | 0 | 0 | | 0 | 0 |
| Oct 1 | @ Hou | L | S | 1 | 0 | 3 | 3.0 | 3 | 0 | 3 | 71 | 23.7 | 48 | 0 | Dec | c 16 | @ NYG | W | S | 1 | 0 | 8 | 8.0 | 8 | 0 | 0 | 0 | - | 0 | 0 |
| Oct 8 | @ Mia | L | S | 2 | 1 | 14 | 7.0 | 12 | 0 | 1 | 21 | 21.0 | 21 | 0 | | c 22 | Was | W | S | 1 | 1 | 16 | 16.0 | 16 | 0 | 0 | 0 | | 0 | 0 |
| Oct 16 | Ind | W | S | 0 | 0 | 0 | - | 0 | 0 | 2 | 46 | 23.0 | 40 | 0 | Dec | c 30 | Ind | L | S | 2 | 0 | 10 | 5.0 | 10 | 0 | 0 | 0 | - | 0 | 0 |
| Oct 22 | @ Cle | W | S | 3 | 0 | 20 | 6.7 | 12 | 0 | 0 | 0 | - | 0 | 0 | Tot | tals | | 9-7 | 16/13 | 16 | 9 | 148 | 9.3 | 26 | 0 | 0 | 0 | | 0 | 0 |
| Nov 5 | Bal | W | S | 2 | 1 | 22 | 11.0 | 13 | 0 | 1 | 4 | 4.0 | 4 | 0 | | | | | | | | | | | | | | | | |
| Nov 12 | Cin | W | S | 3 | 2 | 17 | 5.7 | 9 | 0 | 3 | 71 | 23.7 | 32 | 0 | 201 | 19 Tenn | essee Tita | ıns | PUN | T RETU | IRNS | | | | KIC | CKOFF | RETU | RNS | | |
| Nov 16 | @ Pit | L | S | 1 | 0 | 10 | 10.0 | 10 | 0 | 5 | 103 | 20.6 | 36 | 0 | Dat | te | Орр | W-L | P/S | No | FC | Yds | Avg | Lg | TD | No | Yds | Avg | Lg | TD |
| Nov 26 | @ Ind | W | S | 2 | 1 | 7 | 3.5 | 7 | 0 | 1 | 15 | 15.0 | 15 | 0 | Ser | pt 8 | @ Cle | W | S | 0 | 0 | 0 | - | 0 | 0 | 1 | 23 | 23.0 | 23 | 0 |
| Dec 3 | Hou | W | S | 2 | 0 | 41 | 20.5 | 25 | 0 | 0 | 0 | - | 0 | 0 | Ser | pt 15 | Ind | L | S | 2 | 0 | 26 | 13.0 | 17 | 0 | 0 | 0 | - | 0 | 0 |
| Dec 10 | @ Ari | L | S | 3 | 0 | 14 | 4.7 | 14 | 0 | 2 | 55 | 27.5 | 29 | 0 | Sep | pt 19 | @ Jax | L | р | 1 | 1 | 0 | 0.0 | 0 | 0 | 0 | 0 | - | 0 | 0 |
| Dec 17 | @ SF | L | S | 1 | 0 | 0 | 0.0 | 0 | 0 | 1 | 21 | 21.0 | 21 | 0 | Sep | pt 29 | @ Atl | W | S | 0 | 0 | 0 | - | 0 | 0 | 0 | 0 | - | 0 | 0 |
| Dec 24 | LAR | L | S | 2 | 0 | 12 | 6.0 | 11 | 0 | 3 | 109 | 36.3 | 57 | 0 | Oct | t 6 | Buf | L | S | 0 | 0 | 0 | - | 0 | 0 | 0 | 0 | - | 0 | 0 |
| Dec 31 | Jax | W | S | 4 | 2 | 19 | 4.8 | 16 | 0 | 0 | 0 | - | 0 | 0 | Oct | t 13 | @ Den | L | S | 0 | 0 | 0 | - | 0 | 0 | 0 | 0 | - | 0 | 0 |
| Totals | | 9-7 | 16/16 | 34 | 9 | 290 | 8.5 | 46 | 0 | 25 | 578 | 23.1 | 57 | 0 | Oct | t 20 | LAC | W | S | 0 | 0 | 0 | - | 0 | 0 | 0 | 0 | - | 0 | 0 |
| Playoffs | | | | | | | | | | | | | | | Oct | t 27 | TB | W | IA | | | | | | | | | | | |
| Jan 6 | @ KC | W | S | 3 | 1 | 18 | 6.0 | 13 | 0 | 2 | 43 | 21.5 | 24 | 0 | Nov | v 3 | @ Car | L | S | 0 | 0 | 0 | - | 0 | 0 | 0 | 0 | - | 0 | 0 |
| Jan 13 | @ NE | L | S | 1 | 1 | 0 | 0.0 | 0 | 0 | 4 | 83 | 20.8 | 25 | 0 | Nov | v 10 | KC | W | S | 0 | 0 | 0 | - | 0 | 0 | 0 | 0 | - | 0 | 0 |
| Totals | | 1-1 | 2/2 | 4 | 2 | 18 | 4.5 | 13 | 0 | 6 | 126 | 21.0 | 25 | 0 | Nov | v 24 | Jax | W | S | 0 | 0 | 0 | - | 0 | 0 | 1 | 0 | - | 0 | 0 |
| | | | | | | | | | | | | | | | Dec | c 1 | @ Ind | W | S | 0 | 0 | 0 | - | 0 | 0 | 0 | 0 | - | 0 | 0 |
| 2018 Tenn | essee Tita | | PUN | T RETU | JRNS | | | | KI | CKOFF | RETU | RNS | | | Dec | c 8 | @ Oak | W | IA | | | | | | | | | | | |
| Date | Орр | W-L | P/S | No | FC | Yds | Avg | Lg | TD | No | Yds | Avg | Lg | TD | Dec | c 15 | Hou | L | IA | | | | | | | | | | | |
| Sept 9 | @ Mia | L | р | 1 | 0 | 26 | 26.0 | 26 | 0 | 0 | 0 | - | 0 | 0 | Dec | c 22 | NO | L | IA | | | | | | | | | | | |
| Sept 16 | Hou | W | S | 1 | 1 | 2 | 2.0 | 2 | 0 | 0 | 0 | - | 0 | 0 | Dec | c 29 | @ Hou | W | IA | | | | | | | | | | | |
| Sept 23 | @ Jax | W | p | 1 | 0 | 6 | 6.0 | 6 | 0 | 0 | 0 | - | 0 | 0 | Tot | tals | | 9-7 | 11/10 | 3 | 1 | 26 | 8.7 | 17 | 0 | 2 | 23 | 11.5 | 23 | 0 |
| Sept 30 | Phi | W | S | 0 | 0 | 0 | - | 0 | 0 | 0 | 0 | - | 0 | 0 | Pla | ayoffs | | | | | | | | | | | | | | |
| Oct 7 | @ Buf | L | p | 0 | 0 | 0 | - | 0 | 0 | 0 | 0 | - | 0 | 0 | Jan | ո 4 | @ NE | W | S | 0 | 0 | 0 | - | 0 | 0 | 0 | 0 | - | 0 | 0 |
| Oct 14 | Bal | L | S | 0 | 0 | 0 | - | 0 | 0 | 0 | 0 | - | 0 | 0 | Jan | n 11 | @ Bal | W | S | 0 | 0 | 0 | - | 0 | 0 | 0 | 0 | - | 0 | 0 |
| Oct 21 | @ LAC | L | S | 1 | 1 | 0 | 0.0 | 0 | 0 | 0 | 0 | - | 0 | 0 | Jan | า 19 | @ KC | L | S | 0 | 0 | 0 | - | 0 | 0 | 0 | 0 | - | 0 | 0 |
| Nov 5 | @ Dal | W | S | 2 | 1 | 11 | 5.5 | 11 | 0 | 0 | 0 | - | 0 | 0 | Tot | tals | | 2-1 | 3/3 | 0 | 0 | 0 | | 0 | 0 | 0 | 0 | | 0 | 0 |
| | | | | | | | | | | | | | | | I | | | | | | | | | | | | | | | |

| | | | | A | DOR | REE' . | JAC | KSO | N'S | NFL | STA | TIS | rics | • | | | | | |
|---------------------|------------|----------|----------|-----|--------------|------------|-----|-----------------|-----|--------|--------|--------------|-------|-------------------|-----------|------|-------|-----|-----|
| REGU | LAR SEASON | | | TAC | KLES | | | | | | INT | ERCEI | PTIOI | NS | | FUN | /IBLE | S | |
| Year | Team | GP | GS | Tot | Solo | Asst | Sk | Yds | QBP | TFL | No | Yds | Lg | TD | PD | FF | FR | Yds | SpT |
| 2017 | Tennessee | 16 | 16 | 67 | 58 | 9 | 0.0 | 0.0 | 1 | 4 | 0 | 0 | 0 | 0 | 23 | 3 | 0 | 0 | 0 |
| 2018 | Tennessee | 16 | 13 | 69 | 62 | 7 | 0.0 | 0.0 | 1 | 3 | 2 | 7 | 7 | 0 | 11 | 0 | 0 | 0 | 0 |
| 2019 | Tennessee | 11 | 10 | 40 | 36 | 4 | 0.0 | 0.0 | 0 | 2 | 0 | 0 | 0 | 0 | 7 | 0 | 0 | 0 | 0 |
| 2020 | Tennessee | 0 | 0 | 0 | 0 | 0 | 0.0 | 0.0 | 0 | 0 | 0 | 0 | 0 | 0 | 0 | 0 | 0 | 0 | 0 |
| NFL T | otals | 43 | 39 | 176 | 156 | 20 | 0.0 | 0.0 | 2 | 9 | 2 | 7 | 7 | 0 | 41 | 3 | 0 | 0 | 0 |
| DECL | LAR SEASON | | | DUN | T DET | LIDNIC | | | | | KICK | /OFF 1 | | DNC | | | | | |
| | Team | No | _ | | T RET Yds | | | La | TD | L N | | OFF F Yds | | | | | TD | | |
| <u>Year</u> 2017 | | 34 | | 9 | 290 | Avg | | Lg 46 | 0 | No. 2: | | 578 | | Avg 3.1 | <u>Lg</u> | | | | |
| 2017 | Tennessee | 34 16 | • | 9 | 290 148 | 8.5 9.3 | | 46 26 | • | _ | o N | 5/8 | 2 | 3.1 | 5/ | | 0 | | |
| 2018 | Tennessee | 3 | | 9 | 26 | 9.3 8.7 | | ∠o 17 | 0 | ` | 2 | 23 | 4 | 1.5 | 23 | • | 0 | | |
| NFL T | Tennessee | 53 | | 9 | <u> </u> | 8.8 | | 46 | 0 | 2 | | 601 | | 2.3 | 80 | | 0 | | |
| NFLI | otais | 53 |) 1 | 9 | 404 | 0.0 | | 40 | U | 1 2 | ′ | 601 | | 2.3 | ou | , | U | | |
| PLAY | OFFS | | | TAC | KLES | | | | | | INT | ERCEI | ртілі | NS. | | FIIN | /IBLE | 9 | |
| Year | Team | GP | GS | | Solo | Asst | Sk | Yds | QBP | TFL | No | Yds | La | TD | PD | FF | FR | Yds | SnT |
| 2017 | Tennessee | 2 | 2 | 7 | 6 | 1 | 0.0 | 0.0 | 0 | 0 | 0 | 0 | 0 | 0 | 3 | 0 | 0 | 0 | 0 |
| 2019 | Tennessee | 3 | 3 | 9 | 9 | 0 | 0.0 | 0.0 | 0 | 0 | 0 | 0 | 0 | 0 | 6 | 0 | 0 | 0 | 0 |
| NFL T | otals | 5 | 5 | 16 | 15 | 1 | 0.0 | 0.0 | 0 | 0 | 0 | 0 | 0 | 0 | 9 | 0 | 0 | 0 | 0 |
| | | | | | | | | | | | | | | | | | | | |
| PLAY | OFFS | | | PUN | T RET | URNS | | | | | KICK | (OFF F | RETU | RNS | | | | | |
| Year | Team | No | <u> </u> | С | Yds | Avg | | Lg | TD | No | 0 | Yds | A | lvg | Lg | | TD | | |
| 2017 | Tennessee | | 1 | 2 | 18 | 4.5 | | 13 | 0 | (| 6 | 126 | 2 | 1.0 | 25 | , | 0 | | |
| NFL T | otals | 4 | ŀ | 2 | 18 | 4.5 | | 13 | 0 | | 6 | 126 | 2 | 1.0 | 25 | ; | 0 | | |

Single-Game Highs

Tackles - 10 vs. Jacksonville (11/24/19)

Interceptions - 1 (Twice, last at Buffalo 10/7/18)

Passes Defensed - 4 vs. Baltimore (11/5/17)

Tackle for Loss - 2 vs. Cincinnati (11/12/17)

Forced Fumble - 1 (Three times, last vs. Jacksonville 12/31/17)

Punt Returns - 5 vs. Seattle (9/24/17)

Punt Return Yards - 55 at Jacksonville (9/17/17)

Punt Return Long - 46 at Jacksonville (9/17/17)

Kickoff Returns - 5 at Pittsburgh (11/16/17)

Kickoff Return Yards - 109 vs. L.A. Rams (12/24/17)

Kickoff Return Long - 57 vs. L.A. Rams (12/24/17)

Playoff Single-Game Highs

Tackles - 4 (Twice, last at Kansas City 1/19/20)

Passes Defensed - 4 at Baltimore (1/11/20)

Punt Returns - 3 at Kansas City (1/6/18)


Punt Return Yards - 18 at Kansas City (1/6/18)

Kickoff Returns - 4 at New England (1/13/18)

Kickoff Return Yards - 83 at New England (1/13/18)

Additional Statistics

Rushing - 1 for 20 yards vs. Baltimore (11/5/17), 3 for 30 yards vs. Cincinnati (11/12/17), 1 for 5 yards at Pittsburgh (11/16/17)



GA JACKSON

DEFENSIVE BACK • 5'10" • 193 LBS • COLLEGE: MARSHALL ACQUIRED: 7TH ROUND - 2020 • NFL EXPERIENCE: ROOKIE HOMETOWN: TALLAHASSEE, FLA.

GAMES PLAYED/GAMES STARTED: 9/3 (PLAYOFFS: 0/0)



PRO: The Titans selected Chris Jackson with the 243rd overall pick in the seventh round of the 2020 NFL Draft. The 5-foot-10 inch, 193-pounder was coveted for his versatility with experience at both corner and safety, as well as for his speed and ball disruption skills. The Tallahassee, Fla., native was a four-year starter at Marshall where his 45 passes defensed rank first in program history. He started 48 games from 2016-19 and tallied 189 tackles, 6.5 tackles for loss, two sacks, seven interceptions with one returned for a touchdown, 45 passes defensed, and two fumble recoveries with one returned for a score for the Thundering Herd.

CAREER HIGHLIGHTS:

- Jackson's 45 passes defensed rank first in Marshall history and his 48 career starts rank 14th in program history.
- Jackson earned all-conference recognition each year of his collegiate career: named to the Conference USA first team all-conference team after recording a team-high 11 passes defensed as a senior in 2019, earned second team all-conference honors at defensive back as a junior in 2018, garnered all-conference team honorable mention recognition as a sophomore in 2017, and he was named to the Conference USA All-Freshman team in 2016.

TITANS TIDBITS:

- A two-time state track champion in high school, Jackson runs a 4.47 second 40-yard dash. 'I still work out like a track athlete when I can,' Jackson said. 'I watch it a lot and keep up with it.'
- Jackson lived with and was primarily raised by his paternal grandmother,
 Delores Madison, after his mother was killed by a home invader when
 Jackson was 10 years old.
- He has a love of cars that he attributes to his father and uncle, the latter
 of which does competitive drag racing. Jackson lists his top three cars as a
 1969 Camaro, a 1984 Buick Grand National and a Ferrari F40.

CAREER TRANSACTIONS:

• The Tallahassee, Fla., native was selected by the Titans in the seventh round (243rd overall) of the 2020 NFL Draft.

SEASON RECAPS:

2020 (9/3): Made his NFL debut and his first career NFL start at Denver (9/14/20). Has led the team in special teams tackles once in 2020 (at CIN).

- At Denver (9/14), started at cornerback in his first career NFL contest and collected a tackle. Became the franchise's first rookie drafted in the seventh round or later to start a Week 1 game since Sept. 10, 1989, when Oilers ninth-round rookie tight end Bob Mrosko started at Minnesota.
- Against Jacksonville (9/20), played as a reserve at cornerback and posted six tackles.
- At Minnesota (9/27), was inactive.
- Against Buffalo (10/13), started at cornerback and tallied four tackles and a pass defensed. Combined with Larrell Murchison to stuff Devin Singletary for a three-yard loss on a rush up the middle in the first quarter. Ended a Bills' drive by deflecting a third-and-nine pass intended for Stefon Diggs in the second stanza.
- Against Houston (10/18), was inactive.
- Against Pittsburgh (10/25), played as a reserve at cornerback and registered three tackles.
- At Cincinnati (11/1), started at cornerback and posted four tackles, including a stop for loss. Led the team with two special teams tackles on coverage units. Stuffed Giovani Bernard for a three-yard loss on a rush off left tackle in the second stanza.

- Against Chicago (11/8), played as a reserve at cornerback.
- Against Indianapolis (11/12), saw action as a reserve on special teams and at cornerback.
- At Baltimore (11/22), posted a special teams tackle on coverage units.
- At Indianapolis (11/29), missed the game while on reserve/COVID-19.
- Against Cleveland (12/6), missed the game while on reserve/COVID-19.
- At Jacksonville (12/13), returned to the lineup as a reserve at cornerback.

COLLEGE:

- During a four-year career at Marshall, started 48 games and posted 189 tackles, 6.5 tackles for loss, 2.0 sacks, seven interceptions with one returned for a touchdown, 45 passes defensed and two fumble recoveries with one returned for a score on kickoff coverage for the Thundering Herd. Jackson's 45 passes defensed rank first in Marshall history and his 48 career starts rank 14th in program history. He earned all-conference recognition in all four of his collegiate seasons.
- **AS A SENIOR (2019),** started 11 games and recorded 25 tackles, one interception and a team-high 11 passes defensed. Earned first team all-conference recognition.
- Against Cincinnati (9/28), had a season-high five tackles.
- At Charlotte (11/23), notched two tackles and one interception.
- Against Florida International (11/30), tallied three tackles and three passes defensed.
- **AS A JUNIOR (2018),** started all 13 games and posted 61 tackles, one interception, 15 passes defensed and one fumble recovery. Earned second team all-conference honors at defensive back.
- At Old Dominion (10/13), tied a career-high with 10 tackles and posted a career-high four passes defensed.
- Against Florida Atlantic (10/20), amassed six tackles, one interception and three passes defensed.
- **AS A SOPHOMORE (2017),** started 12 games and tallied 62 tackles, 2.5 tackles for loss, one half sack, a team-high three interceptions for 108 yards and one touchdown, a team-high 10 passes defensed and recovered one fumble on kickoff coverage that he returned for a score. Named all-conference honorable mention.
- Against Miami (Ohio) (9/2), posted eight tackles, an interception which he returned 72 yards for a touchdown and one pass defensed.
- Against Kent State (9/16), amassed six tackles, 0.5 tackle for loss, and a 32-yard interception.
- At Charlotte (10/7), notched five tackles, 0.5 tackle for loss, one interception and two passes defensed.
- Against Old Dominion (10/14), recorded six tackles and one fumble recovery on special teams that he returned for a 15-yard touchdown.
- **AS A FRESHMAN (2016),** started all 12 games as a true freshman and tallied 41 tackles, four tackles for loss, 1.5 sacks, two interceptions and nine passes defensed. Named to the Conference USA All-Freshman team.
- Against Florida Atlantic (10/15), recorded five tackles, 1.5 tackles for loss, one half sack, one interception and one pass defensed.
- Against Charlotte (10/22), posted a season-high eight tackles, two tackles for loss, one sack and one 31-yard interception.
- At Missouri (10/1), saw action in his first career game and posted one tackle
- Graduated from Marshall in December 2019 with a degree in criminal justice.

PERSONAL:

- Attended FAMU Developmental Research (Tallahassee, Fla.) School where he was rated as a two-star prospect by Rivals.
- Named a Florida 2A All-State wide receiver as a senior in 2015. Also played safety.
- Jackson was a two-time Florida state high school track champion in the 110-meter hurdles and was a runner up in the 300-meter hurdles.
- · Also played basketball.
- List of favorites: (TV show) "Spongebob Squarepants"; (movies) "Shrek," and "Coming to America"; (musician) Kanye West.
- Follow Jackson on Twitter @C3Jack and on Instagram @_3cjack.
- Son of D'Wayne Jackson and Tanesha Overstreet.

- Has two brothers and two sisters.
- Born Christopher D'Wayne Jackson on April 13, 1998 in Minneapolis, Minn.

| | | | | CH | RIS | JAC | (50 | N'S | COL | LEG | E S | TATI: | STIC | CS | | | | | |
|--------|----------|----|----|-----|------|------|-----|-----|-----|-----|-----|-------|------|----|----|-----|-------|-----|--|
| SEASO | ON | | | TAC | KLES | | | | | | INT | ERCE | PTIO | NS | | FUN | /IBLE | S | |
| Year | Team | GP | GS | Tot | Solo | Asst | Sk | Yds | QBP | TFL | No | Yds | Lg | TD | PD | FF | FR | Yds | |
| 2016 | Marshall | 12 | 12 | 41 | 22 | 19 | 1.5 | 7 | 0 | 4.0 | 2 | 36 | 31 | 0 | 9 | 0 | 0 | - | |
| 2017 | Marshall | 12 | 12 | 62 | 31 | 31 | 0.5 | 3 | 0 | 2.5 | 3 | 108 | 72t | 1 | 10 | 0 | 1 | 15t | |
| 2018 | Marshall | 13 | 13 | 61 | 40 | 21 | 0.0 | - | 0 | 0.0 | 1 | 21 | 21 | 0 | 15 | 0 | 1 | 2 | |
| 2019 | Marshall | 11 | 11 | 25 | 17 | 8 | 0.0 | - | 0 | 0.0 | 1 | 35 | 35 | 0 | 11 | 0 | 0 | - | |
| Totals | | 48 | 48 | 189 | 110 | 79 | 2.0 | 10 | 0 | 6.5 | 7 | 200 | 72t | 1 | 45 | 0 | 2 | 17 | |

Single-Game Highs

Tackles - 10 (Two times, last at Old Dominion 10/13/18) Interceptions - 1 (Seven times, last at Charlotte 11/23/19)

Tackles for Loss - 1.5 vs. Florida Atlantic (10/15/16)

Sacks - 1.0 vs. Charlotte (10/22/16)

Passes Defensed - 4 at Old Dominion (10/13/18)

| | | | | | | | C | Н | RIS | J | AC | K | S | 10 | ľ | S | D | ΕF | ENS | IVE | G | AN | = | -B | Y- | G/ | MI | | | | | | | | | | |
|-------------------------------|-----------------------|-------------|--------------|-------------|--------|-----|-------------------|-------------------|-----|--------|---------|-------|------|-----|----|-------|------|-------------|------------------|--------------|--------|----------|----|----|----|-----|-----|---|---|---|---|---|---|---|---|---|---|
| 2020 Ter Date | nessee | | P/S | Tot S | Solo A | sst | Sk | - Yds | QBP | TFL | Int - \ | Yds - | TD F | D F | FF | R - Y | ds S | SpT | Dec 6 Dec 13 | Cle @ Jax | L W | R/C p | 0 | 0 | 0 | 0.0 | 0.0 | 0 | 0 | 0 | 0 | 0 | 0 | 0 | 0 | 0 | 0 |
| Sept 14 Sept 20 Sept 27 | @ Den Jax @ Min | W W | S p IA | 1 6 | 0 | 1 | 0.0 | 0.0 | 0 | 0 | 0 | 0 | 0 | 0 | 0 | 0 | 0 | 0 | Dec 20 Dec 27 | Det @ GB | | ۲ | | · | | 0.0 | 0.0 | Ü | | Ů | | Ü | Ü | Ů | Ü | | Ü |
| Oct 13 Oct 18 | Buf Hou | W W | S | 4 | 3 | 1 | 0.0 | 0.0 | 0 | 0 | 0 | 0 | 0 | 1 | 0 | 0 | 0 | 0 | Jan 3 Totals | @ Hou | 9-4 | 9/3 | 18 | 10 | 8 | 0.0 | 0.0 | 0 | 1 | 0 | 0 | 0 | 1 | 0 | 0 | 0 | 3 |
| Oct 25 Nov 1 Nov 8 | Pit @ Cin Chi | L L W | p S | 3 4 0 | 2 | 1 2 | 0.0 0.0 0.0 | 0.0 0.0 0.0 | 0 | 0 1 | 0 | 0 | 0 | 0 | 0 | 0 | 0 | 0 2 0 | | | | | | | | | | | | | | | | | | | |
| Nov 12 Nov 22 | Ind @ Bal | L W | p p | 0 | 0 | 0 | 0.0 | 0.0 | 0 | 0 | 0 | 0 | 0 | 0 | 0 | 0 | 0 | 0 | | | | | | | | | | | | | | | | | | | |
| Nov 29 | @ Ind | W | R/C | | | | | | | | | | | | | | | | | | | | | | | | | | | | | | | | | | |

| | | | | | CHR | is J | ACK | SON | 'S N | IFL S | TAT | ISTI | CS | | | | | | |
|-------|------------|----|----|-----|------|------|-----|-----|------|-------|-----|------|------|----|----|-----|-------|-----|-----|
| REGU | LAR SEASON | l | | TAC | KLES | | | | | | INT | ERCE | PTIO | NS | | FUN | IBLE: | S | |
| Year | Team | GP | GS | Tot | Solo | Asst | Sk | Yds | QBP | TFL | No | Yds | Lg | TD | PD | FF | FR | Yds | SpT |
| 2020 | Tennessee | 9 | 3 | 18 | 10 | 8 | 0.0 | 0.0 | 0 | 1 | 0 | 0 | Ō | 0 | 1 | 0 | 0 | 0 | 3 |
| NFL T | otals | 9 | 3 | 18 | 10 | 8 | 0.0 | 0.0 | 0 | 1 | 0 | 0 | 0 | 0 | 1 | 0 | 0 | 0 | 3 |

Single-Game Highs

Tackles - 6 vs. Jacksonville (9/20/20)

Tackle For Loss - 1 at Cincinnati (11/1/20)

Passes Defensed - 1 vs. Buffalo (10/13/20)

Special Teams Tackles - 2 at Cincinnati (11/1/20)



HI JONES

CENTER = 6'3" = 308 LBS = COLLEGE: GEORGIA
ACQUIRED: UNRESTRICTED FREE AGENT (HOU) = 2016
NFL EXPERIENCE (NFL/TITANS): 9/5 = HOMETOWN: BRENT, ALA.
GAMES PLAYED/GAMES STARTED: 140/119 (PLAYOFFS: 8/8)





Captain: 2019



PRO: The Titans signed Ben Jones early in the 2016 free agency period to bring veteran leadership and experience to the center position and he has provided just that during his tenure with the club. The 6-foot-3-inch, 308-pounder was originally selected by the Houston Texans in the fourth round (99th overall) of the 2012 NFL Draft. The University of Georgia product is a versatile player, having started contests at center and both guard spots in his first four seasons with the Texans.

CAREER HIGHLIGHTS:

- Jones has started games at center, left guard and right guard during his NFL career and has opened holes for an 1,000-yard rusher in five different seasons.
- In 2019, Jones started 15 games at center and helped Derrick Henry lead the NFL with 1,540 rushing yards.
- In Week 9 of the 2019 season, Jones missed the first game of his eight-year NFL career when he was inactive due to injury. It ended his streak of 120 consecutive games played and 88 consecutive starts. At the time, Jones' consecutive games streak tied Kansas City's Mitchell Schwartz for the longest active streak in the NFL among offensive linemen, and his starting streak ranked first in the NFL among all centers.
- In Week 11 of the 2019 season, Jones returned to the lineup and started his 100th career game.
- Jones made a career-high three postseason starts in 2019.
- In 2018, Jones started all 16 games at center, registering five consecutive seasons with a start in every contest (2014-15 with Houston).
- Jones appeared in his 100th career game in Week 4 of the 2018 season.
- As of the completion of the 2018 season, among NFL offensive linemen listed as centers, Jones ranked first in the NFL with 80 consecutive games started. He had played in 112 consecutive games, which at this point tied for the longest active consecutive games streak among NFL offensive linemen.
- In 2016, Jones centered all 16 games in his first campaign with the Titans and was a part of an offensive front that blocked for the NFL's third-ranked rushing attack which averaged 136.7 rush yards per game.
- In 2015, Jones transitioned to his natural position of center and started all 16 games and the playoff contest for the Texans.
- In 2014, Jones started all 16 contests at left guard.
- As a rookie in 2012, Jones started the final 10 games of the season at right guard and was named the Texans Rookie of the Year.

TITANS TIDBITS:

- Jones switched from jersey #61 to #60 prior to his senior season at Georgia, to honor his father, Steve, a former collegiate star, who was killed in a helicopter crash when he was 10 years old.
- Jones' pregame ritual consists of walking barefoot on the field "to get a
 feel for the turf." The routine began before one game with his brother in
 high school and after enjoying success that night, it has continued ever
 since.
- When he was 10 years old, Jones suffered a blow to the head with a baseball bat. The impact caused a blood clot to develop on his brain and fractured his skull. The injury kept him out of all athletic activity for a year, proving to be a challenging time for an active and athletic boy. Although it was a tough period in his life, Ben says this time turned him into the man he is today. As soon as he was cleared for activities, Jones threw himself into being the best athlete he could be.
- In 2017, Jones established The Jones Mission Fund at The Community Foundation to provide at-risk youth with opportunities they might otherwise

not have through grants, additional resources and educational opportunities.

- For the past three offseasons, Jones and his wife has hosted the annual Ben Jones Celebrity Clay Shoot. The three events combined have raised more than \$400,000 benefitting The Jones Mission Fund.
- Jones hosts a free Friday Night Lights youth football camp in his native Alabama every June.
- Jones sponsors a trip to a Titans game each fall for the seniors of his high school's football team in Alabama. The experience includes round trip transportation from his hometown, tickets, a private tailgate, swag bags, and a meet-and-greet with a tour of the Titans practice facility after the game with Jones.
- Jones' brother, Clay, played baseball for the University of Alabama and then was drafted by the Detroit Tigers.

CAREER TRANSACTIONS:

- A native of Brent, Ala., Jones was originally selected by the Houston Texans in the fourth round (99th overall) of the 2012 NFL Draft.
- Signed by the Titans as an unrestricted free agent on March 10, 2016.

SEASON RECAPS:

2020 (13/13 - Tennessee):

- At Denver (9/14), started at center and was a part of an offensive front that allowed the Titans to amass 377 total yards. Member of a line that allowed just one sack on 43 pass attempts.
- Against Jacksonville (9/20), started at center and helped the offense post 354 total yards.
- At Minnesota (9/27), started at center and was a member of an offensive front that allowed the Titans to collect 134 yards on the ground.
- Against Buffalo (10/13), started at center and was a part of an offensive line that blocked for Titans' rushers to gain 139 yards on the ground while not allowing a sack on 28 pass attempts.
- Against Houston (10/18), started at center and helped the offense become
 the first unit in NFL history to have a passer reach 350 yards (364 by Ryan
 Tannehill) and a rusher reach 200 yards (212 by Derrick Henry) in a game.
 Against Pittsburgh (10/25), started at center.
- At Cincinnati (11/1), started at center and blocked for Titans' rushers to gain 218 yards on 29 carries.
- Against Chicago (11/8), started at center.
- Against Indianapolis (11/12), started at center and helped open holes for Titans' ball carriers to gain 157 rushing yards on 32 carries (4.9 avg.).
- At Baltimore (11/22), started at center and helped open holes for Titans' ball carriers to gain 173 yards on the ground.
- At Indianapolis (11/29), started at center and blocked for Titans' rushers to gain 229 yards on 45 carries. Member of an offensive front that allowed just one sack on 22 pass attempts.
- Against Cleveland (12/6), started at center.
- At Jacksonville (12/13), started at center and helped open holes for Titans' rushers to gain 249 yards on the ground, including a 215-yard performace by Derrick Henry.

2019 (15/15, 3/3 - Tennessee): Started 15 games at center and helped Derrick Henry lead the NFL with 1,540 rushing yards. Was inactive for one game ending his streak of 120 consecutive games played and 88 consecutive starts. Started all three postseason contests at center.

- At Cleveland (9/8), started at center and opened holes for Titans' ball carriers to gain 123 yards on the ground.
- At Atlanta (9/29), started at center and was a part of an offensive front that did not allow a sack on 27 pass attempts, while opening holes for Titans' ball carriers to gain 138 yards on the ground.

- Against L.A. Chargers (10/20), started at center and helped the offense amass 403 total yards.
- At Carolina (11/3), was inactive, ending his streak of 120 consecutive games played and 88 consecutive starts.
- Against Kansas City (11/10), started his 100th career game at center and helped open holes for Titans' rushers to gain 225 yards on the ground.
- Against Jacksonville (11/24), started at center and blocked for Titans' ball carriers to gain 219 rushing yards.
- At Indianapolis (12/1), started at center and helped open holes for Derrick Henry to collect 149 rushing yards on 26 carries.
- At Oakland (12/8), started at center and was a part of an offensive front that blocked for Titans' ball carriers to gain 161 yards on the ground, while also not allowing a sack on 27 pass attempts.
- Against Houston (12/15), started at center and was a member of an offensive line that opened holes for Titans' rushers to gain 163 yards on the ground.
- At Houston (12/29), started at center and was a part of an offensive front that blocked for Derrick Henry to amass 211 yards on the ground and become the NFL's leading rusher in 2019.
- At New England (1/4), started at center and was a member of an offensive front that opened holes for Derrick Henry to collect 182 yards on the ground.
- At Baltimore (1/11), started at center and was a part of an offensive line that blocked for Derrick Henry to collect a franchise postseason record 195 rushing yards.

2018 (16/16 - Tennessee): Started all 16 games at center for the third consecutive season with the Titans. Played in his 100th consecutive career NFL contest against Philadelphia (9/30/18).

- At Miami (9/9), started at center and was a member of an offensive front that did not allow a sack on 38 pass attempts.
- At Jacksonville (9/23), started at center and was a part of an offensive front that opened holes for Titans' rushers to gain 150 yards on the ground.
- Against Philadelphia (9/30), started at center in his 100th consecutive contest and was a part of an offensive line that helped amass 397 total yards.
- At Los Angeles Chargers in London (10/21), started at center and helped block for Titans' ball carriers to gain 164 yards on the ground.
- At Dallas (11/5), started at center and helped the Titans' offense accumulate 340 total yards.
- Against New England (11/11), started at center and was a part of an offensive front that opened holes for Titans' rushers to gain 150 yards on the ground.
- Against N.Y. Jets (12/2), started at center and switched to left guard at the start of the third quarter.
- Against Jacksonville (12/6), started at center and helped open holes for Titans' ball carriers to gain 264 yards on the ground, including a franchise-best 238 rushing yards by Derrick Henry. Part of an offensive front that allowed just one sack for zero yards on 24 pass attempts.
- At N.Y. Giants (12/16), started at center and helped block for Titans' rushers to amass 215 yards, including a 170-yard performance by Derrick Henry.
- Against Indianapolis (12/30), started at center and was a member of an offensive front that did not allow a sack on 29 pass attempts.

2017 (16/16, 2/2 - Tennessee): Started all 16 games and both postseason contests at center in his second campaign with the Titans. Among NFL offensive linemen presently listed as centers, ranks second in the NFL with 64 consecutive games started.

- Against Oakland (9/10), started at center and was a part of an offensive line that helped produce 350 total yards and allow just one sack on 41 pass attempts.
- At Jacksonville (9/17), started at center, his 50th consecutive start, and opened holes for a rushing attack that amassed 179 yards on 36 carries (5.0 avg.). Member of a unit that allowed just one sack on 27 pass attempts.
- Against Seattle (9/24), started at center and helped block for Titans' ball carriers to collect 195 rushing yards on 35 carries (5.6 avg.). Member of an offensive front that did not allow a sack on 32 pass attempts.
- Against Indianapolis (10/16), started at center and was a member of an offensive front that helped produce 473 total yards and allow just one sack for one yard on 32 pass attempts.
- Against Cincinnati (11/12), started at center and helped open holes for Titans' rushers to gain 180 yards on the ground.
- At Indianapolis (11/26), started at center and was a part of an offensive front that did not allow a sack on 25 pass attempts.
- Against Houston (12/3), started at center and helped open holes for

Titans' ball carriers to gain 198 yards on 25 carries with two scores on the ground.

 At Kansas City (1/6), started at center and helped open holes for Titans' ball carriers to gain 202 rushing yards on 31 carries (6.5 avg.) in the Wild Card matchup.

2016 (16/16 - Tennessee): Started all 16 games at center in his first season with the Titans and was a part of an offensive front that blocked for the NFL's third-ranked rushing attack which averaged 136.7 rush yards per game.

- Against Minnesota (9/11), made his Titans debut as the starting center.
- At Detroit (9/18), started at center and blocked for an offense that amassed 363 total yards in a 16-15 comeback win.
- Against Oakland (9/25), started at center and was a part of an offensive line that helped produce 393 total yards and allow just one sack on 33 pass attempts.
- At Miami (10/9), started at center and was a member of an offensive front that opened holes for Titans' rushers to gain 235 yards on the ground and did not allow a sack on 29 pass attempts.
- Against Cleveland (10/16), started at center and blocked for an offense that compiled a season-high 407 total yards, including 137 rushing yards.
- Against Jacksonville (10/27), started at center and opened holes for Titans' ball carriers to accumulate 214 yards on the ground. Was a part of an offensive front that did not allow a sack in 23 pass attempts.
- At San Diego (11/6), started at center and was a part of an offensive line that did not allow a sack on 43 pass attempts.
- Against Green Bay (11/13), started at center and blocked for an offense that amassed 446 total yards and six touchdowns in a 47-25 victory against the Packers.
- At Chicago (11/27), started at center and was a member of an offensive front that did not allow a sack on 23 pass attempts. Blocked for Titans' ball carriers to gain 149 yards on the ground.
- Against Denver (12/11), started at center and was a part of an offensive line that opened holes for Titans' rushers to amass 180 rushing yards on 42 carries in a 13-10 victory over the Broncos.
- At Kansas City (12/18), started at center and helped pave the way for Titans' ball carriers to gain 148 yards on the ground. Member of an offensive front that allowed just one sack for zero yards on 33 pass attempts.

2015 (16/16, 1/1 - Houston): Started all 16 games at center and in Wild Card Game against Kansas City (1/9). Extended his streak of consecutive regular season games played to 64, which is the second-longest active streak among NFL centers.

2014 (16/16 - Houston): Started all 16 games at left guard in his third season with the Texans.

2013 (16/1 - Houston): Played in all 16 games with one start for the Texans.

 At San Francisco (10/6), started at right guard and blocked for a ground game that produced 131 yards.

2012 (16/10, 2/2 - Houston): Appeared in all 16 games with 10 starts as a rookie. Was originally drafted as a center, but worked his way into a starting role at right guard. Was a part of seven 100-yard rushing performances by Arian Foster for the NFL's seventh-ranked offense.

- Against Miami (9/9), made his Texans and NFL debut on special teams in the season opener.
- At Jacksonville (9/17), saw action at right guard and was part of an offensive line that cleared the way for Texans running backs to rush for 216 yards and three touchdowns while not allowing Matt Schaub to be sacked.
- At Denver (9/23), helped provide protection for Matt Schaub, enabling him to tie a career-high with four touchdown passes.
- At N.Y. Jets (10/8), helped Arian Foster rush for a season-high 157 yards and a touchdown.

COLLEGE:

- Finished his collegiate career ranked third in Georgia history with 49 starts.
- Was a two-time All-SEC selection by the league's coaches and four-time SEC Offensive Lineman of the Week during his career. Was named to Georgia's Team of the Decade.
- As a senior (2011), earned All-SEC first-team honors and was rated the

nation's second-best center in the draft by The NFL Draft Report. Named second-team All-SEC honoree by the Associated Press, Phil Steele and the league's coaches for his senior season.

- In his final collegiate season, served as a team captain and started all 14 games at center.
- As a junior (2010), appeared in 13 games making 12 starts. Earned All-SEC second-team honors from The NFL Draft Report.
- As a sophomore (2009), started all 13 games and was named All-SEC second-team by the league's coaches.
- As a freshman (2008), appeared in 13 games making 10 starts at center and was selected a Freshman All-American and Freshman All-SEC.
 Named Freshman All-American first-team by College Football News, adding second-team honors from The Sporting News and Phil Steele.
- Member of the fall 2009 Georgia Athletic Director's Honor Roll.
- · Majored in Health & Physical Education at Georgia.

PERSONAL:

- Attended Bibb County High School in Centreville, Ala., where he earned Super Prep All-Dixie Team, Prep Star All-Southeast Region and Alabama Sports Writers Association Class 5A first-team All-State honors as a senior.
- Was a standout first baseman and pitcher on Bibb County's baseball team, where in 2007 he was selected to the Tuscaloosa News West Alabama Baseball All-Star squad. Had a .345 career batting average and collected a school-record 48 RBI in 2007.
- Follow Jones on Instagram at @jones60ben.
- Born Benjamin Jones on July 2, 1989 in Birmingham, Ala.

BEN JONES' NFL STATISTICS

| REGULAR SEASON | | | | | | | | | | | | | |
|---|-----------|----|----|--|--|--|--|--|--|--|--|--|--|
| Year | Team | GP | GS | | | | | | | | | | |
| 2012 | Houston | 16 | 10 | | | | | | | | | | |
| 2012 Houston 16 10 2013 Houston 16 1 | | | | | | | | | | | | | |
| 2014 | Houston | 16 | 16 | | | | | | | | | | |
| 2015 | Houston | 16 | 16 | | | | | | | | | | |
| 2016 | Tennessee | 16 | 16 | | | | | | | | | | |
| 2017 | Tennessee | 16 | 16 | | | | | | | | | | |
| 2018 | Tennessee | 16 | 16 | | | | | | | | | | |
| 2019 | Tennessee | 15 | 15 | | | | | | | | | | |
| 2019 Tennessee 15 15 2020 Tennessee 13 13 | | | | | | | | | | | | | |
| NFL Totals 140 119 | | | | | | | | | | | | | |

PLAYOFFS

| Year | Team | GP | GS | |
|-------|-----------|----|----|--|
| 2012 | Houston | 2 | 2 | |
| 2015 | Houston | 1 | 1 | |
| 2017 | Tennessee | 2 | 2 | |
| 2019 | Tennessee | 3 | 3 | |
| NFL T | otals | 8 | 8 | |

Starts Breakdown:

2012 - RG 10 (Playoffs - RG 2); 2013 - RG 1; 2014 - LG 16; 2015 - C 16 (Playoffs - C 1); 2016 - C 16; 2017 - C 16 (Playoffs - C 2); 2018 - C 16; 2019 - C 15 (Playoffs - C 3); 2020 - C 13

Additional Career Statistics

Tackles - 2 (2014), 1 (2015), 1 (2020) Fumble Recoveries - 1 (2013)

Additional Career Playoff Statistics

Misc. Tackles - 2 (2015), 1 (2019)





DEFENSIVE LINEMAN • 6'4" • 322 LBS • COLLEGE: PENN STATE ACQUIRED: 4TH ROUND - 2014 • NFL EXPERIENCE (NFL/TITANS): 7/7 HOMETOWN: JOHNSON CITY, N.Y.

GAMES PLAYED/GAMES STARTED: 96/90 (PLAYOFFS: 3/3)



Captain: 2020

PRO: Seeking a big, physical and versatile defensive lineman, the Titans selected Penn State's DaQuan Jones in the fourth round of the 2014 NFL Draft. Since then, he has become one of the mainstays of the Titans defensive lineup, appearing in all 16 games in four of his first six seasons, including every game in 2018 and 2019. Jones offers an impressive combination of size, athleticism, intelligence and power. The 6-foot-4-inch, 322-pounder earned a full-time role as a 3-4 defensive end by his second season but has the ability to play multiple spots on the line. He was signed to a new multi-year contract extension in 2018.

CAREER HIGHLIGHTS:

- In 2019, Jones started all 16 games for the fourth time in his career and for the second consecutive season. He achieved career highs with 21 quarterback pressures and three passes defensed.
- In 2018, Jones started all 16 games for the third time in his career. His 39 tackles made up the second-highest total of his career and included a career-high four tackles for loss.
- In 2016, Jones joined Brian Orakpo as the only two Titans to start every game from 2015–2016.
- Against Houston in the 2016 season finale (1/1/17), recovered a Tom Savage fumble in the end zone for his first career touchdown.
- In 2015, Jones was one of four members of the team to start all 16 games, holding down a spot at defensive end for the duration of the campaign. He totaled 67 tackles, 15 quarterback pressures, two tackles for loss and a fumble recovery.
- As a rookie in 2014, Jones played in seven games with one start. He posted his first career sack against Indianapolis on Dec. 28.
- As a senior at Penn State, Jones earned first-team All-Big Ten Conference honors and was named Penn State's Outstanding Senior Player and the recipient of the team's Reid-Robinson Award. He was one of the team's leaders who opted to stay with the program during a time of turmoil.

TITANS TIDBITS:

- Jones has a reputation as an upbeat, positive influence. "I've always had that positive mindset, even when things weren't as good," he says. "The guys laugh at me sometimes because I'm always smiling ... It's not that I'm happy all the time, but I just feel like in today's world, if you let anything get you down, it will. The smallest thing will turn into the biggest problem if you let it, so I just try my best to keep a positive mindset."
- Jones majored in criminal justice at Penn State and spent a portion of his 2013 summer as an intern observing the Spring Township Police Department near State College.
- Jones entered the Penn State program after being rated the second-best offensive lineman in the nation during his playing days at Johnson City High School. He switched to the other side of the ball and made an immediate impact as a true freshman.
- Jones lists his father, Steve, as the most inspirational person in his life. Steve raised DaQuan as a single father and one of his father's greatest traits is that he works extremely hard in everything he does. Steve works as an executive chef at Cornell University.
- Jones is in the process of launching his own non-profit organization called "Create Your Legacy." In June 2019, he hosted the DaQuan Jones Create Your Legacy Football Camp for more than 100 kids ages 11-18 at Johnson City (N.Y.) High School.
- Jones has four dogs, one of which he named Titan.

CAREER TRANSACTIONS:

• The Johnson City, N.Y., native was selected by the Titans in the fourth

round (112th overall) of the 2014 NFL Draft.

SEASON RECAPS:

2020 (13/13): Ranks third on the team with two sacks. Has led the team in sacks once in 2020 (vs. IND). Has tied for the team lead in quarterback pressures twice in 2020 (at CIN, vs. IND).

- At Denver (9/14), started on the defensive front and collected two tackles.
- Against Jacksonville (9/20), started at nose tackle and posted four tackles.
- At Minnesota (9/27), started at nose tackle and registered two tackles and two quarterback pressures.
- Against Buffalo (10/13), started on the defensive front and tallied two tackles.
- Against Houston (10/18), started at nose tackle and produced four tackles, including a sack, another tackle for loss and a quarterback pressure.
 Combined with Harold Landry III to drop Deshaun Watson for a three-yard sack early in the first quarter. Teamed with Jeffery Simmons to stuff David Johnson for a one-yard loss on a rush off left tackle in the first quarter.
- Against Pittsburgh (10/25), started on the defensive front and registered three tackles.
- At Cincinnati (11/1), started at nose tackle and posted two tackles and a quarterback pressure.
- Against Chicago (11/8), started at nose tackle and tied a career-high with seven tackles, including a half sack, two stops for loss and two quarterback pressures. Stuffed David Montgomery for a one-yard loss on a rush off right tackle in the first quarter. Halted a Bears' drive by stonewalling Montgomery for no gain on a third-and-two rush in the second quarter. Stopped Montgomery for a two-yard loss on a rush up the middle in the second quarter. Teamed with Rashaan Evans to drop Nick Foles for a sack early in the fourth quarter.
- Against Indianapolis (11/12), started on the defensive front and collected five tackles, including a sack and a quarterback pressure. Dropped Philip Rivers for an 11-yard sack late in the second quarter. Stuffed Jonathan Taylor for no gain on a rush up the middle in the third stanza.
- At Baltimore (11/22), started at nose tackle and totaled a tackle.
- At Indianapolis (11/29), started at nose tackle and recorded four tackles and a quarterback pressure.
- Against Cleveland (12/6), started at nose tackle and tallied three tackles.
- At Jacksonville (12/13), started at nose tackle and notched a tackle, a quarterback pressure and a blocked a field goal. Blocked Aldrick Rosas' 53-yard field goal attempt early in the first stanza.

2019 (16/16, 3/3): Started all 16 games at nose tackle and ranked third on the team with 21 quarterback pressures. Also posted 50 tackles, a sack, a stop for loss and three passes defensed. Started all three postseason contests and notched nine tackles, a half sack and three quarterback pressures. Tied for the team lead in sacks once (vs. BUF). Tied for the team lead in quarterback pressures twice (at ATL, vs. LAC). Tied for the team lead in passes defensed once (vs. JAX).

- At Cleveland (9/8), collected three tackles, a stop for loss and a quarterback pressure. Teamed with Sharif Finch to stuff Nick Chubb for a three-yard loss on a rush off left guard in the opening quarter.
- At Atlanta (9/29), registered a tackle and a career-best four quarterback pressures.
- Against Buffalo (10/6), notched three tackles, including a sack and two quarterback pressures. Halted a Bills' drive by chasing Josh Allen out of bounds for a sack on third-and-seven in the opening quarter. Stuffed Frank Gore for no gain on a rush off right tackle in the second stanza.
- Against L.A. Chargers (10/20), posted three tackles, while tying for the team lead with four quarterback pressures. Stonewalled Melvin Gordon for

no gain on a rush off left guard in the second guarter.

- At Carolina (11/3), started at defensive end and produced six tackles, a quarterback pressure and a pass defensed. Batted down a Kyle Allen pass at the line of scrimmage early in the second guarter.
- Against Jacksonville (11/24), notched two tackles, including a quarterback pressure and a pass defensed. Batted down a pass intended for Ben Koyack at the line of scrimmage in the second quarter.
- Against Houston (12/15), totaled five tackles and a quarterback pressure.
 Stuffed Carlos Hyde for no gain on a rush off right tackle in the third quarter.
 Stonewalled Hyde for no gain on a rush up the middle late in the fourth quarter.
- At New England (1/4), made his postseason debut as a starter at defensive end and posted three tackles. Stopped Rex Burkhead at the one-yard line on second-and-goal during the Titans' goalline stand in the second quarter.
- At Baltimore (1/11), recorded two tackles and two quarterback pressures.
- At Kansas City (1/19), registered four tackles, including a half sack and a quarterback pressure. Teamed with Jurrell Casey to sack Patrick Mahomes in the fourth quarter.

2018 (16/16): Started all 16 games at defensive end and collected 39 tackles, 14 quarterback pressures, a career-best four tackles for loss and a pass defensed. Tied for the team lead in quarterback pressures once (vs. IND).

- Against Philadelphia (9/30), notched two tackles and three quarterback pressures. Teamed with Derrick Morgan to stop Jay Ajayi for no gain on a rush off right tackle in the fourth quarter.
- At Buffalo (10/7), tied a career-high with seven tackles, including two stops for loss and two quarterback pressures. Stonewalled LeSean McCoy for a two-yard loss on a rush off left end in the first quarter. Burst through the line and leveled LeSean McCoy for a five-yard loss on a rush off right guard in the second stanza. Combined with Jurrell Casey to stop Chris Ivory for a two-yard loss on a rush up the middle in the third quarter.
- Against Baltimore (10/14), started at defensive end and amassed three tackles, a quarterback pressure and a pass defensed. Stonewalled Alex Collins for a two-yard loss on a rush up the middle in the second stanza. Knocked down a third-and-nine pass intended for Mark Andrews early in the fourth quarter.
- At Los Angeles Chargers in London (10/21), started at defensive end and tallied three tackles, including a stop for loss and a quarterback pressure. Shot through the line and dropped Austin Ekeler for a three-yard loss on a rush off left tackle early in the final stanza.
- At N.Y. Giants (12/16), started at defensive end and posted two tackles and a quarterback pressure in the Titans' first shutout win since 2000.

2017 (12/12, 0/0): Started 12 games at defensive end and posted 36 tackles, a career-high 3.5 sacks, nine quarterback pressures and a stop for loss. Placed on injured reserve on Dec. 4, 2017. Registered a career-high two sacks at Indianapolis (11/26/17). Led the team in sacks twice (at IND, vs. HOU).

- Against Oakland (9/10), posted four tackles. Stuffed DeAndré Washington for no gain on a rush off left guard in the second quarter.
- At Miami (10/8), totaled six tackles. Stuffed Kenyan Drake for no gain on a rush off left end in the second quarter. Teamed with Erik Walden to stuff Jay Ajayi for a one-yard loss on a rush off left guard in the fourth quarter.
- At Indianapolis (11/26), started at defensive end in his 50th career game and registered five tackles, including a career-best two sacks, a stop for loss and three quarterback pressures. Dropped Jacoby Brissett for an eight-yard sack on third-and-10 during the Colts' opening drive of the game.
 Stuffed Frank Gore for a three-yard loss on a rush up the middle in the first quarter. Sacked Brissett for a one-yard loss in the second stanza.
- Against Houston (12/3), produced three tackles, including a team-best 1.5 sacks and a quarterback pressure. Left the game early in the third quarter with an injury. Combined with Avery Williamson to stuff Lamar Miller for no gain on a rush off left guard in the first quarter. Dropped Tom Savage for a seven-yard sack late in the second quarter. Halted a Texans' drive by teamming with Brian Orakpo to sack Tom Savage for a eight-yard loss on third-and-10 late in the second quarter.

2016 (16/16): Started all 16 games at defensive end for the second consecutive season and collected 29 tackles, 1.5 sacks, eight quarterback pressures, a stop for loss and a fumble recovery for a touchdown. Tied for the team lead in sacks once (at KC). Notched his first career NFL touchdown with a fumble recovery in the end zone against Houston (1/1/17).

- At Miami (10/9), registered a tackle for loss. Stonewalled Kenyan Drake for a two-yard loss on a rush off right tackle late in the second quarter.
- Against Indianapolis (10/23), collected three tackles. Teamed with David Bass to stuff Frank Gore for no gain on a rush off right guard in the fourth quarter.
- At San Diego (11/6), tied a career-high with seven tackles and a quarterback pressure. Stopped Melvin Gordon for no gain on a goal line rush off left guard in the third quarter.
- Against Green Bay (11/13), notched three tackles, including a sack and two quarterback pressures. Ended a Packers' drive by sacking Aaron Rodgers for a 10-yard loss on third-and-13 in the opening stanza.
- Against Denver (12/11), collected a tackle. Combined with Brice McCain to stuff Justin Forsett for a two-yard loss on a rush off right tackle in the fourth quarter.
- At Kansas City (12/18), tallied a half sack and a quarterback pressure. Teamed with Brian Orakpo to drop Alex Smith for a four-yard sack in the third quarter.
- At Jacksonville (12/24), posted four tackles. Stuffed Corey Grant for no gain on a rush off right guard in the opening stanza.
- Against Houston (1/1), registered a tackle and a fumble recovery that resulted in his first career touchdown. Recovered a Tom Savage fumble in the end zone after a Sean Spence strip-sack to give the Titans an early 7-0 lead with 9:57 left to play in the opening stanza.

2015 (16/16): Started all 16 games at defensive end and registered 67 tackles, 15 quarterback pressures, two stops for loss and a fumble recovery. Tied for the team lead in quarterback pressures twice (vs. BUF, at NYJ).

- At Tampa Bay (9/13), led all Titans defensive linemen with a career-high seven tackles, including a stop for loss. Teamed with Karl Klug to stuff Doug Martin for no gain on a rush off right guard at the end of the first quarter. Stuffed Jorvorskie Lane for no gain on a rush off right guard in the third quarter. Combined with Wesley Woodyard to stuff Bobby Rainey for a two-yard loss on a rush up the middle in the fourth quarter.
- Against Buffalo (10/11), posted three tackles and two quarterback pressures. Combined with Zach Brown to stonewall Cierre Wood for no gain on a rush off left end in the second stanza.
- At Houston (11/1), registered six tackles and a quarterback pressure. Combined with Derrick Morgan to stop Alfred Blue for no gain on a rush off right tackle in the second quarter.
- At New Orleans (11/8), totaled five tackles and two quarterback pressures. Combined with Angelo Blackson to stuff Mark Ingram for no gain on a goalline rush early in the second quarter. Halted a Saints' drive by combining with Michael Griffin to stuff Mark Ingram for no gain on a third-and-one rush early in the third quarter. Stonewalled Mark Ingram for no gain on a rush off right guard late in the third quarter.
- Against Carolina (11/15), tallied four tackles, including a stop for loss. Crashed through the line and dropped Jonathan Stewart for a five-yard loss on rush off left guard in the second quarter.
- Against Oakland (11/29), recorded two tackles, a fumble recovery and a quarterback pressure. Recovered a Derek Carr botched snap in the fourth quarter.
- At New England (12/20), tallied five tackles and a quarterback pressure. Combined with Avery Williamson to stuff Brandon Bolden for no gain on a rush off right tackle in the final stanza. Stonewalled Joey losefa for a one-yard loss on a rush up the middle late in the fourth quarter.

2014 (7/1): Appeared in seven games with one start at defensive end during his rookie campaign and registered 13 tackles, a sack, three quarterback pressures, two stops for loss and a forced fumble. Was inactive for eight games and did not play in one contest. Made his NFL debut at Indianapolis (9/28/14). Made his first career NFL start and notched his first career sack against Indianapolis (12/28/14). Led the team in sacks once (vs. IND).

- At Indianapolis (9/28), made his NFL debut as a reserve defensive tackle and amassed his first career tackle.
- At Philadelphia (11/23), saw action as a reserve defensive tackle and amassed two tackles, including a stop for loss. Stuffed Chris Polk for a two-yard loss on a rush up the middle in the final stanza.
- At Jacksonville (12/18), saw action as a reserve at defensive end and registered two tackles, including a stop for loss. Combined with Avery Williamson to stuff Toby Gerhart for no gain on a rush up the middle in the fourth quarter.
- Against Indianapolis (12/28), registered his first career NFL start and tallied a career-high six tackles, his first career sack, a forced fumble and two quarterback pressures. Dropped Andrew Luck for a seven-yard sack

while forcing a fumble that was recovered by the Colts in the first quarter.

COLLEGE

- Started 23 of 46 games at Penn State, with all of his starting assignments coming during the last two seasons. Jones finished his career with 92 tackles, adding 4.5 sacks for minus 28 yards, 15.5 stops for losses totaling 55 yards, two fumble recoveries and a pass deflection.
- As a senior (2013), was first-team All-Big Ten Conference by the league's coaches and second-team All-Conference by the media and BTN.com. Was named Penn State's Outstanding Senior Player and the recipient of the team's Reid-Robinson Award. Also named to the Outland Trophy Watch List. Named Most Valuable Player by his teammates after the season. Started all 12 games at defensive tackle, finishing fifth on the team with a career-high 56 tackles (33 solos). His tackle total was the most for any interior defensive lineman in the Big Ten during the 2013 campaign. Added three sacks for minus 21 yards and led the Nittany Lions with 11.5 stops for losses of 42 yards and also recovered one fumble.
- As a junior (2012), secured a starting role during training camp and started the first 11 games at defensive tackle. Recorded 22 tackles, with an assisted sack, two stops for losses of six yards, a fumble recovery and a pass deflection. Played an instrumental role for a defense that ranked second in the Big Ten Conference and 16th nationally in scoring defense at 19.1 points per game, as the Nittany Lions held six teams to 17 or fewer points.
- As a sophomore (2011), was a top reserve at defensive tackle and played in all 13 games, recording eight tackles.
- As a freshman (2010), held out of the initial four games for a possible redshirt season, but his play in practice and potential got him on the field.
 Made his debut in the Big Ten-opener at lowa and played in the final nine games. Was one of seven true freshmen to play, registering six tackles, including a sack and two tackles for loss.
- · Majored in criminal justice at Penn State.

PERSONAL:

- Married to Alexis, the couple splits time between Nashville and Johnson City, N.Y., with their daughter, Mya.
- Attended Johnson City (N.Y.) Senior High School and was rated as the second-best offensive lineman in the state by Rivals.com.

- Was a standout on both sides of the ball and earned four-star prospect status from Scout.com. Recorded 60 tackles as a senior.
- Totaled 70 tackles during his junior season, and also posted three sacks and recovered four fumbles.
- Served as football and basketball team captain and was also a member of the track and field team throwing the shot put.
- List of favorites: (movie) "Captain America: The Winter Soldier"; (TV show) "Supernatural"; (actor) Martin Lawrence; (music artist) Jay-Z; (school subject) criminal justice; (car) Mercedes S Class; (video game) NBA 2K; (food) dad's chicken parmesan; (book) "The Five People You Meet in Heaven" by Mitch Albom; and (pro sports team as a child) Philadelphia Fagles
- Follow Jones on Twitter at @RiDQulous_98.
- Follow Jones on Instagram at @dqj_90.
- Born DaQuan Steven Jones on Dec. 27, 1991 in Johnson City, N.Y.

| DaQUAN JONES' | GAME-BY-GAME |
|---|--|
| 2014 Tennessee Titans | 2018 Tennessee Titans |
| Date Opp W/L P/S Tot Solo Asst Sk - Yds QBP TFL Int - Yds -TD PD FF FR - Yds SpT | Date Opp W/L P/S Tot Solo Asst Sk - Yds QBP TFL Int- Yds -TD PD FF FR - Yds SpT |
| Sept 7 @ KC W IA Sept 14 Dal L IA | Sept 9 @ Mia L S 2 1 1 0.0 0.0 1 0 0 0 0 0 0 0 0 |
| Sept 14 Dal L IA Sept 21 @ Cin L IA | Sept 16 Hou W S 2 1 1 0.0 0.0 2 0 0 0 0 0 0 0 0 0 Sept 23 @ Jax W S 1 1 0 0.0 0.0 0 0 0 0 0 0 0 0 0 0 0 |
| Sept 28 @ Ind L p 1 0 1 0.0 0.0 0 0 0 0 0 0 0 0 0 | Sept 30 Phi W S 2 2 0 0.0 0.0 3 0 0 0 0 0 0 0 0 |
| Oct 5 Cle L IA | Oct 7 @ Buf L S 7 4 3 0.0 0.0 0 2 0 0 0 0 0 0 |
| Oct 12 Jax W DNP | Oct 14 Bal L S 3 3 0 0.0 0.0 1 1 0 0 0 1 0 0 0 |
| Oct 19 @ Was L p 1 0 1 0.0 0.0 0 0 0 0 0 0 0 0 0 0 0 0 Oct 26 Hou L IA | Oct 21 |
| Nov 9 @ Bal L p 0 0 0 0.0 0.0 0 0 0 0 0 0 0 0 0 | Nov 11 NE W S 2 1 1 0.0 0.0 0 0 0 0 0 0 0 0 0 0 0 |
| Nov 17 Pit L IA | Nov 18 @ Ind L S 0 0 0 0.0 0.0 0 0 0 0 0 0 0 0 0 |
| Nov 23 @ Phi L p 2 1 1 0.0 0.0 0 1 0 0 0 0 0 0 0 | Nov 26 @ Hou L S 3 0 3 0.0 0.0 1 0 0 0 0 0 0 0 0 |
| Nov 30 @ Hou L IA Dec 7 NYG L IA | Dec 2 NYJ W S 3 1 2 0.0 0.0 0 0 0 0 0 0 0 0 0 0 |
| Dec 7 NYG L IA Dec 14 NYJ L p 1 1 0 0.0 0.0 1 0 0 0 0 0 0 0 0 | Dec6 Jax W S 3 1 2 0.0 0.0 2 0 0 0 0 0 0 0 0 0 Dec16 @ NYG W S 2 0 2 0.0 0.0 1 0 0 0 0 0 0 0 0 |
| Dec 18 @ Jax L p 2 1 1 0.0 0.0 0 1 0 0 0 0 0 0 0 | Dec 22 Was W S 3 1 2 0.0 0.0 0 0 0 0 0 0 0 0 0 |
| Dec 28 Ind L S 6 4 2 1.0 1.0 2 0 0 0 0 1 0 0 0 | Dec 30 Ind L S 2 2 0 0.0 0.0 1 0 0 0 0 0 0 0 0 |
| Totals 2-14 7/1 13 7 6 1.0 1.0 3 2 0 0 0 0 1 0 0 0 | Totals 9-7 16/16 39 19 20 0.0 0.0 14 4 0 0 0 1 0 0 0 |
| 2015 Tennessee Titans | 2019 Tennessee Titans |
| Date Opp W/L P/S Tot Solo Asst Sk - Yds QBP TFL Int-Yds -TD PD FF FR- Yds SpT | Date Opp W/L P/S Tot Solo Asst Sk - Yds QBP TFL Int-Yds -TD PD FF FR- Yds SpT |
| Sept 13 @ TB W S 7 7 0 0.0 0.0 0 1 0 0 0 0 0 0 0 0 Sept 20 @ Cle L S 2 2 0 0.0 0.0 1 0 0 0 0 0 0 0 0 | Sept 8 @ Cle W S 3 2 1 0.0 0.0 1 1 0 |
| Sept 27 Ind L S 4 2 2 0.0 0.0 0 0 0 0 0 0 0 0 0 0 0 0 | Sept 19 @ Jax L S 2 1 1 0.0 0.0 1 0 0 0 0 0 0 0 0 0 0 |
| Oct 11 Buf L S 3 1 2 0.0 0.0 2 0 0 0 0 0 0 0 0 | Sept 29 @ Atl W S 1 0 1 0.0 0.0 4 0 0 0 0 0 0 0 0 |
| Oct 18 Mia L S 6 2 4 0.0 0.0 0 0 0 0 0 0 0 0 0 | Oct 6 Buf L S 3 3 0 1.0 0.0 2 0 0 0 0 0 0 0 0 |
| Oct 25 Atl L S 4 2 2 0.0 0.0 0 0 0 0 0 0 0 0 0 0 0 Nov 1 @ Hou L S 6 5 1 0.0 0.0 1 0 0 0 0 0 0 0 0 0 | Oct 13 @ Den L S 2 2 0 0.0 0.0 0 0 0 0 0 0 0 0 0 |
| Nov 8 @ NO W S 5 4 1 0.0 0.0 2 0 0 0 0 0 0 0 0 | Oct 20 LAC W S 3 2 1 0.0 0.0 4 0 0 0 0 0 0 0 0 0 0 O O O O O O O O |
| Nov 15 Car L S 4 1 3 0.0 0.0 1 1 0 0 0 0 0 0 0 | Nov 3 @ Car L S 6 3 3 0.0 0.0 1 0 0 0 1 0 0 0 0 |
| Nov 19 @ Jax L S 3 3 0 0.0 0.0 2 0 0 0 0 0 0 0 0 | Nov 10 KC W S 3 2 1 0.0 0.0 1 0 0 0 0 0 0 0 0 |
| Nov 29 Oak L S 2 1 1 0.0 0.0 1 0 0 0 0 0 1 0 0 | Nov 24 Jax W S 2 2 0 0.0 0.0 1 0 0 0 1 0 0 0 0 |
| Dec 6 Jax W S 3 1 2 0.0 0.0 1 0 <td< td=""><td>Dec1 @ Ind W S 3 2 1 0.0 0.0 2 0 0 0 0 0 0 0 0 0 Dec8 @ Oak W S 2 1 1 0.0 0.0 1 0 0 0 0 0 0 0 0 0</td></td<> | Dec1 @ Ind W S 3 2 1 0.0 0.0 2 0 0 0 0 0 0 0 0 0 Dec8 @ Oak W S 2 1 1 0.0 0.0 1 0 0 0 0 0 0 0 0 0 |
| Dec 20 @ NE L S 5 4 1 0.0 0.0 1 0 0 0 0 0 0 0 0 | Dec 15 Hou L S 5 4 1 0.0 0.0 1 0 0 0 0 0 0 0 0 0 |
| Dec 27 Hou L S 5 3 2 0.0 0.0 1 0 0 0 0 0 0 0 0 | Dec 22 NO L S 3 1 2 0.0 0.0 1 0 0 0 0 0 0 0 0 |
| Jan 3 @ Ind L S 5 4 1 0.0 0.0 0 0 0 0 0 0 0 0 0 | Dec 29 @ Hou W S 2 1 1 0.0 0.0 1 0 0 0 0 0 0 0 0 |
| Totals 3-13 16/16 67 45 22 0.0 0.0 15 2 0 0 0 0 1 0 0 | Totals 9-7 16/16 50 34 16 1.0 0.0 21 1 0 0 0 3 0 0 0 Playoffs |
| 2016 Tennessee Titans | Jan 4 @ NE W S 3 1 2 0.0 0.0 0 0 0 0 0 0 0 0 0 |
| Date Opp W/L P/S Tot Solo Asst Sk - Yds QBP TFL Int- Yds -TD PD FF FR- Yds SpT | Jan 11 @ Bal W S 2 1 1 0.0 0.0 2 0 0 0 0 0 0 0 0 |
| Sept 11 Min L S 1 0 1 0.0 0.0 1 0 0 0 0 0 0 0 0 0 Sept 18 @ Det W S 1 0 1 0.0 0.0 0 0 0 0 0 0 0 0 0 0 | Jan 19 @ KC L S 4 1 3 0.5 0.0 1 0 0 0 0 0 0 0 0 0 0 0 0 0 0 0 0 0 |
| Sept 25 Oak L S 1 0 1 0.0 0.0 0 0 0 0 0 0 0 0 0 0 | Totals 2-1 3/3 9 3 6 0.5 0.0 3 0 0 0 0 0 0 0 0 |
| Oct 2 @ Hou L S 3 3 0 0.0 0.0 0 0 0 0 0 0 0 0 0 | 2020 Tennessee Titans |
| Oct 9 @ Mia W S 1 1 0 0.0 0.0 0 1 0 0 0 0 0 0 0 | Date Opp W/L P/S Tot Solo Asst Sk - Yds QBP TFL Int - Yds -TD PD FF FR - Yds SpT |
| Oct 16 Cle W S 1 1 0 0.0 0.0 1 0 0 0 0 0 0 0 0 0 0 0 0 | Sept 14 @ Den W S 2 1 1 0.0 0.0 0 0 0 0 0 0 0 0 0 0 0 0 0 0 |
| Oct 27 Jax W S 1 0 1 0.0 0.0 2 0 0 0 0 0 0 0 0 0 | Sept 20 Jax W S 4 3 1 0.0 0.0 0 0 0 0 0 0 0 0 0 0 0 Sept 27 @ Min W S 2 2 0 0.0 0.0 2 0 0 0 0 0 0 0 0 0 |
| Nov 6 @ SD L S 7 6 1 0.0 0.0 1 0 0 0 0 0 0 0 0 | Oct 13 Buf W S 2 1 1 0.0 0.0 0 0 0 0 0 0 0 0 0 0 |
| Nov 13 GB W S 3 1 2 1.0 10.0 2 0 0 0 0 0 0 0 0 0 | Oct 18 Hou W S 4 2 2 0.5 1.5 1 2 0 0 0 0 0 0 0 |
| Nov 20 @ Ind L S 0 0 0 0.0 0.0 0 0 0 0 0 0 0 0 0 0 0 0 | Oct 25 Pit L S 3 1 2 0.0 0.0 0 0 0 0 0 0 0 0 0 |
| Nov 27 @ Chi W S 0 0 0 0.0 0.0 0 0 0 0 0 0 0 0 0 0 0 0 | Nov1 @ Cin L S |
| Dec 18 @ KC W S 1 0 1 0.5 2.0 1 0 0 0 0 0 0 0 0 0 | Nov 12 Ind L S 5 4 1 1.0 11.0 1 1 0 0 0 0 0 0 0 0 |
| Dec 24 @ Jax L S 4 3 1 0.0 0.0 0 0 0 0 0 0 0 0 0 | Nov 22 @ Bal W S 1 1 0 0.0 0.0 0 0 0 0 0 0 0 0 0 |
| Jan 1 Hou W S 1 1 0 0.0 0.0 0 0 0 0 0 0 1 0 0 | Nov 29 @ Ind W S 4 3 1 0.0 0.0 1 0 0 0 0 0 0 0 0 |
| Totals 9-7 16/16 29 18 11 1.5 12.0 8 1 0 0 0 0 1 0 0 | Dec 6 Cle L S 3 1 2 0.0 0.0 0 0 0 0 0 0 0 0 0 0 0 0 Dec 13 @ Jax W S 1 0 1 0.0 0.0 0 1 0 0 0 0 0 0 0 0 |
| 2017 Tennessee Titans | Dec 20 Det |
| Date Opp W/L P/S Tot Solo Asst Sk - Yds QBP TFL Int-Yds-TD PD FF FR-Yds SpT Sept 10 Oak L S 4 1 3 0.0 0.0 | Dec 27 @ GB |
| Sept 10 Oak L S 4 1 3 0.0 0.0 0 0 0 0 0 0 0 0 0 0 0 0 0 0 0 | Jan 3 @ Hou Totals 9-4 13/13 40 24 16 2.0 13.0 8 6 0 0 0 0 0 0 0 0 |
| Sept 24 Sea W S 1 0 1 0.0 0.0 0 0 0 0 0 0 0 0 0 | 100010 0 10110 10 21 10 210 1010 0 0 0 0 |
| Oct1 @ Hou L S 2 1 1 0.0 0.0 1 0 0 0 0 0 0 0 0 | |
| Oct 8 @ Mia L S 6 6 0 0.0 0.0 0 0 0 0 0 0 0 0 0 0 | |
| Oct 16 Ind W S 3 1 2 0.0 0.0 0 0 0 0 0 0 0 0 0 0 0 0 0 0 O O Oct 22 @ Cle W S 6 5 1 0.0 0.0 2 0 0 0 0 0 0 0 0 0 | |
| Nov 5 Bal W S 3 2 1 0.0 0.0 0 0 0 0 0 0 0 0 0 0 0 | |
| Nov 12 Cin W S 0 0 0 0.0 0.0 0 0 0 0 0 0 0 0 0 0 | |
| Nov 16 @ Pit L S 2 1 1 0.0 0.0 2 0 0 0 0 0 0 0 0 | |
| Nov 26 @ Ind W S 5 4 1 2.0 9.0 3 1 0 0 0 0 0 0 0 0 0 0 0 0 0 0 0 0 0 | |
| Dec 3 Hou W S 3 2 1 1.5 11.0 1 0 0 0 0 0 0 0 0 0 0 Dec 10 @ Ari Placed on injured reserve on Dec. 4, 2017 | |
| Totals 8-4 12/12 36 24 12 3.5 20.0 9 1 0 0 0 0 0 0 0 0 | |
| | |

| | | | | | | | 4 | | | | | | | | | | | | |
|-------|------------|----|----|-----|------|------|-----|------|-----|-----|-----|------|-------|----|----|-----|------|-----|-----|
| REGU | LAR SEASON | | | TAC | KLES | | | | | | INT | ERCE | PTIOI | NS | | FUN | /BLE | S | |
| Year | Team | GP | GS | Tot | Solo | Asst | Sk | Yds | QBP | TFL | No | Yds | Lg | TD | PD | FF | FR | Yds | SpT |
| 2014 | Tennessee | 7 | 1 | 13 | 7 | 6 | 1.0 | 1.0 | 3 | 2 | 0 | 0 | Ö | 0 | 0 | 1 | 0 | 0 | 0 |
| 2015 | Tennessee | 16 | 16 | 67 | 45 | 22 | 0.0 | 0.0 | 15 | 2 | 0 | 0 | 0 | 0 | 0 | 0 | 1 | 0 | 0 |
| 2016 | Tennessee | 16 | 16 | 29 | 18 | 11 | 1.5 | 12.0 | 8 | 1 | 0 | 0 | 0 | 0 | 0 | 0 | 1 | 0 | 0 |
| 2017 | Tennessee | 12 | 12 | 36 | 24 | 12 | 3.5 | 20.0 | 9 | 1 | 0 | 0 | 0 | 0 | 0 | 0 | 0 | 0 | 0 |
| 2018 | Tennessee | 16 | 16 | 39 | 19 | 20 | 0.0 | 0.0 | 14 | 4 | 0 | 0 | 0 | 0 | 1 | 0 | 0 | 0 | 0 |
| 2019 | Tennessee | 16 | 16 | 50 | 34 | 16 | 1.0 | 0.0 | 21 | 1 | 0 | 0 | 0 | 0 | 3 | 0 | 0 | 0 | 0 |
| 2020 | Tennessee | 13 | 13 | 40 | 24 | 16 | 2.0 | 13.0 | 8 | 6 | 0 | 0 | 0 | 0 | 0 | 0 | 0 | 0 | 0 |
| NFL T | otals | 96 | 90 | 274 | 171 | 103 | 9.0 | 46.0 | 78 | 17 | 0 | 0 | 0 | 0 | 4 | 1 | 2 | 0 | 0 |
| | | | | | | | | | | | | | | | | • | | | |

DaOUAN JONES' NFL STATISTICS

| PLAY | OFFS | | | TAC | KLES | i | | | | | INT | ERCE | PTIO | NS | | FUN | /IBLE | S | |
|-------|-----------|----|----|-----|------|------|-----|-----|-----|-----|-----|------|------|----|----|-----|-------|-----|-----|
| Year | Team | GP | GS | Tot | Solo | Asst | Sk | Yds | QBP | TFL | No | Yds | Lg | TD | PD | FF | FR | Yds | SpT |
| 2017 | Tennessee | 0 | 0 | 0 | 0 | 0 | 0.0 | 0.0 | 0 | 0 | 0 | 0 | 0 | 0 | 0 | 0 | 0 | 0 | 0 |
| 2019 | Tennessee | 3 | 3 | 9 | 3 | 6 | 0.5 | 0.0 | 3 | 0 | 0 | 0 | 0 | 0 | 0 | 0 | 0 | 0 | 0 |
| NFL T | otals | 3 | 3 | 9 | 3 | 6 | 0.5 | 0.0 | 3 | 0 | 0 | 0 | 0 | 0 | 0 | 0 | 0 | 0 | 0 |

Single-Game Highs

Tackles - 7 (Four times, last vs. Chicago 11/8/20)

Sacks - 2 at Indianapolis (11/26/17)

Quarterback Pressures - 4 (Twice, last vs. L.A. Chargers 10/20/19)

Forced Fumble - 1 vs. Indianapolis (12/28/14)

Pass Defensed - 1 (Four times, last vs. Jacksonville 11/24/19)

Fumble Recovery - 1 (Twice, last vs. Houston 1/1/17)

Touchdowns - 1 - fumble recovery in the end zone vs. Houston, (1/1/17)

Playoff Single-Game Highs

Tackles - 4 at Kansas City (1/19/20) Sacks - 0.5 at Kansas City (1/19/20)

Quarterback Pressures - 2 at Baltimore (1/11/20)

Additional Career Statistics

Blocked Field Goal - 1 (2020)





DEFENSIVE BACK = 6'0" = 203 LBS = COLLEGE: NEBRASKA ACQUIRED: FREE AGENT = 2018 = NFL EXPERIENCE (NFL/TITANS): 2/2

HOMETOWN: HOUSTON, TEXAS

GAMES PLAYED/GAMES STARTED: 25/0 (PLAYOFFS: 3/0)

PRO: The Titans originally signed Joshua Kalu as a rookie free agent following the 2018 NFL Draft. The 6-foot, 203-pounder is a versatile defensive back that can line up at safety or cornerback in the secondary. The University of Nebraska product spent the first 12 weeks of the 2018 season on the Titans' practice squad before being signed to the active roster on Dec. 1, 2018. He began 2019 on injured reserve before being activated and appearing in the final eight games and all three postseason contests as a reserve and on special teams. In four seasons with the Cornhuskers, Kalu saw action in 48 games and notched 27 passes defensed, including seven interceptions.

CAREER HIGHLIGHTS:

- In Week 10 of 2019 against Kansas City, Kalu secured the victory by coming off the edge and blocking Harrison Butker's potential game-tying 52-yard field goal as time expired.
- In 2018, made his NFL debut and appeared in five games during his rookie season.

TITANS TIDBITS:

- In the 2019 offseason during the COVID-19 pandemic, Kalu spent time giving back to his hometown of Houston, Texas. He partnered with local restaurants and hand-delivered free meals to healthcare workers fighting the pandemic.
- Kalu was heavily involved in the Lincoln community while at Nebraska. He was named to the Brook Berringer Citizenship Team and the Tom Osborne Citizenship Team as a sophomore, junior and senior.

CAREER TRANSACTIONS:

- The Houston, Texas, native was signed by the Titans as an undrafted free agent on May 11, 2018.
- Waived by the Titans on Aug. 12, 2018.
- Signed by the Titans as a free agent on Aug. 20, 2018.
- Waived by the Titans on Sept. 1, 2018 and signed to the team's practice squad a day later.
- Signed by the Titans to their active roster from the practice squad on Dec. 1, 2018.

SEASON RECAPS:

2020 (12/0): Tied for third on the team with six special teams tackles. Has led or tied for the team lead in special teams tackles three times in 2020 (at MIN, vs. CHI, vs. IND).

- At Denver (9/14), played as a reserve on special teams and saw limited snaps in the secondary where he collected a tackle and a forced fumble.
 On the final play of the first half, forced a Jerry Jeudy fumble that went out of bounds.
- Against Jacksonville (9/20), saw action as a reserve on special teams and pounced on a squib kick late in the second quarter allowing the Titans to get into field goal range to convert a 51-yard field goal as time expired in the first half.
- At Minnesota (9/27), tied for the team lead with a special teams tackle on coverage units.
- Against Buffalo (10/13), registered a special teams tackle on coverage units.
- Against Houston (10/18), played as a reserve on special teams.
- Against Pittsburgh (10/25), was inactive.
- At Cincinnati (11/1), saw action as a reserve on special teams.
- Against Chicago (11/8), led the team with a career-high three special teams tackles on coverage units.

- Against Indianapolis (11/12), collected a special teams tackle on coverage units.
- At Baltimore (11/22), saw significant action as a reserve at safety and totaled a career-high four tackles.
- At Indianapolis (11/29), played as a reserve on special teams.
- Against Cleveland (12/6), saw action as a reserve on special teams.
- At Jacksonville (12/13), played significant snaps as a reserve at safety and notched a tackle.

2019 (8/0, 3/0): Saw action in eight games as a reserve and posted two tackles, three special teams stops and a blocked field goal. Placed on injured reserve on Sept. 2, 2019 where he spent the first eight weeks of the season. Activated from injured reserve/designated to return on Nov. 2, 2019. Played in all three postseason contests and collected a special teams fumble recovery. Tied for the team lead in passes defensed once in 2019 (at HOU). Tied for the team lead in special teams tackles once in 2019 (at OAK).

- At Carolina (11/3), made his season debut as a reserve on special teams and collected a tackle on coverage units.
- Against Kansas City (11/10), played as a reserve on special teams. Secured the victory by coming off the edge and blocking Harrison Butker's potential game-tying 52-yard field goal as time expired.
- Against Jacksonville (11/24), saw action as a reserve at cornerback in the fourth quarter and notched two tackles.
- At Oakland (12/8), saw action as a reserve on special teams and tied for the team lead with a special teams tackle on coverage units.
- Against New Orleans (12/22), saw action as a reserve on special teams and registered a tackle on coverage units.
- At Houston (12/29), played as a reserve on special teams and limited snaps late in the game at safety. Broke up a pass intended for Steven Mitchell Jr. late in the fourth quarter.
- At New England (1/4), made his postseason debut as a reserve on special teams and sealed the victory with a special teams fumble recovery on the Patriots' last-ditch kickoff return to end the game.

2018 (5/0): Played in five contests as a rookie and collected four special teams tackles on coverage units. Spent the first 11 games of the season on the team's practice squad before being elevated to the active roster. Tied for the team lead in special teams tackles once in 2018 (vs. IND). Saw action in his first career NFL game against N.Y. Jets (12/2/18).

- Against N.Y. Jets (12/2), made his NFL debut as a reserve on special teams.
- Against Jacksonville (12/6), played as a reserve on special teams and notched a tackle on coverage units.
- At N.Y. Giants (12/16), saw action as a reserve on special teams and collected two tackles on coverage units.
- Against Indianapolis (12/30), saw action as a reserve on special teams and tied for the team lead with a tackle on coverage units.

COLLEGE:

- Played in 48 games with 37 starts at cornerback and safety over four seasons at Nebraska. Totaled 215 tackles, two sacks, 27 passes defensed, seven interceptions for 78 yards and a score, three forced fumbles and one fumble recovery. His 27 passes defensed rank tied for seventh in Cornhusker history and his 215 career tackles rank fifth all-time among Nebraska defensive backs and among the top 30 overall tacklers in Cornhusker history.
- As a senior (2017), started nine games at safety while missing three contests due to injury. Finished with 47 tackles which was fifth-best on the

team and also recorded two interceptions for 32 yards, six passes defensed and one forced fumble. Named to the Academic All-Big Ten list.

- As a junior (2016), started all 13 games at cornerback and totaled 66 tackles, three tackles for loss, a sack, a team-leading 11 passes defensed and one interception.
- As a sophomore (2015), started all 13 games at cornerback and nickel back and tallied 75 tackles, five tackles for loss, a sack, a team-leading seven passes defensed and added three interceptions for 41 yards and a touchdown. Earned Honorable-Mention All-Big Ten accolades by the conference's coaches.
- As a freshman (2014), appeared in all 13 games with two starts and posted 27 tackles, three passes defensed, one interception and two forced fumbles
- Graduated from Nebraska with a degree in child, youth and family studies in 2017.

PERSONAL:

- Attended Alief Taylor (Texas) High School and earned Houston Chronicle All-Greater Houston first-team honors as a senior. Helped Alief Taylor to the second round of the Class 5A Division 1 state playoffs in 2013.
- · Also participated in track and basketball.
- Son of Elekwachi and Prisca Kalu.
- Follow Kalu on Twitter and Instagram at @BluesKalus.
- Born Joshua Elekwachi Kalu on Aug. 28, 1995 in Houston, Texas.

| | | | | | | | JO | SH | U | A | KA | \L | U' | S | D | E | FE | NSI | /E (| A | M | E-E | 3 Y | -G | A | ME | ı | | | | | | | | | |
|----------|---|-----------|-------|---|---|-----|---------------------|----------|-------------|---------------------|--|------|-------------|---|--------|-----|------|----------|----------|--------|--|-------|---|---|-------|--|-------|--|---------|--|------|-------|--|--|------|---|
| nessee ' | Titans | 5 | | | | | | | | | | | | | | | | Dec 1 | @ Ind | W | n | 0 | 0 | 0 | 0.0 | 0.0 | 0 | 0 | 0 | 0 | 0 | 0 | 0 | 0 0 |) | 0 |
| Орр | W/L | P/S | Tot S | olo A | sst | Sk | - Yds | QBP | TFL | Int- | Yds - | TD I | D F | F I | FR - Y | Yds | SpT | Dec 8 | | W | D | 0 | 0 | 0 | 0.0 | 0.0 | 0 | 0 | 0 | 0 | 0 | 0 | 0 | 0 0 |) | 1 |
| @ Mia | L | PS | | | | | | | | | | | | | | | • | Dec 15 | Hou | L | D | 0 | 0 | 0 | 0.0 | 0.0 | 0 | 0 | 0 | 0 | 0 | 0 | 0 | 0 0 |) | 0 |
| Hou | W | PS | | | | | | | | | | | | | | | | Dec 22 | NO | L | p | 0 | 0 | 0 | 0.0 | 0.0 | 0 | 0 | 0 | 0 | 0 | 0 | 0 | 0 0 |) | 1 |
| @ Jax | W | PS | | | | | | | | | | | | | | | | Dec 29 | @ Hou | W | p . | 0 | 0 | 0 | 0.0 | 0.0 | 0 | 0 | 0 | 0 | 0 | 1 | 0 | 0 0 |) | 0 |
| Phi | W | PS | | | | | | | | | | | | | | | | Totals | | 9-7 | 8/0 | 2 | 2 | 0 | 0.0 | 0.0 | 0 | 0 | 0 | 0 | 0 | 1 | 0 | 0 0 | 0 | 3 |
| @ Buf | L | PS | | | | | | | | | | | | | | | | Playoffs | | | | | | | | | | | | | | | | | | |
| Bal | L | PS | | | | | | | | | | | | | | | | Jan 4 | @ NE | W | р | 0 | 0 | 0 | 0.0 | 0.0 | 0 | 0 | 0 | 0 | 0 | 0 | 0 | 0 0 |) | 0 |
| @ LAC | | | | | | | | | | | | | | | | | | Jan 11 | @ Bal | W | p | 0 | 0 | 0 | 0.0 | 0.0 | 0 | 0 | 0 | 0 | 0 | 0 | 0 | 0 0 |) | 0 |
| @ Dal | W | PS | | | | | | | | | | | | | | | | Jan 19 | @ KC | L | p p | 0 | 0 | 0 | 0.0 | 0.0 | 0 | 0 | 0 | 0 | 0 | 0 | 0 | 0 0 |) | 0 |
| NE | | | | | | | | | | | | | | | | | | Totals | | 2-1 | 3/0 | 0 | 0 | 0 | 0.0 | 0.0 | 0 | 0 | 0 | 0 | 0 | 0 | 0 | 0 0 |) | 0 |
| | | | | | | | | | | | | | | | | | | | | | | | | | | | | | | | | | | | | |
| @ Hou | L | PS | | | | | | | | | | | | | | | | 2020 Te | nessee 1 | Titans | 3 | | | | | | | | | | | | | | | |
| NYJ | W | p | 0 | 0 | 0 | 0.0 | 0.0 | 0 | 0 | 0 | 0 | 0 | 0 | 0 | 0 | 0 | 0 | Date | Орр | W/L | P/S | Tot S | olo A | sst | Sk | - Yds | QBP | TFL | Int- | Yds - | TD F | PD F | FF | R - Yds | s Sp | ρΤ |
| Jax | W | p | 0 | 0 | 0 | 0.0 | 0.0 | 0 | 0 | 0 | 0 | 0 | 0 | 0 | 0 | 0 | 1 | Sept 14 | @ Den | W | р | 1 | 1 | 0 | 0.0 | 0.0 | 0 | 0 | 0 | 0 | 0 | 0 | 1 | 0 0 |) | 0 |
| | | p | 0 | 0 | 0 | 0.0 | 0.0 | 0 | 0 | 0 | 0 | 0 | 0 | 0 | 0 | 0 | 2 | Sept 20 | Jax | W | p | 0 | 0 | 0 | 0.0 | 0.0 | 0 | 0 | 0 | 0 | 0 | 0 | 0 | 0 0 |) | 0 |
| Was | W | p | 0 | 0 | 0 | 0.0 | 0.0 | 0 | 0 | 0 | 0 | 0 | 0 | 0 | 0 | 0 | 0 | Sept 27 | @ Min | W | р | 0 | 0 | 0 | 0.0 | 0.0 | 0 | 0 | 0 | 0 | 0 | 0 | 0 | 0 0 |) | 1 |
| Ind | L | р | 0 | 0 | 0 | 0.0 | 0.0 | 0 | 0 | 0 | 0 | 0 | 0 | 0 | 0 | 0 | 1 | Oct 13 | Buf | W | р | 0 | 0 | 0 | 0.0 | 0.0 | 0 | 0 | 0 | 0 | 0 | 0 | 0 | 0 0 |) | 1 |
| | 9-7 | 5/0 | 0 | 0 | 0 | 0.0 | 0.0 | 0 | 0 | 0 | 0 | 0 | 0 | 0 | 0 | 0 | 4 | Oct 18 | Hou | W | р | 0 | 0 | 0 | 0.0 | 0.0 | 0 | 0 | 0 | 0 | 0 | 0 | 0 | 0 0 |) | 0 |
| | | | | | | | | | | | | | | | | | | Oct 25 | Pit | L | IA | | | | | | | | | | | | | | | |
| | | | | | | | | | | | | | | | | | | Nov 1 | @ Cin | L | р | 0 | 0 | 0 | 0.0 | 0.0 | 0 | 0 | 0 | 0 | 0 | 0 | 0 | 0 0 |) | 0 |
| | | | Tot S | olo A | sst | Sk | - Yds | QBP | TFL | Int- | Yds - | TD I | D F | FI | FR - \ | Yds | SpT | Nov 8 | Chi | W | р | 0 | 0 | 0 | 0.0 | 0.0 | 0 | 0 | 0 | 0 | 0 | 0 | 0 | 0 0 |) | 3 |
| | W | | | | | | | | | | | | | | | | | Nov 12 | Ind | L | p | 0 | 0 | 0 | 0.0 | 0.0 | 0 | 0 | 0 | 0 | 0 | 0 | 0 | 0 0 |) | 1 |
| Ind | L | | | | | | | | | | | | | | | | | Nov 22 | @ Bal | W | p | 4 | 3 | 1 | 0.0 | 0.0 | 0 | 0 | 0 | 0 | 0 | 0 | 0 | 0 0 |) | 0 |
| | L | | | | | | | | | | | | | | | | | Nov 29 | @ Ind | W | р | 0 | 0 | 0 | 0.0 | 0.0 | 0 | 0 | 0 | 0 | 0 | 0 | 0 | 0 0 |) | 0 |
| _ | W | | | | | | | | | | | | | | | | | Dec 6 | Cle | L | p | 0 | 0 | 0 | 0.0 | 0.0 | 0 | 0 | 0 | 0 | 0 | 0 | 0 | 0 0 |) | 0 |
| Buf | L | | | | | | | | | | | | | | | | | Dec 13 | @ Jax | W | p | 1 | 1 | 0 | 0.0 | 0.0 | 0 | 0 | 0 | 0 | 0 | 0 | 0 | 0 0 |) | 0 |
| @ Den | L | IR | | | | | | | | | | | | | | | | Dec 20 | Det | | | | | | | | | | | | | | | | | |
| LAC | | | | | | | | | | | | | | | | | | Dec 27 | @ GB | | | | | | | | | | | | | | | | | |
| TB | W | IR | | | | | | | | | | | | | | | | Jan 3 | @ Hou | | | | | | | | | | | | | | | | | |
| @ Car | L | p | 0 | 0 | 0 | 0.0 | 0.0 | 0 | 0 | 0 | 0 | 0 | 0 | 0 | 0 | 0 | 1 | Totals | | 9-4 | 12/0 | 6 | 5 | 1 | 0.0 | 0.0 | 0 | 0 | 0 | 0 | 0 | 0 | 1 | 0 0 | 0 | 6 |
| KC | W | р | 0 | 0 | 0 | 0.0 | 0.0 | 0 | 0 | 0 | 0 | 0 | 0 | 0 | 0 | 0 | 0 | | | | | | | | | | | | | | | | | | | |
| | | | | | | | | | | | | | | | | | | | | | | | | | | | | | | | | | | | | |
| | Opp @ Mia Hou @ Jax Phi @ LAC @ Dal NE @ Ind @ Hou NYJ Jax @ NYG Was Ind Deprile Atl Buf @ LAC TB @ Car | Opp W/L | @ Mia | Opp W/L P/S Tot S @ Mia L PS Hou W PS @ Jax W PS Phi W PS @ Buf L PS @ LAC L PS @ Dal W PS @ Ind L PS @ Hou L PS @ Hou L PS Was W p 0 Was W p 0 Mas W p <td>Opp W/L P/S Tot Solo A @ Mia L PS @ Jax W PS @ Jax W PS @ Buf L PS @ Bal L PS @ LAC L PS @ Dal W PS @ Ind L PS @ Hou L PS Was P 0 0 Q Ay P 0 0 Q NYG W P 0 0 Onessee Titans T P/S Tot Solo A Q Cle W I I Q Cle W I I Q Ed L I I Q Atl W I I Q</td> <td> MyL</td> <td> New York Processe</td> <td> New Pose</td> <td> New Parison</td> <td> New Poince Titans</td> <td> New Color Note No</td> <td> No</td> <td> New Parison</td> <td> Opp W/L P/S Tot Solo Asst Sk - Yds QBP TFL Int - Yds - TD PD Int QBP Int PD Int </td> <td> No</td> <td> No</td> <td> Note</td> <td> Note</td> <td> Dec 1 </td> <td> Dec 1</td> <td> Dec 1 @ Ind W Opp W/L P/S Tot Solo Asst Sk - Yds QBP TFL Int - Yds - TD PD FF FR - Yds SpT Dec 2 Qak W Dec 15 Hou L Dec 22 NO L Dec 22 NO L Dec 22 NO L Dec 22 NO L Dec 23 Qe Hou W PS W </td> <td> Dec 1</td> <td> Dec Dec</td> <td> Dec Color</td> <td> Dec 1</td> <td> Dec Column Dec </td> <td> Dec 1</td> <td> Opp W L P S Tot Solo Asst Sk - Yds QBP TFL Int - Yds - TD PD FF FR - Yds SpT Dec 2 QBP Q</td> <td> Opp W </td> <td> Dec Color Dec De</td> <td> Dec </td> <td> Dec 1 </td> <td> Decided Pick</td> <td> Decided Pick</td> <td> Dec </td> <td> Dec Dec</td> | Opp W/L P/S Tot Solo A @ Mia L PS @ Jax W PS @ Jax W PS @ Buf L PS @ Bal L PS @ LAC L PS @ Dal W PS @ Ind L PS @ Hou L PS Was P 0 0 Q Ay P 0 0 Q NYG W P 0 0 Onessee Titans T P/S Tot Solo A Q Cle W I I Q Cle W I I Q Ed L I I Q Atl W I I Q | MyL | New York Processe | New Pose | New Parison | New Poince Titans | New Color Note No | No | New Parison | Opp W/L P/S Tot Solo Asst Sk - Yds QBP TFL Int - Yds - TD PD Int QBP Int PD Int | No | No | Note | Note | Dec 1 | Dec 1 | Dec 1 @ Ind W Opp W/L P/S Tot Solo Asst Sk - Yds QBP TFL Int - Yds - TD PD FF FR - Yds SpT Dec 2 Qak W Dec 15 Hou L Dec 22 NO L Dec 22 NO L Dec 22 NO L Dec 22 NO L Dec 23 Qe Hou W PS W | Dec 1 | Dec Dec | Dec Color | Dec 1 | Dec Column Dec | Dec 1 | Opp W L P S Tot Solo Asst Sk - Yds QBP TFL Int - Yds - TD PD FF FR - Yds SpT Dec 2 QBP Q | Opp W | Dec Color Dec De | Dec | Dec 1 | Decided Pick | Decided Pick | Dec | Dec Dec |

| | | | | | JOS | SHU/ | A KA | \LU' | S NF | L ST | ATI | STIC | S | | | | | | |
|-------|------------|----|----|-----|------|------|------|------|------|------|-----|------|------|----|----|-----|------|-----|-----|
| REGU | LAR SEASON | I | | TAC | KLES | | | | | | INT | ERCE | PTIO | NS | | FUN | /BLE | S | |
| Year | Team | GP | GS | Tot | Solo | Asst | Sk | Yds | QBP | TFL | No | Yds | Lg | TD | PD | FF | FR | Yds | SpT |
| 2018 | Tennessee | 5 | 0 | 0 | 0 | 0 | 0.0 | 0.0 | 0 | 0 | 0 | 0 | 0 | 0 | 0 | 0 | 0 | 0 | 4 |
| 2019 | Tennessee | 8 | 0 | 2 | 2 | 0 | 0.0 | 0.0 | 0 | 0 | 0 | 0 | 0 | 0 | 1 | 0 | 0 | 0 | 3 |
| 2020 | Tennessee | 12 | 0 | 6 | 5 | 1 | 0.0 | 0.0 | 0 | 0 | 0 | 0 | 0 | 0 | 0 | 1 | 0 | 0 | 6 |
| NFL T | otals | 25 | 0 | 8 | 7 | 1 | 0.0 | 0.0 | 0 | 0 | 0 | 0 | 0 | 0 | 1 | 1 | 0 | 0 | 13 |
| PLAY | OFFS | | | TAC | KLES | | | | | | INT | ERCE | PTIO | NS | | FUN | /BLE | S | |
| Year | Team | GP | GS | Tot | Solo | Asst | Sk | Yds | QBP | TFL | No | Yds | Lg | TD | PD | FF | FR | Yds | SpT |
| 2019 | Tennessee | 3 | 0 | 0 | 0 | 0 | 0.0 | 0.0 | 0 | 0 | 0 | 0 | 0 | 0 | 0 | 0 | 0 | 0 | 0 |
| NFL T | otals | 3 | 0 | 0 | 0 | 0 | 0.0 | 0.0 | 0 | 0 | 0 | 0 | 0 | 0 | 0 | 0 | 0 | 0 | 0 |
| | | | | | | | | | | | | | | | | | | | |

Single-Game Highs

Tackles - 4 at Baltimore (11/22/20)

Passes Defensed - 1 at Houston (12/29/19)

Forced Fumble - 1 at Denver (9/14/20)

Special Teams Tackles - 3 vs. Chicago (11/8/20)


Additional Statistics

Blocked Field Goal - 1 vs. Kansas City (11/10/19)

Kickoff Returns - 1 for 2 yards vs. Jacksonville (9/20/20)

Additional Playoff Statistics

Special Teams Fumble Recovery - 1 at New England (1/4/20)





TACKLE/GUARD = 6'8" = 321 LBS = COLLEGE: PURDUE ACQUIRED: TRADE (PHI) = 2016 = NFL EXPERIENCE (NFL/TITANS): 9/5

HOMETOWN: CHICAGO HEIGHTS, ILL.

GAMES PLAYED/GAMES STARTED: 101/44 (PLAYOFFS: 5/0)

PRO: The Titans acquired Dennis Kelly in a trade with the Philadelphia Eagles in 2016. The 6-foot-8-inch, 321-pounder provides quality experience and depth along the offensive front, having logged starts at right tackle, left tackle, right guard, left guard and tight end during his NFL career. In his first four seasons in Nashville, he appeared in 58 games with 16 starts. The 2012 fifth-round pick spent his first four NFL campaigns as a member of the Eagles and appeared in 30 games with 15 starts from 2012-15.

CAREER HIGHLIGHTS:

- In 2019, he made his first career start at left tackle and finished the season with four starts at left tackle.
- In Week 12 of the 2019 season against Jacksonville, Kelly caught his first career touchdown on a one-yard reception as an extra tight end.
- In the 2019 AFC Championship at Kansas City, Kelly caught his first postseason touchdown and became the first offensive lineman to catch a touchdown pass in the NFL postseason since the 2014 playoffs.
- In 2018, Kelly saw action in 11 games and logged five starts at right tackle.
- In 2016, Kelly appeared in all 16 games for the first time in his career and recorded six starts in his first campaign in Tennessee.
- In 2012, he started 10 games as a rookie—three starts at right guard and seven starts at right tackle.

TITANS TIDBITS:

- Kelly went back to school during the 2014 offseason to earn his degree in organizational leadership from Purdue, and in May 2019, Kelly received his MBA from the Kelley School of Business at Indiana University.
- Kelly is an avid professional wrestling fan that does not let the opportunity pass him by whenever a live WWE show is in town. He lists the Undertaker as the one person in the world he would like to have dinner with.
- Kelly's brother, Tim, played football at Eastern Illinois and is currently the offensive coordinator for the Houston Texans.
- Kelly's favorite football player growing up was former Titans great Jevon Kearse.
- Kelly claims that the biggest influence on his life and career has been his entire family. "We're a Southside [Chicago] Irish family, so we share a really tight bond and they've inspired me to get to where I am today."

CAREER TRANSACTIONS:

- A native of Chicago Heights, Ill., Kelly was originally selected by the Philadelphia Eagles in the fifth round (153rd overall) of the 2012 NFL Draft.
- Traded by the Eagles to the Titans in exchange for wide receiver Dorial Green-Beckham on Aug. 16, 2016.

SEASON RECAPS:

2020 (13/13 - Tennessee):

- At Denver (9/14), started at right tackle and was a part of an offensive front that allowed the Titans to amass 377 total yards. Member of a line that allowed just one sack on 43 pass attempts.
- Against Jacksonville (9/20), started at right tackle and helped the offense post 354 total yards.
- At Minnesota (9/27), started at right tackle and was a member of an offensive front that allowed the Titans to collect 134 yards on the ground.
- Against Buffalo (10/13), started at right tackle and was a part of an offensive line that blocked for Titans' rushers to gain 139 yards on the ground while not allowing a sack on 28 pass attempts.
- Against Houston (10/18), started at right tackle and helped the offense become the first unit in NFL history to have a passer reach 350 yards (364

by Ryan Tannehill) and a rusher reach 200 yards (212 by Derrick Henry) in a game.

- Against Pittsburgh (10/25), started at right tackle.
- At Cincinnati (11/1), started at right tackle and blocked for Titans' rushers to gain 218 yards on 29 carries.
- Against Chicago (11/8), started at right tackle.
- Against Indianapolis (11/12), started at right tackle and helped open holes for Titans' ball carriers to gain 157 rushing yards on 32 carries (4.9 avg.).
- At Baltimore (11/22), started at right tackle and helped open holes for Titans' ball carriers to gain 173 yards on the ground.
- At Indianapolis (11/29), started at right tackle and blocked for Titans' rushers to gain 229 yards on 45 carries. Member of an offensive front that allowed just one sack on 22 pass attempts.
- Against Cleveland (12/6), started at right tackle in his 100th regular season contest.
- At Jacksonville (12/13), started at right tackle and helped open holes for Titans' rushers to gain 249 yards on the ground, including a 215-yard performace by Derrick Henry.

2019 (15/4, 3/0 - Tennessee): Saw action in 15 games with four starts at left tackle and helped Derrick Henry lead the NFL with 1,540 rushing yards. Collected his first career touchdown, a one-yard catch, against Jacksonville (11/24/19). Played as a reserve in all three postseason contests and notched a one-yard touchdown reception at Kansas City (1/19/20).

- At Cleveland (9/8), started at left tackle and opened holes for Titans' ball carriers to gain 123 yards on the ground.
- Against Indianapolis (9/15), started at left tackle. Recovered a Marcus Mariota fumble in the second quarter.
- At Jacksonville (9/19), started at left tackle.
- At Atlanta (9/29), started at left tackle and was a part of an offensive front that did not allow a sack on 27 pass attempts, while opening holes for Titans' ball carriers to gain 138 yards on the ground.
- Against L.A. Chargers (10/20), entered the game as a reserve at right tackle in the first guarter and helped the offense amass 403 total yards.
- Against Tampa Bay (10/27), saw action on special teams and limited snaps at left guard.
- Against Jacksonville (11/24), saw action as a reserve at left tackle and as an extra tight end where he hauled in a one-yard touchdown. Extended the Titans' lead to 14-3 with a one-yard touchdown catch early in the third quarter.
- At Indianapolis (12/1), played as a reserve on special teams and saw limited snaps as a reserve at left tackle.
- At Kansas City (1/19), saw action as an extra tackle and hauled in a goalline touchdown reception. Increased the Titans lead to 17-7 with a one-yard touchdown grab in the second stanza. Became the first offensive lineman to catch a touchdown pass in the NFL postseason since the 2014 playoffs.

2018 (11/5 - Tennessee): Played in 11 games with five starts at right tackle. Was inactive for four games and did not play in another contest.

- At Miami (9/9), started at right tackle and was a member of an offensive front that did not allow a sack on 38 pass attempts.
- At Los Angeles Chargers in London (10/21), entered the game at right guard late in the fourth quarter after Josh Kline suffered an injury.
- At Dallas (11/5), saw action at right tackle at the beginning of the second half after Jack Conklin left the remainder of the game with an injury.
- Against New England (11/11), started at right tackle and was a part of an offensive front that opened holes for Titans' rushers to gain 150 yards on the ground.

- Against Jacksonville (12/6), played as a reserve at both right tackle and left tackle in the contest.
- At N.Y. Giants (12/16), started at right tackle and helped block for Titans' rushers to amass 215 yards, including a 170-yard performance by Derrick Henry.
- Against Indianapolis (12/30), started at right tackle and was a member of an offensive front that did not allow a sack on 29 pass attempts.

2017 (16/1, 2/0 - Tennessee): Played in all 16 games with one start as an extra tight end. Saw action as a reserve in his first two career postseason contests.

- At Jacksonville (9/17), played as a reserve as an extra tight end and helped open holes for a rushing attack that amassed 179 yards on 36 carries (5.0 avg.).
- At Houston (10/1), started as an extra tight end as the team opened the game in a jumbo package.
- At Miami (10/8), saw significant action at left tackle after Taylor Lewan left the game in the second quarter with an injury.
- Against Cincinnati (11/12), saw action as a reserve as an extra tight end and helped open holes for Titans' rushers to gain 180 yards on the ground.
- At Arizona (12/10), saw significant action as a reserve at left tackle after Taylor Lewan left the game in the second quarter with an injury.
- Against Jacksonville (12/31), saw action as a reserve as an extra tight end and for a series at left tackle when Taylor Lewan left the game briefly with an injury.
- At Kansas City (1/6), played limited snaps as a reserve on special teams in his first career postseason game.
- At New England (1/13), saw significant action at right tackle after Jack Conklin left the game in the first quarter with an injury.

2016 (16/6 - Tennessee): Played in all 16 games with six starts as an extra tight end in his first season with the Titans. Helped open holes for the NFL's third-ranked rushing attack which averaged 136.7 rush yards per game.

- At Houston (10/2), saw limited action as a reserve at right tackle when Jack Conklin left the game briefly with an injury.
- Against Cleveland (10/16), made his first Titans start as an extra tight end.
- Against Indianapolis (10/23), started as an extra tight end and saw 11 snaps in that role.
- Against Jacksonville (10/27), played as a reserve as an extra tackle and helped open holes for Titans' ball carriers to accumulate 214 yards on the ground.
- Against Green Bay (11/13), entered the game at left tackle early in the first quarter after Taylor Lewan was disqualified for contacting an official. Blocked for an offense that amassed 446 total yards and six touchdowns in a 47-25 victory against the Packers.
- At Indianapolis (11/20), started as an extra tight end. Played left tackle in the fourth quarter after Taylor Lewan left the game with an injury.
- At Chicago (11/27), started as an extra tight end and helped block for Titans' ball carriers to gain 149 yards on the ground.
- Against Denver (12/11), saw action as a reserve as an extra tight end and helped open holes for Titans' rushers to amass 180 rushing yards on 42 carries in a 13-10 victory over the Broncos.
- At Kansas City (12/18), played as a reserve as an extra tight end and helped pave the way for Titans' ball carriers to gain 148 yards on the ground.

2015 (14/2 - Philadelphia): Appeared in a career-high 14 games with two starts at right tackle.

2014 (3/3 - Philadelphia): Started three games for the Eagles, two at left guard and one at right guard. Was inactive for 13 contests.

• At Indianapolis (9/15), started at left guard for the first time in his career, filling in for an injured Evan Mathis

2013 (0/0 - Philadelphia): Was inactive for all 16 contests.

2012 (13/10 - Philadelphia): Played in 13 games with 10 starts as a rookie. Made three starts at right guard and seven starts at right tackle. Did not play in three contests.

- Against Atlanta (10/28), made his first-career start at right guard.
- At Washington (11/18), started at right tackle for the first time in his career.

- Spent four seasons (2008-11) at Purdue and appeared in 42 career games, including starts in 37 consecutive games.
- Named the team's Bob Griese Offensive Most Valuable Player in both 2010 and 2011.
- Was a team co-captain and offensive MVP as a senior in 2011. Selected an All-Big Ten honorable mention choice by the conference's coaches and media. With Kelly anchoring the left tackle spot, the 2011 Boilermaker line cleared the way for a running game that produced 11 100-yard rushing games in 13 contests, including 393 yards against Southeast Missouri and 265 yards against Western Michigan in the Little Caesars Pizza Bowl.
- Named the team MVP on offense as a junior in 2010. Started in all 12 games and helped anchor an offensive line that blocked for a school-record five consecutive games with 200-plus rushing yards. Earned All-Big Ten honorable mention and Academic All-Big Ten accolades as a junior.
- Started at left tackle in all 12 games as a sophomore in 2009 and garnered Academic All-Big Ten honors.
- Appeared in five games as a reserve during his freshman campaign in 2008.
- Graduated with a degree in organizational leadership and supervision from Purdue.

PERSONAL .

- Married to Jerianna with daughters Eden, Isla and Emilia. They own two dogs, Harley and Sanford.
- Attended Marian Catholic (Chicago Heights, III.) High School, where he was a three-year starter at tight end. Named All-area and team captain as senior and honorable mention all-area his junior year.
- · Also played basketball in high school.
- Follow Kelly on Twitter and Instagram at @DennisKelly67.
- List of favorites: (movies) "Inception," "Boondock Saints" and "The Dark Knight" trilogy; (TV show) "How I Met Your Mother"; (book) *To Kill A Mockingbird*; (meal) his dad's spaghetti; and (musical artists) Killswitch Engage and Breaking Benjamin.
- Born Dennis Andrew Kelly on Jan. 16, 1990 in Chicago Heights, Ill.

COLLEGE:

DENNIS KELLY'S NFL STATISTICS

| REGUL | LAR SEASON | | | |
|--------|--------------|-----|----|--|
| Year | Team | GP | GS | |
| 2012 | Philadelphia | 13 | 10 | |
| 2013 | Philadelphia | 0 | 0 | |
| 2014 | Philadelphia | 3 | 3 | |
| 2015 | Philadelphia | 14 | 2 | |
| 2016 | Tennessee | 16 | 6 | |
| 2017 | Tennessee | 16 | 1 | |
| 2018 | Tennessee | 11 | 5 | |
| 2019 | Tennessee | 15 | 4 | |
| 2020 | Tennessee | 13 | 13 | |
| NFL To | otals | 101 | 44 | |

PLAYOFFS

| Year | Team | GP | GS | |
|-------|-----------|----|----|--|
| 2017 | Tennessee | 2 | 0 | |
| 2019 | Tennessee | 3 | 0 | |
| NFL T | otals | 5 | 0 | |

Starts Breakdown:


2012 - RG 3, RT 7; 2014 - LG 2, RG 1; 2015 - RT 2; 2016 - TE 6; 2017 - TE 1; 2018 - RT 5; 2019 - LT 4; 2020 - RT 13

Additional Career Statistics

Receptions - 1-yard touchdown vs. Jacksonville (11/24/19) Fumble Recovery - 2 (2015), 1 (2019) Tackles - 1 (2016)

Additional Playoff Statistics

Receptions - 1-yard touchdown at Kansas City (1/19/20)





PUNTER • 6'2" • 214 LBS • COLLEGE: TOLEDO

ACQUIRED: WAIVERS - 2009 (DEN) • NFL EXPERIENCE (NFL/TITANS): 13/12

HOMETOWN: GRAND ISLAND, N.Y.

GAMES PLAYED/GAMES STARTED: 202/0 (PLAYOFFS: 5/0)



Pro Bowl: 2017, 2018, 2019



Captain: 2020

PRO: Since joining the Titans in 2009, Brett Kern has placed his name at the very top of most of the franchise's leaderboards at his position. At the end of the 2019 campaign, he ranked as the team's all-time career leader in gross punting average (45.9 yards), net punting average (40.8) and punts placed inside the 20 (333). He punted 839 times in a Titans uniform from 2009-2019, second all-time for the franchise (861 by Craig Hentrich). Kern owns the top eight net punting seasons in franchise history and six of the team's top eight gross punting seasons. His 170 consecutive games played (regular season) at the conclusion of 2019 ranked second in team history behind only Bruce Matthews' 232 consecutive contests. while his 170 total games ranked sixth in franchise annals and were the most in the organization's "Titans era" (1999-2019). He was named to three consecutive Pro Bowls (2017-19) and earned first-team Associated Press All-Pro honors for the first time in 2019. Kern also has served as the team's holder on field goal and extra point attempts for his entire tenure. The University of Toledo product was acquired by the Titans during the 2009 season when he was claimed off waivers from the Denver Broncos.

CAREER HIGHLIGHTS:

- In 2019, Kern was named to the Pro Bowl for the third consecutive season, and he earned first-team Associated Press All-Pro honors for the first time in his career. His 37 punts inside the 20 led the NFL, and his 43.1yard net average ranked second in team history.
- In 2018, Kern was named to the Pro Bowl for the second consecutive season. His 39 punts inside the 20-yard line on 74 attempts established a franchise record and a career high. He finished the season with a careerlong streak of 16 consecutive punts placed inside the 20, including every punt in the final three games of the season.
- In 2017, Kern's gross punting average (49.7) ranked eighth in NFL history and was the highest of any player since 2012. His net punting average (44.6) ranked second in NFL history. He was named to his first career Pro Bowl and was selected second-team Associated Press All-Pro after leading the NFL with a career-high and franchise-best 49.7 gross average and a career-best and franchise-high 44.6 net average.
- In 2016, Kern placed 41.6 percent of his punts inside the opponent's 20-yard line (32 of 77), which at the time ranked second in his career (42.2 in 2009).
- In 2015, Kern launched a career-high tying 88 punts to become the second-leading punter (career punts) in franchise history. He placed a then-career-high 34 punts inside the 20 with only one touchback (career low). He also accomplished a first-of-its-kind feat, becoming the first punter in NFL history to record 80 or more punts, a net average of 40 yards, and one or zero touchbacks in a single season.
- In 2014, Kern booted 88 total punts for a gross average of 46.8 yards and a net average of 40.8 yards, which broke his own single-season team record (40.4-yard net average in 2012).
- In 2013, Kern established then-career benchmarks with 32 punts inside the 20-yard line and only two touchbacks.
- Kern arguably had his most productive season in 2012 when he ranked fifth in the AFC with what at the time was a franchise record and career-best 47.6 gross punt average. He also finished ninth in the AFC with a then-franchise record 40.4 net punting average.
- In 2009, Kern's combined average of 45.5 yards per punt with the Titans and Broncos ranked eighth in the NFL.
- In 2008, Kern ranked fifth in the league with a 46.7-yard punting average and was named to the All-Rookie team by Pro Football Weekly/PFWA and the Sporting News.

TITANS TIDBITS:

- Kern's father, Cal, is a former professional soccer goalie.
- Kern is an avid golfer that sports a +1 handicap. He picked the game up late in his high school years and caddied for three summers at Inverness Golf Club while in college. The course is located in Toledo, Ohio, and has hosted PGA and NCAA Championships. In 2011, Kern competed in The Vinny, a local golf fundraising tournament hosted by singers Vince Gill and Amy Grant, and finished fourth in the event.

CAREER TRANSACTIONS:

- The Grand Island, N.Y., native was originally signed by the Denver Broncos as a rookie free agent on April 28, 2008.
- · Claimed by the Titans off waivers from the Broncos on Oct. 27, 2009.

SEASON RECAPS:

2020 (10/0 - Tennessee): Became the seventh player in franchise history to play in 12 seasons with the organization. Ranks as the franchise's all-time leader with 870 punts. Has appeared in 180 games with the Titans, which ranks fourth on the team's all-time career games played list. Has registered 12 punts of 50 or more yards in 2020. Passed Craig Hentrich (177 games) for fourth place on the franchise's career games played list at Indianapolis (11/29/20). Set a franchise record and a career-high with a 60.5-yard gross average against Pittsburgh (10/25/20). Appeared in his 200th NFL regular season game and became the franchise's all-time leader in punts at Indianapolis (11/29/20).

- At Denver (9/14), punted four times for 204 yards (51.0 avg.) with a long punt of 66 yards. Placed a 41-yard punt that was fair caught at the Denver 11-yard line in the opening stanza. Flipped field position by booming a 66-yard punt to the Denver three-yard line early in the second quarter.
- Against Jacksonville (9/20), punted three times for 122 yards (40.7 avg.) with all three kicks placed inside the 15-yard line. Pinned the Jaguars deep in their own territory with a 34-yard punt that was downed by Chris Milton at the Jacksonville six-yard line early in the second quarter. Boomed a 56-yard punt to the Jaguars' 15-yard line in the final quarter. Placed a 31-yard punt that was fair caught at the 11-yard line in the final stanza.
- At Minnesota (9/27), punted three times for 143 yards (47.7 avg.) with one kick placed inside the 20-yard line. Boomed a 59-yard punt that just made the end zone corner for a touchback late in the second quarter. Placed a 40-yard punt that was fair caught at the Vikings' 12-yard line in the third stanza.
- Against Buffalo (10/13), punted three times for 128 yards (42.7 avg.) with all three punts placed inside the 10-yard line. Boomed a 55-yard punt to the Bills 10-yard line in the opening quarter. Placed a 32-yard punt that was fair caught at the Bills' nine-yard line in the second stanza. Pinned the Bills deep in their own territory with a 41-yard punt that was downed by Chris Milton at the Buffalo three-yard line in the third quarter.
- Against Houston (10/18), punted once for 54 yards, his fewest punts in a game since he punted once at Dallas (11/5/18). Boomed a 54-yard punt to the Texans' 20-yard line with no return early in the first quarter.
- Against Pittsburgh (10/25), recorded four punts for 242 yards, establishing a franchise record and career-high 60.5 gross avg. with one kick placed inside the 20-yard line. His 60.5-yard gross average ranked third in the NFL since 1970.
- At Cincinnati (11/1), punted twice for 72 yards with one kick placed inside the 20-yard line.
- At Indianapolis (11/29), returned to the lineup for his 200th career regular season contest and punted four times for 160 yards (40.0 avg.) with all four kicks placed inside the 20-yard line. Passed Craig Hentrich (861 punts) for the most punts in franchise history. Nailed a 47-yard punt that went out of

bounds at the Colts' 12-yard line in the second quarter. Boomed a 48-yard punt that went out of bounds at the Colts' eight-yard line in the third stanza. Placed a 32-yard punt that was fair caught at the Indianapolis' 13-yard line in the third quarter. Pinned the Colts deep in their own territory with a 33-yard punt to the Indianapolis' six-yard line in the fourth quarter.

- Against Cleveland (12/6), punted three times for 138 yards (46.0 avg.) with a 45.7 net avg. and a long punt of 54 yards.
- At Jacksonville (12/13), punted four times for 165 yards (41.3 avg.) with four kicks placed inside the 20-yard line. Pinned the Jaguars deep in their own territory with a 37-yard punt to the Jacksonville 13-yard line late in the first quarter. Boomed a 50-yard punt to the Jaguars' 12-yard line on the first play of the fourth quarter.

2019 (16/0, 3/0 - Tennessee): Named first-team All-Pro by the Associated Press. Selected to his third career Pro Bowl. Led the NFL with 37 kicks placed inside the 20-yard line. Led the AFC with a 47.1 gross avg. and ranked third in the AFC with a 43.1 net avg. Saw action in all 16 games for the 12th consecutive season and punted 78 times for 3,672 yards (47.1 avg.). Completed one of two passes for 11 yards and rushed once for no gain. Played in all three postseason contests and punted 15 times for 729 yards (48.6 avg.). Completed his only postseason pass for 28 yards. Registered 39 punts of 50 or more yards in 2019. Tied the NFL record with eight punts placed inside the 20 at Denver (10/13/19). Became the second player in franchise history to reach 800 career punts with the team at Denver (10/13/19).

- At Cleveland (9/8), punted six times for 277 yards (46.2 avg.) with three kicks placed inside the 20-yard line. Pinned the Browns deep in their own territory with a 46-yard punt that was downed at the Cleveland seven-yard line late in the opening stanza. Flipped field position with a massive 70-yard punt that was downed at the Browns' three-yard line and led to Cameron Wake's safety of Baker Mayfield two plays later.
- At Atlanta (9/29), punted five times for 225 yards (45.0 avg.) with all five kicks placed inside the 20-yard line. It was the seventh time in his career he placed at least five punts inside the 20 in a game. Boomed a 53-yard punt that went out of bounds at the Falcons' 10-yard line early in the second quarter. Pinned Atlanta deep in their own territory with a 50-yard punt that went out of bounds at the Falcons' five-yard line in the third stanza. Placed a 39-yard punt that went out of bounds at the Atlanta 10-yard line late in the third quarter. Pinned the Falcons' at their two-yard line with a 33-yard punt that was downed by Beau Brinkley late in the final quarter.
- At Denver (10/13), punted nine times for 424 yards (47.1 avg.) with a career-best eight kicks placed inside the 20-yard line. Tied the NFL record with eight punts placed inside the 20 in a game. Flipped field position with a 61-yard punt to the Broncos' seven-yard line in the first quarter. Pinned the Broncos deep in their own territory with a 40-yard punt to the Denver 10-yard line in the third quarter. Nailed a 57-yard punt out of bounds at the Denver 15-yard line in the third stanza. Placed a 38-yard punt that was downed by LeShaun Sims at the Broncos' three-yard line in the final quarter.
- Against L.A. Chargers (10/20), punted twice for 84 yards with both kicks being placed inside the 20-yard line. Extended the Titans' opening scoring drive with an 11-yard pass to Kevin Byard on the fake punt on fourth-andeight in the opening stanza.
- Against Tampa Bay (10/27), punted five times for 248 yards (49.6 avg.) with one kick placed inside the 20-yard line. Had one rush for zero yards on a fake field goal. Flipped field position with a 61-yard punt to the Tampa Bay 15-yard line in the third stanza.
- Against Kansas City (11/10), punted four times for 204 yards (51.0 avg.) with two kicks inside the 20-yard line. His 49.8-yard net average was the second-highest net average of his career and tied for the second-highest net average in franchise history. Pinned the Chiefs deep in their own territory with a 41-yard punt that was fair caught at the Kansas City eight-yard line late in the opening stanza. Boomed a 56-yard punt to the Chiefs' four-yard line late in the second quarter. Flipped field position with a 65-yard punt to the Kansas City 18-yard line early in the third quarter.
- At Indianapolis (12/1), punted five times for 244 yards (48.8 avg.) with four kicks placed inside the 20-yard line. Pinned the Colts deep in their own territory with a 31-yard punt that was fair caught at the 10-yard line in the second quarter. Boomed a 48-yard punt that downed at the Indianapolis six-yard line late in the second stanza. Flipped field position by blasting a 63-yard punt late in the third quarter. Placed a 37-yard punt that was fair caught at the Colts' 10-yard line in the final quarter.
- At New England (1/4), punted six times for 275 yards (45.8 avg.) with four kicks placed inside the 20-yard line. Pinned the Patriots deep in their own territory with a 44-yard punt to the New England 13-yard line in the third

- quarter. Placed a 36-yard punt that was downed at the Patriots' seven-yard line in the third quarter. Boomed a 58-yard punt that rolled dead at the New England one-yard line late in the fourth quarter.
- At Baltimore (1/11), punted six times for 315 yards (52.5 avg.) with a touchback. Placed a 32-yard punt to the Ravens' 12-yard line early in the fourth quarter.
- At Kansas City (1/19), punted three times for 139 yards (46.3 avg.) with one kick placed inside the 20-yard line. Flipped field position with a 53-yard punt to the Kansas City 12-yard line in the fourth quarter. Extended the Titans' final touchdown drive with a 28-yard pass to Amani Hooker on a fake punt in the fourth quarter.

2018 (16/0 - Tennessee): Named to his second consecutive Pro Bowl. Named to the PFWA's All-AFC team. Ranked second in the AFC with a 47.1 gross avg. Ranked second in the AFC with a 41.7 net avg. Set a career-high with 39 punts placed inside the 20-yard line, including a career-best 16 consecutive punts inside the 20 to conclude the season. Punted 74 times for 3,483 yards and collected a special teams tackle. Registered 34 punts of 50 or more yards.

- At Miami (9/9), punted four times for 179 yards (44.8 avg.) with four kicks placed inside the 20-yard line. Flipped field position with a 55-yard punt to the Dolphins' 18-yard line in the second stanza.
- Against Houston (9/16), punted five times for 261 yards (52.2 avg.) with one kick placed inside the 20-yard line. Flipped field position by booming a season-long 62-yard punt to the Texans' seven-yard line early in the third quarter.
- Against Philadelphia (9/30), punted five times for 254 yards (50.8 avg.) with two kicks placed inside the 10-yard line. Registered his first career tackle with a key stop along the sideline in the fourth quarter. Pinned the Eagles deep in their own territory twice in the second quarter with a 48-yard kick that was downed at the Philadelphia five-yard line and a 49-yarder that rolled out of bounds at the Philadelphia three-yard line.
- At Los Angeles Chargers in London (10/21), punted twice for 103 yards (51.5 avg.) with a long of 54 yards. Appeared in his 145th consecutive game with the Titans, the fourth longest streak in franchise history.
- Against New England (11/11), punted five times for 241 yards (48.2 avg.) with two kicks placed inside the 20-yard line. Pinned the Patriots deep in their own territory with a 36-yard punt that was fair caught at the New England nine-yard line in the second quarter. With his 147th consecutive game in a Titans uniform, he passed Craig Hentrich (146) and tied Robert Brazile for third place on the franchise's all-time consecutive games played list.
- At Indianapolis (11/18), punted six times for 296 yards (49.3 avg.) with three kicks placed inside the 20-yard line. Moved into second place on the team's consecutive games played list (148) trailing only Bruce Matthews (232).
- Against Jacksonville (12/6), punted twice for 118 yards (59.0 avg.) with one kick placed inside the 20-yard line. Flipped field position and tied his season long with a 63-yard punt to the Jaguars' 25-yard line in the second quarter. Pinned the Jaguars deep in their own territory with a 56-yard punt to the Jacksonville five-yard line early in the fourth quarter.
- At N.Y. Giants (12/16), punted five times for 220 yards (44.0 avg.) with all five kicks placed inside the 20-yard line on a rainy and windy day.
- Against Washington (12/22), punted four times for 169 yards (42.3 avg.) with all four kicks placed inside the 20-yard line. With his 152nd game in a Titans uniform, passed Benji Olson (152) for ninth place on the team's all-time games played list. Pinned Washington' deep in its own territory with a 40-yard punt to the Washington seven-yard line late in the first quarter. Placed a 49-yard punt that was downed at the' seven-yard line early in the third quarter. Launched a 50-yard punt that went out of bounds at the' 15-yard line with less than 20 seconds to play in the fourth quarter.
- Against Indianapolis (12/30), punted six times for 272 yards (45.3 avg.) with all six kicks placed inside the 20-yard line. Finished the season with 16 consecutive kicks placed inside the 20-yard line. Pinned the Colts deep in their own territory with a booming 58-yard punt that went out of bounds at the Indianapolis 10-yard line in the opening stanza. Set up the Titans' defensive touchdown by plaing a 56-yard punt that was downed at the Colts' six-yard line in the second quarter. Nailed a 54-yard punt to the Indianapolis seven-yard line in the third stanza.

2017 (16/0, 2/0 - Tennessee): Named to his first career Pro Bowl and was selected second-team Associated Press All-Pro. Led the NFL with a career-high and franchise-best 49.7 gross average and a career-best and franchise-high 44.6 net average. His gross punting average ranked eighth in NFL history and was the highest of any player since 2012. His

net punting average ranked second in NFL history. Registered 42 punts of 50 or more yards in 2017. Posted a career-best 56.8 gross punt average against Seattle (9/24/17). Notched a career-high 50.2 net punt average at Miami (10/8/17). Played in his 150th career game against Indianapolis (10/16/17). Played in his 136th consecutive game with the Titans at San Francisco (12/17/17) and in doing so, passed former linebacker Keith Bulluck (135) and former defensive end Elvin Bethea (135) for fifth place in franchise history for consecutive games played.

- Against Seattle (9/24), punted six times for 341 yards for a career-best 56.8 gross punt average. Boomed three punts of 60 or more yards and placed two kicks inside the 20-yard line. Flipped field position by nailing a 62-yard punt to the Seattle two-yard line in the first quarter.
- At Houston (10/1), punted five times for 246 yards (49.2 avg.) with one kick placed inside the 20-yard line. Flipped field position with a 54-yard punt to the Texans' 14-yard line in the third stanza.
- At Miami (10/8), tied a career-high with 10 punts for a career-best 549 yards (54.9 avg.) while setting a single-game career mark with a 50.2 net avg. Placed four punts inside the 20-yard line. Flipped field position with a 60-yard punt to the Dolphins' 10-yard line in the first quarter. Pinned the Dolphins deep in their own territory with a 48-yard punt that was downed at the Miami three-yard line in the opening stanza. Nailed a 58-yard punt that was fair caught at the Dolphins' 13-yard line in the second stanza. Boomed a season-long 71-yard punt from deep in his own end zone in the third quarter.
- At Cleveland (10/22), punted four times for 208 yards (52.0 avg.) with two kicks placed inside the 20-yard line. Flipped field position with a 55-yard punt to the Browns' 12-yard line in the first quarter. Pinned the Browns deep in their own territory with a 58-yard punt to the Cleveland nine-yard line late in the fourth quarter.
- Against Baltimore (11/5), punted five times for 256 yards (51.2 avg.) with three kicks placed inside the 20-yard line. Pinned the Ravens deep in their own territory with a 56-yard punt that was downed at the Baltimore six-yard line. Placed a 41-yard punt that was fair caught at the Ravens' nine-yard line in the third quarter.
- Against Cincinnati (11/12), punted six times for 339 yards (56.5 avg.) with a season-long kick of 74 yards, the second-longest kick of his career.
 Flipped field position with a pair of punts (74, 66) in the final stanza.
- At Arizona (12/10), punted six times for 313 yards (52.2 avg.) with two kicks placed inside the 20-yard line. Flipped field position by nailing a 54-yard punt that went out of bounds at the Arizona 12-yard line early in the second quarter.
- At San Francisco (12/17), punted twice for 111 yards (55.5 avg.) with one kick placed inside the 20-yard line. Played in his 136th consecutive game with the Titans. In doing so, he passed former linebacker Keith Bulluck (135) and former defensive end Elvin Bethea (135) for fifth place in franchise history for consecutive games played. Flipped field position with a 59-yard punt that was downed at the San Francisco 13-yard line in the fourth quarter.
- Against Jacksonville (12/31), punted nine times for 383 yards (42.6 avg.) with four kicks placed inside the 20-yard line. Flipped field position with a 70-yard punt to the Jaguars' two-yard line in the third quarter.
- At Kansas City (1/6), punted three times for 131 yards (43.7 avg.) with two kicks placed inside the 20-yard line in his first career postseason game. Flipped field position by booming a 57-yard punt in the first stanza.

2016 (16/0 - Tennessee): Punted 77 times for 3,402 yards (44.2 avg.) with 32 kicks placed inside the 20-yard line. Registered 19 punts of 50 or more yards.

- At Detroit (9/18), punted three times for 142 yards (47.3 avg.) with one kick placed inside the 20-yard line. Pinned the Lions deep in their own territory with a 37-yard punt that was downed by Cody Riggs at the Lions' one-yard line in the second stanza.
- Against Oakland (9/25), punted six times for 311 yards (51.8 avg.) with three kicks placed inside the 20-yard line. Pinned the Raiders deep in their own territory with a 53-yard punt that was fair caught at the Oakland seven-yard line. Boomed a 40-yard punt that was fair caught at the Raiders' nine-yard line in the second quarter. Pinned the Raiders deep in their own territory with a booming 62-yard punt that went out of bounds at the Oakland 10-yard line in the third quarter.
- Against Cleveland (10/16), punted five times for 225 yards (45.0 avg.) with three kicks placed inside the 20-yard line. Pinned the Browns deep in their own territory with a 29-yard punt that was fair caught at the Cleveland eight-yard line in the second quarter. Launched a 52-yard punt that was downed at the Browns' 11-yard line in the second stanza. Flipped field position with a 46-yard punt that was fair caught at the Browns' six-yard line

in the third quarter.

- Against Indianapolis (10/23), punted four times for 188 yards (47.0 avg.) with three kicks placed inside the 20-yard line. Pinned the Colts deep in their own territory with a 29-yard punt that was downed at the Indianapolis seven-yard line in the second quarter. Boomed a 48-yard punt that was downed at the Colts' seven-yard line in the second quarter. Flipped field position with a 62-yard punt in the third quarter.
- Against Green Bay (11/13), punted four times for 166 yards (41.5 avg.).
 Forced a Trevor Davis muffed punt that was recovered by LeShaun Sims in the second quarter.
- At Chicago (11/27), punted four times for 177 yards (44.3 avg.) with two kicks placed inside the 20-yard line. Pinned the Bears deep in their own territory with a 44-yard punt that was fair caught at the Chicago 11-yard line.
- Against Denver (12/11), punted a season-high seven times for 308 yards (44.0 avg.) with three kicks placed inside the 20-yard line. Nailed a 43-yard punt that was fair caught at the Denver six-yard line late in the first stanza. Pinned the Broncos deep in their own territory late in the fourth quarter with a 47-yard punt that was downed by Tre McBride at the Denver two-yard line.
- At Kansas City (12/18), punted four times for 142 yards (35.5 avg.) and limited Tyreek Hill to just three return yards on three punt returns.
- Against Houston (1/1), punted five times for 211 yards (42.2 avg.) with a season-high five punts placed inside the 20-yard line. Boomed a 48-yard punt that went out of bounds at the Houston 10-yard line in the second quarter.

2015 (16/0 - Tennessee): Totaled 88 punts (tied for fifth place in franchise history), a 47.4-yard gross average (second in franchise history), a 40.3 net average (third in franchise history), a career-high 34 punts inside the 20 (third in franchise history) and only one touchback (career low). Accomplished a first-of-its-kind feat, becoming the first punter in NFL history to record 80 or more punts, a net average of 40 yards, and one or zero touchbacks in a single season. Boomed 42 punts of 50 or more yards in 2015. Placed a career-high seven punts inside the 20-yard line against Houston (12/27/15), which also qualified as the most ever recorded for the franchise (statistic tracked since 1976) and the most by any NFL punter in 2015. The seven punts inside the 20 also tied for the third-highest total in any NFL game since 1976. On his third punt of the day against Houston (12/27/15), passed Jim Norton (522) for second place on the franchise's all-time career punting list. Registered four punts at Tampa Bay (9/13/15) and became the third player in franchise history to reach 450 punts in a Titans/Oilers uniform.

- At Tampa Bay (9/13), punted four times for 189 yards (47.3 avg.) with one kick placed inisde the 20-yard line. Boomed a 57-yard punt in the second quarter. Pinned the Browns deep in their territory with a 38-yard punt that was downed at the two-yard line in the third quarter.
- Against Atlanta (10/25), punted seven times for 305 yards (43.6 avg.) with five kicks placed inside the 20-yard line. Pinned Atlanta deep in their own territory with a 36-yard punt that was fair caught at the Falcons' 12-yard line. Boomed a 54-yard punt that was fair caught at the Falcons' 15-yard line. Placed a 39-yard punt that was fair caught at the Atlanta 11-yard line in the second quarter. Pinned the Falcons deep in their own territory with a 38-yard punt that went out of bounds at the Atlanta 12-yard line.
- At Houston (11/1), posted seven punts for 349 yards (49.9 avg.) with three kicks placed inside the 20-yard line and a 45.9 net avg. Six of his seven punts went at least 50 yards or pinned the Texans inside the 20. Pinned the Texans deep in their territory with a 39-yard punt that was fair caught at the Houston 10-yard line in the second quarter. Boomed a 55-yard punt that went out of bounds at the Texans' seven-yard line.
- At Jacksonville (11/19), appeared in his 100th game with the Titans and punted five times for 226 yards (45.2 avg.) with two kicks placed inside the 20-vard line.
- At New England (12/20), punted five times for 272 yards (54.4 avg.) with one kick placed inside the 20-yard line. Boomed a 61-yard punt that Danny Amendola later fumbled setting up the Titans' first scoring drive. Boomed a 56-yard punt that went out of bounds at the Patriots' six-yard line in the third quarter.
- Against Houston (12/27), punted a season-high nine punts for 427 yards (47.4 avg.) with a career-high seven kicks placed inside the 20-yard line. Boomed a 58-yard punt to the Texans' six-yard line in the first quarter. Pinned the Texans deep in their own territory with a 31-yard punt that went out of bounds at the Houston five-yard line. Blasted a 59-yard punt to the Texans' six-yard line in the fourth quarter. On his third punt of the day, passed Jim Norton (522) for second place on the franchise's all-time career

punting list.

 At Indianapolis (1/3), punted six times for 300 yards (50.0 avg.) with two kicks placed inside the 20-yard line. Pinned the Colts deep in their own territory with a 51-yard punt to the Indianapolis nine-yard line in the opening stanza. Boomed a 52-yard punt that was fair caught at the Colts' eight-yard line in the third quarter.

2014 (16/0 - Tennessee): Appeared in all 16 games and set a franchise record with a 40.8 net punt average. Punted career-high 88 times for career-best 4,118 yards (46.8 avg.) with 28 kicks placed inside the opponents' 20-yard line. His 46.8 gross average was the third-highest of his career. Boomed 37 punts of 50 or more yards in 2014. Notched a 48.8-yard net average at Baltimore (11/9/14), the third best of his career and the fourth best in team history. Notched a career-long and franchise-tying long 79-yard punt against Indianapolis (12/28/14).

- At Kansas City (9/7), punted six times for 304 yards with three kicks placed inside the 20-yard line. Boomed a 63-yard punt in the first quarter and nailed a 56-yard punt that forced the returner out of bounds at the Chiefs' two-yard line in the second quarter. His 50.7 gross average was his highest since Dec. 30, 2012 (51.0 against Jacksonville), and his 63-yard punt was his longest since a 63-yarder on Sept. 22, 2013 against the Chargers.
- At Indianapolis (9/28), saw action in his 100th career regular season game and punted six times for 265 yards (44.2 avg.) with two kicks placed inside the 20-yard line. Pinned the Colts deep in their own territory with a 35-yard punt that was fair caught at the Indianapolis nine-yard line in the third quarter.
- Against Jacksonville (10/12), punted five times for 249 yards (49.8 avg.) with three kicks placed inside the 20-yard line. Flipped field position by booming a 69-yard punt in the fourth quarter. It was the third-longest punt of his career and his longest since Dec. 2, 2012 against the Houston Texans (70 yards).
- Against Houston (10/26), totaled six punts for a 51.7-yard gross average and a 48.7 net average with two punts placed inside the 20. His net average at the time was the third best of his career and the fourth best in team history (minimum four punts). In the third quarter, he booted a punt that went 62 yards and pinned the Texans on their own two-yard line. His six punts gave him 400 total punts in a Titans uniform. He became the fourth player in franchise history to reach 400 punts, joining Craig Hentrich (861), Jim Norton (519) and Cliff Parsley (429).
- At Baltimore (11/9), punted eight times for 414 yards (51.8 avg.) with a 48.8 net avg. His 48.8-yard net average was the third best of his career and the fourth best in team history. Boomed a 58-yard punt to the Ravens' 18-yard line in the fourth quarter.
- Against N.Y. Giants (12/7), punted six times for 284 yards (47.3 avg.).
 In the third quarter, recorded the 500th punt of his seven-year NFL career.
 He also moved past Cliff Parsley (431 career punts) for third place on the team's all-time career punts list.
- Against N.Y. Jets (12/14), punted six times for 295 yards (49.2 avg.) with three kicks placed inside the 20-yard line. Pinned the Jets deep in their own territory with a 49-yard punt that was fair caught at the New York sevenyard line in the second quarter. Placed a 38-yard punt that was fair caught at the Jets' 10-yard line in the second stanza. On his third punt of the game, which marked his 432nd punt as a member of the Titans, he moved past Cliff Parsley (431 career punts) for third place on the team's all-time punting list.
- Against Indianapolis (12/28), punted seven times for 383 yards (54.7 avg.) with a career-long punt of 79 yards. Three of his kicks were placed inside the 20-yard line. His 79-yarder broke his previous career long of 71 yards (at Miami on Nov. 11, 2012) and tied the franchise record. Jim Norton set the record against Kansas City on Nov. 22, 1964, and it never was equaled until Kern's attempt. Kern punted seven times against the Colts for a gross average of 54.7 yards per punt, a net average of 46.1 yards per punt and three punts inside the 20. His gross average was the third-highest of his career.

2013 (16/0 - Tennessee): Appeared in all 16 games and punted 78 times for 3,386 yards (43.4 avg.). Placed a career-best 32 punts inside the 20-yard line with a career-low two kicks as touchbacks. Set a career-high and a franchise record by placing six punts inside the 20-yard line against Houston (12/29/13). Boomed 24 punts of 50 or more yards in 2013.

Against San Diego (9/22), punted three times for 140 yards (46.7 avg.) with two kicks placed inside the 20-yard line and a long of 63 yards. Flipped field position with a 63-yard punt that was downed at the Chargers' 17-yard line in the first quarter. Was credited with one rush for zero yards after

fumbling a snap in the second quarter. Pinned the Chargers deep in their own territory with a 35-yard punt that was downed at the San Diego 11-yard line in the fourth quarter.

- Against N.Y. Jets (9/29), punted seven times for 293 yards (41.9 avg.) and tied a career-best with four kicks inside the 20-yard line. Boomed a 53-yard punt to the Jets' 15-yard line in the second quarter. Nailed a 50-yard punt to the Jets' 12-yard line early in the third quarter. Pinned the Jets deep in their territory with a 34-yard punt that was downed by Tommie Campbell at the New York one-yard line in the third quarter. Boomed a 54-yard punt to the Jets' 24-yard line in the third stanza.
- Against Arizona (12/15), punted three times for 145 yards (48.3 avg.) with two kicks placed inside the 20-yard line. Pinned the Cardinals deep in their own territory with a 51-yard punt that was downed at the Arizona three-yard line in the second guarter.
- Against Houston (12/29), punted six times for 253 yards (42.2 avg.) and set a franchise record with all six kicks being placed inside the 20-yard line. Pinned the Texans at their own five-yard line with a 38-yard punt late in the third quarter. Boomed a 53-yard punt that was fair caught at the Houston 10-yard line. Nailed a 56-yard punt that went out of bounds at the Texans' nine-yard line.

2012 (16/0 – Tennessee): Appeared in all 16 games and ranked fifth in the AFC with a franchise record 47.6 gross punt average. Ranked ninth in the AFC with a franchise record 40.4 net punting average. Posted career-highs with 10 punts and 391 punt yards against N.Y. Jets (12/17/12). Ranked third in franchise history with a career-best 49.0 net punting average at Jacksonville (11/25/12). Boomed a career-long 71-yard punt at Miami (11/11/12). Boomed 34 punts of 50 or more yards in 2012.

- Against New England (9/9), punted four times for 209 yards (52.3 avg.) and placed two punts inside the 20-yard line. Flipped field position by booming a 56-yard punt in the opening quarter. Nailed a 54-yard punt to the Patriots' eight-yard line late in the second quarter. Lined up in the back of the end zone and booted a 55-yard punt in the third quarter.
- At San Diego (9/16), punted seven times for a then career-best 361 yards (51.6 avg.). Notched the third-best net punt average in franchise history with a then career-high 48.6 net punt average. Boomed a 63-yard punt to the Chargers' 25-yard line in the second quarter. Nailed a 54-yard punt that was marked out of bounds at the Chargers' 16-yard line in the third quarter.
- At Houston (9/30), punted seven times for 326 yards (46.6 avg.) and placed two kicks inside the 20-yard line. Boomed a 50-yard punt to the Texans' 14-yard line in the first quarter. Pinned the Texans deep in their own territory with a 52-yard punt to the Houston 12-yard line in the second stanza. Placed a 33-yard punt that was downed at the Houston seven-yard line. Blasted a 60-yard punt to the Texans' 14-yard line late in the third quarter.
- Against Pittsburgh (10/11), punted five times for 261 yards (52.2 avg.) with two kicks placed inside the 20-yard line. Boomed a 61-yard punt to the Steelers' 15-yard line in the second quarter. Flipped field position by nailing a 58-yard punt late in the second quarter.
- At Miami (11/11), punted four times for 208 yards (52.0 avg.) with a net avg. of 48.0 yards. Placed three kicks inside the 20-yard line. Boomed a career-long 71-yard punt that rolled out of bounds at the Dolphins' 15-yard line in the first quarter. Nailed a 50-yard punt to the Dolphins' 14-yard line in the second quarter. Placed a 36-yard punt that was downed at the Miami eight-yard line in the fourth quarter.
- At Jacksonville (11/25), punted four times for 201 yards (50.3 avg.) and posted a career-best 49.0 net punting average. The net punting average ranked third in Titans' franchise history.
- Against Houston (12/2), punted six times for 303 yards (50.5 avg.) with two kicks inside the 20-yard line. Boomed a 70-yard punt to flip field position in the first quarter. Pinned the Texans deep in their own territory with a 40-yard punt that was downed at the Houston one-yard line in the second quarter. Registered a special teams tackle on coverage units.
- Against N.Y. Jets (12/17), punted a career-best 10 times for a career-high 391 yards with four kicks placed inside the 20-yard line. Pinned the Jets deep in their territory with a 44-yard punt that was fair-caught at the New York seven-yard line in the second quarter. Flipped field position with a 43-yard punt that fair-caught at the Jets' eight-yard line in the fourth quarter.

2011 (16/0 – Tennessee): Appeared in all 16 games and set a new franchise record with his 39.4-yard net average, topping Craig Hentrich's previous franchise high of 39.2 yards, set in 1998. Registered a careerhigh 86 punts for 3,747 yards (43.6 avg.). Set a career-high with 31 punts placed inside the 20-yard line in 2011. Ranked seventh in the AFC with a 39.4-yard net punt avg. Boomed 22 punts of 50 or more yards in 2011.

- Against Baltimore (9/18), punted three times for 119 yards with two punts placed inside the 20-yard line. Nailed a 55-yard punt in the first quarter. Pinned the Ravens deep in their own territory with a 33-yard punt that was downed by Gerald McRath at the Baltimore four-yard line in the opening stanza
- Against Denver (9/25), punted four times for 176 yards (44.0 avg.).
 Boomed a 62-yard punt in the first quarter. Nailed a 51-yard punt later in the opening stanza. Kept a Titans' scoring drive alive by scooping up an errant snap and racing 21 yards down the right sideline in the second quarter.
- Against Houston (10/23), punted seven times for 319 yards (45.6 avg.) with two kicks inside the 20-yard line. Tallied a 44-yard punt that was downed at the Texans' eight-yard line in the first quarter. Boomed a 54-yard punt in the second quarter that went out of bounds at the Texans' six-yard line. Launched a 53-yard punt early in the third quarter.
- Against Indianapolis (10/30), tied a career-high with eight punts for 330 yards (41.3 avg.). Placed a 30-yard punt that was fair caught at the Colts' 13-yard line late in the first stanza. Boomed a 55-yard punt in the third quarter and a 54-yard punt in the final stanza.
- Against Jacksonville (12/24), punted four times for 172 yards (43.0 avg.) with three kicks placed inside the 20-yard line. Nailed a 47-yard punt that was downed at the Jaguars' three-yard line in the first quarter. Placed a 30-yard punt that was downed at the Jaguars' eight-yard line in the second stanza. Boomed a 51-yard punt that was fair caught at the Jaguars' 16-yard line in the third quarter.
- At Houston (1/1), punted six times for 286 yards (47.7 avg.) and tied a season-best with four kicks placed inside the 20-yard line and a 45.8 net avg. Placed a 35-yard punt that was downed at the Texans' 10-yard line in the first quarter. Nailed a 47-yard punt that was downed at the Texans' three-yard line in the second stanza. Boomed a 58-yard punt in the third quarter. Booted a 52-yard punt that went out of bounds at the Texans' fiveyard line in the fourth quarter.
- **2010** (16/0 Tennessee): Appeared in all 16 games and finished fifth in the AFC with a 39.1-yard net avg. Registered career-highs with 77 punts, 3,302 yards and 39.1 net avg. Tied a career high with four punts inside the 20-yard line at San Diego (10/31/10). Set new career-high with 352 punt yards at Kansas City (12/26/10). Boomed a career-best 68-yard punt against Philadelphia (10/24/10).
- Against Oakland (9/12), punted four times for 200 yards (50.0 avg.) with two kicks placed inside the 20-yard line. Booted a 37-yard punt that was downed at the Raiders' nine-yard line in the second quarter. Boomed a 59-yard punt in the fourth quarter.
- At N.Y. Giants (9/26), punted five times for 214 yards (42.8 avg.). Placed a 37-yard punt that was downed by Michael Griffin at the Giants' one-yard line, which led to a Titans' safety in the third quarter. Boomed a 55-yard punt in the third quarter.
- At San Diego (10/31), punted six times for 279 yards (46.5 avg.) and tied a career high by placing four punts inside the Chargers' 20-yard line.
 Placed a 35-yard punt that was downed at the San Diego nine-yard line.
 Boomed a 63-yard punt late in the third quarter. Nailed a 48-yard punt that was downed at the Chargers' three-yard line.
- At Houston (11/28), punted seven times for 328 yards (46.9 avg.) with two kicks placed inside the 20-yard line. Boomed a 56-yard punt to the Houston nine-yard line in the first quarter. Nailed a 50-yard punt later in the opening stanza. Booted a 56-yard punt to the Houston 15-yard line in the third quarter.
- **2009 (6/0 Denver; 10/0 Tennessee):** In 10 games with Titans, punted 37 times for 1,665 yards with 18 punts placed inside the 20-yard line and ranked fourth in the AFC with a 45.5 gross avg. Appeared in the first six games with the Denver Broncos and punted 27 times for 1,245 yards (46.1 avg.) while placing nine punts inside the 20-yard line.
- Against Dallas (10/4), boomed six punts for 305 yards (50.8 avg.) with two kicks downed inside the 20-yard line. Nailed four punts for a 55.3 average from Denver territory.
- Against Jacksonville (11/1), made his Titans debut and punted four times for 193 yards (48.3 avg.) with three punts placed inside the 20-yard line in the Titans' 30-13 victory. Boomed a 55-yard punt that sailed out of bounds at the Jaguars' seven-yard line in the second quarter. Nailed a 51-yard punt that was downed at the Jaguars' seven-yard line during the final stanza. Perfectly placed a 37-yard punt that was downed at the Jaguars' three-yard line late in the fourth quarter.
- Against Arizona (11/29), punted four times for 184 yards (46.0 avg.) with two kicks placed inside the 20-yard line in the Titans' 20-17 come-from-

- behind victory. Placed a 38-yard punt that was downed at the Cardinals' 10-yard line in the fourth quarter.
- At Seattle (1/3), punted four times for 214 yards (53.5 avg.), including a career-best 46.5 net avg. and a career-long 67-yard punt in the Titans' season-ending 17-13 victory. Nailed a 56-yard punt to the Seahawks' 19-yard line in the second quarter. Booted a career-best 67-yard punt in the second stanza.
- 2008 (16/0 Denver): Appeared in all 16 games and ranked fifth in the league with a 46.7-yard gross punting average that marked the third-best season total by a Bronco in club history (min. 45 punts). Received all-rookie honors from Pro Football Weekly/PFWA and The Sporting News. Punted 46 times for 2,150 yards (46.7 gross / 37.8 net) with 13 punts placed inside the 20-yard line. Tied for the third-fewest touchbacks in the NFL with four, marking the fewest in a season by a Bronco with at least 45 punts since 1997 (Tom Rouen, 4).
- Against San Diego (9/14), punted three times for 161 yards (53.7 avg.)
- Against Tampa Bay (10/5), posted five punts for 248 yards (49.6 avg.) with two kicks placed inside the 20-yard line.
- At N.Y. Jets (11/30), nailed five punts for 214 yards (42.8 avg.) with four kicks inside the 20-yard line.

COLLEGE:

- Played 47 career games at the University of Toledo, punting 189 times for 7,994 yards (42.3 avg.) with 59 punts placed inside the 20-yard line.
- Ranked second in the nation in gross punting average (46.1 yds., 52 punts for 2,399 yards) and was a finalist for the Ray Guy Award (nation's best punter) as a senior.
- Earned third team All-America honors as a senior as the only player from the Mid-American Conference to receive Associated Press All-America honors.
- Named Mid-American Conference's Special Teams Player of the Year as a senior.
- Earned a bachelor's degree in geography from Toledo and posted a 3.38 grade point average while earning CoSIDA second-team academic all-district recognition as a senior.

PERSONAL:

- Married to Tiffany Kern and the couple has a son, Bryce Jeremiah, and two daughters, Anelle Naomi and Quinn Eliana.
- Was a two-time first-team all-state selection at Grand Island High School in Grand Island, N.Y., and averaged 39 yards per punt as a senior and 42.5 yards per punt as a junior.
- Also played basketball and was a long jumper and high hurdler on the track team in high school.
- List of favorites: (movie) "Shooter"; (TV show) "Gold Rush"; (music artist)
 LeCrae, Thousand Foot Krutch, KB, tobyMac; (school subject) geography;
 (car) 1969 Dodge Charger; (video game) "FIFA," "Tiger Woods PGA Golf";
 (food) spaghetti; and (book) the Bible.
- Follow Kern on Twitter and on Instagram at @brettkern6.
- Born Brett Alan Kern on Feb. 17, 1986, in Grand Island, N.Y.

| | | | | | | | BRI | 311 | (ER | N'S | GAM | E-B | Y-G/ | AME | | | | | | | |
|--------------------|--------------------|------------------|--------------------|--------------------|---------------------|---------------------|-------------|------------|-----------------|-----------------|--------------------|-------------------|------------|-----------|---------------------|---------------------|---------------------|---------------|------------|-----------------|-----------------|
| 2008 Den | ver Bronce | os | | | | | | | | | 2012 Ten | nessee Tit | ans | | | | | | | | |
| Date | Opp | W/L | No | Yds | Avg | Net | TB | In 20 | Lg | Blk | Date | Орр | W/L | No | Yds | Avg | Net | TB | In 20 | Lg | Blk |
| Sept 8 Sept 14 | @ Oak SD | W | 2 | 80 161 | 40.0 53.7 | 38.5 42.0 | 0 1 | 1 | 42 64 | 0 | Sept 9 Sept 16 | NE @ SD | L L | 4 7 | 209 361 | 52.3 51.6 | 45.5 48.6 | 0 1 | 2 | 56 63 | 0 |
| Sept 21 | NO | W | 2 | 105 | 52.5 | 37.5 | 0 | 0 | 56 | 0 | Sept 23 | Det | W | 1 | 41 | 41.0 | 41.0 | 0 | 0 | 41 | 0 |
| Sept 28 | @ KC | L | 2 | 77 | 38.5 | 38.0 | 0 | 0 | 51 | 0 | Sept 30 | @ Hou | L | 7 | 326 | 46.6 | 41.7 | 0 | 2 | 60 | 0 |
| Oct 5 Oct 12 | TB Jax | W | 5 4 | 248 192 | 49.6 48.0 | 45.8 39.5 | 0 1 | 2 | 63 52 | 0 | Oct 7 Oct 11 | @ Min Pit | L W | 6 5 | 256 261 | 42.7 52.2 | 42.8 44.8 | 0 1 | 3 2 | 53 61 | 0 |
| Oct 20 | @ NE | Ĺ | 5 | 243 | 48.6 | 32.0 | 1 | 1 | 62 | 0 | Oct 21 | @ Buf | W | 3 | 124 | 41.3 | 34.7 | 1 | 2 | 57 | 0 |
| Nov 2 | Mia | L W | 4 1 | 185 | 46.3 | 45.0 | 0 | 3 | 61 | 0 | Oct 28 | Ind | L | 3 | 130 | 43.3 | 39.0 | 0 | 1 | 61 | 0 |
| Nov 6 Nov 16 | @ Cle @ Atl | W | 3 | 29 127 | 29.0 42.3 | 24.0 39.3 | 0 | 1 | 29 52 | 0 | Nov 4 Nov 11 | Chi | L W | 6 4 | 299 208 | 49.8 52.0 | 30.0 48.0 | 1 | 3 | 59 71 | 1 |
| Nov 23 | Oak | L | 2 | 112 | 56.0 | 11.5 | 0 | 0 | 60 | 0 | Nov 25 | @ Jax | Ĺ | 4 | 201 | 50.3 | 49.0 | 0 | 1 | 57 | 0 |
| Nov 30 Dec 7 | @ NYJ KC | W | 5 1 | 214 52 | 42.8 52.0 | 41.4 20.0 | 0 | 4 0 | 52 52 | 0 | Dec 2 | Hou | L | 6 3 | 303 | 50.5 | 39.3 | 0 | 2 | 70 | 0 |
| Dec 14 | @ Car | Ľ | 5 | 241 | 48.2 | 39.8 | 1 | 0 | 57 | 0 | Dec 9 Dec 17 | @ Ind NYJ | L W | 3 10 | 165 391 | 55.0 39.1 | 47.0 36.4 | 0 1 | 4 | 57 55 | 0 |
| Dec 21 | Buf | L | 0 | 0 | 0.0 | 0.0 | 0 | 0 | 0 | 0 | Dec 23 | @ GB | L | 8 | 376 | 47.0 | 34.4 | 0 | 2 | 54 | 0 |
| Dec 28 Totals | @ SD | 8-8 | 2 46 | 84 2,150 | 42.0 46.7 | 34.0 37.8 | 0 4 | 0 13 | 46 64 | 0 | Dec 30 Totals | Jax | W 6-10 | 4 81 | 204 3,855 | 51.0 47.6 | 35.8 40.4 | 0 5 | 30 | 55 71 | 1 2 |
| | | | | • | | | | | | | | _ | | VI. | 0,000 | 41.0 | 40.4 | ٠ | 00 | | - |
| 2009 Den Date | over Bronco | os/Tenne W/L | ssee Titan No | is Yds | Avg | Net | ТВ | In 20 | Lg | Blk | 2013 Ten Date | nessee Tit Opp | ans W/L | No | Yds | Avg | Net | ТВ | In 20 | Lg | Blk |
| Sept 13 | @ Cin | W | 8 | 340 | 42.5 | 36.4 | 0 | 3 | 56 | 0 | Sept 8 | @ Pit | W | 5 | 208 | 41.6 | 41.4 | 0 | 4 | 55 | 0 |
| Sept 20 Sept 27 | Cle @ Oak | W | 2 2 | 109 81 | 54.5 40.5 | 42.5 27.0 | 0 1 | 1 0 | 57 48 | 0 | Sept 15 | @ Hou SD | L W | 8 | 382 140 | 47.8 46.7 | 46.6 44.3 | 0 | 1 2 | 54 63 | 0 |
| Oct 4 | ⊚ Oak Dal | W | 6 | 305 | 50.8 | 41.7 | 2 | 2 | 62 | 0 | Sept 22 Sept 29 | NYJ | W | 3 7 | 293 | 46.7 41.9 | 44.3 | 0 | 4 | 54 | 0 |
| Oct 11 | NE ® CD | W | 5 | 231 | 46.2 | 37.8 | 1 | 2 | 64 | 0 | Oct 6 | KC | L | 6 | 272 | 45.3 | 38.8 | 0 | 2 | 56 | 0 |
| Oct 19 Nov 1 | @ SD Jax | W | 4 4 | 179 193 | 44.8 48.3 | 15.5 43.3 | 2 | 1 | 50 55 | 0 | Oct 13 Oct 20 | @ Sea SF | L L | 4 6 | 140 263 | 35.0 43.8 | 31.3 43.8 | 0 | 1 | 46 55 | 0 |
| Nov 8 | @ SF | W | 5 | 217 | 43.4 | 44.0 | 0 | 2 | 57 | 0 | Nov 3 | @ StL | W | 5 | 203 | 43.8 45.6 | 43.8 35.0 | 1 | ა 1 | 55 55 | 0 |
| Nov 15 | Buf | W | 3 | 119 | 39.7 | 31.3 | 0 | 2 | 58 | 0 | Nov 10 | Jax | L | 5 | 219 | 43.8 | 42.6 | 0 | 1 | 53 | 0 |
| Nov 23 Nov 29 | @ Hou Ari | W | 4 4 | 176 184 | 44.0 46.0 | 41.5 41.3 | 0 1 | 2 | 51 56 | 0 | Nov 14 Nov 24 | Ind @ Oak | L W | 3 | 117 163 | 39.0 40.8 | 34.0 29.0 | 0 | 0 | 48 49 | 0 |
| Dec 6 | @ Ind | Ë | 2 | 78 | 39.0 | 39.0 | 0 | 1 | 46 | 0 | Dec 1 | @ Ind | Ľ | 6 | 222 | 37.0 | 32.2 | 0 | 4 | 35 | 0 |
| Dec 13 | StL | W | 3 | 115 | 38.3 | 36.3 | 0 | 1 | 54 | 0 | Dec 8 | @ Den | L | 4 | 201 | 50.3 | 43.5 | 0 | 0 | 62 | 0 |
| Dec 20 Dec 25 | Mia SD | W | 5 3 | 244 125 | 48.8 41.7 | 44.0 39.7 | 1 | 2 | 59 46 | 0 | Dec 15 Dec 22 | Ari @ Jax | L W | 3 | 145 140 | 48.3 46.7 | 48.3 38.7 | 0 1 | 2 | 51 50 | 0 |
| Jan 3 | @ Sea | W | 4 | 214 | 53.5 | 46.5 | 1 | 1 | 67 | 0_ | Dec 22 | Hou | W | 6 | 253 | 42.2 | 42.2 | 0 | 6 | 56 | 0 |
| Totals * First six | k games wi | 14-2 th Denve | 64 ar: final 10 | 2,910 | 45.5 h Tenness | 38.5 | 10 | 27 | 67 | 0 | Totals | | 7-9 | 78 | 3,386 | 43.4 | 39.7 | 2 | 32 | 63 | 1 |
| | - | | ., | J | | | | | | | 1 | nessee Tit | | | | | | | | | |
| Date | nessee Tita Opp | ans W/L | No | Yds | Avg | Net | ТВ | In 20 | Lg | Blk | Date Sept 7 | Opp @ KC | W/L W | No | Yds 304 | Avg 50.7 | Net 42.8 | TB 0 | In 20 3 | Lg 63 | Blk 0 |
| Sept 12 | Oak | W | 4 | 200 | 50.0 | 44.5 | 0 | 2 | 60 | 0 | Sept 14 | Dal | Ľ | 5 | 225 | 45.0 | 38.0 | 1 | 1 | 54 | 0 |
| Sept 19 | Pit @ NYG | L W | 5 5 | 244 214 | 48.8 42.8 | 42.2 36.6 | 0 1 | 1 | 57 55 | 0 | Sept 21 | @ Cin | L | 4 | 141 | 35.3 | 25.3 | 2 | 0 | 45 | 0 |
| Sept 26 Oct 3 | Den | L | 6 | 245 | 40.8 | 31.5 | 1 | 0 | 60 | 0 | Sept 28 Oct 5 | @ Ind Cle | L | 6 4 | 265 188 | 44.2 47.0 | 41.8 34.8 | 0 | 2 1 | 55 54 | 0 1 |
| Oct 10 | @ Dal | W | 5 | 174 | 34.8 | 34.6 | 0 | 2 | 45 | 0 | Oct 12 | Jax | W | 5 | 249 | 49.8 | 39.8 | 2 | 3 | 69 | 0 |
| Oct 18 Oct 24 | @ Jax Phi | W | 2 4 | 98 192 | 49.0 48.0 | 50.0 44.0 | 0 | 1 | 51 68 | 0 | Oct 19 Oct 26 | @ Was Hou | L L | 5 6 | 196 310 | 39.2 | 39.0 48.7 | 0 | 2 2 | 44 | 0 |
| Oct 31 | @ SD | Ĺ | 6 | 279 | 46.5 | 44.2 | 0 | 4 | 63 | 0 | Nov 9 | @ Bal | Ĺ | 8 | 414 | 51.7 51.8 | 48.8 | 0 | 0 | 62 58 | 0 |
| Nov 14 | @ Mia | L | 5 | 209 | 41.8 | 37.8 | 1 | 2 | 52 | 0 | Nov 17 | Pit | L | 4 | 141 | 35.3 | 31.8 | 0 | 2 | 51 | 0 |
| Nov 21 Nov 28 | Was @ Hou | L | 5 7 | 169 328 | 33.8 46.9 | 31.4 43.6 | 0 | 2 | 51 56 | 0 | Nov 23 | @ Phi | L | 6 | 294 | 49.0 | 40.7 | 0 | 2 | 57 50 | 0 |
| Dec 5 | Jax | Ĺ | 2 | 72 | 36.0 | 36.0 | 0 | 0 | 40 | 0 | Nov 30 Dec 7 | @ Hou NYG | L L | 5 6 | 226 284 | 45.2 47.3 | 41.2 39.2 | 0 | 2 1 | 58 55 | 0 |
| Dec 9 | Ind | L | 4 | 165 | 41.3 | 41.3 | 0 | 0 | 46 | 0 | Dec 14 | NYJ | L | 6 | 295 | 49.2 | 45.3 | 0 | 3 | 56 | 0 |
| Dec 19 Dec 26 | Hou @ KC | W L | 4 8 | 150 352 | 37.5 44.0 | 34.5 37.0 | 0 1 | 2 | 46 58 | 0 | Dec 18 Dec 28 | @ Jax Ind | L | 5 7 | 203 383 | 40.6 54.7 | 34.4 46.1 | 1 | 1 | 51 79 | 0 |
| Jan 2 | @ Ind | L | 5 | 211 | 42.2 | 42.2 | 0 | 2 | 48 | 0_ | Totals | iiiu | 2-14 | 88 | 4,118 | 46.8 | 40.8 | 7 | 28 | 79 | 1 |
| Totals | | 6-10 | 77 | 3,302 | 42.9 | 39.1 | 4 | 24 | 68 | 0 | 2015 Ten | nessee Tit | ans | | | | | | | | |
| | nessee Tita | | M- | - ۲۸ | A., | M-4 | TO | In OA | 1- | DII- | Date | Орр | W/L | No | Yds | Avg | Net | ТВ | In 20 | Lg | Blk |
| Date Sept 11 | Opp @ Jax | W/L L | No 7 | Yds 291 | Avg 41.6 | Net 34.3 | TB 1 | In 20 2 | Lg 48 | Blk 0 | Sept 13 Sept 20 | @ TB @ Cle | W L | 4 6 | 189 298 | 47.3 49.7 | 43.0 24.0 | 0 | 1 1 | 57 55 | 0 |
| Sept 18 | Bal | W | 3 | 119 | 39.7 | 38.3 | 0 | 2 | 55 | 0 | Sept 27 | Ind | Ĺ | 5 | 212 | 42.4 | 42.4 | 0 | 2 | 49 | 0 |
| Sept 25 | Den @ Clo | W | 4 | 176 | 44.0 | 32.3 | 0 | 0 | 62 | 0 | Oct 11 | Buf | L | 6 | 251 | 41.8 | 31.8 | 1 | 3 | 58 | 0 |
| Oct 2 Oct 9 | @ Cle @ Pit | W L | 6 4 | 237 169 | 39.5 42.3 | 36.5 42.3 | 0 | 2 1 | 64 44 | 0 | Oct 18 Oct 25 | Mia Atl | L L | 3 7 | 125 305 | 41.7 43.6 | 39.7 41.9 | 0 | 2 5 | 61 54 | 0 |
| Oct 23 | Hou | L | 7 | 319 | 45.6 | 42.7 | 1 | 2 | 54 | 0 | Nov 1 | @ Hou | Ĺ | 7 | 349 | 49.9 | 45.9 | 0 | 3 | 60 | 0 |
| Oct 30 | Ind Cin | W | 8 | 330 | 41.3 45.7 | 34.1 | 2 1 | 2 | 55 54 | 0 | Nov 8 | @ NO | W | 5 | 253 | 50.6 | 46.4 | 0 | 2 | 56 56 | 0 |
| Nov 6 Nov 13 | Cin @ Car | W | 7 5 | 320 221 | 45.7 44.2 | 41.6 38.2 | 1 | 1 | 54 48 | 0 | Nov 15 Nov 19 | Car @ Jax | L L | 5 5 | 259 226 | 51.8 45.2 | 39.6 30.0 | 0 | 0 2 | 56 56 | 0 |
| Nov 20 | @ Atl | L | 5 | 225 | 45.0 | 39.6 | 0 | 0 | 57 | 0 | Nov 29 | Oak | Ĺ | 6 | 287 | 47.8 | 39.7 | 0 | 1 | 60 | 0 |
| Nov 27 | TB Ruf | W | 3 | 88 | 29.3 | 29.3 | 0 | 3 | 41 57 | 0 | Dec 6 | Jax | W | 3 | 133 | 44.3 | 38.3 | 0 | 1 | 51 | 0 |
| Dec 4 Dec 11 | @ Buf NO | W L | 5 5 | 239 226 | 47.8 45.2 | 45.8 37.6 | 0 1 | 1 | 57 52 | 0 | Dec 13 Dec 20 | @ NYJ @ NE | L | 6 5 | 289 272 | 48.2 54.4 | 42.8 47.2 | 0 | 1 1 | 55 61 | 0 |
| Dec 18 | @ Ind | Ĺ | 7 | 329 | 47.0 | 45.0 | 0 | 3 | 58 | 0 | Dec 27 | Hou | L | 9 | 427 | 47.4 | 43.3 | 0 | 7 | 60 | 0 |
| Dec 24 | Jax @ Hou | W | 4 6 | 172 286 | 43.0 47.7 | 41.8 45.8 | 0 | 3 4 | 51 58 | 0 | Jan 3 | @ Ind | 2 12 | 6 | 300 | 50.0 | 47.0 | 0 | 2 | 52 | 00 |
| Jan 1 Totals | ⊌ ⊓uu | 9-7 | 86 | 3,747 | 43.6 | 39.4 | 7 | 31 | 64 | 0 | Totals | | 3-13 | 88 | 4,175 | 47.4 | 40.3 | 1 | 34 | 61 | 0 |
| | | | | | | | | | | | I | | | | | | | | | | |

| | | | | | | BRI | HГ | KER | N'S | GAI | ИЕ-В | Y-G/ | AMI | E CC | DNT. | ı | | | | | |
|------------------|-------------|---------|--------|------------|--------------|--------------|--------|--------|----------|-----|--------------------|-------------|-----|--------|-------------------|---------------------|---------------------|--------|-------|-----------------|--------|
| 2016 Teni | nessee Tita | ans | | | | | | | | | Nov 18 | @ Ind | L | 6 | 296 | 49.3 | 38.5 | 0 | 3 | 58 | 0 |
| Date | Орр | W/L | No | Yds | Avg | Net | TB | In 20 | Lg | Blk | Nov 26 | @ Hou | L | 6 | 298 | 49.7 | 43.5 | 0 | 2 | 59 | 0 |
| Sept 11 | Min | L | 5 | 231 | 46.2 | 38.4 | 1 | 1 | 64 | 0 | Dec 2 | NYJ | W | 6 | 266 | 44.3 | 34.6 | 1 | 1 | 53 | 1 |
| Sept 18 | @ Det | W | 3 | 142 | 47.3 | 39.7 | 0 | 1 | 54 | 0 | Dec 6 | Jax | W | 2 | 118 | 59.0 | 59.0 | 0 | 1 | 62 | 0 |
| Sept 25 | Oak | L | 6 | 311 | 51.8 | 45.5 | 0 | 3 | 62 | 0 | Dec 16 | @ NYG | W | 5 | 220 | 44.0 | 43.6 | 0 | 5 | 57 | 0 |
| Oct 2 | @ Hou | L | 5 | 257 | 51.4 | 30.6 | 1 | 1 | 71 | 0 | Dec 22 | Was | W | 4 | 169 | 42.3 | 42.3 | 0 | 4 | 50 | 0 |
| Oct 9 | @ Mia | W | 5 | 175 | 35.0 | 17.8 | 0 | 3 | 51 | 0 | Dec 30 | Ind | L | 6 | 272 | 45.3 | 45.3 | 0 | 6 | 58 | 0 |
| Oct 16 | Cle | W | 5 | 225 | 45.0 | 43.8 | 0 | 3 | 52 | 0 | Totals | | 9-7 | 74 | 3,483 | 47.1 | 41.7 | 3 | 39 | 62 | 1 |
| Oct 23 | Ind | L | 4 | 188 | 47.0 | 42.5 | 0 | 3 | 62 | 0 | | | | | | | | | | | |
| Oct 27 | Jax | W | 4 | 155 | 38.8 | 38.8 | 0 | 2 | 44 | 0 | 2019 Teni | nessee Tita | | | | | | | | | |
| Nov 6 | @ SD | L | 4 | 182 | 45.5 | 44.8 | 0 | 1 | 55 | 0 | Date | Орр | W/L | No | Yds | Avg | Net | TB | In 20 | Lg | Blk |
| Nov 13 | GB | W | 4 | 166 | 41.5 | 38.0 | 0 | 0 | 46 | 0 | Sept 8 | @ Cle | W | 6 | 277 | 46.2 | 43.2 | 0 | 3 | 70 | 0 |
| Nov 20 | @ Ind | L | 5 | 219 | 43.8 | 37.4 | 1 | 1 | 57 | 0 | Sept 15 | Ind | L | 6 | 288 | 48.0 | 41.0 | 0 | 2 | 61 | 0 |
| Nov 27 | @ Chi | W | 4 | 177 | 44.3 | 43.3 | 0 | 2 | 47 | 0 | Sept 19 | @ Jax | L | 8 | 372 | 46.5 | 40.1 | 2 | 4 | 63 | 0 |
| Dec 11 | Den | W | 7 | 308 | 44.0 | 38.1 | 1 | 3 | 61 | 0 | Sept 29 | @ Atl | W | 5 | 225 | 45.0 | 44.6 | 0 | 5 | 53 | 0 |
| Dec 18 | @ KC | W | 4 | 142 | 35.5 | 34.8 | 0 | 0 | 38 | 0 | Oct 6 | Buf | L | 6 | 300 | 50.0 | 49.7 | 0 | 1 | 56 | 0 |
| Dec 24 | @ Jax | L | 7 | 313 | 44.7 | 43.3 | 0 | 3 | 54 | 0 | Oct 13 | @ Den | L | 9 | 424 | 47.1 | 41.8 | 0 | 8 | 61 | 0 |
| Jan 1 | Hou | W | 5 | 211 | 42.2 | 41.0 | 0 | 5 | 48 | 0 | Oct 20 | LAC | W | 2 | 84 | 42.0 | 42.0 | 0 | 2 | 50 | 0 |
| Totals | | 9-7 | 77 | 3,402 | 44.2 | 38.6 | 4 | 32 | 71 | 0 | Oct 27 | TB | W | 5 | 248 | 49.6 | 40.6 | 0 | 1 | 61 | 0 |
| 0047.7 | | | | | | | | | | | Nov 3 | @ Car | L | 3 | 139 | 46.3 | 42.7 | 0 | 0 | 53 | 0 |
| | nessee Tita | | | V I. | | Nor | TD | 100 | | BII | Nov 10 | KC | W | 4 | 204 | 51.0 | 49.8 | 0 | 2 | 65 | 0 |
| Date | Opp | W/L | No | Yds | Avg | Net | TB | In 20 | Lg | Blk | Nov 24 | Jax | W | 3 | 132 | 44.0 | 45.7 | 0 | 1 | 49 | 0 |
| Sept 10 | Oak | L | 4 | 188 | 47.0 | 40.8 | 1 | 2 | 53 | 0 | Dec 1 | @ Ind | W | 5 | 244 | 48.8 | 42.4 | 0 | 4 | 65 | 0 |
| Sept 17 | @ Jax | W | 3 | 125 | 41.7 | 40.3 | 0 | 0 | 42 | 0 | Dec 8 | @ Oak | W | 2 | 102 | 51.0 | 45.0 | 0 | 0 | 55 | 0 |
| Sept 24 | Sea | W | 6 | 341 | 56.8 | 48.2 | 1 | 1 | 66 | 0 | Dec 15 | Hou | L | 3 | 145 | 48.3 | 48.3 | 0 | 1 | 52 | 0 |
| Oct 1 | @ Hou | L L | 5 | 246 | 49.2 | 48.4 | 0 | | 54 | 0 | Dec 22 | NO | L | 7 | 299 | 42.7 | 39.7 | 0 | 1 | 55 | 0 |
| Oct 8 | @ Mia | _ | 10 | 549 | 54.9 | 50.2 | 0 | 4 1 | 71 | 0 | Dec 29 | @ Hou | W | 4 | 189 | 47.3 | 41.0 | 0 | 2 | 58 | 00 |
| Oct 16 Oct 22 | Ind Cle | W | 1 | 44 208 | 44.0 52.0 | 44.0 43.8 | 0 1 | 2 | 44 58 | 0 | Totals | | 9-7 | 78 | 3,672 | 47.1 | 43.1 | 2 | 37 | 70 | 0 |
| | | W | 5 | | | | 0 | 3 | | 0 | Playoffs | @ NE | 14/ | | 075 | 45.0 | 40.0 | 0 | | 50 | 0 |
| Nov 5 Nov 12 | Bal Cin | W | 5 6 | 256 339 | 51.2 56.5 | 46.8 42.2 | 2 | ა 1 | 56 74 | 0 | Jan 4 | @ NE | W | 6 | 275 | 45.8 | 42.0 | 0 | 4 | 58 | 0 |
| Nov 12 | @ Pit | VV I | 3 | 142 | 47.3 | 39.7 | 0 | 0 | 54 | 0 | Jan 11 | @ Bal | W | 6 3 | 315 | 52.5 | 39.2 | 4 | 1 | 63 | 0 |
| Nov 16 | @ Ind | W | 3 | 139 | 46.3 | 46.3 | 0 | 1 | 58 | 0 | Jan 19 Totals | @ KC | 2-1 | 15 | 139 729 | 46.3 48.6 | 44.0 41.3 | 0 4 | 6 | 53 63 | 0 0 |
| Dec 3 | Hou | W | 4 | 199 | 49.8 | 42.5 | 0 | 2 | 59 | 0 | TOLAIS | | 2-1 | 13 | 129 | 40.0 | 41.3 | 4 | 0 | 03 | U |
| Dec 10 | @ Ari | Ľ | 6 | 313 | 52.2 | 46.7 | 0 | 2 | 58 | 0 | 2020 Ton | nessee Tita | one | | | | | | | | |
| Dec 17 | @ SF | Ĺ | 2 | 111 | 55.5 | 49.5 | 0 | 1 | 59 | 0 | Date | Opp | W/L | No | Yds | Avg | Net | ТВ | In 20 | Lg | Blk |
| Dec 24 | LAR | Ĺ | 4 | 145 | 36.3 | 35.5 | 0 | 2 | 62 | 0 | Sept 14 | @ Den | W | 4 | 204 | 51.0 | 47.0 | 0 | 2 | 66 | 0 |
| Dec 24 | Jax | W | 9 | 383 | 42.6 | 41.1 | 0 | 4 | 70 | 0 | Sept 14 Sept 20 | Jax | W | 3 | 122 | 40.7 | 40.7 | 0 | 3 | 57 | 0 |
| Totals | Jun | 9-7 | 75 | 3,728 | 49.7 | 44.6 | 5 | 28 | 74 | 0 | Sept 27 | @ Min | W | 3 | 143 | 47.7 | 41.0 | 1 | 1 | 59 | 0 |
| Playoffs | | • . | | ·, | | | • | | • • • | • | Oct 13 | Buf | W | 3 | 128 | 42.7 | 43.0 | 0 | 3 | 55 | 0 |
| Jan 6 | @ KC | W | 3 | 131 | 43.7 | 41.0 | 0 | 2 | 57 | 0 | Oct 18 | Hou | W | 1 | 54 | 54.0 | 54.0 | 0 | 0 | 54 | 0 |
| Jan 13 | @ NE | Ĺ | 7 | 316 | 45.1 | 41.3 | 0 | 2 | 62 | 0 | Oct 25 | Pit | Ľ | 4 | 242 | 60.5 | 39.8 | 0 | 1 | 63 | 0 |
| Totals | | 1-1 | 10 | 447 | 44.7 | 41.2 | 0 | 4 | 62 | 0 | Nov 1 | @ Cin | Ĺ | 2 | 72 | 36.0 | 26.0 | 1 | 1 | 36 | 0 |
| | | | | | | | | | | | Nov 8 | Chi | W | IR | | 00.0 | 20.0 | | | | ŭ |
| 2018 Teni | nessee Tita | ans | | | | | | | | | Nov 12 | Ind | Ë | IR | | | | | | | |
| Date | Орр | W/L | No | Yds | Avg | Net | TB | In 20 | Lg | Blk | Nov 22 | @ Bal | W | IR | | | | | | | |
| Sept 9 | @ Mia | L | 4 | 179 | 44.8 | 44.5 | 0 | 4 | 55 | 0 | Nov 29 | @ Ind | W | 4 | 160 | 40.0 | 40.0 | 0 | 4 | 48 | 0 |
| Sept 16 | Hou | W | 5 | 261 | 52.2 | 47.2 | 0 | 1 | 62 | 0 | Dec 6 | Cle | Ĺ | 3 | 138 | 46.0 | 45.7 | 0 | 0 | 54 | 0 |
| Sept 23 | @ Jax | W | 6 | 280 | 46.7 | 41.5 | 1 | 3 | 54 | 0 | Dec 13 | @ Jax | W | 4 | 165 | 41.3 | 41.3 | 0 | 4 | 50 | 0 |
| Sept 30 | Phi | W | 5 | 254 | 50.8 | 38.4 | 1 | 2 | 58 | 0 | Dec 20 | Det | | | | | | | | | |
| Oct 7 | @ Buf | L | 2 | 106 | 53.0 | 49.0 | 0 | 1 | 61 | 0 | Dec 27 | @ GB | | | | | | | | | |
| Oct 14 | Bal | L | 9 | 375 | 41.7 | 36.1 | 0 | 3 | 52 | 0 | Jan 3 | @ Hou | | | | | | | | | |
| Oct 21 | @ LAC | L | 2 | 103 | 51.5 | 44.5 | 0 | 0 | 54 | 0 | Totals | | 9-4 | 10/0 | 31 | 1,428 | 46.1 | 41.6 | 2 | 19 | 66 |
| Nov 5 | @ Dal | W | 1 | 45 | 45.0 | 38.0 | 0 | 1 | 45 | 0 | | | | | | | | | | | |
| Nov 11 | NE | W | 5 | 241 | 48.2 | 42.2 | 0 | 2 | 55 | 0 | | | | | | | | | | | |
| | | | | | | | | | | | - | | | | | | | | | | |
| | | | | | | | | | | | | | | | | | | | | | |

| | | | BRE | TT KER | N'S N | FL ST | ATISTIC | CS | | | | |
|--------|------------------|-----|-----|--------|--------|-------|---------|----|-----|----|-----|------|
| REGUL | AR SEASON | | | P | UNTING | | | | | | | |
| Year | Team | GP | No. | Yds | Avg | Ret | Yds | TB | In | Lg | Blk | Net |
| 2008 | Denver | 16 | 46 | 2,150 | 46.7 | 28 | 330 | 4 | 13 | 64 | 0 | 37.8 |
| 2009 | Denver/Tennessee | 16 | 64 | 2,910 | 45.5 | 27 | 249 | 10 | 27 | 67 | 0 | 38.5 |
| 2010 | Tennessee | 16 | 77 | 3,302 | 42.9 | 35 | 214 | 4 | 24 | 68 | 0 | 39.1 |
| 2011 | Tennessee | 16 | 86 | 3,747 | 43.6 | 36 | 221 | 7 | 31 | 64 | 0 | 39.4 |
| 2012 | Tennessee | 16 | 81 | 3,855 | 47.6 | 39 | 405 | 5 | 30 | 71 | 2 | 40.4 |
| 2013 | Tennessee | 16 | 78 | 3,386 | 43.4 | 35 | 210 | 2 | 32 | 63 | 1 | 39.7 |
| 2014 | Tennessee | 16 | 88 | 4,118 | 46.8 | 43 | 350 | 7 | 28 | 79 | 1 | 40.8 |
| 2015 | Tennessee | 16 | 88 | 4,175 | 47.4 | 47 | 605 | 1 | 34 | 61 | 0 | 40.3 |
| 2016 | Tennessee | 16 | 77 | 3,402 | 44.2 | 36 | 347 | 4 | 32 | 71 | 0 | 38.6 |
| 2017 | Tennessee | 16 | 75 | 3,728 | 49.7 | 40 | 286 | 5 | 28 | 74 | 0 | 44.6 |
| 2018 | Tennessee | 16 | 74 | 3,483 | 47.1 | 33 | 296 | 3 | 39 | 62 | 1 | 41.7 |
| 2019 | Tennessee | 16 | 78 | 3,672 | 47.1 | 30 | 269 | 2 | 37 | 70 | 0 | 43.1 |
| 2020 | Tennessee | 10 | 31 | 1,428 | 46.1 | 11 | 99 | 2 | 19 | 66 | 0 | 41.6 |
| NFL To | otals | 202 | 943 | 43,356 | 46.0 | 440 | 3,881 | 56 | 374 | 79 | 5 | 40.5 |
| PLAYO | FFS | | | P | UNTING | | | | | | | |
| Year | Team | GP | No. | Yds | Avg | Ret | Yds | TB | In | Lg | Blk | Net |
| 2017 | Tennessee | 2 | 10 | 447 | 44.7 | 5 | 35 | 0 | 4 | 62 | 0 | 41.2 |
| 2019 | Tennessee | 3 | 15 | 729 | 48.6 | 3 | 30 | 4 | 6 | 63 | 0 | 41.3 |
| NFL To | otals | 5 | 25 | 1176 | 47.0 | 8 | 65 | 4 | 10 | 63 | 0 | 41.2 |

Single-Game Highs

Punts - 10 (Twice, last at Miami 10/8/17)

Yards - 549 at Miami (10/8/17)

Gross Avg. - 60.5 vs. Pittsburgh (10/25/20)

Net Avg. - 50.2 at Miami (10/8/17)

Long Punt - 79 vs. Indianapolis (12/28/14)

In20 - 8 at Denver (10/13/19)

Additional Statistics

Rushing - 1 rush for 21 yards vs. Denver (9/25/11); 1 for 0

yards vs. Tampa Bay (10/27/19)

Pass Attempts - 1 for 1 for 11 yards vs. L.A. Chargers

(10/20/19); 0 for 1 vs. Houston (12/15/19)

Tackles - 1 (2012), 1 (2018)

Playoff Single-Game Highs

Punts - 7 at New England (1/13/18)

Yards - 316 at New England (1/13/18)

Gross Avg. - 52.5 at Baltimore (1/11/20)


Net Avg. - 44.0 at Kansas City (1/19/20)

Long Punt - 63 at Baltimore (1/11/20)

In20 - 4 at New England (1/4/20)

Additional Playoff Statistics

Pass Attempts - 1 for 1 for 28 yards at Kansas City (1/19/20); 0 for 1 vs. Pittsburgh (10/25/20)



BB KING II

CORNERBACK • 5'10" • 201 LBS • COLLEGE: IOWA

ACQUIRED: TRADE (LAC) - 2020 • NFL EXPERIENCE (NFL/TITANS): 4/1

HOMETOWN: DETROIT, MICH.

GAMES PLAYED/GAMES STARTED: 59/26 (PLAYOFFS: 2/2)

PRO: The Titans acquired Desmond King II from the Los Angeles Chargers prior to the 2020 trade deadline. The 5-foot-10-inch, 201-pound playmaker appeared in 53 games with Los Angeles and earned Associated Press All-Pro honors as both a cornerback and punt returner. The University of Iowa product is a skilled cover corner that has excelled in the slot and is also a willing tackler and blitzer. King II is also an accomplished return specialist having returned two punts for touchdowns during his NFL career.

CAREER HIGHLIGHTS:

- In 2018, King II was named first-team All-Pro at defensive back and a second-team All-Pro at punt returner by the Associated Press.
- With four sacks as a rookie in 2017, King II became the second defensive back to post at least four sacks as a rookie (Bill Bates, 1983).
- King became just the sixth player in NFL history and second defensive back ever to post multiple pick-sixes and at least four sacks over the first two seasons of his career (S Roy Williams, 2002-03).

TITANS TIDBITS:

- King founded the King Kares Foundation in 2017, which provides financial support to underprivileged families in the Detroit area. After establishing itself, King Kares Foundation will expand its financial assistance to Eastern lowa and Southern California.
- In May 2020 during the COVID-19 pandemic, King and his foundation delivered 100 meals to medical professionals at Placentia-Linda Hospital in Placentia, Calif. Additionally, this past Thanksgiving King and his foundation provided 400 ready-to-cook meals to children and their families of Boys & Girls Clubs in the area. Most recently, King Kares held a backpack giveaway in Detroit on July 18, 2020, where recipients received the backpacks filled with notebooks, pencils, football gear and other supplies.
- King is an avid bowler and participates in a bowling league. He has a lifetime high score of 215.

CAREER TRANSACTIONS:

- The Detroit, Mich., native was originally selected by the Los Angeles Chargers in the fifth round (151st overall) of the 2017 NFL Draft.
- Traded by the Chargers to the Titans on Nov. 2, 2020 for a Titans 2021 sixth-round draft choice.

SEASON RECAPS:

2020 (6/3 - Los Angeles Chargers; 6/3 - Tennessee): Saw action in six games with three starts as the nickel back with the Chargers and posted 23 tackles, a sack and a special teams stop. Traded to the Titans on Nov. 2. Has tied for the team lead in passes defensed once at 2020 (at BAL). Has tied for the team lead in quarterback pressures once at 2020 (vs. CLE).

- Against Kansas City (9/20), played as a reserve at cornerback and notched six tackles.
- Against Jacksonville (10/25), recorded four tackles, including a sack. Dropped Gardner Minshew II for a sack in the second quarter.
- Against Chicago (11/8), made his Titans debut as a starter at cornerback and tallied two tackles and a fumble recovery returned for a score.
 Recovered a David Montgomery fumble that was forced by Jeffery Simmons and raced 63 yards for a touchdown in the third quarter.
- Against Indianapolis (11/12), started as the nickel back and collected five tackles
- At Baltimore (11/22), saw action as a reserve at nickel back and totaled

four tackles and two passes defensed. Combined with Jayon Brown to stuff Mark Ingram II for no gain on a rush off right tackle in the first quarter. Knocked down a pass intended for Willie Snead IV in the second quarter. Broke up a pass over the middle intended for Snead IV late in the fourth quarter.

- At Indianapolis (11/29), started as the nickel and recorded three tackles and a quarterback pressure.
- Against Cleveland (12/6), saw significant action as a reserve at the nickel back and tallied six tackles and a quarterback pressure.
- At Jacksonville (12/13), played as a reserve at nickel back and notched three tackles, including a stop for loss. Tripped up Laviska Shenault Jr. for a five-yard loss on a short pass late in the second quarter.

2019 (15/7 - Los Angeles Chargers): Played in 15 games, starting seven as the third cornerback and one at safety. Was inactive for another contest. Totaled 54 tackles, 2.5 sacks and four tackles for loss. Broke up a pass, forced a fumble and recovered a fumble. Returned 16 kickoffs for 331 yards (20.7 avg.), including a 43-yarder, to reach 1,000 career kickoff return yards. Added 21 punt returns for 118 yards (5.6 avg.), including one that he took 68 yards for a touchdown. Posted a special teams tackle.

- Against Indianapolis (9/8), recorded three tackles and a tackle for loss.
 Shed the block of Anthony Castonzo in the first quarter to run Marlon
 Mack out of bounds for a three-yard loss.
 Returned a kickoff 43 yards and returned a punt.
- At Miami (9/29), posted four tackles. Recorded a single-game career-high 2.5 sacks for 14 yards. Beat Kenyan Drake late in the first half to split a sack with Joey Bosa. On one of the solo sacks, sprinted up in the face of Josh Rosen to bring him down for a five-yard sack as the quarterback rolled to his right. Added a forced fumble.
- Against Denver (10/6), returned a punt for a 68-yard touchdown to become the eighth Charger with multiple touchdowns on punt returns while with the team.

2018 (16/8, 2/2 - Los Angeles Chargers): Recognized by The Associated Press as a first-team All-Pro as a defensive back and second-team All-Pro as a punt returner. Appeared in 16 games with eight starts as the third corner and recorded 60 tackles, four tackles for loss, 13 passes defensed and a fumble recovery. Registered three interceptions, returning them for a total of 75 yards, including one for a 42-yard touchdown. Became just the sixth player in NFL history and second defensive back ever to post multiple pick-sixes and at least four sacks over the first two seasons of his career (S Roy Williams, 2002-03). Added 23 punt returns for 318 yards, including a 73-yarder that went for a score. Forced a fumble and posted a tackle on kickoff coverage. Returned 22 kickoffs for 522 yards. Started both postseason games as the team's nickel back and recorded 10 tackles, a one-yard sack and a tackle for loss. Posted six kickoff returns for 179 yards (29.8 avg.), including a 72-yarder. Returned five punts for 46 yards (9.2 avg.), including a 33-yarder to set a record for the longest in Chargers postseason history.

- At Los Angeles Rams (9/23), started as the nickel and posted five tackles and a tackle for loss. Recovered a first quarter fumble by Todd Gurley II after he was stripped by Brandon Mebane, marking the first recovery of his career
- At Cleveland (10/14), started as the third cornerback and set a singlegame career high with two interceptions. On the first pick, undercut Jarvis Landry and returned the interception 33 yards to the Cleveland 10-yard line. Picked off his second pass of the day in the fourth quarter after jumping a hitch-route by David Njoku.
- At Seattle (11/4), named AFC Defensive Player of the Week for his

performance in a Week 9 win over the Seahawks. Totaled three pass breakups and an interception in the fourth quarter that he returned for a touchdown. On the play, jumped the route of David Moore along the left sideline to pick off Russell Wilson and return it for the 42-yard score.

- At Pittsburgh (12/2), posted 10 tackles and a pair of passes defensed.
 Dove to break up a pass on a crossing-route by JuJu Smith-Schuster in the second quarter. In the fourth quarter, dove to undercut a route by Jesse James. Earned AFC Special Teams Player of the Week honors in a Week 13 victory after registering a 73-yard punt return for a score. Added two tackles on special teams.
- At Denver (12/30), posted five tackles and a tackle for loss. Forced a
 fumble on kickoff coverage and recorded a special teams tackle. Punched
 the ball away from River Cracraft on kickoff coverage in the fourth quarter,
 forcing a turnover after it was recovered by Brandon Facyson along the
 sideline with a diving effort.
- At Baltimore (1/6), registered three tackles, a sack and a tackle for loss in the Wild Card matchup. Contained Lamar Jackson on a passing play before beating the block of Maxx Williams to record the one-yard sack as Jackson began to scramble. Returned four punts for 46 yards (11.5 avg.), including a 33-yarder that set a record as the longest in Chargers postseason history. Recorded a 72-yard kickoff return, the second-longest in team postseason history.
- At New England (1/13), posted seven tackles after starting as the third cornerback in the divisional playoffs. Added a special teams tackle.

2017 (16/4 - Los Angeles Chargers): Appeared in all 16 games, starting four contests as the third cornerback. Registered 71 tackles, including four sacks and six tackles for loss. Posted a 90-yard pick-six on his first interception of his career. With four sacks, tied Rodney Harrison (1997, '98) for the second-most sacks by a defensive back in a single season in Chargers history. Became the first defensive back since 1997 to post at least 3.5 sacks as a rookie and the second-ever to have four (Bill Bates, 1983). Posted seven special teams tackles on kickoff coverage, pinning opponents inside the 20-yard line once. Registered 17 kickoff returns for 353 yards (20.8 avg.) and a two-yard punt return.

- At Denver (9/11), made his NFL debut, appearing on three defensive snaps and nine special teams plays. Broke up a pass from Trevor Siemian intended for Bennie Fowler III that ended up being intercepted by Adrian Phillips.
- Against Miami (9/17), started first game of his career as the third cornerback and registered five tackles, including a tackle for loss.
 Dropped WR Jarvis Landry for a seven-yard loss on an end-around run in the first quarter.
- At New England (10/29), started the third game of his career as the nickel back, finishing with four solo tackles, the first sack of his career, a tackle for loss and a pass defensed. Broke up a third-down pass at the end of the first half from Tom Brady intended for Danny Amendola in the middle of the field to force a New England field goal. In the third quarter, sacked Brady for zero yards, registering the first sack of his career.
- At Jacksonville (11/12), posted five solo tackles, including a sack. Chased down Blake Bortles for a zero-yard sack in the third quarter.
- At Dallas (11/23), registered three solo tackles, a 90-yard pick-six on his first interception of his career and two special teams tackles on kickoff coverage. Jumped in front of a fourth quarter pass from Dak Prescott intended for Cole Beasley in the left flat and returned it 90 yards for a score.
- Against Cleveland (12/3), posted a then-career-high six solo tackles, including two tackles for loss and a five-yard sack. Came off the edge to bring down DeShone Kizer for his third sack of the season. Returned three kickoffs for 82 yards (27.3 avg.), including a career-long 44-yard return.
- Against Washington (12/10), started as the third cornerback, setting a
 career high with 10 tackles while adding a six-yard sack, a tackle for loss
 and a pass defensed. Broke up a pass from Kirk Cousins to Vernon Davis
 by putting his helmet on the football as Davis tried to corral the pass. On
 third down in the third quarter, dropped Cousins to the ground for the sack.

COLLEGE:

- Played four seasons (2013-16) at lowa, setting school records with 53 games played and 51 starts. Was the only Big Ten player in a 20-year stretch with 12-plus interceptions and over 1,500 combined return yards. Finished his career as one of two players in lowa history with three career interceptions returned for touchdowns.
- In 2015, received the Jim Thorpe Award, which is annually given to the nation's best defensive back. Also won the Jack Tatum Award, presented

by the Touchdown Club of Columbus, as the best defensive back in college football. Also received the Tatum-Woodson Big Ten Conference Defensive Back of the Year Award while winning Iowa's Most Valuable Player on defense and the Reggie Roby Special Teams Award

- As a senior (2016), started all 13 games at cornerback and recorded 58 tackles, with 3.5 tackles for loss. Shared the team lead with three interceptions and ranked second with seven pass break-ups. Averaged 10.2 yards on 26 punt returns and 27.8 yards on 27 kickoff returns.
- As a junior (2015), started all 14 games at cornerback and recorded 72 tackles and eight interceptions for 118 yards and one touchdown. Led the team with 13 pass break-ups. Averaged 14.2 yards on 17 punt returns and 24.4 yards on 29 kickoff returns.
- As a sophomore (2014), started all 13 games and recorded 64 tackles. Shared the team lead with three interceptions for 72 yards and one touchdown. Also had five pass break-ups and two tackles for loss.
- As a true freshman (2013), saw action in all 13 games, with 12 starts and recorded 69 tackles, including three tackles for loss. Collected eight pass break-ups and two recovered fumbles
- Earned a degree with a double-major in African-American studies and broadcasting from lowa.

PERSONAL:

- Earned first-team All-State honors as a junior and senior at East English Village Preparatory Academy in Detroit, Mich.
- Set a Michigan high school record with 29 career interceptions. Also played running back for the Bulldogs, setting a school record for career rushing yards.
- As a senior, ran for 2,360 yards and 33 touchdowns and posted 56 tackles and seven interceptions.
- Named first-team All-City for his sophomore, junior and senior seasons.
 Earned second-team All-State honors as a sophomore.
- Lettered four years in football and four years in track & field, competing in sprint events and relays.
- Follow King on Twitter at @blaqbadger14.
- Follow King on Instagram at @iiam_blaqbadger14.
- Born Desmond E. King II on Dec. 14, 1994 in Detroit, Mich.

DESMOND KING II'S TITANS DEFENSIVE GAME-BY-GAME 2020 Tennessee Titans 3 3 0 0.0 0.0 0 1 0 0 0 0 0 0 0 0 Dec 13 @ Jax W p Opp W/L P/S Tot Solo Asst Sk - Yds QBP TFL Int- Yds -TD PD FF FR - Yds SpT Date Dec 20 Det W S 0.0 0.0 0 0 0 0 0 0 1 63t Nov 8 Chi 2 0 Dec 27 @ GB Nov 12 Ind L S 5 2 3 0.0 0.0 0 0 0 0 0 0 0 0 0 0 Jan 3 Nov 22 @ Bal W 4 1 0.0 0.0 0 0 0 0 0 2 0 0 0 0 Totals 4-2 6/3 23 15 8 0.0 0.0 2 1 0 0 0 2 0 1 63t 0 Nov 29 @ Ind W S 3 2 1 0.0 0.0 0 0 0 0 0 0 0 0 Dec 6 Cle 6 3 3 0.0 0.0 0 0 0 0 0 0 0

| | | | | D | ES | M | ON | D KI | NG |) II | 'S 1 | ITA | NS R | ETU | RN | GAI | ΛE- | BY. | -G/ | AM | Ε | | | | | | |
|--|-----|------------------------------|----------------------|------|----------------------|------------------------------|------------------------------|-------------------------------|----------------------------|------|---|--|---|---------------------|----------|-------|------|-----|-----|-----|---|-----|------|----|-----|-----|---|
| 2020 Tenne Date Nov 8 Nov 12 Nov 22 Nov 29 Dec 6 | | W-L W L W W L | P/S S S p S p | | UNT R FC 0 0 0 0 0 0 | Yds 0 0 0 0 0 | Avg - - - - - | Lg TD 0 0 0 0 0 0 0 0 0 0 0 0 | No 0 0 0 0 0 0 | | F RETUR Avg - - - - - | NS Lg TD 0 0 0 0 0 0 0 0 0 0 0 0 0 0 0 0 0 0 | Dec 1 Dec 2 Dec 2 Jan 3 Total | 0 [7 @ (@ H | et GB | . г | 0 | 0 | 0 | 0.0 | 0 | 0 | 0 | 0 | 0.0 | 0 | 0 |
| | | | | | | | | DES | MO | N | K | ING | II'S I | NFL | ST | ATIS' | ΓIC | S | | | | | | | | | |
| REGU | LAR | SEA | SON | | | | TAC | KLES | 6 | | | | | | IN. | TERCE | PTIC | ONS | | | | FUN | /BLE | ES | | | |
| Year | Tea | am | | GP | G | S | Tot | Solo | As | sst | Sk | Yds | QBP | TFL | No | Yds | Lg | T | D | PD | F | FF | FR | Y | ds | SpT | _ |
| 2017 | L.A | . Cha | argers | s 16 | | 4 | 71 | 61 | | 10 | 4.0 | 11.0 | NA | 6 | 1 | 90 | 90t | | 1 | 6 | | 0 | C |) | 0 | 7 | 7 |
| 2018 | L.A | . Cha | argers | s 16 | | 8 | 60 | 46 | ; | 14 | 0.0 | 0.0 | NA | 4 | 3 | 75 | 42t | | 1 | 13 | | 1 | 1 | | 0 | 1 | |
| 2019 | L.A | . Cha | arders | s 15 | | 8 | 54 | 40 |) | 14 | 2.5 | 14.0 | NA | 4 | 0 | 0 | 0 | | 0 | 1 | | 1 | 1 | | 13 | 1 | |

| 2010 | L.A. Chargers | 10 | 0 | 00 | 40 | 14 | 0.0 | 0.0 | INA | 4 | 3 | 75 | 421 | | 13 | | - 1 | U | |
|---------------|--------------------|----|-----|-----|---------------|-------------|-----|------|-----|----|------|------------|------|-----------|----|-----|-----|-----|----|
| 2019 | L.A. Chargers | 15 | 8 | 54 | 40 | 14 | 2.5 | 14.0 | NA | 4 | 0 | 0 | 0 | 0 | 1 | 1 | 1 | 13 | 1 |
| 2020 | L.A. Chargers | 6 | 3 | 23 | 18 | 5 | 1.0 | 0.0 | NA | 0 | 0 | 0 | 0 | 0 | 0 | 0 | 0 | 0 | 1 |
| 2020 | Tennessee | 6 | 3 | 23 | 15 | 8 | 0.0 | 0.0 | 2 | 1 | 0 | 0 | 0 | 0 | 2 | 0 | 1 | 63t | 0 |
| NFL To | otals | 59 | 26 | 231 | 180 | 51 | 7.5 | 25.0 | 2 | 15 | 4 | 165 | 90t | 2 | 22 | 2 | 3 | 63t | 10 |
| | | | | | | | | | | | | | | | | | | | |
| | | | | | | | | | | | | | | | | | | | |
| REGUI | LAR SEASON | | | PUN | ΓRETU | JRNS | | | | | KICK | OFF | RETU | RNS | | | | | |
| REGUI Year | LAR SEASON Team | No |) F | _ | Γ RETU /ds | JRNS Avg | | Lg | TD | No | _ | OFF Yds | _ | RNS vg | Lg | 1 7 | TD | | |

| Year | Team | No | FC | Yds | Avg | Lg | TD | No | Yds | Avg | Lg | TD | |
|-------|---------------|----|----|-----|------|-----|----|----|-------|------|----|----|--|
| 2017 | L.A. Chargers | 1 | 1 | 2 | 2.0 | 2 | 0 | 17 | 353 | 20.8 | 44 | 0 | |
| 2018 | L.A. Chargers | 23 | 8 | 318 | 13.8 | 73t | 1 | 22 | 522 | 23.7 | 40 | 0 | |
| 2019 | L.A. Chargers | 21 | 11 | 118 | 5.6 | 68t | 1 | 16 | 331 | 20.7 | 43 | 0 | |
| 2020 | L.A. Chargers | 6 | 4 | 17 | 2.8 | 7 | 0 | 0 | 0 | 0.0 | 0 | 0 | |
| 2020 | Tennessee | 0 | 0 | 0 | 0.0 | 0 | 0 | 0 | 0 | 0.0 | 0 | 0 | |
| NFL T | otals | 51 | 24 | 455 | 8.9 | 73t | 2 | 55 | 1.206 | 21.9 | 44 | 0 | |

| PLAYOFFS | | | | TACKLES | | | | | | | INTERCEPTIONS | | | | | FUMBLES | | | |
|------------|-------------|-------|----|---------|------|------|-----|-----|-----|-----|---------------|-----|----|----|----|---------|----|-----|-----|
| Year | Team | GP | GS | Tot | Solo | Asst | Sk | Yds | QBP | TFL | No | Yds | Lg | TD | PD | FF | FR | Yds | SpT |
| 2018 | L.A. Charge | ers 2 | 2 | 10 | 6 | 4 | 1.0 | 1.0 | NA | 1 | 0 | 0 | Ö | 0 | 0 | 0 | 0 | 0 | 2 |
| NFL Totals | | 2 | 2 | 10 | 6 | 4 | 1.0 | 1.0 | NA | 1 | 0 | 0 | 0 | 0 | 0 | 0 | 0 | 0 | 2 |

| PLAYOFFS | | | Pl | JNT RET | URNS | | | KIC | | | | | |
|------------|---------------|----|----|---------|------|----|----|-----|-----|------|----|----|--|
| Year | Team | No | FC | Yds | Avg | Lg | TD | No | Yds | Avg | Lg | TD | |
| 2018 | L.A. Chargers | 5 | 1 | 46 | 9.2 | 33 | 0 | 6 | 179 | 29.8 | 72 | 0 | |
| NFL Totals | | 5 | 1 | 46 | 9.2 | 33 | 0 | 6 | 179 | 29.8 | 72 | 0 | |

Single-Game Highs

Tackles - 10 (Twice, last at Pittsburgh 12/2/18)

Interceptions - 2 at Cleveland (10/14/18)

Passes Defensed - 3 at Cleveland (10/14/18)

Sacks - 2.5 at Miami (9/29/19)

Tackles For Loss - 2 vs. Cleveland (12/3/17)

Forced Fumble - 1 (Twice, last at Miami 9/29/19)

Fumble Recoveries - 1 (Three times, last vs. Chicago 11/8/20)

Punt Returns - 4 (Three times, last at Seattle 11/4/18)

Punt Return Yards - 82 vs. San Francisco (9/30/18)

Punt Return Long - 73t at Pittsburgh (12/2/18)

Punt Return Touchdowns - 1 (Twice, last vs. Denver 10/6/19)

Kickoff Returns - 3 (Five times, last vs. Arizona 11/25/18)

Kickoff Return Yards - 87 vs. Arizona (11/25/18)

Kickoff Return Long - 44 vs. Cleveland (12/3/17)

Playoff Single-Game Highs

Tackles - 7 at New England (1/13/19)

Sacks - 1 at Baltimore (1/6/19)

Punt Returns - 4 at Baltimore (1/6/19)

Punt Return Yards - 46 at Baltimore (1/6/19)

Punt Return Long - 33 at Baltimore (1/6/19)

Kickoff Returns - 5 at New England (1/13/19)


Kickoff Return Yards - 107 at New England (1/13/19)

Kickoff Return Long - 72 at Baltimore (1/6/19)

Additional Statistics

Defensive Touchdowns - 3 (90-yard interception return at Dallas, 11/23/17; 42-yard interception return at Seattle, 11/4/18; 63-yard fumble return vs. Chicago 11/8/20)

Special Teams Forced Fumble - 1 at Denver (12/30/18)



HAROLD LANDRY III

OUTSIDE LINEBACKER • 6'2" • 252 LBS • COLLEGE: BOSTON COLLEGE ACQUIRED: 2ND ROUND - 2018 • NFL EXPERIENCE (NFL/TITANS): 3/3 HOMETOWN: SPRING LAKE, N.C.

GAMES PLAYED/GAMES STARTED: 44/32 (PLAYOFFS: 3/3)



PRO: The Titans traded up to select outside linebacker Harold Landry III with the 41st overall pick in the second round of the 2018 NFL Draft. The 6-foot-2-inch, 252-pound defender possesses a unique ability to bend the edge as a pass rusher and use his speed, athleticism and long arms to get to the quarterback. He finished his career at Boston College ranked second in school history with 26 career sacks.

CAREER HIGHLIGHTS:

- In 2019, Landry started all 16 games and led the team with a career-high nine sacks. He started all three postseason games in 2019 and tallied a team-best eight quarterback pressures.
- In 2018, made his NFL debut and appeared in 15 games on the season. His 4.5 sacks tied for third on the team and his 18 quarterback pressures tied for second.

TITANS TIDBITS:

- Landry could have entered the NFL Draft following his 16.5-sack junior season at Boston College. However, he chose to stay in school and received his degree in communications in December 2017.
- Landry enjoys traveling. One of his favorite getaways is Destin, Fla.
- He and his son, Greyson, share the same June 5 birthday.
- Landry's 26 career sacks at Boston College were exceeded in school history by only Mathias Kiwanuka (37.5 from 2002-05).
- In 2016, he set a Boston College record and led the nation with 16.5 sacks. His seven forced fumbles also ranked first nationally.

CAREER TRANSACTIONS:

• The Spring Lake, N.C., native was selected by the Titans in the second round (41st overall) of the 2018 NFL Draft.

SEASON RECAPS:

2020 (13/13): Leads the team with 4.5 sacks, 21 quarterback pressures and eight tackles for loss. Has led or tied for the team lead in sacks four times in 2020 (vs. BUF, vs. CHI, at BAL, at IND). Has led or tied for the team lead in quarterback pressures seven times in 2020 (at DEN, vs. JAX, vs. BUF, vs. CHI, at BAL, at IND, vs. CLE). Has tied for the team lead in passes defensed twice in 2020 (vs. JAX, at CIN).

- At Denver (9/14), started at outside linebacker and collected four tackles, including a stop for loss and a team-best three quarterback pressures.
 Stopped Jerry Jeudy for a two-yard loss on a short pass in the fourth quarter.
- Against Jacksonville (9/20), started at outside linebacker and posted five tackles, an interception, three quarterback pressures and two passes defensed. Came off the edge and deflected a pass intended for Collin Johnson in the second quarter. Sealed the victory by intercepting a Gardner Minshew II pass that was deflected by Jeffrey Simmons with 47 seconds remaining in the game.
- At Minnesota (9/27), started at outside linebacker and registered five tackles, three quarterback pressures and a pass defensed. Broke up a pass intended for Kyle Rudolph in the opening quarter.
- Against Buffalo (10/13), started at outside linebacker and tallied three tackles, including a sack. Dipped through the middle and dropped Josh Allen for a 10-yard sack in the second quarter.
- Against Houston (10/18), started at outside linebacker and produced six tackles, including a half sack, a stop for loss and two quarterback pressures. Combined with DaQuan Jones to drop Deshaun Watson for a three-yard sack early in the first quarter. Shot through the line and dropped Duke Johnson for a two-yard loss on a rush up the middle early in the

second quarter.

- Against Pittsburgh (10/25), started at outside linebacker and registered three tackles, including a stop for loss and a quarterback pressure. Stuffed James Conner for a one-yard loss on a rush up the middle in the third quarter.
- At Cincinnati (11/1), started at outside linebacker and posted five tackles and a pass defensed. Deflected a pass intended for A.J. Green in the final stanza
- Against Chicago (11/8), started at outside linebacker and tallied four tackles, including a sack, a team-best four quarterback pressures and a pass defensed. Sacked Nick Foles for a nine-yard loss in the third quarter. Drew an intentional grounding call with a pass rush on Foles in the third quarter. Broke up a third-and-four pass intended for Darnell Mooney in the final quarter.
- Against Indianapolis (11/12), started at outside linebacker and collected five tackles, including a stop for loss. Stuffed Jonathan Taylor for no gain on a rush up the middle in the first stanza. Dropped Jordan Wilkins for a two-yard loss on a rush off right tackle in the fourth quarter.
- At Baltimore (11/22), started at outside linebacker and totaled seven tackles, including a sack and a quarterback pressure. Combined with Rashaan Evans to stuff Lamar Jackson for no gain on a rush early in the fourth quarter. Dropped Jackson for a nine-yard sack on the second play from scrimmage in overtime to help force a three-and-out, which preceded the Titans' game-winning drive.
- At Indianapolis (11/29), started at outside linebacker and recorded a sack and two quarterback pressures. Dropped Jacoby Brissett for a nine-yard sack late in the fourth quarter.
- Against Cleveland (12/6), started at outside linebacker and tallied three tackles and a quarterback pressure.
- At Jacksonville (12/13), started at outside linebacker and notched two tackles.

2019 (16/16, 3/3): Started all 16 games at outside linebacker and led the team with a career-high nine sacks. Ranked second on the squad with a career-best 28 quarterback pressures. Also notched a career-high 81 tackles, four stops for loss, an interception, a forced fumble and two fumble recoveries. Started all three postseason contests and recorded eight tackles, a sack, a team-best eight quarterback pressures, a stop for loss and a pass defensed. Led or tied for the team lead in sacks eight times in 2019 (vs. IND, at ATL, vs. BUF, vs. TB, at CAR, vs. KC, vs. JAX, at IND). Led or tied for the team lead in quarterback pressures nine times in 2019 (vs. LAC, at CAR, vs. KC, vs. JAX, at IND, vs. HOU, at NE, at BAL, at KC).

- Against Indianapolis (9/15), started at outside linebacker and tallied six tackles, including a sack, a tackle for loss and a fumble recovery. Recovered a Jacoby Brissett fumble midway through the third quarter. Dropped Marlon Mack for no gain on a rush off left end in the final quarter. Ended a Colts' drive by sacking Brissett on third-and-five in the fourth quarter. Stonewalled Mack for a three-yard loss on a rush off left guard in the fourth starza.
- At Atlanta (9/29), started at outside linebacker and registered five tackles, including a team-best and career-high two sacks. Sacked Matt Ryan for a six-yard loss in the third quarter. Ended a Falcons' drive by dropping Ryan for a nine-yard sack on fourth-and-one in the third stanza.
- Against Buffalo (10/6), started at outside linebacker and notched seven tackles, including a sack, a stop for loss and a quarterback pressure.
 Ended a Bills' drive by coming off the edge and sacking Josh Allen for a sixyard loss on third-and-four early in the third quarter. Teamed with Reggie Gilbert to stuff Frank Gore for a one-yard loss on a rush off left end late in the fourth quarter.

- Against L.A. Chargers (10/20), started at outside linebacker and posted three tackles, while tying for the team lead with four quarterback pressures. Teamed with Jeffery Simmons to stonewall Melvin Gordon for a one-yard loss on a rush off right tackle in the opening quarter.
- Against Tampa Bay (10/27), started at outside linebacker and tallied five tackles, including a sack, a forced fumble and a fumble recovery. Combined with Kevin Byard to stuff Ronald Jones for a two-yard loss on a rush up the middle in the first quarter. Came off the edge and sacked Jameis Winston while forcing a fumble that he recovered at the Buccaneers' 36-yard line in the final stanza.
- At Carolina (11/3), started at outside linebacker and produced seven tackles, a sack, an interception, two quarterback pressures and a stop for loss. Collected his first career interception by picking off a Kyle Allen pass that was initially tipped by Kenny Vaccaro on third-and-nine in the opening stanza. Dropped Kyle Allen for an eight-yard sack early in the second quarter. Stonewalled Kyle Allen for a two-yard loss on a bootleg run late in the game.
- Against Kansas City (11/10), started at outside linebacker and registered three tackles, including a sack and a team-high three quarterback pressures. Registered a sack in his third consecutive game. Came off the edge and sacked Patrick Mahomes for an eight-yard loss late in the second quarter.
- Against Jacksonville (11/24), started at outside linebacker and notched eight tackles, including a sack and a team-high three quarterback pressures. Knocked the Jaguars out of field goal range by dropping Nick Foles for an eight-yard sack on third-and-15 in the opening stanza. Recorded his fourth consecutive game with at least one sack.
- At Indianapolis (12/1), started at outside linebacker and posted seven tackles, a sack and a team-best four quarterback pressures. Combined with Austin Johnson to stuff Jonathan Williams for a two-yard loss on a rush off right end late in the first quarter. Dropped Jacoby Brissett for a two-yard sack early in the third quarter. Extended his streak of consecutive games with a sack to five. Stonewalled Jordan Wilkins for no gain on a rush off left end late in the third quarter.
- At Oakland (12/8), started at outside linebacker and amassed five tackles and two quarterback pressures. Dropped Jalen Richard for no gain on a rush off left tackle in the second stanza.
- At Houston (12/29), started at outside linebacker and recorded three tackles and two quarterback pressures. Teamed with Kenny Vaccaro to stuff Taiwan Jones for no gain on a rush off right end in the third quarter.
- At New England (1/4), started at outside linebacker in his postseason debut and posted a tackle, a pass defensed and a team-high three quarterback pressures. Halted a Patriots' drive by stuffing Elandon Roberts for no gain on a third-and-one rush in the second stanza. Broke up a pass intended for Mohamed Sanu Jr. late in the third quarter.
- At Baltimore (1/11), started at outside linebacker and recorded five tackles, including a sack, a stop for loss and three quarterback pressures.
 Ended a Ravens' drive by stuffing Lamar Jackson for no gain on a fourthand-one quarterback sneak in the third quarter. Sacked Lamar Jackson for a one-yard loss on a scramble play late in the fourth quarter.
- 2018 (15/3): Played in 15 games (inactive at Miami 9/9) with three starts at outside linebacker as a rookie. Tied for third on the team with 4.5 sacks and tied for second on the squad with 18 quarterback pressures. Collected 46 tackles, two stops for loss, two passes defensed and a forced fumble. Notched four special teams tackles on coverage units. Was inactive for the regular season opener. Led or tied for the team lead in sacks four times in 2018 (vs. PHI, at DAL, vs. WAS, vs. IND). Led or tied for the team lead in quarterback pressures three times in 2018 (at IND, at NYG, vs. IND). Tied for the team lead in special teams tackles once in 2018 (at BUF). Saw action in his first career NFL game against Houston (9/16/18). Registered his first career sack against Philadelphia (9/30/18). Made his first career start at N.Y. Giants (12/16/18).
- Against Houston (9/16), made his NFL debut as a reserve at outside linebacker and tallied a tackle and two quarterback pressures.
- At Jacksonville (9/23), played as a reserve at outside linebacker and posted three tackles and a quarterback pressure. Halted a Jaguars' drive by stonewalling T.J. Yeldon for no gain on a short pass on third-and-10 late in the second quarter.
- Against Philadelphia (9/30), played as a reserve at outside linebacker and notched four tackles, including a sack, a stop for loss, a forced fumble and a quarterback pressure. Dropped Jay Ajayi for a two-yard loss on a short

- pass in the first quarter. Came off the edge and strip-sacked Carson Wentz and the fumble was recovered by Derrick Morgan at the Eagles' 35-yard line early in the fourth quarter.
- At Dallas (11/5), played as a reserve at outside linebacker and posted four tackles, including a sack, a stop for loss and a quarterback pressure.
 Stuffed Ezekiel Elliott for a two-yard loss on a rush off left tackle in the first stanza. Halted a Cowboys' drive by dropping Dak Prescott for an eightyard sack in the fourth quarter.
- At Houston (11/26), saw action as a reserve at outside linebacker and recorded a career-best six tackles, including a half sack. Teamed with Bennie Logan to drop Alfred Blue for a two-yard loss on a rush off right tackle late in the third quarter. Ended a Texans' drive by combining with Brian Orakpo to sack Deshaun Watson for an eight-yard loss on third-andthree late in the third quarter.
- Against N.Y. Jets (12/2), played as a reserve at outside linebacker and tied a career-high with six tackles.
- At N.Y. Giants (12/16), made his first career NFL start at outside linebacker and posted two tackles and a team-best nine quarterback pressures in the Titans' first shutout win since 2000. Stuffed Saquon Barkley for no gain on a rush up the middle in the second quarter.
- Against Washington (12/22), started at outside linebacker and totaled five tackles, including a sack. Came off the edge and dropped Josh Johnson for a 10-yard sack on third-and-nine in the fourth quarter.
- Against Indianapolis (12/30), started at outside linebacker and registered four tackles, including a sack and a quarterback pressure. Halted a Colts' drive by coming off the edge and dropping Andrew Luck for a seven-yard sack on third-and-three early in the fourth quarter.

COLLEGE:

- In 46 career games playing defensive end for Boston College, he totaled 160 tackles, 26 sacks, 47.5 tackles for loss, seven passes defensed, 10 forced fumbles, one fumble recovery and one interception. His sack total and tackles for loss total ranked second in Eagles history.
- As a senior (2017), played and started eight games before a seasonending ankle injury ended his year. Finished second on the team with five sacks and totaled 38 tackles, 8.5 tackles for loss and two passes defensed.
 Named third-team All-ACC and SBNation honorable mention All-American.
- As a junior (2016), played in all 13 games and recorded 12 starts. Set the school's single-season record with 16.5 sacks, which led the nation. Recorded seven forced fumbles, which also led the country, while his 22 tackles for loss ranked fifth nationally and ranked second all-time for the Eagles. His numerous honors included Walter Camp second-team All-America, AP second-team All-America, Phil Steele fourth-team All-America, second-team All-ACC (Atlantic Coast Sports Media Association and head coaches), AP and Phil Steele first-team All-ACC, the Division I Gold Helmet of the Year and the George "Bulger" Lowe awards.
- As a sophomore (2015), appeared in all 12 games with 11 starts, including the final nine games of the season. Recorded 60 tackles, 15.5 tackles for a loss, 4.5 sacks, three forced fumbles and one fumble recovery. Earned honorable mention All-ACC honors from the league's coaches. He was a member of a defense that was ranked first nationally in total defense (254.3 yards per game). In the ACC, tied for fourth in forced fumbles and tied for eighth in tackles for loss.
- As a freshman (2014), appeared in all 13 games and recorded 11 tackles and 1.5 tackles for a loss.
- Graduated from Boston College with a degree in communications in December 2017.

PERSONAL:

- He and his wife, Danielle, have two sons, Greyson and Ollie.
- At Pine Forest (Fayetteville, N.C.) High School, earned Semper Fi All-America honors as a senior in 2013. Also garnered Associated Press All-State and first-team All-Conference honors in 2013. Ranked seventh among all high school players in North Carolina by Rivals.com. Named the 2013 Mid-South Defensive Player of the Year. Finished the 2013 campaign with 96 tackles (78 solo), 15 tackles for a loss and 17 sacks.
- Tallied second-team All-Conference honors in 2012.
- List of favorites: (TV show) "Suits"; (movie) "Transformers"; (musicians) 21 Savage and Drake; (song on his pregame playlist) "Dreams and Nightmares" by Meek Mill; (meal) Honeycomb cereal; (dessert) vanilla ice cream; and (throwback jersey) Dwyane Wade's Marquette jersey.
- He is the son of Doreen and Harold Landry.

- Follow Landry on Twitter and Instagram at @haroldlandry.
- Born Harold Antonio Landry III on June 5, 1996 in Spring Lake, N.C.

| | | | | | | ŀ | łA | RO | L | L | A | NE |) F | PY | | II, | S | D | = | EN | SIV | Έ | G/ | N | E | -B | Y - | GA | ME | | | | | | | | | |
|----------|----------|--------|--------|-------|--------|------|-----|-------|-----|-----|-------|-------|--------|----|------|--------|--------|-----|-----|----------|----------|--------|-------|----------|--------|------|------------|-------|-----|-----|---------|-------|------|------|------|--------|-------|---|
| 2018 Ter | nessee . | Titans | ; | | | | | | | | | | | | | | | |] [| Dec 1 | @ Ind | W | S | 7 | 3 | 4 | 1.0 | 2.0 | 4 | 0 | 0 | 0 | 0 | 0 | 0 | 0 | 0 | 0 |
| Date | Opp | W/L | P/S | Tot S | Solo A | Asst | Sk | - Yds | QBP | TFL | Int- | Yds - | TD I | PD | FF I | FR - ' | Yds | SpT | | Dec 8 | @ Oak | W | S | 5 | 4 | 1 | 0.0 | 0.0 | 2 | 0 | 0 | 0 | 0 | 0 | 0 | 0 | 0 | 0 |
| Sept 9 | @ Mia | L | IA | | | | | | | | | | | | | | | | | Dec 15 | Hou | L | S | 4 | 3 | 1 | 0.0 | 0.0 | 3 | 0 | 0 | 0 | 0 | 0 | 0 | 0 | 0 | 0 |
| Sept 16 | Hou | W | р | 1 | 0 | 1 | 0.0 | 0.0 | 2 | 0 | 0 | 0 | 0 | 0 | 0 | 0 | 0 | 0 | | Dec 22 | NO | L | S | 2 | 1 | 1 | 0.0 | 0.0 | 1 | 0 | 0 | 0 | 0 | 0 | 0 | 0 | 0 | 0 |
| Sept 23 | @ Jax | W | p | 3 | 2 | 1 | 0.0 | 0.0 | 1 | 0 | 0 | 0 | 0 | 0 | 0 | 0 | 0 | 0 | | Dec 29 | @ Hou | W | S | 3 | 1 | 2 | 0.0 | 0.0 | 2 | 0 | 0 | 0 | 0 | 0 | 0 | 0 | 0 | 0 |
| Sept 30 | Phi | W | p | 4 | 3 | 1 | 1.0 | 5.0 | 1 | 1 | 0 | 0 | 0 | 0 | 1 | 0 | 0 | 0 | Ī | otals | | 9-7 | 16/16 | 81 | 56 | 25 | 9.0 | 53.0 | 28 | 4 | 1 | 0 | 0 | 1 | 1 | 2 | 0 | 0 |
| Oct 7 | @ Buf | L | p | 2 | 1 | 1 | 0.0 | 0.0 | 1 | 0 | 0 | 0 | 0 | 0 | 0 | 0 | 0 | 1 | l P | Playoffs | | | | | | | | | | | | | | | | | | |
| Oct 14 | Bal | L | p | 2 | 1 | 1 | 0.0 | 0.0 | 0 | 0 | 0 | 0 | 0 | 1 | 0 | 0 | 0 | 0 | | lan 4 | @ NE | W | S | 1 | 1 | 0 | 0.0 | 0.0 | 3 | 0 | 0 | 0 | 0 | 1 | 0 | 0 | 0 | 0 |
| Oct 21 | @ LAC | L | p | 2 | 0 | 2 | 0.0 | 0.0 | 0 | 0 | 0 | 0 | 0 | 0 | 0 | 0 | 0 | 1 | j | lan 11 | @ Bal | W | S | 5 | 4 | 1 | 1.0 | 1.0 | 3 | 1 | 0 | 0 | 0 | 0 | 0 | 0 | 0 | 0 |
| Nov 5 | @ Dal | W | p | 4 | 2 | 2 | 1.0 | 8.0 | 1 | 1 | 0 | 0 | 0 | 0 | 0 | 0 | 0 | 0 | | lan 19 | @ KC | Ĺ | S | 2 | 1 | 1 | 0.0 | 0.0 | 2 | 0 | 0 | 0 | 0 | 0 | 0 | 0 | 0 | 0 |
| Nov 11 | NE | W | p | 2 | 1 | 1 | 0.0 | 0.0 | 1 | 0 | 0 | 0 | 0 | 0 | 0 | 0 | 0 | 0 | | otals | 0 | 2-1 | 3/3 | 8 | 6 | 2 | 1.0 | 1.0 | 8 | 1 | 0 | 0 | 0 | 1 | 0 | 0 | | 0 |
| Nov 18 | @ Ind | L | D. | 3 | 2 | 1 | 0.0 | 0.0 | 1 | 0 | 0 | 0 | 0 | 0 | 0 | 0 | 0 | 1 | 1 | | | | 0,0 | • | • | - | | | • | · | • | • | • | | • | • | • | • |
| Nov 26 | @ Hou | L | p | 6 | 4 | 2 | 0.5 | 4.0 | 0 | 0 | 0 | 0 | 0 | 0 | 0 | 0 | 0 | 0 | 2 | 2020 Ten | nessee 1 | Titans | 3 | | | | | | | | | | | | | | | |
| Dec 2 | NYJ | W | D | 6 | 3 | 3 | 0.0 | 0.0 | 0 | 0 | 0 | 0 | 0 | 0 | 0 | 0 | 0 | 0 | Ι. | Date | | | | Tot S | iolo 4 | isst | Sk | - Yds | QBP | TFL | Int - ' | Yds - | ו חד | PD F | F FI | R - Yo | ls Sn | т |
| Dec 6 | Jax | W | D | 0 | 0 | 0 | 0.0 | 0.0 | 0 | 0 | 0 | 0 | 0 | 1 | 0 | 0 | 0 | 1 | - | Sept 14 | @ Den | W | S | 4 | 4 | 0 | 0.0 | 0.0 | 3 | 1 | 0 | 0 | 0 | 0 | 0 | 0 | | 0 |
| Dec 16 | @ NYG | W | Ś | 2 | 1 | 1 | 0.0 | 0.0 | 9 | 0 | 0 | 0 | 0 | 0 | 0 | 0 | 0 | 0 | | Sept 20 | Jax | W | S | 5 | 2 | 3 | 0.0 | 0.0 | 3 | 0 | 1 | 0 | 0 | 2 | 0 | 0 | - | 0 |
| Dec 22 | Was | W | S | 5 | 3 | 2 | 1.0 | 10.0 | 0 | 0 | 0 | 0 | 0 | 0 | 0 | 0 | 0 | 0 | | Sept 27 | @ Min | W | S | 5 | 3 | 2 | 0.0 | 0.0 | 3 | 0 | 0 | 0 | 0 | 1 | 0 | 0 | • | 0 |
| Dec 30 | Ind | Ĺ | S | 4 | 3 | 1 | 1.0 | 7.0 | 1 | 0 | 0 | 0 | 0 | 0 | 0 | 0 | 0 | 0 | | Oct 13 | Buf | w | S | 3 | 3 | 0 | 1.0 | 10.0 | 1 | 1 | 0 | 0 | 0 | 0 | 0 | 0 | 0 | 0 |
| Totals | | 9-7 | 15/3 | 46 | 26 | 20 | 4.5 | 34.0 | 18 | 2 | 0 | 0 | 0 | 2 | 1 | 0 | 0 | 4 | | Oct 18 | Hou | w | S | 6 | 5 | 1 | 0.5 | 1.5 | 2 | 1 | 0 | n | n | n | n | n | n | n |
| | | • . | . 0, 0 | | | | | •• | | - | • | • | • | - | • | ٠ | • | · | | Oct 25 | Pit | ï | S | 3 | 3 | 'n | 0.0 | 0.0 | 1 | 1 | 0 | 0 | n | n | n | n | n | 0 |
| 2019 Ter | nessee ' | Titans | | | | | | | | | | | | | | | | | - 1 | Nov 1 | @ Cin | ī | S | 5 | 3 | 2 | 0.0 | 0.0 | ١ | ١ | ٥ | 0 | n | 1 | n | n | 0 | n |
| Date | Орр | W/L | | Tot S | Solo A | Asst | Sk | - Yds | QBP | TFL | Int - | Yds - | ו חד | חפ | FF F | FR - ' | 2hY | SnT | | Nov 8 | Chi | W | S | 1 | 3 | 1 | 1.0 | 9.0 | 1 | 1 | ٥ | ٥ | n | 1 | n | n | 0 | n |
| Sept 8 | @ Cle | W | S | 5 | 3 | 2 | 0.0 | 0.0 | 1 | 0 | 0 | 0 | 0 | 0 | 0 | 0 | 0 | 0 | | Nov 12 | Ind | ĭ | S | 5 | 1 | 1 | 0.0 | 0.0 | 1 | 1 | ٥ | ٥ | n | ١ | n | n | 0 | n |
| Sept 15 | Ind | ï | S | 6 | 4 | 2 | 1.0 | 0.0 | 1 | 1 | n | 0 | n | n | n | 1 | n | 0 | | Nov 12 | @ Bal | W | 9 | 7 | 4 | 2 | 1.0 | 9.0 | 1 | 1 | ٥ | 0 | ٥ | ٥ | 0 | 0 | 0 | 0 |
| Sept 19 | @ Jax | ī | S | 4 | 2 | 2 | 0.0 | 0.0 | 'n | 1 | 0 | 0 | n | n | n | n | n | 0 | | Nov 22 | @ Ind | ۱۸/ | S | 1 | 1 | ٥ | 1.0 | 9.0 | 2 | 1 | ٥ | 0 | ٥ | ٥ | 0 | 0 | 0 | 0 |
| Sept 29 | @ Atl | w | S | 5 | 3 | 2 | 2.0 | 15.0 | 0 | 'n | 0 | 0 | n | n | n | n | n | 0 | | Dec 6 | Cle | 1 | S | 2 | 2 | 4 | 0.0 | 0.0 | 4 | ١ | 0 | 0 | ٥ | ٥ | 0 | 0 | 0 | 0 |
| Oct 6 | Buf | 1 | S | 7 | 6 | 1 | 1.0 | 6.0 | 1 | 1 | 0 | ٥ | ٥ | ٥ | ٥ | n | ٥ | 0 | | Dec 13 | @ Jax | W | S | 2 | 2 | ١ | 0.0 | 0.0 | 0 | 0 | 0 | 0 | 0 | 0 | 0 | 0 | 0 | 0 |
| Oct 13 | @ Den | L | S | 7 | 6 | 1 | 0.0 | 0.0 | 1 | 0 | 0 | 0 | ٥ | ٥ | ٥ | ٥ | ٥ | 0 | | | | VV | 5 | 2 | 2 | U | 0.0 | 0.0 | U | U | U | U | U | U | U | U | U | U |
| Oct 13 | LAC | W | S | 2 | 2 | 1 | 0.0 | 0.0 | 1 | 0 | ٥ | ٥ | ٥ | ٥ | ٥ | ٥ | ٥ | 0 | | Dec 20 | Det | | | | | | | | | | | | | | | | | |
| Oct 20 | TB | W | S | 5 | 7 | 1 | 1.0 | 6.0 | 4 | 0 | 0 | 0 | O O | 0 | 1 | 1 | U N | 0 | | Dec 27 | @ GB | | | | | | | | | | | | | | | | | |
| Nov 3 | @ Car | ٧٧ | S | 7 | 4 | 1 | | | 0 | 1 | 1 | 0 | U n | 1 | 1 | 1 | 0 | 0 | - 1 | lan 3 | @ Hou | | 4040 | | | 44 | 4.5 | 00.5 | 04 | • | _ | • | • | - | • | • | • | _ |
| | | L | - | 1 | 0 | 1 | 1.0 | 8.0 | 2 | 1 | 1 | U | U | 1 | 0 | U | U | • | 1 | Totals | | 9-4 | 13/13 | 53 | 39 | 14 | 4.5 | 38.5 | 21 | 8 | 1 | 0 | 0 | 5 | 0 | 0 | 0 | 0 |
| Nov 10 | KC | W | S | 3 | 2 | 1 | 1.0 | 8.0 | 3 | 0 | 0 | 0 | U | U | U | U | 0 | 0 | | | | | | | | | | | | | | | | | | | | |
| Nov 24 | Jax | W | S | 8 | 6 | 2 | 1.0 | 8.0 | 3 | U | U | U | U | U | U | U | U | 0 | ı | | | | | | | | | | | | | | | | | | | |
| | | | | | | | | | | | | | | | | | | | | | | | | | | | | | | | | | | | | | | |

| | | | | H | ARO | LD L | ANI | DRY | III'S | NFL | . ST | ATIS | TIC | S | | | | | |
|-------|------------|----|----|-----|------|------|------|-------|-------|-----|------|------|------|----|----|-----|-------|-----|-----|
| REGU | LAR SEASON | I | | TAC | KLES | | | | | | INT | ERCE | PTIO | NS | | FUN | /BLE | S | |
| Year | Team | GP | GS | Tot | Solo | Asst | Sk | Yds | QBP | TFL | No | Yds | Lg | TD | PD | FF | FR | Yds | SpT |
| 2018 | Tennessee | 15 | 3 | 46 | 26 | 20 | 4.5 | 34.0 | 18 | 2 | 0 | 0 | Ö | 0 | 2 | 1 | 0 | 0 | 4 |
| 2019 | Tennessee | 16 | 16 | 81 | 56 | 25 | 9.0 | 53.0 | 28 | 4 | 1 | 0 | 0 | 0 | 1 | 1 | 2 | 0 | 0 |
| 2020 | Tennessee | 13 | 13 | 53 | 39 | 14 | 4.5 | 38.5 | 21 | 8 | 1 | 0 | 0 | 0 | 5 | 0 | 0 | 0 | 0 |
| NFL T | otals | 44 | 32 | 180 | 121 | 59 | 18.0 | 125.5 | 67 | 14 | 2 | 0 | 0 | 0 | 8 | 2 | 2 | 0 | 4 |
| | | | | | | | | | | | - | | | | | | | _ | |
| PLAY | OFFS | | | TAC | KLES | | | | | | INT | ERCE | PTIO | NS | | FUN | /IBLE | S | |
| Year | Team | GP | GS | Tot | Solo | Asst | Sk | Yds | QBP | TFL | No | Yds | Lg | TD | PD | FF | FR | Yds | SpT |
| 2019 | Tennessee | 3 | 3 | 8 | 6 | 2 | 1.0 | 1.0 | 8 | 1 | 0 | 0 | 0 | 0 | 1 | 0 | 0 | 0 | 0 |
| NFL T | otals | 3 | 3 | 8 | 6 | 2 | 1.0 | 1.0 | 8 | 1 | 0 | 0 | 0 | 0 | 1 | 0 | 0 | 0 | 0 |

Single-Game Highs

Tackles - 8 vs. Jacksonville (11/24/19)

Sacks - 2 at Atlanta (9/29/19)

Quarterback Pressures - 9 at N.Y. Giants (12/16/18)

Interceptions - 1 (Twice, last vs. Jacksonville 9/20/20)

Forced Fumbles - 1 (Twice, last vs. Tampa Bay 10/27/19)

Fumble Recovery - 1 (Twice, last vs. Tampa Bay 10/27/19)

Passes Defensed - 2 vs. Jacksonville (9/20/20)

Playoff Single-Game Highs

Tackles - 5 at Baltimore (1/11/20)

Sacks - 1 at Baltimore (1/11/20)

Quarterback Pressures - 3 (Twice, last at Baltimore (1/11/20)

Passes Defensed - 1 at New England (1/4/20)



LONG JR.

LINEBACKER • 5'11" • 227 LBS • COLLEGE: WEST VIRGINIA ACQUIRED: 6TH ROUND - 2019 • NFL EXPERIENCE (NFL/TITANS): 2/2

HOMETOWN: CINCINNATI, OHIO

GAMES PLAYED/GAMES STARTED: 25/2 (PLAYOFFS: 3/1)

PRO: The Titans selected David Long Jr. in the sixth round of the 2019 NFL Draft. As a rookie, he contributed on special teams and as a reserve at inside linebacker, recording his first career start during the playoffs. The 5-foot-11-inch, 227-pound defender possesses tremendous speed for the position, displays grit and toughness, and has a knack for finding the ball carrier. At West Virginia, he was a three-year starter and amassed 252 career tackles, 14 sacks and 40 tackles for loss. The 2018 Big 12 Defensive Player of the Year led the Mountaineers in tackles during his final collegiate campaign.

CAREER HIGHLIGHTS:

- As a rookie in 2019, Long appeared in 14 games during the regular season. He also played in all three playoff contests with one start.
- As a junior at West Virginia in 2018, he was selected Big 12 Defensive Player of the Year by the coaches and the Associated Press. He also received second-team All-America honors by the Associated Press and first-team All-Big 12 accolades by the Associated Press.

TITANS TIDBITS:

- David's father, David Sr., is a former professional boxer who went 12-5-2 as a heavyweight. He once fought future world champ Deontay Wilder.
- During the offseason, Long still uses on-the-bell, three-minute-round boxing training to focus on his mental awareness. In 2018, Long Jr. went into the ring with headgear against his old man for the first time. They went for three 90-second rounds. "He busted up my lip, but it was fun," Long Jr. says. "He was really iffy that I knew how to throw my hands for real. It was just jabs, but it's grown-man strength."
- Long was a high school teammate of safety Mike Edwards, who was drafted by the Tampa Bay Buccaneers in the third round of the 2019 NFL Draft
- When Long was seven years old, he was on the back of a bike being pedaled by his older brother when he was hit by a car driven by someone who was not paying attention. He was treated at the hospital with head and arm injuries.

CAREER TRANSACTIONS:

 The Cincinnati, Ohio, native was selected by the Titans in the sixth round (188th overall) of the 2019 NFL Draft.

SEASON RECAPS:

2020 (11/2): Has tied for the team lead in special teams tackles once in 2020 (vs. IND). Made his first career NFL start against Cleveland (12/6/20).

- At Denver (9/14), played as a reserve at linebacker and collected three tackles, including a stop for loss. Stopped Melvin Gordon III for a two-yard loss on a rush off left end in the third quarter.
- Against Jacksonville (9/20), saw action as a reserve on special teams.
- At Minnesota (9/27), played as a reserve on special teams.
- Against Buffalo (10/13), saw action as a reserve at linebacker and tallied two tackles. Posted two special teams stops and a forced fumble on coverage units. Forced an Andre Roberts fumble on a kickoff return that was recovered by Kareem Orr late in the fourth quarter.
- Against Houston (10/18), played as a reserve on special teams and saw limited snaps as a reserve linebacker.
- Against Pittsburgh (10/25), was inactive.
- At Cincinnati (11/1), saw action as a reserve on special teams.
- Against Chicago (11/8), played as a reserve on special teams.
- Against Indianapolis (11/12), saw action as a reserve at linebacker and collected two tackles. Registered a special teams stop on coverage units.

- At Baltimore (11/22), missed the game while on reserve/COVID-19.
- At Indianapolis (11/29), returned to the lineup as a reserve at linebacker and recorded three tackles, a quarterback pressure and a pass defensed. Broke up a pass intended for Trey Burton in the fourth quarter.
- Against Cleveland (12/6), made his first career regular season start at linebacker and tallied six tackles. Combined with Jeffery Simmons to stuff Nick Chubb for no gain on a rush off left guard in the first quarter. Teamed with Tuzar Skipper to stop Kareem Hunt for no gain on a rush off right tackle in the final stanza.
- At Jacksonville (12/13), started at linebacker and notched five tackles. Teamed with Larrell Murchison to stuff Devine Ozigbo for a two-yard loss on a short pass late in the fourth quarter.

2019 (14/0, 3/1): Played in 14 games as a reserve during his rookie campaign and notched 15 tackles, two stops for loss, a pass defensed, a forced fumble and two special teams tackles. Was inactive for two games. Saw action in all three postseason contests with a start at linebacker and collected 16 tackles, two stops for loss and a special teams tackle. Tied for the team lead in passes defensed once (at HOU). Tied for the team lead in special teams tackles twice (vs. TB, at OAK). Appeared in his first career NFL contest against Indianapolis (9/15/19).

- Against Indianapolis (9/15), made his NFL debut as a reserve on special teams.
- Against L.A. Chargers (10/20), saw action as a reserve at linebacker and posted a tackle for loss. Shot through the line and stonewalled Melvin Gordon for a four-yard loss on a screen pass late in the first quarter.
- Against Kansas City (11/10), played as a reserve at linebacker and registered 11 tackles and a forced fumble. Forced a Damien Williams' fumble that was scooped up by Rashaan Evans and returned 53 yards for a touchdown in the second stanza.
- At Oakland (12/8), saw action as a reserve at linebacker and amassed two tackles, including a stop for loss. Tied for the team lead with a special teams tackle on coverage units. Stonewalled DeAndré Washington for a six-vard loss on a short pass in the fourth quarter.
- At Houston (12/29), played as a reserve on special teams and at linebacker late in the game. Recorded a tackle and a pass defensed on defense. Broke up a pass intended for Jordan Akins late in the fourth quarter.
- At New England (1/4), made his postseason debut as a reserve at linebacker and posted five tackles.
- At Baltimore (1/11), made his first career start at linebacker and recorded eight tackles. Stuffed Gus Edwards for no gain on a rush off right guard in the first quarter. Halted a Ravens' drive by stonewalling Lamar Jackson for no gain on a fourth-and-one rush off right guard on the first play of the second quarter.
- At Kansas City (1/19), played as a reserve at linebacker and registered three tackles, including two stops for loss. Notched a special teams tackle on coverage units. Stuffed Damien Williams for two-yard losses on backto-back rushing plays in the fourth quarter.

COLLEGE

- During a three-year career at West Virginia, played in 34 games with 31 starts and totaled 252 tackles, 14 sacks and 40 career tackles for loss which tied for third place on West Virginia's all-time list. In his final campaign in 2018, tied for the single-season program record with 19 tackles for loss.
- As a junior (2018), started all 12 games at Will linebacker and named Big 12 Defensive Player of the Year by the coaches and the Associated Press. Garnered second-team All-America honors by the Associated Press and first-team All-Big 12 first-team accolades by the Associated Press. Led the

team with 111 tackles, eight sacks and 19 tackles for loss. Finished with 10 | • As a junior, totaled 88 tackles, one interception and one fumble recovery or more tackles in six games.

- As a sophomore (2017), started nine games at Will linebacker after missing the first four games after sustaining preseason knee injury. Was the team's third-leading tackler with 76 stops, including four sacks, a teambest 16.5 tackles for loss, four passes defensed and a fumble recovery. Selected All-Big 12 Conference first team by ESPN, All-Big 12 Conference second team by Athlon Sports and All-Big 12 Conference honorable mention by the Coaches. Also named WVU Defensive Player of the Year.
- · As a redshirt freshman (2016), played in 13 games with 10 starts and notched 65 tackles, two sacks, 4.5 tackles for loss and a forced fumble.
- · As a freshman (2015), redshirted.
- · Graduated in December 2018 with a multidisciplinary studies degree from West Virginia.

PERSONAL:

- · Attended Winton Woods (Cincinnati, Ohio) High School and finished his career with 283 career tackles, six sacks and six interceptions.
- · Selected Associated Press All-Ohio Division II honorable mention and Associated Press Southwest All-District First Team Division II linebacker.
- As a senior, tallied 110 tackles, 16 tackles for loss and three sacks.

- · As a sophomore, registered 81 tackles, a sack, two fumble recoveries and an interception.
- List of favorites: (TV show) "All American"; (movies) "Remember the Titans"; (musician) Lil Wayne; (meal) pasta; (dessert) lemon cake; (childhood sports team) LeBron James' teams - Cavaliers and Heat: and (hidden talent) Beatboxing.
- Follow Long on Twitter at @David_Long.
- Follow Long on Instagram at @davidlongjr___.
- Born David Lamont Long Jr. on Oct. 12, 1996 in Cincinnati, Ohio.

| 2019 Ter | 19 Tennessee Titans tte Opp W/L P/S Tot Solo Asst Sk - Yds QBP TFL Int- Yds -TD PD FF FR - Yds SpT Date Opp W/L P/S Tot Solo Asst Sk - Yds QBP TFL Int- Yds -TD PD FF FR - Yds SpT | | | | | | | | | | | | | | | | | | | | | | | | | | | | | | | | | | | | |
|----------|--|-----|------|-------|--------|-----|-----|-------|-----|-----|------|-------|----|------|------|-------|------|----|---------|-------|-----|------|-------|-------|------|-----|-------|-----|-----|---------|-------|------|------|------|--------|------|---|
| Date | Орр | W/L | P/S | Tot S | iolo A | sst | Sk | - Yds | QBP | TFL | Int- | Yds - | TD | PD I | FF F | R - ۱ | ds S | pΤ | Date | Opp | | | Tot S | olo A | Asst | Sk | - Yds | QBP | TFL | Int - ' | Yds - | TD F | PD F | FF F | R - Yo | s Sr | T |
| Sept 8 | @ Cle | W | IA | | | | | | | | | | | | | | | | Sept 14 | @ Den | W | р | 3 | 2 | 1 | 0.0 | 0.0 | 0 | 1 | 0 | 0 | 0 | 0 | 0 | 0 | 0 | 0 |
| Sept 15 | Ind | L | р | 0 | 0 | 0 | 0.0 | 0.0 | 0 | 0 | 0 | 0 | 0 | 0 | 0 | 0 | 0 | 0 | Sept 20 | Jax | W | p | 0 | 0 | 0 | 0.0 | 0.0 | 0 | 0 | 0 | 0 | 0 | 0 | 0 | 0 | 0 | 0 |
| Sept 19 | @ Jax | L | p | 0 | 0 | 0 | 0.0 | 0.0 | 0 | 0 | 0 | 0 | 0 | 0 | 0 | 0 | 0 | 0 | Sept 27 | @ Min | W | p | 0 | 0 | 0 | 0.0 | 0.0 | 0 | 0 | 0 | 0 | 0 | 0 | 0 | 0 | 0 | 0 |
| Sept 29 | @ Atl | W | IA | | | | | | | | | | | | | | | | Oct 13 | Buf | W | p | 2 | 1 | 1 | 0.0 | 0.0 | 0 | 0 | 0 | 0 | 0 | 0 | 0 | 0 | 0 | 2 |
| Oct 6 | Buf | L | р | 0 | 0 | 0 | 0.0 | 0.0 | 0 | 0 | 0 | 0 | 0 | 0 | 0 | 0 | 0 | 0 | Oct 18 | Hou | W | p | 0 | 0 | 0 | 0.0 | 0.0 | 0 | 0 | 0 | 0 | 0 | 0 | 0 | 0 | 0 | 0 |
| Oct 13 | @ Den | L | p | 0 | 0 | 0 | 0.0 | 0.0 | 0 | 0 | 0 | 0 | 0 | 0 | 0 | 0 | 0 | 0 | Oct 25 | Pit | L | ΙÀ | | | | | | | | | | | | | | | |
| Oct 20 | LAC | W | p | 1 | 1 | 0 | 0.0 | 0.0 | 0 | 1 | 0 | 0 | 0 | 0 | 0 | 0 | 0 | 0 | Nov 1 | @ Cin | L | р | 0 | 0 | 0 | 0.0 | 0.0 | 0 | 0 | 0 | 0 | 0 | 0 | 0 | 0 | 0 | 0 |
| Oct 27 | TB | W | p | 0 | 0 | 0 | 0.0 | 0.0 | 0 | 0 | 0 | 0 | 0 | 0 | 0 | 0 | 0 | 1 | Nov 8 | Chi | W | p | 0 | 0 | 0 | 0.0 | 0.0 | 0 | 0 | 0 | 0 | 0 | 0 | 0 | 0 | 0 | 1 |
| Nov 3 | @ Car | L | p | 0 | 0 | 0 | 0.0 | 0.0 | 0 | 0 | 0 | 0 | 0 | 0 | 0 | 0 | 0 | 0 | Nov 12 | Ind | L | p | 2 | 1 | 1 | 0.0 | 0.0 | 0 | 0 | 0 | 0 | 0 | 0 | 0 | 0 | 0 | 1 |
| Nov 10 | KC | W | p | 11 | 5 | 6 | 0.0 | 0.0 | 0 | 0 | 0 | 0 | 0 | 0 | 1 | 0 | 0 | 0 | Nov 22 | @ Bal | W | R/C | | | | | | | | | | | | | | | |
| Nov 24 | Jax | W | p | 0 | 0 | 0 | 0.0 | 0.0 | 0 | 0 | 0 | 0 | 0 | 0 | 0 | 0 | 0 | 0 | Nov 29 | @ Ind | W | р | 3 | 2 | 1 | 0.0 | 0.0 | 1 | 0 | 0 | 0 | 0 | 1 | 0 | 0 | 0 | 0 |
| Dec 1 | @ Ind | W | p | 0 | 0 | 0 | 0.0 | 0.0 | 0 | 0 | 0 | 0 | 0 | 0 | 0 | 0 | 0 | 0 | Dec 6 | Cle | L | S | 6 | 3 | 3 | 0.0 | 0.0 | 0 | 0 | 0 | 0 | 0 | 0 | 0 | 0 | 0 | 0 |
| Dec 8 | @ Oak | W | p | 2 | 1 | 1 | 0.0 | 0.0 | 0 | 1 | 0 | 0 | 0 | 0 | 0 | 0 | 0 | 1 | Dec 13 | @ Jax | W | S | 5 | 2 | 3 | 0.0 | 0.0 | 0 | 0 | 0 | 0 | 0 | 0 | 0 | 0 | 0 | 0 |
| Dec 15 | Hou | L | p | 0 | 0 | 0 | 0.0 | 0.0 | 0 | 0 | 0 | 0 | 0 | 0 | 0 | 0 | 0 | 0 | Dec 20 | Det | | | | | | | | | | | | | | | | | |
| Dec 22 | NO | L | p | 0 | 0 | 0 | 0.0 | 0.0 | 0 | 0 | 0 | 0 | 0 | 0 | 0 | 0 | 0 | 0 | Dec 27 | @ GB | | | | | | | | | | | | | | | | | |
| Dec 29 | @ Hou | W | р | 1 | 1 | 0 | 0.0 | 0.0 | 0 | 0 | 0 | 0 | 0 | 1 | 0 | 0 | 0 | 0 | Jan 3 | @ Hou | | | | | | | | | | | | | | | | | |
| Totals | | 9-7 | 14/0 | 15 | 8 | 7 | 0.0 | 0.0 | 0 | 2 | 0 | 0 | 0 | 1 | 1 | 0 | 0 | 2 | Totals | | 9-4 | 11/2 | 21 | 11 | 10 | 0.0 | 0.0 | 1 | 1 | 0 | 0 | 0 | 1 | 0 | 0 | 0 | 4 |
| Playoffs | | | | | | | | | | | | | | | | | | | | | | | | | | | | | | | | | | | | | |
| Jan 4 | @ NE | W | p | 5 | 4 | 1 | 0.0 | 0.0 | 0 | 0 | 0 | 0 | 0 | 0 | 0 | 0 | 0 | 0 | | | | | | | | | | | | | | | | | | | |
| Jan 11 | @ Bal | W | S | 8 | 5 | 3 | 0.0 | 0.0 | 0 | 0 | 0 | 0 | 0 | 0 | 0 | 0 | 0 | 0 | | | | | | | | | | | | | | | | | | | |
| Jan 19 | @ KC | L | р | 3 | 2 | 1 | 0.0 | 0.0 | 0 | 2 | 0 | 0 | 0 | 0 | 0 | 0 | 0 | 1_ | | | | | | | | | | | | | | | | | | | |
| Totals | | 2-1 | 3/1 | 16 | 11 | 5 | 0.0 | 0.0 | 0 | 2 | 0 | 0 | 0 | 0 | 0 | 0 | 0 | 1 | | | | | | | | | | | | | | | | | | | |

| | | | | | DAV | ID L | ONO | JR. | 'S N | FL S | TAT | ISTI | CS | | | | | | |
|--------|-------------|----|----|-----|-------|------|-----|-----|------|--------|-------|------|-------|----|----|-----|-------|-----|-----|
| REGU | LAR SEASON | l | | TAC | KLES | | | | | | INT | ERCE | PTIOI | NS | | FUN | /IBLE | S | |
| Year | Team | GP | GS | Tot | Solo | Asst | Sk | Yds | QBP | TFL | No | Yds | Lg | TD | PD | FF | FR | Yds | SpT |
| 2019 | Tennessee | 14 | 0 | 15 | 8 | 7 | 0.0 | 0.0 | 0 | 2 | 0 | 0 | 0 | 0 | 1 | 1 | 0 | 0 | 2 |
| 2020 | Tennessee | 11 | 2 | 21 | 11 | 10 | 0.0 | 0.0 | 1 | 1 | 0 | 0 | 0 | 0 | 1 | 0 | 0 | 0 | 4 |
| NFL T | otals | 25 | 2 | 36 | 19 | 17 | 0.0 | 0.0 | 1 | 3 | 0 | 0 | 0 | 0 | 2 | 1 | 0 | 0 | 6 |
| PLAY | OFFS | | | TAC | CKLES | ; | | | | | INT | ERCE | PTIOI | NS | | FUN | /IBLE | S | |
| Year | Team | GP | GS | Tot | Solo | Asst | Sk | Yds | QBP | TFL | No | Yds | Lg | TD | PD | FF | FR | Yds | SpT |
| 2019 | Tennessee | 3 | 1 | 16 | 11 | 5 | 0.0 | 0.0 | 0 | 2 | 0 | 0 | 0 | 0 | 0 | 0 | 0 | 0 | 1 |
| NFL T | otals | 3 | 1 | 16 | 11 | 5 | 0.0 | 0.0 | 0 | 2 | 0 | 0 | 0 | 0 | 0 | 0 | 0 | 0 | 1 |
| Single | -Game Highs | | | | | | | | Play | off Si | nale- | Game | High | s | | | | | |

Single-Game Highs

Tackles - 11 vs. Kansas City (11/10/19)

Tackle For Loss - 1 (Three times, last at Denver 9/14/20)

Passes Defensed - 1 at Houston (12/29/19)

Forced Fumbles - 1 vs. Kansas City (11/10/19)

Special Teams Tackles - 2 vs. Buffalo (10/13/20)

Playoff Single-Game Highs

Tackles - 8 at Baltimore (1/11/20)

Tackle For Loss - 2 at Kansas City (1/19/20)

Special Teams Tackles - 1 at Kansas City (1/19/20)

Additional Statistics

Special Teams Forced Fumble - 1 (2020)



JEREMY MCNICHOLS

RUNNING BACK = 5'9" = 205 LBS = COLLEGE: BOISE STATE
ACQUIRED: FREE AGENT = 2020 = NFL EXPERIENCE (NFL/TITANS): 1/1

HOMETOWN: SAN MARGARITA, CALIF.

GAMES PLAYED/GAMES STARTED: 17/0 (PLAYOFFS: 0/0)

PRO: The Titans brought back Jeremy McNichols during 2020 training camp to add depth and competition to the running back corps. The Titans originally signed McNichols from the Denver Broncos' practice squad in the beginning of December 2018. The 5-foot-9-inch, 205-pounder is a versatile back that also contributes on special teams units. The Boise State product was originally a 2017 fifth-round selection of the Tampa Bay Buccaneers. He has also spent time with the San Francisco 49ers, Indianapolis Colts, Chicago Bears and Jacksonville Jaguars in his NFL career.

TITANS TIDBITS:

 McNichols was coached by hip-hop artist Snoop Dogg while playing youth football in the Snoop Youth Football League in Los Angeles, Calif.
 McNichols played both alongside and against numerous NFL players. The SYFL serves children between the ages of five and 13 years old, teaching them the values of teamwork, good sportsmanship, discipline, and selfrespect, while also stressing the importance of academics.

CAREER TRANSACTIONS:

- The Santa Margarita, Calif., native was originally selected by the Tampa Bay Buccaneers in the fifth round (162nd overall) of the 2017 NFL Draft.
- Waived by the Buccaneers on Sept. 2, 2017.
- Signed by the San Francisco 49ers to the team's practice squad on Sept. 4, 2017.
- Signed by the 49ers to their active roster from the practice squad on Nov. 29, 2017.
- Waived by the 49ers on Sept. 1, 2018.
- Signed by the Indianapolis Colts to the team's practice squad on Sept. 4, 2018.
- Released by the Colts from their practice squad Sept. 13, 2018 and signed back to the Colts' practice squad on Sept. 19, 2018.
- Signed by the Colts to their active roster from the practice squad on Sept. 28, 2018.
- Waived by the Colts on Oct. 2, 2018.
- Signed by the Denver Broncos to the team's practice squad on Oct. 10, 2018.
 Signed by the Titans to their active rector from the Denver Broncos'.
- Signed by the Titans to their active roster from the Denver Broncos' practice squad on Dec. 3, 2018.
- Waived by the Titans on Aug. 31, 2019.
- Signed by the Chicago Bears to the team's practice squad on Nov. 20, 2019.
- Released by the Bears from their practice squad Dec. 11, 2019.
- Signed by the Jacksonville Jaguars to the team's practice squad on Dec. 18, 2019.
- Signed by the Jaguars to their active roster from the practice squad on Dec. 28, 2019.
- Waived by the Jaguars on May 4, 2020.
- Signed by the Titans as a free agent on Aug. 26, 2020.
- Waived by the Titans on Sept. 5, 2020 and signed to the team's practice squad a day later.
- Activated from the practice squad to the active roster standard elevation on Sept. 14, 2020.
- Activated from the practice squad to the active roster standard elevation on Sept. 19, 2020.
- Signed by the Titans to their active roster from the practice squad on Sept. 23, 2020.

SEASON RECAPS:

2020 (13/0 - Tennessee): Scored his first career touchdown against Cleveland (12/6/20).

• At Denver (9/14), saw action as a reserve at running back in his first game

with the Titans.

- Against Jacksonville (9/20), played as a reserve at running back and rushed twice for seven yards.
- At Minnesota (9/27), saw action as a reserve at running back and caught one pass for five yards.
- Against Buffalo (10/13), saw significant action as a reserve at running back and carried the ball a career-high nine times for a career-best 28 yards. Caught one pass for three yards out of the backfield. Kept the Titans' initial fourth quarter touchdown drive alive with a seven-yard run on third-and-two.
- Against Houston (10/18), saw significant action as a reserve at running back and set a career-high with 51 rushing yards on five carries. Caught two passes for 11 yards out of the backfield. Recorded a career-long 20-yard rushing attempt in the third quarter. Posted a 17-yard run up the middle during the Titans' game-winning touchdown drive in overtime.
- Against Pittsburgh (10/25), played as a reserve at running back and carried the ball once for two yards.
- At Cincinnati (11/1), saw action as a reserve at running back and carried the ball four times for 49 yards. Helped set up the Titans' second touchdown with a 17-yard run to the Bengals' nine-yard line in the fourth quarter.
- Against Chicago (11/8), played as a reserve at running back and rushed twice for 10 yards. Kept the Titans' opening scoring drive alive with a five-yard run on third-and-three in the first quarter.
- Against Indianapolis (11/12), saw action as a reserve at running back and rushed three times for 26 yards. Caught one pass for eight yards out of the backfield.
- At Baltimore (11/22), played as a reserve at running back and caught one pass for two yards.
- At Indianapolis (11/29), saw action as a reserve at running back and rushed eight times for 20 yards.
- Against Cleveland (12/6), played as a reserve at running back and rushed twice for two yards with his first career touchdown. Made it a two-possession game with his first career touchdown on a one-yard rushing plunge late in the fourth quarter.
- At Jacksonville (12/13), saw action as a reserve at running back and rushed 11 times for nine yards. Caught one pass out of the backfield.

2019 (0/0 - Chicago; 1/0 - Jacksonville): Spent three weeks on the Bears' practice squad before being released. Spent one week on the Jaguars' practice squad before being signed to the team's active roster. Played as a reserve in one contest for the Jaguars.

2018 (1/0 - Indianapolis; 0/0 - Tennessee): Was inactive for three games and did not play in another contest for the Titans after being signed off the Broncos' practice squad on Dec. 3. Appeared in one contest with the Colts and carried the ball twice for four yards.

2017 (2/0 - San Francisco): Spent the first 11 weeks on the practice squad. Activated from the 49ers' practice squad on Nov. 29. Appeared in two games and registered a special teams tackle. Was inactive for three games.

COLLEGE:

- Played in 34 games, while starting the final 25 contests at Boise State (2014-16) and rushed 571 times for 3,205 yards (5.6 avg.) and 44 touchdowns. Caught 103 passes for 1,089 yards and 11 touchdowns. Also returned 28 kickoffs for 554 yards (19.8 avg.).
- Earned second-team All-Mountain West honors in both 2016 and 2015.

Declared for the draft following his junior season (2016).

- As a junior (2016), started all 13 games and rushed 314 times for 1,709 yards (5.4 avg.) and 23 touchdowns. Posted 37 receptions for 474 yards (12.8 avg.) and four touchdowns.
- His 1,709 rushing yards and 27 total touchdowns were the third-most in a single season in Boise State history, while his 23 rushing touchdowns were the fourth-most in school history. He ranked second in the NCAA in total touchdowns, while standing third in rushing touchdowns.
- As a sophomore (2015), started 12 games and rushed 240 times for 1,337 yards (5.6 avg.) for 20 touchdowns, while catching 52 passes for 460 yards and six touchdowns.
- His 26 total touchdowns ranked second in the country and he set a Mountain West record for consecutive games with a rushing touchdown (12).
- As a true freshman (2014), played in nine games and rushed 17 times for 159 yards (9.4 avg.) and one touchdown. Snared 15 catches for 155 yards and one touchdown. Returned 19 kickoffs for 393 yards.

PERSONAL:

 Attended Santa Margarita (Calif.) High School where he registered 173 carries for 877 yards and nine touchdowns. Also hauled in 72 receptions

for 934 yards and 10 touchdowns.

- As a senior (2013), had 163 carries for 798 yards and eight touchdowns and 17 receptions for 191 yards and two touchdowns, earning first-team all-league, all-region and all-state honors.
- As a junior (2012), rushed for 37 yards and a touchdown on three carries and caught 25 passes for 329 yards and three touchdowns.
- As a sophomore (2011), caught 30 passes for 414 yards and five touchdowns and rushed three times for 42 yards.
- Follow McNichols on Twitter and Instagram at @JeremyMcNichols.
- Born Jeremy Theron McNichols on Dec. 26, 1995 in Long Beach, Calif.

| | | | | | | | JE | RE | M | Y M | cN | IC | НО | LS' G | A | ME | -B) | /-G/ | AM | E | | | | | | | | |
|----------|-------------|---------|-----|-----|-----|-------|----|----|----|-----|--------|----|----|---------|------|----------|---------|------|-----|-----|-------|----|----|----|------|---------|----|----|
| 2017 Sar | Francisc | o 49ers | | | RUS | SHING | | | | R | ECEIVI | NG | | 2019 Ja | ckso | nville . | Jaguars | 6 | | RUS | SHING | | | | R | ECEIVII | NG | |
| Date | Орр | W/L | P/S | Att | Yds | Avg | Lg | TD | No | Yds | Avg | Lg | TD | Date | | Opp | W/L | P/S | Att | Yds | Avg | Lg | TD | No | Yds | Avg | Lg | TD |
| Dec 3 | @ Chi | W | IA | | | | | | | | | | | Dec 29 | | Ind | W | р | 0 | 0 | - | 0 | 0 | 0 | 0 | - | 0 | 0 |
| Dec 10 | @ Hou | W | IA | | | | | | | | | | | Totals | | | 1-0 | 1/0 | 0 | 0 | - | 0 | 0 | 0 | 0 | - | 0 | 0 |
| Dec 17 | Ten | W | p | 0 | 0 | - | 0 | 0 | 0 | 0 | - | 0 | 0 | | | | | | | | | | | | | | | |
| Dec 24 | | | | | | | | | | | | | | | | ssee Ti | tans | | | RUS | SHING | | | | R | ECEIVII | NG | |
| Dec 31 | @ LAR | W | IA | | | | | | | | | | | Date | | Opp | W/L | P/S | Att | Yds | Avg | Lg | TD | No | Yds | Avg | Lg | TD |
| Totals | | 5-0 | 2/0 | 0 | 0 | | 0 | 0 | 0 | 0 | - | 0 | 0 | Sept 14 | @ | Den | W | p | 0 | 0 | - | 0 | 0 | 0 | 0 | - | 0 | 0 |
| | | | | | | | | | | | | | | Sept 20 | | Jax | W | p | 2 | 7 | 3.5 | 4 | 0 | 0 | 0 | - | 0 | 0 |
| 2018 Ind | ianapolis (| | | | RUS | SHING | | | | | ECEIVI | NG | | Sept 27 | @ | | W | p | 0 | 0 | - | 0 | 0 | 1 | 5 | 5.0 | 5 | 0 |
| Date | Орр | W/L | P/S | Att | Yds | Avg | Lg | TD | No | Yds | Avg | Lg | TD | Oct 13 | | Buf | W | p | 9 | 28 | 3.1 | 7 | 0 | 1 | 3 | 3.0 | 3 | 0 |
| Sept 30 | Hou | L | р | 2 | 4 | 2.0 | 7 | 0 | 0 | 0 | - | 0 | 0 | Oct 18 | | Hou | W | p | 5 | 51 | 10.2 | 20 | 0 | 2 | 11 | 5.5 | 9 | 0 |
| Totals | | 0-1 | 1/0 | 2 | 4 | 2.0 | 7 | 0 | 0 | 0 | - | 0 | 0 | Oct 25 | _ | Pit | L | p | 1 | 2 | 2.0 | 2 | 0 | 0 | 0 | - | 0 | 0 |
| | | | | | | | | | | | | | | Nov 1 | @ | | L | p | 4 | 49 | 12.3 | 17 | 0 | 0 | 0 | - | 0 | 0 |
| | nessee Ti | | | | | SHING | | | l | | ECEIVI | | | Nov 8 | | Chi | W | p | 2 | 10 | 5.0 | 5 | 0 | 0 | 0 | - | 0 | 0 |
| Date | Орр | W/L | P/S | Att | Yds | Avg | Lg | TD | No | Yds | Avg | Lg | TD | Nov 12 | | Ind | L | p | 3 | 26 | 8.7 | 16 | 0 | 1 | 8 | 8.0 | 8 | 0 |
| Dec 6 | Jax | W | IA | | | | | | | | | | | Nov 22 | @ | Bal | W | p | 0 | 0 | | 0 | 0 | 1 | 2 | 2.0 | 2 | 0 |
| Dec 16 | @ NYG | W | IA | | | | | | | | | | | Nov 29 | @ | Ind | W | p | 8 | 20 | 2.5 | 6 | 0 | 0 | 0 | | 0 | 0 |
| Dec 22 | Was | W D | | | | | | | | | | | | Dec 6 | _ | Cle | L | p | 2 | 2 | 1.0 | 1t | 1 | 3 | 15 | 5.0 | 8 | 0 |
| Dec 30 | Ind | L | IA | | | | | | - | | | | | Dec 13 | @ | Jax | W | p | 11 | 9 | 0.8 | 6 | 0 | 1 | 0 | 0.0 | 0 | 0 |
| Totals | | 3-1 | 0/0 | 0 | 0 | - | 0 | 0 | 0 | 0 | • | 0 | 0 | Dec 20 | _ | Det | | | | | | | | | | | | |
| | | | | | | | | | | | | | | Dec 27 | @ | | | | | | | | | | | | | |
| | | | | | | | | | | | | | | Jan 3 | @ | Hou | 0.4 | 40/0 | 47 | 004 | 4.0 | 00 | _ | 40 | - 44 | 4.4 | _ | |
| | | | | | | | | | | | | | | Totals | | | 9-4 | 13/0 | 47 | 204 | 4.3 | 20 | 1 | 10 | 44 | 4.4 | 9 | 0 |
| | | | | | | | | | | | | | | | | | | | | | | | | | | | | |

| | | | | JEREN | IY Mc | NICHO | DLS' N | IFL STA | ATISTI | CS | | | | |
|-------|---------------|----|----|-------|-------|-------|--------|---------|--------|------|-------|----|----|---|
| REGU | LAR SEASON | | | | RUSI | HING | | | | RECE | IVING | | | |
| Year | Team | GP | GS | No | Yds | Avg | Lg | TD | Att | Yds | Avg | Lg | TD | |
| 2017 | San Francisco | 2 | 0 | 0 | 0 | - | 0 | 0 | 0 | 0 | - | Ō | 0 | |
| 2018 | IND/TEN | 1 | 0 | 2 | 4 | 2.0 | 7 | 0 | 0 | 0 | - | 0 | 0 | |
| 2019 | Jacksonville | 1 | 0 | 0 | 0 | - | 0 | 0 | 0 | 0 | - | 0 | 0 | |
| 2020 | Tennessee | 13 | 0 | 47 | 204 | 4.3 | 20 | 1 | 10 | 44 | 4.4 | 9 | 0 | |
| NFL T | otals | 17 | 0 | 49 | 208 | 4.2 | 20 | 1 | 10 | 44 | 4.4 | 9 | 0 | _ |

Single-Game Highs

Rushes - 11 at Jacksonville (12/13/20)

Rushing Yards - 51 vs. Houston (10/18/20)

Long Rush - 20 vs. Houston (10/18/20)

Rushing Touchdowns - 1 vs. Cleveland (12/6/20)


Receptions - 3 vs. Cleveland (12/6/20)

Receiving Yards - 15 vs. Cleveland (12/6/20)

Long Reception - 9 vs. Houston (10/18/20)

Additional Statistics

Special Teams Tackles - 1 (2017)





CORNERBACK • 5'11" • 190 LBS • COLLEGE: GEORGIA TECH ACQUIRED: WAIVERS (IND) - 2019 • NFL EXPERIENCE (NFL/TITANS): 4/1 HOMETOWN: FOLKSTON, GA.

GAMES PLAYED/GAMES STARTED: 54/1 (PLAYOFFS: 2/0)



PRO: The Titans claimed Chris Milton off waivers from the Indianapolis Colts just prior to the start of the 2019 regular season. The 5-foot-11-inch, 190-pounder has excelled on special teams during his first four NFL campaigns. He was limited to six games during his first season in Tennessee due to injuries. The Georgia Tech product appeared in 35 games for the Colts from 2016-18 and notched 15 special teams tackles and two forced fumbles on coverage units.

CAREER HIGHLIGHTS:

- In 2019, Milton appeared in six contests as a reserve in his first season with the Titans and collected five special teams tackles before landing on injured reserve.
- In 2018, Milton played in 15 games for the Colts and posted three tackles, seven special teams stops and one fumble recovery. He saw action in both postseason games and contributed on special teams with two tackles and one forced fumble.
- In 2017, Milton appeared in 14 games and recorded four tackles and one fumble recovery while adding five special teams tackles.

TITANS TIDBITS:

- Milton is related to former NFL running back Tashard Choice, who played six seasons (2008-2013) in the NFL with the Dallas Cowboys, Washington, Buffalo Bills and Indianapolis Colts.
- Milton had the opportunity to learn from one of the best cornerbacks to
 play this century. Milton and Pro Football Hall of Famer Champ Bailey's
 family were close and when Milton was getting ready for the NFL, he
 reached out to Bailey for tips. They trained together during the weeks
 leading up to the draft. Now if he ever has questions, he still reaches out to
 the legendary cornerback.
- Milton enjoys fishing in his free time and when he is not playing or training for football he feels like a full-time fisherman on the water.

CAREER TRANSACTIONS:

- The Folkston, Ga., native was originally signed by the Indianapolis Colts as a rookie free agent on May 3, 2016.
- Waived by the Colts on Sept. 3, 2016 and signed to the team's practice squad a day later.
- Signed by the Colts to their active roster from the practice squad on Nov. 19. 2016.
- · Waived by the Colts on Sept. 1, 2019.
- Claimed by the Titans off waivers from the Colts on Sept. 2, 2019.

SEASON RECAPS:

2020 (13/0 - Tennessee): Has tied for the team lead in special teams tackles once in 2020 (at MIN).

- At Denver (9/14), played as a reserve on special teams.
- Against Jacksonville (9/20), saw action as a reserve on special teams. Pinned the Jaguars deep in their own territory by downing a Brett Kern 34-yard punt at the Jacksonville six-yard line early in the second quarter.
- At Minnesota (9/27), tied for the team lead with a special teams tackle on coverage units.
- Against Buffalo (10/13), registered a special teams tackle on coverage units. Raced down the field and stuffed Andre Roberts for a one-yard loss at the Bills' nine-yard line on a punt return in the opening quarter. Pinned the Bills deep in their own territory by downing a Brett Kern 41-yard punt at the Buffalo three-yard line in the third quarter.
- Against Houston (10/18), played as a reserve on special teams.
- Against Pittsburgh (10/25), saw action as a reserve on special teams.

- At Cincinnati (11/1), saw action as a reserve on special teams.
- Against Chicago (11/8), collected a special teams tackle on coverage
 units
- Against Indianapolis (11/12), played as a reserve on special teams in his 50th career regular season contest.
- At Baltimore (11/22), saw action as a reserve on special teams.
- At Indianapolis (11/29), played as a reserve on special teams.
- Against Cleveland (12/6), saw action as a reserve on special teams.
- At Jacksonville (12/13), played as a reserve on special teams.

2019 (6/0 - Tennessee): Played in six games as a reserve and collected five special teams tackles in his first season with the Titans. Was inactive for five games. Placed on injured reserve on Nov. 26, 2019. Led or tied for the team lead in special teams tackles three times (vs. IND, at ATL, vs. KC).

- At Cleveland (9/8), made his Titans debut as a reserve on special teams.
- Against Indianapolis (9/15), tied for the team lead with two special teams tackles on coverage units.
- At Atlanta (9/29), saw action as a reserve on special teams and led the team with two special teams tackles. Stonewalled Kendall Sheffield at the Falcons' 15-yard line for just a 13-yard kickoff return in the first quarter.
- Against Buffalo (10/6), played as a reserve on special teams before leaving the game in the second quarter with an injury.
- Against Kansas City (11/10), returned to the lineup as a reserve on special teams and registered a tackle on coverage units.

2018 (15/0, 2/0 - Indianapolis): Played in 15 games and posted three tackles, seven special teams stops and one fumble recovery. Was inactive for one regular season contest. Played in two postseason games and contributed on special teams with two tackles and one forced fumble.

- At New England (10/4), registered two tackles.
- At Tennessee (12/30), recovered a fumble on special teams coverage
- At Kansas City (1/12), forced a fumble on special teams.

2017 (14/0 - Indianapolis): Appeared in 14 games as a reserve and recorded four tackles and one fumble recovery while adding five special teams tackles. Was inactive for one contest and did not play in another.

- Against Arizona (9/17), recovered a fumble on special teams.
- Against Tennessee (11/26), notched two tackles on special teams coverage units.
- Against Houston (12/31), posted two solo tackles.

2016 (6/1 - Indianapolis): Participated in six contests with one start as a rookie and notched six tackles, two passes defensed and three special teams stops. Spent the first 10 games of the season on the Colts' practice squad.

- At Minnesota (12/18), collected three tackles, a pass defensed and a special teams stop.
- Against Jacksonville (1/1), made his first career start at cornerback and tallied three tackles, a pass defensed and a special teams tackle.

COLLEGE:

- Played in 53 games with 33 starts at Georgia Tech and collected 96 tackles, three tackles for loss, a forced fumble, 14 passes defensed and five interceptions with two returned for touchdowns. Finished his career with seven blocked kicks. Also recorded four kickoff returns for 44 yards and two punt returns for 39 yards.
- As a senior (2015), started all 12 games and tallied 28 tackles, one interception, six passes defensed and two blocked kicks. Was the FBS

active career leader in blocked kicks during the 2015 season.

- As a junior (2014), started all 14 games and totaled 32 tackles, a tackle for loss, four passes defensed and two interceptions. Returned one interception for a touchdown, blocked one field goal and one PAT.
- As a sophomore (2013), appeared in all 13 games with six starts at safety. Finished with 16 tackles, a tackle for loss, two passes defensed, three blocked punts and two interceptions (one returned for a touchdown).
- As a redshirt freshman (2012), saw action in all 14 games (one start) and totaled 20 tackles (17 solo), two passes defensed and one forced fumble.
 He was named Georgia Tech's special teams player of the game twice.
- · As a freshman (2011), redshirted.
- · Majored in business administration at Georgia Tech.

PERSONAL:

- Attended Charlton County (Folkston, Ga.) High School and was a fouryear letter winner.
- Named an All-State choice in 2009 and 2010 and was rated as 19th-best prospect in the state by the Atlanta Journal-Constitution.
- Helped lead Charlton County to regional titles in 2007, 2008 and 2009.
- As a senior, played quarterback and running back and rushed for 975 yards. Was chosen to play in the GACA North-South All-Star Game.

- As a junior, threw for 2,600 yards and rushed for 1,100 yards while completing 57 percent of his pass attempts.
- Follow Milton on Twitter at @cmilt912.
- Follow Milton on Instagram at @cmilt_.
- Born Christopher Devon Milton on Sept. 15, 1992 in Waycross, Ga.

| | | | | | | | | | | C | Ш | RH | 5 | M | Ш | TC | N | ľS | GA | ME | -B | Y- (| ĠΑ | ME | | | | | | | | | | | | | |
|-----------------|----------|----------|----------|-------|-------|-----|-----|---------|-----|-----|-------|-------|------|------|----|--------|------|-----|----------------|-----------|-----------|--------------|-------|--------|------|---------|------------|----------|-------|---------|-------------|------|----|----|------|-------|----------|
| 2016 Ind | ianapoli | s Colts | | | | | | | | | | | | | | | | | Dec 9 | @ Hou | ı W | р | 0 | 0 | 0 | 0.0 | 0.0 | 0 | 0 | 0 | 0 | 0 | 0 | 0 | 0 | 0 | 0 |
| Date | Opp | | P/S | Tot S | olo A | sst | Sk | - Yds | QBP | TFL | Int- | Yds - | TD I | PD F | FF | R - Yd | s Sr | т | Dec 16 | Dal | W | p | 0 | 0 | 0 | 0.0 | 0.0 | 0 | 0 | 0 | 0 | | 0 | 0 | 0 | 0 | 0 |
| Sept 11 | Det | L P | S | | | | | | | | | | | | | | | | Dec 23 | NYG | W | р | 0 | 0 | 0 | 0.0 | 0.0 | 0 | 0 | 0 | 0 | | | 0 | 0 | 0 | 1 |
| Sept 18 | @ Den | L P | S | | | | | | | | | | | | | | | | Dec 30 | @ Ten | | | 0 | 0 | 0 | 0.0 | 0.0 | 0 | 0 | 0 | 0 | 0 | | 0 | 0 | 0 | 0 |
| Sept 25 | SD | W P | S | | | | | | | | | | | | | | | | Totals | | | 3 15/0 | 3 | 2 | 1 | 0.0 | 0.0 | 0 | 0 | 0 | 0 | 0 | | 0 | 0 | 0 | 7 |
| Oct 2 | @ Jax | L P | S | | | | | | | | | | | | | | | | Playoffs | | | | | | | | | | | | | | | | | | |
| Oct 9 | Chi | W P | S | | | | | | | | | | | | | | | | Jan 5 | @ Hou | W | р | 0 | 0 | 0 | 0.0 | 0.0 | 0 | 0 | 0 | 0 | 0 | 0 | 0 | 0 | 0 | 0 |
| Oct 16 | @ Hou | L P | S | | | | | | | | | | | | | | | | Jan 12 | @ KC | | р | 0 | 0 | 0 | 0.0 | 0.0 | 0 | 0 | 0 | 0 | | | 0 | 0 | 0 | 2 |
| Oct 23 | @ Ten | | | | | | | | | | | | | | | | | | Totals | 0 | 1-1 | 2/0 | 0 | 0 | 0 | 0.0 | 0.0 | 0 | 0 | 0 | 0 | _ | _ | 0 | 0 | 0 | 2 |
| Oct 30 | KC | L P | | | | | | | | | | | | | | | | | 101010 | | ٠. | -10 | ٠ | ٠ | ٠ | 0.0 | 0.0 | ٠ | ٠ | ٠ | ٠ | ٠ | ٠ | ٠ | ٠ | ٠ | - |
| Nov 6 | @ GB | W P | | | | | | | | | | | | | | | | | 2019 Te | nnessen | Titan | c | | | | | | | | | | | | | | | |
| Nov 20 | Ten | W P | | | | | | | | | | | | | | | | | Date | Opp | | | Tot S | iolo A | sst | Sk - | - Yds | QBP | TFI | Int- | Yds | -TD | PD | FF | FR - | Yds ! | SnT |
| Nov 24 | @ Pit | | D | 0 | 0 | 0 | 0.0 | 0.0 | 0 | 0 | 0 | 0 | 0 | 0 | 0 | 0 | 0 | 0 | Sept 8 | @ Cle | W | | 0 | 0 | 0 | 0.0 | 0.0 | 0 | 0 | 0 | 0 | | | 0 | 0 | 0 | 0 |
| Dec 5 | @ NYJ | | p D | 0 | 0 | 0 | 0.0 | 0.0 | 0 | 0 | 0 | 0 | 0 | 0 | | | | 1 | Sept 15 | | Ľ | р | 0 | 0 | 0 | 0.0 | 0.0 | 0 | 0 | 0 | 0 | | | 0 | 0 | 0 | 2 |
| Dec 11 | Hou | | p p | 0 | 0 | 0 | 0.0 | 0.0 | 0 | 0 | 0 | 0 | 0 | 0 | | | | 0 | Sept 19 | | Ĺ | ΙÄ | U | U | U | 0.0 | 0.0 | U | U | U | U | U | U | U | U | U | |
| Dec 18 | @ Min | | p p | 3 | 2 | 1 | 0.0 | 0.0 | 0 | 0 | 0 | 0 | 0 | 1 | | | | 1 | Sept 19 | @ Atl | W | р | 0 | 0 | 0 | 0.0 | 0.0 | 0 | 0 | 0 | 0 | 0 | 0 | 0 | 0 | 0 | 2 |
| Dec 24 | @ Oak | | P D | 0 | 0 | 0 | 0.0 | 0.0 | 0 | 0 | 0 | 0 | 0 | 0 | • | • | • | 0 | Oct 6 | Buf | I | | 0 | 0 | 0 | 0.0 | 0.0 | 0 | 0 | 0 | 0 | | | 0 | 0 | 0 | 0 |
| Jan 1 | Jax | | S | 3 | 2 | 1 | 0.0 | 0.0 | 0 | 0 | 0 | 0 | 0 | 1 | • | - | - | 1 | Oct 13 | @ Der | _ | p IA | U | U | U | 0.0 | 0.0 | U | U | U | U | U | U | U | U | U | U |
| Totals | JUN | | 6/1 | 6 | 4 | 2 | 0.0 | 0.0 | 0 | 0 | 0 | 0 | 0 | 2 | - | | | 3 | Oct 20 | LAC | W | | | | | | | | | | | | | | | | |
| ioidio | | 0 0 | J) 1 | U | 7 | - | 0.0 | 0.0 | U | U | U | U | J | - | • | • | • | • | Oct 20 | TB | W | | | | | | | | | | | | | | | | |
| 2017 Ind | iananoli | s Colts | | | | | | | | | | | | | | | | | Nov 3 | @ Car | L | | | | | | | | | | | | | | | | |
| Date | Opp | W/L | P/S | Tot S | olo 4 | sst | Sk | - Yds | QBP | TFI | Int - | Yds - | י חז | PD F | FF | R - Yd | s Sr | nΤ | Nov 10 | ₩ Car | W | | 0 | 0 | 0 | 0.0 | 0.0 | 0 | 0 | 0 | 0 | 0 | 0 | 0 | 0 | 0 | 1 |
| Sept 10 | @ LAR | | p | 0 | 0 | 0 | 0.0 | 0.0 | 0 | 0 | 0 | 0 | 0 | | | | | 1 | Nov 24 | Jax | W | | 0 | 0 | 0 | 0.0 | 0.0 | 0 | 0 | | 0 | | | 0 | 0 | 0 | 0 |
| Sept 17 | & LAN | L | | 0 | 0 | 0 | 0.0 | 0.0 | 0 | 0 | 0 | 0 | 0 | | | | | 0 | Dec 1 | @ Ind | ٧V | ρ | U | U | | | | ed reser | | | | | | U | U | U | U |
| Sept 24 | Cle | W DN | | U | U | U | 0.0 | 0.0 | U | U | U | U | U | U | U | U | U | U | Dec 1 Dec 8 | @ Oal | | | | | ۲I | iautu 0 | nı ırıjufe | tu iesel | VE OF | ı INUV. | . ∠0, . | 2019 | | | | | |
| Oct 1 | @ Sea | | | | | | | | | | | | | | | | | | | | | | | | | | | | | | | | | | | | |
| Oct 8 | SF | | n D | 0 | 0 | 0 | 0.0 | 0.0 | 0 | 0 | 0 | 0 | 0 | 0 | 0 | 0 | 0 | 0 | Dec 15 | Hou NO | | | | | | | | | | | | | | | | | |
| Oct 16 | @ Ten | | p D | 0 | 0 | 0 | 0.0 | 0.0 | 0 | 0 | 0 | 0 | 0 | 0 | - | - | - | 0 | Dec 22 | | | | | | | | | | | | | | | | | | |
| Oct 22 | Jax | | | 1 | 1 | 0 | 0.0 | 0.0 | 0 | 0 | 0 | 0 | 0 | 0 | | | | 0 | Dec 29 | @ Hou | | C/O | • | • | ^ | 0.0 | 0.0 | • | • | • | • | • | ^ | • | ^ | • | |
| Oct 29 | @ Cin | | p p | 0 | 0 | 0 | 0.0 | 0.0 | 0 | 0 | 0 | 0 | 0 | 0 | • | | | 1 | Totals | | 6-5 | 6/0 | 0 | 0 | 0 | 0.0 | 0.0 | 0 | 0 | 0 | 0 | 0 | 0 | 0 | 0 | 0 | 5 |
| Nov 5 | @ Hou | | p D | 0 | 0 | 0 | 0.0 | 0.0 | 0 | 0 | 0 | 0 | 0 | 0 | 0 | • | • | 1 | 2020 Te | | T:40m | | | | | | | | | | | | | | | | |
| Nov 12 | Pit | | P D | 0 | 0 | 0 | 0.0 | 0.0 | 0 | 0 | 0 | 0 | n | ٥ | 0 | - | - | 0 | Date | Opp | | . P/S | Tot S | colo A | not. | CI. | - Yds | QBP | TEI | Int- | Vda | TD | חם | CC | ED . | ۷۵۵ (| ent |
| Nov 26 | Ten | | р р | 0 | 0 | 0 | 0.0 | 0.0 | 0 | 0 | 0 | 0 | n | 0 | | • | 0 | 2 | Sept 14 | | | . F/3 | 0 | () | 0 | 0.0 | 0.0 | () | 0 | 0 | 1 us | 0 | 0 | 0 | 0 | 0 (| opi O |
| Dec 3 | @ Jax | | р р | 1 | 1 | 0 | 0.0 | 0.0 | 0 | 0 | 0 | 0 | ٥ | 0 | ٥ | - | - | 0 | 2.1 | | W | | • | 0 | | | | 0 | 0 | 0 | 0 | 0 | 0 | 0 | 0 | 0 | 0 |
| Dec 10 | @ Buf | | p D | 0 | 0 | 0 | 0.0 | 0.0 | 0 | 0 | 0 | 0 | 0 | 0 | 0 | • | • | 0 | Sept 20 | | | р | 0 | 0 | 0 | 0.0 | 0.0 | 0 | 0 | 0 | 0 | 0 | 0 | 0 | 0 | 0 | 1 |
| Dec 10 | @ Bui | | | 0 | 0 | 0 | 0.0 | 0.0 | 0 | 0 | 0 | 0 | 0 | 0 | • | - | - | 0 | Sept 27 | @ Min | W | р | U | - | 0 | 0.0 | 0.0 | U | U | U | | | U | U | ٠ | ٠ | |
| | @ Bal | | p | 0 | 0 | 0 | 0.0 | 0.0 | 0 | 0 | 0 | 0 | 0 | 0 | - | - | - | 0 | Oct 13 | Buf | W | р | 0 | 0 | 0 | 0.0 | 0.0 | 0 | 0 | 0 | 0 | 0 | 0 | 0 | 0 | 0 | 1 |
| Dec 23 | | | p | 2 | | | | 0.0 | 0 | | - | 0 | - | - | - | - | - | 0 | Oct 18 | Hou | W | р | 0 | 0 | 0 | 0.0 | 0.0 | 0 | 0 | U | 0 | 0 | Û | 0 | U | 0 | 0 |
| Dec 31 | Hou | | p 4/0 | | 2 | 0 | 0.0 | | | 0 | 0 | _ | 0 | 0 | _ | | | | Oct 25 | Pit | L | р | 0 | 0 | 0 | 0.0 | 0.0 | 0 | 0 | U | 0 | 0 | U | 0 | U | U | 0 |
| Totals | | 4-12 1 | 4/U | 4 | 4 | 0 | 0.0 | 0.0 | 0 | 0 | 0 | 0 | 0 | 0 | 0 | 0 | 0 | 5 | Nov 1 | @ Cin | L | р | 0 | 0 | 0 | 0.0 | 0.0 | 0 | 0 | 0 | 0 | 0 | 0 | 0 | 0 | 0 | 0 |
| 2010 1 | iono" | م (۲۵۱۸ء | | | | | | | | | | | | | | | | | Nov 8 | Chi | W | р | 0 | 0 | 0 | 0.0 | 0.0 | 0 | 0 | 0 | 0 | 0 | 0 | 0 | 0 | 0 | 1 |
| 2018 Ind | | | D/C | Tot C | ole A | 004 | ÇI. | م. ا | OPP | TE | le4 | ۸۹۰ . | TD ' | י חם | | ייא ם: | | ът. | Nov 12 | Ind | L | р | 0 | 0 | 0 | 0.0 | 0.0 | 0 | 0 | 0 | 0 | 0 | 0 | 0 | 0 | 0 | 0 |
| Date Sont 0 | Opp | W/L | | Tot S | | | | | QBP | | | | | | | | | | Nov 22 | @ Bal | W | р | 0 | 0 | 0 | 0.0 | 0.0 | 0 | 0 | 0 | 0 | 0 | 0 | 0 | 0 | 0 | 0 |
| Sept 9 | Cin | | p ^ | 0 | 0 | 0 | 0.0 | 0.0 | 0 | 0 | 0 | 0 | 0 | 0 | 0 | 0 | 0 | 1 | Nov 29 | @ Ind | W | р | 0 | 0 | 0 | 0.0 | 0.0 | 0 | 0 | 0 | 0 | 0 | 0 | 0 | 0 | 0 | 0 |
| Sept 16 | @ Was | | | ^ | | ^ | 0.0 | | _ | _ | ^ | ^ | | 0 | ^ | 0 | ^ | , | Dec 6 | Cle | L | р | 0 | 0 | 0 | 0.0 | 0.0 | 0 | 0 | 0 | 0 | 0 | 0 | 0 | 0 | 0 | 0 |
| Sept 23 | @ Phi | | p | 0 | 0 | 0 | 0.0 | 0.0 | 0 | 0 | U | U | 0 | 0 | • | - | • | 1 | Dec 13 | @ Jax | W | р | 0 | 0 | 0 | 0.0 | 0.0 | 0 | 0 | 0 | 0 | 0 | 0 | 0 | 0 | 0 | 0 |
| Sept 30 | Hou | | p | 1 | 1 | 0 | 0.0 | 0.0 | 0 | 0 | 0 | 0 | 0 | 0 | • | - | • | 1 | Dec 20 | Det | | | | | | | | | | | | | | | | | |
| Oct 4 | @ NE | _ | р | 2 | 1 | 1 | 0.0 | 0.0 | 0 | 0 | 0 | 0 | 0 | 0 | • | • | | 0 | Dec 27 | @ GB | | | | | | | | | | | | | | | | | |
| Oct 14 | @ NYJ | | р | 0 | 0 | 0 | 0.0 | 0.0 | 0 | 0 | 0 | 0 | 0 | 0 | 0 | • | 0 | 1 | Jan 3 | @ Hou | | | | | | | | | | | | | | | | | _ |
| Oct 21 | Buf | | р | 0 | 0 | 0 | 0.0 | 0.0 | 0 | 0 | 0 | 0 | 0 | 0 | 0 | • | - | 0 | Totals | | 9-4 | 13/0 | 0 | 0 | 0 | 0.0 | 0.0 | 0 | 0 | 0 | 0 | 0 | 0 | 0 | 0 | 0 | 3 |
| Oct 28 | @ Oak | | р | 0 | 0 | 0 | 0.0 | 0.0 | 0 | 0 | 0 | 0 | 0 | 0 | 0 | • | • | 1 | | | | | | | | | | | | | | | | | | | |
| Nov 11 | Jax | | р | 0 | 0 | 0 | 0.0 | 0.0 | 0 | 0 | 0 | 0 | 0 | 0 | 0 | - | | 0 | | | | | | | | | | | | | | | | | | | |
| Nov 18 | Ten | | р | 0 | 0 | 0 | 0.0 | 0.0 | 0 | 0 | 0 | 0 | 0 | 0 | 0 | • | 0 | 0 | | | | | | | | | | | | | | | | | | | |
| Nov 25 | Mia | | р | 0 | 0 | 0 | 0.0 | 0.0 | 0 | 0 | 0 | 0 | 0 | 0 | | | | 0 | | | | | | | | | | | | | | | | | | | |
| Dec 2 | @ Jax | L | р | 0 | 0 | 0 | 0.0 | 0.0 | 0 | 0 | 0 | 0 | 0 | 0 | 0 | 0 | 0 | 1 | | | | | | | | | | | | | | | | | | | |
| Nov 25 Dec 2 | | | | | | | | | | | | • | - | • | - | | | 1 | | | | | | | | | | | | | | | | | | | |

CHDIS MILTON'S GAME-RY-GAME

| | | | | | CHI | KIS I | ИПС | UN | 5 Ni | ·L 5 | AIL | 5110 | 55 | | | | | | |
|-------|--------------|----|----|-----|------|-------|-----|-----|------|------|-----|------|-------|----|----|-----|-------|-----|-----|
| REGU | LAR SEASON | | | TAC | KLES | | | | | | INT | ERCE | PTIOI | NS | | FUN | /BLE | S | |
| Year | Team | GP | GS | Tot | Solo | Asst | Sk | Yds | QBP | TFL | No | Yds | Lg | TD | PD | FF | FR | Yds | SpT |
| 2016 | Indianapolis | 6 | 1 | 6 | 4 | 2 | 0.0 | 0.0 | NA | NA | 0 | 0 | 0 | 0 | 2 | 0 | 0 | 0 | 3 |
| 2017 | Indianapolis | 14 | 0 | 4 | 4 | 0 | 0.0 | 0.0 | NA | NA | 0 | 0 | 0 | 0 | 0 | 0 | 0 | 0 | 5 |
| 2018 | Indianapolis | 15 | 0 | 3 | 2 | 1 | 0.0 | 0.0 | NA | NA | 0 | 0 | 0 | 0 | 0 | 0 | 0 | 0 | 7 |
| 2019 | Tennessee | 6 | 0 | 0 | 0 | 0 | 0.0 | 0.0 | 0 | 0 | 0 | 0 | 0 | 0 | 0 | 0 | 0 | 0 | 5 |
| 2020 | Tennessee | 13 | 0 | 0 | 0 | 0 | 0.0 | 0.0 | 0 | 0 | 0 | 0 | 0 | 0 | 0 | 0 | 0 | 0 | 3 |
| NFL T | otals | 54 | 1 | 13 | 10 | 3 | 0.0 | 0.0 | 0 | 0 | 0 | 0 | 0 | 0 | 2 | 0 | 0 | 0 | 23 |
| | | | | | | | | | | | | | | | | | | | |
| PLAY | DFFS | | | TAC | KLES | | | | | | INT | ERCE | PTIOI | NS | | FUN | IBLE: | S | |
| Year | Team | GP | GS | Tot | Solo | Asst | Sk | Yds | QBP | TFL | No | Yds | Lg | TD | PD | FF | FR | Yds | SpT |

| PLAY | OFFS | | | TAC | KLES | | | | | | INT | ERCE | PTIOI | NS | | FUN | IBLE: | S | |
|-------|--------------|----|----|-----|------|------|--------|------|-----|-----|-----|------|-------|----|----|-----|-------|-----|-----|
| Year | Team | GP | GS | Tot | Solo | Asst | Sk | Yds | QBP | TFL | No | Yds | Lg | TD | PD | FF | FR | Yds | SpT |
| 2018 | Indianapolis | 2 | 0 | 0 | 0 | 0 | 0.0 | 0.0 | 0 | 0 | 0 | 0 | 0 | 0 | 0 | 0 | 0 | 0 | 2 |
| 2019 | Tennessee | 0 | 0 | | | Ir | njured | Rese | rve | | | | | | | | | | |
| NFL T | otals | 2 | 0 | 0 | 0 | 0 | 0.0 | 0.0 | 0 | 0 | 0 | 0 | 0 | 0 | 0 | 0 | 0 | 0 | 2 |

Single-Game Highs

Tackles - 3 (Twice, last vs. Jacksonville 1/1/17)
Passes Defensed - 1 (Twice, last vs. Jacksonville 1/1/17)
Special Teams Tackles - 2 (Three times, last at Atlanta (9/29/19)

Playoff Single-Game Highs

Special Teams Tackles - 2 at Kansas City (11/12/19)

Additional Statistics

Special Teams Forced Fumbles - 1 (2017), 1 (2018) Postseason Special Teams Forced Fumbles - 1 (2018)





DEFENSIVE LINEMAN • 6'2" • 297 LBS • COLLEGE: NORTH CAROLINA STATE ACQUIRED: 5TH ROUND - 2019 • NFL EXPERIENCE: ROOKIE

HOMETOWN: ELIZABETHTOWN, N.C.

GAMES PLAYED/GAMES STARTED: 9/0 (PLAYOFFS: 0/0)

PRO: The Titans selected Larrell Murchison in the fifth round of the 2020 NFL Draft. The 6-foot-2, 297-pound defensive lineman displays great power and quickness and has the ability to play multiple positions along the defensive front. He was an All-ACC performer as a senior at N.C. State and amassed 11 sacks and 20 tackles for loss in his two seasons with the Wolfpack.

CAREER HIGHLIGHTS:

- Murchison was named second-team All-ACC after leading the Wolfpack with a 12 tackles for loss and seven sacks as a senior in 2019.
- After his debut season on the field in 2018, Murchison received N.C. State's Cary Brewbaker Award for Defensive Lineman of the Year, as well as the Alpha Wolf Rising Award, which is given to the Most Improved Player.

TITANS TIDBITS:

- Larrell's fraternal brother, Farrell, who played running back at Winston Salem State, was diagnosed with testicular cancer in 2018. Larrell supported him through the treatment and recovery. "My role was to stay strong for him. We're extremely close, and it was hard. But we got through it, and he's now cancer free and about to graduate."
- Murchison grew up working with his mother at her restaurant in Elizabethtown called Glenda's Just Desserts and Lunch Counter, which she has owned for 10 years. He would work doing whatever needed to be done mopping floors, sweeping, waiting tables and taking orders. "Everything is good, but if you go I'd say start with the fried pork chops, mac and cheese and cabbage."
- Murchison loves everything music and enjoys playing the drums. His dad played drums in the church when he was younger, and he just followed in his footsteps.

CAREER TRANSACTIONS:

• The Elizabethtown, N.C., native was selected by the Titans in the fifth round (174th overall) of the 2020 NFL Draft.

SEASON RECAPS:

2020 (9/0): Made his NFL debut against Jacksonville (9/20/20).

- At Denver (9/14), was inactive.
- Against Jacksonville (9/20), played as a reserve on the defensive front in his first NFL contest and posted a tackle.
- At Minnesota (9/27), saw action as a reserve at defensive end.
- Against Buffalo (10/13), played as a reserve on the defensive front and tallied two tackles, including a stop for loss. Combined with Chris Jackson to stuff Devin Singletary for a three-yard loss on a rush up the middle in the first quarter.
- Against Houston (10/18), saw action as a reserve at defensive end.
- Against Pittsburgh (10/25), played as a reserve on the defensive line.
- At Cincinnati (11/1), saw action as a reserve at defensive end.
- Against Chicago (11/8), played as a reserve on the defensive front.
- Against Indianapolis (11/12), saw limited action as a reserve on the defensive front before leaving the game late in the first quarter with an injury.
- At Baltimore (11/22), was inactive.
- At Indianapolis (11/29), was inactive.
- Against Cleveland (12/6), was inactive.
- At Jacksonville (12/13), returned to the lineup as a reserve on the defensive front and notched a tackle. Teamed with David Long Jr. to stuff Devine Ozigbo for a two-yard loss on a short pass late in the fourth quarter.

COLLEGE:

- During a two-year stint as a defensive tackle at North Carolina State, Murchison started in all 25 contests. He finished his Wolfpack career with 85 tackles, 11 sacks, 20 tackles for loss, five quarterback hits, an interception, three passes defensed and three fumble recoveries. He started his collegiate career at Louisburg College and was named a NJCAA junior-college honorable mention All-American.
- **AS A SENIOR (2019),** started all 12 games at defensive tackle and registered 51 tackles. Led the Wolfpack with 12 tackles for loss and seven sacks.
- Named second-team All-ACC choice by the league and honorable mention All-ACC by Pro Football Focus.
- Ranked sixth in the ACC in sacks with 0.58 per game the No. 52 mark in the FBS
- At Florida State (9/28), named the ACC defensive lineman of the week for the second time in his career after posting 3.5 sacks against the Seminoles.
- Invited to play at the Reese's Senior Bowl and recorded a tackle and a pass breakup in the game, but was a head-turner during bowl-week practices.
- **AS A REDSHIRT JUNIOR (2018),** started all 13 games at defensive tackle and posted 34 tackles, four sacks, eight tackles for loss, an interception, two passes defensed and a fumble recovery. Ranked second on the team with four sacks.
- Earned the team's Cary Brewbaker Award for Defensive Lineman of the Year, as well as the Alpha Wolf Rising Award, which is given to the Most Improved Player.
- Against Virginia (9/29), tallied four tackles for loss and three sacks in the victory.
- Against Florida State (11/3), posted his first career interception in the win over the Seminoles.
- AS A JUNIOR (2017), redshirted the season after transferring from Louisburg College.
- **AS A SOPHOMORE (2016),** posted 41 tackles, 17.5 tackles for loss and 5.5 sacks for a Louisburg team that finished with 9-0 record.
- Named a NJCAA junior-college honorable mention All-American and was ranked the No. 42 JUCO nationally according to Scout.com.
- **AS A FRESHMAN (2015),** attended Louisburg College in North Carolina and tallied 18 tackles, 1.5 sacks and six tackles for loss.
- Graduated in the summer of 2019 with a degree in sport management from North Carolina State.

- Attended East Bladen (Elizabethtown, N.C.) High School and was a three-year starter at fullback and defensive end.
- As a senior, rushed for 545 yards with five touchdowns while averaging 7.7 yards per carry. Recorded 83 total tackles, including 31 solo stops on defense.
- Was named first-team all-area at defensive line and second-team all-area at fullback.
- Also played basketball and baseball where he was an outfielder and catcher.

- Son of Glenda and Milton Murchison and has two brothers and two sisters.
- Follow Murchison on Twitter at @Murchboy92.
- Follow Murchison on Instagram at @thraxrell1.
- Born Larrell Montale Murchison on April 24, 1997, in Elizabethtown, N.C.

| | | | L/ | ARR | ELL | MUR | RCH | ISON | l'S C | OLL | .EGI | E ST | ATIS | STIC | S | | | | |
|--------|--------------|----|----|-----|------|------|------|---------|-------|------|------|------|-------|------|----|-----|------|-----|--|
| REGU | LAR SEASON | | | TAC | KLES | | | | | | INT | ERCE | PTIOI | NS | | FUN | 1BLE | S | |
| Year | Team | GP | GS | Tot | Solo | Asst | Sk | Yds | TFL | Yds | No | Yds | Lg | TD | PD | FF | FR | Yds | |
| 2015 | Louisburg CC | 8 | 8 | 18 | 13 | 5 | 1.5 | 6.0 | 6.0 | 21.0 | 0 | 0 | - | 0 | 0 | 0 | 1 | 0 | |
| 2016 | Louisburg CC | 9 | 9 | 41 | 29 | 12 | 5.5 | 40.0 | 17.5 | 69.0 | 0 | 0 | - | 0 | 0 | 1 | 0 | 0 | |
| 2017 | N.C. State | | | | | | F | Redshir | ted | | | | | | | | | | |
| 2018 | N.C. State | 13 | 13 | 34 | 16 | 18 | 4.0 | 21.0 | 8.0 | 28.0 | 1 | 0 | 0 | 0 | 2 | 0 | 1 | 0 | |
| 2019 | N.C. State | 12 | 12 | 51 | 24 | 27 | 7.0 | 40.0 | 12.0 | 58.0 | 0 | 0 | - | 0 | 1 | 0 | 2 | 0 | |
| Colleg | e Totals | 42 | 42 | 144 | 82 | 62 | 16.5 | 107.0 | 43.51 | 76.0 | 1 | 0 | 0 | 0 | 3 | 1 | 4 | 0 | |

N.C. State Single-Game Highs

Tackles - 6 (Five ties, last vs. Syracuse 10/10/19)

Sacks - 3.5 at Florida State (9/28/19)

Tackles for Loss - 4 vs. Virginia (9/29/18)

Fumble Recoveries - 2 at Georgia Tech (11/21/19)

Interception - 1 vs. Florida State (11/3/18)

Passes Defensed - 1 (Three times, last vs. Clemson 11/9/19)

LARRELL MURCHISON'S DEFENSIVE GAME-BY-GAME

| 2020 Ten | nessee | Titans | 5 | | | | | | | | | | | | | | | |
|----------|--------|--------|-----|-------|-------|-----|-----|-------|-----|-----|------|-------|----|----|----|-----|-----|-----|
| Date | Орр | W/L | P/S | Tot S | olo A | sst | Sk | - Yds | QBP | TFL | Int- | Yds - | TD | PD | FF | FR- | Yds | SpT |
| Sept 14 | @ Den | W | IA | | | | | | | | | | | | | | | |
| Sept 20 | Jax | W | р | 1 | 0 | 1 | 0.0 | 0.0 | 0 | 0 | 0 | 0 | 0 | 0 | 0 | 0 | 0 | 0 |
| Sept 27 | @ Min | W | р | 0 | 0 | 0 | 0.0 | 0.0 | 0 | 0 | 0 | 0 | 0 | 0 | 0 | 0 | 0 | 0 |
| Oct 13 | Buf | W | р | 2 | 1 | 1 | 0.0 | 0.0 | 0 | 1 | 0 | 0 | 0 | 0 | 0 | 0 | 0 | 0 |
| Oct 18 | Hou | W | р | 0 | 0 | 0 | 0.0 | 0.0 | 0 | 0 | 0 | 0 | 0 | 0 | 0 | 0 | 0 | 0 |
| Oct 25 | Pit | L | р | 0 | 0 | 0 | 0.0 | 0.0 | 0 | 0 | 0 | 0 | 0 | 0 | 0 | 0 | 0 | 0 |
| Nov 1 | @ Cin | L | р | 0 | 0 | 0 | 0.0 | 0.0 | 0 | 0 | 0 | 0 | 0 | 0 | 0 | 0 | 0 | 0 |
| Nov 8 | Chi | W | р | 0 | 0 | 0 | 0.0 | 0.0 | 0 | 0 | 0 | 0 | 0 | 0 | 0 | 0 | 0 | 0 |
| Nov 12 | Ind | L | р | 0 | 0 | 0 | 0.0 | 0.0 | 0 | 0 | 0 | 0 | 0 | 0 | 0 | 0 | 0 | 0 |
| Nov 22 | @ Bal | W | IA | | | | | | | | | | | | | | | |
| Nov 29 | @ Ind | W | IA | | | | | | | | | | | | | | | |

| Dec 6 | Cle | L | IA | | | | | | | | | | | | | | | |
|--------|-------|-----|-----|---|---|---|-----|-----|---|---|---|---|---|---|---|---|---|---|
| Dec 13 | @ Jax | W | p | 1 | 0 | 1 | 0.0 | 0.0 | 0 | 0 | 0 | 0 | 0 | 0 | 0 | 0 | 0 | 0 |
| Dec 20 | Det | | | | | | | | | | | | | | | | | |
| Dec 27 | @ GB | | | | | | | | | | | | | | | | | |
| Jan 3 | @ Hou | | | | | | | | | | | | | | | | | |
| Totals | | 9-4 | 9/0 | 4 | 1 | 3 | 0.0 | 0.0 | 0 | 1 | 0 | 0 | 0 | 0 | 0 | 0 | 0 | 0 |
| IVIAIS | | 3-4 | 310 | 7 | | J | 0.0 | 0.0 | U | ' | U | v | v | U | U | U | U | U |

LARRELL MURCHISON'S NFL STATISTICS

| REGU | LAR SEASON | I | | TAC | KLES | | | | | | INT | ERCE | PTIO | NS | | FUN | /BLE | S | |
|-------|------------|----|----|-----|------|------|-----|-----|-----|-----|-----|------|------|----|----|-----|------|-----|-----|
| Year | Team | GP | GS | Tot | Solo | Asst | Sk | Yds | QBP | TFL | No | Yds | Lg | TD | PD | FF | FR | Yds | SpT |
| 2020 | Tennessee | 9 | 0 | 4 | 1 | 3 | 0.0 | 0.0 | 0 | 1 | 0 | 0 | 0 | 0 | 0 | 0 | 0 | 0 | 0 |
| NFL T | otals | 9 | 0 | 4 | 1 | 3 | 0.0 | 0.0 | 0 | 1 | 0 | 0 | 0 | 0 | 0 | 0 | 0 | 0 | 0 |

Single-Game Highs

Tackles - 2 vs. Buffalo (10/13/20)

Tackles For Loss - 1 vs. Buffalo (10/13/20)



MARSHALL NEWHOUSE

TACKLE • 6'4" • 330 LBS • COLLEGE: TEXAS CHRISTIAN ACQUIRED: FREE AGENT - 2020

NFL EXPERIENCE (NFL/TITANS): 11/1 • HOMETOWN: DALLAS, TEXAS

GAMES PLAYED/GAMES STARTED: 130/81 (PLAYOFFS: 7/3)



PRO: The Titans signed veteran tackle Marshall Newhouse to the practice squad during Week 12 of the 2020 NFL season to bring experience and depth to the tackle position. The 6-foot-4-inch, 330-pounder was originally drafted by the Green Bay Packers in the fifth round (169th overall) of the 2010 NFL Draft and has appeared in 129 career games with 81 starts for the Green Bay Packers (2010-13), Cincinnati Bengals (2014), New York Giants (2015-16), Oakland Raiders (2017), Buffalo Bills (2018), Carolina Panthers (2018) and New England Patriots (2019). Newhouse has made starts at right tackle (56), left tackle (20), left guard (3), and as an extra offensive lineman (2). The Dallas, Texas native has appeared in seven postseason contests with three starts at right tackle.

CAREER HIGHLIGHTS:

- Newhouse has started games at right tackle, left tackle, left guard, and as an extra offensive lineman during his NFL career and has helped his team reach the postseason in six different seasons.
- In 2011, he appeared in 16 games with 13 starts (10 at left tackle, three at right tackle) and helped the Packers offense set franchise records for points (560), total net yards (6,482), net passing yards (4,924) and fewest giveaways (14). Helped block for QB Aaron Rodgers to set a NFL single-season record for passer rating (122.5).
- In 2012, Newhouse started all 16 games and both playoff contests at right tackle, and was one of only two Packers to play every offensive snap as the team finished fifth in the NFL in scoring (27.1 points per game).
- In 2015, started all 14 games in which he played at right tackle in his first season with the Giants. Helped the team finish sixth in the NFL in scoring (26.3 points per game) and eighth in total offense (372.3 yards per game). Helped block for QB Eli Manning to throw 35 touchdown passes and set a franchise record with 387 completions.
- In 2017, started all 14 games in which he played at right tackle for the Oakland Raiders and was part of a line that surrendered just 24 sacks on the year, tied for third-fewest in the NFL.

TITANS TIDBITS:

- Newhouse was a member of the Packers Super Bowl XLV team in 2010.
- Newhouse has a large interest in the tech community. "My dad is a computer programmer, so that's how I got started. When I was a kid, I started building PCs and I was into computer PC gaming."
- He attended SXSW in 2017 and spoke on a panel about wearable technology.
- Father, John, played running back at the University of Houston and was a part of three Cotton Bowl teams (1977, 1979-80).
- Cousin, the late Robert Newhouse, played fullback for 12 seasons with the Dallas Cowboys (1972-83).

CAREER TRANSACTIONS:

- The Dallas, Texas native was selected by the Green Bay Packers in the fifth round (169th overall) of the 2010 NFL Draft.
- Signed by the Cincinnati Bengals on March 21, 2014.
- Signed by the New York Giants on March 11, 2015.
- Signed by the Oakland Raiders on March 13, 2017.
- Signed by the Buffalo Bills on March 19, 2018.
- Traded from the Bills to the Carolina Panthers for a 2021 conditional pick on Sept. 25, 2018.
- Signed by the New Orleans Saints on May 22, 2019.
- · Waived-injured by the Saints on Sept. 1, 2019.
- Signed by the New England Patriots on Sept. 11, 2019.

- Signed by the Titans to the team's practice squad on Nov. 27, 2020.
- Activated from the practice squad to the active roster standard elevation on Dec. 5, 2020.
- Signed by the Titans to their active roster from the practice squadon Dec. 11, 2020.

SEASON RECAPS:

2020 (1/0 - Tennessee):

- Against Cleveland (12/6), dressed but did not play.
- At Jacksonville (12/13), made his Titans' debut as a reserve at right tackle late in the game.

2019 (15/9, 1/0 - New England): Signed by the Patriots during Week 2 and appeared in 15 games with nine starts on the season (eight at left tackle, one at right tackle). Started his first contest as a Patriot at right tackle in Week 2, but switched to left tackle mid-game. Started the following eight games at left tackle. Saw action in New England's one postseason game. Spent the offseason with the New Orleans Saints but was waived-injured during roster cuts.

At Miami (9/15), started at right tackle four days after being signed.
 Switched mid-game to left tackle due to injuries suffered on the offensive line.

2018 (3/0 - Buffalo; 11/2 - Carolina): Played in three games for the Bills before being traded to the Carolina Panthers on Sept. 25 in exchange for a 2021 conditional draft pick. Appeared in 11 games with two starts at left tackle for the Panthers.

 Against New Orleans (12/17), made his first start of the season at left tackle.

2017 (14/14 - Oakland): Started 14 games at right tackle and was part of a line that surrendered just 24 sacks on the year, tied for third-fewest in the NFL. Helped pave the way for 1,554 rushing yards and an average of 4.4 yards per carry.

• Against N.Y. Jets (9/17), started at right tackle and opened holes for rushers to gain 180 yards and the team to amass 410 total yards of offense.

2016 (10/6; 1/1 - New York Giants): Saw action in 10 games with six starts, starting three contests at left guard and three at right tackle. Missed five games due to injury. Started the team's lone postseason contest.

- Against Chicago (11/20), started at left guard and was part of a line that opened lanes for rushers to gain 102 yards and did not allow a sack.
- At Washington (1/1/17), started at right tackle and helped the offense rush for a season-high 161 yards.
- At Green Bay on Wild Card Weekend (1/8/17), started at right tackle.

2015 (14/14 - New York Giants): Started 14 games at right tackle in his first season with the Giants. Part of an offensive line that helped the team finish sixth in the NFL in scoring (26.3 points per game) and eighth in total offense (372.3 yards per game). Helped QB Eli Manning throw 35 touchdown passes and set a franchise record with 387 completions.

2014 (15/5; 1/0 - Cincinnati): Played in 15 games and made five starts, three at right tackle and two as an extra offensive lineman. Appeared in one postseason contest.

- At New Orleans (11/16), started at right tackle and was part of a line that helped the team rush for 186 yards and allowed only one sack.
- At Cleveland (12/4), started as an extra offensive lineman and helped the offense amass 244 rushing yards, the highest franchise total since 2004.

2013 (15/2; 1/0 - Green Bay): Saw action in 15 games with two starts at right tackle. Appeared in the team's playoff game.

- At N.Y Giants (11/17), started at right tackle.
- Against Minnesota (11/24), started at right tackle.
- Against San Francisco on Wild Card Weekend (1/5/14), entered the game in the fourth quarter at left tackle.

2012 (16/16; 2/2 - Green Bay): Started all 16 games and both playoff contests at right tackle and was one of only two Packers to play every offensive snap as the team finished fifth in the NFL in scoring (27.1 points per game).

2011 (16/13; 1/0 - Green Bay): Saw action in 16 games with 13 starts. Made 10 starts at left tackle and three at right tackle. Helped the Packers offense set franchise records for points (560), total net yards (6,482), net passing yards (4,924) and fewest giveaways (14). Helped block for QB Aaron Rodgers to set a NFL single-season record for passer rating (122.5). Appeared in the club's postseason game.

- Against New Orleans (9/8), made his NFL debut on special teams.
- At Chicago (9/25), saw action as a reserve at right tackle and helped the team post 392 yards of offense.
- Against Denver (10/2), made his first career start at right tackle. Blocked for an offense that amassed 507 total yards including 408 passing yards.
- Against St. Louis (10/16), started his first career game at left tackle. Blocked for an offense that produced 316 passing yards.
- Against N.Y. Giants in the Divisional Round (1/15/12), made his postseason debut.

2010 (0/0; 0/0 - Green Bay): Inactive in 14 games. Placed on injured reserve on December 31.

COLLEGE:

- Played in all 52 games over four seasons at TCU (2006-09) and made 38 starts at left tackle. Started every game except one in his final three seasons.
- As a senior (2009), appeared in all 13 games and made 12 starts. Was a member of a TCU team that posted the school's first undefeated regular season in 71 years, as well as its first-ever BCS bowl bid with an appearance in the Fiesta Bowl. Helped the Horned Frogs ranked in the top-10 nationally in scoring offense (38.3 points per game), total offense (456.7 yards per game) and rushing offense (239.5 yards per game). Was part of an offensive line that allowed just 12 sacks, which ranked sixth nationally. Set single-season school records for points scored (498) and total offense (5,937 yards). Earned third team All-American honors by Rivals.com and was an honorable mention All-America selection by SI.com. Earned first team All-Mountain West Conference recognition. Appeared on the Rotary Lombardi Award Watch List.
- As a junior (2008), started all 13 games at left tackle for the second consecutive season. Earned second team All-Mountain West Conference honors. Helped the Horned Frogs average 220.2 yards per game rushing which ranked 11th in the nation, and score 39 rushing touchdowns, tied for fifth in the country.
- As a sophomore (2007), started all 13 games at left tackle and earned honorable mention All-Mountain West Conference recognition.
- As a freshman (2006), appeared in all 13 games as a true freshman.
- Majored in advertising and public relations with a minor in art.

PERSONAL:

- Attended Lakeland Highlands (Texas) High School where he earned first team All-District 10-5A and offensive line MVP honors as a senior.
- Two-year letterman in football. Also lettered in track and field, weightlifting and wrestling.
- Was the 2006 UIL Texas state shot put champion.
- Competed in powerlifting and earned third place in the 2005 state championship.
- Participated in numerous clubs in high school including horticulture and Japanese clubs.
- Son of Sharon and John Newhouse.
- Father, John, played running back at the University of Houston and was a part of three Cotton Bowl teams (1977, 1979-80).
- Cousin, the late Robert Newhouse, played fullback for 12 seasons with the Dallas Cowboys (1972-83).
- Follow Newhouse on Twitter and on Instagram @MNewhouse73 .

MARSHALL NEWHOUSE'S NFL STATISTICS

| REGU | LAR SEASON | | | |
|-------|-------------|-----|----|--|
| Year | Team | GP | GS | |
| 2010 | Green Bay | 0 | 0 | |
| 2011 | Green Bay | 16 | 13 | |
| 2012 | Green Bay | 16 | 16 | |
| 2013 | Green Bay | 15 | 2 | |
| 2014 | Cincinnati | 15 | 5 | |
| 2015 | N.Y. Giants | 14 | 14 | |
| 2016 | N.Y. Giants | 10 | 6 | |
| 2017 | Oakland | 14 | 14 | |
| 2018 | Buffalo | 3 | 0 | |
| | Carolina | 11 | 2 | |
| 2019 | New England | 15 | 9 | |
| 2020 | Tennessee | 1 | 0 | |
| NFL T | otals | 130 | 81 | |

PLAYOFFS

| Year | Team | GP | GS | |
|-------|-------------|----|----|--|
| 2011 | Green Bay | 1 | 0 | |
| 2012 | Green Bay | 2 | 2 | |
| 2013 | Green Bay | 1 | 0 | |
| 2014 | Cincinnati | 1 | 0 | |
| 2016 | N.Y. Giants | 1 | 1 | |
| 2019 | New England | 1 | 0 | |
| NFI T | otals | 7 | 3 | |

Starts Breakdown:

2011 - LT 10, RT 3; 2012 - RT 16 (Playoffs - RT 2); 2013 - RT 2; 2014 - RT 3, extra OL 2; 2015 - RT 14; 2016 - LG 3, RT 3 (Playoffs - RT 1); 2017 - 14 RT; 2018 - LT 2; 2019 - LT 8, RT 1

Additional Career Statistics

Tackles - 3 (2012), 1 (2014)





CORNERBACK • 5'11" • 195 LBS • COLLEGE: CHATTANOOGA ACQUIRED: FREE AGENT - 2019 • NFL EXPERIENCE (NFL/TITANS): 1/1

HOMETOWN: CHATTANOOGA, TENN.

GAMES PLAYED/GAMES STARTED: 6/0 (PLAYOFFS: 0/0)

PRO: The Titans originally signed Kareem Orr as a free agent on May 13, 2019 following a tryout at rookie minicamp. The 5-foot-11-inch, 195-pound cornerback spent the majority of his rookie campaign on the Titans' practice squad but did appear in two games and made nine tackles and a special teams stop. He appeared in 20 games with 18 starts over two seasons at Chattanooga and totaled 81 tackles, six tackles for loss, five interceptions, 13 passes defensed, one forced fumble and three fumble recoveries. Orr played his first two seasons at Arizona State prior to transferring to Chattanooga, and was a consensus Freshman All-American after collecting six interceptions in 2015.

TITANS TIDBITS:

- Orr transferred to Chattanooga from Arizona State after his sophomore season because of the birth of his daughter. Scottie Jade.
- Orr is a big Liverpool fan and loves playing FIFA.

CAREER TRANSACTIONS:

- The Chattanooga, Tenn., native was signed by the Titans as a rookie free agent on May 13, 2019.
- Waived by the Titans on Aug. 31, 2019 and signed to the team's practice squad a day later.
- Signed by the Titans to their active roster from the practice squad on Oct. 26, 2019.
- Waived by the Titans on Oct. 28, 2019 and signed to the team's practice squad two days later.
- Signed by the Titans to their active roster from the practice squad on Nov. 26. 2019.
- Waived by the Titans on Dec. 14, 2019 and signed to the team's practice squad two days later.
- Signed by the Titans to a future's contract on Jan. 20, 2020.
- Waived by the Titans on Sept. 5, 2020 and signed to the team's practice squad a day later.
- Activated from the practice squad to the active roster COVID-19 replacement on Oct. 13, 2020.
- Activated from the practice squad to the active roster standard elevation on Oct. 17, 2020.
- Signed by the Titans to their active roster from the practice squad on Oct. 31, 2020.

SEASON RECAPS:

2020 (4/0): Placed on injured reserve on Nov. 21, 2020. Activated from injured reserve designated for return on Dec. 12, 2020.

- Against Buffalo (10/13), made his season debut as a reserve at cornerback and tallied four tackles. Collected a fumble recovery on special teams coverage units. Recovered an Andre Roberts fumble on a kickoff return that was forced by David Long Jr. late in the fourth quarter.
- Against Houston (10/18), played as a reserve on special teams.
- At Cincinnati (11/1), saw action as a reserve at cornerback and posted a tackle. Notched a special teams tackle on coverage units.
- Against Chicago (11/8), was inactive.
- Against Indianapolis (11/12), dressed but did not see action.
- At Jacksonville (12/13), returned to the lineup and played as a reserve on special teams.

2019 (2/0): Saw action as a reserve in two games during his rookie campaign and collected nine tackles and a special teams stop. Did not play in one contest. Spent the first seven weeks on the Titans' practice squad before being elevated to the active roster in Week 8. Spent Weeks 9-12 on the practice squad before being signed to the active roster prior to Week

- 13. Spent the final five weeks, including all three postseason contests, on the Titans' practice squad. Tied for the team lead in special teams tackles once in 2019 (at OAK). Appeared in his first career NFL contest at Indianapolis (12/1/19).
- Against Tampa Bay (10/27), dressed but did not play.
- At Indianapolis (12/1), made his NFL debut as a reserve at cornerback and posted nine tackles.
- At Oakland (12/8), played as a reserve on special teams and tied for the team lead with a special teams tackle on coverage units.

COLLEGE:

- As a senior (2018), started all 11 games and tallied a career-high 45 tackles. Posted 1.5 tackles for loss, four interceptions, a team-leading 10 passes defensed and one fumble recovery. Earned First Team All-Southern Conference recognition by the league's coaches and media.
- As a junior (2017), transferred to Chattanooga from Arizona State after the 2016 season. Saw action in nine games with seven starts and tallied 36 tackles, 4.5 tackles for loss, one interception, three passes defensed, one forced fumble and two fumble recoveries.
- As a sophomore (2016), played in 11 games at Arizona State and recorded 53 tackles, one tackle for loss, one interception and five passes defensed.
- As a freshman (2015), appeared in 12 games and posted 38 tackles,
 1.5 tackles for loss, six interceptions, two passes defensed and one forced fumble. Was a consensus Freshman All-American after setting the program's freshman record and finished seventh nationally in interceptions.
- Majored in communications at Chattanooga.

- Attended Notre Dame (Chattanooga, Tenn.) High School where he was rated the No. 49 corner in the nation by 24/7 Sports, the No. 56 corner by Scout, the No. 57 corner by Rivals, and the No. 68 corner by ESPN.
- · Also played soccer in high school.
- Son of Marion Orr.
- Follow Orr on Twitter @reemknows1.
- Follow Orr on Instagram @kareemorr1.
- Born Kareem Rasheed Orr on Jan. 2, 1997 in Chattanooga, Tenn.

| | | | | | | | | AVA | 111 | 33 | W | U | ĸ. | 1.5 | Š L |)E | FE | NSI | VE (| 4 | W | 3 | 77 | C | A | MI= | | | | | | | | | |
|------------|---------------|----------|-----|-------|-------|-----|-----|-------|-----|-----|---------|--------|-----|------|------------|-----|-----|-----------|---------|-------|-----|-------|-------|-----|-----|-------|-----|-----|------|-------|------|------|------|-------|-----|
| 2019 Tenne | essee T | itans | 3 | | | | | | | | | | | | | | | 1 2020 Te | nnessee | Titan | ıs | | | | | | | | | | | | | | |
| Date C | Орр | W/L | P/S | Tot S | olo A | sst | Sk | - Yds | QBP | TFL | Int - \ | /ds -T | D P | D FF | FR- | Yds | SpT | Date | Орр | | P/S | Tot S | olo A | sst | Sk | - Yds | QBP | TFL | Int- | Yds - | TD F | D FI | F FR | - Yds | SpT |
| Sept 8 @ | @ Cle | W | PS | | | | | | | | | | | | | | | Sept 14 | | W | PS | | | | | | | | | | | | | | - |
| Sept 15 Ir | nd | L | PS | | | | | | | | | | | | | | | Sept 20 | | | PS | | | | | | | | | | | | | | |
| Sept 19 @ | @ Jax | L | PS | | | | | | | | | | | | | | | Sept 27 | @ Min | W | PS | | | | | | | | | | | | | | |
| Sept 29 | @ Atl | W | PS | | | | | | | | | | | | | | | Oct 13 | Buf | W | р | 4 | 4 | 0 | 0.0 | 0.0 | 0 | 0 | 0 | 0 | 0 | 0 (| 0 0 | 0 | 0 |
| | Buf | L | PS | | | | | | | | | | | | | | | Oct 18 | Hou | W | р | 0 | 0 | 0 | 0.0 | 0.0 | 0 | 0 | 0 | 0 | 0 | 0 (| 0 0 | 0 | 0 |
| | @ Den | L | | | | | | | | | | | | | | | | Oct 25 | Pit | L | PS | | | | | | | | | | | | | | |
| Oct 20 L | LAC | W | | | | | | | | | | | | | | | | Nov 1 | @ Cin | L | р | 1 | 1 | 0 | 0.0 | 0.0 | 0 | 0 | 0 | 0 | 0 | 0 (| 0 0 | 0 | 1 |
| | TB | W D | | | | | | | | | | | | | | | | Nov 8 | Chi | W | | | | | | | | | | | | | | | |
| | @ Car | L | | | | | | | | | | | | | | | | Nov 12 | Ind | L | DNP | | | | | | | | | | | | | | |
| | (C | W | | | | | | | | | | | | | | | | Nov 22 | @ Bal | W | IR | | | | | | | | | | | | | | |
| | Jax | W | PS | | | | | | | | | | | | | | | Nov 29 | @ Ind | W | | | | | | | | | | | | | | | |
| | @ Ind | W | p | 9 | 7 | 2 | 0.0 | 0.0 | 0 | 0 | 0 | 0 | 0 | 0 0 | 0 | 0 | 0 | Dec 6 | Cle | L | IR | | | | | | | | | | | | | | |
| | @ Oak | W | p | 0 | 0 | 0 | 0.0 | 0.0 | 0 | 0 | 0 | 0 | 0 | 0 0 | 0 | 0 | 1 | Dec 13 | @ Jax | W | р | 0 | 0 | 0 | 0.0 | 0.0 | 0 | 0 | 0 | 0 | 0 | 0 (| 0 0 | 0 | 0 |
| | Hou | L | | | | | | | | | | | | | | | | Dec 20 | Det | | | | | | | | | | | | | | | | |
| | NO. | L | | | | | | | | | | | | | | | | Dec 27 | @ GB | | | | | | | | | | | | | | | | |
| | | W | | • | _ | • | | | • | • | • | • | • | | • | • | _ | Jan 3 | @ Hou | | | | | | | | | | | | | | | | |
| Totals | | 9-7 | 2/0 | 9 | 7 | 2 | 0.0 | 0.0 | 0 | 0 | U | U | U | 0 0 | 0 | 0 | 1 | Totals | | 9-4 | 4/0 | 5 | 5 | 0 | 0.0 | 0.0 | 0 | 0 | 0 | 0 | 0 | 0 (| 0 0 | 0 | 1 |
| Playoffs | ⊚ NIE | 14/ | DC | | | | | | | | | | | | | | | | | | | | | | | | | | | | | | | | |
| | @ NE | W | | | | | | | | | | | | | | | | | | | | | | | | | | | | | | | | | |
| | @ Bal @ KC | W | | | | | | | | | | | | | | | | | | | | | | | | | | | | | | | | | |
| Totals | | L 2-1 | 0/0 | 0 | Λ | 0 | 0.0 | 0.0 | 0 | 0 | ۸ | ۸ | ۸ | 0 0 | 0 | 0 | 0 | | | | | | | | | | | | | | | | | | |
| ivials | | 4-1 | 0/0 | U | U | U | 0.0 | 0.0 | U | U | U | U | U | U U | U | U | U | | | | | | | | | | | | | | | | | | |
| | | | | | | | | | | | | | | | | | | | | | | | | | | | | | | | | | | | |

| REGU | LAR SEASON | l | | TAC | KLES | | | | | | INT | ERCE | OIT | NS | | FUN | IBLES | 3 | |
|-------|------------|----|----|-----|------|------|-----|-----|-----|-----|-----|------|-----|----|----|-----|-------|-----|-----|
| Year | Team | GP | GS | Tot | Solo | Asst | Sk | Yds | QBP | TFL | No | Yds | Lg | TD | PD | FF | FR | Yds | SpT |
| 2019 | Tennessee | 2 | 0 | 9 | 7 | 2 | 0.0 | 0.0 | 0 | 0 | 0 | 0 | 0 | 0 | 0 | 0 | 0 | 0 | 1 |
| 2020 | Tennessee | 4 | 0 | 5 | 5 | 0 | 0.0 | 0.0 | 0 | 0 | 0 | 0 | 0 | 0 | 0 | 0 | 0 | 0 | 1 |
| NFL T | otals | 6 | 0 | 14 | 12 | 2 | 0.0 | 0.0 | 0 | 0 | 0 | 0 | 0 | 0 | 0 | 0 | 0 | 0 | 2 |
| PLAY | OFFS | | | | KLES | | | | | | INT | ERCE | OIT | NS | | FUN | IBLES | - | |
| Year | Team | GP | GS | Tot | Solo | Asst | Sk | Yds | QBP | TFL | No | Yds | Lg | TD | PD | FF | FR | Yds | SpT |
| 2019 | Tennessee | 0 | 0 | 0 | 0 | 0 | 0.0 | 0.0 | 0 | 0 | 0 | 0 | 0 | 0 | 0 | 0 | 0 | 0 | 0 |
| | otals | 0 | 0 | 0 | 0 | 0 | 0.0 | 0.0 | 0 | 0 | 0 | 0 | 0 | 0 | 0 | 0 | 0 | 0 | 0 |
| NFL T | | | | | | | | | | | | | | | | | | | |





LONG SNAPPER • 6'1" • 243 LBS • COLLEGE: WESTERN WASHINGTON ACQUIRED: FREE AGENT - 2020 • NFL EXPERIENCE (NFL/TITANS): 8/1

HOMETOWN: TRACY, CALIF.

GAMES PLAYED/GAMES STARTED: 106/0 (PLAYOFFS: 6/0)



Pro Bowl: 2013

PRO: The Titans signed free agent long snapper Matt Overton to the team's practice squad during Week 6 of the 2020 season to add insurance and experience to the long snapping position. The 6-foot-1-inch, 243-pounder has 100 games of NFL experience and was selected to the Pro Bowl following the 2013 season. The Tracy, Calif., native was originally signed as a rookie free agent by the Seattle Seahawks in 2007 but was released prior to the start of the season. He spent the 2008-10 seasons with the Tri-Cities Fever (AF2), Florida Tuskers (UFL) and Omaha Nighthawks (UFL). Overton has appeared in NFL games for the Indianapolis Colts (2012-16) and Jacksonville Jaguars (2017-18), and has also spent time with the Los Angeles Chargers.

CAREER HIGHLIGHTS:

- Overton appeared in all 16 games every season from 2012-16.
- In 2013, Overton was selected to his first career Pro Bowl while with the Colts.
- In 2014, Overton snapped for Colts punter Pat McAfee and kicker Adam Vinatieri, who were both named All-Pro and selected to the Pro Bowl.
- In 2015, Overton helped Vinatieri record his 18th career 100-point season and become the third player in NFL history to convert 300 field goals.

TITANS TIDBITS:

- Overton's father, Tom, played college football at Cal-State Hayward.
- Overton's grandfather, Paul Wallrof, played football at the University of Washington and was a long-time head football coach and athletic hall of fame inductee at the University of Puget Sound.
- Overton is the founder and president of Pros 2 Youth, a non-profit organization based in his hometown of Tracy, Calif.
- Overton is the co-owner of Led By Pros Youth Football Academy in Omaha, Neb., with former Ohio State Buckeyes running back Maurice Clarett

CAREER TRANSACTIONS:

- The Tracy, Calif., native originally signed with the Seattle Seahawks as a rookie free agent following the 2007 NFL Draft.
- · Waived by the Seahawks prior to the start of the season.
- Signed by the Tri-Cities Fever (AF2) in 2008.
- Signed by the Florida Tuskers (UFL) in 2009.
- Signed by the Seahawks as a free agent on Feb. 10, 2010.
- Waived by the Seahawks on March 16, 2010.
- Signed by the Seahawks on April 30, 2010.
- Waived by the Seahawks on Aug. 4, 2010.
- Signed by the Omaha Nighthawks in 2010.
- Signed as a free agent by the Indianapolis Colts on April 2, 2012.
- · Waived by the Colts on May 1, 2017.
- Signed by the Jacksonville Jaguars as a free agent on Aug. 3, 2017.
- Signed by the Jaguars as a free agent on Oct. 12, 2018.
- Signed by the Los Angeles Chargers as a free agent on Nov. 15, 2019.
- Waived by the Chargers on Nov. 18, 2019.
- Signed by the Titans to the team's practice squad on Oct. 12, 2020.
- Activated from the practice squad to the active roster standard elevation on Nov. 7, 2020.
- Activated from the practice squad to the active roster standard elevation on Nov. 12, 2020.
- Activated from the practice squad to the active roster COVID-19 replacement on Nov. 21, 2020.

SEASON RECAPS:

2020 (6/0 - Tennessee):

- Against Chicago (11/8), made his Titans debut as a reserve at long snapper.
- Against Indianapolis (11/12), saw action as a reserve at long snapper.
- At Baltimore (11/22), played as a reserve at long snapper.
- At Indianapolis (11/29), served as the team's long snapper.
- Against Cleveland (12/6), played as a reserve at long snapper.
- At Jacksonville (12/13), saw action at long snapper.

2019 (0/0 - Los Angeles Chargers): Spent a portion of Week 11 with the Los Angeles Chargers but did not appear in a game.

2018 (11/0 - Jacksonville): Signed with the Jaguars during Week 6 and appeared in the club's remaining 11 games.

2017 (9/0 - Jacksonville): Played in the first nine games before being placed on injured reserve.

2016 (16/0 - Indianapolis): Saw action in all 16 games at long snapper for the fifth consecutive season.

2015 (16/0 - Indianapolis): Saw action in all 16 games at long snapper for the fourth consecutive season. Snapped for Colts kicker Adam Vinatieri who recorded his 18th career 100-point season and became the third player in the NFL to convert 300 field goals. Had two special teams tackles on the season.

2014 (16/0; 3/0 - Indianapolis): Played in all 16 games for the third consecutive season and appeared in all three postseason contests. Helped Colts kicker Adam Vinatieri and punter Pat McAfee both earn All-Pro recognition and be selected to the Pro Bowl. Posted eight special teams tackles and one postseason special teams tackle.

• At New England in the AFC Championship (1/18/15), recorded one special teams tackle.

2013 (16/0; 2/0 - Indianapolis): Named to his first career Pro Bowl after competing in all 16 games and both postseason contests. Added five special teams tackles on the season and one special teams tackle in the playoffs.

2012 (16/0; 1/0 - Indianapolis): Appeared in all 16 games and finished third on the team with nine special teams tackles. Saw action in one postseason contest.

2010 (Omaha Nighthawks): Named to the United Football League's top 10 players list.

2009 (Florida Tuskers): Helped the team record a 6-0 record while reaching the UFL Championship.

2008 (Tri-Cities Fever): Part of a team that won four games and finished fifth in the IFL's NC West.

2007 (0/0 - Seattle): Signed as an undrafted free agent but was released prior to the start of the season.

COLLEGE:

- Was a two-year starter at defensive end and long snapper for Western Washington (2005-06) and finished his career with 5.0 sacks, 7.5 tackles for loss, one interception, one forced fumble and seven passes defensed.
- Prior to Western Washington, attended Diablo Valley College from 2003-04.

PERSONAL:

- Attended Tracy (Calif.) High School where he lettered two seasons as an offensive guard.
- Was an honorable mention San Joaquin Athletic Association All Star as a senior while serving as co-captain of the team.
- · Also lettered in golf and baseball.
- Son of Tom Overton and Lisa Blair.
- Has two siblings, Stefan and Nicole.
- Follow Overton on Twitter and Instagram @MattOverton_LS.
- Born Matthew Overton on July 6, 1985 in Tracy, Calif.

MATT OVERTON'S NFL STATISTICS

| REGU | LAR SEASON | | | | |
|-------|---------------|-----|----|---------|--|
| | | | | SpT | |
| Year | Team | GP | GS | Tackles | |
| 2012 | Indianapolis | 16 | 0 | 9 | |
| 2013 | Indianapolis | 16 | 0 | 5 | |
| 2014 | Indianapolis | 16 | 0 | 8 | |
| 2015 | Indianapolis | 16 | 0 | 2 | |
| 2016 | Indianapolis | 16 | 0 | 2 | |
| 2017 | Jacksonville | 9 | 0 | 0 | |
| 2018 | Jacksonville | 11 | 0 | 1 | |
| 2019 | L.A. Chargers | 0 | 0 | 0 | |
| 2020 | Tennessee | 6 | 0 | 0 | |
| NFL T | otals | 106 | 0 | 27 | |

PLAYOFFS

| | | | | SpT | |
|-------|--------------|----|----|---------|--|
| Year | Team | GP | GS | Tackles | |
| 2012 | Indianapolis | 1 | 0 | 0 | |
| 2013 | Indianapolis | 2 | 0 | 1 | |
| 2014 | Indianapolis | 3 | 0 | 1 | |
| NFL T | otals | 6 | 0 | 2 | |





RUNNING BACK • 6'0" • 210 LBS • COLLEGE: LOUISVILLE ACQUIRED: FREE AGENT - 2020 • NFL EXPERIENCE (NFL/TITANS): 6/1 HOMETOWN: SUMMERVILLE, GA.

GAMES PLAYED/GAMES STARTED: 65/0 (PLAYOFFS: 1/0)

PRO: The Titans signed Senorise Perry during the 2020 offseason to add 2018 (16/0 - Miami): Played in all 16 games primarily on special teams and depth and special teams experience to the running back rotation. The former University of Louisville product has made his mark in the NFL tackles and a fumble recovery on coverage units.

on special teams coverage units and as a kickoff returner. The 6-foot, 210-pounder entered the NFL as a rookie free agent with the Chicago Bears in 2014. Perry has also spent time with the Miami Dolphins (2016-18) and the Buffalo Bills (2019).

TITANS TIDBITS:

- · Perry wasn't among the rookie free agents signed in the days following the 2014 NFL Draft. He hit the tryout circuit and hoped to make an impression. Perry was one of two players signed by the Chicago Bears after a May tryout. He excelled on special teams in the preseason games and sealed his 53-man roster spot as an undrafted free agent.
- · Perry excelled in track and field as a high school senior, winning the Georgia state titles in the 100 meters and long jump.
- · Perry's hobbies include photography and he has a desire to learn how to
- The best advice Perry has received came from his mother. She said, "always believe in yourself and trust in the man above."

CAREER TRANSACTIONS:

- The Summerville, Ga., native was originally signed by the Chicago Bears as a rookie free agent on May 19, 2014.
- Waived by the Bears on Aug. 28, 2016 and signed to the team's practice squad on Sept. 4, 2016.
- Released from the Bears' practice squad on Sept. 13, 2016.
- Signed by the Miami Dolphins to their practice squad on Oct. 12, 2016.
- Signed by the Dolphins to a future's contract on Jan. 10, 2017.
- Signed by the Buffalo Bills as an unrestricted free agent on March 28. 2019.
- Waived by the Bills with an injury settlement on Sept. 4, 2019.
- Signed by the Bills as a free agent on Oct. 8, 2019.
- · Signed by the Titans as a free agent on April 30, 2020.

SEASON RECAPS:

2020 (6/0 - Tennessee): Placed on injured reserve on Sept. 23, 2020. Activated from injured reserve designated for return on Nov. 18, 2020.

- At Denver (9/14), made his Titans debut as a reserve on special teams and tied for the team lead with a tackle on coverage units.
- · Against Jacksonville (9/20), played as a reserve at running back and carried the ball twice for nine yards with a first down.
- At Baltimore (11/22), saw action as a reserve on special teams.
- At Indianapolis (11/29), collected a special teams tackle on coverage units.
- Against Cleveland (12/6), played as a reserve on special teams.
- At Jacksonville (12/13), saw action as a reserve on special teams.

2019 (11/0, 1/0 - Buffalo): Placed on injured reserve by the Bills on Aug. 31, 2019 following the preseason and was waived with an injury settlement on Sept. 4, 2019. Re-signed with club on Oct. 8, 2019. Saw action in 11 games and his first postseason contest in his only campaign with the Bills. Finished second on the team with six special teams tackles. Carried the ball three times for three yards and caught a one-yard pass. Returned one kickoff for two yards.

• Against N.Y. Jets (12/29), rushed three times for three yards and hauled in one reception for one yard in the regular season finale.

- registered eight kickoff returns for 164 yards. Posted 12 special teams
- At Houston (10/25), posted three kickoff returns for 80 yards.
- Against Buffalo (12/2), notched a special teams fumble recovery on coverage units. Recovered a muffed punt by Isaiah McKenzie at the Bills' 36-yard line in the second quarter.
- At Buffalo (12/30), tallied one kickoff return for 18 yards and notched four special teams tackles on coverage units.

2017 (16/0 - Miami): Saw action in all 16 games and recorded eight carries for 30 yards. Added 10 kickoff returns for 202 yards. Registered nine special teams tackles on coverage units.

- Against Denver (12/3), rushed five times for 22 yards. Added one kickoff return for 20 yards and a solo special teams tackle. Brought down Isaiah McKenzie in the end zone for a safety on a Broncos' punt return in the fourth quarter. His five carries were the first rushing attempts of his career.
- Against New England (12/11), recorded two kickoff returns for 33 yards and notched two special teams tackles.
- Against Buffalo (12/31), produced three carries for eight yards and hauled in one reception for three yards. Added two kickoff returns for 59 yards.

2016 (0/0 - Chicago; 0/0 - Miami): Spent the offseason and training camp with the Bears before being waived on Aug. 28. Spent one week on the Bears' practice squad before being released. Spent 11 games on the Dolphins' practice squad.

2015 (0/0 - Chicago): Missed the entire season after he was placed on injured reserve on Sept. 1.

2014 (16/0 - Chicago): Played as a reserve primarily on special teams in all 16 games. Posted 10 special teams tackles and two forced fumbles on coverage units. Returned four kickoffs for 88 yards. Hauled in one reception for minus-one yard.

- Against Buffalo (9/7), made his NFL debut and recorded a special teams tackle on coverage units.
- At Carolina (10/5), tallied a special teams tackle and the first forced fumble
- At Detroit (11/27), hauled in one recption for minus-one yard. Added two special teams tackles and a forced fumble.

COLLEGE:

- Was a four-year letterman (2010-13) at Louisville. Played in 46 games with six starts and posted 289 carries for 1,409 yards and 18 touchdowns to go along with 36 receptions for 359 yards and a score. Tallied 22 kickoff returns for 513 yards. Collected 30 tackles and a forced fumble on special
- As a senior (2013), played in all 13 games with six starts and posted 141 carries for 677 yards and six touchdowns. Hauled in 18 receptions for 178 yards and a score. Registered seven kickoff returns for 166 yards. Notched seven tackles and a forced fumble on special teams.
- As a junior (2012), played in 11 games and notched 136 carries for 705 yards and a team-best 11 touchdowns. Added 18 receptions for 181 yards and seven kickoff returns for 137 yards. Recorded five special teams
- As a sophomore (2011), played in all 13 games and recorded 12 carries for 27 yards and a touchdown. Posted eight kickoff returns for 210 yards. Notched 11 special teams tackles and a blocked punt on special teams.
- As a true freshman (2010), saw action in nine games and collected seven

tackles on special teams.

• Graduated with a degree in communications from Louisville.

- Attended Chattooga (Summerville, Ga.) High School where he played running back and linebacker.
- As a senior (2009), posted 918 rushing yards and 216 receiving yards with 12 offensive touchdowns and six return scores. Named All-state as a return specialist and All-area on defense.
- Also participated in track and field, winning state titles in the 100 meters and long jump.
- Has a son and a daughter.
- First name is pronounced suh-nah-riss.
- Follow Perry on Twitter @SenoriseP.
- Born Senorise Perry on Sept. 19, 1991 in Summerville, Ga.

| | | | | | | | SE | NO | RI | SE | PE | RF | PY | 'S | T | TAN: | 5 (| GA | ME | -BY | -GA | MI | Ε | | | | | | | |
|----------|------|----------|-----|-----|-----|-----|-------|----|----|----|-----|--------|-----------|----|---|--------|-----|-----|-----|--------|-----|----|-----|---|---|---|---|---|---|---|
| 2020 Ter | nnes | see Tita | ans | | | RUS | SHING | | | | R | ECEIVI | NG | | | Nov 12 | | Ind | L | IR | | | | | | l | | | | |
| Date | | Opp | W/L | P/S | Att | Yds | Avg | Lg | TD | No | Yds | Avg | Lg | TD | | Nov 22 | @ | Bal | W | р | 0 | 0 | - | 0 | 0 | 0 | 0 | - | 0 | 0 |
| Sept 14 | @ | Den | W | р | 0 | 0 | - | 0 | 0 | 0 | 0 | - | 0 | 0 | | Nov 29 | @ | Ind | W | p p | 0 | 0 | - | 0 | 0 | 0 | 0 | - | 0 | 0 |
| Sept 20 | | Jax | W | p | 2 | 9 | 4.5 | 6 | 0 | 0 | 0 | - | 0 | 0 | | Dec 6 | | Cle | L | p p | 0 | 0 | - | 0 | 0 | 0 | 0 | - | 0 | 0 |
| Sept 27 | @ | Min | W | ΙŔ | | | | | | | | | | | | Dec 13 | @ | Jax | W | p | 0 | 0 | - | 0 | 0 | 0 | 0 | - | 0 | 0 |
| Oct 13 | | Buf | W | IR | | | | | | | | | | | | Dec 20 | | Det | | ' | | | | | | | | | | |
| Oct 18 | | Hou | W | IR | | | | | | | | | | | | Dec 27 | @ | GB | | | | | | | | | | | | |
| Oct 25 | | Pit | L | IR | | | | | | | | | | | | Jan 3 | @ | Hou | | | | | | | | | | | | |
| Nov 1 | @ | Cin | L | IR | | | | | | | | | | | | Totals | | | 9-4 | 6/0 | 2 | 9 | 4.5 | 6 | 0 | 0 | 0 | | 0 | 0 |
| Nov 8 | | Chi | W | IR | | | | | | | | | | | | | | | | | | | | | | | | | | |
| | | | | | | | | | | 1 | | | | | | | | | | | | | | | | | | | | |

| | | | | SENO | RISE | PERR' | Y'S N | FL STA | TISTIC | S | | | | |
|-------|--------------|------|-------|--------|------|-----------|-----------|--------|---------|-------|-------|----|----|--|
| REGU | LAR SEASON | | | | RUSI | HING | | | | RECE | IVING | | | |
| Year | Team | GP | GS | Att | Yds | Avg | Lg | TD | No | Yds | Avg | Lg | TD | |
| 2014 | Chicago | 16 | 0 | 0 | 0 | - | 0 | 0 | 1 | -1 | -1.0 | -1 | 0 | |
| 2015 | Chicago | 0 | 0 | | | Inj | ured Res | serve | | | | | | |
| 2016 | Chicago/Miar | ni 0 | 0 | | | Pra | actice So | quad | | | | | | |
| 2017 | Miami | 16 | 0 | 8 | 30 | 3.8 | 12 | 0 | 1 | 3 | 3.0 | 3 | 0 | |
| 2018 | Miami | 16 | 0 | 0 | 0 | - | 0 | 0 | 0 | 0 | - | 0 | 0 | |
| 2019 | Buffalo | 11 | 0 | 3 | 3 | 3.0 | 6 | 0 | 1 | 1 | 1.0 | 1 | 0 | |
| 2020 | Tennessee | 6 | 0 | 2 | 9 | 4.5 | 6 | 0 | 0 | 0 | - | 0 | 0 | |
| NFL T | otals | 65 | 0 | 13 | 42 | 3.2 | 12 | 0 | 3 | 3 | 1.0 | 3 | 0 | |
| | | | | | | | | | | | | | | |
| | | _ | | ETURNS | | | | | KOFF RE | TURNS | | | | |
| Year | Team | No | FC | Yds | Avg | Lg | TD | No | Yds | Avg | Lg | TD | | |
| 2014 | Chicago | 0 | 0 | 0 | 0.0 | - | 0 | 4 | 88 | 22.0 | 21 | 0 | | |
| 2015 | Chicago | | | | | jured Res | | | | | | | | |
| 2016 | Chicago/Miar | ni | | | | actice Sc | luad | | | | | | | |
| 2017 | Miami | 0 | 0 | 0 | 0.0 | - | 0 | 10 | 202 | 20.2 | 37 | 0 | | |
| 2018 | Miami | 0 | 0 | 0 | 0.0 | - | 0 | 8 | 164 | 20.5 | 32 | 0 | | |
| 2019 | Buffalo | 0 | 0 | 0 | 0.0 | - | 0 | 1 | 2 | 2.0 | 2 | 0 | | |
| NFL T | otals | 0 | 0 | 0 | 0.0 | - | 0 | 23 | 456 | 19.8 | 37 | 0 | | |
| | | | | | | | | | | | | | | |
| | SEASON | | | | RUSI | | | | | | IVING | | | |
| Year | Team | GP | GS | Att | Yds | Avg | Lg | TD | No | Yds | Avg | Lg | TD | |
| 2019 | Buffalo | 1_ | 0 | 0 | 0 | 0.0 | - | 0 | 0 | 0 | 0.0 | - | 0 | |
| NFL T | otais | 1 | 0 | 0 | 0 | 0.0 | - | 0 | 0 | 0 | 0.0 | - | 0 | |
| | | Р | UNT R | ETURNS | | | | KIC | KOFF RE | TURNS | | | | |

Single-Game Highs

Team

Buffalo

Year

2019

NFL Totals

Rushing Attempts - 5 vs. Denver (12/3/17)

Rushing Yards - 22 vs. Denver (12/3/17)

Long Rush - 12 vs. Denver (12/3/17)

Receptions - 1 (Three times, last vs. N.Y. Jets 12/29/19)

No

0

0

FC

0

0

Yds

0

0

Avg

0.0

0.0

Receiving Yards - 3 vs. Buffalo (12/31/17)

Long Reception - 3 vs. Buffalo (12/31/17)

Kickoff Returns - 4 at Carolina (11/13/17)

Kickoff Return Yards - 87 at Carolina (11/13/17)

Kickoff Return Long - 37 vs. Buffalo (12/31/17)

Additional Statistics

No

Special Teams Tackles - 10 (2014), 9 (2017), 12 (2018), 6

Avg

0.0

0.0

TD

0

0

(2019), 1 (2020)

TD

0

0

Lg

Special Teams Forced Fumbles - 2 (2014)

Yds


0

0

Special Teams Fumble Recoveries - 1 (2018)

Miscellaneous Fumble Recoveries - 1 (2017)

Safeties - 1 (2017)





TIGHT END • 6'2" • 245 LBS • COLLEGE: SOUTHERN ILLINOIS ACQUIRED: FREE AGENT - 2018 • NFL EXPERIENCE (NFL/TITANS): 5/3 HOMETOWN: SOUTH BEND, IND.

GAMES PLAYED/GAMES STARTED: 60/18 (PLAYOFFS: 4/2)



PRO: The Titans signed MyCole Pruitt from the Houston Texans' practice squad following Week 1 of the 2018 season. In his first two seasons with the club, he became an increasingly important member of the offense's tight end rotation, primarily excelling as a blocker. The 6-foot-2-inch, 245-pounder appeared in 31 games with 11 starts from 2018 through 2019 and totaled 15 receptions for 192 yards and two touchdowns. The Southern Illinois product was originally selected by the Minnesota Vikings in the fifth round of the 2015 NFL Draft and has also spent time with the Chicago Bears, Buffalo Bills and Houston Texans.

CAREER HIGHLIGHTS:

- In 2019, he played in all 16 games for the second time in his career and set a career high with 10 starts. He posted six receptions for 90 yards and one touchdown, and he added four catches for 28 yards in three playoff games (one start).
- In his first season with the Titans in 2018, Pruitt tallied nine catches for a career-best 102 yards with a touchdown.
- As a rookie in 2015, Pruitt saw action in all 16 games and grabbed 10 receptions for 89 yards.

TITANS TIDBITS:

• The name MyCole has a unique origin. Pruitt's mother's name is Colette. Cole means "people's victory" in Greek baby names. She named him MyCole for My-Victory. MyCole is his mother's victory.

CAREER TRANSACTIONS:

- The South Bend, Ind., native was originally selected by the Minnesota Vikings in the fifth round (143rd overall) of the 2015 NFL Draft.
- Waived by the Vikings on Nov. 8, 2016 and signed to the team's practice squad two days later.
- Signed by the Chicago Bears to their active roster from the Vikings' practice squad on Dec. 13, 2016.
- Waived by the Bears on Sept. 2, 2017.
- Signed by the Buffalo Bills to their practice squad on Sept. 4, 2017.
- Waived from the Bills practice squad on Sept. 14, 2017.
- Signed by the Houston Texans to their practice squad on Sept. 16, 2017.
- Signed by the Texans to their active roster from the practice squad on Dec. 5, 2017.
- Waived by the Texans on Sept. 2, 2018 and signed to the team's practice squad two days later.
- Signed by the Titans to their active roster from the Texans' practice squad on Sept. 10, 2018.

SEASON RECAPS:

2020 (8/4 - Tennessee):

- At Denver (9/14), started at tight end and snared a one-yard touchdown reception. Evened the score at 7-7 with an acrobatic one-yard touchdown grab from Ryan Tannehill in the second quarter.
- Against Jacksonville (9/20), played as a reserve at tight end.
- At Minnesota (9/27), saw action as a reserve at tight end and tied a career-best with two catches for 16 yards.
- Against Buffalo (10/13), missed the game while on reserve/COVID-19.
- Against Houston (10/18), missed the game while on reserve/COVID-19.
- Against Pittsburgh (10/25), started at tight end.
- At Cincinnati (11/1), started at tight end.
- Against Chicago (11/8), saw action as a reserve at tight end but left the game late in the first quarter with an injury.
- · Against Indianapolis (11/12), was inactive.
- At Baltimore (11/22), was inactive.

- At Indianapolis (11/29), was inactive.
- Against Cleveland (12/6), started at tight end and hauled in a 22-yard touchdown reception. Scored another touchdown on a fumble recovery. Scored two touchdowns in a game for the first time in his career. Got open over the middle and hauled in a 22-yard touchdown pass early in the third quarter. Scooped up an A.J. Brown fumble and rumbled three yards for a touchdown in the third stanza.
- At Jacksonville (12/13), played as a reserve at tight end and helped open holes for Titans' rushers to gain 249 yards on the ground, including a 215-yard performace by Derrick Henry.
- **2019 (16/10, 3/1 Tennessee):** Played in all 16 games with 10 starts at at tight end and collected six receptions for 90 yards with a touchdown. Registered a special teams tackle on coverage units. Played in all three postseason contests with a start at tight end and notched four catches for 28 yards. Tied for the team lead in receptions once (at NE). Tied for the team lead in special teams tackles once (vs. BUF).
- Against Buffalo (10/6), started at tight end. Notched a special teams tackle on coverage units.
- Against L.A. Chargers (10/20), started at tight end and helped the offense amass 403 total yards.
- Against Kansas City (11/10), started at tight end and helped open holes for Titans' rushers to gain 225 yards on the ground.
- Against Jacksonville (11/24), saw action as a reserve at tight end and snared one pass for 20 yards.
- At Oakland (12/8), started at tight end and hauled in one pass for a careerlong 42 yards. Set up a Titans touchdown by getting open down the seam and hauling in a 42-yard reception in the third stanza.
- Against Houston (12/15), started at tight end and helped open holes for Titans' rushers to gain 163 yards on the ground.
- Against New Orleans (12/22), started at tight end and caught two passes for 15 yards.
- At Houston (12/29), played as a reserve at tight end and caught two passes for 13 yards with a touchdown. Gave the Titans a 14-7 lead with a one-yard touchdown grab early in the second quarter.
- At New England (1/4), tied for the team lead with two catches for four yards.
- At Baltimore (1/11), started at tight end and grabbed one pass for 15 yards.
- At Kansas City (1/19), played as a reserve at tight end and snared one pass for nine yards.
- **2018 (15/1 Tennessee):** Played in 15 games with one start at tight end in his first season with the Titans. Registered nine receptions for a career-best 102 yards with a touchdown. Joined the Titans in Week 2 from the Texans' practice squad. Registered his first career touchdown reception against Washington (12/22/18).
- At Indianapolis (11/18), played as a reserve at tight end and caught one pass for 19 yards. Set up the Titans' touchdown with an acrobatic 19-yard catch down to the Colts' one-yard line in the fourth quarter.
- At Houston (11/26), saw action as a reserve at tight end and caught one pass for 13 yards.
- Against N.Y. Jets (12/2), played as a reserve at tight end and caught one pass for four yards.
- Against Jacksonville (12/6), saw action as a reserve at tight end and snared one reception for nine yards.
- At N.Y. Giants (12/16), played as a reserve at tight end and hauled in one reception for two yards.
- · Against Washington (12/22), started at tight end and snared two

receptions for 29 yards with a touchdown. Kickstarted a Titans' scoring drive with a 27-yard catch over the middle late in the third quarter. Gave the Titans a 19-16 lead with his first career touchdown catch, a two-yard play-action reception for the winning score, in the final stanza.

 Against Indianapolis (12/30), played as a reserve at tight end and caught two passes for 26 yards.

2017 (1/0 - Houston): Saw action in one game as a reserve tight end. Was inactive for one contest before being placed on injured reserve on Dec. 19, 2017. Spent 10 weeks on the Texans' practice squad. Spent the first week on the Buffalo Bills' practice squad.

2016 (2/0 - Minnesota; 2/0 - Chicago): Appeared in two games as a reserve with the Vikings and caught one pass for seven yards. Was inactive for six games. Spent five weeks on the Vikings' practice squad before signing to the Bears' active roster. Saw action in two games as a reserve with the Bears and snared one reception for six yards. Was inactive for one contest

- Against N.Y. Giants (10/3), caught one pass for a seven-yard gain as a member of the Vikings.
- At Minnesota (1/1), recorded one reception for six yards in the season finale as a member of the Bears.

2015 (16/3, 1/1 - Minnesota): Played in all 16 games as a rookie and logged three starts. Hauled in 10 receptions for 89 yards. Started his first career postseason game and amassed two receptions for 22 yards.

 At Arizona (12/10), tied a career-high two receptions for a career-high 36 receiving yards.

COLLEGE:

- Played four seasons (2011-14) at Southern Illinois and finished his career as the Missouri Valley Football Conferences' all-time leader in career receptions (211), receiving yards (2,601) and receiving touchdowns (25) among tight ends. Named the best tight end in the history of the Missouri Valley Football Conference as part of the conference's 30-year anniversary.
- Named a consensus First-Team All-American following the 2013 and 2014 seasons. Was twice named the CFPA's FCS Tight End of the Year (2013, 2014).

- Holds the Southern Illinois career record with 221 receptions and the Southern Illinois single-season record with 81 receptions.
- As a senior (2014), named first-team All-American by the Associated Press, AFCA, ADA, The Sports Network and Walter Camp Foundation and was a first-team All-MVFC selection. Posted a school record and led the MVFC with 81 receptions. Had 13 touchdown receptions, including at least one in every MVFC game.
- As a junior (2013), started 10 games, but missed the final two games
 of the season after playing the second half against Missouri State with a
 broken leg. Led the MVFC and was third in the nation with 48 receptions by
 a tight end. Led the MVFC and was second in the nation with 601 receiving
 yards by a tight end. Finished third in the MVFC with 4.8 receptions per
 game.
- As a sophomore (2012), started all 11 games at tight end and led the team with 49 receptions, 577 receiving yards and four touchdown receptions.
- As a redshirt freshman (2011), started eight games, including the final seven games of the season and led the team in receptions, receiving yards and receiving touchdowns.
- Graduated in December 2014 from Southern Illinois with a bachelor's degree in industrial technology.

- Attended Kirkwood (Mo.) High School and named all-conference three times as a defensive end and as a tight end as a senior.
- As a senior, caught 30 passes for 397 yards and six touchdowns and posted 50 tackles, 14 tackles for a loss and six sacks.
- His team advanced to the second round of the playoffs in his junior season, and went 10-1 and made the state playoffs during his sophomore year.
- Played volleyball, track and field and basketball in high school, leading his basketball team to a 2008-09 district title.
- Follow Pruitt on Twitter and on Instagram at @flyycole_x4.
- Born MyCole Pruitt on March 24, 1992 in South Bend, Ind.

| | | | | | M | /COLI | E PRI | UITT | 'S TI | TANS | GA | ME | -BY | -GAI | ME | | | | |
|----------|-------|----------|-----|------|----|---------|-------|------|-------|-------------|-------|----------|-----|-------|----|---------|------|-----|----|
| 2018 Ten | nesse | e Titans | | | RE | CEIVING | | | | Dec 1 | @ | Ind | W | р | 0 | 0 | - | 0 | 0 |
| Date | | Opp. | W/L | P/S | No | Yds | Avq | Lq | TD | Dec 8 | @ | Oak | W | S | 1 | 42 | 42.0 | 42 | 0 |
| Sept 16 | | Hou | W | р | 0 | 0 | - | 0 | 0 | Dec 15 | | Hou | L | S | 0 | 0 | - | 0 | 0 |
| Sept 23 | @ | Jax | W | р | 0 | 0 | - | 0 | 0 | Dec 22 | | NO | L | S | 2 | 15 | 7.5 | 10 | 0 |
| Sept 30 | | Phi | W | р | 0 | 0 | - | 0 | 0 | Dec 29 | @ | Hou | W | р | 2 | 13 | 6.5 | 12 | 1 |
| Oct 7 | @ | Buf | L | р | 0 | 0 | - | 0 | 0 | Totals | | | 9-7 | 16/10 | 6 | 90 | 15.0 | 42 | 1 |
| Oct 14 | | Bal | L | р | 0 | 0 | - | 0 | 0 | Playoffs | | | | | | | | | |
| Oct 21 | @ | LAC | L | р | 0 | 0 | - | 0 | 0 | Jan 4 | @ | NE | W | р | 2 | 4 | 2.0 | 4 | 0 |
| Nov 5 | @ | Dal | W | р | 0 | 0 | - | 0 | 0 | Jan 11 | @ | Bal | W | S | 1 | 15 | 15.0 | 15 | 0 |
| Nov 11 | | NE | W | p | 0 | 0 | - | 0 | 0 | Jan 19 | @ | KC | L | р | 1 | 9 | 9.0 | 9 | 0 |
| Nov 18 | @ | Ind | L | р | 1 | 19 | 19.0 | 19 | 0 | Totals | | | 2-1 | 3/1 | 4 | 28 | 7.0 | 15 | 0 |
| Nov 26 | @ | Hou | L | р | 1 | 13 | 13.0 | 13 | 0 | | | | | | | | | | |
| Dec 2 | | NYJ | W | р | 1 | 4 | 4.0 | 4 | 0 | 2020 Ten | nesse | e Titans | | | | CEIVING | | | |
| Dec 6 | | Jax | W | р | 1 | 9 | 9.0 | 9 | 0 | Date | | Орр. | W/L | P/S | No | Yds | Avg | Lg | TD |
| Dec 16 | @ | NYG | W | р | 1 | 2 | 2.0 | 2 | 0 | Sept 14 | @ | Den | W | S | 1 | 1 | 1.0 | 1 | 1 |
| Dec 22 | | Was | W | S | 2 | 29 | 14.5 | 27 | 1 | Sept 20 | | Jax | W | р | 0 | 0 | - | 0 | 0 |
| Dec 30 | | Ind | L | р | 2 | 26 | 13.0 | 17 | 0 | Sept 27 | @ | Min | W | р | 2 | 16 | 8.0 | 10 | 0 |
| Totals | | | 9-6 | 15/1 | 9 | 102 | 11.3 | 27 | 1 | Oct 13 | | Buf | W | R/C | | | | | |
| | | | | | | | | | | Oct 18 | | Hou | W | R/C | | | | | |
| 2019 Ten | nesse | | | | | CEIVING | | | | Oct 25 | | Pit | L | S | 0 | 0 | - | 0 | 0 |
| Date | | Орр. | W/L | P/S | No | Yds | Avg | Lg | TD | Nov 1 | @ | Cin | L | S | 0 | 0 | - | 0 | 0 |
| Sept 8 | @ | Cle | W | р | 0 | 0 | - | 0 | 0 | Nov 8 | | Chi | W | р | 0 | 0 | - | 0 | 0 |
| Sept 15 | | Ind | L | S | 0 | 0 | - | 0 | 0 | Nov 12 | | Ind | L | IA | | | | | |
| Sept 19 | @ | Jax | L | р | 0 | 0 | - | 0 | 0 | Nov 22 | @ | Bal | W | IA | | | | | |
| Sept 29 | @ | Atl | W | р | 0 | 0 | - | 0 | 0 | Nov 29 | @ | Ind | W | IA | | | | | |
| Oct 6 | | Buf | L | S | 0 | 0 | - | 0 | 0 | Dec 6 | | Cle | L | S | 1 | 22 | 22.0 | 22t | 1 |
| Oct 13 | @ | Den | L | S | 0 | 0 | - | 0 | 0 | Dec 13 | @ | Jax | W | р | 0 | 0 | - | 0 | 0 |
| Oct 20 | | LAC | W | S | 0 | 0 | - | 0 | 0 | Dec 19/20 | | Det | | | | | | | |
| Oct 27 | | TB | W | S | 0 | 0 | - | 0 | 0 | Dec 27 | @ | GB | | | | | | | |
| Nov 3 | @ | Car | L | S | 0 | 0 | - | 0 | 0 | Jan 3 | @ | Hou | | | | | | | |
| Nov 10 | | KC | W | S | 0 | 0 | - | 0 | 0 | Totals | | | 9-4 | 8/4 | 4 | 39 | 9.8 | 22t | 2 |
| Nov 24 | | Jax | W | р | 1 | 20 | 20.0 | 20 | 0 | I | | | | | | | | | |

MyCOLE PRUITT'S NFL STATISTICS REGULAR SEASON RECEIVING RUSHING Year Team GP GS No Yds Avg Lg TD Att Yds Avg TD Lg 2015 Minnesota 16 3 10 8.9 32 0 0 0 0 89 0 2016 MIN/CHI 0 2 7 0 0 0 4 13 6.5 0 0 2017 Houston 0 0 0 0 0 0 0 1 0 0 2018 Tennessee 9 102 11.3 27 0 0 0 0 15 1 1 2019 Tennessee 16 10 6 90 15.0 42 1 0 0 0 0 2020 Tennessee 8 4 39 9.8 22t 2 0 0 0 0 **NFL Totals** 60 18 31 333 10.7 42 0 0 0 **PLAYOFFS RECEIVING RUSHING** Year Team GP GS No TD TD Yds Avg Lg Att Yds Avg Lg 2015 Minnesota 2 22 0 0 1 1 11.0 18 0 0 0 2019 Tennessee 3 4 28 7.0 15 0 0 0 0 0

18

Single-Game Highs

NFL Totals

Receptions - 2 (Eight times, last at Minnesota 9/27/20)

1

2

50

8.3

Receiving Yards - 42 at Oakland (12/8/19)

Long Reception - 42 at Oakland (12/8/19)

Touchdowns - 1 (Four times, last vs. Cleveland 12/6/20)

Additional Statistics

Special Teams Tackles - 1 (2015), 1 (2016), 1 (2019)

Kickoff Returns - 1 for 12 yards (2015)

Fumble Recovery For Touchdown - 1 vs. Cleveland (12/6/20)

Playoff Single-Game Highs


0

Receptions - 2 (Twice, last at New England 1/4/20)

0

0

Receiving Yards - 22 vs. Seattle (1/10/16) Long Reception - 18 vs. Seattle (1/10/16)



QUESSENBERRY

OFFENSIVE LINEMAN • 6'5" • 305 LBS • COLLEGE: SAN JOSE STATE ACQUIRED: FREE AGENT - 2018 • NFL EXPERIENCE (NFL/TITANS): 2/1 HOMETOWN: LA JOLLA, CALIF.

GAMES PLAYED/GAMES STARTED: 15/3 (PLAYOFFS: 0/0)



PRO: The Titans signed offensive lineman David Quessenberry to the practice squad during Week 2 of the 2018 season. The 6-foot-5-inch, 305-pounder was originally drafted by the Houston Texans in the sixth round (176th overall) of the 2013 NFL Draft. He spent his rookie season on injured reserve, and spent the 2014-16 seasons on reserve/non-football illness list after being diagnosed with non-Hodgkin's lymphoma in June 2014. He was medically cleared and returned to action in 2017 as a member of the Texans practice squad. He was signed to the active roster on Dec. 19, 2017 and appeared in two contests for Houston. Quessenberry spent majority of the 2018 season on the Titans' practice squad, and in 2019 he spent time on the team's active roster and practice squad. The La Jolla, Calif., native appeared in a career-high four games in 2019 and caught his first career touchdown.

CAREER HIGHLIGHTS:

• In 2019, Quessenberry appeared in a career-high four games for the Titans and caught his first career touchdown on a one-yard catch.

TITANS TIDBITS:

- Quessenberry was diagnosed with non-Hodgkin's lymphoma in June 2014. He returned to Houston's practice squad in 2017 and made his NFL debut in Week 16 of the 2017 season.
- Named the Professional Football Writers of America's 2017 George Halas Award, given to a player, coach or staff member in the NFL who overcomes adversity to succeed.
- His father, David Sr., graduated from the Naval Academy in 1980 where he played football for the Midshipmen.
- His younger brother, Paul, played defensive end and linebacker for Navy.
- His youngest brother, Scott, was an offensive lineman at UCLA and currently plays for the Los Angeles Chargers.

CAREER TRANSACTIONS:

- The La Jolla, Calif., native was selected by the Houston Texans in the sixth round (176th overall) of the 2013 NFL Draft.
- Placed on reserve/non-football illness list on Aug. 25, 2014.
- Placed on reserve/non-football illness list on Sept. 1, 2015.
- Placed on reserve/non-football illness list on May 31, 2016.
- Reinstated by the Texans on Feb. 7, 2017.
- Waived by the Texans on Sept. 2, 2017 and added to the team's practice squad a day later.
- Signed to the Texans active roster from the practice squad on Dec. 19, 2017.
- Waived by the Texans on Sept. 1, 2018.
- Signed by the Titans to the practice squad on Sept. 11, 2018.
- Signed by the Titans to a future's contract on Jan. 1, 2019.
- Waived by the Titans on Oct. 7, 2019 and signed to the team's practice squad a day later.
- Signed by the Titans to a future's contract on Jan. 20, 2020.
- Activated from the practice squad to the active roster COVID-19 replacement on Oct. 13, 2020.
- Activated from the practice squad to the active roster standard elevation on Oct. 24, 2020.

SEASON RECAPS:

2020 (9/3 - Tennessee): Started his first career NFL contest at Indianapolis (11/29/20).

• Against Buffalo (10/13), made his season debut as a reserve on special

teams.

- Against Pittsburgh (10/25), played as a reserve on special teams.
- At Cincinnati (11/1), saw action as a reserve on special teams.
- Against Chicago (11/8), played as a reserve as an extra tight end in jumbo formations
- Against Indianapolis (11/12), saw action as a reserve on the offensive front.
- At Baltimore (11/22), entered the game as a reserve at left tackle in the fourth quarter after Ty Sambrailo left the game with an injury.
- At Indianapolis (11/29), made his first career NFL start at left tackle and blocked for Titans' rushers to gain 229 yards on 45 carries. Member of an offensive front that allowed just one sack on 22 pass attempts.
- Against Cleveland (12/6), started at left tackle.
- At Jacksonville (12/13), started at left tackle and helped open holes for Titans' rushers to gain 249 yards on the ground, including a 215-yard performace by Derrick Henry.

2019 (4/0 - Tennessee): Played in a career-high four games as a reserve and snared a touchdown reception. Was inactive for one contest. Spent the final 14 weeks, including all three postseason contests, on the Titans' practice squad.

- At Cleveland (9/8), made his Titans debut as a reserve on special teams.
- Against Indianapolis (9/15), played as a reserve and hauled in his first career touchdown reception. Evened the score at 7-7 with his first career reception, a one-yard touchdown catch, on the first play of the second quarter.
- At Jacksonville (9/19), saw limited action as an extra tight end.
- At Atlanta (9/29), played as a reserve on special teams and as an extra tight end.

2018 (0/0 - Tennessee): Spent the final 15 games of the season with the Titans on the practice squad.

2017 (2/0- Houston): Spent majority of the season on the practice squad before being signed to the active roster Week 16. Appeared in the final two contests.

- Against Pittsburgh (12/25), made his NFL debut three years after being diagnosed with lymphoma and served as a team captain.
- At Indianapolis (12/31), saw action as an extra tackle.

2016 (0/0- Houston): Spent the entire season on the reserve/non-football illness list.

2015 (0/0- Houston): Spent the entire season on the reserve/non-football illness list.

2014 (0/0- Houston): Spent the entire season on the reserve/non-football illness list.

2013 (0/0- Houston): Was inactive for the season opener at San Diego (9/9) before being placed on injured reserve Sept. 10.

COLLEGE:

- In four seasons at San Jose State (2009-12), Quessenberry appeared in 49 games, starting the final 37 contests he appeared in at left tackle.
- As a senior (2012), started all 12 games at left tackle and earned All-Western Athletic Conference first-team honors. Became the first offensive lineman in program history to play in the Senior Bowl after recording 32 touchdown-resulting blocks. Named a finalist for the Burlsworth Trophy,

given to the top FBS player that began his career as a non-scholarship player.

- As a junior (2011), started all 12 games at left tackle and earned second-team All-WAC honors as a junior.
- As a sophomore (2010), started all 13 games after taking over left tackle duties. Also contributed on special teams as a punt protector and lineman on kick-scoring tries. Placed on scholarship prior to the beginning of the season after walking on as a freshman.
- As a redshirt freshman (2009), played in all 12 games as a reserve offensive tackle and extra tight end.
- As a freshman (2008), redshirted.
- Graduated from San Jose State in December 2012 with a degree in history.

PERSONAL:

- Attended La Costa Canyon (Calif.) High School where he helped lead the Mavericks to a 7-4 record as a senior.
- As a junior, the 6-foot-3 inch, 190-pounder helped the Mavericks reach a 9-3 record. He grew two inches and added 35 pounds to his frame following his junior season.
- · Also lettered in lacrosse.
- Follow Quessenberry on Twitter and Instagram at @davidqberry.
- Born David Quessenberry on Aug. 24, 1990 in La Jolla, Calif.

DAVID QUESSENBERRY'S NFL STATISTICS

REGULAR SEASON


| Year | Team | GP | GS | |
|-------|-----------|----|----|--|
| 2017 | Houston | 2 | 0 | |
| 2019 | Tennessee | 4 | 0 | |
| 2020 | Tennessee | 9 | 3 | |
| NFI T | otals | 15 | 3 | |

Starts Breakdown:

2020 - LT 3

Additional Career Statistics

Receptions - 1-yard touchdown (vs. Indianapolis 9/15/19)





OUTSIDE LINEBACKER • 6'3" • 255 LBS • COLLEGE: BOSTON COLLEGE ACQUIRED: FREE AGENT - 2020 • NFL EXPERIENCE (NFL/TITANS): 1/1 HOMETOWN: BOCA RATON, FLA.

GAMES PLAYED/GAMES STARTED: 1/0 (PLAYOFFS: 0/0)



PRO: The Titans signed free agent Wyatt Ray during the 2020 training camp to add depth at the outside linebacking position. The 6-foot-3-inch, 255-pounder originally signed with the Cleveland Browns as a rookie free agent following the 2019 NFL Draft. The Boca Raton, Fla., native has also spent time with the Houston Texans, Buffalo Bills and New York Jets.

TITANS TIDBITS:

• Ray is the grandson of the late legendary singer Nat King Cole and is the nephew of the late Natalie Cole.

CAREER TRANSACTIONS:

- The Boca Raton, Fla., native originally signed with the Cleveland Browns as a rookie free agent following the 2019 NFL Draft.
- Waived by the Browns on Aug. 31, 2019.
- Signed by the Houston Texans to the team's practice squad on Sept. 2, 2019.
- Waived by the Texans on Oct. 3, 2019.
- Signed by the Buffalo Bills to the team's practice squad on Oct. 8, 2019.
- Waived by the Bills on Nov, 6, 2019.
- Signed by the New York Jets to the team's practice squad on Nov. 25, 2019.
- Signed by the Jets to a future's contract on Dec. 31, 2019.
- · Waived by the Jets on Aug. 3, 2020.
- Signed by the Titans as a free agent on Aug. 13, 2020.
- Waived by the Titans on Sept. 5, 2020 and signed to the practice squad a day later.
- Activated from the practice squad to the active roster standard elevation on Nov. 7, 2020.
- Activated from the practice squad to the active roster standard elevation on Dec. 12, 2020.

SEASON RECAPS:

2020 (1/0 - Tennessee): Made his NFL debut against Chicago (11/8/20).

- Against Chicago (11/8), saw action in his first NFL contest as a reserve at outside linebacker and on special teams.
- At Jacksonville (12/13), was inactive.

2019 (0/0, 0/0 - Houston; 0/0, 0/0 - Buffalo; 0/0 - N.Y. Jets): Waived by the Cleveland Browns following the preseason. Spent time on the practice squads of the Houston Texans, Buffalo Bills and New York Jets.

COLLEGE:

 During a four-year career at Boston College (2015-18), Ray appeared in 50 games and totaled 114 tackles, 24 tackles for loss, 17 sacks, one forced


fumble and one interception as a defensive end for the Eagles.

- As a senior (2018), appeared in 12 games at defensive end and recorded 44 tackles, 11.5 tackles for loss and nine sacks. Earned third-team All-ACC recognition.
- As a junior (2017), played in 13 games with four starts at defensive end. Tallied 39 tackles, four tackles for loss, 2.5 sacks and one interception.
- As a sophomore (2016), saw action in all 13 games and notched 27 tackles, seven tackles for loss, 4.5 sacks and one forced fumble.
- As a freshman (2015), played in all 12 games and amassed four tackles,
 1.5 tackles for loss and a half sack.
- Majored in applied psychology and human development at Boston College.

- Attended St. Thomas Aquinas (Fla.) High School where he earned All-State Class 7A first-team honors and first-team All-Country accolades as a senior after recording 70 tackles, 20.0 tackles for loss, 7.5 sacks, two forced fumbles and one fumble recovery.
- · Son of Casey Ray.
- Follow Ray on Instagram @wyattray11.
- Born Wyatt Cole Ray on Oct. 24, 1996 in Boca Raton, Fla.

| WYATT RAY'S DEFEN | NSIVE GAME-BY-GAME |
|--|---|
| Date Opp W P/S Tot Solo Ass Sk - Yds QBP TFL Int- Yds - TD PD FF FR - Yds SpT | Dec 6 Cle L PS Dec 13 @ Jax W IA Dec 20 Det Dec 27 @ GB Jan 3 @ Hou Totals 9-4 1/0 0 0 0 0.0 0.0 0 0 0 0 0 0 0 0 0 0 |

| | | | | | W | YATI | RA | Y'S | NFL | STA | TIST | ICS | | | | | | | |
|-----------------|------------|------|----|-----|------|------|--------|--------|-----|-----|------|------|----|----|----|----|-------|-----|-----|
| | LAR SEASON | | | | KLES | | ٥. | | | | | ERCE | | | | | IBLE: | | |
| Year | Team | GP | GS | lot | Solo | | | | QBP | TFL | No | Yds | Lg | TD | PD | FF | FR | Yds | SpT |
| 2019 | HOU/BUF/N` | YJ | | | | Р | ractic | e Squa | ad | | | | | | | | | | |
| 2020 | Tennessee | 1 | 0 | 0 | 0 | 0 | 0.0 | 0.0 | 0 | 0 | 0 | 0 | 0 | 0 | 0 | 0 | 0 | 0 | 0 |
| NFL T | otals | 1 | 0 | 0 | 0 | 0 | 0.0 | 0.0 | 0 | 0 | 0 | 0 | 0 | 0 | 0 | 0 | 0 | 0 | 0 |
| Tackle Sacks | | es - | | | | | | | | | | | | | | | | | |





WIDE RECEIVER • 5'8" • 182 LBS • COLLEGE: HOLY CROSS ACQUIRED: FREE AGENT - 2018 • NFL EXPERIENCE (NFL/TITANS): 3/2 HOMETOWN: LAWRENCEVILLE, GA.

GAMES PLAYED/GAMES STARTED: 33/4 (PLAYOFFS: 2/0)

PRO: The Titans signed Kalif Raymond to the practice squad during Week 17 of the 2018 season to add speed to the receiving corps as well as return ability. In 2019, he was on the practice squad for six games before being elevated to the 53-man roster. He appeared in a total of eight games during the regular season as a reserve receiver and returner. In the postseason, he played in two games with one start. The 5-foot-8-inch, 182-pounder was originally signed by the Denver Broncos as an undrafted free agent following the 2016 NFL Draft and appeared in four games as a rookie. The Lawrenceville, Ga., native also spent Weeks 4-5 of the 2018 season on the Titans practice squad, and has spent time with the New York Jets and New York Giants.

CAREER HIGHLIGHTS:

- In 2019, Raymond saw action in eight games during the regular season and produced nine receptions for 170 yards and one touchdown, four punt returns for 45 yards (11.3 avg.) and 18 kickoff returns for 403 yards (22.4 avg.). Additionally, he appeared in two playoff games and recorded a 45-yard touchdown catch.
- In 2017, appeared in eight games for both the New York Jets (2), and New York Giants (6). He returned 18 punts for 99 yards, and returned 14 kickoffs for 271 yards on the season.
- In 2016, made his NFL debut with the Denver Broncos and appeared in four contests as a rookie. Returned 11 punts for 111 yards, as well as six kickoffs for 137 yards.

TITANS TIDBITS:

- Raymond was a dual-sport collegiate athlete, competing in football as well as track and field during his senior season at Holy Cross. He placed second in the 100-meter dash at the 2015 New England Outdoor Championship with a time of 10.71 seconds.
- Raymond received little interest from college football programs when he
 was a student at Greater Atlanta Christian (Ga.) High School, partly due
 to a serious injury he suffered as a senior. Undeterred, he began sending
 emails to colleges with football programs and high academic standards.
 The only schools to respond were Lehigh, Georgetown and Holy Cross,
 and he chose the latter.
- In preparation for the 2016 NFL Draft, Raymond, who was not invited to the NFL Scouting Combine, was allowed to participate in Harvard's pro day since Holy Cross did not host a pro day.

CAREER TRANSACTIONS:

- The Lawrenceville, Ga., native originally signed with the Denver Broncos as a rookie free agent following the 2016 NFL Draft.
- Waived by the Broncos on Sept. 4, 2016 and signed to the practice squad a day later.
- Signed to the Broncos active roster off of the practice squad on Dec. 2,
- Waived by the Broncos on Sept. 2, 2017.
- Claimed by the New York Jets off waivers from the Broncos on Sept. 3, 2017.
- Waived by the Jets on Sept. 20, 2017 and signed to the practice squad a day later.
- Waived by the Jets on Sept. 27, 2017.
- Signed by the New York Giants on Oct. 11, 2017 to the team's practice squad.
- Waived by the Giants on Oct. 31, 2017 and was signed to the practice squad a day later.

- Signed to the Giants active roster off of the practice squad on Nov. 14, 2017.
- · Waived by the Giants on Sept. 2, 2018.
- Signed by the Titans to the team's practice squad on Sept. 25, 2018.
- Waived by the Titans on Oct. 2, 2018.
- Signed by the Giants to the team's practice squad on Oct. 16, 2018.
- Waived by the Giants on Oct. 18, 2018.
- Signed by the Titans to the team's practice squad on Dec. 24, 2018.
- Waived by the Titans on Sept. 7, 2019 and was signed to the team's practice squad two days later.
- Signed by the Titans to their active roster from the practice squad on Oct. 26, 2019.

SEASON RECAPS:

2020 (13/3 - Tennessee): Collected a career-high three receptions and a career-best 118 receiving yards at Minnesota (9/27/20). Has led the team in receiving yards once in 2020 (at MIN). Has tied for the team lead in special teams tackles once in 2020 (vs. IND).

- At Denver (9/14), played as a reserve at wide receiver and as a return specialist. Registered three punt returns for 19 yards and one kickoff return for 19 yards.
- Against Jacksonville (9/20), returned three kickoffs for 52 yards.
- At Minnesota (9/27), played as a reserve at wide receiver and set career-highs with three receptions and a team-best 118 receiving yards. Returned one kickoff for 30 yards and two punts for five yards. Set up the Titans' opening field goal with a diving 44-yard catch down the left sideline in the first quarter. Kickstarted the Titans' second touchdown drive with a 61-yard reception down to the Vikings' four-yard line late in the third quarter.
- Against Buffalo (10/13), started at wide receiver and snagged two receptions for 26 yards. Returned two punts for 40 yards and two kickoffs for 35 yards. Set up the Titans' second touchdown with a 40-yard punt return down the left sideline to the Bills' 20-yard line late in the first quarter.
- Against Houston (10/18), saw action as a reserve at wide receiver and recorded three catches for 32 yards. Returned three kickoffs for 63 yards and three punts for 20 yards.
- Against Pittsburgh (10/25), returned three kickoffs for 43 yards and one punt for five yards.
- At Cincinnati (11/1), played as a reserve at wide receiver and caught one pass for 11 yards. Returned one kickoff for 19 yards and one punt for three yards.
- Against Chicago (11/8), returned three punts for 49 yards and one kickoff for 14 yards. His 16.3-yard punt return average was the best of his career in a game with at least three returns.
- Against Indianapolis (11/12), started at wide receiver. Returned one punt for two yards. Registered a special teams tackle on coverage units.
- At Baltimore (11/22), played as a reserve at wide receiver and punt returner.
- At Indianapolis (11/29), saw action as a reserve at wide receiver and as a punt returner. Returned four punts for a career-high 52 yards with a long return of 17 yards.
- Against Cleveland (12/6), played as a reserve on special teams. Fair caught two punts as a returner.
- At Jacksonville (12/13), saw action as reserve at wide receiver and on special teams. Returned two punts for 13 yards.

2019 (8/1, 2/0 - Tennessee): Played in eight games with a start at wide receiver and posted career-highs with nine receptions, 170 receiving yards and a touchdown. Returned a team-high 18 kickoffs for a team-best 403 yards. Also returned four punts for 45 yards. Collected four special teams

tackles on coverage units. Was inactive for the regular season finale. Spent six weeks on the Titans' practice squad before being elevated to the active roster on Oct. 26. Appeared in two postseason contests and grabbed a 45-yard touchdown reception. Returned four kickoffs for 68 yards and one punt for nine yards. Was inactive for the wild card playoff game. Led the team in receiving yards twice (vs. KC, at BAL). Tied for the team lead in special teams tackles twice (vs. KC, at OAK). Made his first career start and collected his first career touchdown reception at Indianapolis (12/1/19).

- Against Tampa Bay (10/27), saw his first action of the season as the kickoff returner and brought back one kickoff for 45 yards.
- At Carolina (11/3), returned three kickoffs for 69 yards and snared two passes for 19 yards. Registered a special teams tackle on coverage units.
- Against Kansas City (11/10), saw action as a reserve at wide receiver and snared one reception for 52 yards. Returned three kickoffs for 46 yards. Kickstarted the Titans' initial scoring drive with a diving 52-yard catch to the Kansas City 21-yard line in the second quarter. Collected a special teams tackle on coverage units.
- At Indianapolis (12/1), made his first career start at wide receiver and hauled in a 40-yard touchdown pass. Sealed the victory with a diving 40-yard touchdown catch on third-and-six late in the fourth quarter.
- Against New Orleans (12/22), played as a reserve at wide receiver and caught two passes for 32 yards. Returned four kickoffs for 83 yards and three punts for 37 yards. Registered a special teams tackle on coverage units
- At Baltimore (1/11), made his playoff debut as a reserve at wide receiver and snared a 45-yard touchdown on his first career postseason catch.
 Returned one kickoff for seven yards with the hands team on the field.
 Increased the Titans lead to 7-0 with a leaping 45-yard touchdown grab early in the second quarter.
- At Kansas City (1/19), saw action as a reserve at wide receiver and as a return specialist. Brought back three kickoffs for 61 yards and one punt for nine yards.
- 2018 (0/0 New York Giants; 0/0 Tennessee): Spent time on the practice squads of the Giants and Titans.
- 2017 (2/0 New York Jets; 6/0 New York Giants): Appeared in a career-high eight games for both the New York Jets (2), and New York Giants (6). Caught one pass for 12 yards. Returned 18 punts for 99 yards and returned 14 kickoffs for 271 yards.
- Against Kansas City (11/19), made his first NFL reception for 12 yards.
 Also returned two punts for eight yards and one kickoff for six yards as a member of the Giants.
- **2016** (4/0 Denver): Spent the first 11 weeks of the season on the practice squad before being signed to the active roster and appearing in four games as a rookie. Returned 11 punts for 111 yards and a 10.1-yard average, as well as six kickoffs for 137 yards and a 22.8-yard average.
- At Kansas City (12/25), returned four kickoffs for 113 yards and a long of 40. Averaged 28.3 yards per return.

COLLEGE:

Appeared in 40 games with 23 starts over four seasons (2012-15) as a
wide receiver and return specialist for Holy Cross. Totaled 155 receptions
for 1,683 yards and 14 touchdowns. Also returned 62 punts for 464 yards
and a score as well as 80 kickoffs for 1,809 yards and two touchdowns.

- As a senior (2015), played in all 11 games and made nine starts. Caught 74 passes for 978 yards and nine touchdowns. Earned first-team All-Patriot league honors as both a wide receiver and a return specialist.
- As a junior (2014), appeared in and started nine contests and totaled 38 receptions for 305 yards and two scores. His receptions ranked eighth in the Patriot League. Also returned 13 punts for 121 yards and eight kickoffs for 149 yards. Finished the season 24th in the nation in punt returns and 92nd in receptions.
- As a sophomore (2013), saw action in 10 games and started five. Posted 42 catches for 400 yards and three touchdowns and added 16 carries for 67 yards and a score. Ranked third on the team in receptions. Tallied a team-leading 26 kickoff returns for 548 yards and also returned nine punts for 32 yards. Finished the season with a team-best 1,047 all-purpose yards which also ranked sixth in the Patriot League and 72nd in the nation.
- As a freshman (2012), played in 10 games and returned 32 kickoffs for 777 yards (24.3 average) and one touchdown as well as 19 punts for 101 yards (5.3 average). Ranked first in the league in kickoff returns, seventh in punt returns, and eighth in all-purpose yards. Also ranked 35th in the nation in kickoff returns and 51st in punt returns. Earned first-team All-Patriot League honors and All-Eastern College Athletic Conference honors. Named to the New England Football Writers All-Star team and the College Sports Journal National All-Freshman team.

- Attended Greater Atlanta Christian (Ga.) High School where he caught 30 passes for 511 yards (17.0 average) and nine touchdowns during his high school career.
- Son of Eric Raymond and Kim Ly.
- Has four brothers, Mason, Cornelius, Antonio and Kedar, and three sisters, Sydea, Madison and Ericca.
- Follow Raymond on Twitter and Instagram at @kalifraymond7.
- Born Kalif Raymond on Aug. 8, 1994 in Lawrenceville, Ga.

| 2016 Date Opp W/L P/S No Yds Avg Lg TD Att Yds Avg Lg TD Sept 8 Car W PS Sept 18 Ind W PS Sept 25 @ Cin W PS Sept 25 @ Cin W PS Sept 38 @ Cin W PS Sept 38 W PS Sept 38 W PS Sept 38 W PS Sept 38 W PS Sept 38 W PS Sept 38 W PS Sept 38 W PS Sept 38 W PS Sept 38 W PS Sept 38 W PS Sept 38 W PS Sept 38 W PS Sept 39 W Sept 39 W PS Sept 39 W Sept 39 W Sept 39 W Sept 39 W Sept 39 |
|--|
| Sept 8 Car W PS Sept 18 Ind W PS Sept 18 Ind W PS Sept 25 @ Cin W PS Oct 2 @ TB W PS Oct 9 Atl L PS Oct 13 @ SD L PS Oct 24 Hou W PS Oct 30 SD W PS Oct 30 SD W PS Oct 30 SD W PS Oct 27 TB W P Nov 3 @ Car L P Nov 10 KC W P Nov 24 Jax W P Nov 24 Jax W P Nov 25 Dect 1 @ Ind W S Nov 24 Jax W P Nov 24 Jax |
| Sept 18 Ind W PS Sept 25 © Cin W PS Oct 2 © TB W PS Oct 9 Atl L PS Oct 13 © SD L PS Oct 24 Hou W PS Oct 30 SD W PS Oct 27 TB W P 0 <td< th=""></td<> |
| Sept 25 @ Cin W PS Oct 2 @ TB W PS Oct 9 Atl L PS Oct 13 @ SD L PS Oct 24 Hou W PS Oct 30 SD W PS Oct 27 TB W P Nov 6 @ Oak L PS Nov 13 @ NO W PS Nov 27 KC L PS Dec 4 @ Jax W P O 0 O 0 O 0 O 0 O 0 O 0 O 0 Dec 11 @ Ten L PS O 0 O 0 O 0 O 0 O 0 O 0 O 0 O 0 |
| Oct 2 @ TB W PS Oct 9 Atl L PS Oct 9 Atl L PS Oct 13 @ SD L PS Oct 24 Hou W PS Oct 24 Hou W PS Oct 30 SD W PS Oct 30 SD W PS Oct 30 @ Nov 6 @ Oak L PS Oct 27 TB W PS OCT 27 TB W PS Oct 27 TB W PS OCT 27 TB W PS OCT 27 TB W PS OCT 27 TB W PS OCT 2 |
| Oct 9 |
| Oct 13 @ SD L PS Oct 24 Hou W PS Oct 30 SD W PS Oct 30 SD W PS Oct 30 SD W PS Oct 30 SD W PS Oct 27 TB W P 0 0 0 - 0 0 0 0 0 0 0 0 0 0 0 0 0 0 0 |
| Oct 24 Hou W PS Oct 30 SD W PS Nov 6 @ Oak L PS Nov 13 @ NO W PS Nov 27 KC L PS Dec 4 @ Jax W p 0 0 0 - 0 0 0 0 0 0 0 0 0 0 0 0 0 0 0 |
| Oct 30 SD W PS |
| Nov 6 @ Oak L PS Nov 3 @ Car L p 2 19 9.5 14 0 0 0 - 0 0 Nov 13 @ NO W PS Nov 10 KC W p 1 52 52.0 52 0 0 0 - 0 0 Nov 27 KC L PS Nov 24 Jax W p 1 14 14.0 14 0 1 -5 -5.0 -5 0 Dec 4 @ Jax W P 0 0 - 0 0 - 0 0 - 0 0 Dec 11 @ Ten L p 0 0 - 0 0 - 0 </td |
| Nov 13 @ NO W PS Nov 10 KC W p 1 52 52.0 52 0 0 0 - 0 0 Nov 27 KC L PS L PS Nov 24 Jax W p 1 14 14.0 14 0 1 -5 -5.0 -5 0 Dec 4 @ Jax W p 0 0 - 0 0 - 0 0 0 - 0 </td |
| Nov 27 KC L PS Dec 4 @ Jax W p 0 |
| Dec 11 @ Ten L p 0 0 - 0 0 0 0 - 0 0 Dec 8 @ Oak W p 1 11 11.0 11 0 0 0 - 0 0 |
| |
| Dec 18 NF IA Dec 15 Hou D 1 2 20 2 0 0 0 - 0 0 |
| |
| Dec 25 @ KC L p 0 0 - 0 0 0 - 0 0 Dec 22 NO L p 2 32 16.0 23 0 0 - 0 0 |
| Jan 1 Oak W p 0 0 - 0 0 0 0 - 0 0 Dec 29 @ Hou W IA |
| Totals 9-7 4/0 0 0 - 0 0 0 - 0 0 Totals 9-7 8/1 9 170 18.9 52 1 1 -5 -5.0 -5 0 Playoffs |
| 2017 N.Y. Jets/N.Y. Giants RECEIVING RUSHING Jan 4 @ NE W IA |
| Date Opp W/L P/S No Yds Avg Lg TD Att Yds Avg Lg TD Jan 11 @ Bal W p 1 45 45.0 45t 1 0 0 - 0 0 |
| Sept 10 @ Buf L p 0 0 0 0 0 - 0 0 Jan 19 @ KC L p 0 0 - 0 0 0 - 0 0 |
| Sept 17 @ Oak L p 0 0 0 0 0 - 0 0 Totals 2-1 2/0 1 45 45.0 45t 1 0 0 - 0 0 Sept 24 Mia W PS |
| Signed by the Giants to the team's practice squad on Oct. 11 2020 Tennessee Titans RECEIVING RUSHING |
| Oct 15 @ Den W PS Date Opp W/L P/S No Yds Avg Lg TD Att Yds Avg Lg TD |
| Oct 22 Sea L PS Sept 14 @ Den W p 0 0 - 0 0 0 - 0 0 |
| Nov 5 LAR L PS Sept 20 Jax W S 0 0 - 0 0 0 0 - 0 0 |
| Nov 12 @ SF L PS Sept 27 @ Min W p 3 118 39.3 61 0 1 -3 -3.0 -3 0 |
| Nov 19 KC W p 1 12 12.0 12 0 1 -1 -1.0 -1 0 Oct 13 Buf W S 2 26 13.0 20 0 0 0 - 0 0 Nov 23 @ Was L p 0 0 - 0 0 0 - 0 0 Oct 18 Hou W p 3 32 10.7 20 0 0 0 - 0 0 |
| Nov 23 @ Was L p 0 0 - 0 0 0 0 - 0 0 Oct 18 Hou W p 3 32 10.7 20 0 0 0 - 0 0 Dec 3 @ Oak L p 0 0 - 0 0 0 0 - 0 0 |
| Dec 10 Dal L p 0 0 - 0 0 0 0 - 0 0 Nov1 @ Cin L p 1 11 11.0 11 0 0 0 - 0 0 |
| Dec 17 Phi L p 0 0 - 0 0 0 0 - 0 0 Nov8 Chi W p 0 0 - 0 0 0 - 0 0 |
| Dec 24 @ Ari L IA Nov 12 Ind L S 0 0 - 0 0 0 - 0 0 |
| <u>Dec 31 Was W p 0 0 - 0 0 0 0 - 0 0</u> Nov 22 @ Bal W p 0 0 - 0 0 0 - 0 0 |
| Totals 4-10 8/0 1 12 12.0 12 0 1 -1 -1.0 -1 0 Nov 29 @ Ind W p 0 0 - 0 0 0 - 0 0 |
| Dec 6 Cle L p 0 0 - 0 0 0 - 0 0 |
| Dec 13 @ Jax W p 0 0 - 0 0 0 - 0 0 |
| Dec 20 Det |
| Dec 27 @ GB Jan 3 @ Hou |
| Totals 9-4 13/3 9 187 20.8 61 0 1 -3 -3.0 -3 0 |
| |

| | | | | | | K | AL | F | R/ | Y | ИO | ND | 'S | R | TURN | I GA | MI | E-B) | Y-G | A | ΜE | 1 | | | | | | | |
|-----------|------------|---------|------------|---------|----------|---------|-----------|--------|--------|---------|-------|--------|-----|----|------------|------------|-----|------|-----|-------|--------|------|----|----|----|-------|--------|-----|----|
| 2016 Den | ver Bronco |)S | | F | UNT | RETUR | NS | | | К | ICKOF | F RETU | RNS | | 2019 Tenno | essee Tita | ns | | PI | INT R | RETURI | ıs | | | к | ICKOF | F RETU | RNS | |
| Date | Орр | W-L | P/S | | | | | Lg | TD | No | Yds | Avg | Lg | TD | Date | Opp | W-L | P/S | | | Yds | | Lg | TD | 1 | | Avg | Lg | TD |
| Sept 8 | Car | W | PS | | | | | | | | | | | | Sept 8 | @ Cle | W | PS | | | | | | | | | | | |
| Sept 18 | Ind | W | PS | | | | | | | | | | | | Sept 15 | Ind | L | PS | | | | | | | | | | | |
| Sept 25 | @ Cin | W | PS | | | | | | | | | | | | Sept 19 | @ Jax | L | PS | | | | | | | | | | | |
| Oct 2 | @ TB | W | PS | | | | | | | | | | | | Sept 29 | @ Atl | W | PS | | | | | | | | | | | |
| Oct 9 | Atl | L | PS | | | | | | | | | | | | Oct 6 | Buf | L | PS | | | | | | | | | | | |
| Oct 13 | @ SD | L | PS | | | | | | | | | | | | Oct 13 | @ Den | L | PS | | | | | | | | | | | |
| Oct 24 | Hou | W | PS | | | | | | | | | | | | Oct 20 | LAC | W | PS | | | | | | | | | | | |
| Oct 30 | SD | W | PS | | | | | | | | | | | | Oct 27 | TB | W | р | 0 | 0 | 0 | - | 0 | 0 | 1 | 45 | 45.0 | 45 | 0 |
| Nov 6 | @ Oak | L | PS | | | | | | | | | | | | Nov 3 | @ Car | L | p | 0 | 0 | 0 | - | 0 | 0 | 3 | 69 | 23.0 | 32 | 0 |
| Nov 13 | @ NO | W | PS | | | | | | | | | | | | Nov 10 | KC | W | p | 0 | 0 | 0 | - | 0 | 0 | 3 | 46 | 15.3 | 19 | 0 |
| Nov 27 | KC | L | PS | | | | | | | | | | | | Nov 24 | Jax | W | p | 0 | 0 | 0 | - | 0 | 0 | 1 | 34 | 34.0 | 34 | 0 |
| Dec 4 | @ Jax | W | р | 4 | 3 | 40 | 10.0 | 22 | 0 | 0 | 0 | - | - | 0 | Dec 1 | @ Ind | W | Ś | 0 | 1 | 0 | - | 0 | 0 | 0 | 0 | - | 0 | 0 |
| Dec 11 | @ Ten | L | р | 2 | 2 | 21 | 10.5 | 21 | 0 | 0 | 0 | - | - | 0 | Dec 8 | @ Oak | W | р | 0 | 3 | 0 | - | 0 | 0 | 3 | 71 | 23.7 | 26 | 0 |
| Dec 18 | NE | L | IA | | | | | | | | | | | | Dec 15 | Hou | L | p | 1 | 1 | 8 | 8.0 | 8 | 0 | 3 | 55 | 18.3 | 24 | 0 |
| Dec 25 | @ KC | L | р | 1 | 2 | 0 | 0.0 | 0 | 0 | 4 | 113 | 28.3 | 40 | 0 | Dec 22 | NO | L | p | 3 | 2 | 37 | 12.3 | 14 | 0 | 4 | 83 | 20.8 | 26 | 0 |
| Jan 1 | Oak | W | р | 4 | 2 | 50 | 12.5 | 25 | 0 | 2 | 24 | 12.0 | 12 | 0 | Dec 29 | @ Hou | W | IA | | | | | | | | | | | |
| Totals | | 9-7 | 4/0 | 11 | 9 | 111 | 10.1 | 25 | 0 | 6 | 137 | 22.8 | 40 | 0 | Totals | | 9-7 | 8/1 | 4 | 7 | 45 | 11.3 | 14 | 0 | 18 | 403 | 22.4 | 45 | 0 |
| | | | | | | | | | | | | | | | Playoffs | | | | | | | | | | | | | | |
| 2017 N.Y. | Jets/N.Y. | Giantts | | F | UNT | RETUR | NS | | | , K | ICKOF | F RETU | RNS | | Jan 4 | @ NE | W | IA | | | | | | | | | | | |
| Date | Орр | W-L | P/S | No | FC | Yds | Avg | Lg | TD | No | Yds | Avg | Lg | TD | Jan 11 | @ Bal | W | р | 0 | 0 | 0 | - | 0 | 0 | 1 | 7 | 7.0 | 7 | 0 |
| Sept 10 | @ Buf | L | р | 3 | 2 | 27 | 9.0 | 25 | 0 | 2 | 45 | 22.5 | 25 | 0 | Jan 19 | @ KC | L | р | 1 | 1 | 9 | 9.0 | 9 | 0 | 3 | 61 | 20.3 | 22 | 0 |
| Sept 17 | @ Oak | L | р | 2 | 1 | 11 | 5.5 | 11 | 0 | 1 | 40 | 40.0 | 40 | 0 | Totals | | 2-1 | 2/0 | 1 | 2 | 9 | 9.0 | 9 | 0 | 4 | 68 | 17.0 | 22 | 0 |
| Sept 24 | Mia | W | PS | | | | | | | | | | | | | | | | | | | | | | | | | | |
| | | | gned by th | ne Gian | ts to th | ne team | 's practi | ce squ | uad on | Oct. 11 | | | | | 2020 Tenno | | | | | | RETUR | | | | 1 | | F RETU | | |
| Oct 15 | @ Den | W | PS | | | | | | | | | | | | Date | Opp | W-L | P/S | No | FC | Yds | Avg | Lg | | No | Yds | Avg | Lg | TD |
| Oct 22 | Sea | L | PS | | | | | | | | | | | | Sept 14 | @ Den | W | p | 3 | 1 | 19 | 6.3 | 11 | 0 | 1 | 19 | 19.0 | 19 | 0 |
| Nov 5 | LAR | L | PS | | | | | | | | | | | | Sept 20 | Jax | W | S | 1 | 0 | 0 | 0.0 | 0 | 0 | 3 | 52 | 17.3 | 23 | 0 |
| Nov 12 | @ SF | L | PS | | | | | | | | | | | | Sept 27 | @ Min | W | p | 2 | 1 | 5 | 2.5 | 3 | 0 | 1 | 30 | 30.0 | 30 | 0 |
| Nov 19 | KC | W | р | 2 | 1 | 8 | 4.0 | 8 | 0 | 1 | 6 | 6.0 | 6 | 0 | Oct 13 | Buf | W | S | 2 | 0 | 40 | 20.0 | 40 | 0 | 2 | 35 | 17.5 | 22 | 0 |
| Nov 23 | @ Was | L | р | 2 | 2 | 8 | 4.0 | 8 | 0 | 0 | 0 | | - | 0 | Oct 18 | Hou | W | p | 3 | 0 | 20 | 6.7 | 16 | 0 | 3 | 63 | 21.0 | 23 | 0 |
| Dec 3 | @ Oak | L | р | 2 | 0 | 10 | 5.0 | 8 | 0 | 2 | 32 | 16.0 | 18 | 0 | Oct 25 | Pit | L | р | 1 | 1 | 5 | 5.0 | 5 | 0 | 3 | 43 | 14.3 | 23 | 0 |
| Dec 10 | Dal | L | р | 1 | 0 | -3 | -3.0 | -3 | 0 | 3 | 48 | 16.0 | 18 | 0 | Nov 1 | @ Cin | L | p | 1 | 0 | 3 | 3.0 | 3 | 0 | 1 | 19 | 19.0 | 19 | 0 |
| Dec 17 | Phi | L | р | 1 | 0 | 7 | 7.0 | 7 | 0 | 5 | 100 | 20.0 | 24 | 0 | Nov 8 | Chi | W | p | 3 | 2 | 49 | 16.3 | 21 | 0 | 1 | 14 | 14.0 | 14 | 0 |
| Dec 24 | @ Ari | L | IA | | | | | | | | | | | | Nov 12 | Ind | L | S | 1 | 0 | 2 | 2.0 | 2 | 0 | 0 | 0 | - | 0 | 0 |
| Dec 31 | Was | W | р | 5 | 3 | 31 | 6.2 | 17 | 0 | 0 | 0 | - | - | 0 | Nov 22 | @ Bal | W | р | 0 | 2 | 0 | - | 0 | 0 | 0 | 0 | - | 0 | 0 |
| Totals | | 4-10 | 8/0 | 18 | 9 | 99 | 5.5 | 25 | 0 | 14 | 271 | 19.4 | 40 | 0 | Nov 29 | @ Ind | W | р | 4 | 1 | 52 | 13.0 | 17 | 0 | 0 | 0 | - | 0 | 0 |
| | | | | | | | | | | | | | | | Dec 6 | Cle | L | p | 0 | 2 | 0 | - | 0 | 0 | 0 | 0 | - | 0 | 0 |
| | | | | | | | | | | | | | | | Dec 13 | @ Jax | W | p | 2 | 0 | 13 | 6.5 | 13 | 0 | 0 | 0 | - | 0 | 0 |
| | | | | | | | | | | | | | | | Dec 20 | Det | | | | | | | | | | | | | |
| | | | | | | | | | | | | | | | Dec 27 | @ GB | | | | | | | | | | | | | |
| | | | | | | | | | | | | | | | Jan 3 | @ Hou | • • | 40'0 | | 40 | 000 | | | • | ,- | 0== | 46.5 | | |
| | | | | | | | | | | | | | | | Totals | | 9-4 | 13/3 | 23 | 10 | 208 | 9.0 | 40 | 0 | 15 | 275 | 18.3 | 30 | 0 |
| | | | | | | | | | | | | | | | | | | | | | | | | | | | | | |

| | | | | KALI | F RAY | MONE | o's Ni | FL STA | TISTIC | S | | | | |
|---------------|------------|-----|----|---------|-------|------------|-----------|--------|----------|------------|------|-----------|-----|--|
| REGU | LAR SEASON | | | | REC | EIVING | | | | RUSH | ING | | | |
| Year | Team | GP | GS | No | Yds | Avg | Lg | TD | Att | Yds | Avg | Lg | TD | |
| 2016 | Denver | 4 | 0 | 0 | 0 | - | 0 | 0 | 0 | 0 | - | 0 | 0 | |
| 2017 | NYJ/NYG | 8 | 0 | 1 | 12 | 12.0 | 12 | 0 | 1 | -1 | -1.0 | -1 | 0 | |
| 2018 | Tenn/NYG | | | | Pi | ractice So | quad | | | | | | | |
| 2019 | Tennessee | 8 | 1 | 9 | 170 | 18.9 | 52 | 1 | 1 | -5 | -5.0 | -5 | 0 | |
| 2020 | Tennessee | 13 | 3 | 9 | 187 | 20.8 | 61 | 0 | 1 | -3 | -3.0 | -3 | 0 | |
| NFL T | otals | 33 | 4 | 19 | 369 | 19.4 | 61 | 1 | 3 | -9 | -3.0 | -1 | 0 | |
| | | | | | | | | | | | | | | |
| | LAR SEASON | | | JNT RET | | | | | CKOFF RE | | | | | |
| Year | Team | No | FC | Yds | Avg | Lg | TD | No | Yds | Avg | Lg | TD | | |
| 2016 | Denver | 11 | 9 | 111 | 10.1 | 25 | 0 | 6 | 137 | 22.8 | 40 | 0 | | |
| 2017 | NYJ/NYG | 18 | 9 | 99 | 5.5 | 25 | 0 | 14 | 271 | 19.4 | 40 | 0 | | |
| 2018 | Tenn/NYG | | | | | ractice So | quad | | | | | | | |
| 2019 | Tennessee | 4 | 7 | 45 | 11.3 | 14 | 0 | 18 | 403 | 22.4 | 45 | 0 | | |
| 2020 | Tennessee | 23 | 10 | 208 | 9.0 | 40 | 0 | 15 | 275 | 18.3 | 30 | 0 | | |
| NFL T | otals | 56 | 35 | 463 | 8.3 | 40 | 0 | 53 | 1,086 | 20.5 | 45 | 0 | | |
| DI AV | 2550 | | | | DE01 | | | | | DUGU | | | | |
| PLAY | | 0.0 | | I | _ | EIVING | | TD | 1 | RUSH | | | | |
| <u>Year</u> | Team | GP_ | GS | No | Yds | Avg | Lg 454 | TD_ | Att | <u>Yds</u> | Avg | <u>Lg</u> | TD_ | |
| 2019 NEL T | Tennessee | 2 | 0 | 1 | 45 | 45.0 | 45t | 11 | 0 | 0 0 | - | 0 | 0 | |
| NFL T | otais | 2 | U | 1 1 | 45 | 45.0 | 45t | 1 | 0 | U | - | U | U | |
| PLAY | OFFS | | Pl | JNT RET | URNS | | | KIC | CKOFF RE | TURNS | | | | |
| Year | Team | No | FC | Yds | Avg | Lg | TD | No | Yds | Avg | Lg | TD | | |
| 2019 | Tennessee | 1 | 2 | 9 | 9.0 | 9 | 0 | 4 | 68 | 17.0 | 22 | 0 | | |
| NFL T | otals | 1 | 2 | 9 | 9.0 | 9 | 0 | 4 | 68 | 17.0 | 22 | 0 | | |
| | | | | | | | | | | | | | | |

Single-Game Highs

Receptions - 3 (Twice, last vs. Houston 10/18/20) Receiving Yards - 118 at Minnesota (9/27/20)

Long Reception - 61 at Minnesota (9/27/20)

Touchdown Receptions - 1 at Indianapolis (12/1/19)

Kickoff Returns - 5 vs. Philadelphia (12/17/17)

Kick Return Yards - 113 at Kansas City (12/25/16)

Kickoff Return Long - 45 vs. Tampa Bay (10/27/19)

Punt Returns - 5 vs. Washington (12/31/17)

Punt Return Yards - 52 at Indianapolis (11/29/20)

Punt Return Long - 40 vs. Buffalo (10/13/20)

Additional Statistics

Special Teams Tackles - 4 (2019), 1 (2020)

Misc. Tackles - 1 (2020)

Playoff Single-Game Highs

Receptions - 1 at Baltimore (1/11/20)

Receiving Yards - 45 at Baltimore (1/11/20)

Long Reception - 45t at Baltimore (1/11/20)

Touchdown Receptions - 1 at Baltimore (1/11/20)

Kickoff Returns - 3 at Kansas City (1/19/20)

Kick Return Yards - 61 at Kansas City (1/19/20)

Kickoff Return Long - 22 at Kansas City (1/19/20)

Punt Returns - 1 at Kansas City (1/19/20)

Punt Return Yards - 9 at Kansas City (1/19/20)

Punt Return Long - 9 at Kansas City (1/19/20)



FOR ROBERSON

OUTSIDE LINEBACKER • 6'3" • 250 LBS • COLLEGE: SAM HOUSTON STATE ACQUIRED: FREE AGENT - 2019 • NFL EXPERIENCE (NFL/TITANS): 2/2

HOMETOWN: SAN ANTONIO, TEXAS

GAMES PLAYED/GAMES STARTED: 10/1 (PLAYOFFS: 3/0)

PRO: The Titans signed Derick Roberson as a rookie free agent following the 2019 NFL Draft. The 6-foot-3-inch, 250-pounder appeared in six games, including all three postseason contests as a rookie in 2019 and posted three sacks. He appeared in 32 games over three seasons at Sam Houston State after transferring from Texas following his redshirt freshman campaign. Roberson led the FCS and tied a single-season school record with 15 sacks as a senior. During his college career, Roberson posted 129 tackles, 25 sacks, eight passes defensed and eight forced fumbles.

CAREER HIGHLIGHTS:

 In 2019, Roberson played as a reserve outside linebacker in three regular season games as a rookie and collected three sacks, including two of Drew Brees.

TITANS TIDBITS:

- · Roberson enjoys painting on and designing sneakers and cleats.
- Roberson is unsure how many tattoos he has at this point, but he has drawn and designed some of the ones he has inked on his body.

CAREER TRANSACTIONS:

- The San Antonio, Texas, native was signed by the Titans as a rookie free agent on May 10, 2019.
- Waived by the Titans on Aug. 31, 2019 and signed to the team's practice squad a day later.
- Signed by the Titans to their active roster from the practice squad on Oct. 19, 2019.
- Waived by the Titans on Oct. 22, 2019 and signed to the team's practice squad two days later.
- Signed by the Titans to their active roster from the practice squad on Nov. 26, 2019.

SEASON RECAPS:

2020 (7/1): Has tied for the team lead in quarterback pressures once at 2020 (at BAL). Has led the team in special teams tackles once in 2020 (at IND). Made his first career NFL start at Baltimore (11/22/20).

- At Denver (9/14), was inactive.
- · Against Jacksonville (9/20), was inactive.
- At Minnesota (9/27), was inactive.
- Against Buffalo (10/13), was inactive.
- Against Houston (10/18), made his season debut as a reserve at outside linebacker.
- Against Pittsburgh (10/25), was inactive.
- At Cincinnati (11/1), was inactive.
- Against Chicago (11/8), returned to the lineup as a reserve at outside linebacker and tallied three tackles, a quarterback pressure and a pass defensed. Notched a special teams tackle on coverage units. Batted down a pass intended at the line of scrimmage that was intended for Darnell Mooney late in the third quarter.
- Against Indianapolis (11/12), played as a reserve at outside linebacker.
- At Baltimore (11/22), made his first career start at outside linebacker and totaled a tackle and a quarterback pressure.
- At Indianapolis (11/29), saw action as a reserve at outside linebacker and recorded a quarterback pressure. Led the team with two special teams tackles on coverage units.
- Against Cleveland (12/6), played as a reserve at outside linebacker and tallied a tackle.
- At Jacksonville (12/13), saw action as a reserve at outside linebacker.

2019 (3/0, 3/0): Saw action as a reserve in three games during his rookie campaign and collected four tackles, including three sacks. Notched a special teams tackle on coverage units. Was inactive for three games. Spent the first six weeks on the Titans' practice squad before being elevated to the active roster in Week 7. Spent Weeks 8-12 on the practice squad before being signed to the active roster prior to Week 13. Played in all three postseason contests and posted two tackles, three quarterback pressures, a stop for loss and two special teams tackles. Led or tied for the team lead in sacks twice in 2019 (vs. NO, at HOU). Tied for the team lead in quarterback pressures once in 2019 (at KC). Tied for the team lead in special teams tackles twice in 2019 (vs. HOU, at KC). Played in his first career NFL contest against Houston (12/15/19).

- Against Houston (12/15), made his NFL debut as a reserve on special teams and collected a tackle on coverage units.
- Against New Orleans (12/22), played as a reserve at outside linebacker and produced two sacks. Collected his first career sack by dropping Drew Brees for a seven-yard loss on third-and-18 in the first quarter. Shot up the middle and sacked Brees for an eight-yard loss on third-and-10 in the final quarter. Became the first Titans rookie with two or more sacks in a game since linebacker Avery Williamson accomplished the feat as a rookie against the Pittsburgh Steelers on Nov. 17, 2014.
- At Houston (12/29), saw action as a reserve at outside linebacker and recorded two tackles, including a sack. Halted a Texans' first quarter drive by sacking A.J. McCarron for an eight-yard loss on third-and-four.
- At New England (1/4), played as a reserve at outside linebacker in his postseason debut and posted a tackle for loss. Halted a Patriots' drive by stuffing James White for a four-yard loss on a third-and-15 screen pass in the third quarter.
- At Baltimore (1/11), saw action as a reserve at outside linebacker and recorded a tackle and a guarterback pressure.
- At Kansas City (1/19), played as a reserve at outside linebacker and registered two quarterback pressures. Tied for the team lead with two special teams tackles on coverage units.

COLLEGE:

- As a senior (2018), appeared in 11 games with seven starts at Sam Houston State and recorded 68 tackles, 20.5 tackles for loss, 15 sacks, two passes defensed and five forced fumbles.
- As a junior (2017), started 13 contests for Sam Houston State and tallied 40 tackles, eight tackles for loss, 4.5 sacks, five passes defensed, one interception and one forced fumble.
- As a sophomore (2016), saw action in eight games for Sam Houston State after transferring from Texas following the 2015 season. Totaled 15 tackles, 3.5 sacks, one pass defensed and one forced fumble.
- As a redshirt freshman (2015), appeared in 10 games at Texas and registered six tackles, two sacks and one forced fumble.
- Redshirted at Texas in 2014.

- Attended Brennan (Texas) High School where he was named 4A Defensive Player of the Year and First-Team All-State by the Associated Press as a senior.
- Chosen as the All-Area Defensive Player of the Year by San Antonio Express-News. Ranked as the No. 9 defensive end and No. 57 overall player by Scout.com and as the No. 8 defensive end and No. 78 overall player by ESPN.
- Tallied 111 tackles, 39 tackles for loss, 20 sacks, four passes defensed, one forced fumble and three fumble recoveries as a senior.
- Follow Roberson on Twitter @DerickJRoberson.

• Born Derick Roberson on Nov. 15, 1995 in San Antonio, Texas.

| 2019 161 | nessee ' | Titans | | | | | | | | | | | | | | | | | 2020 Te | nnessee 1 | Titans | | | | | | | | | | | | | | | | |
|----------|----------|----------|-----|-------|-------|-----|-----|-------|-----|-----|------|-------|----|----|------|--------|-------|-----|---------|-----------|--------|-----|-------|--------|------|-----|-------|-----|-----|-------|------|-------|----|----|-----|-----|-----|
| Date | Opp | W/L | P/S | Tot S | olo A | sst | Sk | - Yds | QBP | TFL | Int- | Yds - | TD | PD | FF I | FR - ۱ | Yds S | SpT | Date | Орр | | P/S | Tot S | Solo A | Asst | Sk | - Yds | QBP | TFL | . Int | - Yd | s -TC | PD | FF | FR- | /ds | SpT |
| Sept 8 | @ Cle | W | PS | | | | | | | | | | | | | | | | Sept 14 | @ Den | | IA | | | | | | | | | | | | | | | |
| Sept 15 | Ind | LF | PS | | | | | | | | | | | | | | | | Sept 20 | Jax | W | IA | | | | | | | | | | | | | | | |
| Sept 19 | @ Jax | LF | PS | | | | | | | | | | | | | | | | Sept 27 | @ Min | W | IA | | | | | | | | | | | | | | | |
| Sept 29 | @ Atl | W | PS | | | | | | | | | | | | | | | | Oct 13 | Buf | W | IA | | | | | | | | | | | | | | | |
| Oct 6 | Buf | LF | PS | | | | | | | | | | | | | | | | Oct 18 | Hou | W | р | 0 | 0 | 0 | 0.0 | 0.0 | 0 | 0 | 0 |) (| 0 (| 0 | 0 | 0 | 0 | 0 |
| Oct 13 | @ Den | LF | PS | | | | | | | | | | | | | | | | Oct 25 | Pit | L | ΙÀ | | | | | | | | | | | | | | | |
| Oct 20 | LAC | W | IA | | | | | | | | | | | | | | | | Nov 1 | @ Cin | L | IA | | | | | | | | | | | | | | | |
| Oct 27 | TB | W | PS | | | | | | | | | | | | | | | | Nov 8 | Chi | W | р | 3 | 2 | 1 | 0.0 | 0.0 | 1 | 0 | 0 |) (| 0 (| 1 | 0 | 0 | 0 | 1 |
| Nov 3 | @ Car | LF | PS | | | | | | | | | | | | | | | | Nov 12 | Ind | L | p | 0 | 0 | 0 | 0.0 | 0.0 | 0 | 0 | 0 | j (| 0 (| 0 | 0 | 0 | 0 | 0 |
| Nov 10 | KC | W | PS | | | | | | | | | | | | | | | | Nov 22 | @ Bal | W | Š | 1 | 1 | 0 | 0.0 | 0.0 | 1 | 0 | 0 |) (| 0 (| 0 | 0 | 0 | 0 | 0 |
| Nov 24 | Jax | W | PS | | | | | | | | | | | | | | | | Nov 29 | @ Ind | W | р | 0 | 0 | 0 | 0.0 | 0.0 | 1 | 0 | 0 | , (| 0 (| 0 | 0 | 0 | 0 | 2 |
| Dec 1 | @ Ind | W | IA | | | | | | | | | | | | | | | | Dec 6 | Cle | L | р | 1 | 1 | 0 | 0.0 | 0.0 | 0 | 0 | 0 | , (| 0 (| 0 | 0 | 0 | 0 | 0 |
| Dec 8 | @ Oak | W | IA | | | | | | | | | | | | | | | | Dec 13 | @ Jax | W | р | 0 | 0 | 0 | 0.0 | 0.0 | 0 | 0 | 0 | , (| 0 (| 0 | 0 | 0 | 0 | 0 |
| Dec 15 | Hou | L | p | 0 | 0 | 0 | 0.0 | 0.0 | 0 | 0 | 0 | 0 | 0 | 0 | 0 | 0 | 0 | 1 | Dec 20 | Det | | | | | | | | | | | | | | | | | |
| Dec 22 | NO | L | p | 2 | 2 | 0 | 2.0 | 15.0 | 0 | 0 | 0 | 0 | 0 | 0 | 0 | 0 | 0 | 0 | Dec 27 | @ GB | | | | | | | | | | | | | | | | | |
| Dec 29 | @ Hou | W | р | 2 | 2 | 0 | 1.0 | 8.0 | 0 | 0 | 0 | 0 | 0 | 0 | 0 | 0 | 0 | 0 | Jan 3 | @ Hou | | | | | | | | | | | | | | | | | |
| Totals | | 9-7 | 3/0 | 4 | 4 | 0 | 3.0 | 23.0 | 0 | 0 | 0 | 0 | 0 | 0 | 0 | 0 | 0 | 1 | Totals | | 9-4 | 7/1 | 5 | 4 | 1 | 0.0 | 0.0 | 3 | 0 | 0 | 1 1 | 0 0 | 1 | 0 | 0 | 0 | 3 |
| Playoffs | | | | | | | | | | | | | | | | | | | | | | | | | | | | | | | | | | | | | |
| Jan 4 | @ NE | W | p | 1 | 1 | 0 | 0.0 | 0.0 | 0 | 1 | 0 | 0 | 0 | 0 | 0 | 0 | 0 | 0 | | | | | | | | | | | | | | | | | | | |
| Jan 11 | @ Bal | W | p | 1 | 1 | 0 | 0.0 | 0.0 | 1 | 0 | 0 | 0 | 0 | 0 | 0 | 0 | 0 | 0 | 1 | | | | | | | | | | | | | | | | | | |
| Jan 19 | @ KC | L 2-1 | р | 0 | 0 | 0 | 0.0 | 0.0 | 2 | 0 | 0 | 0 | 0 | 0 | 0 | 0 | 0 | 2 | 1 | | | | | | | | | | | | | | | | | | |

| | | | | D | ERIC | K R | OBE | RSC | N'S | NFL | . ST | ATIS | TIC | S | | | | | |
|---------|------------|----|----|-----|-------|------|-----|------|-----|-----|------|------|-------|----|----|------|-------|-----|-----|
| REGU | LAR SEASON | I | | TAC | KLES | | | | | | INT | ERCE | PTIOI | NS | | FUN | /IBLE | S | |
| Year | Team | GP | GS | Tot | Solo | Asst | Sk | Yds | QBP | TFL | No | Yds | Lg | TD | PD | FF | FR | Yds | SpT |
| 2019 | Tennessee | 3 | 0 | 4 | 4 | 0 | 3.0 | 23.0 | 0 | 0 | 0 | 0 | Ö | 0 | 0 | 0 | 0 | 0 | 1 |
| 2020 | Tennessee | 7 | 1 | 5 | 4 | 1 | 0.0 | 0.0 | 3 | 0 | 0 | 0 | 0 | 0 | 1 | 0 | 0 | 0 | 0 |
| NFL T | otals | 10 | 1 | 9 | 8 | 1 | 3.0 | 23.0 | 3 | 0 | 0 | 0 | 0 | 0 | 1 | 0 | 0 | 0 | 0 |
| PLAY | OFFS | | | TΔC | CKLES | | | | | | INT | ERCE | ΡΤΙΟΙ | NS | | FUN | /IBLE | s | |
| Year | Team | GP | GS | Tot | | Asst | Sk | Yds | QBP | TFL | No | Yds | La | TD | PD | l FF | FR | Yds | SpT |
| 2019 | Tennessee | 3 | 0 | 2 | 2 | 0 | 0.0 | 0.0 | 3 | 1 | 0 | 0 | 0 | 0 | 0 | 0 | 0 | 0 | 2 |
| NFL T | otals | 3 | 0 | 2 | 2 | 0 | 0.0 | 0.0 | 3 | 1 | 0 | 0 | 0 | 0 | 0 | 0 | 0 | 0 | 2 |
| 141 - 1 | otaio | 9 | • | _ | _ | • | 0.0 | 0.0 | • | | _ | • | • | • | • | | • | • | _ |

Single-Game Highs

Tackles - 2 (Twice, last at Houston 12/29/19) Sacks - 2 vs. New Orleans (12/22/19)

Pass Defensed - 1 vs. Chicago (11/8/20)

Special Teams Tackles - 2 at Indianapolis (11/29/20)


Playoff Single-Game Highs

Tackles - 1 (Twice, last at Baltimore 1/11/20)

Tackles For Loss - 1 at New England (1/4/20)

Quarterback Pressures - 2 at Kansas City (1/19/20)

Special Teams Tackles - 2 at Kansas City (1/19/20)



SAFFOLD III

GUARD • 6'S" • 325 LBS • COLLEGE: INDIANA
ACQUIRED: UNRESTRICTED FREE AGENT (LOS ANGELES RAMS) - 2019
NFL EXPERIENCE (NFL/TITANS): 11/2 • HOMETOWN: BEDFORD, OHIO
GAMES PLAYED/GAMES STARTED: 142/139 (PLAYOFFS: 7/7)

2019

PRO: The Titans signed Rodger Saffold III early in the 2019 free agency period to bring veteran leadership and experience to the interior of the offensive front. The 6-foot-5-inch, 325-pounder was originally selected by the St. Louis Rams in the second round (33rd overall) of the 2010 NFL Draft. The Indiana University product is a versatile player, having started contests at both guard and both tackle spots in his NFL career.

CAREER HIGHLIGHTS:

- In 2019, Saffold started all 16 games and all three postseason contests at left guard for the second consecutive season and in his first season with the Titans. Helped open holes for Derrick Henry to lead the NFL with 1,540 rushing yards in 2019.
- In 2018, Saffold started all 16 games for the Rams and all three postseason contests on L.A.'s march to Super Bowl LIII. He helped open holes for Todd Gurley II to gain 1,251 rushing yards and 17 touchdowns on the ground.
- In 2017, Saffold started 15 games at left guard and blocked for Todd Gurley's 1,305-yard rushing campaign that included 13 rushing scores.
- In 2010, Saffold was named All-Rookie by Pro Football Weekly and the Pro Football Writers of America after finishing the season as the only NFL rookie to start all of his team's games at left tackle.

TITANS TIDBITS:

- Saffold is the owner of competitive "Call of Duty" and "Fortnite" teams called Rise Nation. He invested in the video game industry in April 2014.
- His father, Rodger II, played football at the University of lowa in the mid-1970s
- Rodger and his wife Asia grew up on the same street as eight-year olds in Ohio. The childhood friend's romance didn't begin until quite awhile later when the two re-connected on Facebook during Saffold's second-year with the Rams.

CAREER TRANSACTIONS:

- A native of Bedford, Ohio, Saffold was selected by the St. Louis Rams in the second round (33rd overall) of the 2010 NFL Draft.
- Signed by the Titans as an unrestricted free agent on March 15, 2019.

SEASON RECAPS:

2020 (12/12 - Tennessee):

- At Denver (9/14), started at left guard and was a part of an offensive front that allowed the Titans to amass 377 total yards. Member of a line that allowed just one sack on 43 pass attempts.
- Against Jacksonville (9/20), started at left guard and helped the offense post 354 total yards.
- At Minnesota (9/27), started at left guard and was a member of an offensive front that allowed the Titans to collect 134 yards on the ground.
- Against Buffalo (10/13), started at left guard and was a part of an offensive line that blocked for Titans' rushers to gain 139 yards on the ground while not allowing a sack on 28 pass attempts.
- Against Houston (10/18), started at left guard and helped the offense become the first unit in NFL history to have a passer reach 350 yards (364 by Ryan Tannehill) and a rusher reach 200 yards (212 by Derrick Henry) in a game.
- Against Pittsburgh (10/25), started at left guard.
- At Cincinnati (11/1), started at left guard and blocked for Titans' rushers to gain 218 yards on 29 carries.
- Against Chicago (11/8), started at left guard but left the game in the second quarter with an injury.

- Against Indianapolis (11/12), started at left guard and helped open holes for Titans' ball carriers to gain 157 rushing yards on 32 carries (4.9 avg.). Left the game on two occasions with an injury.
- At Baltimore (11/22), was inactive.
- At Indianapolis (11/29), started at left guard and blocked for Titans' rushers to gain 229 yards on 45 carries. Member of an offensive front that allowed just one sack on 22 pass attempts.
- · Against Cleveland (12/6), started at left guard.
- At Jacksonville (12/13), started at left guard and helped open holes for Titans' rushers to gain 249 yards on the ground, including a 215-yard performace by Derrick Henry.

2019 (16/16, 3/3 - Tennessee): Started all 16 games at left guard in his first season with the Titans and helped Derrick Henry lead the NFL with 1,540 rushing yards. Started all three postseason contests at left guard.

- At Cleveland (9/8), started at left guard in his Titans debut and opened holes for Titans' ball carriers to gain 123 yards on the ground.
- At Atlanta (9/29), started at left guard and was a part of an offensive front that did not allow a sack on 27 pass attempts, while opening holes for Titans' ball carriers to gain 138 yards on the ground.
- Against L.A. Chargers (10/20), started at left guard and helped the offense amass 403 total yards.
- Against Kansas City (11/10), started at left guard and helped open holes for Titans' rushers to gain 225 yards on the ground.
- Against Jacksonville (11/24), started at left guard and blocked for Titans' ball carriers to gain 219 rushing yards.
- At Indianapolis (12/1), started at left guard and helped open holes for Derrick Henry to collect 149 rushing yards on 26 carries.
- At Oakland (12/8), started at left guard and was a part of an offensive front that blocked for Titans' ball carriers to gain 161 yards on the ground, while also not allowing a sack on 27 pass attempts.
- Against Houston (12/15), started at left guard and was a member of an offensive line that opened holes for Titans' rushers to gain 163 yards on the ground.
- Against New Orleans (12/22), started at left guard and helped the Titans amass 149 rushing yards on 26 carries.
- At Houston (12/29), started at left guard and was a part of an offensive front that blocked for Derrick Henry to amass 211 yards on the ground and become the NFL's leading rusher in 2019.
- At New England (1/4), started at left guard and was a member of an offensive front that opened holes for Derrick Henry to collect 182 yards on the ground.
- At Baltimore (1/11), started at left guard and was a part of an offensive line that blocked for Derrick Henry to collect a franchise postseason record 195 rushing yards.

2018 (16/16, 3/3 - Los Angeles Rams): Started all 16 regular season games and all three postseason contests at left guard. Was a member of an offensive front that blocked for the NFL's second ranked offense, including the third ranked ground game and fifth ranked passing attack.

- Against Arizona (9/16), started at left guard in his 100th career game and helped open holes for Todd Gurley II's three rushing touchdowns.
- Against Minnesota (9/27), played in all 55 offensive plays at left guard and helped the offense total 556 yards.
- At Denver (10/14), started at left guard and helped paved the way for Todd Gurley II to set a new career-high in rushing yards with 208 yards.
- Against Green Bay (10/28), appeared in all 78 offensive plays and blocked for Todd Gurley II to gain 195 yards from scrimmage.
- At New Orleans (11/4), started at left guard and played all 60 offensive

plays and helped give Jared Goff time to throw for 391 yards and three touchdowns.

- Against Dallas (1/12), appeared in all 79 offensive plays and paved the way for Todd Gurley II to rush for 115 yards and one touchdown in the Divisional Round.
- At New Orleans (1/20), started at left guard and played all 69 offensive plays and protected Jared Goff to throw for 297 yards.
- Against New England in Super Bowl LIII (2/3), started at left guard and played all 65 offensive snaps.

2017 (15/15, 1/1 - Los Angeles Rams): Started 15 games at left guard plus one playoff start. Played a key role on the top-ranked scoring team in the league. Did not play in the regular season finale.

- At Dallas (10/1), played all 69 offensive snaps and paved the way for 168 total rushing yards.
- Against Arizona (10/22), played all 80 offensive snaps and opened running lanes for Todd Gurley II who notched his fourth 100-plus yard rushing game of the season.
- Against Houston (11/12), allowed Jared Goff to have time in the pocket to throw for a career-high 355 yards.
- At Tennessee (12/24), helped protect Jared Goff who recorded 301 passing yards and four touchdowns.
- Against Atlanta (1/6), made first-career postseason start at left guard in the Wild Card matchup. Helped give Jared Goff time to throw for 259 yards and one touchdown.

2016 (15/15 - Los Angeles Rams): Started 15 games at various positions along the line including left guard, left tackle, and right tackle. Started 12 games at left guard, two games at left tackle and the regular season finale at right tackle. Was inactive for one contest.

- At Tampa Bay (9/25), started at left guard and opened up running lanes for Todd Gurley to rush for two touchdowns.
- At New Orleans (11/27), started at left tackle for the first time since late in the 2012 campaign. Left the game in the second quarter and did not return.

2015 (5/5 - St. Louis): Started the first five games of the season at right guard before being placed on injured reserve on Oct. 15.

 At Arizona (10/4), part of an offensive line that helped produce 164 rushing yards.

2014 (16/16 - St. Louis): Started 16 games. Started 13 games at left guard and three contests at right guard. Saw action at both tackle positions.
Against Dallas (9/21), started at left guard and helped block for an offense that produced 448 total yards.

- Against Denver (11/16), started at left guard and helped block for the offense to register a 100-yard rusher and 100-yard receiver.
- Against Oakland (11/30), started at left guard and was a member of an offensive front that helped the offense score 38 points in the first half, which is tied for second-most in franchise history.

2013 (12/9 - St. Louis): Played in 12 games with nine starts. Started three games at right tackle, five at right guard and one at left tackle. Was inactive for four games.

- Against Arizona (9/8), started at right tackle and was a part of an offensive line that helped block for Sam Bradford allowing him to throw for 299 yards and two touchdowns.
- At Indianapolis (11/10), marked his first career start at right guard. Helped block for the Rams' backs to run for 140 yards, the team's third straight 100 yard rushing game.
- Against Chicago (11/24), started at right guard and was a part of an offensive line that helped block for the Rams rushing corps to run for 258 yards, the team's highest single game total of the season.
- Against Tampa Bay (12/22), started at right guard and moved to left tackle for Jake Long who left in the first quarter with an injury. Helped block for two rushing touchdowns.

2012 (10/10 - St. Louis): Started 10 games at left tackle, including the final eight contests of the season. Helped Steven Jackson reach 1,000 yards for the eighth-straight season. Was inactive for six games.

- At San Francisco (11/11), started at left tackle and helped the Rams put up 458 total yards on offense.
- At Arizona (11/25), started at left tackle and helped Steven Jackson notch 139 yards on the ground.
- At Seattle (12/30), started at left tackle and was a part of an offensive line

that allowed zero sacks.

2011 (9/9 - St. Louis): Started all nine games he played at left tackle from Weeks 1-10. Placed on injured reserve on Nov. 19 missing the final seven games of the campaign.

2010 (16/16 - St. Louis): Named All-Rookie by Pro Football Weekly and the Pro Football Writers of America. Finished the season as the only NFL rookie to start all of his team's games at left tackle. Allowed only three sacks in 590 pass attempts and was a part of an offensive line that helped Steven Jackson surpass the 1,000-yard mark for a sixth consecutive year.

COLLEGE:

- Started 41 of 42 games at Indiana. Never left the starting lineup after sliding in at left tackle midway through his true freshman campaign. While in the starting lineup the Hoosiers rushed over 100 yards in 29 games. In his last two seasons, registered 171 knockdowns and 20 touchdownresulting blocks.
- As a senior (2009), named a team captain and started all 12 games at left tackle. Selected second team All-Big Ten by the conference coaches and named honorable mention by the league's media. Anchored an offensive line that allowed just 16 sacks on the season, a total that ranked second in the Big Ten and shared 28th nationally. The front five surrendered one sack per 27.5 pass attempts, which ranked second in the Big Ten. Saffold allowed just one sack on the year. Hoosiers rushed for over 180 yards on four occasions, including 197 yards at No. 23 Michigan and 196 yards against Purdue.
- As a junior (2008), started 10 games at left tackle. Battled a back injury the entire season and missed two games with a knee injury. The Hoosiers broke the 2,000-yard rushing mark (2,003) for the second straight year, the first time since 2000 and 2001 an Indiana team produced back-to-back 2,000-yard rushing seasons. Indiana averaged 4.5 yards per carry and posted 19 rushing scores, its best numbers since 2001. The team rushed for over 250 yards four times with a season-best 297 yards in the season-opening win over Western Kentucky.
- As a sophomore (2007), started all 13 games at left tackle. Helped the Hoosiers average 157.4 yards per game on the ground and 393.8 yards of total offense, the highest averages in each category since 2001. The Hoosiers also set a new school record with 412 points and finished second in school history averaging 31.7 points per game. A key component of an Indiana rushing attack that went over 100 yards nine times and over 200 yards five times.
- As a freshman (2006), played in seven games starting six times. Started at left tackle for six straight contests, beginning with the Hoosiers' game against Wisconsin. In those six starts, the Hoosier running game topped 100 yards five times and averaged 138.5 per contest.
- Graduated in May 2010 with a public affairs management degree from Indiana.

- Was a two-way lineman at Bedford (Ohio) High School and was rated a two-star prospect by Rivals.com.
- As a senior, earned first team All-Lake Erie League, All-District and honorable mention All-State honors after recording 18 tackles as a defensive end and notching a 94-percent blocking efficiency on the offensive front. Also played in 2006 Ohio North-South All-Star game.
- Follow Saffold on Twitter at @Rodger_Saffold.
- Follow Saffold on Instagram at @rsaff76.
- Born Rodger P. Saffold III on June 6, 1988 in Bedford, Ohio.

RODGER SAFFOLD'S NFL STATISTICS

| REGU | LAR SEASON | | | |
|--------|----------------|-----|-----|---|
| Year | Team | GP | GS | |
| 2010 | St. Louis Rams | 16 | 16 | |
| 2011 | St. Louis Rams | 9 | 9 | |
| 2012 | St. Louis Rams | 10 | 10 | |
| 2013 | St. Louis Rams | 12 | 9 | |
| 2014 | St. Louis Rams | 16 | 16 | |
| 2015 | St. Louis Rams | 5 | 5 | |
| 2016 | L.A. Rams | 15 | 15 | |
| 2017 | L.A. Rams | 15 | 15 | |
| 2018 | L.A. Rams | 16 | 16 | |
| 2019 | Tennessee | 16 | 16 | |
| 2020 | Tennessee | 12 | 12 | _ |
| NFL To | otals | 142 | 139 | |

PLAYOFFS

| Year | Team | GP | GS | |
|-------|-----------|----|----|--|
| 2017 | L.A. Rams | 1 | 1 | |
| 2018 | L.A. Rams | 3 | 3 | |
| 2019 | Tennessee | 3 | 3 | |
| NFI T | otals | 7 | 7 | |

Starts Breakdown:

2010 - LT 16; 2011 - LT 9; 2012 - LT 10; 2013 - RT 3, RG 5, LT 1; 2014 - LG 13, RG 3; 2015 - RG 5; 2016 - LG 12, LT 2, RT 1; 2017 - LG 15 (Playoffs - LG 1); 2018 - LG 16 (Playoffs - LG 3); 2019 - LG 16

Additional Career Statistics

Misc. Tackles - 1 (2011), 1 (2013), 2 (2014), 1 (2015), 1 (2016)

Fumble Recoveries - 1 (2012), 1 (2019)



JEFFERY SIMMONS

DEFENSIVE TACKLE • 6'4" • 305 LBS • COLLEGE: MISSISSIPPI STATE ACQUIRED: 1ST ROUND - 2019 • NFL EXPERIENCE (NFL/TITANS): 2/2 HOMETOWN: MACON, MISS.

GAMES PLAYED/GAMES STARTED: 21/19 (PLAYOFFS: 3/0)



PRO: The Titans selected Jeffery Simmons with the 19th overall pick in the 2019 NFL Draft. Simmons began his rookie season on the non-football injury list due to a serious knee injury he suffered during training in February 2019. He missed the first six games of the season but was added to the 53-man roster in Week 7. He played a total of nine games (three starts) during the regular season and all three games in the playoffs. The 6-foot-4, 305-pound defensive lineman provides a rare blend of size, power and quickness. He was a first-team All-SEC selection as a sophomore and junior, adding second-team All-American as a junior. Following his junior season, he declared for the NFL Draft.

CAREER HIGHLIGHTS:

- As a rookie in 2019, Simmons totaled 40 tackles, two sacks, two tackles for loss, 14 quarterback pressures and one pass defensed in nine games (seven starts). He added four tackles, three quarterback pressures and a fumble recovery in three playoff contests.
- As a junior in 2018, Simmons was named first-team All-SEC and second-team All-American after totaling 63 tackles, 17 tackles for loss and two sacks. His 17 tackles for loss led the team, ranked fourth in the SEC and were the third-most in single-season school history.

TITANS TIDBITS:

- During college Simmons was a two-time member of the SEC Academic Honor Roll.
- Simmons' brother, Dylan Bradley, played football at Southern Miss and then spent time with the Minnesota Vikings. His uncle, Jason Hatcher, played 10 total seasons with the Dallas Cowboys and Washington Padskins
- Away from football, Simmons enjoys fishing and spending time outdoors.

CAREER TRANSACTIONS:

 The Macon, Miss., native was selected by the Titans in the first round (19th overall) of the 2019 NFL Draft.

SEASON RECAPS:

2020 (12/12): Ranks second on the club with three sacks and 14 quarterback pressures. Has led or tied for the team lead in sacks three times in 2020 (at MIN, vs. HOU, at IND). Has led or tied for the team lead in quarterback pressures seven times in 2020 (at MIN, vs. HOU, vs. PIT, at CIN, at BAL, at IND, vs. CLE). Has tied for the team lead in passes defensed once in 2020 (vs. IND).

- At Denver (9/14), started at defensive tackle and collected four tackles and a fumble recovery. Gave the Titans offense great field position by recovering a Melvin Gordon III fumble that was forced by Kevin Byard at the Broncos' 23-yard line early in the second quarter. Finished off the Titans' goal-line stand in the second quarter by stuffing Jake Butt for no gain on a short pass on fourth down.
- Against Jacksonville (9/20), started at defensive tackle and posted three tackles and a pass defensed. Sealed the victory by deflecting a Gardner Minshew II pass that was intercepted by Harold Landry III with 47 seconds remaining in the game.
- At Minnesota (9/27), started at defensive tackle and registered five tackles, including a sack and a team-best five quarterback pressures.
 Ended a Vikings' drive by dropping Kirk Cousins for a six-yard sack on third-and-eight in the first quarter.
- Against Buffalo (10/13), missed the game while on reserve/COVID-19.
- Against Houston (10/18), started at defensive tackle and produced six tackles, including a sack and two quarterback pressures. Teamed with

DaQuan Jones to stuff David Johnson for a one-yard loss on a rush off left tackle in the first quarter. Combined with Rashaan Evans to stuff David Johnson for no gain on a goalline rush in the second quarter. Halted a Texans' drive by dropping Deshaun Watson for a 12-yard sack on third-and-eight in the fourth quarter. Made a critical play by batting down a two-point conversion attempt intended to Randall Cobb that would have made it a two-score game late in the fourth quarter.

- Against Pittsburgh (10/25), started at defensive tackle and registered three tackles, a team-high two quarterback pressures and a pass defensed. Pounced on James Conner for a 10-yard loss after Ben Roethlisberger pitched him the ball in the first quarter. Stuffed Conner for no gain on a rush up the middle in the third stanza. Batted a Roethlisberger pass that was then intercepted by Jayon Brown late in the third quarter.
- At Cincinnati (11/1), started at defensive tackle and posted four tackles and a quarterback pressure.
- Against Chicago (11/8), named AFC Defensive Player of the Week after starting at defensive tackle and tallying three tackles, a forced fumble, a fumble recovery and a pass defensed. Forced a David Montgomery fumble that was scooped up by Desmond King II and returned 63 yards for a touchdown in the third quarter. Deflected a pass intended for Anthony Miller in the final stanza. Recovered a Miller fumble that was forced by Jayon Brown in the fourth quarter.
- Against Indianapolis (11/12), started at defensive tackle and collected two tackles and a pass defensed. Batted down a pass intended for Mo Alie-Cox in the second quarter.
- At Baltimore (11/22), started at defensive tackle and totaled three tackles and a quarterback pressure.
- At Indianapolis (11/29), started at defensive tackle and recorded four tackles, a sack, two quarterback pressures and a pass defensed. Halted a Colts' drive by dropping Philip Rivers for a six-yard sack on third-and-six in the third quarter. Batted down a pass intended for T.Y. Hilton late in the third stanza. Stuffed Nyheim Hines for no gain on a rush up the middle late in the fourth quarter.
- Against Cleveland (12/6), started at defensive tackle and tallied a careerhigh seven tackles with a quarterback pressure. Combined with David Long Jr. to stuff Nick Chubb for no gain on a rush off left guard in the first quarter. Teamed with Rashaan Evans to stonewall Kareem Hunt for a oneyard loss on a rush up the middle in the opening stanza. Stopped Hunt for no gain on a rush off right tackle in the second quarter.
- At Jacksonville (12/13), started at defensive tackle and notched a tackle.

2019 (9/7, 3/0): Played in nine games with seven starts during his rookie campaign and collected 40 tackles, two sacks, 14 quarterback pressures, two tackles for loss and a pass defensed. Spent the first six weeks of the season on the non-football injury list. Saw action in all three postseason contests and notched four tackles, three quarterback pressures and a fumble recovery. Led or tied for the team lead in sacks twice (vs. LAC, at OAK). Tied for the team lead in quarterback pressures once (at HOU). Saw action in his first career game and registered his first career sack against the L.A. Chargers (10/20/19). Made his first career start against Tampa Bay (10/27/19).

- Against L.A. Chargers (10/20), made his NFL debut as a reserve at defensive end and posted six tackles, including a sack, a stop for loss and two quarterback pressures. Teamed with Harold Landry to stonewall Melvin Gordon for a one-yard loss on a rush off right tackle in the opening quarter. Collected his first career sack by dropping Philip Rivers for a three-yard loss in the third quarter. Combined with Rashaan Evans to stop Gordon for no gain on first-and-goal during the final goal-line stand.
- Against Tampa Bay (10/27), notched his first career NFL start at defensive

end and tallied four tackles and two quarterback pressures. Stonewalled Peyton Barber for no gain on a first-and-goal rush off right guard in the

- At Indianapolis (12/1), started at defensive end and posted five tackles and three quarterback pressures. Teamed with Kamalei Correa to stuff Jonathan Williams for a two-yard loss on a rush off left end in the opening
- At Oakland (12/8), started at defensive end and amassed five tackles, including a sack and a stop for loss. Stuffed DeAndré Washington for a two-yard loss on a rush off left end late in the first guarter. Halted a Raiders' drive by sacking Derek Carr for a four-yard loss on third-and-two in the third quarter.
- Against Houston (12/15), started at defensive end and totaled four tackles, two quarterback pressures and a pass defensed. Halted a potential Texans' scoring drive by deflecting a Deshaun Watson pass at the line of scrimmage that was then intercepted by Jayon Brown in the end zone.
- At Houston (12/29), played as a reserve on the defensive front and recorded three tackles and three quarterback pressures.
- At New England (1/4), saw action as a reserve on the defensive front in his first career postseason contest and posted two tackles and a quarterback pressure.
- At Baltimore (1/11), played as a reserve at defensive end and recorded two tackles, a fumble recovery and two quarterback pressures. Set up the Titans' final touchdown by recovering a Lamar Jackson fumble after a Jurrell Casey strip-sack midway through the third quarter.

COLLEGE:

- During a three-year career as a defensive tackle at Mississippi State, Simmons appeared in 38 contests with 28 starts. He finished his career ranked sixth in school history with 32.5 in tackles for loss. He also tied for sixth in MSU annals with five forced fumbles and tied for fourth with three blocked kicks. His totals also included 163 tackles, seven sacks, seven passes defensed and two defensive touchdowns. He was one of two players in the nation to be named a Bednarik Award Semifinalist in both
- · As a junior (2018), appeared in 13 games with 12 starts. Led the team and ranked fourth in the SEC with 17 tackles for loss, which made up the third-highest total in school history. Tied for second in the SEC among defensive linemen with 63 total tackles and added a pair of sacks, one forced a fumble and four passes defensed. Collected two or more tackles for loss in six different games and had at least one in nine contests. Named a Bednarik Award Semifinalist and won the 2018 Conerly Trophy by the Mississippi Sports Hall of Fame and Museum as the top player in Mississippi. Also named second-team All-American (AP, The Athletic) and first-team All-SEC (AP, Coaches).
- · As a sophomore (2017), started all 13 games and tallied 60 tackles, five sacks, 12 tackles for loss, 41 quarterback pressures, two forced fumbles,

- two fumble recoveries and one pass defensed. With three total blocked kicks and punts, became the first SEC player since 2004 to lead the nation in the category. Named first-team All-SEC (AP, Coaches, PFF) and was a Bednarik Award Semifinalist. Added 2017 SEC Academic Honor Roll recognition.
- As a freshman (2016), played in 12 games with three starts at defensive tackle and finished with 40 tackles, 3.5 tackles for loss and four quarterback hurries. Led all SEC freshman and tied for the team lead with two forced fumbles. Became the first MSU defensive lineman to earn Freshman All-SEC honors since Chris Jones in 2013. Named to the SEC First-Year Academic Honor Roll.
- · Majored in human development at Mississippi State.

- · Has a son, Jeffery Jr.
- · Attended Noxubee County (Macon, Miss.) High School, where he was named the nation's No. 10 overall player and the No. 2 defensive end by Scout.com. Named a five-star prospect by Rivals.com and Scout.com and a four-star prospect by 247Sports.com and ESPN.com. Named the toprated player in Mississippi by Rivals.com and 247Sports.com.
- As a high school senior in 2015, helped Noxubee County win its second straight MHSAA Class 4A State Championship with a 12-4 overall record. Finished second on the team with 105 tackles. Led the Tigers with 20.5 tackles for loss, 18.5 sacks, 21 quarterback hurries, three blocked field goals and two blocked punts. Also forced two fumbles, recovered two fumbles, broke up five passes and recorded an interception.
- His mother is Brenda Bradley. He has one brother, Dylan, and two sisters, Brooke and Ashley.
- List of favorites: (movie) "The Blind Side"; (TV show) "Martin"; (song on your pregame playlist) "The Man" by Aloe Blacc; (meal) chicken alfredo; (dessert) Pecan Pie; and (sports team as a child) L.A. Lakers with Kobe Bryant.
- · Follow Simmons on Twitter at @grindsimmons94 and on Instagram at @jsimmons_94.
- Born Jeffery Bernard Simmons Jr. on July 28, 1997, in Lasalle, La.

| | | | | | | | JE | FF | EF | PY | S | M | N | 10 | N | IS | ľ | E | FENS | SIVI | E (| A£ | MI | - | BY | -G | AI | ЛE |
|----------|---------|--------|-----|-------|------|------|-----|-------|-----|-----|------|-------|-----|-----|----|-----|--------|-----|---------|---------|--------|-------|-------|--------|------|-----|-------|-----|
| 2019 Ter | nnessee | Titans | 5 | | | | | | | | | | | | | | | | 2020 Te | nnessee | Titans | 3 | | | | | | |
| Date | Орр | W/L | P/S | Tot S | Solo | Asst | Sk | - Yds | QBP | TFL | Int- | Yds · | -TD | PD | FF | FR- | Yds \$ | SpT | Date | Opp | W/L | P/S | Tot S | iolo / | Asst | Sk | - Yds | QBP |
| Sept 8 | @ Cle | W | | | | | | | | | | | | | | | | | Sept 14 | @ Den | W | S | 4 | 3 | 1 | 0.0 | 0.0 | 0 |
| Sept 15 | Ind | | NFI | | | | | | | | | | | | | | | | Sept 20 | Jax | W | S | 3 | 0 | 3 | 0.0 | 0.0 | 0 |
| Sept 19 | @ Jax | L | | | | | | | | | | | | | | | | | Sept 27 | @ Min | W | S | 5 | 3 | 2 | 1.0 | 6.0 | 5 |
| Sept 29 | @ Atl | W | | | | | | | | | | | | | | | | | Oct 13 | Buf | W | R/C | | | | | | |
| Oct 6 | Buf | | NFI | | | | | | | | | | | | | | | | Oct 18 | Hou | W | S | 6 | 4 | 2 | 1.0 | 12.0 | 2 |
| Oct 13 | @ Den | _ | NFI | | | | | | | | | | | | | | | | Oct 25 | Pit | L | S | 3 | 1 | 2 | 0.0 | 0.0 | 2 |
| Oct 20 | LAC | W | p | 6 | 5 | 1 | 1.0 | 3.0 | 2 | 1 | 0 | 0 | 0 | 0 | 0 | 0 | 0 | 0 | Nov 1 | @ Cin | L | S | 4 | 2 | 2 | 0.0 | 0.0 | 1 |
| Oct 27 | TB | W | S | 4 | 3 | 1 | 0.0 | 0.0 | 2 | 0 | 0 | 0 | 0 | 0 | 0 | 0 | 0 | 0 | Nov 8 | Chi | W | S | 3 | 3 | 0 | 0.0 | 0.0 | 0 |
| Nov 3 | @ Car | L | S | 4 | 1 | 3 | 0.0 | 0.0 | 1 | 0 | 0 | 0 | 0 | 0 | 0 | 0 | 0 | 0 | Nov 12 | Ind | L | S | 2 | 0 | 2 | 0.0 | 0.0 | 0 |
| Nov 10 | KC | W | S | 3 | 1 | 2 | 0.0 | 0.0 | 1 | 0 | 0 | 0 | 0 | 0 | 0 | 0 | 0 | 0 | Nov 22 | @ Bal | W | S | 3 | 1 | 2 | 0.0 | 0.0 | 1 |
| Nov 24 | Jax | W | S | 6 | 3 | 3 | 0.0 | 0.0 | 0 | 0 | 0 | 0 | 0 | 0 | 0 | 0 | 0 | 0 | Nov 29 | @ Ind | W | S | 4 | 2 | 2 | 1.0 | 6.0 | 2 |
| Dec 1 | @ Ind | W | S | 5 | 3 | 2 | 0.0 | 0.0 | 3 | 0 | 0 | 0 | 0 | 0 | 0 | 0 | 0 | 0 | Dec 6 | Cle | L | S | 7 | 3 | 4 | 0.0 | 0.0 | 1 |
| Dec 8 | @ Oak | W | S | 5 | 4 | 1 | 1.0 | 4.0 | 0 | 1 | 0 | 0 | 0 | 0 | 0 | 0 | 0 | 0 | Dec 13 | @ Jax | W | S | 1 | 1 | 0 | 0.0 | 0.0 | 0 |
| Dec 15 | Hou | L | S | 4 | 3 | 1 | 0.0 | 0.0 | 2 | 0 | 0 | 0 | 0 | 1 | 0 | 0 | 0 | 0 | Dec 20 | Det | | | | | | | | |
| Dec 22 | NO | L | IA | | | | | | | | | | | | | | | | Dec 27 | @ GB | | | | | | | | |
| Dec 29 | @ Hou | | р | 3 | 2 | 1_ | 0.0 | 0.0 | 3 | 0 | 0 | 0 | 0 | 0 | 0 | 0 | 0 | 0_ | Jan 3 | @ Hou | | | | | | | | |
| Totals | | 9-7 | 9/7 | 40 | 25 | 15 | 2.0 | 7.0 | 14 | 2 | 0 | 0 | 0 | 1 | 0 | 0 | 0 | 0 | Totals | | 9-4 | 12/12 | 45 | 23 | 22 | 3.0 | 24.0 | 14 |
| Playoffs | | | | _ | | | | | | _ | | _ | | | _ | | _ | | | | | | | | | | | |
| Jan 4 | @ NE | W | p | 2 | 1 | 1 | 0.0 | 0.0 | 1 | 0 | 0 | 0 | 0 | 0 | 0 | 1 | 0 | 0 | | | | | | | | | | |
| Jan 11 | @ Bal | W | р | 2 | 2 | 0 | 0.0 | 0.0 | 2 | 0 | 0 | 0 | 0 | 0 | 0 | 1 | 0 | 0 | 1 | | | | | | | | | |
| Jan 19 | @ KC | L | p | 0 | 0 | 0 | 0.0 | 0.0 | 0 | 0 | 0 | 0 | 0 | _0_ | 0 | 0 | 0 | 0_ | 1 | | | | | | | | | |
| Totals | | 2-1 | 3/0 | 4 | 3 | 1 | 0.0 | 0.0 | 3 | 0 | 0 | 0 | 0 | 0 | 0 | 1 | 0 | 0 | I | | | | | | | | | |
| | | | | | | | | | | | | | | | | | | | | | | | | | | | | |

| | inessee 1 | | | T | | | 01 | V.L. | 000 | T-1 | 1.7 | V I. | | - | | | V I. | |
|---------|-----------|-----|-------|-------|--------|------|-----|-------|-----|-----|-------|-------|-----|----|---|-----|------|-----|
| Date | Орр | W/L | P/S | lot S | iolo A | Asst | Sk | - Yds | QBP | TFL | Int - | Yds · | עוי | טץ | H | FR- | Yds | Spi |
| Sept 14 | @ Den | W | S | 4 | 3 | 1 | 0.0 | 0.0 | 0 | 0 | 0 | 0 | 0 | 0 | 0 | 1 | 0 | (|
| Sept 20 | Jax | W | S | 3 | 0 | 3 | 0.0 | 0.0 | 0 | 0 | 0 | 0 | 0 | 1 | 0 | 0 | 0 | (|
| Sept 27 | @ Min | W | S | 5 | 3 | 2 | 1.0 | 6.0 | 5 | 1 | 0 | 0 | 0 | 0 | 0 | 0 | 0 | (|
| Oct 13 | Buf | W | R/C | | | | | | | | | | | | | | | |
| Oct 18 | Hou | W | S | 6 | 4 | 2 | 1.0 | 12.0 | 2 | 1 | 0 | 0 | 0 | 0 | 0 | 0 | 0 | (|
| Oct 25 | Pit | L | S | 3 | 1 | 2 | 0.0 | 0.0 | 2 | 0 | 0 | 0 | 0 | 1 | 0 | 0 | 0 | (|
| Nov 1 | @ Cin | L | S | 4 | 2 | 2 | 0.0 | 0.0 | 1 | 0 | 0 | 0 | 0 | 0 | 0 | 0 | 0 | (|
| Nov 8 | Chi | W | S | 3 | 3 | 0 | 0.0 | 0.0 | 0 | 0 | 0 | 0 | 0 | 1 | 1 | 1 | 0 | (|
| Nov 12 | Ind | L | S | 2 | 0 | 2 | 0.0 | 0.0 | 0 | 0 | 0 | 0 | 0 | 1 | 0 | 0 | 0 | (|
| Nov 22 | @ Bal | W | S | 3 | 1 | 2 | 0.0 | 0.0 | 1 | 0 | 0 | 0 | 0 | 0 | 0 | 0 | 0 | (|
| Nov 29 | @ Ind | W | S | 4 | 2 | 2 | 1.0 | 6.0 | 2 | 1 | 0 | 0 | 0 | 1 | 0 | 0 | 0 | (|
| Dec 6 | Cle | L | S | 7 | 3 | 4 | 0.0 | 0.0 | 1 | 0 | 0 | 0 | 0 | 0 | 0 | 0 | 0 | (|
| Dec 13 | @ Jax | W | S | 1 | 1 | 0 | 0.0 | 0.0 | 0 | 0 | 0 | 0 | 0 | 0 | 0 | 0 | 0 | (|
| Dec 20 | Det | | | | | | | | | | | | | | | | | |
| Dec 27 | @ GB | | | | | | | | | | | | | | | | | |
| Jan 3 | @ Hou | | | | | | | | | | | | | | | | | |
| Totals | | 9-4 | 12/12 | 45 | 23 | 22 | 3.0 | 24.0 | 14 | 3 | 0 | 0 | 0 | 5 | 1 | 2 | 0 | (|

| | | | | J | EFF | ERY | SIM | IMO | NS' I | NFL: | STA | TIST | ICS | | | | | | |
|-------|------------|----|----|-----|-------|------|-----|------|-------|------|-----|-------------|-------|----|----|-----|-------|-----|-----|
| REGU | LAR SEASON | I | | TAC | KLES | | | | | | INT | ERCE | PTIOI | NS | | FUN | /IBLE | S | |
| Year | Team | GP | GS | Tot | Solo | Asst | Sk | Yds | QBP | TFL | No | Yds | Lg | TD | PD | FF | FR | Yds | SpT |
| 2019 | Tennessee | 9 | 7 | 40 | 25 | 15 | 2.0 | 7.0 | 14 | 2 | 0 | 0 | 0 | 0 | 1 | 0 | 0 | 0 | 0 |
| 2020 | Tennessee | 12 | 12 | 45 | 23 | 22 | 3.0 | 24.0 | 14 | 3 | 0 | 0 | 0 | 0 | 5 | 1 | 2 | 0 | 0 |
| NFL T | otals | 21 | 19 | 85 | 48 | 37 | 5.0 | 31.0 | 28 | 5 | 0 | 0 | 0 | 0 | 6 | 1 | 2 | 0 | 0 |
| | | | | | | | | | | | | | | | | | | | |
| PLAY | OFFS | | | TAC | CKLES | | | | | | INT | ERCE | PTIOI | NS | | FUN | /IBLE | S | |
| Year | Team | GP | GS | Tot | Solo | Asst | Sk | Yds | QBP | TFL | No | Yds | Lg | TD | PD | FF | FR | Yds | SpT |
| 2019 | Tennessee | 3 | 0 | 4 | 3 | 1 | 0.0 | 0.0 | 3 | 0 | 0 | 0 | 0 | 0 | 0 | 0 | 1 | 0 | 0 |
| NFL T | otals | 3 | 0 | 4 | 3 | 1 | 0.0 | 0.0 | 3 | 0 | 0 | 0 | 0 | 0 | 0 | 0 | 1 | 0 | 0 |

Single-Game Highs

Tackles - 7 vs. Cleveland (12/6/20)

Sacks - 1 (Five times, last at Indianapolis 11/29/20)

Quarterback Pressures - 5 at Minnesota (9/27/20)

Tackles For Loss - 1 (Five times, last at Indianapolis 11/29/20)


Fumble Recovery - 1 (Twice, last vs. Chicago 11/8/20)

Fumble Recovery - 1 vs. Chicago (11/8/20)

Passes Defensed - 1 (Five times, last vs. Indianapolis 11/12/20)

Playoff Single-Game Highs

Tackles - 2 (Twice, last at Baltimore 1/11/20)
Quarterback Pressures - 2 at Baltimore (1/11/20)
Fumble Recovery - 1 at Baltimore (1/11/20)



59 TUZAR SKIPPER

OUTSIDE LINEBACKER • 6'3" • 246 LBS • COLLEGE: TOLDEO ACQUIRED: FREE AGENT - 2020 • NFL EXPERIENCE (NFL/TITANS): 2/1 HOMETOWN: NORWICH, CONN.

GAMES PLAYED/GAMES STARTED: 10/2 (PLAYOFFS: 0/0)

PRO: The Titans signed free agent Tuzar Skipper to the practice squad during Week 2 of the 2020 season to provide depth and NFL experience. The 6-foot-3-inch, 246-pounder originally signed with the Pittsburgh Steelers as a rookie free agent following the 2019 NFL Draft and has also spent time with the New York Giants. The Norwich, Conn., native appeared in six games for the Giants and totaled two tackles, 0.5 sack and one fumble recovery.

CAREER TRANSACTIONS:

- The Norwich, Conn., native was originally signed as a rookie free agent by the Pittsburgh Steelers on May 13, 2019.
- · Waived by the Steelers on Sept. 7, 2019.
- Claimed off waivers by the New York Giants on Sept. 9, 2019.
- Waived by the Giants on Oct. 22, 2019.
- Signed by the Giants to the team's practice squad on Oct. 24, 2019.
- Signed by the Steelers to the team's active roster off of the Giants practice squad on Nov. 19, 2019.
- Waived by the Steelers on Sept. 5, 2020.
- Signed by the Titans to the practice squad on Sept. 15, 2020.
- Activated from the practice squad to the active roster standard elevation on Nov. 21, 2020.
- Activated from the practice squad to the active roster COVID-19 replacement on Nov. 28, 2020.
- Activated from the practice squad to the active roster COVID-19 replacement on Dec. 5, 2020.
- Activated from the practice squad to the active roster standard elevation on Dec. 12, 2020.

SEASON RECAPS:

2020 (4/2 - Tennessee): Made his first career NFL start against Cleveland (12/6/20).

- At Baltimore (11/22), made his Titans debut as a reserve at outside linebacker.
- At Indianapolis (11/29), played as a reserve at outside linebacker and on special teams.
- Against Cleveland (12/6), made his first career NFL start at outside linebacker and tallied four tackles. Teamed with David Long Jr. to stop Kareem Hunt for no gain on a rush off right tackle in the final stanza.
- At Jacksonville (12/13), started at outside linebacker and notched a tackle before leaving the game in the third quarter with an injury.

2019 (6/0 - New York Giants; 0/0 - Pittsburgh): Played in six games as a rookie for the New York Giants and totaled two tackles, a half sack and a fumble recovery. Was inactive for six contests as a member of the Pittsburgh Steelers.

- Against Washington (9/29), posted one tackle and 0.5 sack.
- At Minnesota (10/6), recorded his first career fumble recovery.

COLLEGE:


- Played in 29 games over three seasons at Toldeo (2016-18) and tallied 90 tackles, 13.5 tackles for loss, 9.5 sacks, three forced fumbles, two fumble recoveries and one blocked kick. Transferred to Toledo after playing two years at Monroe College (2014-15) where he made second-team All-Conference both years.
- As a senior (2018), played in 13 games and amassed 60 tackles, 11.0 tackles for loss, a team-high 8.5 sacks, two forced fumbles and two fumble recoveries. Ranked third on the team in tackles and second on the squad in tackles for loss. His 8.5 sacks ranked fifth in the Mid-American Conference. Earned third-team All-MAC recognition.
- At Eastern Michigan (10/13), tallied a career-high eight tackles, 2.5 tackles for loss, 2.0 sacks, and one forced fumble.
- As a junior (2017), saw action in three games and recorded eight tackles and 1.0 sack before suffering a season-ending injury.
- As a sophomore (2016), appeared in 13 games and posted 22 tackles, 1.0 tackle for loss and one blocked kick.
- Transferred to Toledo from Monroe College where he played two seasons (2014-15) and earned second-team All-Conference recognition both years.
- Majored in communications at Toldeo.

- Attended Norwich (Conn.) Free Academy where he was a two-time allarea selection.
- Made the Connecticut High School Coaches' Association Class LL all-state team twice.
- Son of Lamont Williams and Shonte Skipper.
- Has three brothers, Patrick, Antonio, and Nathaniel, and one sister, Clarice.
- Born Tuzar Skipper on June 5, 1995 in Norwich, Conn.

| 2019 N.Y | . Giants/ | Pittsb | urgh S | Steeler | s | | | | | | | | | | | | | | 2020 Te | nnessee 1 | Titans | 3 | | | | | | | | | | | | | | |
|----------|-----------|--------|--------|---------|-------|-------|--------|-------|-------|----------|------|-------|------|------|-----|-------|------|----|---------|-----------|--------|-----|-------|-------|-----|-----|-------|-----|-----|------|-------|------|------|----|--------|------|
| Date | Орр | W/L | P/S | Tot S | olo A | sst | Sk · | - Yds | QBP | TFL | Int- | Yds - | TD I | PD I | F F | R - Y | ds S | pΤ | Date | Орр | | | Tot S | olo A | sst | Sk | - Yds | QBP | TFL | Int- | Yds - | TD I | PD F | FF | R - Yd | s Sı |
| Sept 15 | Buf | L | р | 0 | 0 | 0 | 0.0 | 0.0 | 0 | 0.0 | 0 | 0 | 0 | 0 | 0 | 0 | 0 | 0 | Nov 22 | @ Bal | W | р | 0 | 0 | 0 | 0.0 | 0.0 | 0 | 0 | 0 | 0 | 0 | 0 | 0 | 0 |) |
| Sept 22 | @ TB | W | p | 1 | 0 | 1 | 0.0 | 0.0 | 0 | 0.0 | 0 | 0 | 0 | 0 | 0 | 0 | 0 | 0 | Nov 29 | @ Ind | W | D. | 0 | 0 | 0 | 0.0 | 0.0 | 0 | 0 | 0 | 0 | 0 | 0 | 0 | 0 |) |
| Sept 29 | Was | W | р | 1 | 0 | 1 | 0.5 | 5.5 | 1 | 0.0 | 0 | 0 | 0 | 0 | 0 | 0 | 0 | 0 | Dec 6 | Cle | L | Ś | 4 | 4 | 0 | 0.0 | 0.0 | 0 | 0 | 0 | 0 | 0 | 0 | 0 | 0 |) |
| Oct 6 | Min | L | p | 0 | 0 | 0 | 0.0 | 0.0 | 0 | 0.0 | 0 | 0 | 0 | 0 | 0 | 1 | 0 | 0 | Dec 13 | @ Jax | W | S | 1 | 0 | 1 | 0.0 | 0.0 | 0 | 0 | 0 | 0 | 0 | 0 | 0 | 0 |) |
| Oct 10 | @ NE | L | p | 0 | 0 | 0 | 0.0 | 0.0 | 0 | 0.0 | 0 | 0 | 0 | 0 | 0 | 0 | 0 | 0 | Dec 20 | Det | | | | | | | | | | | | | | | | |
| Oct 20 | Ari | L | p | 0 | 0 | 0 | 0.0 | 0.0 | 0 | 0.0 | 0 | 0 | 0 | 0 | 0 | 0 | 0 | 1 | Dec 27 | @ GB | | | | | | | | | | | | | | | | |
| | | | | | W | aived | by the | Giant | on Oc | t. 22, 2 | 2019 | | | | | | | | Jan 3 | @ Hou | | | | | | | | | | | | | | | | |
| Nov 24 | @ Cin | W | IA | | | | | | | | | | | | | | | | Totals | | 3-1 | 4/2 | 5 | 4 | 1 | 0.0 | 0.0 | 0 | 0 | 0 | 0 | 0 | 0 | 0 | 0 |) |
| Dec 1 | Cle | W | IA | | | | | | | | | | | | | | | | | | | | | | | | | | | | | | | | | |
| Dec 8 | @ Ari | W | IA | | | | | | | | | | | | | | | | | | | | | | | | | | | | | | | | | |
| Dec 15 | Buf | L | IA | | | | | | | | | | | | | | | | | | | | | | | | | | | | | | | | | |
| Dec 22 | @ NYJ | L | IA | | | | | | | | | | | | | | | | | | | | | | | | | | | | | | | | | |
| Dec 29 | @ Bal | L | IA | | | | | | | | | | | | | | | | | | | | | | | | | | | | | | | | | |
| Totals | | 5-7 | 6/0 | 2 | 0 | 2 | 0.5 | 5.5 | 1 | 0.0 | 0 | 0 | 0 | 0 | 0 | 1 | 0 | 1 | | | | | | | | | | | | | | | | | | |

| | | | | 1 | TUZ# | AR S | KIP | PER | 'S N | FL S | TAT | ISTI | CS | | | | | | |
|--------|-------------|----|----|------|------|------|-----|-----|------|------|-----|------|------|----|----|-----|--------------|-----|-----|
| REGUI | LAR SEASON | | | TACI | KLES | | | | | | INT | ERCE | PTIO | NS | | FUN | IBLES | S | |
| Year | Team | GP | GS | Tot | Solo | Asst | Sk | Yds | QBP | TFL | No | Yds | Lg | TD | PD | FF | FR | Yds | SpT |
| 2019 | N.Y. Giants | 6 | 0 | 2 | 0 | 2 | 0.5 | 5.5 | 1 | 0 | 0 | 0 | 0 | 0 | 0 | 0 | 1 | 0 | 1 |
| 2020 | Tennessee | 4 | 2 | 5 | 4 | 1 | 0.0 | 0.0 | 0 | 0 | 0 | 0 | 0 | 0 | 0 | 0 | 0 | 0 | 0 |
| NFL To | otals | 10 | 2 | 7 | 4 | 3 | 0.5 | 5.5 | 1 | 0 | 0 | 0 | 0 | 0 | 0 | 0 | 1 | 0 | 1 |
| | | | | | | | | | | | | | | | | | | | |

Single-Game Highs
Tackles - 4 vs. Cleveland (12/6/20)
Sacks - 0.5 against Washington (9/29/19)
Fumble Recovery - 1 at Minnesota (10/6/19)





TIGHT END • 6'3" • 248 LBS • COLLEGE: FLORIDA INTERNATIONAL ACQUIRED: 3RD ROUND - 2017 • NFL EXPERIENCE (NFL/TITANS): 4/4 HOMETOWN: OCALA, FLA.

GAMES PLAYED/GAMES STARTED: 57/50 (PLAYOFFS: 5/4)



PRO: The Titans selected Jonnu Smith in the third round (100th overall) of the 2017 NFL Draft. The 6-foot-3-inch, 248-pound tight end participated in every game as a rookie and ranked fifth among rookie tight ends in receptions (18). In 2018, he set then single-season career highs in every receiving category before having his second season cut short due to a knee injury. Smith played a pivotal role in the Titans' playoff berth in 2019, amassing career-highs with 35 receptions and 439 receiving yards. The Florida International product possesses the ability to flash after the catch and has the speed to attack all three levels of the field. He is also known for his strength and willingness to block in the run game.

CAREER HIGHLIGHTS:

- In 2019, Smith ranked fourth on the team with a career-best 35 receptions, third on the squad with a career-high 439 receiving yards and tied a career-best with three receiving touchdowns.
- In 2018, Smith set then single-season career highs in receptions (20), receiving yards (258), receiving long (61t), and receiving touchdowns (3) despite missing the final three contests due to injury. His three receiving touchdowns ranked second on the squad.
- During the 2017 regular season, Smith was one of three rookie tight ends to appear in all 16 games (Gerald Everett and David Njoku) and one of two rookie tight ends with at least 13 starts (O.J. Howard). His 18 receptions, which resulted in 157 yards and two touchdowns, ranked fifth among all rookie tight ends.
- Smith finished his career as Florida International's all-time leader for tight
 ends in receptions and receiving yards. Smith ended his career ranking
 fourth on the school's career receptions list and fifth on the program's
 receiving yardage list. His 18 career receiving touchdowns rank third in
 school annals.
- As a sophomore (2014), led all college tight ends with 61 receptions, 710 receiving yards and eight touchdown catches.

TITANS TIDBITS:

- Smith credits his mother, Karen, for his successes. Jonnu's father passed away as a result of a tow truck accident when he was four years old and his mother raised all six children by herself. "My mother is my rock. It was tough, but we always got what we needed—not necessarily what we wanted all the time—but what we needed. She was so strong all the time."
- Smith endured a lot of challenges as a youngster in Philadelphia and after his brother was arrested and one of his friends was killed on the streets, a decision needed to be made. His family didn't have the financial means to just uproot, so for his own safety Jonnu moved in with his mother's sister and brother-in-law, Darla and Mike Kirkland, in Ocala, Fla. He started playing high school football and even though he was far from a touted recruit, he earned a scholarship to Florida International where his play took off.
- Smith's best friend Willie "Quasim" Jefferson tragically died from a gun shot in October 2016. Jonnu gave his son the middle name Quasim in honor of him.

CAREER TRANSACTIONS:

• The Philadelphia, Pa., native was selected by the Titans in the third round (100th overall) of the 2017 NFL Draft.

SEASON RECAPS:

2020 (12/11): Ranks second among all NFL tight ends with eight total touchdowns. Ranks second on the team with a career-best seven receiving touchdowns. Ranks fourth on the team with 32 receptions and third on the

squad with 358 receiving yards. Has led the team in receiving yards once in 2020 (vs. JAX). Has tied for the team lead in receptions once in 2020 (at MIN). With his seventh touchdown catch of 2020 at Baltimore (11/22/20), tied Delanie Walker (seven touchdown receptions in 2016) for the most single-season touchdown receptions by a tight end in the franchise's "Titans era" (1999–present).

- At Denver (9/14), started at tight end and snared four catches for 36 yards with a touchdown. Gave the Titans a 13-7 lead with a one-yard touchdown reception on fourth-and-goal early in the fourth quarter.
- Against Jacksonville (9/20), started at tight end and led the team with a career-best 84 receiving yards on four catches with a career-high two touchdowns. Opened the game with a career-long 63-yard catch off play action down the left sideline down to the Jaguars' 14-yard line on the first play from scrimmage. Gave the Titans an early 7-0 lead with a leaping 13-yard touchdown catch early in the first stanza. Drew a 22-yard pass interference penalty on third-and-four during the Titans' third touchdown drive. Got open over the middle and hauled in a four-yard touchdown reception on third-and-four late in the second quarter.
- At Minnesota (9/27), started at tight end and tied for the team lead with five catches for 61 yards. Kickstarted the Titans' first scoring drive in the third quarter with a 21-yard catch over the middle. Eclipsed the 1,000-yard career receiving mark with his 21-yard grab in the third quarter. Hauled in two receptions for 25 yards during the Titans' game-winning scoring drive in the fourth quarter.
- Against Buffalo (10/13), started at tight end and snared five receptions for 40 yards with a pair of touchdowns. Extended the Titans' lead to 28-10 with a four-yard touchdown grab on a slant late in the third quarter. Capped the scoring with a seven-yard touchdown catch to make the score 42-16 late in the final quarter.
- Against Houston (10/18), started at tight end and grabbed one pass for 13 yards before leaving the game in the second quarter with an injury. Kept the Titans' third touchdown drive alive with a 13-yard grab on third-and-11 in the second quarter.
- Against Pittsburgh (10/25), started at tight end and posted one catch for nine yards.
- At Cincinnati (11/1), started at tight end and collected two receptions for 29 yards.
- Against Chicago (11/8), started at tight end and hauled in two receptions for 32 yards with a score. Set up the Titans' final touchdown with a 30-yard catch down to the Bears' two-yard line in the fourth quarter. On the next play, increased the Titans lead to 24-3 with a two-yard touchdown grab in the fourth quarter.
- Against Indianapolis (11/12), started at tight end and caught two passes for 14 yards while scoring a rushing touchdown. Increased the Titans lead to 17-10 with a one-yard touchdown run on a jet sweep in the second quarter.
- At Baltimore (11/22), started at tight end and collected four catches for 20 yards with a touchdown. On his first catch, an eight-yarder in the first quarter, he notched his 100th career reception. Gave the Titans an early 7-0 lead with a one-yard touchdown grab in the first quarter.
- At Indianapolis (11/29), saw action as a reserve at tight end and blocked for Titans' rushers to gain 229 yards on 45 carries.
- Against Cleveland (12/6), was inactive.
- At Jacksonville (12/13), started at tight end and snared two receptions for 20 yards. Helped open holes for Titans' rushers to gain 249 yards on the ground, including a 215-yard performace by Derrick Henry.

2019 (16/14, 3/3): Saw action in all 16 games with 14 starts at tight end and ranked fourth on the team with a career-best 35 receptions and third on

the squad with a career-high 439 receiving yards. Notched three receiving touchdowns. Rushed four times for 78 yards. Started all three postseason contests and tied for the team lead with six catches for 59 yards with a touchdown. Led or tied for the team lead in receptions three times in 2019 (vs. TB, vs. KC, at BAL). Led the team in receiving yards twice in 2019 (vs. BUF, vs. TB).

- At Cleveland (9/8), started at tight end in his return to the lineup and snared one reception for seven yards. Recorded his first career rush for 10 yards.
- Against Buffalo (10/6), started at tight end and caught one pass for 57 yards. Snared a screen pass and sprinted 57 yards to the Buffalo 21-yard line late in the third quarter.
- Against L.A. Chargers (10/20), started at tight end and caught three passes for a then career-best 64 receiving yards. Kickstarted the Titans' opening scoring drive with a 24-yard reception on the team's first play from scrimmage. Rumbled for a 35-yard gain on a short pass early in the third quarter.
- Against Tampa Bay (10/27), started at tight end and led the team with a career-high-tying six catches and a career-best 78 receiving yards with a touchdown. Gave the Titans a 7-3 lead with a five-yard touchdown grab in the first quarter. Kickstarted the Titans' second quarter scoring drive with a 26-yard catch over the middle.
- Against Kansas City (11/10), started at tight end and led the team with four catches for 30 yards.
- Against Jacksonville (11/24), started at tight end and rushed once for four yards. Set up the Titans' second touchdown by drawing a 16-yard pass interference penalty in the end zone on a pass from Derrick Henry in the third quarter.
- At Oakland (12/8), started at tight end and caught three passes for 29 yards with a touchdown. Made an acrobatic 17-yard touchdown catch in the back of the end zone for a 35-21 lead early in the fourth quarter.
- Against Houston (12/15), started at tight end and posted five catches for 60 yards to go along with a 57-yard rush which is the longest run by a tight end in the NFL since 1976. Set up the Titans' second touchdown with a 57-yard run off right end on the first play of the fourth quarter.
- Against New Orleans (12/22), played as a reserve at tight end and snared three passes for 63 yards with a touchdown. Got open over the middle and hauled in 41-yard touchdown pass giving the Titans a 7-0 lead in the first quarter. Tied his career high with his third touchdown reception of the season.
- At New England (1/4), started at tight end and caught one pass for nine yards.
- At Baltimore (1/11), started at tight end and tied for the team lead with two catches for 12 yards with a touchdown. Gave the Titans a 7-0 lead with an acrobatic 12-yard touchdown grab in the corner of the end zone on third-and-12 in the first quarter.
- At Kansas City (1/19), started at tight end and snared three receptions for 38 yards. Set up the Titans' first touchdown with a 22-yard reception down to the Chiefs' four-yard line in the first quarter.

2018 (13/12): Played in 13 games with 12 starts at tight end and snared 20 receptions for 258 yards. Finished second on the team with three receiving touchdowns. Placed on injured reserve on Dec. 11, 2018 and missed the final three games. Led the team in receptions once in 2018 (at IND). Tied for the team lead in receiving yards once in 2018 (at IND).

- At Miami (9/9), started at tight end and caught one pass for 12 yards.
 Extended the Titans' final scoring drive with a 12-yard catch on third-and-10 late in the fourth quarter.
- At Los Angeles Chargers in London (10/21), started at tight end and snared two passes for 11 yards.
- At Dallas (11/5), started at tight end and snared two receptions for 33 yards with a touchdown. Hauled in a 26-yard pass early in the third quarter.
 Gave the Titans a 21-14 lead with a seven-yard touchdown on a shovel pass in the third quarter.
- Against New England (11/11), started at tight end and collected three receptions for a career-best 45 yards with a touchdown. Gave the Titans an early 7-0 lead with a four-yard touchdown reception in the back of the end zone in the first quarter. Got the Titans' third scoring drive started with a 29-yard reception down the right sideline.
- At Indianapolis (11/18), started at tight end and led the team with a careerhigh six catches for a team-high-tying 44 receiving yards.
- At Houston (11/26), started at tight end and grabbed two receptions for 63 yards with a touchdown. Gave the Titans an early 10-0 lead with a 61-yard touchdown reception in the first quarter.
- Against N.Y. Jets (12/2), played as a reserve at tight end and caught two

passes for 29 yards.

• Against Jacksonville (12/6), started at tight end and left the game midway through the second quarter with an injury.

2017 (16/13, 2/1): Played in all 16 games with 13 starts at tight end in his rookie campaign and snared 18 receptions for 157 yards with a pair of touchdowns. Saw action in both postseason contests with one start and grabbed three passes for 19 yards. Led or tied for the team lead in receptions twice (at MIA, vs. JAX). Registered his first career receiving touchdown at Jacksonville (9/17/17). Appeared in his first career NFL game and made his first career start against Oakland (9/10/17).

- Against Oakland (9/10), started at tight end in his NFL debut.
- At Jacksonville (9/17), started at tight end and snared two receptions for 30 yards, including his first career receiving touchdown. Gave the Titans a 30-3 lead with a 32-yard touchdown on a screen pass with 9:57 remaining in the fourth quarter.
- Against Seattle (9/24), started at tight end and caught a 24-yard touchdown pass. Helped block for Titans' ball carriers to collect 195 rushing yards on 35 carries (5.6 avg.). Increased the Titans lead to 23-14 with a 24-yard touchdown catch on a wheel route with 3:50 left to play in the third quarter.
- At Miami (10/8), started at tight end and led the team with five catches for 21 yards.
- Against Jacksonville (12/31), started at tight end and tied for the team lead with three receptions for 12 yards.
- At Kansas City (1/6), started at tight end and grabbed two receptions for 15 yards in his first career postseason game. Converted a critical third down with a 10-yard catch on third-and-two during the Titans' gamewinning touchdown drive in the fourth quarter.
- At New England (1/13), played as a reserve at tight end and notched one catch for four yards before leaving the game late in the third quarter with an injury.

COLLEGE:

- In four seasons at Florida International (2013-16), Smith appeared in 43 career games and tallied 178 receptions for 2,001 yards with 18 touchdowns.
- As a senior (2016), started in 11 games for the Panthers and was a second team, All-Conference USA honoree. Caught 42 passes for 506 yards and four touchdowns. Became the fifth player in Florida International history to register over 2,000 yards receiving during a career (2,001 yards). Finished his career registering at least one reception in every game he played (43-straight second-most in school history).
- As a junior (2015), started eight games for the Panthers and recorded 36 catches for 397 yards and four touchdowns. Finished fourth on the team in receptions, third in receiving yards and second in receiving touchdowns. Missed the final four games of the season due to injury.
- As a sophomore (2014), appeared and started in all 12 games for the Panthers and earned first team All-Conference USA honors. Led Florida International with 710 yards on 61 catches and eight touchdowns. Also led all tight ends nationally in touchdowns, receiving yards and receptions. Set the school record for tight ends in receiving yards, touchdowns and receptions and his eight receiving touchdowns broke the previous school season-best of seven set by T.Y. Hilton (2008, 2011) and Cory McKinney (2002). The 710 receiving yards ranked seventh all-time at FIU for a season and his 61 catches were tied for fourth in a single year.
- As a freshman (2013), started all 12 games as a true freshman and earned All-Conference USA honorable mention honors as well as a spot on the league's All-Freshmen team. Led all Florida International players with 39 receptions for 388 yards and was the only FIU receiver to have a catch in all 12 games. Either led or tied for the team-lead in receptions or receiving yards in eight of 12 games. Was the first true freshman to lead the team in receptions and receiving yards since T.Y. Hilton in 2008.
- Majored in liberal studies at Florida International.

- · Has a son, Jaiyen.
- Attended West Port (Ocala, Fla.) High School and was named to the 2012 Ocala Star Banner All-County first team and the 2012 Florida Athletic Coaches Association All-District 7 Football team.
- As a senior, posted a team leading 34 catches for 517 yards and two touchdowns.
- As a junior, notched nine receptions for 101 yards and two touchdowns.
- Also competed in weightlifting, finishing second in the county in the 219-

pound weight class.

- List of favorites: (movie) all the "Halloween" Michael Myers' films; (TV show) "Stranger Things"; (musician or band) Meek Mill; (food) chicken and shrimp alfredo; (guilty pleasure) Swedish fish; (sports team as a child) Philadelphia Eagles and (athlete as a child) LeBron James.
- Follow Smith on Twitter at @EasyMoney_87.
- Follow Smith on Instagram at @jonnusmith87.
- Born Jonnu Andre Smith on Aug. 22, 1995 in Philadelphia, Pa.

| | | | | | | JO | UNN | SMI | TH'S | GAM | E- | BY-C | AN | IE | | | | | |
|----------|-------|----------|---------|-------|---------------|----------------|---------------------------------------|---------|------|------------------|-------|----------|-------|-------|--------|---------|------|-----------|----|
| 2017 Ten | nesse | e Titans | | | RE | CEIVING | | | | 2019 Ten | nesse | e Titans | | | RE | CEIVING | | | |
| Date | | Opp. | W/L | P/S | No | Yds | Avg | Lg | TD | Date | | Opp. | W/L | P/S | No | Yds | Avg | Lg | TD |
| Sept 10 | | Oak | L | S | 0 | 0 | - | 0 | 0 | Sept 8 | @ | Cle | W | S | 1 | 7 | 7.0 | 7 | 0 |
| Sept 17 | @ | Jax | W | S | 2 | 30 | 15.0 | 32t | 1 | Sept 15 | | Ind | L | S | 0 | 0 | - | 0 | 0 |
| Sept 24 | | Sea | W | S | 1 | 24 | 24.0 | 24t | 1 | Sept 19 | @ | Jax | L | S | 2 | 20 | 10.0 | 20 | 0 |
| Oct 1 | @ | Hou | L | S | 0 | 0 | - | 0 | 0 | Sept 29 | @ | Atl | W | S | 1 | 5 | 5.0 | 5 | 0 |
| Oct 8 | @ | Mia | L | S | 5 | 21 | 4.2 | 9 | 0 | Oct 6 | | Buf | L | S | 1 | 57 | 57.0 | 57 | 0 |
| Oct 16 | _ | Ind | W | р | 1 | 10 | 10.0 | 10 | 0 | Oct 13 | @ | Den | L | р | 1 | 8 | 8.0 | 8 | 0 |
| Oct 22 | @ | Cle | W | S | 2 | 22 | 11.0 | 14 | 0 | Oct 20 | • | LAC | W | S | 3 | 64 | 21.3 | 35 | 0 |
| Nov 5 | Ŭ | Bal | W | S | 0 | 0 | - | 0 | 0 | Oct 27 | | TB | W | S | 6 | 78 | 13.0 | 26 | 1 |
| Nov 12 | | Cin | W | S | 2 | 20 | 10.0 | 12 | 0 | Nov 3 | @ | Car | L. | S | 3 | 18 | 6.0 | 7 | 0 |
| Nov 16 | @ | Pit | Ľ | р | 0 | 0 | - | 0 | 0 | Nov 10 | • | KC | W | S | 4 | 30 | 7.5 | 9 | 0 |
| Nov 26 | @ | Ind | W | S | 0 | 0 | | 0 | 0 | Nov 24 | | Jax | W | S | 0 | 0 | 1.5 | 0 | 0 |
| Dec 3 | w | Hou | W | S | 0 | 0 | | 0 | 0 | Dec 1 | @ | Ind | W | S | 2 | 0 | 0.0 | 2 | 0 |
| Dec 3 | @ | Ari | VV L | S | 0 | 0 | - | 0 | 0 | Dec 1 | @ | Oak | W | S | 3 | 29 | 9.7 | 17t | 1 |
| Dec 10 | @ | SF | L | | 1 | 5 | 5.0 | 5 | 0 | Dec o | w | Hou | L VV | S | 5 5 | 60 | 12.0 | 23 | 0 |
| Dec 17 | w | LAR | | p | 1 | 13 | | 5 13 | - | Dec 15 Dec 22 | | NO NO | L | | 3 | 63 | 21.0 | 23 41t | 1 |
| | | | L | S | | | 13.0 | | 0 | | | | | p | | 03 | 21.0 | | |
| Dec 31 | | Jax | W | S | 3 | 12 | 4.0 | 5 | 0 | Dec 29 | @ | Hou | W | S | 0 | | 40.5 | 0 | 0 |
| Totals | | | 9-7 | 16/13 | 18 | 157 | 8.7 | 32t | 2 | Totals | | | 9-7 | 16/14 | 35 | 439 | 12.5 | 57 | 3 |
| Playoffs | _ | 1/0 | | | | | | | | Playoffs | _ | | | | | | | | |
| Jan 6 | @ | KC | W | S | 2 | 15 | 7.5 | 10 | 0 | Jan 4 | @ | NE | W | S | 1 | 9 | 9.0 | 9 | 0 |
| Jan 13 | @ | NE | L | р | 1 | 4 | 4.0 | 4 | 0 | Jan 11 | @ | Bal | W | S | 2 | 12 | 6.0 | 12t | 1 |
| Totals | | | 1-1 | 2/1 | 3 | 19 | 6.3 | 10 | 0 | Jan 19 | @ | KC | L | S | 3 | 38 | 12.7 | 22 | 0 |
| | | | | | | | | | | Totals | | | 2-1 | 3/3 | 6 | 59 | 9.8 | 22 | 1 |
| 2018 Ten | nesse | | VAI/II | D/C | | CEIVING | A | 1 | TD | 2020 Tam | | . Titana | | | DE | CEIVINO | | | |
| Date | | Opp. | W/L | P/S | No | Yds | Avg | Lg | TD | 2020 Ten | nesse | | 1A//I | D/C | | CEIVING | A | 1 | TD |
| Sept 9 | @ | Mia | L | S | 1 | 12 | 12.0 | 12 | 0 | Date | @ | Орр. | W/L | P/S | No | Yds | Avg | Lg | TD |
| Sept 16 | _ | Hou | W | S | 0 | 0 | - | 0 | 0 | Sept 14 | @ | Den | W | S | 4 | 36 | 9.0 | 22 | 1 |
| Sept 23 | @ | Jax | W | S | 1 | 9 | 9.0 | 9 | 0 | Sept 20 | _ | Jax | W | S | 4 | 84 | 21.0 | 63 | 2 |
| Sept 30 | _ | Phi | W | S | 0 | 0 | - | 0 | 0 | Sept 27 | @ | Min | W | S | 5 | 61 | 12.2 | 21 | 0 |
| Oct 7 | @ | Buf | L | S | 0 | 0 | - | 0 | 0 | Oct 13 | | Buf | W | S | 5 | 40 | 8.0 | 14 | 2 |
| Oct 14 | | Bal | L | S | 1 | 12 | 12.0 | 12 | 0 | Oct 18 | | Hou | W | S | 1 | 13 | 13.0 | 13 | 0 |
| Oct 21 | @ | LAC | L | S | 2 | 11 | 5.5 | 8 | 0 | Oct 25 | | Pit | L | S | 1 | 9 | 9.0 | 9 | 0 |
| Nov 5 | @ | Dal | W | S | 2 | 33 | 16.5 | 26 | 1 | Nov 1 | @ | Cin | L | S | 2 | 29 | 14.5 | 19 | 0 |
| Nov 11 | | NE | W | S | 3 | 45 | 15.0 | 29 | 1 | Nov 8 | | Chi | W | S | 2 | 32 | 16.0 | 30 | 1 |
| Nov 18 | @ | Ind | L | S | 6 | 44 | 7.3 | 9 | 0 | Nov 12 | | Ind | L | S | 2 | 14 | 7.0 | 8 | 0 |
| Nov 26 | @ | Hou | L | S | 2 | 63 | 31.5 | 61t | 1 | Nov 22 | @ | Bal | W | S | 4 | 20 | 5.0 | 8 | 1 |
| Dec 2 | _ | NYJ | W | D | 2 | 29 | 14.5 | 18 | 0 | Nov 29 | @ | Ind | W | р | 0 | 0 | - | 0 | 0 |
| Dec 6 | | Jax | W | Š | 0 | 0 | | 0 | 0 | Dec 6 | - | Cle | Ĺ | ΙÁ | - | - | | - | - |
| Dec 16 | @ | NYG | ••• | - | • | d reserve on [| ec 11 201 | • | • | Dec 13 | @ | Jax | W | S | 2 | 20 | 10.0 | 11 | 0 |
| P00 IU | ۳ | Was | | 1 100 | oa on injuict | a rooorvo on L | , , , , , , , , , , , , , , , , , , , | • | | Dec 10 | ۳ | Det | ** | J | _ | 20 | 10.0 | | U |
| Dec 22 | | Ind | | | | | | | | Dec 20 Dec 27 | @ | GB | | | | | | | |
| Dec 22 | | IIIU | | 40/40 | 20 | 258 | 12.9 | 61t | 3 | Jan 3 | @ | Hou | | | | | | | |
| Dec 30 | | | 7.0 | | | | | | | | | | | | | | | | |
| | | | 7-6 | 13/12 | 20 | 230 | 12.9 | OIL | 3 | Totals | w | Hou | 9-4 | 12/11 | 32 | 358 | 11.2 | 63 | 7 |

| | | | | JO | NNU S | MITH' | s NFL | . STATI | STICS | | | | | |
|-------|------------|----|----|-----|-------|--------|-------|---------|-------|------|------|----|----|--|
| REGU | LAR SEASON | | | | RECI | EIVING | | | | RUSH | IING | | | |
| Year | Team | GP | GS | No | Yds | Avg | Lg | TD | Att | Yds | Avg | Lg | TD | |
| 2017 | Tennessee | 16 | 13 | 18 | 157 | 8.7 | 32t | 2 | 0 | 0 | - | 0 | 0 | |
| 2018 | Tennessee | 13 | 12 | 20 | 258 | 12.9 | 61t | 3 | 0 | 0 | - | 0 | 0 | |
| 2019 | Tennessee | 16 | 14 | 35 | 439 | 12.5 | 57 | 3 | 4 | 78 | 19.5 | 57 | 0 | |
| 2020 | Tennessee | 12 | 11 | 32 | 358 | 11.2 | 63 | 7 | 2 | 4 | 2.0 | 3 | 1 | |
| NFL T | otals | 57 | 50 | 105 | 1,212 | 11.5 | 63 | 15 | 6 | 82 | 13.7 | 57 | 1 | |
| PLAY | OFFS | | | | RECI | EIVING | | | | RUSH | IING | | | |
| Year | Team | GP | GS | No | Yds | Avg | Lg | TD | Att | Yds | Avg | Lg | TD | |
| 2017 | Tennessee | 2 | 1 | 3 | 19 | 6.3 | 10 | 0 | 0 | 0 | - | 0 | 0 | |
| 2019 | Tennessee | 3 | 3 | 6 | 59 | 9.8 | 22 | 1 | 0 | 0 | - | 0 | 0 | |
| NFL T | otals | 5 | 4 | 9 | 78 | 8.7 | 22 | 1 | 0 | 0 | - | 0 | 0 | |

Single-Game Highs

Receptions - 6 (Twice, last vs. Tampa Bay 10/27/19) Receiving Yards - 84 vs. Jacksonville (9/20/20)

Long Reception - 63 vs. Jacksonville (9/20/20)

Receiving Touchdowns - 2 (Twice, last vs. Buffalo 10/13/20)

Rushes - 1 (Six times, last at Jacksonville 12/13/20)

Rushing Yards - 57 vs. Houston (12/15/19) Long Rush - 57 vs. Houston (12/15/19)

Rushing Touchdowns - 1 vs. Indianapolis (11/12/20)

Playoff Single-Game Highs

Receptions - 3 at Kansas City (1/19/20) Receiving Yards - 38 at Kansas City (1/19/20) Long Reception - 22 at Kansas City (1/19/20) Touchdowns - 1 at Baltimore (1/11/20)

Additional Career Statistics

Misc. Tackles - 1 (2017), 1 (2018), 4 (2019) Kickoff Returns - 1 for 16 yards (2019)



23 SMITH

CORNERBACK = 6'0" = 195 LBS = COLLEGE: TOWSON ACQUIRED: FREE AGENT = 2017 = NFL EXPERIENCE (NFL/TITANS): 5/4

HOMETOWN: RALEIGH, N.C.

GAMES PLAYED/GAMES STARTED: 37/6 (PLAYOFFS: 5/2)

PRO: The Titans added free agent cornerback Tye Smith to the roster during the 2017 offseason to provide competition and flexibility in the secondary. The 6-foot, 195-pounder made the Titans' roster out of training camp in 2017 and set then career-highs with 11 tackles, an interception and eight special teams tackles. He spent the entire 2018 campaign on injured reserve, but bounced back to make a career-best 24 tackles in 2019. Smith entered the league as the Seattle Seahawks fifth-round pick (170th overall) in the 2015 NFL Draft. He spent the 2016 season on the Seahawks and Washington practice squads.

CAREER HIGHLIGHTS:

- In 2019, Smith saw action in nine games and collected a career-best 24 tackles. He produced some big plays during the season, including a 63-yard touchdown return of a blocked field goal at Indianapolis and a forced fumble that was returned 47 yards by Jayon Brown at Oakland.
- In 2017, Smith played in a career-high 15 games in his first season with the Titans and posted 11 tackles, an interception and eight special teams stops.

TITANS TIDBITS:

- In the spring of 2018, Smith hosted his first "Simple Greatness" youth football clinic at St. Augustine University in his hometown of Raleigh, N.C. Smith says Simple Greatness to him means, "It can't be measured. It means heart, dedication. It's all the intangibles that we as a society overlook because we look so much at things we can measure." Fellow NFL players Todd Gurley II, Jamison Crowder and Keith Marshall were special quest coaches.
- Smith enjoys volunteering his free time in the community and he helped raise money for Habitat for Humanity in 2018 with a bowling event and kids field day activity in his hometown of Raleigh. N.C.
- In May 2019, Smith held the second annual Simple Greatness Football Camp, hosting 300 kids for the free camp in Raleigh.
- He has his own website, www.simplegns.com.

CAREER TRANSACTIONS:

- The Raleigh, N.C. native was selected by the Seattle Seahawks in the fifth round (170th overall) of the 2015 NFL Draft.
- Waived by the Seahawks on Sept. 3, 2016.
- Signed by the Seahawks to the team's practice squad on Sept. 8, 2016.
- Waived by the Seahawks on Sept. 20, 2016.
- Signed by Washington to the team's practice squad on Sept. 27, 2016.
- Signed by the Titans as a free agent on Jan. 1, 2017.
- Re-signed by the Titans as a free agent on March 17, 2019.
- Waived by the Titans on Nov. 2, 2019 and re-signed by the Titans on Nov. 5, 2019
- Re-signed by the Titans as a free agent on April 21, 2019.
- Released by the Titans on Sept. 5, 2020 and signed to the team's practice squad a day later.
- Signed by the Titans to their active roster from the practice squad on Sept. 14, 2020.

SEASON RECAPS:

2020 (9/2 - Tennessee): Has tied for the team lead in special teams tackles once in 2020 (vs. CLE).

- At Denver (9/14), played as a reserve on special teams.
- Against Jacksonville (9/20), saw action as a reserve at cornerback and posted two tackles.

- At Minnesota (9/27), played as a reserve at cornerback and on special teams
- Against Buffalo (10/13), saw significant action as a reserve at cornerback and tallied two tackles.
- Against Houston (10/18), played as a reserve on special teams and saw limited snaps at cornerback where he recorded a tackle.
- Against Pittsburgh (10/25), started at cornerback and registered four tackles.
- At Cincinnati (11/1), was inactive.
- At Indianapolis (11/29), played as a reserve on special teams.
- Against Cleveland (12/6), tied for the team lead with a special teams stop on coverage units.
- At Jacksonville (12/13), started at cornerback and notched three tackles, including a stop for loss and a pass defensed. Shot into the backfield and stonewalled James Robinson for a four-yard loss on a rush off left end early in the first quarter. Broke up a pass intended for Collin Johnson in the first stanza.
- **2019 (9/3, 3/0 Tennessee):** Played in nine games with three starts at cornerback and collected 24 tackles, two forced fumbles, four special teams stops and touchdown return on a blocked field goal. Was inactive for six games and spent one week off the roster. Appeared in all three postseason contests and recorded two special teams tackles. Led the team in special teams tackles three times in 2019 (at DEN, vs. LAC, at KC).
- At Denver (10/13), led the team with two special teams tackles on coverage units.
- At Indianapolis (12/1), saw action as a reserve at cornerback and posted eight tackles, a forced fumble and a blocked field goal returned for a touchdown. Scooped up Dane Cruikshank's blocked field goal of Adam Vinatieri's 46-yard attempt and raced 63 yards for a touchdown to give the Titans a 24-17 lead late in the fourth quarter. Clinched the victory by forcing a Ross Travis fumble that was recovered by Kamalei Correa at the Titans' eight-yard line late in the fourth quarter.
- At Oakland (12/8), started at cornerback and amassed eight tackles and a
 forced fumble. Forced a Darren Waller fumble along the sideline that was
 scooped up by Jayon Brown and returned 47 yards for a touchdown early
 in the fourth quarter.
- Against Houston (12/15), started at cornerback and totaled four tackles.
- At Houston (12/29), started at cornerback and recorded four tackles.
- At Kansas City (1/19), tied for the team lead with two special teams tackles on coverage units.
- **2018 (0/0 Tennessee):** Placed on injured reserve on July 31 after suffering an injury during training camp.
- 2017 (15/1, 2/2 Tennessee): Played in 15 games with one start at cornerback and set career-highs with 11 tackles, an interception and eight special teams tackles. Was inactive for one contest. Started his first two career postseason games and tallied eight tackles and two special teams stops. Collected his first career NFL interception at Miami (10/8/17). Made his first career NFL start at cornerback against the Los Angeles Rams (12/24/17). Led or tied for the team lead in special teams tackles twice in 2017 (vs. HOU, at SF).
- Against Oakland (9/10), saw action as a reserve on special teams and limited snaps as an extra cornerback. Posted his first career tackle on defense.
- At Miami (10/8), played as a reserve at cornerback and notched his first career interception. Notched two special teams tackles on coverage units. Registered his first career interception when he picked off a Jay Cutler pass

that was deflected by Wesley Woodyard in the second quarter.

- Against Houston (12/3), tied for the team lead with two special teams tackles on coverage units.
- At San Francisco (12/17), led the team with two special teams tackles on coverage units.
- · Against Los Angeles Rams (12/24), made his first career NFL start at cornerback and notched six tackles. Registered a special teams tackle on coverage units.
- · Against Jacksonville (12/31), saw significant action as a reserve at cornerback and tallied four tackles.
- At Kansas City (1/6), started at cornerback and recorded five tackles in his first career postseason game. Posted a special teams tackle.
- At New England (1/13), started at cornerback and registered three tackles. Notched a special teams tackle on coverage units. Stopped James White for no gain on a rush off left tackle in the final stanza.

2016 (0/0 - Seattle, Washington): Spent time on the Seahawks and Washington practice squads.

2015 (4/0 - Seattle): Was inactive for most of the season but appeared in four games on special teams and recorded one special teams tackle.

• Against Chicago (9/27), made his NFL debut and posted one special teams tackle.

COLLEGE:

- · Appeared in 50 games with 42 starts over his four-year career at Towson. Recorded the fifth-most tackles in program history with 312, five interceptions with one returned for a touchdown, 28 passes defensed, four sacks, five forced fumbles and two fumble recoveries.
- As a senior (2014), started all 12 games at cornerback. Posted 84 tackles, 2.5 tackles for loss, one interception, six passes defensed, forced one fumble and recovered one fumble. Was first team All-CAA selection and

AP FCS All-American as a senior.

- As a junior (2013), appeared in all 16 games and started 15. Recorded 103 tackles, 4.5 for loss, one sack, two interceptions, ranked eighth in the league in passes defensed with 14, forced two fumbles and recovered one fumble. Named second team All-CAA and was a member of the preseason All-CAA team.
- As a sophomore (2012), started all 11 games for the Tigers. Had a teamleading 75 tackles, one interception, forced two fumbles and recovered one fumble. Earned third team All-CAA honors.
- As a freshman (2011), appeared in 11 games and made four starts as a true freshman. Posted 49 tackles, two interceptions for 45 yards, forced one fumble and recovered one fumble.
- Majored in sports management and minored in business at Towson.

PERSONAL:

- Attended Wakefield (N.C.) High School where he played cornerback, wide receiver and returned kicks. Posted 88 tackles, four interceptions, eight pass breakups and three tackles for loss as a senior. Also caught 16 passes for 307 yards and three touchdowns on offense and tallied 515 vards as a return specialist in 2010.
- · Son of Willie and Keyya Frederick.
- · Has eight siblings.

- · List of favorites: (movie) the "Bourne Series"; (musician or band) Lil Wavne: (athlete) LeBron James: (book) "A New Earth: Awakening Your Life's Purpose" by Eckhart Tolle; (hobbies) bowling, fishing and playing XBox.
- Follow Smith on Instagram at @TyeSmith.
- Follow Smith on Twitter at @TyeSmithCB.
- · Born Tye Smith on May 3, 1993 in Raleigh, N.C.

| D-4- | ttle Seal | | | T-11 |) - I - · | | CI | V.I. | ODE | TEI | lt | V-I- | TD | DD | | | V.I. | C T | | nessee ' | | | _ | |
|--|--|--|--|--|--|---|--|--|---|---|--|---|--|---|---|--|---|--|---|---|---|---|--|-----|
| Date | Opp | | P/S | Tot S | 60l0 <i>l</i> | Asst | Sk | - Yds | QBP | IFL | Int- | Yds - | ·ID | טץ | H | FR- | Yds | Spi | Date | Орр | W/L | | Tot S | Sol |
| Sept 13 | @ StL | LD | | | | | | | | | | | | | | | | | Sept 8 | @ Cle | W | IA | | |
| Sept 20 | @ GB | L | IA | | ^ | ^ | | | | | ^ | | ^ | ^ | ^ | ^ | | | Sept 15 | Ind | L | IA | | |
| Sept 27 | Chi | W | p | 0 | 0 | 0 | 0.0 | 0.0 | 0 | 0 | 0 | 0 | 0 | 0 | 0 | 0 | 0 | 1 | Sept 19 | @ Jax | L | р | 0 | |
| Oct 5 | Det | W | р | 0 | 0 | 0 | 0.0 | 0.0 | 0 | 0 | 0 | 0 | 0 | 0 | 0 | 0 | 0 | 0 | Sept 29 | @ Atl | W | IA | | |
| Oct 11 | @ Cin | L | IA | | | | | | | | | | | | | | | | Oct 6 | Buf | L | IA | | |
| Oct 18 | Car | L | IA | | | | | | | | | | | | | | | | Oct 13 | @ Den | L | p | 0 | |
| Oct 22 | @ SF | WD | | | | | | | | | | | | | | | | | Oct 20 | LAC | W | p | 0 | |
| Nov 1 | @ Dal | W | IA | | | | | | | | | | | | | | | | Oct 27 | TB | W | p | 0 | |
| Nov 15 | Ari | L | IA | | | | | | | | | | | | | | | | Nov 3 | @ Car | LI | NOR | | |
| Nov 22 | SF | W | IA | | | | | | | | | | | | | | | | Nov 10 | KC | W | IA | | |
| Nov 29 | Pit | W | IA | | | | | | | | | | | | | | | | Nov 24 | Jax | W | IA | | |
| Dec 6 | @ Min | W | IA | | | | | | | | | | | | | | | | Dec 1 | @ Ind | W | р | 8 | |
| Dec 13 | @ Bal | W | IA | | | | | | | | | | | | | | | | Dec 8 | @ Oak | W | S | 8 | |
| Dec 20 | Cle | W | р | 0 | 0 | 0 | 0.0 | 0.0 | 0 | 0 | 0 | 0 | 0 | 0 | 0 | 0 | 0 | 0 | Dec 15 | Hou | L | S | 4 | |
| Dec 27 | StL | L | p | 0 | 0 | 0 | 0.0 | 0.0 | 0 | 0 | 0 | 0 | 0 | 0 | 0 | 0 | 0 | 0 | Dec 22 | NO | L | D | 0 | |
| Jan 3 | @ Ari | W | ΙÀ | | | | | | | | | | | | | | | | Dec 29 | @ Hou | W | Ś | 4 | |
| otals | | 10-6 | 4/0 | 0 | 0 | 0 | 0.0 | 0.0 | 0 | 0 | 0 | 0 | 0 | 0 | 0 | 0 | 0 | 1 | Totals | | 9-7 | 9/3 | 24 | 1 |
| | | | | | | | | | | | | | | | | | | | Playoffs | | | | | |
| 2017 Ten | nessee ' | Titans | ; | | | | | | | | | | | | | | | | | @ NE | W | р | 0 | |
| | | | | | | | | | | | | | | | | | | | Jan 4 | (W. INI- | | | | |
| | aaO | W/L | P/S | Tot S | Solo A | Asst | Sk | - Yds | QBP | TFL | Int- | Yds - | TD | PD | FF | FR- | Yds | SpT | Jan 4 Jan 11 | @ NE @ Bal | | | | |
| Date | Opp Oak | _ | | Tot S | Solo A | Asst 0 | _ | | QBP 0 | TFL 0 | Int- | Yds - | TD | PD | FF | FR - | Yds 0 | SpT | Jan 11 | @ Bal | W | p | 0 | |
| Date Sept 10 | Oak | L | р | | | | Sk 0.0 | - Yds 0.0 | | | | | | | | | | _ | Jan 11 Jan 19 | - | W L | p p | 0 | |
| Date Sept 10 Sept 17 | Oak @ Jax | L W | p IA | 1 | 1 | 0 | 0.0 | 0.0 | 0 | 0 | 0 | 0 | 0 | 0 | 0 | 0 | 0 | 0 | Jan 11 | @ Bal | W | p | 0 | |
| Date Sept 10 Sept 17 Sept 24 | Oak @ Jax Sea | L W W | p IA p | 1 | 1 | 0 | 0.0 | 0.0 | 0 | 0 | | 0 | 0 | 0 | 0 | 0 | 0 | 0 | Jan 11 Jan 19 Totals | @ Bal @ KC | W L 2-1 | р р 3/0 | 0 | |
| Date Sept 10 Sept 17 Sept 24 Oct 1 | Oak @ Jax Sea @ Hou | L W W L | p IA p p | 0 0 | 0 0 | 0 0 0 | 0.0 0.0 0.0 | 0.0 0.0 0.0 | 0 0 0 | 0 0 0 | 0 | 0 0 0 | 0 0 0 | 0 0 0 | 0 0 0 | 0 0 0 | 0 0 0 | 0 0 0 | Jan 11 Jan 19 Totals 2020 Ter | @ Bal @ KC | W L 2-1 Titans | р р 3/0 | 0 0 0 | 80 |
| Date Sept 10 Sept 17 Sept 24 Oct 1 Oct 8 | Oak @ Jax Sea @ Hou @ Mia | L W W L | p IA p p | 0 0 0 | 1 0 0 0 | 0 0 0 0 | 0.0 0.0 0.0 0.0 | 0.0 0.0 0.0 0.0 | 0 0 0 | 0 0 0 | 0 0 0 1 | 0 0 0 14 | 0 0 0 0 | 0 0 0 1 | 0 0 0 | 0 0 0 | 0 0 0 | 0 0 0 2 | Jan 11 Jan 19 Totals 2020 Ter Date | @ Bal @ KC | W L 2-1 Titans W/L | p p 3/0 s P/S | 0 0 0 | |
| Date Sept 10 Sept 17 Sept 24 Oct 1 Oct 8 Oct 16 | Oak @ Jax Sea @ Hou @ Mia Ind | L W W L L | p IA p p p | 1 0 0 0 0 | 1 0 0 0 0 | 0 0 0 0 | 0.0 0.0 0.0 0.0 0.0 | 0.0 0.0 0.0 0.0 0.0 | 0 0 0 0 | 0 0 0 0 | 0 0 0 1 | 0 0 0 14 0 | 0 0 0 0 | 0 0 0 1 | 0 0 0 0 | 0 0 0 0 | 0 0 0 0 | 0 0 0 2 0 | Jan 11 Jan 19 Totals 2020 Ter Date Sept 14 | @ Bal @ KC nnessee Opp @ Den | W L 2-1 Titans W/L W | 9 p 3/0 s P/S | 0 0 0 | |
| Date Sept 10 Sept 17 Sept 24 Oct 1 Oct 8 Oct 16 Oct 22 | Oak @ Jax Sea @ Hou @ Mia Ind @ Cle | L W W L L W | P IA P P P P P | 1 0 0 0 0 | 1 0 0 0 0 | 0 0 0 0 0 | 0.0 0.0 0.0 0.0 0.0 0.0 | 0.0 0.0 0.0 0.0 0.0 0.0 | 0 0 0 0 | 0 0 0 0 | 0 0 0 1 0 | 0 0 0 14 0 | 0 0 0 0 0 | 0 0 0 1 0 | 0 0 0 0 0 | 0 0 0 0 0 | 0 0 0 0 0 | 0 0 0 2 0 0 | Jan 11 Jan 19 Totals 2020 Ter Date Sept 14 Sept 20 | @ Bal @ KC nnessee Opp @ Den Jax | W L 2-1 Titans W/L W | 9 p 3/0 S P/S p p | 0 0 0 Tot: | So |
| Date Sept 10 Sept 17 Sept 24 Oct 1 Oct 8 Oct 16 Oct 22 Nov 5 | Oak @ Jax Sea @ Hou @ Mia Ind @ Cle Bal | L W W L L W W | P IA P P P P P | 1 0 0 0 0 0 | 1 0 0 0 0 0 | 0 0 0 0 0 | 0.0 0.0 0.0 0.0 0.0 0.0 0.0 | 0.0 0.0 0.0 0.0 0.0 0.0 0.0 | 0 0 0 0 0 | 0 0 0 0 0 | 0 0 0 1 0 0 | 0 0 0 14 0 0 | 0 0 0 0 0 | 0 0 0 1 0 0 | 0 0 0 0 0 | 0 0 0 0 0 | 0 0 0 0 0 | 0 0 0 2 0 0 | Jan 11 Jan 19 Totals 2020 Ter Date Sept 14 Sept 20 Sept 27 | @ Bal @ KC nnessee Opp @ Den Jax @ Min | W L 2-1 Titans W/L W W | 3/0 8 P/S P P | 0 0 0 Tot: | So |
| Date Sept 10 Sept 17 Sept 24 Oct 1 Oct 8 Oct 16 Oct 22 Nov 5 Nov 12 | Oak @ Jax Sea @ Hou @ Mia Ind @ Cle Bal Cin | L W W L L W W | P IA P P P P P P | 1 0 0 0 0 0 0 | 1 0 0 0 0 0 0 | 0 0 0 0 0 0 | 0.0 0.0 0.0 0.0 0.0 0.0 0.0 | 0.0 0.0 0.0 0.0 0.0 0.0 0.0 | 0 0 0 0 0 0 0 0 0 0 | 0 0 0 0 0 0 | 0 0 0 1 0 0 0 | 0 0 0 14 0 0 0 | 0 0 0 0 0 0 | 0 0 0 1 0 0 0 | 0 0 0 0 0 0 | 0 0 0 0 0 0 | 0 0 0 0 0 0 | 0 0 0 2 0 0 0 | Jan 11 Jan 19 Totals 2020 Ter Date Sept 14 Sept 20 Sept 27 Oct 13 | @ Bal @ KC nnessee Opp @ Den Jax @ Min Buf | W L 2-1 Titans W/L W W W | 3/0 S P/S P P P P P P | 0 0 Tot 3 0 2 0 2 | |
| Date Sept 10 Sept 17 Sept 24 Oct 1 Oct 8 Oct 16 Oct 22 Nov 5 Nov 12 Nov 16 | Oak @ Jax Sea @ Hou @ Mia Ind @ Cle Bal Cin @ Pit | W W L L W W W | P IA P P P P P P P | 1 0 0 0 0 0 0 0 | 1 0 0 0 0 0 0 0 | 0 0 0 0 0 0 0 | 0.0 0.0 0.0 0.0 0.0 0.0 0.0 0.0 | 0.0 0.0 0.0 0.0 0.0 0.0 0.0 0.0 | 0 0 0 0 0 0 | 0 0 0 0 0 0 | 0 0 0 1 0 0 0 | 0 0 0 14 0 0 0 | 0 0 0 0 0 0 | 0 0 0 1 0 0 0 | 0 0 0 0 0 0 | 0 0 0 0 0 0 | 0 0 0 0 0 0 0 | 0 0 0 2 0 0 1 | Jan 11 Jan 19 Totals 2020 Ter Date Sept 14 Sept 20 Sept 27 Oct 13 Oct 18 | @ Bal @ KC nnessee Opp @ Den Jax @ Min Buf Hou | W L 2-1 Titans W/L W W W W | 7 p p 3/0 S P/S p p p p p p p | 0 0 0 Tot 5 0 2 0 2 | So |
| Date Sept 10 Sept 17 Sept 24 Oct 1 Oct 8 Oct 16 Oct 22 Nov 5 Nov 12 Nov 16 Nov 26 | Oak @ Jax Sea @ Hou @ Mia Ind @ Cle Bal Cin @ Pit @ Ind | L W W L L W W W L | P IA P P P P P P P P | 1 0 0 0 0 0 0 0 0 | 1 0 0 0 0 0 0 0 | 0 0 0 0 0 0 0 | 0.0 0.0 0.0 0.0 0.0 0.0 0.0 0.0 0.0 | 0.0 0.0 0.0 0.0 0.0 0.0 0.0 0.0 0.0 | 0 0 0 0 0 0 0 | 0 0 0 0 0 0 | 0 0 0 1 0 0 0 0 | 0 0 0 14 0 0 0 0 | 0 0 0 0 0 0 0 | 0 0 0 1 0 0 0 0 | 0 0 0 0 0 0 0 | 0 0 0 0 0 0 | 0 0 0 0 0 0 0 | 0 0 0 2 0 0 1 0 0 | Jan 11 Jan 19 Totals 2020 Ter Date Sept 14 Sept 20 Sept 27 Oct 13 Oct 18 Oct 25 | @ Bal @ KC onnessee Opp @ Den Jax @ Min Buf Hou Pit | W L 2-1 Titans W/L W W W W | 9 p 3/0 S P/S P p p p p S S | 0 0 Tot 3 0 2 0 2 | |
| Date Sept 10 Sept 17 Sept 24 Oct 1 Oct 8 Oct 16 Oct 22 Nov 5 Nov 12 Nov 16 Nov 26 Occ 3 | Oak @ Jax Sea @ Hou @ Mia Ind @ Cle Bal Cin @ Pit @ Ind Hou | L W W L L W W W W | P IA P P P P P P P P | 1 0 0 0 0 0 0 0 0 0 | 1 0 0 0 0 0 0 0 0 | 0 0 0 0 0 0 0 | 0.0 0.0 0.0 0.0 0.0 0.0 0.0 0.0 0.0 | 0.0 0.0 0.0 0.0 0.0 0.0 0.0 0.0 0.0 | 0 0 0 0 0 0 0 | 0 0 0 0 0 0 0 | 0 0 0 1 0 0 0 0 0 | 0 0 0 14 0 0 0 0 0 | 0 0 0 0 0 0 0 | 0 0 0 1 0 0 0 0 0 | 0 0 0 0 0 0 0 | 0 0 0 0 0 0 0 | 0 0 0 0 0 0 0 0 | 0 0 0 2 0 0 1 0 0 0 | Jan 11 Jan 19 Totals 2020 Ter Date Sept 14 Sept 20 Sept 27 Oct 13 Oct 18 Oct 25 Nov 1 | @ Bal @ KC Opp @ Den Jax @ Min Buf Hou Pit @ Cin | W L 2-1 Titans W/L W W W W W W L L | 9 p | 0 0 0 Tot 5 0 2 0 2 | So |
| Date Sept 10 Sept 17 Sept 24 Oct 1 Oct 8 Oct 16 Oct 22 Nov 5 Nov 12 Nov 16 Nov 26 Dec 3 Dec 10 | Oak @ Jax Sea @ Hou @ Mia Ind @ Cle Bal Cin @ Pit @ Ind Hou @ Ari | L W W L L W W W L W | P IA P P P P P P P P P P P P P P P P P P | 1 0 0 0 0 0 0 0 0 0 | 1 0 0 0 0 0 0 0 0 0 | 0 0 0 0 0 0 0 0 | 0.0 0.0 0.0 0.0 0.0 0.0 0.0 0.0 0.0 0.0 | 0.0 0.0 0.0 0.0 0.0 0.0 0.0 0.0 0.0 0.0 | 0 0 0 0 0 0 0 0 | 0 0 0 0 0 0 0 0 | 0 0 0 1 0 0 0 0 0 | 0 0 0 14 0 0 0 0 0 0 | 0 0 0 0 0 0 0 0 | 0 0 0 1 0 0 0 0 0 0 | 0 0 0 0 0 0 0 0 | 0 0 0 0 0 0 0 0 | 0 0 0 0 0 0 0 0 | 0 0 0 2 0 0 0 1 0 0 0 0 | Jan 11 Jan 19 Totals 2020 Ter Date Sept 14 Sept 20 Sept 27 Oct 13 Oct 18 Oct 25 Nov 1 Nov 8 | @ Bal @ KC nnessee Opp @ Den Jax @ Min Buf Hou Pit @ Cin Chi | W L 2-1 Titans W/L W W W W W U U U U W W W W | 9 p p p p p p p p p p p p p S IA IR | 0 0 0 Tot 5 0 2 0 2 | |
| Date Sept 10 Sept 17 Sept 24 Oct 1 Oct 8 Oct 16 Oct 22 Nov 5 Nov 12 Nov 16 Nov 26 Dec 3 Dec 10 Dec 17 | Oak @ Jax Sea @ Hou @ Mia Ind @ Cle Bal Cin @ Pit @ Ind Hou @ Ari @ SF | L W W L W W W L W | P IA P P P P P P P P P | 1 0 0 0 0 0 0 0 0 0 0 | 1 0 0 0 0 0 0 0 0 0 0 | 0 0 0 0 0 0 0 0 0 | 0.0 0.0 0.0 0.0 0.0 0.0 0.0 0.0 0.0 0.0 | 0.0 0.0 0.0 0.0 0.0 0.0 0.0 0.0 0.0 0.0 | 0 | 0 0 0 0 0 0 0 0 0 0 0 0 | 0 0 0 1 0 0 0 0 0 0 | 0 0 0 14 0 0 0 0 0 0 | 0 0 0 0 0 0 0 0 0 | 0 0 0 1 0 0 0 0 0 0 | 0 0 0 0 0 0 0 0 | 0 0 0 0 0 0 0 0 | 0 0 0 0 0 0 0 0 0 | 0 0 0 2 0 0 1 0 0 0 2 0 0 2 | Jan 11 Jan 19 Totals 2020 Ter Date Sept 14 Sept 20 Sept 27 Oct 13 Oct 18 Oct 25 Nov 1 | @ Bal @ KC Opp @ Den Jax @ Min Buf Hou Pit @ Cin | W L 2-1 Titans W/L W W W W W W L L | 9 p | 0 0 0 Tot 5 0 2 0 2 | |
| Date Sept 10 Sept 17 Sept 24 Oct 1 Oct 8 Oct 16 Oct 22 Nov 5 Nov 12 Nov 16 Nov 26 Dec 3 Dec 10 Dec 17 Dec 24 | Oak @ Jax Sea @ Hou @ Mia Ind @ Cle Bal Cin @ Pit @ Ind Hou @ Ari @ SF LAR | L W W L L W W W U L L | P IA P P P P P P P P P P P P P P P P P P | 1 0 0 0 0 0 0 0 0 0 0 0 0 | 1 0 0 0 0 0 0 0 0 0 0 0 0 0 0 0 0 0 0 0 | 0 0 0 0 0 0 0 0 0 | 0.0 0.0 0.0 0.0 0.0 0.0 0.0 0.0 0.0 0.0 | 0.0 0.0 0.0 0.0 0.0 0.0 0.0 0.0 0.0 0.0 | 0 | 0 0 0 0 0 0 0 0 0 0 0 0 0 | 0 0 0 1 0 0 0 0 0 0 0 0 | 0 0 0 14 0 0 0 0 0 0 0 | 0 0 0 0 0 0 0 0 0 0 | 0 0 0 1 0 0 0 0 0 0 0 | 0 0 0 0 0 0 0 0 0 | 0 0 0 0 0 0 0 0 0 | 0 0 0 0 0 0 0 0 0 0 | 0 0 0 2 0 0 1 0 0 0 2 0 0 2 0 0 2 | Jan 11 Jan 19 Totals 2020 Ter Date Sept 14 Sept 20 Sept 27 Oct 13 Oct 18 Oct 25 Nov 1 Nov 8 | @ Bal @ KC nnessee Opp @ Den Jax @ Min Buf Hou Pit @ Cin Chi | W L 2-1 Titans W/L W W W W W U U U U W W W W | 9 p p p p p p p p p p p p p S IA IR | 0 0 0 Tot 5 0 2 0 2 | |
| Date Sept 10 Sept 17 Sept 24 Oct 1 Oct 8 Oct 16 Oct 22 Nov 5 Nov 12 Nov 16 Nov 26 Dec 3 Dec 10 Dec 17 Dec 24 | Oak @ Jax Sea @ Hou @ Mia Ind @ Cle Bal Cin @ Pit @ Ind Hou @ Ari @ SF | L W W L W W W L W | P IA P P P P P P P P P | 1 0 0 0 0 0 0 0 0 0 0 | 1 0 0 0 0 0 0 0 0 0 0 | 0 0 0 0 0 0 0 0 0 0 0 | 0.0 0.0 0.0 0.0 0.0 0.0 0.0 0.0 0.0 0.0 | 0.0 0.0 0.0 0.0 0.0 0.0 0.0 0.0 0.0 0.0 | 0 | 0 0 0 0 0 0 0 0 0 0 0 0 | 0 0 0 1 0 0 0 0 0 0 | 0 0 0 14 0 0 0 0 0 0 | 0 0 0 0 0 0 0 0 0 0 | 0 0 0 1 0 0 0 0 0 0 | 0 0 0 0 0 0 0 0 | 0 0 0 0 0 0 0 0 | 0 0 0 0 0 0 0 0 0 | 0 0 0 2 0 0 1 0 0 0 2 0 0 2 | Jan 11 Jan 19 Totals 2020 Ter Date Sept 14 Sept 20 Sept 27 Oct 13 Oct 18 Oct 28 Nov 1 Nov 8 Nov 12 | @ Bal @ KC onnessee Opp @ Den Jax @ Min Buf Hou Pit @ Cin Chi Ind | W L 2-1 Titans W/L W W W W L L W L | p p 3/0 S P/S P P P P P P P P P P P P P P P P P | 0 0 0 Tot 5 0 2 0 2 | |
| Date Sept 10 Sept 17 Sept 24 Oct 1 Oct 8 Oct 16 Oct 22 Nov 5 Nov 12 Nov 16 Dec 3 Dec 10 Dec 17 Dec 24 Dec 31 Totals | Oak @ Jax Sea @ Hou @ Mia Ind @ Cle Bal Cin @ Pit @ Ind Hou @ Ari @ SF LAR | L W W L L W W W U L L | P IA P P P P P P P P P P P S | 1 0 0 0 0 0 0 0 0 0 0 0 0 | 1 0 0 0 0 0 0 0 0 0 0 0 0 0 0 0 0 0 0 0 | 0 0 0 0 0 0 0 0 0 | 0.0 0.0 0.0 0.0 0.0 0.0 0.0 0.0 0.0 0.0 | 0.0 0.0 0.0 0.0 0.0 0.0 0.0 0.0 0.0 0.0 | 0 | 0 0 0 0 0 0 0 0 0 0 0 0 0 0 0 0 0 0 0 | 0 0 0 1 0 0 0 0 0 0 0 0 | 0 0 0 14 0 0 0 0 0 0 0 | 0 0 0 0 0 0 0 0 0 0 | 0 0 0 1 0 0 0 0 0 0 0 | 0 0 0 0 0 0 0 0 0 | 0 0 0 0 0 0 0 0 0 | 0 0 0 0 0 0 0 0 0 0 | 0 0 0 2 0 0 1 0 0 0 2 0 0 2 0 0 2 | Jan 11 Jan 19 Totals 2020 Ter Date Sept 14 Sept 20 Sept 27 Oct 13 Oct 18 Oct 25 Nov 1 Nov 8 Nov 12 Nov 22 | @ Bal @ KC nnessee Opp @ Den Jax @ Min Buf Hou Pit @ Cin Chi Ind @ Bal | W L 2-1 Titans W/L W W W W W L L W | P | 0 0 0 0 2 0 2 0 2 1 4 | Sol |
| Date Sept 10 Sept 17 Sept 24 Oct 1 Oct 8 Oct 16 Oct 22 Nov 5 Nov 12 Nov 16 Nov 26 Dec 3 Dec 10 Dec 17 Dec 24 Dec 31 | Oak @ Jax Sea @ Hou @ Mia Ind @ Cle Bal Cin @ Pit @ Ind Hou @ Ari @ SF LAR | W W L L W W W L W W L L | P IA P P P P P P P P P P P P P P P P P P | 1 0 0 0 0 0 0 0 0 0 0 0 0 0 0 0 0 0 0 0 | 1 0 0 0 0 0 0 0 0 0 0 0 0 0 0 0 0 0 0 0 | 0 0 0 0 0 0 0 0 0 0 0 | 0.0 0.0 0.0 0.0 0.0 0.0 0.0 0.0 0.0 0.0 | 0.0 0.0 0.0 0.0 0.0 0.0 0.0 0.0 | 0 0 0 0 0 0 0 0 0 | 0 0 0 0 0 0 0 0 0 0 0 0 0 0 0 0 0 0 0 | 0 0 0 1 0 0 0 0 0 0 0 0 | 0 0 0 14 0 0 0 0 0 0 0 0 | 0 0 0 0 0 0 0 0 0 0 | 0 0 0 1 0 0 0 0 0 0 0 0 | 0 0 0 0 0 0 0 0 0 0 | 0 0 0 0 0 0 0 0 0 | 0 0 0 0 0 0 0 0 0 0 0 | 0 0 0 2 0 0 1 0 0 0 0 2 0 0 2 0 0 0 2 1 0 0 0 0 | Jan 11 Jan 19 Totals 2020 Ter Date Sept 14 Sept 20 Sept 27 Oct 13 Oct 18 Oct 25 Nov 1 Nov 8 Nov 12 Nov 22 Nov 29 | @ Bal @ KC nnessee Opp @ Den Jax @ Min Buf Hou Pit @ Cin Chi Ind @ Bal @ Ind | W L 2-1 Titans W/L W W W W W L L W L | P p 3/0 3/0 P/S P P P P P P P P P P P P P P P P P P | 0 0 0 0 2 0 2 2 1 4 | Sol |
| Date Sept 10 Sept 17 Sept 24 Oct 1 Oct 8 Oct 16 Oct 22 Nov 5 Nov 12 Nov 16 Nov 26 Dec 3 Dec 10 Dec 17 Dec 24 Dec 31 Totals Playoffs | Oak @ Jax Sea @ Hou @ Mia Ind @ Cle Bal Cin @ Pit @ Ind Hou @ Ari @ SF LAR | W W L L W W W L W W L L | PIA PPPPPPPSPSP | 1 0 0 0 0 0 0 0 0 0 0 0 0 0 0 0 0 0 0 0 | 1 0 0 0 0 0 0 0 0 0 0 0 0 0 0 0 0 0 0 0 | 0 0 0 0 0 0 0 0 0 0 0 | 0.0 0.0 0.0 0.0 0.0 0.0 0.0 0.0 0.0 0.0 | 0.0 0.0 0.0 0.0 0.0 0.0 0.0 0.0 | 0 0 0 0 0 0 0 0 0 | 0 0 0 0 0 0 0 0 0 0 0 0 0 0 0 0 0 0 0 | 0 0 0 1 0 0 0 0 0 0 0 0 | 0 0 0 14 0 0 0 0 0 0 0 0 | 0 0 0 0 0 0 0 0 0 0 | 0 0 0 1 0 0 0 0 0 0 0 0 | 0 0 0 0 0 0 0 0 0 0 | 0 0 0 0 0 0 0 0 0 | 0 0 0 0 0 0 0 0 0 0 0 | 0 0 0 2 0 0 1 0 0 0 0 2 0 0 2 0 0 0 2 1 0 0 0 0 | Jan 11 Jan 19 Totals 2020 Ter Date Sept 14 Sept 20 Sept 27 Oct 13 Oct 18 Oct 25 Nov 1 Nov 8 Nov 12 Nov 22 Dec 6 | @ Bal @ KC nnessee Opp @ Den Jax @ Min Buf Hou Pit @ Cin Chi Ind @ Bal @ Ind Cle | W L 2-1 W/L W W W W W L L W L W | P | 0 0 0 0 0 2 0 2 0 2 1 4 | Sol |
| Date Sept 10 Sept 17 Sept 24 Oct 1 Oct 8 Oct 16 Oct 16 Oct 22 Nov 5 Nov 12 Nov 16 Nov 26 Dec 3 Dec 10 Dec 17 Dec 24 Dec 31 Totals Playoffs Jan 6 | Oak @ Jax Sea @ Hou @ Mia Ind @ Cle Bal Cin @ Pit @ Ind Hou @ Ari @ SF LAR Jax | W W L W W L L L W W 9-7 | P IA P P P P P P P P P P P P P P P P P P | 1 0 0 0 0 0 0 0 0 0 0 0 0 0 0 0 0 0 0 0 | 1 0 0 0 0 0 0 0 0 0 0 0 0 0 0 0 0 0 0 0 | 0 0 0 0 0 0 0 0 0 0 0 0 0 0 | 0.0 0.0 0.0 0.0 0.0 0.0 0.0 0.0 | 0.0 0.0 0.0 0.0 0.0 0.0 0.0 0.0 0.0 0.0 | 0 0 0 0 0 0 0 0 0 0 0 0 0 0 0 0 0 0 0 | 0 0 0 0 0 0 0 0 0 0 0 0 0 0 0 0 0 0 0 | 0 0 0 1 0 0 0 0 0 0 0 0 0 0 0 0 | 0 0 0 14 0 0 0 0 0 0 0 0 0 0 0 0 | 0 0 0 0 0 0 0 0 0 0 0 | 0 0 0 1 0 0 0 0 0 0 0 0 0 | 0 0 0 0 0 0 0 0 0 0 0 0 | 0 0 0 0 0 0 0 0 0 0 | 0 0 0 0 0 0 0 0 0 0 0 0 0 0 0 0 0 0 0 | 0 0 0 2 0 0 0 1 0 0 0 0 2 0 0 0 0 2 0 0 0 0 | Jan 11 Jan 19 Totals 2020 Ter Date Sept 14 Sept 20 Sept 27 Oct 13 Oct 18 Oct 25 Nov 1 Nov 8 Nov 12 Nov 22 Nov 29 Dec 6 Dec 13 | @ Bal @ KC nnessee Opp @ Den Jax @ Min Buf Hou Pit @ Cin Chi Ind @ Bal @ Ind Cle @ Jax Det | W L 2-1 W/L W W W W W L L W L W | P | 0 0 0 0 0 2 0 2 0 2 1 4 | Sol |
| Date Sept 10 Sept 17 Sept 24 Oct 1 Oct 8 Oct 16 Oct 22 Nov 5 Nov 12 Nov 16 Dec 3 Dec 10 Dec 17 Dec 24 Dec 31 Totals | Oak @ Jax Sea @ Hou @ Mia Ind @ Cle Bal Cin @ Pit @ Ind Hou @ Ari @ SF LAR Jax | W W L L W W W L L L W W W W L L W W W W | P IA P P P P P P P P P P P P P P P P P P | 1 0 0 0 0 0 0 0 0 0 0 0 0 0 0 0 0 0 0 0 | 1 0 0 0 0 0 0 0 0 0 0 0 0 0 0 0 0 0 0 0 | 0 0 0 0 0 0 0 0 0 0 0 0 0 0 0 0 0 0 1 1 1 1 1 1 1 1 1 1 1 1 1 | 0.0 0.0 0.0 0.0 0.0 0.0 0.0 0.0 | 0.0 0.0 0.0 0.0 0.0 0.0 0.0 0.0 0.0 0.0 | 0 0 0 0 0 0 0 0 0 0 0 0 0 0 0 0 0 0 0 | 0 0 0 0 0 0 0 0 0 0 0 0 0 0 0 0 0 0 0 | 0 0 0 1 0 0 0 0 0 0 0 0 0 0 0 0 0 0 0 1 | 0 0 0 14 0 0 0 0 0 0 0 0 0 0 0 0 0 0 | 0 0 0 0 0 0 0 0 0 0 0 0 0 0 | 0 0 0 1 0 0 0 0 0 0 0 0 0 0 0 | 0 0 0 0 0 0 0 0 0 0 0 0 0 0 0 0 0 | 0 0 0 0 0 0 0 0 0 0 0 0 0 0 | 0 0 0 0 0 0 0 0 0 0 0 0 0 0 0 0 0 0 0 | 0 0 0 0 2 0 0 0 1 0 0 0 0 2 0 0 0 0 2 0 0 0 0 | Jan 11 Jan 19 Totals 2020 Ter Date Sept 14 Sept 20 Sept 27 Oct 13 Oct 13 Oct 25 Nov 1 Nov 8 Nov 12 Nov 22 Nov 29 Dec 6 Dec 13 Dec 20 | @ Bal @ KC nnessee Opp @ Den Jax @ Min Buf Hou Pit @ Cin Chi Ind @ Bal @ Ind Cle @ Jax | W L 2-1 W/L W W W W W L L W L W | P | 0 0 0 0 0 2 0 2 0 2 1 4 | So |

| | _ | | - 10 | | | | • | | | | | | | | | | | |
|---|---|---|---------------------------------------|----------------------------|----------------------------|----------------------------|--|--|-----------------------|----------------------------|-----------------------|-----------------------|-----------------------|----------------------------|----------------------------|-----------------------|----------------------------|----------------------------|
| Date | Opp | W/L | P/S | Tot S | Solo A | Asst | Sk | - Yds | QBP | TFL | Int- | Yds - | TD | PD | FF | FR- | Yds | SpT |
| Sept 8 | @ Cle | W | IA | | | | | | | | | | | | | | | |
| Sept 15 | Ind | L | IA | | | | | | | | | | | | | | | |
| Sept 19 | @ Jax | L | р | 0 | 0 | 0 | 0.0 | 0.0 | 0 | 0 | 0 | 0 | 0 | 0 | 0 | 0 | 0 | 0 |
| Sept 29 | @ Atl | W | IA | | | | | | | | | | | | | | | |
| Oct 6 | Buf | L | IA | | | | | | | | | | | | | | | |
| Oct 13 | @ Den | L | р | 0 | 0 | 0 | 0.0 | 0.0 | 0 | 0 | 0 | 0 | 0 | 0 | 0 | 0 | 0 | 2 |
| Oct 20 | LAC | W | р | 0 | 0 | 0 | 0.0 | 0.0 | 0 | 0 | 0 | 0 | 0 | 0 | 0 | 0 | 0 | 1 |
| Oct 27 | TB | W | р | 0 | 0 | 0 | 0.0 | 0.0 | 0 | 0 | 0 | 0 | 0 | 0 | 0 | 0 | 0 | 0 |
| Nov 3 | @ Car | LI | NOR | | | | | | | | | | | | | | | |
| Nov 10 | KC | W | IA | | | | | | | | | | | | | | | |
| Nov 24 | Jax | W | IA | | | | | | | | | | | | | | | |
| Dec 1 | @ Ind | W | р | 8 | 6 | 2 | 0.0 | 0.0 | 0 | 0 | 0 | 0 | 0 | 0 | 1 | 0 | 0 | 0 |
| Dec 8 | @ Oak | W | S | 8 | 6 | 2 | 0.0 | 0.0 | 0 | 0 | 0 | 0 | 0 | 0 | 1 | 0 | 0 | 0 |
| Dec 15 | Hou | L | S | 4 | 3 | 1 | 0.0 | 0.0 | 0 | 0 | 0 | 0 | 0 | 0 | 0 | 0 | 0 | 0 |
| Dec 22 | NO | L | р | 0 | 0 | 0 | 0.0 | 0.0 | 0 | 0 | 0 | 0 | 0 | 0 | 0 | 0 | 0 | 1 |
| Dec 29 | @ Hou | W | S | 4 | 4 | 0 | 0.0 | 0.0 | 0 | 0 | 0 | 0 | 0 | 0 | 0 | 0 | 0 | 0 |
| Totals | | 9-7 | 9/3 | 24 | 19 | 5 | 0.0 | 0.0 | 0 | 0 | 0 | 0 | 0 | 0 | 2 | 0 | 0 | 4 |
| Playoffs | | | | | | | | | | | | | | | | | | |
| Jan 4 | @ NE | W | р | 0 | 0 | 0 | 0.0 | 0.0 | 0 | 0 | 0 | 0 | 0 | 0 | 0 | 0 | 0 | 0 |
| Jan 11 | @ Bal | W | p | 0 | 0 | 0 | 0.0 | 0.0 | 0 | 0 | 0 | 0 | 0 | 0 | 0 | 0 | 0 | 0 |
| Jan 19 | @ KC | L | p | 0 | 0 | 0 | 0.0 | 0.0 | 0 | 0 | 0 | 0 | 0 | 0 | 0 | 0 | 0 | 2 |
| Totals | | 2-1 | 3/0 | 0 | 0 | 0 | 0.0 | 0.0 | 0 | 0 | 0 | 0 | 0 | 0 | 0 | 0 | 0 | 2 |
| | | | | | | | | | | | | | | | | | | |
| 2020 Ton | nossoo " | Titans | | | | | | | | | | | | | | | | |
| 2020 Ten | | | | Tot 9 | Solo / | \cc+ | Sh. | - Vde | OBB | TEI | Int - | Vdc - | TN | חם | | ED. | Vde | ent |
| Date | Орр | W/L | P/S | | Solo A | | | - Yds | QBP | TFL 0 | | Yds - | | | | | | - |
| Date Sept 14 | Opp @ Den | W/L W | P/S | 0 | 0 | 0 | 0.0 | 0.0 | 0 | 0 | 0 | 0 | 0 | 0 | 0 | 0 | 0 | 0 |
| Date Sept 14 Sept 20 | Opp @ Den Jax | W/L W W | P/S p p | 0 2 | 0 1 | 0 1 | 0.0 | 0.0 | 0 | 0 | 0 | 0 | 0 | 0 | 0 | 0 | 0 | 0 |
| Date Sept 14 Sept 20 Sept 27 | Opp @ Den Jax @ Min | W/L W W | P/S p p | 0 2 0 | 0 1 0 | 0 1 0 | 0.0 0.0 0.0 | 0.0 0.0 0.0 | 0 0 | 0 0 0 | 0 0 0 | 0 0 0 | 0 0 0 | 0 0 0 | 0 0 0 | 0 0 0 | 0 0 0 | 0 0 |
| Date Sept 14 Sept 20 Sept 27 Oct 13 | Opp @ Den Jax @ Min Buf | W/L W W W | P/S P P P | 0 2 0 2 | 0 1 0 2 | 0 1 0 0 | 0.0 0.0 0.0 0.0 | 0.0 0.0 0.0 0.0 | 0 0 0 | 0 0 0 | 0 0 0 | 0 0 0 | 0 0 0 | 0 0 0 | 0 0 0 | 0 0 0 | 0 0 0 | 0 0 0 |
| Date Sept 14 Sept 20 Sept 27 Oct 13 Oct 18 | Opp @ Den Jax @ Min Buf Hou | W/L W W W W | P/S p p p p | 0 2 0 2 1 | 0 1 0 2 1 | 0 1 0 0 | 0.0 0.0 0.0 0.0 0.0 | 0.0 0.0 0.0 0.0 0.0 | 0 0 0 0 | 0 0 0 0 | 0 0 0 0 | 0 0 0 0 | 0 0 0 0 | 0 0 0 0 | 0 0 0 0 | 0 0 0 0 | 0 0 0 0 | 0 0 0 0 |
| Sept 14 Sept 20 Sept 27 Oct 13 Oct 18 Oct 25 | Opp @ Den Jax @ Min Buf Hou Pit | W/L W W W W L | P/S P P P P S | 0 2 0 2 | 0 1 0 2 | 0 1 0 0 | 0.0 0.0 0.0 0.0 | 0.0 0.0 0.0 0.0 | 0 0 0 | 0 0 0 | 0 0 0 | 0 0 0 | 0 0 0 | 0 0 0 | 0 0 0 | 0 0 0 | 0 0 0 | 0 0 0 |
| Sept 14 Sept 20 Sept 27 Oct 13 Oct 18 Oct 25 Nov 1 | Opp @ Den Jax @ Min Buf Hou Pit @ Cin | W/L W W W W L L | P/S P P P P P S IA | 0 2 0 2 1 | 0 1 0 2 1 | 0 1 0 0 | 0.0 0.0 0.0 0.0 0.0 | 0.0 0.0 0.0 0.0 0.0 | 0 0 0 0 | 0 0 0 0 | 0 0 0 0 | 0 0 0 0 | 0 0 0 0 | 0 0 0 0 | 0 0 0 0 | 0 0 0 0 | 0 0 0 0 | 0 0 0 0 |
| Sept 14 Sept 20 Sept 27 Oct 13 Oct 18 Oct 25 Nov 1 Nov 8 | Opp @ Den Jax @ Min Buf Hou Pit @ Cin Chi | W/L W W W W L L | P/S P P P P S IA IR | 0 2 0 2 1 | 0 1 0 2 1 | 0 1 0 0 | 0.0 0.0 0.0 0.0 0.0 | 0.0 0.0 0.0 0.0 0.0 | 0 0 0 0 | 0 0 0 0 | 0 0 0 0 | 0 0 0 0 | 0 0 0 0 | 0 0 0 0 | 0 0 0 0 | 0 0 0 0 | 0 0 0 0 | 0 0 0 0 |
| Date Sept 14 Sept 20 Sept 27 Oct 13 Oct 18 Oct 25 Nov 1 Nov 8 Nov 12 | Opp @ Den Jax @ Min Buf Hou Pit @ Cin Chi Ind | W/L W W W W L L | P/S p p p p s IA IR | 0 2 0 2 1 | 0 1 0 2 1 | 0 1 0 0 | 0.0 0.0 0.0 0.0 0.0 | 0.0 0.0 0.0 0.0 0.0 | 0 0 0 0 | 0 0 0 0 | 0 0 0 0 | 0 0 0 0 | 0 0 0 0 | 0 0 0 0 | 0 0 0 0 | 0 0 0 0 | 0 0 0 0 | 0 0 0 0 |
| Date Sept 14 Sept 20 Sept 27 Oct 13 Oct 18 Oct 25 Nov 1 Nov 8 Nov 12 Nov 22 | Opp @ Den Jax @ Min Buf Hou Pit @ Cin Chi Ind @ Bal | W/L W W W W L L W | P/S P P P P P S IA IR IR IR | 0 2 0 2 1 4 | 0 1 0 2 1 3 | 0 1 0 0 0 1 | 0.0 0.0 0.0 0.0 0.0 0.0 | 0.0 0.0 0.0 0.0 0.0 0.0 | 0 0 0 0 0 | 0 0 0 0 0 | 0 0 0 0 0 | 0 0 0 0 0 | 0 0 0 0 0 | 0 0 0 0 0 | 0 0 0 0 0 | 0 0 0 0 0 | 0 0 0 0 0 | 0 0 0 0 0 |
| Date Sept 14 Sept 20 Sept 27 Oct 13 Oct 18 Oct 25 Nov 1 Nov 8 Nov 12 Nov 22 Nov 29 | Opp @ Den Jax @ Min Buf Hou Pit @ Cin Chi Ind @ Bal @ Ind | W/L W W W W L L W W | P/S P P P P S IA IR IR IR P | 0 2 0 2 1 4 | 0 1 0 2 1 3 | 0 1 0 0 0 1 | 0.0 0.0 0.0 0.0 0.0 0.0 | 0.0 0.0 0.0 0.0 0.0 0.0 | 0 0 0 0 0 0 | 0 0 0 0 0 | 0 0 0 0 0 | 0 0 0 0 0 | 0 0 0 0 0 | 0 0 0 0 0 0 | 0 0 0 0 0 | 0 0 0 0 0 | 0 0 0 0 0 | 0 0 0 0 0 |
| Date Sept 14 Sept 20 Sept 27 Oct 13 Oct 18 Oct 25 Nov 1 Nov 8 Nov 12 Nov 22 Nov 29 Dec 6 | ©pp @ Den Jax @ Min Buf Hou Pit @ Cin Chi Ind @ Bal @ Ind Cle | W/L W W W W L L W L | P/S P P P P P S IA IR IR IR P | 0 2 0 2 1 4 | 0 1 0 2 1 3 | 0 1 0 0 0 1 | 0.0 0.0 0.0 0.0 0.0 0.0 | 0.0 0.0 0.0 0.0 0.0 0.0 | 0 0 0 0 0 0 0 0 0 | 0 0 0 0 0 0 | 0 0 0 0 0 | 0 0 0 0 0 | 0 0 0 0 0 | 0 0 0 0 0 0 | 0 0 0 0 0 0 | 0 0 0 0 0 | 0 0 0 0 0 0 | 0 0 0 0 0 0 |
| Date Sept 14 Sept 20 Sept 27 Oct 13 Oct 18 Oct 25 Nov 1 Nov 8 Nov 12 Nov 22 Nov 29 Dec 6 Dec 13 | @ Den Jax @ Min Buf Hou Pit @ Cin Chi Ind @ Bal @ Ind Cle @ Jax | W/L W W W W L L W W | P/S P P P P S IA IR IR IR P | 0 2 0 2 1 4 | 0 1 0 2 1 3 | 0 1 0 0 0 1 | 0.0 0.0 0.0 0.0 0.0 0.0 | 0.0 0.0 0.0 0.0 0.0 0.0 | 0 0 0 0 0 0 | 0 0 0 0 0 | 0 0 0 0 0 | 0 0 0 0 0 | 0 0 0 0 0 | 0 0 0 0 0 0 | 0 0 0 0 0 | 0 0 0 0 0 | 0 0 0 0 0 | 0 0 0 0 0 |
| Date Sept 14 Sept 20 Sept 27 Oct 13 Oct 18 Oct 25 Nov 1 Nov 8 Nov 12 Nov 22 Nov 29 Dec 6 Dec 13 Dec 20 | @ Den Jax @ Min Buf Hou Pit @ Cin Chi Ind @ Bal @ Ind Cle @ Jax Det | W/L W W W W L L W L | P/S P P P P P S IA IR IR IR P | 0 2 0 2 1 4 | 0 1 0 2 1 3 | 0 1 0 0 0 1 | 0.0 0.0 0.0 0.0 0.0 0.0 | 0.0 0.0 0.0 0.0 0.0 0.0 | 0 0 0 0 0 0 0 0 0 | 0 0 0 0 0 0 | 0 0 0 0 0 | 0 0 0 0 0 | 0 0 0 0 0 | 0 0 0 0 0 0 | 0 0 0 0 0 0 | 0 0 0 0 0 | 0 0 0 0 0 0 | 0 0 0 0 0 0 |
| Date Sept 14 Sept 20 Sept 27 Oct 13 Oct 18 Oct 25 Nov 1 Nov 8 Nov 12 Nov 22 Nov 29 Dec 6 Dec 13 Dec 20 Dec 27 | @ Den Jax @ Min Buf Hou Pit @ Cin Chi Ind @ Bal @ Ind Cle @ Jax Det @ GB | W/L W W W W L L W L | P/S P P P P P S IA IR IR IR P | 0 2 0 2 1 4 | 0 1 0 2 1 3 | 0 1 0 0 0 1 | 0.0 0.0 0.0 0.0 0.0 0.0 | 0.0 0.0 0.0 0.0 0.0 0.0 | 0 0 0 0 0 0 0 0 0 | 0 0 0 0 0 0 | 0 0 0 0 0 | 0 0 0 0 0 | 0 0 0 0 0 | 0 0 0 0 0 0 | 0 0 0 0 0 0 | 0 0 0 0 0 | 0 0 0 0 0 0 | 0 0 0 0 0 0 |
| Date Sept 14 Sept 20 Sept 27 Oct 13 Oct 18 Oct 25 Nov 1 Nov 8 Nov 12 Nov 22 Nov 29 Dec 6 Dec 13 Dec 20 | @ Den Jax @ Min Buf Hou Pit @ Cin Chi Ind @ Bal @ Ind Cle @ Jax Det | W/L W W W W L L W L | P/S P P P P P S IA IR IR IR P | 0 2 0 2 1 4 | 0 1 0 2 1 3 | 0 1 0 0 0 1 | 0.0 0.0 0.0 0.0 0.0 0.0 | 0.0 0.0 0.0 0.0 0.0 0.0 | 0 0 0 0 0 0 0 0 0 | 0 0 0 0 0 0 | 0 0 0 0 0 | 0 0 0 0 0 | 0 0 0 0 0 | 0 0 0 0 0 0 | 0 0 0 0 0 0 | 0 0 0 0 0 | 0 0 0 0 0 0 | 0 0 0 0 0 0 |


| | | | | | T' | YE SI | MIT | H'S I | NFL | STAT | [IST | ics | | | | | | | |
|--------|--------------|----|----|-----|------|-------|--------|--------|-----|------|------|------|-------|----|----|-----|-------|-----|-----|
| REGUI | LAR SEASON | | | TAC | KLES | | | | | | INT | ERCE | PTIOI | NS | | FUN | /BLE | S | |
| Year | Team | GP | GS | Tot | Solo | Asst | Sk | Yds | QBP | TFL | No | Yds | Lg | TD | PD | FF | FR | Yds | SpT |
| 2015 | Seattle | 4 | 0 | 0 | 0 | 0 | 0.0 | 0.0 | 0 | 0 | 0 | 0 | 0 | 0 | 0 | 0 | 0 | 0 | 1 |
| 2016 | Seattle/Wash | 0 | 0 | | | Р | ractic | e Squa | ad | | | | | | | | | | |
| 2017 | Tennessee | 15 | 1 | 11 | 10 | 1 | 0.0 | 0.0 | 0 | 0 | 1 | 14 | 14 | 0 | 1 | 0 | 0 | 0 | 8 |
| 2018 | Tennessee | 0 | 0 | | | Ir | njured | Rese | rve | | | | | | | | | | |
| 2019 | Tennessee | 9 | 3 | 24 | 19 | 5 | 0.0 | 0.0 | 0 | 0 | 0 | 0 | 0 | 0 | 0 | 2 | 0 | 0 | 4 |
| 2020 | Tennessee | 9 | 2 | 12 | 9 | 3 | 0.0 | 0.0 | 0 | 1 | 0 | 0 | 0 | 0 | 1 | 0 | 0 | 0 | 1 |
| NFL To | otals | 37 | 6 | 47 | 38 | 9 | 0.0 | 0.0 | 0 | 1 | 1 | 14 | 14 | 0 | 2 | 2 | 0 | 0 | 14 |
| | | | | | | | | | | ' | , i | | | | | • | | | |
| PLAYO | OFFS | | | TAC | KLES | | | | | | INT | ERCE | PTIOI | NS | | FUN | IBLE: | S | |
| Year | Team | GP | GS | Tot | Solo | Asst | Sk | Yds | QBP | TFL | No | Yds | Lg | TD | PD | FF | FR | Yds | SpT |
| 2017 | Tennessee | 2 | 2 | 8 | 6 | 2 | 0.0 | 0.0 | 0 | 0 | 0 | 0 | 0 | 0 | 0 | 0 | 0 | 0 | 2 |
| 2019 | Tennessee | 3 | 0 | 0 | 0 | 0 | 0.0 | 0.0 | 0 | 0 | 0 | 0 | 0 | 0 | 0 | 0 | 0 | 0 | 2 |
| NFL To | otals | 5 | 2 | 8 | 6 | 2 | 0.0 | 0.0 | 0 | 0 | 0 | 0 | 0 | 0 | 0 | 0 | 0 | 0 | 4 |

<u>Single-Game Highs</u> Tackles - 8 (Twice, last at Oakland 12/8/19) Interceptions - 1 at Miami (10/8/17) Forced Fumbles - 2 (Twice, last at Oakland 12/8/19) Special Teams Tackles - 2 (Four times, last at Denver 10/13/19)

Playoff Single-Game Highs
Tackles - 5 at Kansas City (1/6/18) Special Teams Tackles - 2 at Kansas City (1/19/20)

Additional Statistics

Touchdowns - 1, 63-yard field goal block return at Indianapolis (12/1/19)





GAMES PLAYED/GAMES STARTED: 51/26 (PLAYOFFS: 0/0)

PRO: The Titans signed Geoff Swaim as a free agent during the 2020 training camp to add competition and experience to the tight end room. The 6-foot-4-inch, 260-pounder was originally drafted by the Dallas Cowboys in the seventh round (246th overall) of the 2015 NFL Draft. Swaim appeared in 37 games with 18 starts and caught 35 passes for 336 yards and one touchdown in his four seasons with the Cowboys. The Chico, Calif. native spent the 2019 season with the Jacksonville Jaguars and totaled 13 catches for 65 yards before being placed on injured reserve.

HOMETOWN: CHICO, CALIF.

CAREER HIGHLIGHTS:

• In 2018, Swaim set career marks in receptions (26), receiving yards (242) and receiving touchdowns (1).

TITANS TIDBITS:

 Swaim's brother, Mycal, played safety at Eastern Michigan. Mycal signed as a rookie free agent with the Tampa Bay Buccaneers following the 2014 NFL Draft.

CAREER TRANSACTIONS:

- The Chico, Calif., native was selected by the Dallas Cowboys in the seventh round (246th overall) of the 2015 NFL Draft.
- Signed by the Jacksonville Jaguars as a free agent on May 15, 2019.
- Released by the Jaguars on March 17, 2020.
- Signed by the Titans as a free agent on Aug. 19, 2020.

SEASON RECAPS:

2020 (8/6 - Tennessee): Has tied the team lead in special teams tackles once in 2020 (vs. HOU).

- At Denver (9/14), was inactive.
- Against Jacksonville (9/20), was inactive.
- At Minnesota (9/27), was inactive.
- Against Buffalo (10/13), started at tight end in his Titans debut and helped open holes for Titans' rushers to gain 139 yards on the ground.
- Against Houston (10/18), saw significant action as a reserve at tight end and caught two passes for 10 yards. Posted a special teams tackle on coverage units.
- Against Pittsburgh (10/25), saw action as a reserve on special teams.
- At Cincinnati (11/1), was inactive.
- · Against Chicago (11/8), was inactive.
- Against Indianapolis (11/12), started at tight end.
- At Baltimore (11/22), started at tight end and hauled in one reception for nine yards.
- At Indianapolis (11/29), started at tight end and caught three passes for 30 yards. Helped block for Titans' rushers to gain 229 yards on 45 carries.
 Extended the Titans' opening touchdown drive with an eight-yard catch to the Colts' 12-yard line on third-and-one in the first quarter.
- Against Cleveland (12/6), started at tight end.
- At Jacksonville (12/13), started at tight end and caught three passes for 34 yards with a touchdown. Helped open holes for Titans' rushers to gain 249 yards on the ground, including a 215-yard performace by Derrick Henry. Got open in the end zone for a five-yard touchdown catch and a 24-3 advantage early in the third quarter. Set up the Titans final touchdown with a 16-yard catch down to the Jaguars' one-yard line in the third stanza.

2019 (6/2 - Jacksonville): Saw action in six games with two starts and caught 13 passes for 65 yards before being placed on injured reserve on Oct. 22, 2019.

• Against Kansas City (9/8), made four receptions for 17 yards.

2018 (9/9 - Dallas): Started nine games and tallied career-highs with 26 catches for 242 yards and one touchdown. Placed on injured reserve on Dec. 22, 2018.

- At Seattle (9/23), made a career-high five receptions for 47 yards.
- Against Detroit (9/30), caught three passes for 39 yards and his first career touchdown.
- At Houston (10/7), totaled a career-high 55 receiving yards on three catches, including a career-long 43-yard reception.

2017 (15/2 - Dallas): Played in 15 games and made two starts. Caught two passes for 25 yards.

2016 (9/6 - Dallas): Saw action in nine games with six starts and made six catches for 69 yards. Placed on injured reserve on Nov. 16, 2016.

- Against N.Y. Giants (9/11), caught one pass for 21 yards.
- At Washington (9/18), made two catches for 29 yards.

2015 (4/0 - Dallas): Appeared in four games and totaled one reception for no gain.

COLLEGE:

- In two seasons at Texas (2013-14), Swaim played in 26 games with 22 starts and totaled 13 catches for 84 yards and one touchdown. Transferred to Texas from Butte College (Calif.) where he played two seasons.
- As a senior (2014), started all 13 games for the Longhorns and totaled 10 receptions for 60 yards and one touchdown.
- As a junior (2013), played in all 13 games with nine starts at Texas and posted three catches for 14 yards. Earned honorable mention All-Big 12 recognition by the league's coaches.
- Transferred to Texas from Butte College (Calif.) where he helped Butte to back-to-back bowl wins and the 2012 Nor Cal Conference Championship.
- Majored in corporate communications at Texas.

- Attended Pleasant Valley (Calif.) High School where he earned an all-city selection and all-league honors at linebacker after totaling 124 tackles, six sacks and one interception as a senior.
- Also played basketball.
- · Son of Casey and Kathy Swaim.
- Has three siblings.
- Born Geoff Swaim on Sept. 16, 1993 in Chico, Calif.

| | | | | | | GE | OFF S | SWA | \IM'S | GAM | E- | BY-(| GAN | 1E | | | | | |
|------------------|--------|-------------|---------|----------|---------------------|---------------|-----------------------------|-----------------|-------------|-------------------|--------|------------|---------|---------|----------------|--------------|---------------|---------|--------|
| 2015 Dal | las Co | | | | RE | CEIVING | | | | 2018 Dall | las Co | wboys | | | RE | CEIVING | | | |
| Date | | Орр. | W/L | P/S | No | Yds | Avg | Lg | TD | Date | | Орр. | W/L | P/S | No | Yds | Avg | Lg | TD |
| Sept 13 | | NYG | W | IA | | | | | | Sept 9 | @ | Car | L | | 3 | 18 | 6.0 | 11 | 0 |
| Sept 20 | @ | Phi | W | р | 1 | 0 | 0.0 | 0 | 0 | Sept 16 | | NYG | W | | 0 | 0 | | - | 0 |
| Sept 27 | | Atl | L | IA | | | | | | Sept 23 | @ | Sea | L | | 5 | 47 | 9.4 | 20 | 0 |
| Oct 4 | @ | NO | L | IA | • | • | | • | | Sept 30 | | Det | W | | 3 | 39 | 13.0 | 31 | 1 |
| Oct 11 | | NE | L | S | 0 | 0 | - | 0 | 0 | Oct 7 | @ | Hou | L W | | 3 | 55 | 18.3 | 43 | 0 |
| Oct 25 | @ | NYG Sea | L | IA IA | | | | | | Oct 14 Oct 21 | @ | Jax Was | VV L | | 2 | 21 25 | 10.5 8.3 | 1 17 | 0 |
| Nov 1 Nov 8 | | Phi | L | IA IA | | | | | | Nov 5 | w | Ten | L | IA | J | 25 | 0.5 | 17 | U |
| Nov 15 | @ | TB | Ĺ | IA | | | | | | Nov 11 | @ | Phi | W | IΛ | 3 | 13 | 4.3 | 7 | 0 |
| Nov 22 | @ | Mia | W | IA | | | | | | Nov 18 | @ | Atl | W | | 4 | 24 | 6.0 | 12 | 0 |
| Nov 26 | | Car | Ľ | IA | | | | | | 1101 10 | Ŭ | , | | Pla | ced on injured | | | | · |
| Dec 7 | @ | Was | W | IA | | | | | | Totals | | | 5-5 | 15/2 | 26 | 242 | 9.3 | 43 | 1 |
| Dec 13 | @ | GB | L | IA | | | | | | | | | | | | | | | |
| Dec 19 | | NYJ | L | IA | | | | | | 2019 Jac | ksonv | ille Jagu | ars | | RE | CEIVING | | | |
| Dec 27 | @ | Buf | L | р | 0 | 0 | - | 0 | 0 | Date | | Орр. | W/L | P/S | No | Yds | Avg | Lg | TD |
| Jan 1 | | Was | L | р | 0 | 0 | - | 0 | 0 | Sept 8 | _ | KC | L | р | 4 | 17 | 4.3 | 5 | 0 |
| Totals | | | 4-12 | 4/1 | 1 | 0 | | 0 | 0 | Sept 15 | @ | Hou | L | р | 3 | 14 | 4.7 | 9 | 0 |
| 0040 D-I | | | | | | 050/010 | | | | Sept 19 | | Ten | W | p | 1 | 8 | 8.0 | 8 | 0 |
| 2016 Dal | ias Co | | W/L | P/S | | CEIVING | A | 1 ~ | TD | Sept 29 Oct 6 | @ | Den Car | W L | S | 3 | 17 4 | 5.7 4.0 | 9 4 | 0 0 |
| Date Sept 11 | | Opp. NYG | W/L | 8 S | No 1 | Yds 21 | Avg 21.0 | Lg 21 | TD 0 | Oct 13 | w | NO | L | p S | 1 | 5 | 5.0 | 5 | 0 |
| Sept 18 | @ | Was | W | р | 2 | 29 | 14.5 | 28 | 0 | Oct 13 | @ | Cin | W | IA | ' | J | 3.0 | J | U |
| Sept 25 | • | Chi | W | S | 0 | 0 | - | 0 | 0 | 000 20 | • | OIII | ** | | ced on injured | reserve on (| Oct. 22, 2019 | 9. | |
| Oct 2 | @ | SF | W | р | 0 | 0 | - | 0 | 0 | Totals | | | 3-4 | 6/2 | 13 | 65 | 5.0 | 9 | 0 |
| Oct 9 | | Cin | W | Ś | 0 | 0 | - | 0 | 0 | | | | | | | | | | |
| Oct 16 | @ | GB | W | S | 0 | 0 | - | 0 | 0 | 2020 Ten | nesse | e Titans | | | RE | CEIVING | | | |
| Oct 30 | | Phi | W | р | 1 | 8 | 8.0 | 8 | 0 | Date | | Орр. | W/L | P/S | No | Yds | Avg | Lg | TD |
| Nov 6 | @ | Cle | W | S | 2 | 11 | 5.5 | 8 | 0 | Sept 14 | @ | Den | W | IA | | | | | |
| Nov 13 | @ | Pit | W | S | 0 | 0 | - | 0 | 0 | Sept 20 | 0 | Jax | W | IA | | | | | |
| Totals | | | 8-1 | 9/6 | ced on injured 6 | reserve on N | Nov. 16, 201 11.5 | 6. 28 | 0 | Sept 27 Oct 13 | @ | Min Buf | W | IA S | 0 | 0 | | 0 | 0 |
| Totals | | | 0-1 | 9/0 | 0 | 09 | 11.9 | 20 | U | Oct 13 | | Hou | W | р | 2 | 10 | 5.0 | 8 | 0 |
| 2017 Dal | las Co | owbovs | | | RE | CEIVING | | | | Oct 25 | | Pit | L | p | 0 | 0 | - | 0 | 0 |
| Date | | Opp. | W/L | P/S | No | Yds | Avg | Lg | TD | Nov 1 | @ | Cin | L | ΙΆ | | | | | |
| Sept 10 | | NYG | W | р | 0 | 0 | - | 0 | 0 | Nov 8 | | Chi | W | IA | | | | | |
| Sept 17 | @ | Den | L | p | 0 | 0 | - | 0 | 0 | Nov 12 | | Ind | L | S | 0 | 0 | - | 0 | 0 |
| Sept 25 | @ | Ari | W | р | 0 | 0 | - | 0 | 0 | Nov 22 | @ | Bal | W | S | 1 | 9 | 9.0 | 9 | 0 |
| Oct 1 | | LAR | L | р | 0 | 0 | - | 0 | 0 | Nov 29 | @ | Ind | W | S | 3 | 30 | 10.0 | 12 | 0 |
| Oct 8 | _ | GB | L | р | 0 | 0 | - | 0 | 0 | Dec 6 | 0 | Cle | L | S | 0 | 0 | - | 0 | 0 |
| Oct 22 | @ | SF | W | р | 1 | 7 | 7.0 | 7 | 0 | Dec 13 | @ | Jax | W | S | 3 | 34 | 11.3 | 16 | 1 |
| Oct 29 | @ | Was | W | p | 1 0 | 18 | 18.0 | 18 | 0 | Dec 20 Dec 27 | @ | Det GB | | | | | | | |
| Nov 5 | @ | KC Atl | VV I | р | U | 0 | - | 0 | 0 | Jan 3 | @ @ | Hou | | | | | | | |
| Nov 12 Nov 19 | w | Phi | Ĺ | IA p | 0 | 0 | _ | 0 | 0 | Totals | œ. | Hou | 9-4 | 8/6 | 9 | 83 | 9.2 | 16 | 1 |
| Nov 23 | | LAC | Ī | p p | 0 | 0 | - | 0 | 0 | iotaio | | | V-T | 0/0 | , | 00 | J.£ | 10 | ' |
| Nov 30 | | Was | W | р | 0 | 0 | - | 0 | 0 | | | | | | | | | | |
| Dec 10 | @ | NYG | W | р | 0 | 0 | - | 0 | 0 | | | | | | | | | | |
| Dec 17 | @ | Oak | W | Ś | 0 | 0 | - | 0 | 0 | | | | | | | | | | |
| Dec 24 | | Sea | L | р | 0 | 0 | - | 0 | 0 | | | | | | | | | | |
| Dec 31 | @ | Phi | W | S | 0 | 0 | - | 0 | 0 | | | | | | | | | | |
| Totals | | | 9-7 | 15/2 | 2 | 25 | 12.5 | 18 | 0 | | | | | | | | | | |
| | | | | | | | | | | | | | | | | | | | |

| | | | | GEC |)FF S\ | VAIM' | S NFI | STATI | STICS | | | | | |
|-------|--------------|----|----|-----|--------|--------|-------|--------------|-------|------|------|----|----|--|
| REGU | LAR SEASON | | | | RECI | EIVING | | | | RUSH | IING | | | |
| Year | Team | GP | GS | No | Yds | Avg | Lg | TD | Att | Yds | Avg | Lg | TD | |
| 2015 | Dallas | 4 | 1 | 1 | 0 | 0.0 | 0 | 0 | 0 | 0 | - | 0 | 0 | |
| 2016 | Dallas | 9 | 6 | 6 | 69 | 11.5 | 28 | 0 | 0 | 0 | - | 0 | 0 | |
| 2017 | Dallas | 15 | 2 | 2 | 25 | 12.5 | 18 | 0 | 0 | 0 | - | 0 | 0 | |
| 2018 | Dallas | 9 | 9 | 26 | 242 | 9.3 | 43 | 1 | 0 | 0 | - | 0 | 0 | |
| 2019 | Jacksonville | 6 | 2 | 13 | 65 | 5.0 | 9 | 0 | 0 | 0 | - | 0 | 0 | |
| 2020 | Tennessee | 8 | 6 | 9 | 83 | 9.2 | 16 | 1 | 0 | 0 | - | 0 | 0 | |
| NFL T | otals | 51 | 26 | 57 | 484 | 8.5 | 43 | 2 | 0 | 0 | - | 0 | 0 | |

Single-Game Highs

Receptions - 5 at Seattle (9/23/18)

Receiving Yards - 55 at Houston (10/7/18) Long Reception - 43 at Houston (10/7/18) Touchdowns - 1 (Twice, last at Jacksonville 12/13/20)

Additional Statistics

Special Teams Tackles - 1 (2020)





QUARTERBACK - 6'4" - 217 LBS - COLLEGE: TEXAS A&M ACQUIRED: TRADE (MIA) - 2019

NFL EXPERIENCE (NFL/TITANS): 9/2 - HOMETOWN: BIG SPRING, TEXAS

GAMES PLAYED/GAMES STARTED: 113/111 (PLAYOFFS: 3/3)



Pro Bowl: 2019



Captain: 2020

PRO: The Titans traded for Ryan Tannehill in the 2019 offseason, bringing an experienced, veteran leader to the team. He took control as the team's starting quarterback by midseason and subsequently led the Titans to the playoffs and an AFC championship game appearance. In the process, he set single-season franchise records and led the NFL with a 117.5 passer rating and a passing average of 9.6 yards per attempt. His play led to his first career Pro Bowl appearance. He was rewarded with a multi-year contract extension in March 2020. Tannehill spent his first seven seasons as a member of the Miami Dolphins after being selected in the first round of the 2012 NFL Draft. He started 88 games over six seasons in South Florida and accumulated 20,434 passing yards and 123 touchdown passes. The Texas A&M product has also shown mobility as a signal caller, having rushed for 1,395 career yards and 10 touchdowns through 2019.

CAREER HIGHLIGHTS:

- In his first season in Tennessee, Tannehill led the Titans to a 9-4 combined record as a starter in the regular season and playoffs and won the NFL Comeback Player of the Year Award. He earned his first Pro Bowl invitation after leading the NFL in passer rating (117.5) and passing average (9.6 yards per attempt) and ranking third in completion percentage (70.3). He set club records in all three categories.
- He was named AFC Offensive Player of the Month for December 2019 after completing 90 of 132 passes for 1,322 yards with 12 touchdowns and two interceptions. His passer rating for the calendar month was 124.6, which led the AFC.
- Tannehill made his first career playoff appearance at the conclusion of the 2019 campaign and helped lead the Titans to a wild card win at New England and a divisional round victory at Baltimore.
- During his seven seasons (2012-18) in Miami, Tannehill passed for at least 3,000 yards four times and more than 4,000 yards twice. He totaled 16 career 300-yard passing games, which is the second-most in Dolphins history.
- Tannehill engineered 17 career fourth-quarter comebacks during the first eight seasons of his career.
- In 2015, Tannehill posted 4,208 passing yards with 24 touchdowns and set a then-NFL record with 25 consecutive completions. His 4,208 passing yards was the fifth-highest single-season total in Dolphins history and most by a Dolphins quarterback other than Dan Marino.
- In 2014, Tannehill passed for 4,045 yards with 27 touchdowns for a 92.8 passer rating. He registered a career-best 311 rushing yards with a touchdown. His 392 completions were the most in Dolphins history.

TITANS TIDBITS:

- Ryan founded the Tannehill's A.C.E.S. (Achieving Community Educations Success) program with wife, Lauren, which consisted of 17 sophomores from American Senior High School and is focused on awarding scholarships to the participating students who strive for good grades and took on an active role in their community by hosting monthly events to reward the students and help them give back to the community.
- Ryan's father, Tim, played wide receiver at Texas Tech from 1985-87.

CAREER TRANSACTIONS:

- The Big Spring, Texas, native was originally selected by the Miami Dolphins in the first round (eighth overall) of the 2012 NFL Draft.
- Traded by the Dolphins to the Titans along with a 2019 sixth-round pick for a 2019 seventh-round draft pick and a 2020 fourth-round draft choice on March 15, 2019.

SEASON RECAPS:

2020 (13/13 - Tennessee): Ranks sixth in the NFL with a 108.0 passer rating and tied for sixth in the NFL with 28 touchdown passes. Has engineered 21 career game-winning drives (including the playoffs), defined as when the team trailed or was tied in the fourth quarter or overtime, including five in 2020 (at DEN, vs. JAX, at MIN, vs. HOU, at BAL). Has posted 38 career games with a 100.0 or better passer rating, including eight in 2020 (vs. JAX, vs. HOU, vs. PIT, vs. CHI, at BAL, at IND, vs. CLE, at JAX). Has registered 22 career games with at least 300 passing yards, including three in 2020 (at MIN, vs. HOU, vs. CLE). Has registered 21 career games with three or more touchdown passes, including four in 2020 (vs. JAX, vs. BUF, vs. HOU, vs. CLE).

- At Denver (9/14), started at quarterback and completed 29 of 43 passes for 249 yards with two touchdowns for a 97.9 passer rating. Rushed three times for 14 yards. Evened the score at 7-7 with a one-yard touchdown strike to MyCole Pruitt in the second quarter. Extended the Titans' second touchdown drive by a pair of third-down conversions in the third quarter: a seven-yard toss to Corey Davis on third-and-two and a seven-yard pass to Adam Humphries on third-and-five. Gave the Titans a 13-7 lead with a one-yard touchdown pass to Jonnu Smith on fourth-and-goal early in the fourth quarter. Connected on five of seven passes for 40 yards during the Titans' game-winning scoring drive late in the fourth quarter.
- Against Jacksonville (9/20), made his 100th career regular season start at quarterback and completed 18 of 24 passes for 239 yards with a careerhigh tying four touchdown passes for a 145.7 passer rating. Marked his second-highest career passer rating in a game with a minimum of 20 attempts. Rushed four times for 12 yards. Opened the game with a 63-yard play-action toss to Jonnu Smith down the left sideline on the first play from scrimmage. Gave the Titans an early 7-0 lead with a 13-yard touchdown pass to Smith early in the first stanza. Extended the Titans' second touchdown drive with a 14-yard strike to Anthony Firkser on third-and-six in the first guarter. Increased the lead to 14-0 with a nineyard touchdown pass to Corey Davis in the first stanza. Kept the Titans' third touchdown drive alive with a five-yard toss to Adam Humphries on third-and-three. Found Smith for a four-yard touchdown connection on third-and-four late in the second guarter. Reached 150 career touchdown passes on his third touchdown pass of the day. Stood in the pocket and took a hit to deliver an 18-yard touchdown pass to Humphries on third-andnine late in the third quarter.
- At Minnesota (9/27), started at quarterback and completed 23 of 37 passes for 321 yards with an interception. Rushed four times for nine yards. Set up the Titans' opening field goal with a 44-yard connection to Kalif Raymond down the left sideline in the first quarter. Found Corey Davis over the middle for a 38-yard gain setting up Derrick Henry's first touchdown in the third quarter. Set up Henry's second touchdown with a 61-yard bomb to Raymond down to the Vikings' four-yard line late in the third quarter. Kept a Titans' scoring drive alive with an eight-yard toss to Davis on third-and-two in the fourth quarter.
- Against Buffalo (10/13), started at quarterback and completed 21 of 28 passes for 195 yards with three touchdowns for a 129.3 passer rating. Rushed four times for 42 yards with a score on the ground. Recorded the second game of his career with at least three passing touchdowns and at least one rushing touchdown. Got the Titans on the board early in the first quarter with a 16-yard touchdown strike to A.J. Brown. Kept the Titans' third touchdown drive alive with a 12-yard strike to Anthony Firkser on third-and-four in the second quarter. Gave the Titans a 21-10 halftime lead with a 10-yard touchdown run with 16 seconds left in the second quarter. Extended the Titans' lead to 28-10 with a four-yard touchdown pass to Jonnu Smith late in the third quarter. Converted a third-and-four

with a 12-yard pass to Cody Hollister during the Titans' initial fourth quarter touchdown drive. Extended the Titans' final touchdown drive with a three-yard sneak on fourth-and-one late in the fourth quarter. Capped the scoring with a seven-yard touchdown toss to Smith to make the score 42-16 late in the final quarter.

- Against Houston (10/18), started at quarterback and completed 30 of 41 passes for 366 yards with four touchdowns and one interception for a passer rating of 122.6. His yardage total was the fifth-highest number of his career and his second-highest figure in a Titans uniform. Registered his 20th career game-winning drive and his seventh in a Titans uniform. It was his fourth game-winning drive of 2020. Completed his final 10 passes of the game in the fourth guarter and overtime. Gave the Titans a 7-0 lead with a seven-yard touchdown pass to Anthony Firkser in the opening stanza. Extended the Titans' second touchdown drive with with a 10-yard connection to Adam Humphries on third-and-10 late in the first guarter. Increased the Titans lead to 14-0 with a six-yard touchdown toss to A.J. Brown late in the opening quarter. Converted a pair of third downs during the Titans' third touchdown drive: a 13-yard pass to Jonnu Smith on thirdand-11 and a five-yard connection to Firkser on third-and-five in the second quarter. Found Humphries down the left sideline for a 22-yard touchdown and a 21-7 lead. Increased the Titans' lead to 29-23 with a two-point conversion pass to Nick Westbrook-Ikhine in the back of the endzone in the fourth quarter. Sent the game to overtime with a seven-yard touchdown pass to Brown with four seconds left to play in regulation. Kickstarted the Titans' game-winnng drive with a 53-yard catch-and-run pass to Derrick Henry down the right sideline in overtime.
- Against Pittsburgh (10/25), started at quarterback and completed 18 of 30 passes for 220 yards with two touchdowns for a 104.9 passer rating. Rushed twice for five yards. Extended the Titans' first touchdown drive with a 19-yard completion to Adam Humphries on a deflected pass on third-and-nine in the second quarter. Got the Titans on the scoreboard with a four-yard touchdown pass to Corey Davis on third-and-goal in the second quarter. Found A.J. Brown for a 73-yard catch-and-run touchdown in the third quarter. Kept the Titans final touchdown drive alive with a one-yard sneak on third-and-one in the fourth quarter.
- At Cincinnati (11/1), started at quarterback and connected on 18 of 30 passes for 233 yards with two touchdowns and an interception for a 92.8 passer rating. Recorded his fourth consecutive game with at least two touchdown passes and his sixth two-touchdown performance in 2020. Rushed twice for 20 yards. Cut the Bengals' lead to 24-14 with a nine-yard touchdown pass to A.J. Brown in the fourth quarter. Found Corey Davis in the end zone for a 12-yard, toe-drag touchdown in the final quarter.
- Against Chicago (11/8), started at quarterback and completed 10 of 21 passes for 158 yards with two touchdowns for a 104.9 passer rating. Rushed three times for three yards. Reached the 25,000-yard career passing mark during the first quarter. Extended the Titans' first touchdown drive with a pair of third-down conversions: a 17-yard connection to A.J. Brown on third-and-six and a nine-yard toss to Anthony Firkser on third-and-seven in the second quarter. Found Brown down the left sideline for a 40-yard touchdown strike and a 10-0 advantage in the second stanza. Extended the Titans' final touchdown drive with a 12-yard pass to Firkser on third-and-four in the final stanza. Increased the Titans lead to 24-3 with a two-yard touchdown toss to Jonnu Smith in the fourth quarter.
- Against Indianapolis (11/12), completed 15 of 27 passes for 147 yards with a touchdown. Rushed twice for nine yards. Extended the Titans' first touchdown drive with a 20-yard connection to Corey Davis on third-and-two in the first quarter. Gave the Titans an early 7-0 lead with a five-yard touchdown toss to D'Onta Foreman in the right flat. Kept a Titans' scoring drive alive with a five-yard pass to Anthony Firkser on third-and-two early in the second quarter.
- At Baltimore (11/22), connected on 22 of 31 passes for 259 yards with two touchdowns and an interception for a 104.1 passer rating. Rushed four times for 35 yards. Kept the Titans' opening scoring drive alive with a 14-yard pass to Cameron Batson on third-and-11 in the first stanza. Gave the Titans an early 7-0 lead with a one-yard touchdown toss to Jonnu Smith in the first quarter. Helped set up a Titans' field goal with a 50-yard connection to Corey Davis along the right sideline in the third quarter. Found Anthony Firkser for a 12-yard completion on third-and-10 late in the third quarter to extend a Titans' scoring drive. Found A.J. Brown for a 14-yard touchdown on third-and-10 with 2:26 remaining in the fourth quarter. Made the Titans' lead 24-21 with a two-point conversion run.
- At Indianapolis (11/29), completed 13 of 22 passes for 221 yards with a touchdown for a 108.3 passer rating. Rushed twice for three yards with a rushing score. Extended the Titans' opening touchdown drive with an eight-yard pass to Geoff Swaim on third-and-one in the first quarter. Gave

- the Titans a 14-7 advantage by finding A.J. Brown over the middle for a 69-yard catch-and-run touchdown late in the opening stanza. Set up the Titans' fifth and final touchdown of the first half with a 37-yard strike to Corey Davis down to the Colts' one-yard line late in the second quarter. Extended the Titans' lead to 35-14 with a one-yard touchdown run on a zone read with 20 seconds remaining in the first half.
- Against Cleveland (12/6), completed 29 of 45 passes for 389 yards with three touchdowns and an interception for a 104.8 passer rating. Set up the Titans' first score with a 40-yard strike to A.J. Brown early in the second quarter. Got the Titans on the scoreboard with a 17-yard touchdown toss to Corey Davis in the second stanza. Found MyCole Pruitt for a 22-yard touchdown pass early in the third quarter. Extended a Titans' touchdown drive in the fourth quarter with a pair of conversions: a six-yard toss to Anthony Firkser on third-and-five and an 18-yard pass to Davis on fourth-and-11. Connected with Cameron Batson for an eight-yard touchdown pass with less than a minute remaining in the contest.
- At Jacksonville (12/13), completed 19 of 24 passes for 212 yards with two touchdowns for a 131.2 passer rating. On his first pass of the game, a 13-yard completion to tight end Geoff Swaim, he passed the 3,000-yard passing mark for the fifth time in his career and for the first time since 2015. Gave the Titans an early 7-0 lead with a 37-yard touchdown connection to A.J. Brown on a flea-flicker in the first quarter. Found Geoff Swaim for a five-yard touchdown toss and a 24-3 advantage early in the third quarter.

2019 (12/10, 3/3 - Tennessee): Named to his first career Pro Bowl. Named the NFL's Comeback Player of the Year. Played in 12 games with 10 starts at quarterback and led the NFL with a 117.5 passer rating and ranked third in the NFL with a 70.3 completion percentage. Established the fourth-highest single-season passer rating in NFL history. Completed 201 of 286 passes for 2,742 yards with 22 touchdowns and six interceptions. Became the third qualifying passer in NFL history to have a season with at least a 70.0 completion percentage and an average of at least 9.0 yards per attempt, joining Sammy Baugh and Joe Montana. Established new franchise singleseason records for completion percentage (70.7) and yards per attempt (9.6). Rushed 43 times for 185 yards with four rushing touchdowns. Did not play in four games. Started all three postseason contests and connected on 36 of 60 passes for 369 yards with fve touchdowns and an interception for a 98.5 passer rating. Rushed 13 times for 35 yards with a rushing score. Named the AFC Offensive Player of the Month for December, after completing 90 of 132 passes for 1,322 yards with 12 touchdowns and two interceptions. His passer rating for the calendar month was 124.6, which led the AFC.

- At Denver (10/13), entered the game in the third quarter and completed 13 of 16 passes for 144 yards with an interception. Rushed once for six yards.
- Against L.A. Chargers (10/20), started at quarterback and completed 23 of 29 passes for 312 yards with two touchdowns and an interception for a 120.1 passer rating. Rushed five times for seven yards. Set a new career-high by completing 79.3 percent of his passes. Evened the score at 10-10 with an eight-yard touchdown strike to Corey Davis late in the second quarter. Extended the Titans' second touchdown drive with a pair of conversions: a two-yard sneak on third-and-two and a 14-yard pass to Adam Humphries on third-and-11. Gave the Titans a 16-10 lead with a five-yard touchdown pass to Tajaé Sharpe in the back of the end zone on third-and-goal early in the fourth quarter. Kept the Titans' final touchdown drive alive with a 38-yard completion to Corey Davis on third-and-one in the final stanza.
- Against Tampa Bay (10/27), connected on 21 of 33 passes for 193 yards with three touchdowns for a 109.8 passer rating. Gave the Titans a 7-3 lead with a five-yard touchdown strike to Jonnu Smith in the first quarter. Increased the Titans lead to 14-3 with a six-yard touchdown pass to Tajaé Sharpe on third-and-goal late in the first stanza. Gave the Titans a 27-23 lead with an eight-yard touchdown strike to A.J. Brown on third-and-eight midway through the fourth quarter.
- At Carolina (11/3), completed 27 of 39 passes for 331 yards with a touchdown and two interceptions. Rushed four times for 38 yards with a score. Extended the Titans' second touchdown drive with a pair of third-down conversions: a 25-yard pass to Adam Humphries on third-and-two and a 35-yard bomb to A.J. Brown on third-and-seven. Found Derrick Henry for a 23-yard touchdown reception on a screen in the fourth quarter. Cut the Panthers' lead to 30-20 with a 10-yard touchdown run with less than three minutes remaining in the game.
- Against Kansas City (11/10), completed 13 of 19 passes for 181 yards with two touchdowns for a 133.9 passer rating. Rushed three times for 37 yards. Added a two-point conversion rushing score. Kickstarted the

Titans' initial scoring drive with a deep 52-yard pass to Kalif Raymond to the Kansas City 21-yard line in the second quarter. Found Anthony Firkser for a nine-yard touchdown pass in the second quarter. Extended a Titans' touchdown drive with a 12-yard run on third-and-10 early in the fourth quarter. Gave the Titans the lead by finding Adam Humphries for a 23-yard touchdown strike with 23 seconds remaining in the fourth quarter. Increased the lead to 35-32 with an extra effort, two-point conversion run.

- Against Jacksonville (11/24), completed 14 of 18 passes for 259 yards with two touchdowns for a 155.8 passer rating. Rushed seven times for 40 yards with a career-best two rushing scores. Extended the Titans' opening touchdown drive with a six-yard pass to Adam Humphries on third-and-four in the second quarter. Gave the Titans a 7-0 lead with a 21-yard touchdown run on a bootleg in the second stanza. Kickstarted the Titans' touchdown drive to open the second half with a 35-yard pass to A.J. Brown. Extended the Titans' lead to 14-3 with a one-yard touchdown toss to Dennis Kelly early in the third quarter. Increased the Titans lead to 35-3 with a 65-yard touchdown strike to Brown in the third stanza. Collected his career-best second rushing touchdown with a three-yard score on third-and-one in the fourth quarter.
- At Indianapolis (12/1), completed 17 of 22 passes for 182 yards with two touchdowns for a 131.2 passer rating. Rushed four times for five yards. Evened the score at 7-7 with a 13-yard touchdown pass to Adam Humphries on third-and-eight in the opening stanza. Sealed the victory with a 40-yard touchdown strike to Kalif Raymond on third-and-six late in the fourth quarter.
- At Oakland (12/8), named AFC Offensive Player of the Week after completing 21 of 27 passes for 391 yards with three touchdowns and an interception for a 140.4 passer rating. Rushed four times for 19 yards. His passer rating of 140.4 was the second-best single-game mark of his career in a contest in which he attempted at least 20 passes. Gave the Titans a 14-7 advantage with a career-long 91-yard touchdown bomb to A.J. Brown early in the second quarter. Gave the Titans a 21-14 lead with a 16-yard touchdown pass to Brown on third-and-13 in the second quarter. Found Jonnu Smith in the back of the end zone for a 17-yard touchdown and a 35-21 lead early in the fourth quarter.
- Against Houston (12/15), completed 22 of 36 passes for 279 yards with two touchdowns and an interception. Rushed three times for 10 yards with a score. Connected with A.J. Brown for a 60-yard reception down the right sideline in the opening quarter. Cut the Texans' lead to 14-7 with a one-yard touchdown run on fourth-and-goal in the third quarter. Evened the score at 14-14 with a five-yard touchdown strike to Brown early in the fourth quarter. Found Dion Lewis for an 11-yard touchdown toss late in the final stanza.
- Against New Orleans (12/22), completed 17 of 27 passes for 272 yards with three touchdowns for a 133.6 passer rating. Gave the Titans a 7-0 lead with a 41-yard touchdown strike to Jonnu Smith in the first quarter. Cut the Saints lead to 24-21 with a 36-yard touchdown pass to Tajaé Sharpe on third-and-one in the third quarter. Found Sharpe in the back of the end zone for a seven-yard touchdown on third-and-two midway through the fourth quarter.
- At Houston (12/29), started at quarterback in his 100th career game and completed 13 of 20 passes for 198 yards with two touchdowns for a 130.8 passer rating. Registered his seventh consecutive game with at least two touchdown passes, the best streak of his career. Rushed five times for 20 yards. Evened the score at 7-7 with a 51-yard touchdown toss to A.J. Brown on third-and-five in the opening quarter. Extended the Titans' second touchdown drive with three third-down conversions: a 12-yard connection to Corey Davis on third-and-nine, a 13-yard completion to Tajaé Sharpe on third-and-eight and a five-yard strike to Davis on third-and-two. Gave the Titans a 14-7 lead with a one-yard touchdown pass to MyCole Pruitt early in the second quarter. Set up the Titans' fourth touchdown with a 47-yard bomb to Brown down to the Houston one-yard line early in the fourth quarter.
- At New England (1/4), started at quarterback in his postseason debut and completed eight of 15 passes for 72 yards with a touchdown and an interception. Rushed four times for 11 yards. Gave the Titans a 7-3 lead with a 12-yard touchdown strike to Anthony Firkser on third-and-10 in the first quarter. Converted a key third-and-eight with an 11-yard toss to Firkser along the sideline allowing the offense to run more clock late in the fourth quarter.
- At Baltimore (1/11), connected on seven of 14 passes for 88 yards with two touchdowns for a 109.5 passer rating. Rushed six times for 13 yards with a score. Gave the Titans a 7-0 lead with a 12-yard touchdown connection to Jonnu Smith in the corner of the end zone on third-and-12 in the first

quarter. Increased the Titans lead to 14-0 with a 45-yard touchdown bomb to Kalif Raymond early in the second quarter. Found the end zone for a one-yard touchdown run on an option play in the third stanza.

• At Kansas City (1/19), started at quarterback and completed 21 of 31 passes for 209 yards with two touchdowns for a 108.1 passer rating. Rushed three times for 11 yards. Kickstarted the Titans' first scoring drive with a 37-yard connection to A.J. Brown on the second play from scrimmage. Kept the Titans' first touchdown drive alive with a three-yard pass to Adam Humphries on fourth-and-two in the first stanza. Increased the Titans lead to 17-7 with a one-yard touchdown toss to Dennis Kelly in the second stanza. Cut the Chiefs' lead to 35-24 with a 22-yard scoring connection to Anthony Firkser in the final quarter.

2018 (10/10 - Miami): Started 10 games and completed 158 of 243 passes for 1,832 yards with 17 touchdowns. Tallied 30 carries for 136 yards. Was inactive for five games. Served as a season-long team captain.

- Against Tennessee (9/9), connected on 20 of 28 passes for 230 yards with two touchdowns. Completed a 75-yard pass to Kenny Stills in the fourth quarter to give Miami a 24-10 lead. It was the second-longest completion of his career.
- Against Oakland (9/23), completed 17 of 23 passes for 289 yards with three touchdowns for a 155.3 passer rating.
- Against New England (12/2), completed 14 of 19 passes for 265 yards with three touchdowns for a 155.2 passer rating. Eclipsed 20,000 career passing yards, becoming the third quarterback in Dolphins history to accomplish the feat. Led his 14th career fourth quarter comeback, connecting on a 69-yard pass that was double-lateraled to Kenyan Drake for a game-winning touchdown on the final play of the game known as "The Miami Miracle."

2017 (0/0 - Miami): Missed the entire season after being placed on injured reserve on Aug. 12.

2016 (13/13 - Miami): Started 13 games and completed 261 of 389 passes for 2,995 yards with 19 touchdowns. Produced 39 carries for 164 yards with a touchdown. Was inactive for three games. His 67.1 completion percentage was the second-highest single-season completion percentage in franchise history.

- Against Buffalo (10/23), made good on 15 of 25 passes for 204 yards with a touchdown. Completed a 66-yard touchdown pass to Kenny Stills with 2:24 left to give Miami a two-score lead.
- At Los Angeles Rams (11/20), completed 24 of 34 passes for 172 yards with two touchdowns. Registered two carries for 19 yards. Hit DeVante Parker for a nine-yard touchdown pass to give Miami the lead with 36 seconds left. Marked the 13th come-from-behind win of his career. In Miami's final two drives, completed 12 of 13 passes for 115 yards and two scores. Became the franchise's all-time leading rusher as a quarterback, surpassing Hall of Fame quarterback Bob Griese (994).
- Against San Francisco (11/27), connected on 20 of 30 passes for 285 yards with three touchdowns for a 130.6 passer rating.
- At Pittsburgh (1/8), was inactive for the Wild Card matchup.

2015 (16/16 - Miami): Started all 16 games and completed 363 of 586 passes for 4,208 yards with 24 touchdowns. Set a then NFL record with 25 consecutive completions on Oct. 18 (at Tennessee) and Oct. 25 (vs. Houston). His 4,208 passing yards was the fifth-highest single-season total in team history and most by a Dolphins quarterback other than Dan Marino. His 24 touchdown passes marked the third straight season he passed for 20 or more touchdowns, joining Marino as the only Dolphins quarterback to accomplish the feat.

- At Jacksonville (9/20), connected on 30 of 44 passes for 359 yards with two touchdowns for a 108.0 passer rating.
- Against Buffalo (9/27), completed 26 of 49 passes for 297 yards and two touchdowns. Set a team record with 160 consecutive passes without an interception, breaking Dan Marino's mark.
- Against Houston (10/25), named AFC Offensive Player of the Week and FedEx Air NFL Player of the Week by completing 18 of 19 passes for 282 yards with four touchdowns for a perfect 158.3 passer rating. His 94.7 completion percentage was a single-game team record. Became the first NFL quarterback since Randall Cunningham in 1998 to complete three 50-yard touchdown passes in the first half of a game.

2014 (16/16 - Miami): Started all 16 games and completed 392 of 590 passes for 4,045 yards with 27 touchdowns for a 92.8 passer rating. Registered 56 carries for 311 yards with a touchdown. His 392 completions

were the most in team history and his 590 pass attempts were the fourthmost in team history. Completed 70 percent of passes in five consecutive games (Nov. 2 to Dec. 1), setting a team record. His 27 touchdown passes were the sixth-most in team history and the most by anyone other than Dan Marino.

- Against San Diego (11/2), connected on 24 of 34 passes for 288 yards with three touchdowns for a season-high 125.6 passer rating.
- At N.Y. Jets (12/1), completed 25 of 35 passes for 235 yards. Engineered
 a game-winning drive that led to a 26-yard field goal with 1:57 left to give
 Miami the 16-13 victory.
- Against Minnesota (12/21), connected on 35 of 47 passes for 396 yards with four touchdowns for a 118.8 passer rating. His 396 passing yards marked the eighth 300-yard game of his career, moving him into second place in team history in the category.

2013 (16/16 - Miami): Started all 16 games and completed 355 of 588 passes for 3,913 yards with 24 touchdowns for an 81.7 passer rating. Tallied 40 carries for 238 yards with a touchdown.

- At Atlanta (9/22), completed 24 of 35 passes for 236 yards with two touchdowns. Led the team on a 13-play, 75-yard drive that culminated in a one-yard touchdown pass to Dion Sims with 38 seconds left to win the game. Completed nine of 12 passes for 69 yards with a touchdown on the game-winning drive.
- At N.Y. Jets (12/1), connected on 28 of 43 passes for 331 yards with two touchdowns. Marked his second consecutive 300-yard passing game, the first back-to-back 300-yard games of his career.
- Against New England (12/15), completed 25 of 37 passes for 312 yards with three touchdowns for a 120.6 passer rating. It was his second straight three plus touchdown performance as he became the first Dolphins quarterback since Dan Marino in 1994 to accomplish the feat. Led the team on a nine-play, 60-yard drive capped off by a 14-yard touchdown pass to Marcus Thigpen with 1:15 left to win the game.

2012 (16/16 - Miami): Started all 16 games as a rookie and completed 282 of 484 passes for 3,294 yards with 12 touchdowns for a 76.1 passer rating. Carried the ball 49 times for 211 yards and two touchdowns. Set franchise rookie records in completions (282), attempts (484) and passing yards (3,294). His 58.3 completion percentage was second-best among rookies in team history.

- At Houston (9/9), made his NFL debut and his first NFL start and completed 20 of 36 passes for 219 yards. Became the first rookie quarterback in team history to start a season opener.
- Against Oakland (9/16), collected his first win by completing 18 of 30 passes for 200 yards and a touchdown. Scored his first NFL rushing touchdown with a two-yard run in the first quarter. Threw his first NFL touchdown with a 14-yard pass to Anthony Fasano in the fourth quarter.
- At Arizona (9/30), connected on 26 of 41 passes for 431 yards with a touchdown. His 26 completions were the most in team history by a rookie and his 431 passing yards was the third-highest single-game total by a rookie in NFL history, the most by a rookie in Dolphins history and tied for the sixth-most in any game in team history.

COLLEGE:

- Was a four-year letterman (2008-11) and two-year starter as a quarterback and wide receiver at Texas A&M.
- Played in 50 games with 25 starts and completed 484 of 774 passes for 5,450 yards with 42 touchdowns. Hauled in 112 receptions for 1,596 yards with 10 touchdowns. Rushed 115 times for 369 yards with five touchdowns.
- Started 19 games at quarterback and six contests at wide receiver, while

playing both quarterback and wide receiver in five games.

- As a senior (2011), started all 13 games and completed 327 of 531 passes for 3,744 yards and 29 touchdowns. Notched 58 carries for 306 yards and four touchdowns.
- In his final collegiate campaign, was named honorable mention All-American, a finalist for the Johnny Unitas Golden Arm Award (nation's top quarterback), a semifinalist for the Davey O'Brien Award (nation's top quarterback) and a finalist for the William V. Campbell Trophy (nation's best scholar-athlete).
- As a junior (2010), played in all 13 games with six starts at quarterback and connected on 152 of 234 passes for 1,638 yards and 13 touchdowns. As a wide receiver registered 11 receptions for 143 yards with a touchdown. Rushed 51 times for 76 yards and a score. Saw action at wide receiver for the first seven games of the season. Took over starting quarterback duties for the final six games and posted a 5-1 record.
- As a sophomore (2009), played in all 13 games and was named honorable mention All-Big 12. Collected 46 receptions for 609 yards and four touchdowns. Completed four of eight passes for 60 yards. Notched four carries for minus five yards.
- As a redshirt freshman (2008), played in 11 games with six starts at wide receiver. Battled for the starting quarterback spot in camp but moved to receiver at the start of the season. Tallied 55 receptions for 844 yards with five touchdowns. Completed his only pass for eight yards. Notched two carries for minus eight yards. His 55 receptions, 844 receiving yards and five receiving touchdowns were school freshman records. Received honorable mention Freshman All-American honors and was voted school's offensive MVP by his teammates.
- Redshirted in 2007.
- · Majored in biology at Texas A&M.

- Married to Lauren and the couple has two children.
- Attended Big Spring (Texas) High School and played defensive back, punter, wide receiver and quarterback.
- As a senior (2006), passed for 1,258 yards and rushed for 617 yards.
 Hauled in three receptions for 62 yards. Posted a 39.2-yard punt return average. Received first-team All-CIF honors.
- As a junior (2005), notched 62 receptions for 1,500 yards and 17 touchdowns.
- · Also lettered in basketball, baseball, golf and track and field.
- Follow Tannehill on Twitter at @ryantannehill1.
- Follow Tannehill on Instagram at @rtannehill17.
- Born Ryan Timothy Tannehill on July 27, 1988 in Lubbock, Texas.

| 2012 Mia | ami Do | olphins | | | | | Р | ASSING | | | | | | | | | RI | USHING | | | COMBINE | D RUSH + PASS |
|---|--------|---|------------------|----------------------------------|--|--|--|--|---|---------------------------------|---------------------------------|--|---------------------------------|---------------------------------|---|----------------------------|---------------------------------|--|----------------------------|-----------------------|---------------------------------------|---|
| Date | 5 | Opp | W/L | P/S | Att | Cmp | Pct | | ds/Att | TD | Int | Lq | Sk | Lst | Rating | Att | Yds | Avq | Lg | TD | Yards | Touchdowns |
| Sept 9 | @ | Hou | L | S | 36 | 20 | 55.6 | 219 | 6.1 | 0 | 3 | 34 | 2 | 20 | 39.0 | 3 | -4 | -1.3 | _ _ 9 | 0 | 215 | |
| Sept 16 | Ŭ | Oak | W | S | 30 | 18 | 60.0 | 200 | 6.7 | 1 | 0 | 25 | 1 | 11 | 91.0 | 3 | 14 | 4.7 | 13 | 1 | 214 | 2r, 14 |
| Sept 23 | | NYJ | ï | Š | 36 | 16 | 44.4 | 196 | 5.4 | 0 | 1 | 41 | 0 | 0 | 50.2 | 3 | 3 | 1.0 | 5 | 0 | 199 | , |
| Sept 30 | @ | Ari | ī | S | 41 | 26 | 63.4 | 431 | 10.5 | 1 | 2 | 80t | 4 | 37 | 86.5 | 1 | 0 | 0.0 | 0 | 0 | 431 | 80 |
| Oct 7 | @ | Cin | W | S | 26 | 17 | 65.4 | 223 | 8.6 | 0 | 0 | 30 | 2 | 12 | 92.3 | 4 | -4 | -1.0 | -1 | 0 | 219 | 00 |
| Oct 14 | 0 | StL | W | S | 29 | 21 | 72.4 | 185 | 6.4 | 2 | 0 | 29t | 3 | 29 | 112.0 | 4 | 16 | 4.0 | 10 | 0 | 201 | 29, 1 |
| Oct 28 | @ | NYJ | W | S | 5 | 2 | 40.0 | 18 | 3.6 | 0 | 0 | 12 | 1 | 9 | 50.4 | 0 | 0 | 0.0 | - | 0 | 18 | _0, . |
| Nov 4 | @ | Ind | L | S | 38 | 22 | 57.9 | 290 | 7.6 | 1 | 0 | 35 | 2 | 9 | 90.9 | 1 | -1 | -1.0 | -1 | 0 | 289 | 31 |
| Nov 11 | _ | Ten | L | S | 39 | 23 | 59.0 | 217 | 5.6 | 0 | 3 | 17 | 1 | 8 | 42.4 | 1 | -1 | -1.0 | -1 | 0 | 216 | |
| Nov 15 | @ | Buf | Ĺ | S | 28 | 14 | 50.0 | 141 | 5.0 | 1 | 2 | 19 | 3 | 17 | 46.9 | 1 | 7 | 7.0 | 7 | 0 | 148 | 2 |
| Nov 25 | _ | Sea | W | S | 26 | 18 | 69.2 | 253 | 9.7 | 1 | 1 | 39 | 1 | 7 | 97.1 | 4 | 33 | 8.3 | 19 | 0 | 286 | 29 |
| Dec 2 | | NE | L | S | 29 | 13 | 44.8 | 186 | 6.4 | 0 | 0 | 28 | 3 | 10 | 66.2 | 5 | 19 | 3.8 | 9 | 1 | 205 | 2r |
| Dec 9 | @ | SF | Ĺ | S | 33 | 17 | 51.5 | 150 | 4.5 | 1 | 0 | 28 | 2 | 17 | 74.1 | 3 | 25 | 8.3 | 20 | 0 | 175 | 3 |
| Dec 16 | - | Jax | W | S | 28 | 22 | 78.6 | 220 | 7.9 | 2 | 0 | 37 | 1 | 11 | 123.2 | 8 | 52 | 6.5 | 30 | 0 | 272 | 4, 2 |
| Dec 23 | | Buf | W | S | 25 | 13 | 52.0 | 130 | 5.2 | 2 | 0 | 30 | 2 | 11 | 93.8 | 6 | 44 | 7.3 | 31 | 0 | 174 | 17, 12 |
| Dec 30 | @ | NE | Ĺ | S | 35 | 20 | 57.1 | 235 | 6.7 | 0 | 1 | 22 | 7 | 26 | 65.8 | 2 | 8 | 4.0 | 8 | 0 | 243 | , |
| Totals | | | 7-9 | 16/16 | 484 | 282 | 58.3 | 3,294 | 6.8 | 12 | 13 | 80t | 35 | 234 | 76.1 | 49 | 211 | 4.3 | 31 | 2 | 3,505 | |
| | | | | | | | | | | | | | | | | | | | | | | |
| 2013 Mia | ami Do | • | | | | | | ASSING | | | | | | | | | | USHING | | | 1 | D RUSH + PASS |
| Date | | Орр | W/L | P/S | Att | Cmp | Pct | | ds/Att | TD | Int | Lg | Sk | Lst | Rating | Att | Yds | Avg | Lg | TD | Yards | Touchdowns |
| Sept 8 | @ | Cle | W | S | 38 | 24 | 63.2 | 272 | 7.2 | 1 | 1 | 34t | 4 | 17 | 82.3 | 5 | 3 | 0.6 | 3 | 0 | 275 | 34 |
| Sept 15 | @ | Ind | W | S | 34 | 23 | 67.6 | 319 | 9.4 | 1 | 0 | 67 | 5 | 22 | 107.4 | 4 | 1 | 0.3 | 2 | 0 | 320 | 18 |
| Sept 22 | | Atl | W | S | 35 | 24 | 68.6 | 236 | 6.7 | 2 | 1 | 21 | 5 | 41 | 94.5 | 2 | 7 | 3.5 | 8 | 0 | 243 | 18, 1 |
| | @ | NO | L | S | 35 | 22 | 62.9 | 249 | 7.1 | 1 | 3 | 50 | 4 | 33 | 57.9 | 4 | 48 | 12.0 | 26 | 0 | 297 | 3 |
| Sept 30 | | Bal | L | S | 40 | 21 | 52.5 | 307 | 7.7 | 1 | 0 | 49 | 6 | 35 | 86.1 | 2 | 6 | 3.0 | 6 | 0 | 313 | 9 |
| Oct 6 | | Buf | L | S | 37 | 19 | 51.4 | 194 | 5.2 | 3 | 2 | 46 | 2 | 21 | 71.2 | 3 | 5 | 1.7 | 3 | 0 | 199 | 7, 13, 4 |
| Oct 6 Oct 20 | | | L | S | 42 | 22 | 52.4 | 192 | 4.6 | 2 | 2 | 25 | 6 | 47 | 60.8 | 1 | 12 | 12.0 | 12 | 0 | 204 | 4, 5 |
| Oct 6 Oct 20 Oct 27 | @ | NE | | | | 20 | 71.4 | 208 | 7.4 | 0 | 0 | 40 | 3 | 20 | 92.6 | 1 | 1 | 1.0 | 1 | 1 | 209 | 1r |
| Oct 6 Oct 20 Oct 27 Oct 31 | _ | Cin | W | S | 28 | 20 | | | | - | 0 | | - | | | | | | | | | |
| Oct 6 Oct 20 Oct 27 Oct 31 Nov 11 | @ | Cin TB | L | S | 42 | 27 | 64.3 | 229 | 5.5 | 2 | 1 | 19t | 2 | 18 | 84.3 | 1 | 2 | 2.0 | 2 | 0 | 231 | |
| Oct 6 Oct 20 Oct 27 Oct 31 Nov 11 Nov 17 | _ | Cin TB SD | W L W | S S | 42 35 | 27 22 | 64.3 62.9 | 229 268 | 5.5 7.7 | 2 | 1 | 19t 39t | 2 | 29 | 84.0 | 4 | 21 | 5.3 | 10 | 0 | 289 | 39 |
| Oct 6 Oct 20 Oct 27 Oct 31 Nov 11 Nov 17 Nov 24 | @ | Cin TB SD Car | L W L | S S S | 42 35 42 | 27 22 28 | 64.3 62.9 66.7 | 229 268 310 | 5.5 7.7 7.4 | 2 1 1 | 1 1 1 | 19t 39t 57 | 2 4 3 | 29 30 | 84.0 86.4 | 4 | 21 36 | 5.3 9.0 | 10 19 | 0 | 289 346 | 6, 19 39 53 |
| Oct 6 Oct 20 Oct 27 Oct 31 Nov 11 Nov 17 Nov 24 Dec 1 | @ | Cin TB SD Car NYJ | L W L | \$ \$ \$ \$ | 42 35 42 43 | 27 22 28 28 | 64.3 62.9 66.7 65.1 | 229 268 310 331 | 5.5 7.7 7.4 7.7 | 2 1 1 2 | 1 1 1 1 | 19t 39t 57 31t | 2 4 3 1 | 29 30 3 | 84.0 86.4 94.2 | 4 4 3 | 21 36 22 | 5.3 9.0 7.3 | 10 19 18 | 0 0 0 | 289 346 353 | 39 53 31, 28 |
| Oct 6 Oct 20 Oct 27 Oct 31 Nov 11 Nov 17 Nov 24 Dec 1 Dec 8 | @ | Cin TB SD Car NYJ Pit | L W L W | \$ \$ \$ \$ \$ | 42 35 42 43 33 | 27 22 28 28 28 | 64.3 62.9 66.7 65.1 60.6 | 229 268 310 331 200 | 5.5 7.7 7.4 7.7 6.1 | 2 1 1 2 3 | 1 1 1 1 | 19t 39t 57 31t 40 | 2 4 3 1 2 | 29 30 3 14 | 84.0 86.4 94.2 95.5 | 4 4 3 3 | 21 36 22 56 | 5.3 9.0 7.3 18.7 | 10 19 18 48 | 0 0 0 0 | 289 346 353 256 | 39 53 31, 28 6, 4, 12 |
| Oct 6 Oct 20 Oct 27 Oct 31 Nov 11 Nov 17 Nov 24 Dec 1 Dec 8 Dec 15 | @ @ | Cin TB SD Car NYJ | L W L | \$ \$ \$ \$ \$ \$ | 42 35 42 43 | 27 22 28 28 | 64.3 62.9 66.7 65.1 60.6 67.6 | 229 268 310 331 | 5.5 7.7 7.4 7.7 | 2 1 1 2 | 1 1 1 1 1 0 | 19t 39t 57 31t | 2 4 3 1 2 4 | 29 30 3 | 84.0 86.4 94.2 | 4 4 3 3 | 21 36 22 | 5.3 9.0 7.3 | 10 19 18 | 0 0 0 | 289 346 353 | 39 53 31, 28 6, 4, 12 |
| Oct 6 Oct 20 Oct 27 Oct 31 Nov 11 Nov 17 Nov 24 Dec 1 Dec 8 Dec 15 Dec 22 | @ | Cin TB SD Car NYJ Pit NE Buf | L W L W | S S S S S S | 42 35 42 43 33 37 27 | 27 22 28 28 20 25 10 | 64.3 62.9 66.7 65.1 60.6 67.6 37.0 | 229 268 310 331 200 312 82 | 5.5 7.7 7.4 7.7 6.1 8.4 3.0 | 2 1 1 2 3 3 0 | 1 1 1 1 1 0 0 | 19t 39t 57 31t 40 39t 13 | 2 4 3 1 2 4 7 | 29 30 3 14 23 46 | 84.0 86.4 94.2 95.5 120.6 45.6 | 4 4 3 3 1 0 | 21 36 22 56 -1 0 | 5.3 9.0 7.3 18.7 -1.0 0.0 | 10 19 18 48 -1 | 0 0 0 0 0 | 289 346 353 256 311 82 | 39 53 31, 28 6, 4, 12 39, 2, 14 |
| Oct 6 Oct 20 Oct 27 Oct 31 Nov 11 Nov 17 Nov 24 Dec 1 Dec 8 Dec 15 | @ @ | Cin TB SD Car NYJ Pit NE | L W L W | \$ \$ \$ \$ \$ \$ | 42 35 42 43 33 37 | 27 22 28 28 20 25 | 64.3 62.9 66.7 65.1 60.6 67.6 | 229 268 310 331 200 312 | 5.5 7.7 7.4 7.7 6.1 8.4 | 2 1 1 2 3 3 | 1 1 1 1 1 0 | 19t 39t 57 31t 40 39t | 2 4 3 1 2 4 | 29 30 3 14 23 | 84.0 86.4 94.2 95.5 120.6 | 4 4 3 3 | 21 36 22 56 -1 | 5.3 9.0 7.3 18.7 -1.0 | 10 19 18 48 -1 | 0 0 0 0 0 | 289 346 353 256 311 | 39 53 31, 28 6, 4, 12 |

| | | | | | RY | AN | TAP | INE | HIL | L'S | GA | ME | -BY | -GAI | ИΕ | CO | NT. | | | | |
|------------------------|-------------|--------|----------|----------|----------|--------------|------------|----------------|---------------|--------|-----------|--------|----------|----------------|-----|----------|---------------------|----------|--------|------------|----------------------|
| 2014 Miami | Dolphins | | | | | P | ASSING | | | | | | | | | R | USHING | | | COMBINED | RUSH + PASS |
| Date | Орр | W/L | P/S | Att | Cmp | Pct | | /ds/Att | TD | Int | Lg | Sk | Lst | Rating | Att | Yds | Avg | Lg | TD | Yards | Touchdowns |
| Sept 7 Sept 14 @ | NE Buf | W L | S S | 32 49 | 18 31 | 56.3 63.3 | 178 241 | 5.6 4.9 | 2 | 1 | 24 18 | 1 | 9 31 | 79.9 73.6 | 3 4 | -2 11 | -0.7 2.8 | 0 6 | 0 | 176 252 | 4, 14 7 |
| Sept 21 | KC | Ĺ | S | 43 | 21 | 48.8 | 205 | 4.8 | 1 | 0 | 30 | 4 | 14 | 70.4 | 1 | 9 | 9.0 | 9 | 0 | 214 | 1 |
| Sept 28 @ | | W | S | 31 | 23 | 74.2 | 278 | 9.0 | 2 | 1 | 35 | 0 | 0 | 109.3 | 5 | 35 | 7.0 | 18 | 0 | 313 | 13, 18 |
| Oct 12 Oct 19 @ | GB Chi | L W | S S | 31 32 | 20 25 | 64.5 78.1 | 244 277 | 7.9 8.7 | 2 | 2 | 25 26 | 1 | 7 21 | 83.3 123.6 | 3 6 | 49 48 | 16.3 8.0 | 40 30 | 0 | 293 325 | 11, 5 13, 10 |
| Oct 19 @ | | W | S | 29 | 25 16 | 55.2 | 196 | 6.8 | 1 | 1 | 50 | 3 | 18 | 73.3 | 5 | 46 48 | 9.6 | 30 | 0 | 244 | 13, 10 |
| Nov 2 | SD | W | S | 34 | 24 | 70.6 | 288 | 8.5 | 3 | 0 | 38 | 0 | 0 | 125.6 | 4 | 47 | 11.8 | 22 | 0 | 335 | 6, 21, 14 |
| Nov 9 @ | | L | S | 38 | 27 | 71.1 | 207 | 5.4 | 1 | 1 | 20 | 3 | 29 | 81.8 | 2 | 0 | 0.0 | 3 | 0 | 207 | 3 |
| Nov 13 Nov 23 @ | Buf Den | W L | S S | 34 36 | 26 26 | 76.5 72.2 | 240 228 | 7.1 6.3 | 2 | 0 1 | 32 21 | 5 1 | 35 12 | 114.8 104.9 | 4 | 16 15 | 4.0 3.8 | 15 8 | 0 1 | 256 243 | 7, 8 1r, 10, 5, 1 |
| Dec 1 @ | | W | S | 35 | 25 | 71.4 | 235 | 6.7 | 0 | 1 | 25 | 2 | 18 | 77.7 | 4 | 13 | 3.3 | 10 | 0 | 248 | 11, 10, 0, 1 |
| Dec 7 | Bal | L | S | 33 | 23 | 69.7 | 227 | 6.9 | 1 | 0 | 27 | 6 | 41 | 98.9 | 2 | 6 | 3.0 | 7 | 0 | 233 | 3 |
| Dec 14 @ Dec 21 | NE Min | L W | S S | 47 47 | 29 35 | 61.7 74.5 | 346 396 | 7.4 8.4 | 1 4 | 2 1 | 50 41 | 4 1 | 38 13 | 73.5 118.8 | 3 6 | 21 -5 | 7.0 -0.8 | 15 5 | 0 | 367 391 | 32 14, 16, 7, 3 |
| Dec 28 | NYJ | L | S | 39 | 23 | 59.0 | 259 | 6.6 | 1 | 0 | 33 | 7 | 51 | 87.4 | 0 | 0 | 0.0 | - | 0 | 259 | 23 |
| Totals | | 8-8 | 16/16 | 590 | 392 | 66.4 | 4,045 | 6.9 | 27 | 12 | 50 | 46 | 337 | 92.8 | 56 | 311 | 5.6 | 40 | 1 | 4,356 | |
| 2015 Miami | Dolphins | | | | | P | ASSING | | | | | | | | | R | USHING | | | COMBINED | RUSH + PASS |
| Date | Орр | | P/S | Att | Cmp | Pct | Yds \ | /ds/Att | TD | Int | Lg | Sk | Lst | Rating | Att | Yds | Avg | Lg | TD | Yards | Touchdowns |
| Sept 13 @ Sept 20 @ | | W L | S S | 34 44 | 22 30 | 64.7 68.2 | 226 359 | 6.6 8.2 | 1 2 | 0 | 27 48 | 3 2 | 44 15 | 93.5 108.0 | 3 | 7 17 | 2.3 5.7 | 5 9 | 0 | 233 376 | 3 10, 5 |
| Sept 20 @ Sept 27 | Jax Buf | L | S | 44 49 | 30 26 | 53.1 | 359 297 | 8.2 6.1 | 2 | 3 | 48 46t | 2 | 8 | 59.7 | 1 | -1 | 5. <i>1</i> -1.0 | -1 | 0 | 296 | 21, 46 |
| Oct 4 | NYJ | L | S | 44 | 19 | 43.2 | 198 | 4.5 | 2 | 2 | 42 | 3 | 31 | 53.0 | 1 | 4 | 4.0 | 4 | 0 | 202 | 8, 10 |
| Oct 18 @ | | W | S | 29 | 22 | 75.9 | 266 | 9.2 | 2 | 2 | 38 | 2 | 12 | 97.8 | 2 | 14 | 7.0 | 10 | 0 | 280 | 2, 12 |
| Oct 25 Oct 29 @ | Hou NE | W L | S S | 19 44 | 18 28 | 94.7 63.6 | 282 300 | 14.8 6.8 | 4 0 | 0 2 | 54t 29 | 4 5 | 41 45 | 158.3 64.6 | 1 2 | 3 -1 | 3.0 -0.5 | 3 | 0 | 285 299 | 53, 50, 10, 54 |
| Nov 8 @ | | Ĺ | S | 35 | 26 | 74.3 | 307 | 8.8 | 0 | 0 | 46 | 2 | 27 | 100.5 | 2 | 3 | 1.5 | 3 | 0 | 310 | |
| Nov 15 @ | | W | S | 36 | 21 | 58.3 | 217 | 6.0 | 2 | 0 | 43 | 4 | 27 | 94.3 | 2 | -2 | -1.0 | -1 | 0 | 215 | 13, 4 |
| Nov 22 Nov 29 @ | Dal NYJ | L | S S | 24 58 | 13 33 | 54.2 56.9 | 188 351 | 7.8 6.1 | 2 | 1 1 | 47 40 | 3 | 48 30 | 90.3 84.8 | 3 0 | 13 0 | 4.3 0.0 | 7 | 0 | 201 351 | 12, 29 5, 5, 33 |
| Dec 6 | Bal | W | S | 19 | 9 | 47.4 | 86 | 4.5 | 1 | 0 | 38t | 1 | 4 | 78.0 | 1 | 11 | 11.0 | 11 | 0 | 97 | 3, 3, 33 |
| Dec 14 | NYG | L | S | 41 | 25 | 61.0 | 236 | 5.8 | 1 | 0 | 47t | 1 | 1 | 85.0 | 4 | 24 | 6.0 | 12 | 0 | 260 | 47 |
| Dec 20 @ | | L | S | 34 | 20 | 58.8 | 216 | 6.4 | 0 | 0 | 35 | 3 | 29 | 77.6 | 3 | 4 | 1.3 | 2 | 1 | 220 | 1r |
| Dec 27 Jan 3 | Ind NE | W | S S | 38 38 | 26 25 | 68.4 65.8 | 329 350 | 8.7 9.2 | 0 2 | 1 | 49 46 | 6 1 | 50 8 | 84.2 112.8 | 1 3 | 28 17 | 28.0 5.7 | 28 19 | 0 | 357 367 | 15, 2 |
| Totals | | 6-10 | 16/16 | 586 | 363 | 61.9 | 4,208 | 7.2 | 24 | 12 | 54t | 45 | 420 | 88.7 | 32 | 141 | 4.4 | 28 | 1 | 4,349 | , |
| 2016 Miami | Dolphins | | | | | P | ASSING | | | | | | | | | R | USHING | | | COMBINED | RUSH + PASS |
| Date | Орр | W/L | P/S | Att | Cmp | Pct | | /ds/Att | TD | Int | Lg | Sk | Lst | Rating | Att | Yds | Avg | Lg | TD | Yards | Touchdowns |
| Sept 11 Sept 18 | Sea NE | L | S S | 29 45 | 16 32 | 55.2 71.1 | 186 387 | 6.4 8.6 | 0 2 | 0 2 | 50 33 | 5 0 | 36 0 | 74.8 93.5 | 5 6 | 17 35 | 3.4 5.8 | 11 17 | 1 | 203 422 | 2r 24,12 |
| Sept 16 Sept 25 | Cle | W | S | 39 | 32 25 | 64.1 | 319 | 8.2 | 3 | 2 | 33 42t | 1 | 8 | 93.9 | 1 | 2 | 2.0 | 2 | 0 | 321 | 26, 42, 10 |
| Sept 29 | Cin | L | S | 25 | 15 | 60.0 | 189 | 7.6 | 1 | 1 | 74t | 5 | 29 | 80.3 | 0 | 0 | 0.0 | - | 0 | 189 | 74 |
| Oct 9 | Ten | L | S | 18 | 12 | 66.7 | 191 | 10.6 | 0 | 2 | 58 | 6 | 42 | 62.3 | 0 | 0 | 0.0 | - | 0 | 191 | |
| Oct 16 Oct 23 | Pit Buf | W | S S | 32 25 | 24 15 | 75.0 60.0 | 252 204 | 7.9 8.2 | 0 1 | 0 | 53 66t | 0 1 | 0 6 | 97.4 99.4 | 2 6 | 3 21 | 1.5 3.5 | 4 13 | 0 | 255 225 | 66 |
| Nov 6 | NYJ | W | S | 28 | 17 | 60.7 | 149 | 5.3 | 1 | 0 | 24 | 1 | 12 | 86.8 | 2 | -3 | -1.5 | -1 | 0 | 146 | 1 |
| Nov 13 | SD | W | S | 24 | 17 | 70.8 | 240 | 10.0 | 2 | 0 | 56 | 1 | 9 | 130.6 | 3 | 16 | 5.3 | 18 | 0 | 256 | 39, 18 |
| Nov 20 Nov 27 | LAR SF | W | S S | 34 30 | 24 20 | 70.6 66.7 | 172 285 | 5.1 9.5 | 2 | 1 | 15 46 | 4 2 | 30 22 | 89.3 130.6 | 2 6 | 19 34 | 9.5 5.7 | 10 17 | 0 | 191 319 | 10, 9 16, 43, 15 |
| Dec 4 | Bal | L | S | 40 | 29 | 72.5 | 226 | 5.7 | 1 | 3 | 26 | 2 | 11 | 63.1 | 1 | 0 | 0.0 | 0 | 0 | 226 | 10, 43, 13 |
| Dec 11 | Ari | W | S | 20 | 15 | 75.0 | 195 | 9.8 | 3 | 1 | 71 | 1 | 11 | 124.0 | 5 | 20 | 4.0 | 12 | 0 | 215 | 28, 7, 3 |
| Dec 17 @ Dec 24 @ | | W | IA IA | | | | | | | | | | | | | | | | | | |
| Jan 1 | y Bur NE | L | IA IA | | | | | | | | | | | | | | | | | | |
| Totals | | 10-6 | 13/13 | 389 | 261 | 67.1 | 2,995 | 7.7 | 19 | 12 | 74t | 29 | 216 | 93.5 | 39 | 164 | 4.2 | 18 | 1 | 3,159 | |
| Playoffs Jan 8 @ | Pit | L | IA | | | | | | | | | | | | | | | | | | |
| Totals | | 0-1 | 0/0 | 0 | 0 | 0.0 | 0 | 0.0 | 0 | 0 | 0 | 0 | 0 | 0.0 | 0 | 0 | 0.0 | 0 | 0 | 0 | |
| 2017 Miami | Dolphins | | | | | P | ASSING | | | | | | | | | | USHING | | | COMBINED | RUSH + PASS |
| Date | Орр | W/L | P/S | Att | Cmp | Pct | Yds ' | /ds/Att | TD jured R | Int | Lg | Sk | Lst | Rating | Att | Yds | Avg | Lg | TD | Yards | Touchdowns |
| Totals | | 0-0 | 0/0 | 0 | 0 | 0.0 | 0 | 0.0 | 0 | 0 | 0 | 0 | 0 | 0.0 | 0 | 0 | 0.0 | 0 | 0 | 0 | |
| | | | | | | | | | | | | | | | | | | | | | |

| | | | | | | RY | AN | TAN | INE | HIL | L'S | GA | ME | -BY | -GAI | ME | CO | NT. | | | | |
|---|-----------|--|---|---------------------------------------|--|--|--|---|---|--|---|--|--|---|---|---|--|---|--|--------------------------------------|---|--|
| 2018 Mia | mi Do | olphins | | | | | Р | ASSING | | | | | | | | | RI | USHING | | | COMBINED | RUSH + PASS |
| Date Sept 9 Sept 16 Sept 23 Sept 30 Oct 7 Oct 14 | | Opp Ten NYJ Oak NE Cin Chi | W/L W W L L | P/S S S S S IA | 28 23 23 20 35 | 20 17 17 11 20 | 71.4 73.9 73.9 55.0 57.1 | | 8.2 7.3 12.6 5.0 5.3 | 2 2 3 0 1 | 2 0 0 1 2 | 75t 29t 74t 22 22t | 1 4 1 2 3 | 8 46 9 19 16 | 89.9 123.1 155.3 47.9 57.4 | 4 8 3 1 3 | Yds 4 44 26 0 17 | 1.0 5.5 8.7 0.0 5.7 | 4 20 18 0 9 | 0 0 0 0 0 | Yards 234 212 315 100 202 | Touchdowns 10, 75 29, 19 34, 18, 74 |
| Oct 21 Oct 25 Nov 4 Nov 11 Nov 25 Dec 2 Dec 9 Dec 16 Dec 23 Dec 30 Totals | @ | Det Hou NYJ GB Ind Buf NE Min Jax Buf | L L W L L L L L | IA IA IA S S S S S S S 11/11 | 25 24 19 24 22 31 | 17 16 14 11 15 18 | 68.0 66.7 73.7 45.8 68.2 58.1 | 204 137 265 108 146 147 | 8.2 5.7 13.9 4.5 6.6 4.7 | 2 3 3 0 1 0 | 0 1 0 0 1 2 | 74 18 69 18 31 19 | 1 3 4 9 3 4 | 3 22 36 71 25 24 | 119.4 103.6 155.2 59.0 82.8 43.3 | 3 3 1 1 3 2 | 14 -5 13 1 22 9 | 4.7 -1.7 13.0 1.0 7.3 4.5 | 9 -1 13 1 12 12 | 0 0 0 0 0 | 218 132 278 109 168 156 2.124 | 33, 74 18, 3, 13 7, 23, 69 4 |
| TOLAIS | | | 1-9 | 11/11 | 214 | 170 | 04.2 | 1,979 | 1.2 | 17 | 9 | 731 | 33 | 219 | 92.1 | 32 | 143 | 4.3 | 20 | U | 2,124 | |
| 2019 Ter | ness | | | D/C | V ** | Cmm | | ASSING | /do/A++ | TD | ln4 | ۱ | ÇI. | ا م ا | Doting. | A11 | | USHING | 1 ~ | TD | | RUSH + PASS |
| Date Sept 8 Sept 15 Sept 19 Sept 29 Oct 6 | @ @ | Opp Cle Ind Jax Atl Buf | W/L W L L W | P/S P DNP DNP DNP DNP | 0 | Cmp 0 | Pct - | 0 | 'ds/Att | TD 0 | Int 0 | Lg 0 | Sk 0 | Lst 0 | Rating - | Att 2 | Yds -2 | Avg -1.0 | Lg -1 | TD 0 | -2 | Touchdowns |
| Oct 13 Oct 20 Oct 27 Nov 3 | @ | Den LAC TB Car | L W W L | p S S | 16 29 33 39 | 13 23 21 27 | 81.3 79.3 63.6 69.2 | 144 312 193 331 | 9.0 10.8 5.8 8.5 | 0 2 3 1 | 1 1 0 2 | 25 38 26 35 | 4 2 3 4 | 35 17 19 21 | 78.1 120.1 109.8 82.3 | 1 5 4 4 | 6 7 -3 38 | 6.0 1.4 -0.8 9.5 | 6 6 1 25 | 0 0 0 1 | 150 319 190 369 | 8, 5 5, 6, 8 23, 10r |
| Nov 10 Nov 24 Dec 1 Dec 8 Dec 15 | @ | KC Jax Ind Oak Hou | W W W L | \$ \$ \$ \$ | 19 18 22 27 36 | 13 14 17 21 22 | 68.4 77.8 77.3 77.8 61.1 | 181 259 182 391 279 | 9.5 14.4 8.3 14.5 7.8 | 2 2 2 3 2 | 0 0 0 1 | 52 65t 40t 91t 60 | 4 1 6 0 2 | 35 7 44 0 10 | 133.9 155.8 131.3 140.4 92.2 | 3 7 4 4 3 | 37 40 5 19 | 12.3 5.7 1.3 4.8 3.3 | 18 21t 8 10 | 0 2 0 0 | 218 299 187 410 289 | 9, 23 21r, 1, 65, 3r 13, 40 91, 16, 17 1r, 5 |
| Dec 22 Dec 29 Totals Playoffs | @ | NO Hou | L W 9-7 | S S 12/10 | 27 20 286 | 17 13 201 | 63.0 65.0 70.3 | 272 198 2,742 | 10.1 9.9 9.6 | 3 2 22 | 0 0 6 | 41t 51t 91t | 5 0 31 | 24 0 212 | 133.6 130.8 117.5 | 1 5 43 | 8 20 185 | 8.0 4.0 4.3 | 8 19 25 | 0 0 4 | 280 218 2,927 | 41, 36, 7 51, 1 |
| Jan 4 Jan 11 Jan 19 | @ @ | NE Bal KC | W W L | S S S | 15 14 31 | 8 7 21 | 53.3 50.0 67.7 | 72 88 209 | 4.8 6.3 6.7 | 1 2 2 | 1 0 0 | 22 45t 37 | 1 1 3 | 5 8 27 | 61.0 109.5 108.1 | 4 6 3 | 11 13 11 | 2.8 2.2 3.7 | 5 9 6 | 0 1 0 | 83 101 220 | 12 12, 45, 1r 1, 22 |
| Totals | | | 2-1 | 3/3 | 60 | 36 | 60.0 | 369 | 6.2 | 5 | 1 | 45t | 5 | 40 | 98.5 | 13 | 35 | 2.7 | 9 | 1 | 404 | |
| 2020 Ter Date | ness | ee Titans Opp | W/L | P/S | Att | Cmp | P Pct | ASSING | 'ds/Att | TD | Int | ۱a | Sk | Lst | Rating | Att | R! Yds | USHING Avg | Lg | TD | COMBINED Yards | RUSH + PASS Touchdowns |
| Sept 14 Sept 20 Sept 27 Oct 13 Oct 18 Oct 25 Nov 1 Nov 8 Nov 12 Nov 22 Nov 29 | 0 0 0 0 0 | Den Jax Min Buf Hou Pit Cin Chi Ind Bal | W W W W W L L W U | S S S S S S S S S S S S S S S S S S S | 43 24 37 28 41 30 30 21 27 31 22 | 29 18 23 21 30 18 18 10 15 22 | 67.4 75.0 62.2 75.0 73.2 60.0 60.0 47.6 55.6 71.0 59.1 | 249 239 321 195 366 220 233 158 147 259 221 | 5.8 10.0 8.7 7.0 8.9 7.3 7.8 7.5 5.4 8.4 10.0 | 2 4 0 3 4 2 2 2 1 2 | 0 0 1 0 1 0 1 0 0 | 23 63 61 20 53 73t 27 40 21 50 69t | 1 1 1 0 2 2 1 3 1 2 | 2 8 11 0 22 10 10 22 10 16 16 | 97.9 145.7 78.8 129.3 122.6 104.9 92.8 104.9 83.4 104.1 108.3 | 3 4 4 4 0 2 2 3 2 4 2 | 14 12 9 42 0 5 20 3 9 35 3 | 4.7 3.0 2.3 10.5 - 2.5 10.0 1.0 4.5 8.8 1.5 | 11 8 10 23 0 4 15 5 5 21 2 | 0 0 0 1 0 0 0 0 | 263 251 330 237 366 225 253 161 156 294 224 | 1, 1 13, 9, 4, 18 16, 10r, 4, 7 7, 6, 22, 7 4,73 9, 12 40, 2 5 1, 14 69, 1r |
| Dec 6 Dec 13 Dec 20 Dec 27 Jan 3 | @ @ | Cle Jax Det GB Hou | L W | S S | 45 24 | 29 19 | 64.4 79.2 | 389 212 | 8.6 8.8 | 3 2 | 1 0 | 43 37t | 3 | 20 7 | 104.8 131.3 | 0 | 0 | - - | 0 | 0 | 389 212 | 17, 22, 8 37, 5 |
| Totals | | | 9-4 | 13/13 | 403 | 265 | 65.8 | 3,209 | 8.0 | 28 | 5 | 73t | 19 | 139 | 108.0 | 30 | 152 | 5.1 | 23 | 2 | 3,361 | |
| | | | | | | | | | | | | | | | | | | | | | | |

| | | | | | RYAI | NAT V | NEHIL | L'S | NFL | ST/ | ATIS | TICS | | | | | | |
|-------|---------|----------|---------|----------|---------|-----------|-----------|--------|---------|------|------|-------|-------|-----|-------|-------|----|----|
| REGU | JLAR S | EASON | | | | PASSII | NG | | | | | | | | RUS | SHING | | |
| Year | Team | GP/GS | Att | Cmp | Pct | Yds | Yd/Att | TD | INT | Lg | Sk | Yds | Rat | Att | Yds | Avg | Lg | TD |
| 2012 | MIA | 16/16 | 484 | 282 | 58.3 | 3,294 | 6.8 | 12 | 13 | 80t | 35 | 234 | 76.1 | 49 | 211 | 4.3 | 31 | 2 |
| 2013 | MIA | 16/16 | 588 | 355 | 60.4 | 3,913 | 6.7 | 24 | 17 | 67 | 58 | 399 | 81.7 | 40 | 238 | 6.0 | 48 | 1 |
| 2014 | MIA | 16/16 | 590 | 392 | 66.4 | 4,045 | 6.9 | 27 | 12 | 50 | 46 | 337 | 92.8 | 56 | 311 | 5.6 | 40 | 1 |
| 2015 | MIA | 16/16 | 586 | 363 | 61.9 | 4,208 | 7.2 | 24 | 12 | 54t | 45 | 420 | 88.7 | 32 | 141 | 4.4 | 28 | 1 |
| 2016 | MIA | 13/13 | 389 | 261 | 67.1 | 2,995 | 7.7 | 19 | 12 | 74t | 29 | 216 | 93.5 | 39 | 164 | 4.2 | 18 | 1 |
| 2017 | MIA | 0/0 | | | | | lr | njured | Reser | ve | | | | | | | | |
| 2018 | MIA | 11/11 | 274 | 176 | 64.2 | 1,979 | 7.2 | 17 | 9 | 75t | 35 | 279 | 92.7 | 32 | 145 | 4.5 | 20 | 0 |
| 2019 | TEN | 12/10 | 286 | 201 | 70.3 | 2,742 | 9.6 | 22 | 6 | 91t | 31 | 212 | 117.5 | 43 | 185 | 4.3 | 25 | 4 |
| 2020 | TEN | 13/13 | 403 | 265 | 65.8 | 3,209 | 8.0 | 28 | 5 | 73t | 19 | 139 | 108.0 | 30 | 152 | 5.1 | 23 | 2 |
| NFL 1 | Totals | 113/111 | 3,600 | 2,295 | 63.8 | 26,385 | 7.3 | 173 | 86 | 91t | 298 | 2,236 | 91.8 | 321 | 1,547 | 4.8 | 48 | 12 |
| Regu | lar Sea | son Care | er reco | ord as s | tarter: | 58-53 (.5 | 23): Play | offs: | 2-1 (.6 | 667) | | | | | | | | |

| PLAY | OFFS | | | | | PASSI | NG | | | | | | | | RUS | SHING | | |
|-------|--------|-------|-----|-----|------|-------|--------|----|-----|-----|----|-----|------|-----|-----|-------|----|----|
| Year | Team | GP/GS | Att | Cmp | Pct | Yds | Yd/Att | TD | INT | Lg | Sk | Yds | Rat | Att | Yds | Avg | Lg | TD |
| 2019 | TEN | 3/3 | 60 | 36 | 60.0 | 369 | 6.2 | 5 | 1 | 45t | 5 | 40 | 98.5 | 13 | 35 | 2.7 | 9 | 1 |
| NFL 1 | Totals | 3/3 | 60 | 36 | 60.0 | 369 | 6.2 | 5 | 1 | 45t | 5 | 40 | 98.5 | 13 | 35 | 2.7 | 9 | 1 |

Single-Game Highs

Attempts - 58 at N.Y. Jets (11/29/15) Completions - 35 vs. Minnesota (12/21/14) Passing Yards - 431 at Arizona (9/30/12)

Touchdown Passes - 4 (Four times, last vs. Houston 10/18/20)

Long Completion - 91t at Oakland (12/8/19)

Completion Percentage - 79.3 vs. L.A. Chargers (10/20/19)

Passer Rating - 155.3 - vs. Oakland (9/23/18)

Rushes - 8 (Twice, last at N.Y. Jets 9/16/18)

Rushing Yards - 56 at Pittsburgh (12/8/13)

Long Rush - 48 at Pittsburgh (12/8/13)

Rushing Touchdowns - 2 vs. Jacksonville (11/24/19)

Additional Statistics

Receptions - 1 for -4 yards (2014), 1 for 9 yards (2015), 1 for 0 yards (2020)

Tackles - 1 (2012), 2 (2013), 3 (2014), 4 (2015), 1 (2018), 2 (2019) Fumble Recoveries - 1 (2012), 3 (2013), 4 (2014), 5 (2015), 3 (2016), 1 (2019), 2 (2020)

Two-Point Conversions - 1 rush (2019), 1 pass, 1 rush (2020)

Playoff Single-Game Highs

Attempts - 31 at Kansas City (1/19/20) Completions - 21 at Kansas City (1/19/20) Passing Yards - 209 at Kansas City (1/19/20)

Touchdown Passes - 2 (Twice, last at Kansas City 1/19/20)

Long Completion - 45t at Baltimore (1/11/20)

Rushes - 6 at Baltimore (1/11/20)

Rushing Yards - 13 at Baltimore (1/11/20)

Long Rush - 9 at Baltimore (1/11/20)

Rushing Touchdowns - 1 at Baltimore (1/11/20)

Additional Playoff Statistics

Fumble Recoveries - 1 (2019)





DEFENSIVE TACKLE • 6'2" • 304 LBS • COLLEGE: FLORIDA INTERNATIONAL ACQUIRED: FREE AGENT - 2020 • NFL EXPERIENCE (NFL/TITANS): ROOKIE HOMETOWN: PHILADELPHIA, PA.

GAMES PLAYED/GAMES STARTED: 5/0 (PLAYOFFS: 0/0)

INAL IKIE

PRO: The Titans signed Teair Tart as a rookie free agent following the 2020 NFL Draft. The 6-foot-2-inch, 304-pounder appeared in 23 games with 10 starts over two seasons at Florida International (2018-19), and totaled 51 tackles, 19.0 tackles for loss, six sacks, one pass defensed, five quarterback pressures and two forced fumbles. The Philadelphia, Pa., native also played previously at played at Ellsworth (Iowa) Community College in 2017 and ASA (N.Y.) College in 2016.

CAREER TRANSACTIONS:

- The Phiadelphia, Pa., native was signed by the Titans as a rookie free agent on May 7, 2020.
- Waived by the Titans on Sept. 5, 2020 and signed to the practice squad a day later.
- Signed by the Titans to their active roster from the practice squad on Nov.
 7, 2020.

SEASON RECAPS:

2020 (5/0): Has tied for the team lead in passes defensed once in 2020 (vs. IND). Made his NFL debut against Chicago (11/8/20).

- Against Chicago (11/8), saw action in his first NFL contest as a reserve at defensive tackle and tallied a quarterback pressure.
- Against Indianapolis (11/12), played as a reserve at defensive tackle and collected a pass defensed. Tipped a pass intended for Nyheim Hines at the line of scrimmage in the second quarter.
- At Baltimore (11/22), saw action as a reserve at defensive tackle and notched a tackle.
- At Indianapolis (11/29), played as a reserve at defensive tackle and recorded a tackle and a quarterback pressure. Shot through the line and dropped Nyheim Hines for no gain on a rush off right tackle in the fourth quarter.
- Against Cleveland (12/6), saw action as a reserve at defensive tackle.
- At Jacksonville (12/13), was suspended by the league.

COLLEGE:

- Appeared in 23 games with 10 starts over two seasons at Florida International and totaled 51 tackles, 19.0 tackles for loss, 6.0 sacks, one pass defensed, five quarterback pressures and two forced fumbles. Played at Ellsworth (Iowa) Community College in 2017 and ASA (N.Y.) College in 2016.
- As a senior (2019), appeared in 11 games and made eight starts. Tallied 32 tackles, a team-leading 12.0 tackles for loss, 2.0 sacks and one forced fumble.
- Against Old Dominion (11/2), amassed three tackles, three tackles for loss, 1.0 sack and one forced fumble.
- Against Marshall (11/30), recorded a career-high eight tackles and two tackles for loss.
- As a junior (2018), saw action in 12 games and made two starts. Posted 19 tackles, a team-high-tying seven tackles for loss, a team-leading 4.0

sacks, one pass defensed and one forced fumble.

- Against Massachusetts (9/15), notched four tackles, two tackles for loss and 2.0 sacks.
- As a sophomore (2017), appeared in two games for Ellsworth (Iowa)
 Community College and tallied five tackles, two tackles for loss and 1.0
- As a freshman (2016), saw action in six games for ASA (N.Y.) College and amassed 12 tackles, 7.5 tackles for loss and 5.0 sacks.
- Graduated from Florida International in December 2019 with a degree in liberal studies.

- Attended West Philadelphia (Pa.) High School where he was a first team All-Public and second team Daily News All-City Selection in 2014.
- Played offensive and defensive line and helped guide his team to its first PIAA 3A title.
- · Son of Louise and Gary Spencer.
- Follow Tart on Instagram @teair215 and on Twitter @speedboy_te715.
- Born Teair Tart on Feb. 28, 1997 in Philadelphia, Pa.

| | | | | | | | | T | EA | IR | 17 | AF | Ì | 'S | D | 目 | Ŀ | N | SIV | E G/ | AIV | IE- | B) | /-(| ĀÆ | M | Ξ | | | | | | | | | | |
|-------------------------------|-----------------------|-------------|----------------|-----|--------|------|-----|-------------------|-----|-----|---------|-------|------|-----|------|---------|----|-------------|---------------------------|----------------------|---------|---------|----|------------|----|-----|-----|---|---|---|---|---|---|---|---|---|---|
| 2020 Ter Date | Орр | W/L | _ P/S | Tot | Solo A | Asst | Sk | - Yds | QBP | TFL | Int - \ | Yds - | ΓD F | D F | F FR | l - Yds | Sp | T | Dec 6 Dec 13 | Cle @ Jax | L WS | p US | 0 | 0 | 0 | 0.0 | 0.0 | 0 | 0 | 0 | 0 | 0 | 0 | 0 | 0 | 0 | 0 |
| Sept 14 Sept 20 Sept 27 | @ Den Jax @ Min | W | PS PS PS | | | | | | | | | | | | | | | | Dec 20 Dec 27 Jan 3 | Det @ GB @ Hou | | | | | | | | | | | | | | | | | |
| Oct 13 Oct 18 | Buf Hou | W | PS PS | | | | | | | | | | | | | | | | Totals | 0.100 | 9-4 | 5/0 | 2 | 1 | 1 | 0.0 | 0.0 | 2 | 0 | 0 | 0 | 0 | 1 | 0 | 0 | 0 | 0 |
| Oct 25 Nov 1 | Pit @ Cin | L | PS PS | • | • | • | 0.0 | | | | • | • | ^ | • | | | | • | | | | | | | | | | | | | | | | | | | |
| Nov 8 Nov 12 Nov 22 | Chi Ind @ Bal | W L W | p | 0 | 0 | 0 | 0.0 | 0.0 0.0 0.0 | 0 | 0 | 0 | 0 | 0 | 1 | 0 (|) (|) | 0 0 0 | | | | | | | | | | | | | | | | | | | |
| Nov 29 | @ Ind | W | | 1 | 1 | 0 | 0.0 | 0.0 | 1 | 0 | 0 | 0 | 0 | 0 | 0 (|) (| | 0 | | | | | | | | | | | | | | | | | | | |

TEAIR TART'S NFL STATISTICS

| REGU | LAR SEASON | l | | TAC | KLES | | | | | | INT | ERCE | PTIO | NS | | FUN | /IBLE | S | |
|-------|------------|----|----|-----|------|------|-----|-----|-----|-----|-----|------|------|----|----|-----|-------|-----|-----|
| Year | Team | GP | GS | Tot | Solo | Asst | Sk | Yds | QBP | TFL | No | Yds | Lg | TD | PD | FF | FR | Yds | SpT |
| 2020 | Tennessee | 5 | 0 | 2 | 1 | 1 | 0.0 | 0.0 | 2 | 0 | 0 | 0 | 0 | 0 | 1 | 0 | 0 | 0 | 0 |
| NFL T | otals | 5 | 0 | 2 | 1 | 1 | 0.0 | 0.0 | 2 | 0 | 0 | 0 | 0 | 0 | 1 | 0 | 0 | 0 | 0 |

<u>Single-Game Highs</u> Tackles - 1 (Twice, last at Indianapolis 11/29/20) Sacks -

Quarterback Pressures - 1 (Twice, last at Indianapolis 11/29/20) Passes Defensed - 1 vs. Indianapolis (11/12/20)



VACCARO

SAFETY • 6'0" • 214 LBS • COLLEGE: TEXAS

ACQUIRED: FREE AGENT - 2018 • NFL EXPERIENCE (NFL/TITANS): 8/3

HOMETOWN: BROWNWOOD, TEXAS

GAMES PLAYED/GAMES STARTED: 108/107 (PLAYOFFS: 3/3)

PRO: The Titans signed free agent Kenny Vaccaro during the 2018 training Eifert in the end zone late in the second stanza. Sacked Gardner Minshew camp after then-starter Johnathan Cyprien suffered a season-ending injury during practice, and re-signed him to a multi-year contract during the 2019 Eifert in the final stanza. • At Minnesota (9/27), started at safety in his 100th career regular season offseason. The former 2013 first-round pick arrived in Nashville after five

years as a starter with the New Orleans Saints. In 97 career games with 96 starts during his first seven seasons, the University of Texas product totaled 656 tackles, 10 interceptions, 10.5 sacks, five forced fumbles and three fumble recoveries. The Brownwood, Texas, native has recorded three seasons with at least 100 tackles including 2019.

CAREER HIGHLIGHTS:

- In 2019, he recorded his third season with at least 100 tackles. His 104 tackles in 2019 marked the third-best total of his career, and ranked fourth on the team. Vaccaro made his postseason debut in 2019 and started all three games where he totaled 19 tackles and one interception.
- Vaccaro posted an interception in his first game as a Titan in 2018.
- In 2017, he registered a career-best three interceptions while with New
- In 2015, Vaccaro started all 16 games for the first time and set careerhighs with 136 tackles, three sacks, two forced fumbles and his first career fumble recovery.
- In 2014, he posted his first season with at least 100 tackles (113).
- In 2013, Vaccaro was named to the PFWA All-Rookie team after collecting 93 tackles, a sack, an interception, six passes defensed and a forced fumble.

TITANS TIDBITS:

- Vaccaro traveled to Kenya during the 2016 offseason with former Texas and Saints teammate Alex Okafor and is involved in community and fundraising efforts to construct a school in the region.
- · Vaccaro's uncle, A.J. Johnson, played for the Washington Redskins (1989-94), helping them to Super Bowl XXVI win before spending a season with the San Diego Chargers (1995).
- · Vaccaro founded the Kenny Vaccaro Foundation to provide economicallychallenged students with literacy and education resources so that they can achieve academic excellence, develop confident personal skills, and make positive decisions to avoid high risk behavior.

CAREER TRANSACTIONS:

- · The Brownwood, Texas, native was originally selected by the New Orleans Saints in the first round (15th overall) of the 2013 NFL Draft.
- · Signed by the Titans as a free agent on Aug. 4, 2018.

SEASON RECAPS:

2020 (11/11 - Tennessee): Ranks fifth on the team with 71 tackles. Has led or tied for the team lead in tackles twice in 2020 (vs. JAX, at IND). Has tied for the team lead in passes defensed three times in 2019 (at DEN, vs. JAX, vs. HOU). Has tied for the team lead in sacks once in 2020 (vs. JAX). Has tied for the team lead in quarterback pressures twice in 2020 (vs. JAX, at CIN).

- At Denver (9/14), started at safety and finished second on the squad with six tackles, including a stop for loss and a pass defensed. Stuffed Melvin Gordon III for a two-yard loss on a short pass in the third quarter. Halted a Broncos' drive by breaking up a pass intended for Jerry Jeudy on thirdand-14 in the third quarter. Stonewalled Royce Freeman for no gain on a rush off left tackle in the fourth quarter.
- · Against Jacksonville (9/20), started at safety and tied for the team lead with 11 tackles, including a sack, two tackles for loss, two quarterback pressures and two passes defensed. Defended a pass intended for Tyler

- II for a four-yard loss in the final quarter. Broke up a pass intended for
- game and registered five tackles.
- Against Buffalo (10/13), made his 100th regular season start at safety and tallied four tackles, including a stop for loss. Stonewalled Devin Singletary for a two-yard loss on a rush up the middle in the opening stanza.
- Against Houston (10/18), started at safety and produced eight tackles, a pass defensed and a quarterback pressure. Halted a Texans' drive by breaking up a pass intended to Darren Fells on third-and-four in the first quarter. Combined with Jayon Brown to stuff Johnson for no gain on a rush up the middle in the fourth quarter.
- Against Pittsburgh (10/25), started at safety and registered four tackles.
- At Cincinnati (11/1), started at safety and posted four tackles and a quarterback pressure.
- Against Chicago (11/8), started at safety and tallied six tackles.
- Against Indianapolis (11/12), started at safety and collected eight tackles. Teamed with Kevin Byard to stuff Jonathan Taylor for no gain on a rush off left guard in the third quarter.
- At Baltimore (11/22), was inactive.
- At Indianapolis (11/29), started at safety and led the team with nine
- Against Cleveland (12/6), started at safety and tallied six tackles and a fumble recovery and a pass defensed. Broke up a pass intended for Jarvis Landry in the opening stanza. Combined with Amani Hooker to stuff Kareem Hunt for no gain on a third-and-10 reception in the fourth quarter. Set up the Titans' final touchdown by scooping up a Baker Mayfield fumble and rumbling 53 yards to the Browns' 13-yard line late in the fourth quarter.
- At Jacksonville (12/13), was inactive.

2019 (16/16, 3/3 - Tennessee): Started all 16 games at safety and ranked fourth on the team with 104 tackles. Also posted an interception, a sack, a quarterback pressure, a stop for loss, five passes defensed and seven special teams stops. Started all three postseason contests and registered 19 tackles, an interception, a stop for loss and two passes defensed. Led the team in tackles three times in 2019 (at CLE, vs. HOU, at HOU). Led the team in passes defensed once in 2019 (vs. HOU). Tied for the team lead in sacks once in 2019 (vs. JAX). Led or tied for the team lead in special teams tackles four times in 2019 (at CLE, vs. LAC, vs. KC, at OAK).

- At Cleveland (9/8), started at safety and collected a team-best 13 tackles. Led the team with two special teams tackles on coverage units. Stonewalled Nick Chubb for a one-yard loss on a short pass in the third quarter.
- At Atlanta (9/29), started at safety and registered six tackles, including a stop for loss. Teamed with Jurrell Casev to stuff Devonta Freeman for a one-yard loss on a fourth-and-one rush in the second quarter.
- Against Tampa Bay (10/27), started at safety and tallied seven tackles and a pass defensed. Ended a Tampa Bay drive by breaking up a thirdand-seven pass intended for Cameron Brate in the first quarter. Halted a Buccaneers' drive by teaming with Jurrell Casey to stonewall Pevton Barber for a one-yard loss on a fourth-and-one rush up the middle late in the fourth quarter.
- Against Kansas City (11/10), started at safety and registered nine tackles and a pass defensed. Broke up a deep pass intended for Tyreek Hill on the first play from scrimmage. Collected a special teams tackle on coverage
- Against Jacksonville (11/24), started at safety and notched six tackles, including a sack. Collected a special teams tackle on coverage units.

Dropped Nick Foles for a six-yard sack in the fourth quarter.

- Against Houston (12/15), started at safety and led the team with 13 tackles and two passes defensed, including an interception. Halted a potential Texans' scoring drive by intercepting a pass intended for Duke Johnson at the goalline in the first quarter. Broke up a pass intended for Darren Fells in the first quarter.
- At Houston (12/29), started at safety and led the team with nine tackles. Teamed with Harold Landry to stuff Taiwan Jones for no gain on a rush off right end in the third quarter.
- At New England (1/4), started at safety in his first career playoff contest and posted seven tackles, including a stop for loss and a pass defensed. Shot through the line and stonewalled Sony Michel for a one-yard loss on a rush up the middle late in the first quarter. Combined with Logan Ryan to stop Michel for a two-yard loss on a rush off left end in the second quarter. Made a leaping deflection of a deep pass intended Mohamed Sanu Sr. in the second quarter.
- At Baltimore (1/11), started at safety and recorded seven tackles and an interception. Ended a potential Ravens' scoring drive by intercepting a Lamar Jackson pass intended for Miles Boykin on third-and-five late in the third quarter.
- At Kansas City (1/19), started at safety and registered five tackles.
- 2018 (13/13 Tennessee): Started 13 games at safety in his first season with the Titans and collected 70 tackles, two sacks, an interception, three quarterback pressures, four tackles for loss and five passes defensed. Was inactive for three games. Tied for the team lead in sacks twice in 2018 (at JAX, at HOU). Tied for the team lead in passes defensed three times in 2018 (at MIA, vs. NYJ, vs. JAX). Tied for the team lead in quarterback pressures once in 2018 (vs. NYJ).
- At Miami (9/9), started at safety in his Titans debut and collected five tackles and an interception. Intercepted a Ryan Tannehill pass intended for Jakeem Grant on third-and-15 in the fourth quarter.
- Against Houston (9/16), started at safety and finished second on the squad with nine tackles.
- At Jacksonville (9/23), started at safety and posted six tackles, including a sack. Dropped Blake Bortles for a two-yard sack early in the final quarter.
- At Dallas (11/5), returned to the lineup as a starter at safety and posted eight tackles, including a stop for loss. Combined with Kamalei Correa to stop Ezekiel Elliott for a two-yard loss on a rush off left end in the first quarter.
- Against New England (11/11), started at safety and notched six tackles, including a stop for loss. Stonewalled James White for a three-yard loss on a short pass on the Patriots first play from scrimmage.
- At Indianapolis (11/18), started at safety and collected seven tackles, including a stop for loss. Stuffed Chester Rogers for a two-yard loss on a short pass in the fourth quarter.
- At Houston (11/26), started at safety and recorded eight tackles, including a sack. Dropped Deshaun Watson for a sack in the first quarter.
- Against Jacksonville (12/6), started at safety and amassed five tackles, including a stop for loss and two passes defensed. Teamed with Jurrell Casey to stuff Leonard Fournette for no gain on a rush off right guard in the first stanza. Broke up a pass intended for Donte Moncrief in the third quarter.
- At N.Y. Giants (12/16), started at safety and collected a tackle before leaving the game early in the first quarter with an injury.
- Against Indianapolis (12/30), started at safety and registered nine tackles and a pass defensed. Ended a Colts' drive by breaking up a third-and-two pass intended for T.Y. Hilton in the third quarter. Stonewalled Marlon Mack for no gain on a rush up the middle in the final stanza.
- **2017 (12/12 New Orleans):** Started 12 games at safety and notched 60 tackles (48 solo), three interceptions for 41 yards, two sacks, seven passes defensed and a fumble recovery. Was inactive for two games. Placed on injured reserve on Dec. 22.
- At Carolina (9/24), started at strong safety and had six tackles, a 30-yard interception return and two passes defensed, including one tipped ball that was picked up by Marcus Williams for an interception.
- Against Detroit (10/15), started at strong safety and had four tackles, an interception, a career-high three passes defensed and a fumble recovery in the end zone for his first career defensive touchdown.
- At Green Bay (10/22), started at strong safety and had four tackles (two solo), one fourth quarter interception to seal the victory and one pass defensed for a defense that surrendered only 79 net yards passing.
- Against Chicago (10/29), started at strong safety and had a team-high nine tackles, a split sack and one pass defensed on a fourth down play in

the fourth quarter.

• Against Carolina (12/3), started at strong safety and had three solo tackles and one sack for a three-yard loss.

2016 (11/11 - New Orleans): Started 11 games and posted 80 tackles (56 solo), one sack, two interceptions, six passes defensed, two forced fumbles, a fumble recovery and a special teams stop.

- Against Oakland (9/11), recorded seven tackles (six solo), including a stop for loss, a career-high two passes defensed and one special teams stop.
- At N.Y. Giants (9/18), recorded 10 tackles (seven solo) and a forced fumble.
- At San Francisco (11/6), had team-high 11 tackles (eight solo), a forced fumble and a fumble recovery.
- Against Denver (11/13), had nine tackles (seven solo), one sack, one interception and two passes defensed to tie a career-high.
- Against Los Angeles (11/27), recorded six tackles (four solo), one interception and one pass defensed.
- **2015** (16/16 New Orleans): Started all 16 games for first time and posted 136 tackles (87 solo), three sacks, five passes defensed, two forced fumbles and his first career fumble recovery. Set career-highs in tackles, solo stops, sacks, forced fumbles and recoveries. One of five players on defense to start each game.
- At Indianapolis (10/25), posted seven tackles (six solo), his first sack of the season and a pass defensed.
- At Houston (11/29), posted a career-high-tying, game-high and team-high 16 tackles, including a career-high 12 solo stops, one forced fumble and one pass defensed.
- Against Carolina (12/6), recorded a team-high 15 tackles (seven solo) and made the first fumble recovery of his career.
- Against Jacksonville (12/27), started and had seven tackles (four solo), a career-high two sacks and picked off a two-point conversion attempt by Blake Bortles.
- **2014 (15/14 New Orleans):** Played in 15 games with 14 starts and ranked second on the team with 113 tackles (63 solo), one sack, two interceptions, five passes defensed and two special teams stops. Was inactive for the season finale at Tampa Bay.
- At Cleveland (9/14), recorded team-high 11 tackles (seven solo).
- At Dallas (9/28), recorded six tackles (five solo) and a sack.
- At Detroit (10/19), registered 10 tackles, a 45-yard interception return and a pass defensed.
- Against Green Bay (10/26), posted a career-high and team-best 16 tackles.
- At Pittsburgh (11/30), made six tackles (four solo), a second quarter interception of Ben Roethlisberger and one pass defensed.
- **2013 (14/14 New Orleans):** Started all 14 games he appeared in, finishing with 93 tackles (60 solo), a sack, an interception, six passes defensed, a forced fumble and three special teams stops. Suffered a season-ending ankle injury in week 16 that placed him on injured reserve on Dec. 25. Missed the Week 11 contest against San Francisco with an injury.
- Against Atlanta (9/8), started and appeared in his first NFL contest at nickel cornerback and posted seven tackles (five solo) and a pass defensed that led to a game-clinching interception by Roman Harper in the season opener.
- Against Arizona (9/22), started at safety and recorded six stops (five solo) and an interception returned for 29 yards while also contributing a special teams tackle.
- At Chicago (10/6), totaled six solo tackles, a pass defensed and firstcareer sack for a loss of eight yards.
- At Atlanta (11/21), earned a then career-high 10 stops (five solo) while adding a pass defensed.
- At Seattle (12/2), started and racked up seven tackles (five solo) and a forced fumble while also posting a special teams stop.

COLLEGE:

- Appeared in 51 games with 32 starts at Texas and totaled 264 tackles (162 solo), two sacks, 16 tackles for loss, five interceptions for 19 yards in returns, 21 passes defensed, four forced fumbles, a fumble recovery, two blocked punts and 14 special teams tackles (10 solo).
- Earned first-team All-American honors as a senior and All-Big 12 first-team recognition from league coaches in his final two years. Played four different positions including both safety spots.

- As a senior (2012), started all 13 games at free safety as a team captain
 Follow Vaccaro on Twitter at @KennyVaccaro4. and totaled a team-leading and career-high 107 tackles (60 solo), including four stops for a loss, two interceptions for 19 yards in returns, five passes defensed, two forced fumbles and one fumble recovery.
- · As a junior (2011), started all 13 contests at strong safety and totaled 82 tackles (47 solo), two sacks for minus 16 yards, eight stops for a loss, eight passes defensed and two interceptions. Helped Longhorns lead Big 12 and rank sixth in nation in rushing defense (92.2 ypg.) and 11th in total defense (306.1 ypg.).
- As a sophomore (2010), appeared in all 12 games on defense and special teams and finished fifth on the team with 56 tackles (42 solo), also adding four stops for minus 22 vards, eight passes defensed, one interception and a forced fumble, also contributing five tackles (four solo) and a blocked punt on special teams. Helped Longhorns rank sixth in nation in total defense (300.2 ypg.) and pass defense (161.6 ypg.).
- As a freshman (2009), appeared in all 13 games on defense and special teams and recorded 19 tackles (13 solo), one forced fumble, nine special teams stops and one blocked punt.
- · Majored in physical culture and sports studies at Texas.

- · Attended Brownwood (Texas) High School before transferring to Early (Texas) High School for his senior campaign.
- · Played six different positions while totaling 235 tackles and five interceptions in three years, also seeing action on offense at wide receiver and running back.
- Earned both All-State and All-District first-team honors at defensive back.
- Also played basketball for three years.
- His younger brother, Kevin, also played football at Texas.
- · Vaccaro received the Jim Finks Good Guy Award in 2014 for his cooperation with the New Orleans media.

- Follow Vaccaro on Instagram at @kennyvaccaro.
- Born Kenneth Dwayne Vaccaro on Feb. 15, 1991 in Brownwood, Texas.

| | | | | | | | | | | ΚE | N | NY | A Y | A | 30 | A | RO | 'S G | AML | 3 | BY- | G/ | AM. | Ξ | | | | | | | | | | |
|--------------------|--|--|-------|--------|-------|------------|---------|----------|----------|----------|------|--------|------------|------------|-----|-----|----------|-----------------|--------------|----------|-------|--------|----------|-----|-------|-----|-----|---------|---------|------------|-----------|---------|--------|---|
| | | | | | | | | | | | | | | | | | | | w Orleans | | | | | | | | | | | | | | | |
| Date Sept 8 | | | | | | | | | -, | | | | | | | | - | Date Sopt 11 | Opp @ Min | | | | | | | _ | | | | | | FR - Yo | | _ |
| Sept 15 | | W | S | 8 | 7 | 1 | 0.0 | 0.0 | NA | NA | 0 | 0 | | | 0 | 0 | NA | | | Ĺ | S | 5 | - | | | NA | NA | 0 | | | - | 0 | 0 NA | |
| Sept 22 | | W | S | 6 | 5 | 1 | 0.0 | 0.0 | NA | NA | 1 | 29 | 0 | | 0 | 0 | NA | Sept 24 | @ Car | W | S | 6 | | | | NA | NA | 1 | 30 | 0 2 | 0 | 0 | 0 NA | |
| Sept 30 | | | | - | 3 | | | | | | • | • | • | | 0 | - | | Oct 1 | @ Mia | W | S | 4 | | | | NA | NA | 0 | - | - | - | 0 | 0 NA | |
| Oct 6 Oct 13 | | | | 8 | 4 | 4 | | 0.0 | NA NA | NA NA | 0 | 0 | - | | 0 | 0 | NA NA | | | | - | 4 | - | | | | | 1 | 11 | 0 3 0 1 | 0 | 1 | | |
| Oct 27 | Buf | W | S | 5 | 3 | 2 | 0.0 | 0.0 | NA | NA | 0 | 0 | 0 | 1 0 | 0 | 0 | NA | Oct 29 | Chi | W | S | 9 | | | | NA | NA | 0 | 0 | 0 1 | - | 0 | 0 NA | |
| Nov 3 | @ NYJ | L | S | 8 | 5 | 3 | 0.0 | 0.0 | NA | NA | 0 | 0 | 0 | 1 0 | 0 | 0 | NA | Nov 5 | TB | W | S | 1 | 1 (| 0.0 | 0.0 | NA | NA | 0 | 0 | 0 0 | 0 | 0 | 0 NA | |
| Nov 10 Nov 17 | | | | 5 | 2 | 3 | 0.0 | 0.0 | NA | NA | 0 | 0 | 0 | 0 0 | 0 | 0 | NA | 1 | | | | | | | | | | | | | | | | |
| Nov 21 | @ Atl | W | S | 10 | 5 | 5 | 0.0 | 0.0 | NA | NA | 0 | 0 | 0 | 1 0 | 0 | 0 | NA | Nov 26 | @ LAR | L | S | 5 | 4 1 | 0.0 | 0.0 | NA | NA | 0 | 0 | 0 0 | 0 | 0 | 0 NA | |
| Dec 2 | @ Sea | L | S | 7 | 5 | 2 | 0.0 | 0.0 | NA | NA | 0 | 0 | 0 | 0 1 | 0 | 0 | NA | Dec 3 | Car | W | S | 3 | | | 3.0 | NA | NA | 0 | 0 | 0 0 | 0 | 0 | 0 NA | |
| Dec 8 Dec 15 | | | | 8 | - | | | | | | • | - | | | • | | | Dec 7 | | L | | - | | | | NA | NA | 0 | | | | 0 | 0 NA | |
| Dec 13 | @ Car | L | S | 3 | 2 | 1 | 0.0 | 0.0 | NA | NA | 0 | 0 | | | - | 0 | NA | | | VV | 5 | 10 | 8 2 | | | | | | | | 0 | 0 | U NA | |
| Dec 29 | TB | | | | | | laced o | on injur | ed rese | | Dec. | 25, 20 | 13 | | | | | Totals | 710 | 10-4 | 12/12 | 60 | 48 12 | | | NA | NA | 3 | | | 0 | 1 | 0 0 | _ |
| Totals | | 10-5 | 14/14 | 93 | 60 | 33 | 1.0 | 8.0 | NA | NA | 1 | 29 | 0 | 6 1 | 0 | 0 | 3 | | | . | | | | | | | | | | | | | | |
| 2014 No | ew Orlean | s Sain | ts | | | | | | | | | | | | | | | | | | | Tot S | nin Ass | SI | - Yds | ORP | TFI | Int. | /ds "Ti | ח פח | FF I | FR . Y | ds SnT | |
| Date | Opp | | | Tot S | olo A | sst | Sk | - Yds | QBP | TFL | Int- | Yds - | TD P | D FF | FR- | Yds | SpT | Sept 9 | @ Mia | L | S | 5 | 4 1 | | | 0 | 0 | 1 | | | | 0 | 0 0 | _ |
| Sept 7 | @ Atl | L | S | 8 | 6 | 2 | 0.0 | 0.0 | NA | NA | 0 | 0 | - | | 0 | 0 | NA | | Hou | W | S | 9 | 6 3 | | | 0 | 0 | 0 | 0 | 0 0 | 0 | 0 | 0 0 |) |
| Sept 14 | | | | | - | | | | | | - | - | | 0 0 | - | | | Sept 23 | @ Jax | W | S | 6 | | | | 0 | 0 | 0 | | | | 0 | 0 0 | |
| Sept 21 Sept 28 | | | | 5 6 | 5 | ა 1 | | | NA NA | NA NA | 0 | 0 | - | 0 0 | 0 | 0 | NA NA | | | | | 2 | 0 2 | 0.0 | 0.0 | 1 | 0 | 0 | 0 | 0 0 | 0 | 0 | 0 0 | |
| Oct 5 | TB | W | S | 10 | 7 | 3 | 0.0 | 0.0 | NA | NA | 0 | 0 | 0 | 1 0 | 0 | 0 | NA | Oct 14 | Bal | Ĺ | IA | | | | | | | | | | | | | |
| Oct 19 | @ Det | L | S | 10 | 8 | 2 | 0.0 | 0.0 | NA | NA | 1 | 45 | 0 | 1 0 | 0 | 0 | NA | Oct 21 | @ LAC | L | IA | | | | | | | | _ | _ | | _ | _ | |
| Oct 26 Oct 30 | | | | | - | - | | | | | 0 | 0 | 0 | 0 0 0 0 | 0 | - | | | _ | | - | 8 | | | | 0 | 1 | 0 | - | | - | 0 | | |
| Nov 9 | SF | Ľ | S | 7 | 2 | 5 | 0.0 | 0.0 | NA | NA | 0 | 0 | 0 | 0 0 | 0 | 0 | NA | Nov 18 | | L | S | 7 | | | | 0 | 1 | 0 | 0 | 0 0 | 0 | 0 | 0 0 | |
| Nov 16 | Cin | L | S | 4 | 3 | 1 | 0.0 | 0.0 | NA | NA | 0 | 0 | 0 | 0 0 | 0 | 0 | NA | Nov 26 | @ Hou | L | S | 8 | | | | 0 | 0 | 0 | 0 | 0 0 | 0 | 0 | 0 0 |) |
| Nov 24 | | | | - | 5 | | 0.0 | 0.0 | | NA | 0 | 0 | 0 | 0 0 | 0 | 0 | NA | Dec 2 | NYJ | W | S | 2 | | | | 1 | 0 | 0 | 0 | 0 1 | 0 | 0 | 0 0 | |
| Nov 30 Dec 7 | | | | 8 | 4 | 4 | | | | | 0 | 0 | 0 | 0 0 | 0 | - | | | | | | 5 1 | | | | - | 1 | 0 | 0 | 0 2 0 0 | | 0 | | |
| Dec 15 | @ Chi | W | р | 5 | 4 | 1 | 0.0 | 0.0 | NA | NA | 0 | 0 | 0 | 0 0 | 0 | 0 | NA | Dec 22 | Was | W | S | 2 | 1 1 | | | 1 | 0 | 0 | 0 | | | 0 | 0 0 | |
| Dec 21 | Atl | L | S | 4 | 2 | 2 | 0.0 | 0.0 | NA | NA | 0 | 0 | 0 | 0 0 | 0 | 0 | NA | Dec 30 | Ind | L | S | 9 | | | | 0 | 0 | 0 | | | 0 | 0 | 0 0 | _ |
| Dec 28 Totals | @ TB | | | 112 | 63 | 50 | 1.0 | 7.0 | NΛ | NΔ | 2 | 45 | 0 | / N | 0 | 0 | 2 | Totals | | 9-7 | 13/13 | 70 | 45 25 | 2.0 | 2.0 | 3 | 4 | 1 | 0 | 0 5 | 0 | 0 | 0 0 | ' |
| Totals | | 1-3 | 13/14 | 113 | 00 | 30 | 1.0 | 7.0 | NA. | IIA | - | 70 | v | 7 0 | v | U | 2 | 2019 Te | nnessee ' | Titans | | | | | | | | | | | | | | |
| 2015 N | | | | | | | | | | | | | | | | | | Date | Орр | W/L | | Tot S | olo Ass | Sk | | QBP | TFL | Int- | 'ds -Tl | D PD | FF I | FR - Yo | ds SpT | _ |
| Date Cont 13 | | - | | | | | | | | | | | | | | | _ | Sept 8 | @ Cle | W | S | 13 | | | | 0 | 0 | 0 | • | | | 0 | 0 2 | |
| Sept 13 Sept 20 | | | | | 6 | 4 | | | | | 0 | 0 | | | 0 | | | | | _ | - | - | | | | | 0 | • | • | • | | 0 | | |
| Sept 27 | | Ĺ | S | 9 | 6 | 3 | 0.0 | 0.0 | NA | NA | 0 | 0 | 0 | 0 0 | 0 | 0 | NA | Sept 29 | @ Atl | W | S | 6 | | | | 0 | 1 | 0 | 0 | 0 0 | 0 | 0 | 0 0 | |
| Oct 4 | Dal | W | S | 4 | 3 | 1 | 0.0 | 0.0 | NA | NA | 0 | 0 | 0 | 0 0 | 0 | 0 | NA | Oct 6 | Buf | L | S | 4 | | | | 0 | 0 | 0 | 0 | 0 0 | 0 | 0 | 0 0 | |
| Oct 11 Oct 15 | _ | | | | - | | | | | | · | 0 | 0 | 0 0 1 0 | 0 | - | | | | | | 8 | | | | 1 | 0 | 0 | 0 | 0 0 | 0 | 0 | | ' |
| Oct 25 | @ Ind | W | S | 7 | 6 | 1 | 1.0 | 15.0 | NA | NA | 0 | 0 | 0 | 1 0 | 0 | 0 | NA | | | W | S | 7 | • | | | 0 | 0 | 0 | 0 | 0 1 | 0 | 0 | 0 0 | |
| Nov 1 | NYG | W | S | 13 | 3 | 10 | 0.0 | 0.0 | NA | NA | 0 | 0 | • | | 0 | 0 | NA | Nov 3 | @ Car | L | S | 3 | | | | 0 | 0 | 0 | 0 | 0 1 | 0 | 0 | 0 0 | |
| Nov 8 | | | | | - | i. | | | | | 0 | 0 | - | | | | | Nov 10 | KC | W | S | 9 | | | | 0 | 0 | 0 | - | | | 0 | 0 1 | |
| Nov 15 Nov 29 | | | | | | 4 | | | | | 0 | 0 | 0 | 1 1 | 0 | | NA | | | | | | 4 4 | | | - | 0 | 0 | 0 | 0 0 | 0 | 0 | | |
| Dec 6 | Car | L | S | 15 | 7 | 8 | 0.0 | 0.0 | NA | NA | 0 | 0 | 0 | 0 0 | 1 | | NA | Dec 8 | @ Oak | W | S | 2 | 1 1 | | | 0 | 0 | 0 | 0 | 0 0 | 0 | 0 | 0 1 | |
| Dec 13 | | | | 8 | 4 | 4 | 0.0 | 0.0 | NA | NA | 0 | 0 | 0 | 1 0 | 0 | | | Dec 15 | Hou | L | S | 13 | | | | 0 | 0 | 1 | _ | | | 0 | 0 0 | |
| Dec 21 Dec 27 | | | | | | | | | | | | | | | | | | | | | | | | | | | | - | | | | 0 | | |
| Jan 3 | 5 A M | | | | | | | | | | | | | | | | | | | | | | | | | | | | | | | | | |
| Totals | New Yorkshop New York New York California New York New | | | | | | | | | | | | | | | | | | | | | | | | | | | | | | | | | |
| 2016 N | Column C | | | | | | | | | | | | | | | | | | | | | | | | | | | | | | | | | |
| Date | | | | | | | | | | | | | | | | | | | | | | | | | | | | | | | | | | |
| Sept 11 | Oak | Control Service Control Se | | | | | | | | | | | | | | | | | | | | | | | | | | | | | | | | |
| | | | | 10 | 7 | 3 | 0.0 | 0.0 | NA | NA | 0 | 0 | 0 | 0 1 | 0 | 0 | NA | 2000 T | | F:4- | | | | | | | | | | | | | | |
| Oct 2 | | | | 7 | 5 | 2 | 0.0 | 0.0 | NA | NA | 0 | 0 | 0 | 0 0 | 0 | 0 | NA | | | | | Tot S | olo Assi | SI | - Yds | QBP | TFL | Int - \ | ds -TI | חם ס | FF ! | FR - Y | ds SnT | |
| Oct 16 | | | S | | | | | | | | • | - | - | | - | | | | | | | | | | | | 1 | | | | | | | _ |
| Oct 23 | | | | | | | | | | | 0 | | | | 0 | | | Sept 20 | Jax | | | | | | | | 2 | 0 | 0 | 0 2 | 0 | 0 | | |
| Oct 30 Nov 6 | | | | | | | | | | | 0 | 0 | | υ 0 0 1 | 0 | | | | | | | - | | | | - | 0 | 0 | 0 | 0 0 | 0 | 0 | | |
| Nov 13 | | | | | | | | | | | 1 | 30 | | 2 0 | 0 | | | | | | | | | | | 1 | 0 | 0 | 0 | υ (0 1 | , U () | 0 | | |
| Nov 17 | @ Car | L | S | 7 | | 5 | 0.0 | 0.0 | NA | NA | 0 | | | | | 0 | NA | | | | | | | | | 0 | 0 | 0 | 0 | 0 0 | 0 | 0 | | |
| Nov 27 | | | | | | | | | | | | | | | | | | | | | | | | | | 1 | | - | 0 | | | 0 | | |
| Dec 4 Dec 11 | | | | б | 5 | 1 | 0.0 | 0.0 | NΑ | NΑ | U | U | U | υ 0 | 0 | 0 | ΝA | | | | | | | | | | - | | | | | | | |
| Dec 18 | | | | | | | | | | | | | | | | | | | | | | 0 | J 3 | 0.0 | 0.0 | U | U | U | U | v l | · U | U | 0 0 | |
| Dec 24 | TB | WS | US | | | | | | | | | | | | | | | Nov 29 | @ Ind | W | S | | | | | - | - | - | - | | | - | | |
| Jan 1 Totals | @ Atl | | | on | Ec | 24 | 4.0 | 4.0 | AI A | NI A | 2 | 20 | n | 6 ^ | A | ^ | 4 | | | | | 6 | 5 1 | 0.0 | 0.0 | 0 | 0 | 0 | 0 | 0 1 | 0 | 1 5 | 53 0 | |
| | | 7-9 | 11/11 | δU | 30 | Z 4 | 1.0 | 1.0 | NΑ | NΑ | 2 | 30 | U | υ 2 | 1 | U | 1 | | | W | IA | | | | | | | | | | | | | |
| Iotais | | | | | | | | | | | | | | | | | | DCC 20 | שטעו | | | | | | | | | | | | | | | |
| Totals | | | | | | | | | | | | | | | | | | Dec 27 | @ GB | | | | | | | | | | | | | | | |
| Totals | | | | | | | | | | | | | | | | | | Jan 3 | | | **** | | | | | | | | - | | | | | _ |

| | | | | _ | | <u> </u> | | 411 | | | 444 | | \sim | | | | | | |
|-------|-------------|-----|-----|-----|------|----------|------|------|-----|-----|-----|------|--------|----|----|-----|------|-----|-----|
| REGU | LAR SEASON | | | TAC | KLES | | | | | | INT | ERCE | PTIO | NS | | FUN | BLE: | 3 | |
| Year | Team | GP | GS | Tot | Solo | Asst | Sk | Yds | QBP | TFL | No | Yds | Lg | TD | PD | FF | FR | Yds | SpT |
| 2013 | New Orleans | 14 | 14 | 93 | 60 | 33 | 1.0 | 8.0 | NA | NA | 1 | 29 | 29 | 0 | 6 | 1 | 0 | 0 | 3 |
| 2014 | New Orleans | 15 | 14 | 113 | 63 | 50 | 1.0 | 7.0 | NA | NA | 2 | 45 | 45 | 0 | 5 | 0 | 0 | 0 | 2 |
| 2015 | New Orleans | 16 | 16 | 136 | 87 | 49 | 3.0 | 36.0 | NA | NA | 0 | 0 | 0 | 0 | 5 | 2 | 1 | 0 | 0 |
| 2016 | New Orleans | 11 | 11 | 80 | 56 | 24 | 1.0 | 1.0 | NA | NA | 2 | 30 | 30 | 0 | 6 | 2 | 1 | 0 | 1 |
| 2017 | New Orleans | 12 | 12 | 60 | 48 | 12 | 1.5 | 7.5 | NA | NA | 3 | 41 | 30 | 0 | 7 | 0 | 1 | 0 | 0 |
| 2018 | Tennessee | 13 | 13 | 70 | 45 | 25 | 2.0 | 2.0 | 3 | 4 | 1 | 0 | 0 | 0 | 5 | 0 | 0 | 0 | 0 |
| 2019 | Tennessee | 16 | 16 | 104 | 62 | 42 | 1.0 | 6.0 | 1 | 1 | 1 | 2 | 2 | 0 | 5 | 0 | 0 | 0 | 7 |
| 2020 | Tennessee | 11 | 11 | 71 | 54 | 17 | 1.0 | 4.0 | 4 | 4 | 0 | 0 | 0 | 0 | 5 | 0 | 1 | 53 | 0 |
| NFL T | otals | 108 | 107 | 727 | 475 | 252 | 11.5 | 71.5 | 8 | 9 | 10 | 147 | 45 | 0 | 44 | 5 | 4 | 61 | 13 |

KENNY VACCARO'S NFL STATISTICS

| PLAY | OFFS | | | TAC | KLES | | | | | | INT | ERCE | PTIO | NS | | FUN | /IBLE | S | |
|--------|-------------|----|----|-----|------|------|-----|-----|-----|-----|-----|------|------|----|----|-----|-------|-----|-----|
| Year | Team | GP | GS | Tot | Solo | Asst | Sk | Yds | QBP | TFL | No | Yds | Lg | TD | PD | FF | FR | Yds | SpT |
| 2013 | New Orleans | 0 | 0 | 0 | 0 | 0 | 0.0 | 0.0 | NA | NA | 0 | 0 | 0 | 0 | 0 | 0 | 0 | 0 | 0 |
| 2017 | New Orleans | 0 | 0 | 0 | 0 | 0 | 0.0 | 0.0 | NA | NA | 0 | 0 | 0 | 0 | 0 | 0 | 0 | 0 | 0 |
| 2019 | Tennessee | 3 | 3 | 19 | 11 | 8 | 0.0 | 0.0 | 0 | 1 | 1 | 3 | 3 | 0 | 2 | 0 | 0 | 0 | 0 |
| Plavof | f Totals | 3 | 3 | 19 | 11 | 8 | 0.0 | 0.0 | 0 | 1 | 1 | 3 | 3 | 0 | 2 | 0 | 0 | 0 | 0 |

Single-Game Highs

Tackles - 16 (Twice, last at Houston 11/29/15)

Interceptions - 1 (10 times, last vs. Houston 12/15/19)

Interception Long - 45 at Detroit (10/19/14)

Sacks - 2 vs. Jacksonville (12/27/15)

Passes Defensed - 3 vs. Detroit (10/15/17)

Forced Fumble - 1 (Five times, last at San Francisco 11/6/16)

Fumble Recovery - 1 (Four times, last vs. Cleveland 12/6/20)

Special Teams Tackles - 2 (Twice, last at Cleveland (9/8/19)

Playoff Single-Game Highs

Tackles - 7 (Twice, last at Baltimore 1/11/20)

Interceptions - 1 at Baltimore (1/11/20)

Passes Defensed - 1 (Twice, last at Baltimore 1/11/20)

Tackles For Loss - 1 at New England (1/4/20)

Additional Statistics

Touchdowns - 1, fumble recovery in the end zone vs. Detroit (10/15/17)





WIDE RECEIVER • 6'2" • 211 LBS • COLLEGE: INDIANA ACQUIRED: FREE AGENT - 2020 • NFL EXPERIENCE (NFL/TITANS): ROOKIE

HOMETOWN: LAKE MARY, FLA.

GAMES PLAYED/GAMES STARTED: 11/1 (PLAYOFFS: 0/0)

PRO: The Titans signed Nick Westbrook-Ikhine as a rookie free agent following the 2020 NFL Draft. The 6-foot-2-inch, 211-pounder appeared in 52 games with 36 starts and totaled 144 receptions for 2,226 yards with 16 touchdowns over four seasons at Indiana. The Lake Mary, Fla., native ranked sixth in school history in catches, seventh in yardage and touchdowns, and tied for seventh in 100-yard receiving games (six), and became the seventh Hoosier to reach 125 receptions and 2,000 yards.

CAREER TRANSACTIONS:

- The Lake Mary, Fla., native was signed by the Titans as a rookie free agent on May 7, 2020.
- Waived by the Titans on Sept. 5, 2020 and signed to the practice squad a day later.
- Activated from the practice squad to the active roster standard elevation on Sept. 14, 2020.
- Signed by the Titans from the practice squad to the active roster on Sept. 16, 2020.

SEASON RECAPS:

2020 (11/1): Made his NFL debut against Jacksonville (9/20/20). Made his first career start against Houston (10/18/20).

- At Denver (9/14), was inactive.
- Against Jacksonville (9/20), played as a reserve on special teams and at wide receiver in his first NFL contest.
- At Minnesota (9/27), saw action as a reserve at wide receiver and on special teams.
- Against Buffalo (10/13), played significant snaps as a reserve at wide receiver and notched his first career NFL reception for seven yards.
- Against Houston (10/18), made his first career start at wide receiver and hauled in a two-point conversion in the fourth quarter. Increased the Titans' lead to 29-23 with a two-point conversion grab in the back of the endzone in the fourth quarter.
- Against Pittsburgh (10/25), played as a reserve on special teams.
- At Cincinnati (11/1), saw action as a reserve on special teams and limited snaps at wide receiver.
- Against Chicago (11/8), played as a reserve on special teams and at wide receiver.
- Against Indianapolis (11/12), saw action as a reserve at wide receiver and on special teams.
- At Baltimore (11/22), played as a reserve on special teams and caught one pass from Logan Woodside for seven yards on a fake punt in the second quarter.
- At Indianapolis (11/29), saw action as a reserve on special teams.
- Against Cleveland (12/6), was inactive.
- At Jacksonville (12/13), saw action as a reserve at wide receiver and on special teams.

COLLEGE:

- Appeared 52 games with 36 starts and totaled 144 receptions for 2,226 yards with 16 touchdowns over four seasons at Indiana. Ranked sixth in school history in catches, seventh in yardage and touchdowns, and tied for seventh in 100-yard receiving games (six). Became the seventh Hoosier to reach 125 receptions and 2,000 yards.
- As a senior (2019), appeared in all 13 games and made 12 starts. Caught 42 passes for 572 yards and a team-high five touchdowns. Named as a William V. Campbell Trophy semifinalist.
- Against Ball State (8/31), made three receptions for 103 yards including a 75-yard touchdown.
- As a redshirt junior (2018), started all 12 games and made 42 catches for

- a team-leading 590 yards and four touchdowns. Named to the Biletnikoff Award Watch List.
- At Ohio State (10/6), caught five passes for 109 yards and one touchdown.
- As a junior (2017), received a medical redshirt after suffering a seasonending injury in the season opener.
- As a sophomore (2016), saw action in all 13 games and made 12 starts.
 Made 54 receptions for 995 yards and six touchdowns, all of which were career-high marks. His 995 yards led the team and ranked seventh on Indiana's single-season list.
- At Northwestern (10/22), made 10 catches for 126 yards and added a three-yard rushing touchdown.
- As a freshman (2015), appeared in all 13 games and made six receptions for 69 yards and one touchdown.
- Graduated in December 2019 with a business marketing degree from Indiana.

- Attended Lake Mary (Fla.) High School where he was named first team all-state, all-district and All-Central Florida as a senior after he recorded 84 receptions for 1,853 yards and 21 touchdowns.
- Caught 52 passes for 826 yards and 13 scores as a junior.
- Also lettered in track and field and lacrosse.
- Son of Amy and Jeff Nickel.
- Follow Westbrook-Ikhine on Twitter @nick_west15 and on Instagram @nickwestbrook15.
- Born Nicholas Westbrook-Ikhine on March 21, 1997 in Lake Mary, Fla.

| | | | | | NIC | K WE | STBR | ROO | K-IKI | HINE' | S | AM | E-B | Y-GA | ME | | | | |
|-----------|-------|----------|-----|--------|-----|---------|------|------------|-------|--------|----------|-----|-----|------|----|----|-----|---|---|
| 2020 Teni | nesse | e Titans | | | RE | CEIVING | | | | Nov 22 | @ | Bal | W | р | 1 | 7 | 7.0 | 7 | 0 |
| Date | | Орр. | W/L | P/S | No | Yds | Avg | Lg | TD | Nov 29 | @ | Ind | W | р | 0 | 0 | - | 0 | 0 |
| Sept 14 | @ | Den | W | IA | | | | | | Dec 6 | | Cle | L | IA | | | | | |
| Sept 20 | | Jax | W | р | 0 | 0 | - | 0 | 0 | Dec 13 | @ | Jax | W | р | 0 | 0 | - | 0 | 0 |
| Sept 27 | @ | Min | W | p p | 0 | 0 | - | 0 | 0 | Dec 20 | | Det | | · | | | | | |
| Oct 13 | | Buf | W | p | 1 | 7 | 7.0 | 7 | 0 | Dec 27 | @ | GB | | | | | | | |
| Oct 18 | | Hou | W | Ś | 0 | 0 | - | 0 | 0 | Jan 3 | @ | Hou | | | | | | | |
| Oct 25 | | Pit | L | D | 0 | 0 | - | 0 | 0 | Totals | | | 9-4 | 11/1 | 2 | 14 | 7.0 | 7 | 0 |
| Nov 1 | @ | Cin | L | p | 0 | 0 | - | 0 | 0 | | | | | | | | | | |
| Nov 8 | | Chi | W | p | 0 | 0 | - | 0 | 0 | | | | | | | | | | |
| Nov 12 | | Ind | Ĺ | D | 0 | 0 | - | 0 | 0 | | | | | | | | | | |
| | | | | ' | | | | | | ' | | | | | | | | | |

| | | | NIC | K WES | TBRO | OK-IK | HINE | 'S NFL | STATI | STICS | | | | |
|-------|------------|----|-----|-------|------|--------|------|--------|-------|-------|------|----|----|--|
| REGU | LAR SEASON | | | | RECI | EIVING | | | | RUSH | IING | | | |
| Year | Team | GP | GS | No | Yds | Avg | Lg | TD | Att | Yds | Avg | Lg | TD | |
| 2020 | Tennessee | 11 | 1 | 2 | 14 | 7.0 | 7 | 0 | 0 | 0 | - | Ö | 0 | |
| NFL T | otals | 11 | 1 | 2 | 14 | 7.0 | 7 | 0 | 0 | 0 | - | 0 | 0 | |
| | | | | | | | | | ' | | | | | |


Single-Game Highs

Receptions - 1 (Twice, last at Baltimore 11/22/20)
Receiving Yards - 7 (Twice, last at Baltimore 11/22/20)
Long Reception - 7 (Twice, last at Baltimore 11/22/20)

Additional Career Statistics

Misc. Tackles - 1 (2020)

Two-Point Conversions - 1 reception (2020)





QUARTERBACK • 6'1" • 213 LBS • COLLEGE: TOLEDO

ACQUIRED: FREE AGENT - 2018 • NFL EXPERIENCE (NFL/TITANS): 1/1

HOMETOWN: FRANKFORT, KY.

GAMES PLAYED/GAMES STARTED: 4/0 (PLAYOFFS: 0/0)

PRO: Quarterback Logan Woodside spent the first three weeks of the 2018 season with the Titans on the practice squad, and he re-signed with the club during the 2019 offseason following a stint with the Alliance of American Football League's San Antonio Commanders. The 6-foot-1 inch, 213-pounder was originally drafted by the Cincinnati Bengals in the seventh round (249th overall) of the 2018 NFL Draft. A native of Frankfort, Ky., he established program records at Toledo in passing yards (10,514), touchdowns (93), passing efficiency (162.87) and 300-yard games (17) during a four-year career. His 93 touchdown passes ranks fifth all-time in MAC history.

CAREER HIGHLIGHTS:

- Holds Toledo's records for passing yards (10,514), touchdowns (93), passing efficiency (162.87) and 300-yard games (17). Tied for fourth in completion percentage (65.1%).
- As a senior (2017), Woodside was named MAC Offensive Player of the Year and first-team All-MAC. He led the MAC in completion percentage (64.2), passing efficiency (162.2), touchdown passes (28), yards per completion (14.7) and yards per attempts (9.45).

TITANS TIDBITS:

- In his free time, he enjoys playing golf and fishing in his home state of Kentucky.
- His hometown of Frankfort, Ky., is a three-hour drive from Nashville.
- During the 2019 offseason, Woodside played for the Alliance of American Football League's San Antonio Commanders. In seven AAF games, he completed 116 of 201 passes for 1,385 yards and seven touchdowns.

CAREER TRANSACTIONS:

- The Frankfort, Ky., native was originally selected by the Cincinnati Bengals in the seventh round (249th overall) of the 2018 NFL Draft.
- Waived by the Bengals on Sept. 1, 2018.
- Signed by the Titans to the practice squad on Sept. 3, 2018.
- Released by the Titans from the practice squad on Sept. 25, 2018.
- Re-signed by the Titans on April 8, 2019.
- Waived by the Titans on Aug. 31, 2019, and signed to the team's practice squad a day later.
- Placed on practice squad injured on Sept. 12, 2019.
- Signed by the Titans to a future's contract on Jan. 20, 2020.

SEASON RECAPS:

2020 (4/0): Appeared in his first career NFL contest against Indianapolis (11/12/20).

- At Denver (9/14), did not play as the backup quarterback.
- Against Jacksonville (9/20), did not play as the backup quarterback.
- At Minnesota (9/27), did not play as the backup quarterback.
- Against Buffalo (10/13), did not play as the backup quarterback.
- Against Houston (10/18), did not see action as the backup quarterback.
- Against Pittsburgh (10/25), did not play as the backup quarterback.
- At Cincinnati (11/1), did not play as the backup quarterback.
- Against Chicago (11/8), did not play as the backup quarterback.
- Against Indianapolis (11/12), made his NFL debut as a reserve late in the fourth quarter but did not attempt a pass.
- At Baltimore (11/22), completed his first career pass on a fake punt with a seven-yard connection to Nick Westbrook-Ikhine in the second quarter.
- At Indianapolis (11/29), entered the game as a reserve for the final series and kneeled three times for minus five yards.
- Against Cleveland (12/6), did not play as the backup quarterback.
- At Jacksonville (12/13), entered the game at quarterback for the final drive

and rushed once for 18 yards on a third-and-one bootleg.

2019 (0/0, 0/0): Began the season on the practice squad and was placed on the practice squad injured list in Week 1.

COLLEGE:

- Appeared in 43 games over four seasons at Toledo and set program records for passing yards (10,514), touchdowns (93), passing efficiency (162.87) and 300-yard games (17). Woodside ranks fifth all-time in MAC history with 93 touchdown passes. Completed 759 of 1,166 passes for 10,514 yards and 93 touchdowns, averaging 244.5 yards per game, and also carried the ball 146 times for 88 yards and four touchdowns. Went 29-9 as a starter over four seasons.
- As a senior (2017), appeared in 14 contests and completed 264 of 411 passes for 3,882 yards with 28 touchdowns and eight interceptions. Led the MAC in completion percentage (64.2), passing efficiency (162.2), touchdowns (28), passing yards (3,882), yards per completion (14.7), and yards per attempt (9.45). Named MAC Offensive Player of the Year, earned Vern Smith Leadership Award (MAC MVP), first-team All-MAC, and named MAC West Offensive Player of the Week three times. Also named official contender for the Heisman Trophy by the Heisman Trophy Trust. Had six 300-yard passing games as a senior, including one 400-yard game against Tulsa (9/16).
- As a junior (2016), saw action in 13 games and was a first-team All-MAC selection. Completed 289 of 418 passes for 4,129 yards with 45 touchdowns and nine interceptions. His 45 touchdowns led the nation and broke the previous Toledo record of 29. Led the MAC and ranked sixth in the nation in passing yards per game (317.6), second in the MAC and fourth in the nation in completion percentage (69.1%) and threw at least three touchdown passes in 12 of 13 games. Named a Heisman Trophy contender by the Heisman Trophy Trust.
- Redshirted in 2015 and retained junior eligibility.
- As a sophomore (2014), appeared in 12 contests and completed 185 of 296 passes for 2,263 yards with 19 touchdowns and eight interceptions. Ranked fourth in the MAC in passing efficiency (142.5) and completion percentage (62.5%).
- As a freshman (2013), played in four games with one start as a true freshman. Completed 21 of 41 attempts for 240 yards and one touchdown.
- Graduated from Toledo in 2016 with a degree in marketing.

- Attended Franklin County (Ky.) High School and earned first-team allstate honors from MaxPreps as a senior.
- As a senior, completed 138 of 212 passes for 2,951 yards and a school record 41 touchdowns. Led his school to a 12-1 record and advanced to the third round of state playoffs. Rushed for 428 yards and nine touchdowns, and added 65.5 tackles, five interceptions and 13 passes defensed on defense
- As a junior, threw for 2,560 yards and 29 touchdowns. Rushed for 417 yards and seven touchdowns.
- Son of Jason Woodside and Emily Cleveland.
- Has one step-brother, Tyler Cleveland.
- Born Logan Miles Woodside on Jan. 27, 1995 in Frankfort, Ky.

| | | | | | | LOC | GAN | WC | OD | SII | DE' | S G | AM | E-B | Y-GA | ME | CC | NT. | | | | |
|----------|------|----------|-----|--------|-----|-----|-------|--------|--------|-----|-----|-----|----|-----|--------|-----|-----|--------|----|----|---------|---------------|
| 2020 Ten | ness | e Titans | ; | | | | P/ | ASSING | | | | | | | | | R | USHING | | | COMBINE | D RUSH + PASS |
| Date | | Opp | W/L | P/S | Att | Cmp | Pct | Yds Y | ds/Att | TD | Int | Lg | Sk | Lst | Rating | Att | Yds | Avg | Lg | TD | Yards | Touchdowns |
| Sept 14 | @ | Den | W | DNP | | | | | | | | - | | | - | | | - | | | | |
| Sept 20 | | Jax | W | DNP | | | | | | | | | | | | | | | | | | |
| Sept 27 | @ | Min | W | DNP | | | | | | | | | | | | | | | | | | |
| Oct 13 | | Buf | W | DNP | | | | | | | | | | | | | | | | | | |
| Oct 18 | | Hou | W | DNP | | | | | | | | | | | | | | | | | | |
| Oct 25 | | Pit | L | DNP | | | | | | | | | | | | | | | | | | |
| Nov 1 | @ | Cin | L | DNP | | | | | | | | | | | | | | | | | | |
| Nov 8 | | Chi | W | DNP | | | | | | | | | | | | | | | | | | |
| Nov 12 | | Ind | L | р | 0 | 0 | - | 0 | - | 0 | 0 | 0 | 0 | 0 | - | 0 | 0 | - | 0 | 0 | 0 | |
| Nov 22 | @ | Bal | W | p p | 1 | 1 | 100.0 | 7 | 7.0 | 0 | 0 | 7 | 0 | 0 | 95.8 | 0 | 0 | - | 0 | 0 | 7 | |
| Nov 29 | @ | Ind | W | p | 0 | 0 | - | 0 | - | 0 | 0 | 0 | 0 | 0 | - | 3 | -5 | -1.7 | -1 | 0 | -5 | |
| Dec 6 | | Cle | L | DNP | | | | | | | | | | | | | | | | | | |
| Dec 13 | @ | Jax | W | р | 0 | 0 | - | 0 | - | 0 | 0 | 0 | 0 | 0 | - | 1 | 18 | 18.0 | 18 | 0 | 18 | |
| Dec 20 | | Det | | | | | | | | | | | | | | | | | | | | |
| Dec 27 | @ | GB | | | | | | | | | | | | | | | | | | | | |
| Jan 3 | @ | Hou | | | | | | | | | | | | | | | | | | | | |
| Totals | | | 9-4 | 4/0 | 1 | 1 | 100.0 | 7 | 7.0 | 0 | 0 | 7 | 0 | 0 | 95.8 | 4 | 13 | 3.3 | 18 | 0 | 20 | |
| | | | | | | | | | | | | | | | | ı | | | | | ı | |

| LOGAN WOODSIDE'S NFL STATISTICS | | | | | | | | | | | | | | | | | |
|---------------------------------|-------|-----|-----|-------|--------|--------|----|-----|----|----|-----|------|-----|-----|-------|----|----|
| REGULAR S | EASON | | | | PASSII | NG | | | | | | | | RUS | SHING | | |
| Year Team | GP/GS | Att | Cmp | Pct | Yds | Yd/Att | TD | INT | Lg | Sk | Yds | Rat | Att | Yds | Avg | Lg | TD |
| 2020 TEN | 4/0 | 1 | 1 | 100.0 | 7 | 7.0 | 0 | 0 | 7 | 0 | 0 | 95.8 | 4 | 13 | 3.3 | 18 | 0 |
| NFL Totals | 4/0 | 1 | 1 | 100.0 | 7 | 7.0 | 0 | 0 | 7 | 0 | 0 | 95.8 | 4 | 13 | 3.3 | 18 | 0 |

Single-Game Highs
Attempts - 1 at Baltimore (11/22/20)

Completions - 1 at Baltimore (11/22/20)
Passing Yards - 7 at Baltimore (11/22/20)

Touchdown Passes -

Long Completion - 7 at Baltimore (11/22/20)

Completion Percentage -

Passer Rating -

Rushes - 3 at Indianapolis (11/29/20)

Rushing Yards - 18 at Jacksonville (12/13/20)

Long Rush - 18 at Jacksonville (12/13/20)



NFL STATISTICS

| AFC / LEADING PASSERS | | | | | | | | | | |
|--|--|--|--|---|--|--|---|---|---|--|
| Dlavor Toam | Att Co | | Pct omp Yd | Av | g n TD | Pct | Long | Tnt | | Rating Points |
| Player, Team Mahomes, K.C. | | _ | 3.4 420 | | 7 33 | | 75t | 5 | | 112.3 |
| Watson, Hou. | | | 3.9 376 | | 3 25 | | 77t | 6 | | 109.4 |
| Tannehill, Ten. | | | 5.8 320 | | 6 28 | 6.9 | 73t | 5 | | 108.0 |
| J. Allen, Buf. | | | 3.6 364 | | 3 28 | 5.9 | 49 | 9 | 1.9 | 103.3 |
| Carr, L.V. | | | 3.2 334 | | | 5.5 | | 7 | | 102.1 |
| Mayfield, Cle. | | | 2.7 244 | | | | 75t | 7 | 2.1 | 97.9 |
| Rivers, Ind. | | | 3.1 350 2.0 121 | | 2 20 | | 55 35 | 9 | 2.0 | 97.4 |
| *Tagovailoa, Mia. Roethlisberger, Pit. | | | 2.0 121 5.2 329 | | 0 9 2 29 | | 35 84t | 1 9 | 0.5 1.7 | 95.2 94.9 |
| *Herbert, LA-C | | | 5.3 346 | | 5 25 | 5.0 | | 10 | 2.0 | 94.7 |
| Jackson, Bal. | | | 3.8 205 | | 1 17 | 5.8 | | 7 | 2.4 | 93.9 |
| Minshew, Jac. | | | 5.1 203 | | 2 14 | 4.7 | | 5 | 1.7 | 93.4 |
| Fitzpatrick, Mia. | | | 3.5 190 | | 2 12 | 4.7 | | 8 | 3.1 | 93.1 |
| *Burrow, Cin. | | | 5.3 268 | | 5 13 | 3.2 | | 5 | 1.2 | 89.8 |
| Newton, N.E. | | | 5.1 217 | | | 1.7 | | 10 | 3.3 | 78.9 |
| Lock, Den. Darnold, NY-J | | | 7.3 219 3.4 156 | | 0 13 4 5 | | 61 69t | 13 9 | 4.0 | 74.8 67.3 |
| Dailioid, NI-0 | 207 1 | 30 30 |). 4 130 | 0 3.8 | T J | 1.9 | 090 | 9 | 3.4 | 07.3 |
| AFC / LEADING PASSERS, RA | NKS | F | Pct | Av | a | Pct | | | Pct | Rating |
| Player, Team | Att Co | | | | n TD | | Long | Int | | Points |
| Mahomes, K.C. | 3 | 2 | 4 1 | 2 | 1 | 2 | _ | 2t | 2 | 1 |
| Watson, Hou. | | 7 | 1 2 | | | 6 | | 6 | 5 | 2 |
| Tannehill, Ten. | | | LO 8 | | | 1 | | 2t | 4 | 3 |
| J. Allen, Buf. | = | 4 | 2 3 | | | 4 | | 11t | 9 | 4 |
| Carr, L.V. | | б 0 1 | 5 6 | | | 8 | | 7t 7t | 6 1 2 | 5 |
| Mayfield, Cle. Rivers, Ind. | 10 1 5 | 0 J 5 | L4 10 6 4 | | 8 9 | 3 13 | | 7t 11t | 12 10 | 6 7 |
| *Tagovailoa, Mia. | 17 1 | | L5 17 | | 15 | 10 | | 1 | 1 | 8 |
| Roethlisberger, Pit. | | 1 | 8 7 | | | 7 | | 11t | 8 | 9 |
| *Herbert, LA-C | 2 | 3 | 7 5 | 11 | 5t | 9 | | 15t | 11 | 10 |
| Jackson, Bal. | 14 1 | | L3 13 | | | 5 | | 7t | 13 | 11 |
| Minshew, Jac. | 13 1 | | 14 | | 11 | 12 | | 2t | 7 | 12 |
| Fitzpatrick, Mia. | 16 1 | | 3 15 11 9 | | 14 | 11 | | 10 | 14 | 13 |
| *Burrow, Cin. Newton, N.E. | 8 12 1 | | 9 12 | | 12t 17t | 15 17 | | 2t 15t | 3 15 | 14 15 |
| Lock, Den. | | | 12 17 11 | | 17t | 14 | | 17 | 17 | 16 |
| Darnold, NY-J | 15 1 | | 16 16 | | 17t | 16 | | 11t | 16 | 17 |
| , | | | | | | | | | | |
| | | | 10 10 | _, | | | | | | |
| AFC / FOURTH-QUARTER PASS | ING LEA | DERS | | | | TD | TD% | | | Rating |
| AFC / FOURTH-QUARTER PASS | ING LEA | DERS | Comp% 69.8 | Yards | YPA | | TD% 9.4 | Int 2 | Int% | Rating 118.7 |
| AFC / FOURTH-QUARTER PASS | I NG LEA Att | DERS Comp | Comp% 69.8 73.2 | | | | | Int | Int% 1.9 | Rating 118.7 118.2 |
| AFC / FOURTH-QUARTER PASS Rank Player, Team 1) Mahomes, K.C. 2) *Tagovailoa, Mia. 3) Watson, Hou. | Att 106 41 119 | DERS Comp 74 30 80 | Comp% 69.8 73.2 67.2 | Yards 886 303 1076 | YPA 8.36 7.39 9.04 | 10 3 10 | 9.4 7.3 8.4 | Int 2 0 2 | Int% 1.9 0.0 1.7 | 118.7 118.2 116.8 |
| AFC / FOURTH-QUARTER PASS Rank Player, Team 1) Mahomes, K.C. 2) *Tagovailoa, Mia. 3) Watson, Hou. 4) Roethlisberger, Pit. | Att 106 41 119 119 | DERS Comp 74 30 80 89 | Comp% 69.8 73.2 67.2 74.8 | Yards 886 303 1076 791 | YPA 8.36 7.39 9.04 6.65 | 10 3 10 10 | 9.4 7.3 8.4 8.4 | Int 2 0 2 3 | Int% 1.9 0.0 1.7 2.5 | 118.7 118.2 116.8 109.6 |
| AFC / FOURTH-QUARTER PASS Rank Player, Team 1) Mahomes, K.C. 2) *Tagovailoa, Mia. 3) Watson, Hou. 4) Roethlisberger, Pit. 5) J. Allen, Buf. | Att 106 41 119 119 109 | DERS Comp 74 30 80 89 76 | Comp% 69.8 73.2 67.2 74.8 69.7 | Yards 886 303 1076 791 999 | YPA 8.36 7.39 9.04 6.65 9.17 | 10 3 10 10 | 9.4 7.3 8.4 8.4 6.4 | Int 2 0 2 3 3 3 | Int% 1.9 0.0 1.7 2.5 2.8 | 118.7 118.2 116.8 109.6 108.3 |
| AFC / FOURTH-QUARTER PASS Rank Player, Team 1) Mahomes, K.C. 2) *Tagovailoa, Mia. 3) Watson, Hou. 4) Roethlisberger, Pit. 5) J. Allen, Buf. 6) Tannehill, Ten. | Att 106 41 119 119 109 113 | DERS Comp 74 30 80 89 76 77 | Comp% 69.8 73.2 67.2 74.8 69.7 68.1 | Yards 886 303 1076 791 999 732 | YPA 8.36 7.39 9.04 6.65 9.17 6.48 | 10 3 10 10 7 8 | 9.4 7.3 8.4 8.4 6.4 7.1 | Int 2 0 2 3 3 1 | Int% 1.9 0.0 1.7 2.5 2.8 0.9 | 118.7 118.2 116.8 109.6 108.3 105.8 |
| AFC / FOURTH-QUARTER PASS Rank Player, Team 1) Mahomes, K.C. 2) *Tagovailoa, Mia. 3) Watson, Hou. 4) Roethlisberger, Pit. 5) J. Allen, Buf. 6) Tannehill, Ten. 7) *Burrow, Cin. | Att 106 41 119 119 109 113 | DERS Comp 74 30 80 89 76 77 | Comp% 69.8 73.2 67.2 74.8 69.7 68.1 69.8 | Yards 886 303 1076 791 999 732 | YPA 8.36 7.39 9.04 6.65 9.17 6.48 | 10 3 10 10 7 8 | 9.4 7.3 8.4 8.4 6.4 7.1 5.7 | Int 2 0 2 3 3 3 1 2 | Int% 1.9 0.0 1.7 2.5 2.8 0.9 | 118.7 118.2 116.8 109.6 108.3 105.8 100.3 |
| AFC / FOURTH-QUARTER PASS Rank Player, Team 1) Mahomes, K.C. 2) *Tagovailoa, Mia. 3) Watson, Hou. 4) Roethlisberger, Pit. 5) J. Allen, Buf. 6) Tannehill, Ten. 7) *Burrow, Cin. 8) Jackson, Bal. | Att 106 41 119 119 109 113 106 53 | DERS Comp 74 30 80 89 76 77 74 33 | Comp% 69.8 73.2 67.2 74.8 69.7 68.1 69.8 62.3 | Yards 886 303 1076 791 999 732 738 350 | YPA 8.36 7.39 9.04 6.65 9.17 6.48 6.96 6.60 | 10 3 10 10 7 8 | 9.4 7.3 8.4 8.4 6.4 7.1 5.7 3.8 | Int 2 0 2 3 3 1 2 0 | Int% 1.9 0.0 1.7 2.5 2.8 0.9 1.9 0.0 | 118.7 118.2 116.8 109.6 108.3 105.8 100.3 94.1 |
| AFC / FOURTH-QUARTER PASS Rank Player, Team 1) Mahomes, K.C. 2) *Tagovailoa, Mia. 3) Watson, Hou. 4) Roethlisberger, Pit. 5) J. Allen, Buf. 6) Tannehill, Ten. 7) *Burrow, Cin. | Att 106 41 119 119 109 113 | DERS Comp 74 30 80 89 76 77 | Comp% 69.8 73.2 67.2 74.8 69.7 68.1 69.8 | Yards 886 303 1076 791 999 732 | YPA 8.36 7.39 9.04 6.65 9.17 6.48 | 10 3 10 10 7 8 6 2 | 9.4 7.3 8.4 8.4 6.4 7.1 5.7 | Int 2 0 2 3 3 3 1 2 | Int% 1.9 0.0 1.7 2.5 2.8 0.9 | 118.7 118.2 116.8 109.6 108.3 105.8 100.3 94.1 89.1 |
| AFC / FOURTH-QUARTER PASS Rank Player, Team 1) Mahomes, K.C. 2) *Tagovailoa, Mia. 3) Watson, Hou. 4) Roethlisberger, Pit. 5) J. Allen, Buf. 6) Tannehill, Ten. 7) *Burrow, Cin. 8) Jackson, Bal. 9) Carr, L.V. | Att 106 41 119 119 109 113 106 53 105 | DERS Comp 74 30 80 89 76 77 74 33 69 | Comp% 69.8 73.2 67.2 74.8 69.7 68.1 69.8 62.3 65.7 | Yards 886 303 1076 791 999 732 738 350 632 | YPA 8.36 7.39 9.04 6.65 9.17 6.48 6.96 6.60 6.02 | 10 3 10 10 7 8 6 2 6 | 9.4 7.3 8.4 8.4 6.4 7.1 5.7 3.8 5.7 | Int 2 0 2 3 3 1 2 0 3 | Int% 1.9 0.0 1.7 2.5 2.8 0.9 1.9 0.0 2.9 | 118.7 118.2 116.8 109.6 108.3 105.8 100.3 94.1 89.1 87.7 |
| AFC / FOURTH-QUARTER PASS Rank Player, Team 1) Mahomes, K.C. 2) *Tagovailoa, Mia. 3) Watson, Hou. 4) Roethlisberger, Pit. 5) J. Allen, Buf. 6) Tannehill, Ten. 7) *Burrow, Cin. 8) Jackson, Bal. 9) Carr, L.V. 10) Minshew, Jac. 11) Mayfield, Cle. 12) Rivers, Ind. | Att 106 41 119 119 109 113 106 53 105 118 54 109 | DERS Comp 74 30 80 89 76 77 74 33 69 70 29 73 | Comp% 69.8 73.2 67.2 74.8 69.7 68.1 69.8 62.3 65.7 59.3 53.7 67.0 | Yards 886 303 1076 791 999 732 738 350 632 745 390 772 | YPA 8.36 7.39 9.04 6.65 9.17 6.48 6.60 6.02 6.31 7.22 7.08 | 10 3 10 10 7 8 6 2 6 6 4 3 | 9.4 7.3 8.4 8.4 6.4 7.1 5.7 3.8 5.7 5.1 7.4 2.8 | Int 2 0 2 3 3 1 2 0 3 2 2 3 3 | Int% 1.9 0.0 1.7 2.5 2.8 0.9 1.9 0.0 2.9 1.7 3.7 2.8 | 118.7 118.2 116.8 109.6 108.3 105.8 100.3 94.1 89.1 87.7 86.2 85.1 |
| AFC / FOURTH-QUARTER PASS Rank Player, Team 1) Mahomes, K.C. 2) *Tagovailoa, Mia. 3) Watson, Hou. 4) Roethlisberger, Pit. 5) J. Allen, Buf. 6) Tannehill, Ten. 7) *Burrow, Cin. 8) Jackson, Bal. 9) Carr, L.V. 10) Minshew, Jac. 11) Mayfield, Cle. 12) Rivers, Ind. 13) Newton, N.E. | Att 106 41 119 119 109 113 106 53 105 118 54 109 87 | DERS Comp 74 30 80 89 76 77 74 33 69 70 29 73 56 | Comp% 69.8 73.2 67.2 74.8 69.7 68.1 69.8 62.3 65.7 59.3 53.7 67.0 64.4 | Yards 886 303 1076 791 999 732 738 350 632 745 390 772 598 | YPA 8.36 7.39 9.04 6.65 9.17 6.48 6.96 6.02 6.31 7.22 7.08 6.87 | 10 3 10 10 7 8 6 2 6 4 3 1 | 9.4 7.3 8.4 8.4 6.4 7.1 5.7 3.8 5.7 5.1 7.4 2.8 1.1 | Int 2 0 2 3 3 1 2 0 3 2 2 3 1 | Int% 1.9 0.0 1.7 2.5 2.8 0.9 1.9 0.0 2.9 1.7 3.7 2.8 1.1 | 118.7 118.2 116.8 109.6 108.3 105.8 100.3 94.1 89.1 87.7 86.2 85.1 83.4 |
| AFC / FOURTH-QUARTER PASS Rank Player, Team 1) Mahomes, K.C. 2) *Tagovailoa, Mia. 3) Watson, Hou. 4) Roethlisberger, Pit. 5) J. Allen, Buf. 6) Tannehill, Ten. 7) *Burrow, Cin. 8) Jackson, Bal. 9) Carr, L.V. 10) Minshew, Jac. 11) Mayfield, Cle. 12) Rivers, Ind. 13) Newton, N.E. 14) *Herbert, LA-C | Att 106 41 119 119 109 113 106 53 105 118 54 109 87 141 | DERS Comp 74 30 80 89 76 77 74 33 69 70 29 73 56 95 | Comp% 69.8 73.2 67.2 74.8 69.7 68.1 69.8 62.3 65.7 59.3 53.7 67.0 64.4 67.4 | Yards 886 303 1076 791 999 732 738 350 632 745 390 772 598 885 | YPA 8.36 7.39 9.04 6.65 9.17 6.48 6.96 6.60 6.02 6.31 7.22 7.08 6.87 6.28 | 10 3 10 10 7 8 6 2 6 4 3 1 4 | 9.4 7.3 8.4 8.4 6.4 7.1 5.7 3.8 5.7 5.1 7.4 2.8 1.1 2.8 | Int 2 0 2 3 3 1 2 2 3 1 4 | Int% 1.9 0.0 1.7 2.5 2.8 0.9 1.9 0.0 2.9 1.7 3.7 2.8 1.1 2.8 | 118.7 118.2 116.8 109.6 108.3 105.8 100.3 94.1 89.1 87.7 86.2 85.1 83.4 82.0 |
| AFC / FOURTH-QUARTER PASS Rank Player, Team 1) Mahomes, K.C. 2) *Tagovailoa, Mia. 3) Watson, Hou. 4) Roethlisberger, Pit. 5) J. Allen, Buf. 6) Tannehill, Ten. 7) *Burrow, Cin. 8) Jackson, Bal. 9) Carr, L.V. 10) Minshew, Jac. 11) Mayfield, Cle. 12) Rivers, Ind. 13) Newton, N.E. 14) *Herbert, LA-C 15) Lock, Den. | Att 106 41 119 119 109 113 106 53 105 118 54 109 87 141 101 | DERS Comp 74 30 80 89 76 77 74 33 69 70 29 73 56 95 56 | Comp% 69.8 73.2 67.2 74.8 69.7 68.1 69.8 62.3 65.7 59.3 53.7 67.0 64.4 67.4 55.4 | Yards 886 303 1076 791 999 732 738 350 632 745 390 772 598 885 724 | YPA 8.36 7.39 9.04 6.65 9.17 6.48 6.96 6.60 6.02 6.31 7.22 7.08 6.87 6.28 7.17 | 10 3 10 10 7 8 6 2 6 4 3 1 4 7 | 9.4 7.3 8.4 8.4 6.4 7.1 5.7 3.8 5.7 5.1 7.4 2.8 1.1 2.8 6.9 | Int 2 0 2 3 3 1 2 0 3 2 2 3 1 4 7 | Int% 1.9 0.0 1.7 2.5 2.8 0.9 1.9 0.0 2.9 1.7 3.7 2.8 1.1 2.8 6.9 | 118.7 118.2 116.8 109.6 108.3 105.8 100.3 94.1 89.1 87.7 86.2 85.1 83.4 82.0 72.4 |
| AFC / FOURTH-QUARTER PASS Rank Player, Team 1) Mahomes, K.C. 2) *Tagovailoa, Mia. 3) Watson, Hou. 4) Roethlisberger, Pit. 5) J. Allen, Buf. 6) Tannehill, Ten. 7) *Burrow, Cin. 8) Jackson, Bal. 9) Carr, L.V. 10) Minshew, Jac. 11) Mayfield, Cle. 12) Rivers, Ind. 13) Newton, N.E. 14) *Herbert, LA-C 15) Lock, Den. 16) Fitzpatrick, Mia. | Att 106 41 119 119 109 113 106 53 105 118 54 109 87 141 101 65 | DERS Comp 74 30 80 89 76 77 74 33 69 70 29 73 56 95 56 42 | Comp% 69.8 73.2 67.2 74.8 69.7 68.1 69.8 62.3 65.7 59.3 53.7 67.0 64.4 67.4 55.4 64.6 | Yards 886 303 1076 791 999 732 738 350 632 745 390 772 598 885 724 396 | YPA 8.36 7.39 9.04 6.65 9.17 6.48 6.96 6.60 6.02 6.31 7.22 7.08 6.87 6.28 7.17 6.09 | 10 3 10 10 7 8 6 2 6 4 3 1 4 7 2 | 9.4 7.3 8.4 8.4 6.4 7.1 5.7 3.8 5.7 5.1 7.4 2.8 1.1 2.8 6.9 3.1 | Int 2 0 2 3 3 1 2 2 2 3 1 4 7 4 | Int% 1.9 0.0 1.7 2.5 2.8 0.9 1.9 0.0 2.9 1.7 3.7 2.8 1.1 2.8 6.9 6.2 | 118.7 118.2 116.8 109.6 108.3 105.8 100.3 94.1 89.1 87.7 86.2 85.1 83.4 82.0 72.4 65.9 |
| AFC / FOURTH-QUARTER PASS Rank Player, Team 1) Mahomes, K.C. 2) *Tagovailoa, Mia. 3) Watson, Hou. 4) Roethlisberger, Pit. 5) J. Allen, Buf. 6) Tannehill, Ten. 7) *Burrow, Cin. 8) Jackson, Bal. 9) Carr, L.V. 10) Minshew, Jac. 11) Mayfield, Cle. 12) Rivers, Ind. 13) Newton, N.E. 14) *Herbert, LA-C 15) Lock, Den. | Att 106 41 119 119 109 113 106 53 105 118 54 109 87 141 101 | DERS Comp 74 30 80 89 76 77 74 33 69 70 29 73 56 95 56 | Comp% 69.8 73.2 67.2 74.8 69.7 68.1 69.8 62.3 65.7 59.3 53.7 67.0 64.4 67.4 55.4 | Yards 886 303 1076 791 999 732 738 350 632 745 390 772 598 885 724 | YPA 8.36 7.39 9.04 6.65 9.17 6.48 6.96 6.60 6.02 6.31 7.22 7.08 6.87 6.28 7.17 | 10 3 10 10 7 8 6 2 6 4 3 1 4 7 | 9.4 7.3 8.4 8.4 6.4 7.1 5.7 3.8 5.7 5.1 7.4 2.8 1.1 2.8 6.9 | Int 2 0 2 3 3 1 2 0 3 2 2 3 1 4 7 | Int% 1.9 0.0 1.7 2.5 2.8 0.9 1.9 0.0 2.9 1.7 3.7 2.8 1.1 2.8 6.9 | 118.7 118.2 116.8 109.6 108.3 105.8 100.3 94.1 89.1 87.7 86.2 85.1 83.4 82.0 72.4 65.9 60.9 |
| AFC / FOURTH-QUARTER PASS Rank Player, Team 1) Mahomes, K.C. 2) *Tagovailoa, Mia. 3) Watson, Hou. 4) Roethlisberger, Pit. 5) J. Allen, Buf. 6) Tannehill, Ten. 7) *Burrow, Cin. 8) Jackson, Bal. 9) Carr, L.V. 10) Minshew, Jac. 11) Mayfield, Cle. 12) Rivers, Ind. 13) Newton, N.E. 14) *Herbert, LA-C 15) Lock, Den. 16) Fitzpatrick, Mia. 17) Darnold, NY-J | Att 106 41 119 119 109 113 106 53 105 118 54 109 87 141 101 65 64 | DERS Comp 74 30 80 89 76 77 74 33 69 70 29 73 56 95 56 42 36 | Comp% 69.8 73.2 67.2 74.8 69.7 68.1 69.8 62.3 65.7 59.3 53.7 67.0 64.4 67.4 55.4 64.6 56.3 | Yards 886 303 1076 791 999 732 738 350 632 745 390 772 598 885 724 396 304 | YPA 8.36 7.39 9.04 6.65 9.17 6.48 6.96 6.60 6.02 6.31 7.22 7.08 6.87 6.28 7.17 6.09 4.75 | 10 3 10 10 7 8 6 2 6 6 4 3 1 4 7 2 1 | 9.4 7.3 8.4 8.4 6.4 7.1 5.7 3.8 5.7 5.1 7.4 2.8 1.1 2.8 6.9 3.1 | Int 2 0 2 3 3 1 2 0 3 2 2 2 3 1 4 7 4 2 2 | Int% 1.9 0.0 1.7 2.5 2.8 0.9 1.9 0.0 2.9 1.7 3.7 2.8 1.1 2.8 6.9 6.2 3.1 | 118.7 118.2 116.8 109.6 108.3 105.8 100.3 94.1 89.1 87.7 86.2 85.1 83.4 82.0 72.4 65.9 60.9 58.5 |
| AFC / FOURTH-QUARTER PASS Rank Player, Team 1) Mahomes, K.C. 2) *Tagovailoa, Mia. 3) Watson, Hou. 4) Roethlisberger, Pit. 5) J. Allen, Buf. 6) Tannehill, Ten. 7) *Burrow, Cin. 8) Jackson, Bal. 9) Carr, L.V. 10) Minshew, Jac. 11) Mayfield, Cle. 12) Rivers, Ind. 13) Newton, N.E. 14) *Herbert, LA-C 15) Lock, Den. 16) Fitzpatrick, Mia. 17) Darnold, NY-J 18) Flacco, NY-J 19) Stidham, N.E. 20) *Luton, Jac. | Att 106 41 119 119 109 113 106 53 105 118 54 109 87 141 101 65 64 48 33 37 | DERS Comp 74 30 80 89 76 77 74 33 69 70 29 73 56 95 56 42 36 22 18 21 | Comp% 69.8 73.2 67.2 74.8 69.7 68.1 69.8 62.3 65.7 59.3 53.7 67.0 64.4 67.4 55.4 64.6 56.3 45.8 | Yards 886 303 1076 791 999 732 738 350 632 745 390 772 598 885 724 396 304 230 | YPA 8.36 7.39 9.04 6.65 9.17 6.48 6.96 6.60 6.02 7.22 7.08 6.87 6.28 7.17 6.09 4.75 4.79 | 10 3 10 7 8 6 2 6 6 4 3 1 4 7 2 1 | 9.4 7.3 8.4 8.4 6.4 7.1 5.7 3.8 5.7 5.1 7.4 2.8 1.1 2.8 6.9 3.1 1.6 2.1 | Int 2 0 2 3 3 1 2 0 3 2 2 3 3 1 4 7 4 2 1 | Int% 1.9 0.0 1.7 2.5 2.8 0.9 1.9 0.0 2.9 1.7 3.7 2.8 1.1 2.8 6.9 6.2 3.1 2.1 | 118.7 118.2 116.8 109.6 108.3 105.8 100.3 94.1 89.1 87.7 86.2 85.1 83.4 82.0 72.4 65.9 60.9 58.5 |
| AFC / FOURTH-QUARTER PASS Rank Player, Team 1) Mahomes, K.C. 2) *Tagovailoa, Mia. 3) Watson, Hou. 4) Roethlisberger, Pit. 5) J. Allen, Buf. 6) Tannehill, Ten. 7) *Burrow, Cin. 8) Jackson, Bal. 9) Carr, L.V. 10) Minshew, Jac. 11) Mayfield, Cle. 12) Rivers, Ind. 13) Newton, N.E. 14) *Herbert, LA-C 15) Lock, Den. 16) Fitzpatrick, Mia. 17) Darnold, NY-J 18) Flacco, NY-J 19) Stidham, N.E. 20) *Luton, Jac. AFC / THIRD-DOWN PASSING | Att 106 41 119 119 109 113 106 53 105 118 54 109 87 141 101 65 64 48 33 37 LEADERS | DERS Comp 74 30 89 76 77 74 33 69 70 29 73 56 42 36 22 18 21 | Comp% 69.8 73.2 67.2 74.8 69.7 68.1 69.8 62.3 65.7 59.3 53.7 67.0 64.4 65.4 64.6 56.3 45.8 54.5 56.8 | Yards 886 303 1076 791 999 732 738 350 632 745 390 772 598 885 724 396 304 230 212 186 | YPA 8.36 7.39 9.04 6.65 9.17 6.48 6.60 6.02 6.31 7.22 7.08 6.87 6.28 7.17 6.42 5.03 | 10 3 10 7 8 6 2 6 4 3 1 4 7 2 1 1 2 0 | 9.4 7.3 8.4 8.4 6.4 7.1 5.7 3.8 5.7 5.1 7.4 2.8 6.9 3.1 1.6 2.1 6.1 0.0 | Int 2 0 2 3 3 1 2 0 3 2 2 3 1 4 7 4 2 1 3 2 | Int% 1.9 0.0 1.7 2.5 2.8 0.9 1.9 0.0 2.9 1.7 3.7 2.8 1.1 2.8 6.9 6.2 3.1 2.1 9.1 5.4 | 118.7 118.2 116.8 109.6 108.3 105.8 100.3 94.1 89.1 87.7 86.2 85.1 83.4 82.0 72.4 65.9 60.9 58.5 56.6 47.8 |
| AFC / FOURTH-QUARTER PASS Rank Player, Team 1) Mahomes, K.C. 2) *Tagovailoa, Mia. 3) Watson, Hou. 4) Roethlisberger, Pit. 5) J. Allen, Buf. 6) Tannehill, Ten. 7) *Burrow, Cin. 8) Jackson, Bal. 9) Carr, L.V. 10) Minshew, Jac. 11) Mayfield, Cle. 12) Rivers, Ind. 13) Newton, N.E. 14) *Herbert, LA-C 15) Lock, Den. 16) Fitzpatrick, Mia. 17) Darnold, NY-J 18) Flacco, NY-J 19) Stidham, N.E. 20) *Luton, Jac. AFC / THIRD-DOWN PASSING Rank Player, Team | Att 106 41 119 119 109 113 106 53 105 118 54 109 87 141 101 65 64 48 33 37 LEADERS Att | DERS Comp 74 30 89 76 77 74 33 69 70 29 73 56 95 56 42 36 22 18 21 Comp | Comp% 69.8 73.2 67.2 74.8 69.7 68.1 69.8 62.3 65.7 59.3 53.7 67.0 64.4 67.4 55.4 64.6 56.3 45.8 54.5 56.8 | Yards 886 303 1076 791 999 732 738 350 632 745 390 772 598 885 724 396 304 230 212 186 | YPA 8.36 7.39 9.04 6.65 9.17 6.48 6.60 6.02 6.31 7.22 7.08 6.87 6.28 7.17 6.42 5.03 | 10 3 10 10 7 8 6 2 6 4 3 1 4 7 2 1 1 2 0 | 9.4 7.3 8.4 8.4 6.4 7.1 5.7 3.8 5.7 5.1 7.4 2.8 6.9 3.1 1.6 2.1 6.1 0.0 | Int 2 0 2 3 3 1 2 0 3 2 2 3 1 4 7 4 2 1 3 2 2 Int | Int% 1.9 0.0 1.7 2.5 2.8 0.9 1.9 0.0 2.9 1.7 3.7 2.8 1.1 2.8 6.9 6.2 3.1 2.1 9.1 5.4 Int% | 118.7 118.2 116.8 109.6 108.3 105.8 100.3 94.1 89.1 87.7 86.2 85.1 83.4 82.0 72.4 65.9 60.9 58.5 56.6 47.8 Rating |
| AFC / FOURTH-QUARTER PASS Rank Player, Team 1) Mahomes, K.C. 2) *Tagovailoa, Mia. 3) Watson, Hou. 4) Roethlisberger, Pit. 5) J. Allen, Buf. 6) Tannehill, Ten. 7) *Burrow, Cin. 8) Jackson, Bal. 9) Carr, L.V. 10) Minshew, Jac. 11) Mayfield, Cle. 12) Rivers, Ind. 13) Newton, N.E. 14) *Herbert, LA-C 15) Lock, Den. 16) Fitzpatrick, Mia. 17) Darnold, NY-J 18) Flacco, NY-J 19) Stidham, N.E. 20) *Luton, Jac. AFC / THIRD-DOWN PASSING Rank Player, Team 1) Mahomes, K.C. | Att 106 41 119 119 109 113 106 53 105 118 54 109 87 141 101 65 64 48 33 37 LEADERS Att 105 | DERS Comp 74 30 89 76 77 74 33 69 70 29 73 56 95 56 42 36 22 18 21 Comp 68 | Comp% 69.8 73.2 67.2 74.8 69.7 68.1 69.8 62.3 65.7 59.3 53.7 67.0 64.4 67.4 55.4 64.6 56.3 45.8 54.5 56.8 Comp% 64.8 | Yards 886 303 1076 791 999 732 738 350 632 745 390 772 598 885 724 396 304 230 212 186 Yards 974 | YPA 8.36 7.39 9.04 6.65 9.17 6.48 6.96 6.02 6.31 7.22 7.08 6.87 6.28 7.17 6.28 7.17 6.42 5.03 | 10 3 10 7 8 6 2 6 4 3 1 4 7 2 1 1 2 0 | 9.4 7.3 8.4 8.4 6.4 7.1 5.7 3.8 5.7 5.1 7.4 2.8 6.9 3.1 1.6 2.1 6.1 0.0 | Int 2 0 2 3 3 1 2 0 3 2 2 3 1 4 7 4 2 1 3 2 2 Int 0 | Int% 1.9 0.0 1.7 2.5 2.8 0.9 1.9 0.0 2.9 1.7 3.7 2.8 1.1 2.8 6.9 6.2 3.1 2.1 9.1 5.4 Int% 0.0 | 118.7 118.2 116.8 109.6 108.3 105.8 100.3 94.1 89.1 87.7 86.2 85.1 83.4 82.0 72.4 65.9 60.9 58.5 56.6 47.8 Rating 126.4 |
| AFC / FOURTH-QUARTER PASS Rank Player, Team 1) Mahomes, K.C. 2) *Tagovailoa, Mia. 3) Watson, Hou. 4) Roethlisberger, Pit. 5) J. Allen, Buf. 6) Tannehill, Ten. 7) *Burrow, Cin. 8) Jackson, Bal. 9) Carr, L.V. 10) Minshew, Jac. 11) Mayfield, Cle. 12) Rivers, Ind. 13) Newton, N.E. 14) *Herbert, LA-C 15) Lock, Den. 16) Fitzpatrick, Mia. 17) Darnold, NY-J 18) Flacco, NY-J 19) Stidham, N.E. 20) *Luton, Jac. AFC / THIRD-DOWN PASSING Rank Player, Team 1) Mahomes, K.C. 2) Minshew, Jac. | Att 106 41 119 119 109 113 106 53 105 118 54 109 87 141 101 65 64 48 33 37 LEADERS Att 105 67 | DERS Comp 74 30 89 76 77 74 33 69 70 29 73 56 95 56 42 36 22 18 21 Comp 68 46 | Comp% 69.8 73.2 67.2 74.8 69.7 68.1 69.8 62.3 65.7 59.3 53.7 67.0 64.4 67.4 55.4 64.6 56.3 45.8 54.5 56.8 Comp% 64.8 68.7 | Yards 886 303 1076 791 999 732 738 350 632 745 390 772 598 885 724 396 304 230 212 186 Yards 974 507 | YPA 8.36 7.39 9.04 6.65 9.17 6.48 6.96 6.02 6.31 7.22 7.08 6.87 6.28 7.17 6.28 7.17 6.42 5.03 YPA 9.28 7.57 | 10 3 10 7 8 6 2 6 6 4 3 1 4 7 2 1 1 2 0 TD 10 6 | 9.4 7.3 8.4 8.4 6.4 7.1 5.7 3.8 5.7 5.1 7.4 2.8 6.9 3.1 1.6 2.1 6.1 0.0 TD% 9.5 9.0 | Int 2 0 2 3 3 1 2 0 3 2 2 3 1 4 7 4 2 1 3 2 2 Int 0 1 | Int% 1.9 0.0 1.7 2.5 2.8 0.9 1.9 0.0 2.9 1.7 3.7 2.8 1.1 2.8 6.9 6.2 3.1 2.1 9.1 5.4 Int% 0.0 1.5 | 118.7 118.2 116.8 109.6 108.3 105.8 100.3 94.1 89.1 87.7 86.2 85.1 83.4 82.0 72.4 65.9 60.9 58.5 56.6 47.8 Rating 126.4 114.5 |
| AFC / FOURTH-QUARTER PASS Rank Player, Team 1) Mahomes, K.C. 2) *Tagovailoa, Mia. 3) Watson, Hou. 4) Roethlisberger, Pit. 5) J. Allen, Buf. 6) Tannehill, Ten. 7) *Burrow, Cin. 8) Jackson, Bal. 9) Carr, L.V. 10) Minshew, Jac. 11) Mayfield, Cle. 12) Rivers, Ind. 13) Newton, N.E. 14) *Herbert, LA-C 15) Lock, Den. 16) Fitzpatrick, Mia. 17) Darnold, NY-J 18) Flacco, NY-J 19) Stidham, N.E. 20) *Luton, Jac. AFC / THIRD-DOWN PASSING Rank Player, Team 1) Mahomes, K.C. 2) Minshew, Jac. 3) Carr, L.V. | Att 106 41 119 119 109 113 106 53 105 118 54 109 87 141 101 65 64 48 33 37 LEADERS Att 105 67 120 | DERS Comp 74 30 89 76 77 74 33 69 70 29 73 56 95 56 42 36 22 18 21 Comp 68 46 80 | Comp% 69.8 73.2 67.2 74.8 69.7 68.1 69.8 62.3 65.7 59.3 53.7 67.0 64.4 67.4 55.4 64.6 56.3 45.8 54.5 56.8 Comp% 64.8 | Yards 886 303 1076 791 999 732 738 350 632 745 390 772 598 885 724 396 304 230 212 186 Yards 974 507 1136 | YPA 8.36 7.39 9.04 6.65 9.17 6.48 6.96 6.02 6.31 7.22 7.08 6.87 6.28 7.17 6.28 7.17 6.42 5.03 YPA 9.28 7.57 9.47 | 10 3 10 10 7 8 6 2 6 4 3 1 4 7 2 1 1 2 0 TD 10 6 7 | 9.4 7.3 8.4 8.4 6.4 7.1 5.7 3.8 5.7 5.1 7.4 2.8 6.9 3.1 1.6 2.1 6.1 0.0 | Int 2 0 2 3 3 1 2 0 3 2 2 3 1 4 7 4 2 1 3 2 2 Int 0 1 2 | Int% 1.9 0.0 1.7 2.5 2.8 0.9 1.9 0.0 2.9 1.7 3.7 2.8 1.1 2.8 6.9 6.2 3.1 2.1 9.1 5.4 Int% 0.0 1.5 | 118.7 118.2 116.8 109.6 108.3 105.8 100.3 94.1 89.1 87.7 86.2 85.1 83.4 82.0 72.4 65.9 60.9 58.5 56.6 47.8 Rating 126.4 114.5 109.6 |
| AFC / FOURTH-QUARTER PASS Rank Player, Team 1) Mahomes, K.C. 2) *Tagovailoa, Mia. 3) Watson, Hou. 4) Roethlisberger, Pit. 5) J. Allen, Buf. 6) Tannehill, Ten. 7) *Burrow, Cin. 8) Jackson, Bal. 9) Carr, L.V. 10) Minshew, Jac. 11) Mayfield, Cle. 12) Rivers, Ind. 13) Newton, N.E. 14) *Herbert, LA-C 15) Lock, Den. 16) Fitzpatrick, Mia. 17) Darnold, NY-J 18) Flacco, NY-J 19) Stidham, N.E. 20) *Luton, Jac. AFC / THIRD-DOWN PASSING Rank Player, Team 1) Mahomes, K.C. 2) Minshew, Jac. | Att 106 41 119 119 109 113 106 53 105 118 54 109 87 141 101 65 64 48 33 37 LEADERS Att 105 67 | DERS Comp 74 30 89 76 77 74 33 69 70 29 73 56 95 56 42 36 22 18 21 Comp 68 46 | Comp% 69.8 73.2 67.2 74.8 69.7 68.1 69.8 62.3 65.7 59.3 53.7 67.0 64.4 67.4 55.4 64.6 56.3 45.8 54.5 56.8 Comp% 64.8 68.7 66.7 | Yards 886 303 1076 791 999 732 738 350 632 745 390 772 598 885 724 396 304 230 212 186 Yards 974 507 | YPA 8.36 7.39 9.04 6.65 9.17 6.48 6.96 6.02 6.31 7.22 7.08 6.87 6.28 7.17 6.28 7.17 6.42 5.03 YPA 9.28 7.57 | 10 3 10 10 7 8 6 2 6 4 3 1 4 7 2 1 1 2 0 TD 10 6 7 | 9.4 7.3 8.4 8.4 6.4 7.1 5.7 3.8 5.7 5.1 7.4 2.8 6.9 3.1 1.6 2.1 6.1 0.0 TD% 9.5 9.0 5.8 | Int 2 0 2 3 3 1 2 0 3 2 2 3 1 4 7 4 2 1 3 2 2 Int 0 1 | Int% 1.9 0.0 1.7 2.5 2.8 0.9 1.9 0.0 2.9 1.7 3.7 2.8 1.1 2.8 6.9 6.2 3.1 2.1 9.1 5.4 Int% 0.0 1.5 1.7 | 118.7 118.2 116.8 109.6 108.3 105.8 100.3 94.1 89.1 87.7 86.2 85.1 83.4 82.0 72.4 65.9 60.9 58.5 56.6 47.8 Rating 126.4 114.5 109.6 99.9 |
| AFC / FOURTH-QUARTER PASS Rank Player, Team 1) Mahomes, K.C. 2) *Tagovailoa, Mia. 3) Watson, Hou. 4) Roethlisberger, Pit. 5) J. Allen, Buf. 6) Tannehill, Ten. 7) *Burrow, Cin. 8) Jackson, Bal. 9) Carr, L.V. 10) Minshew, Jac. 11) Mayfield, Cle. 12) Rivers, Ind. 13) Newton, N.E. 14) *Herbert, LA-C 15) Lock, Den. 16) Fitzpatrick, Mia. 17) Darnold, NY-J 18) Flacco, NY-J 19) Stidham, N.E. 20) *Luton, Jac. AFC / THIRD-DOWN PASSING Rank Player, Team 1) Mahomes, K.C. 2) Minshew, Jac. 3) Carr, L.V. 4) *Herbert, LA-C 5) J. Allen, Buf. 6) Jackson, Bal. | Att 106 41 119 119 109 113 106 53 105 118 54 109 87 141 101 65 64 48 33 37 LEADERS Att 105 67 120 131 | DERS Comp 74 30 89 76 77 74 33 69 70 29 73 56 95 56 42 36 22 18 21 Comp 68 46 80 84 | Comp% 69.8 73.2 67.2 74.8 69.7 68.1 69.8 62.3 65.7 59.3 53.7 67.0 64.4 67.4 55.4 64.6 56.3 45.8 54.5 56.8 Comp% 64.8 68.7 66.7 64.1 | Yards 886 303 1076 791 999 732 738 350 632 745 390 772 598 885 724 396 304 230 212 186 Yards 974 507 1136 954 | YPA 8.36 7.39 9.04 6.65 9.17 6.48 6.96 6.02 6.31 7.22 7.08 6.87 6.28 7.17 6.28 7.17 6.42 5.03 YPA 9.28 7.57 9.47 7.28 | 10 3 10 10 7 8 6 2 6 6 4 3 1 4 7 2 1 1 2 0 TD 10 6 7 | 9.4 7.3 8.4 8.4 6.4 7.1 5.7 3.8 5.7 5.1 2.8 6.9 3.1 1.6 2.1 6.1 0.0 TD% 9.5 9.9 5.3 7.2 | Int 2 0 2 3 3 1 2 0 3 2 2 3 1 4 7 4 2 1 3 2 2 Int 0 1 2 6 | Int% 1.9 0.0 1.7 2.5 2.8 0.9 1.9 0.0 2.9 1.7 3.7 2.8 1.1 2.8 6.9 6.2 3.1 2.1 9.1 5.4 Int% 0.0 1.5 1.7 4.6 | 118.7 118.2 116.8 109.6 108.3 105.8 100.3 94.1 89.1 87.7 86.2 85.1 83.4 82.0 72.4 65.9 60.9 58.5 56.6 47.8 Rating 126.4 114.5 109.6 99.9 97.5 |
| AFC / FOURTH-QUARTER PASS Rank Player, Team 1) Mahomes, K.C. 2) *Tagovailoa, Mia. 3) Watson, Hou. 4) Roethlisberger, Pit. 5) J. Allen, Buf. 6) Tannehill, Ten. 7) *Burrow, Cin. 8) Jackson, Bal. 9) Carr, L.V. 10) Minshew, Jac. 11) Mayfield, Cle. 12) Rivers, Ind. 13) Newton, N.E. 14) *Herbert, LA-C 15) Lock, Den. 16) Fitzpatrick, Mia. 17) Darnold, NY-J 18) Flacco, NY-J 19) Stidham, N.E. 20) *Luton, Jac. AFC / THIRD-DOWN PASSING Rank Player, Team 1) Mahomes, K.C. 2) Minshew, Jac. 3) Carr, L.V. 4) *Herbert, LA-C 5) J. Allen, Buf. 6) Jackson, Bal. 7) Watson, Hou. | Att 106 41 119 119 109 113 106 53 105 118 54 109 87 141 101 65 64 48 33 37 LEADERS Att 105 67 120 131 94 83 102 | DERS Comp 74 30 89 76 77 74 33 69 70 29 73 56 42 36 22 18 21 Comp 68 46 80 84 62 50 59 | Comp% 69.8 73.2 67.2 74.8 69.7 68.1 69.8 62.3 65.7 59.3 53.7 67.0 64.4 67.4 55.4 64.6 56.3 45.8 54.5 56.8 Comp% 64.8 68.7 66.7 64.1 66.0 60.2 57.8 | Yards 886 303 1076 791 999 732 738 350 632 745 390 772 598 885 724 396 304 230 212 186 Yards 974 507 1136 954 713 582 846 | YPA 8.36 7.39 9.04 6.65 9.17 6.48 6.96 6.60 6.02 7.22 7.08 6.87 7.17 6.28 7.17 6.09 4.75 4.79 6.42 5.03 YPA 9.28 7.57 7.28 7.57 7.28 7.59 7.01 8.29 | 10 3 10 10 7 8 6 2 6 6 4 3 1 4 7 2 1 1 2 0 TD 10 6 7 | 9.4 7.3 8.4 8.4 6.4 7.1 5.7 3.8 5.7 5.1 7.4 2.8 1.1 2.8 6.9 3.1 1.6 2.1 6.1 0.0 TD% 9.5 9.5 9.5 9.5 9.5 9.5 9.5 9.5 9.5 9.5 | Int 2 0 2 3 3 1 2 0 3 2 2 2 3 1 4 7 4 2 1 3 2 2 Int 0 1 2 6 6 2 3 2 | Int% 1.9 0.0 1.7 2.5 2.8 0.9 1.9 0.0 2.9 1.7 3.7 2.8 1.1 2.8 6.9 6.2 3.1 2.1 9.1 5.4 Int% 0.0 1.5 1.7 4.6 2.1 3.6 2.0 | 118.7 118.2 116.8 109.6 108.3 105.8 100.3 94.1 89.1 87.7 86.2 85.1 83.4 82.0 72.4 65.9 60.9 58.5 56.6 47.8 Rating 126.4 114.5 109.6 99.9 97.5 90.5 89.7 |
| AFC / FOURTH-QUARTER PASS Rank Player, Team 1) Mahomes, K.C. 2) *Tagovailoa, Mia. 3) Watson, Hou. 4) Roethlisberger, Pit. 5) J. Allen, Buf. 6) Tannehill, Ten. 7) *Burrow, Cin. 8) Jackson, Bal. 9) Carr, L.V. 10) Minshew, Jac. 11) Mayfield, Cle. 12) Rivers, Ind. 13) Newton, N.E. 14) *Herbert, LA-C 15) Lock, Den. 16) Fitzpatrick, Mia. 17) Darnold, NY-J 18) Flacco, NY-J 19) Stidham, N.E. 20) *Luton, Jac. AFC / THIRD-DOWN PASSING Rank Player, Team 1) Mahomes, K.C. 2) Minshew, Jac. 3) Carr, L.V. 4) *Herbert, LA-C 5) J. Allen, Buf. 6) Jackson, Bal. 7) Watson, Hou. 8) Roethlisberger, Pit. | Att 106 41 119 119 109 113 106 53 105 118 54 109 87 141 101 65 64 48 33 37 LEADERS Att 105 67 120 131 94 83 102 144 | DERS Comp 74 30 89 76 77 74 33 69 70 29 73 56 42 36 22 18 21 Comp 68 46 80 84 62 50 59 91 | Comp% 69.8 73.2 67.2 74.8 69.7 68.1 69.8 62.3 65.7 59.3 53.7 67.0 64.4 67.4 55.4 64.6 56.3 45.8 54.5 56.8 Comp% 64.8 68.7 66.7 64.1 66.0 60.2 57.8 63.2 | Yards 886 303 1076 791 999 732 738 350 632 745 390 772 598 885 724 396 304 230 212 186 Yards 974 507 1136 954 713 582 846 944 | YPA 8.36 7.39 9.04 6.65 9.17 6.48 6.96 6.60 6.31 7.22 7.08 6.87 6.28 7.17 6.09 4.75 4.79 6.42 5.03 YPA 9.28 7.57 9.47 7.28 7.59 7.01 8.29 6.56 | 10 3 10 10 7 8 6 2 6 4 3 1 4 7 2 1 1 2 0 TD 10 6 7 13 5 6 6 7 | 9.4 7.3 8.4 8.4 6.4 7.1 5.7 3.8 5.7 5.1 7.4 2.8 1.1 2.8 6.9 3.1 1.6 2.1 0.0 TD% 9.5 9.5 9.5 9.5 9.5 9.5 9.5 9.5 9.5 9.5 | Int 2 0 2 3 3 1 2 0 3 2 2 3 1 4 7 4 2 1 3 2 2 Int 0 1 2 6 6 2 3 2 3 2 3 | Int% 1.9 0.0 1.7 2.5 2.8 0.9 1.9 0.0 2.9 1.7 3.7 2.8 1.1 2.8 6.9 6.2 3.1 2.1 9.1 5.4 Int% 0.0 1.5 1.7 4.6 2.1 3.6 2.0 2.1 | 118.7 118.2 116.8 109.6 108.3 105.8 100.3 94.1 89.1 87.7 86.2 85.1 83.4 82.0 72.4 65.9 60.9 58.5 56.6 47.8 Rating 126.4 114.5 109.6 99.9 97.5 90.5 89.7 89.6 |
| AFC / FOURTH-QUARTER PASS Rank Player, Team 1) Mahomes, K.C. 2) *Tagovailoa, Mia. 3) Watson, Hou. 4) Roethlisberger, Pit. 5) J. Allen, Buf. 6) Tannehill, Ten. 7) *Burrow, Cin. 8) Jackson, Bal. 9) Carr, L.V. 10) Minshew, Jac. 11) Mayfield, Cle. 12) Rivers, Ind. 13) Newton, N.E. 14) *Herbert, LA-C 15) Lock, Den. 16) Fitzpatrick, Mia. 17) Darnold, NY-J 18) Flacco, NY-J 19) Stidham, N.E. 20) *Luton, Jac. AFC / THIRD-DOWN PASSING Rank Player, Team 1) Mahomes, K.C. 2) Minshew, Jac. 3) Carr, L.V. 4) *Herbert, LA-C 5) J. Allen, Buf. 6) Jackson, Bal. 7) Watson, Hou. 8) Roethlisberger, Pit. 9) Rivers, Ind. | Att 106 41 119 119 109 113 106 53 105 118 54 109 87 141 101 65 64 48 33 37 LEADERS Att 105 67 120 131 94 83 102 144 114 | DERS Comp 74 30 89 76 77 74 33 69 70 29 73 56 42 36 22 18 21 Comp 68 46 80 84 62 50 99 73 | Comp% 69.8 73.2 67.2 74.8 69.7 68.1 69.8 62.3 65.7 59.3 53.7 67.0 64.4 67.4 65.4 64.6 56.3 45.8 54.5 56.8 Comp% 64.8 68.7 66.7 64.1 66.0 60.2 57.8 63.2 64.0 | Yards 886 303 1076 791 999 732 738 350 632 745 390 772 598 885 724 396 304 230 212 186 Yards 974 507 1136 954 713 582 846 944 887 | YPA 8.36 7.39 9.04 6.65 9.17 6.48 6.96 6.60 6.31 7.22 7.08 6.87 6.28 7.17 6.42 5.03 YPA 7.57 9.47 7.28 7.57 9.47 7.28 7.57 9.47 7.28 7.57 9.47 7.28 7.57 9.47 7.28 7.57 | 10 3 10 10 7 8 6 2 6 6 4 3 1 4 7 2 1 1 2 0 TD 10 6 7 13 5 6 6 4 7 6 7 6 7 6 7 6 7 6 7 6 7 6 7 6 7 | 9.4 7.3 8.4 8.4 6.4 7.1 5.7 3.8 5.7 5.1 7.4 2.8 1.6 2.1 6.1 0.0 TD% 9.5 9.5 9.5 9.5 3.9 4.9 5.3 | Int 2 0 2 3 3 1 2 0 3 2 2 3 1 4 7 4 2 1 3 2 2 Int 0 1 2 6 6 2 3 2 3 5 | Int% 1.9 0.0 1.7 2.5 2.8 0.9 1.9 0.0 2.9 1.7 2.8 1.1 2.8 6.9 6.2 3.1 2.1 9.1 5.4 Int% 0.0 1.5 1.7 4.6 2.1 3.6 2.0 2.1 4.4 | 118.7 118.2 116.8 109.6 108.3 105.8 100.3 94.1 89.1 87.7 86.2 85.1 83.4 82.0 72.4 65.9 60.9 58.5 56.6 47.8 Rating 126.4 114.5 109.6 99.9 97.5 90.5 89.7 89.6 87.1 |
| AFC / FOURTH-QUARTER PASS Rank Player, Team 1) Mahomes, K.C. 2) *Tagovailoa, Mia. 3) Watson, Hou. 4) Roethlisberger, Pit. 5) J. Allen, Buf. 6) Tannehill, Ten. 7) *Burrow, Cin. 8) Jackson, Bal. 9) Carr, L.V. 10) Minshew, Jac. 11) Mayfield, Cle. 12) Rivers, Ind. 13) Newton, N.E. 14) *Herbert, LA-C 15) Lock, Den. 16) Fitzpatrick, Mia. 17) Darnold, NY-J 18) Flacco, NY-J 19) Stidham, N.E. 20) *Luton, Jac. AFC / THIRD-DOWN PASSING Rank Player, Team 1) Mahomes, K.C. 2) Minshew, Jac. 3) Carr, L.V. 4) *Herbert, LA-C 5) J. Allen, Buf. 6) Jackson, Bal. 7) Watson, Hou. 8) Roethlisberger, Pit. 9) Rivers, Ind. 10) Tannehill, Ten. | Att 106 41 119 119 109 113 106 53 105 118 54 109 87 141 101 65 64 48 33 37 LEADERS Att 105 67 120 131 94 83 102 144 114 102 | DERS Comp 74 30 89 76 77 74 33 69 70 29 73 56 42 36 22 18 21 Comp 68 46 80 84 62 50 91 73 54 | Comp% 69.8 73.2 67.2 74.8 69.7 68.1 69.8 62.3 65.7 59.3 53.7 67.0 64.4 67.4 55.4 64.6 56.3 45.8 54.5 56.8 Comp% 64.8 68.7 66.7 64.1 66.0 60.2 57.8 63.2 64.0 52.9 | Yards 886 303 1076 791 999 732 738 350 632 745 390 772 598 885 724 396 304 230 212 186 Yards 974 507 1136 954 713 582 846 944 887 542 | YPA 8.36 7.39 9.04 6.65 9.17 6.48 6.96 6.02 6.31 7.22 7.08 6.28 7.17 6.42 5.03 YPA 7.57 9.47 7.28 7.57 9.47 7.28 7.57 9.47 7.28 7.57 9.47 7.28 7.57 9.47 7.28 7.57 9.47 7.57 9.47 7.57 9.47 7.57 9.47 7.57 9.47 7.57 9.47 7.57 9.47 7.57 9.47 7.57 9.47 7.57 9.47 7.57 9.47 9.47 9.47 9.47 9.47 9.47 9.47 9.4 | 10 3 10 10 7 8 6 2 6 6 4 3 1 4 7 2 1 1 2 0 TD 16 5 6 4 7 6 6 7 6 6 7 6 7 6 7 7 6 7 6 7 6 7 | 9.4 7.3 8.4 8.4 6.4 7.1 5.7 3.8 5.7 5.1 2.8 6.9 3.1 6.1 0.0 TD% 9.5 9.5 9.5 9.5 9.5 4.9 4.9 5.3 4.9 4.9 5.3 4.9 4.9 5.3 4.9 5.3 5.3 6.9 5.9 5.9 5.9 5.9 5.9 5.9 5.9 5.9 5.9 5 | Int 2 0 2 3 3 1 2 0 3 2 2 3 1 4 7 4 2 1 3 2 Int 0 1 2 6 2 3 2 3 5 1 | Int% 1.9 0.0 1.7 2.5 2.8 0.9 1.9 0.0 2.9 1.7 3.7 2.8 1.1 2.8 6.9 6.2 3.1 2.1 9.1 5.4 Int% 0.0 1.5 1.7 4.6 2.1 3.6 2.0 2.1 4.4 1.0 | 118.7 118.2 116.8 109.6 108.3 105.8 100.3 94.1 89.1 87.7 86.2 85.1 83.4 82.0 72.4 65.9 60.9 58.5 56.6 47.8 Rating 126.4 114.5 109.6 99.9 97.5 90.5 89.7 89.6 87.1 80.6 |
| AFC / FOURTH-QUARTER PASS Rank Player, Team 1) Mahomes, K.C. 2) *Tagovailoa, Mia. 3) Watson, Hou. 4) Roethlisberger, Pit. 5) J. Allen, Buf. 6) Tannehill, Ten. 7) *Burrow, Cin. 8) Jackson, Bal. 9) Carr, L.V. 10) Minshew, Jac. 11) Mayfield, Cle. 12) Rivers, Ind. 13) Newton, N.E. 14) *Herbert, LA-C 15) Lock, Den. 16) Fitzpatrick, Mia. 17) Darnold, NY-J 18) Flacco, NY-J 19) Stidham, N.E. 20) *Luton, Jac. AFC / THIRD-DOWN PASSING Rank Player, Team 1) Mahomes, K.C. 2) Minshew, Jac. 3) Carr, L.V. 4) *Herbert, LA-C 5) J. Allen, Buf. 6) Jackson, Bal. 7) Watson, Hou. 8) Roethlisberger, Pit. 9) Rivers, Ind. 10) Tannehill, Ten. 11) *Burrow, Cin. | Att 106 41 119 119 109 113 106 53 105 118 54 109 87 141 101 65 64 48 33 37 LEADERS Att 105 67 120 131 94 83 102 144 114 102 91 | DERS Comp 74 30 89 76 77 74 33 69 70 29 73 56 42 36 22 18 21 Comp 68 46 80 84 62 50 91 73 54 55 | Comp% 69.8 73.2 67.2 74.8 69.7 68.1 69.8 62.3 65.7 59.3 53.7 67.0 64.4 67.4 55.4 64.6 56.3 45.8 54.5 56.8 Comp% 64.8 68.7 66.7 64.1 66.0 60.2 57.8 63.2 64.0 52.9 60.4 | Yards 886 303 1076 791 999 732 738 350 632 745 390 772 598 885 724 396 304 230 212 186 Yards 974 507 1136 954 713 582 846 944 887 542 639 | YPA 8.36 7.39 9.04 6.65 9.17 6.48 6.96 6.02 6.31 7.22 7.08 6.28 7.17 6.42 5.03 YPA 7.57 9.47 7.28 7.57 9.47 7.28 7.57 9.47 7.28 7.57 9.47 7.28 7.57 9.47 7.28 7.57 9.47 7.28 7.57 9.47 7.28 7.78 7.78 7.78 7.78 7.78 7.78 7.7 | 10 3 10 10 7 8 6 2 6 6 4 3 1 4 7 2 1 1 2 0 TD 10 6 7 13 5 6 6 4 7 1 1 1 1 1 1 1 1 1 1 1 1 1 1 1 1 1 1 | 9.4 7.3 8.4 8.4 6.4 7.1 5.7 3.8 5.7 5.1 7.4 2.8 6.9 3.1 1.6 2.1 6.1 0.0 TD% 9.5 9.5 9.5 3.9 4.9 5.3 4.9 5.3 4.9 5.3 4.9 5.3 4.9 5.3 5.3 5.3 6.3 6.3 6.3 6.3 6.3 6.3 6.3 6.3 6.3 6 | Int 2 0 2 3 3 1 2 0 3 2 2 3 1 4 7 4 2 1 3 2 Int 0 1 2 6 2 3 5 1 | Int% 1.9 0.0 1.7 2.5 2.8 0.9 1.9 0.0 2.9 1.7 3.7 2.8 1.1 2.8 6.9 6.2 3.1 2.1 9.1 5.4 Int% 0.0 1.5 1.7 4.6 2.1 3.6 2.0 2.1 4.4 1.0 3.3 | 118.7 118.2 116.8 109.6 108.3 105.8 100.3 94.1 89.1 87.7 86.2 85.1 83.4 82.0 72.4 65.9 60.9 58.5 56.6 47.8 Rating 126.4 114.5 109.6 99.9 97.5 90.5 89.7 89.6 87.1 80.6 75.3 |
| AFC / FOURTH-QUARTER PASS Rank Player, Team 1) Mahomes, K.C. 2) *Tagovailoa, Mia. 3) Watson, Hou. 4) Roethlisberger, Pit. 5) J. Allen, Buf. 6) Tannehill, Ten. 7) *Burrow, Cin. 8) Jackson, Bal. 9) Carr, L.V. 10) Minshew, Jac. 11) Mayfield, Cle. 12) Rivers, Ind. 13) Newton, N.E. 14) *Herbert, LA-C 15) Lock, Den. 16) Fitzpatrick, Mia. 17) Darnold, NY-J 18) Flacco, NY-J 19) Stidham, N.E. 20) *Luton, Jac. AFC / THIRD-DOWN PASSING Rank Player, Team 1) Mahomes, K.C. 2) Minshew, Jac. 3) Carr, L.V. 4) *Herbert, LA-C 5) J. Allen, Buf. 6) Jackson, Bal. 7) Watson, Hou. 8) Roethlisberger, Pit. 9) Rivers, Ind. 10) Tannehill, Ten. 11) *Burrow, Cin. 12) Newton, N.E. | Att 106 41 119 119 109 113 106 53 105 118 54 109 87 141 101 65 64 48 33 37 LEADERS Att 105 67 120 131 94 83 102 144 114 102 | DERS Comp 74 30 89 76 77 74 33 69 70 29 73 56 42 36 22 18 21 Comp 68 46 80 84 62 50 59 91 73 54 55 45 | Comp% 69.8 73.2 67.2 74.8 69.7 68.1 69.8 62.3 65.7 59.3 53.7 67.0 64.4 67.4 55.4 64.6 56.3 45.8 54.5 56.8 Comp% 64.8 68.7 66.7 64.1 66.0 60.2 57.8 63.2 64.0 52.9 60.4 67.2 | Yards 886 303 1076 791 999 732 738 350 632 745 390 772 598 885 724 396 304 230 212 186 Yards 974 507 1136 954 713 582 846 944 887 542 639 400 | YPA 8.36 7.39 9.04 6.65 9.17 6.48 6.96 6.02 6.31 7.22 7.08 6.28 7.17 6.42 5.03 YPA 7.57 9.47 7.28 7.57 9.47 7.28 7.57 9.47 7.28 7.57 9.47 7.28 7.57 9.47 7.28 7.57 9.47 7.28 7.78 7.78 7.78 7.78 7.78 7.78 7.7 | 10 3 10 10 7 8 6 2 6 6 4 3 1 4 7 2 1 1 2 0 TD 10 6 7 13 5 6 6 4 7 1 1 1 1 1 1 1 1 1 1 1 1 1 1 1 1 1 1 | 9.4 7.3 8.4 8.4 6.4 7.1 5.7 3.8 5.7 5.1 7.4 2.8 6.9 3.1 6.1 0.0 TD% 9.5 9.9 5.3 7.2 3.9 4.9 5.3 4.9 5.3 4.9 5.3 | Int 2 0 2 3 3 1 2 2 3 1 4 7 4 2 1 3 2 2 Int 0 1 2 6 2 3 2 2 3 5 1 3 3 3 | Int% 1.9 0.0 1.7 2.5 2.8 0.9 1.9 0.0 2.9 1.7 2.8 1.1 2.8 6.9 6.2 3.1 2.1 9.1 5.4 Int% 0.0 1.5 1.7 4.6 2.1 3.6 2.1 4.4 1.0 3.3 4.5 | 118.7 118.2 116.8 109.6 108.3 105.8 100.3 94.1 89.1 87.7 86.2 85.1 83.4 82.0 72.4 65.9 60.9 58.5 56.6 47.8 Rating 126.4 114.5 109.6 99.9 97.5 90.5 89.7 89.6 87.7 |
| AFC / FOURTH-QUARTER PASS Rank Player, Team 1) Mahomes, K.C. 2) *Tagovailoa, Mia. 3) Watson, Hou. 4) Roethlisberger, Pit. 5) J. Allen, Buf. 6) Tannehill, Ten. 7) *Burrow, Cin. 8) Jackson, Bal. 9) Carr, L.V. 10) Minshew, Jac. 11) Mayfield, Cle. 12) Rivers, Ind. 13) Newton, N.E. 14) *Herbert, LA-C 15) Lock, Den. 16) Fitzpatrick, Mia. 17) Darnold, NY-J 18) Flacco, NY-J 19) Stidham, N.E. 20) *Luton, Jac. AFC / THIRD-DOWN PASSING Rank Player, Team 1) Mahomes, K.C. 2) Minshew, Jac. 3) Carr, L.V. 4) *Herbert, LA-C 5) J. Allen, Buf. 6) Jackson, Bal. 7) Watson, Hou. 8) Roethlisberger, Pit. 9) Rivers, Ind. 10) Tannehill, Ten. 11) *Burrow, Cin. 12) Newton, N.E. 13) Mayfield, Cle. | Att 106 41 119 119 109 113 106 53 105 118 54 109 87 141 101 65 64 48 33 37 LEADERS Att 105 67 120 131 94 83 102 144 114 102 91 | DERS Comp 74 30 89 76 77 74 33 69 75 6 42 36 22 18 21 Comp 68 46 80 84 62 59 91 73 45 55 45 52 | Comp% 69.8 73.2 67.2 74.8 69.7 68.1 69.8 62.3 65.7 59.3 53.7 67.0 64.4 67.4 55.4 64.6 56.3 45.8 54.5 56.8 Comp% 64.8 68.7 66.7 64.1 66.0 60.2 57.8 63.2 64.0 52.9 60.4 67.2 53.6 | Yards 886 303 1076 791 999 732 738 350 632 745 390 772 598 885 724 396 304 230 212 186 Yards 974 507 1136 954 713 582 846 944 887 542 639 400 562 | YPA 8.36 7.39 9.04 6.65 9.17 6.48 6.96 6.02 6.31 7.22 7.08 6.87 6.28 7.17 6.42 5.03 YPA 9.28 7.57 9.47 7.59 7.57 7.28 7.57 9.47 7.59 7.01 8.56 7.79 6.56 7.79 | 10 3 10 7 8 6 2 6 4 3 1 4 7 2 1 1 2 0 TD 10 6 7 13 5 6 4 7 6 7 1 6 7 1 7 1 7 1 8 1 7 1 7 1 7 1 7 1 7 1 7 1 | 9.4 7.3 8.4 8.4 6.4 7.1 5.7 3.8 5.7 5.1 2.8 6.9 3.1 6.9 3.1 6.1 0.0 TD% 9.5 9.9 5.8 9.9 5.3 4.9 5.3 4.9 5.9 5.9 5.9 5.9 5.9 5.9 5.9 5 | Int 2 0 2 3 3 1 2 0 3 2 2 3 1 4 7 4 2 1 3 2 Int 0 1 2 6 2 3 5 1 | Int% 1.9 0.0 1.7 2.5 2.8 0.9 1.9 0.0 2.9 1.7 2.8 1.1 2.8 6.9 6.2 3.1 2.1 9.1 5.4 Int% 0.0 1.5 1.7 4.6 2.1 3.6 2.1 4.4 1.0 3.3 4.5 | 118.7 118.2 116.8 109.6 108.3 105.8 100.3 94.1 89.1 87.7 86.2 85.1 83.4 82.0 72.4 65.9 60.9 58.5 56.6 47.8 Rating 126.4 114.5 109.6 99.9 97.5 89.7 89.6 87.7 89.7 |
| AFC / FOURTH-QUARTER PASS Rank Player, Team 1) Mahomes, K.C. 2) *Tagovailoa, Mia. 3) Watson, Hou. 4) Roethlisberger, Pit. 5) J. Allen, Buf. 6) Tannehill, Ten. 7) *Burrow, Cin. 8) Jackson, Bal. 9) Carr, L.V. 10) Minshew, Jac. 11) Mayfield, Cle. 12) Rivers, Ind. 13) Newton, N.E. 14) *Herbert, LA-C 15) Lock, Den. 16) Fitzpatrick, Mia. 17) Darnold, NY-J 18) Flacco, NY-J 19) Stidham, N.E. 20) *Luton, Jac. AFC / THIRD-DOWN PASSING Rank Player, Team 1) Mahomes, K.C. 2) Minshew, Jac. 3) Carr, L.V. 4) *Herbert, LA-C 5) J. Allen, Buf. 6) Jackson, Bal. 7) Watson, Hou. 8) Roethlisberger, Pit. 9) Rivers, Ind. 10) Tannehill, Ten. 11) *Burrow, Cin. 12) Newton, N.E. | Att 106 41 119 119 109 113 106 53 105 118 54 100 65 64 48 33 37 LEADERS Att 105 67 120 131 94 83 102 144 114 102 91 67 97 | DERS Comp 74 30 89 76 77 74 33 69 70 29 73 56 42 36 22 18 21 Comp 68 46 80 84 62 50 59 91 73 54 55 45 | Comp% 69.8 73.2 67.2 74.8 69.7 68.1 69.8 62.3 65.7 59.3 53.7 67.0 64.4 67.4 55.4 64.6 56.3 45.8 54.5 56.8 Comp% 64.8 68.7 66.7 64.1 66.0 60.2 57.8 63.2 64.0 52.9 60.4 67.2 | Yards 886 303 1076 791 999 732 738 350 632 745 390 772 598 885 724 396 304 230 212 186 Yards 974 507 1136 954 713 582 846 944 887 542 639 400 | YPA 8.36 7.39 9.04 6.65 9.17 6.48 6.96 6.02 6.31 7.22 7.08 6.28 7.17 6.42 5.03 YPA 7.57 9.47 7.28 7.57 9.47 7.28 7.57 9.47 7.28 7.57 9.47 7.28 7.57 9.47 7.28 7.57 9.47 7.28 7.78 7.78 7.78 7.78 7.78 7.78 7.7 | 10 3 10 7 8 6 2 6 4 3 1 4 7 2 1 1 2 0 TD 10 6 7 13 5 6 4 7 6 7 1 6 7 1 7 1 7 1 8 1 7 1 7 1 7 1 7 1 7 1 7 1 | 9.4 7.3 8.4 8.4 6.4 7.1 5.7 3.8 5.7 5.1 7.4 2.8 6.9 3.1 6.1 0.0 TD% 9.5 9.9 5.3 7.2 3.9 4.9 5.3 4.9 5.3 4.9 5.3 | Int 2 0 2 3 3 1 2 2 3 1 4 7 4 2 1 3 2 2 Int 0 1 2 6 2 3 2 3 5 1 3 3 4 | Int% 1.9 0.0 1.7 2.5 2.8 0.9 1.9 0.0 2.9 1.7 3.7 2.8 1.1 2.8 6.2 3.1 2.1 9.1 5.4 Int% 0.0 1.5 1.7 4.6 2.1 3.6 2.1 4.4 1.0 3.3 4.5 4.1 | 118.7 118.2 116.8 109.6 108.3 105.8 100.3 94.1 89.1 87.7 86.2 85.1 83.4 82.0 72.4 65.9 60.9 58.5 56.6 47.8 Rating 126.4 114.5 109.6 99.9 97.5 90.5 89.7 89.6 87.7 89.7 89.7 89.7 89.8 109.9 109.8 109.9 109 |

AFC / LEADING RUSHERS

| Rank | Player, Team | Att | Yards | Avg | Long | TD |
|------|------------------------|-----|-------|-----|------|----|
| 1) | Henry, Ten. | 297 | 1532 | 5.2 | 94t | 14 |
| 2) | *J. Robinson, Jac. | 224 | 1035 | 4.6 | 47 | 7 |
| 3) | Jacobs, L.V. | 219 | 831 | 3.8 | 24 | 9 |
| 4) | Chubb, Cle. | 133 | 799 | 6.0 | 59 | 7 |
| 5) | *Taylor, Ind. | 168 | 759 | 4.5 | 62t | 6 |
| 6) | Gordon, Den. | 162 | 753 | 4.6 | 65 | 6 |
| 7) | Hunt, Cle. | 171 | 739 | 4.3 | 33 | 4 |
| 8) | *Edwards-Helaire, K.C. | 167 | 724 | 4.3 | 31 | 4 |
| 9) | Harris, N.E. | 137 | 691 | 5.0 | 41 | 2 |
| 10) | Jackson, Bal. (QB) | 116 | 669 | 5.8 | 50t | 4 |
| | Conner, Pit. | 155 | 663 | 4.3 | 59 | |
| 12) | Singletary, Buf. | 135 | 576 | 4.3 | 24 | 1 |
| 13) | Gore, NY-J | 150 | 546 | 3.6 | 17 | 1 |
| 14) | Edwards, Bal. | 101 | 487 | 4.8 | 36 | 4 |
| 15) | Gaskin, Mia. | 121 | 477 | 3.9 | 26 | 2 |
| 16) | Lindsay, Den. | 107 | 464 | 4.3 | 55t | 1 |
| 17) | Da. Johnson, Hou. | 113 | 452 | 4.0 | 29 | 4 |
| 18t) | *Dobbins, Bal. | 83 | 451 | 5.4 | 44 | 4 |
| 18t) | Newton, N.E. (QB) | 113 | 451 | 4.0 | 38 | 11 |
| 20) | Mixon, Cin. | 119 | 428 | 3.6 | 34t | 3 |
| 21) | Ekeler, LA-C | 86 | 407 | 4.7 | 15 | 1 |
| 22) | Booker, L.V. | 79 | 384 | 4.9 | 43 | 3 |
| - | Watson, Hou. (QB) | 76 | 369 | 4.9 | 16 | 3 |
| 24) | J. Allen, Buf. (QB) | 93 | 350 | 3.8 | 19 | 6 |
| 25) | *Kelley, LA-C | 109 | 346 | 3.2 | 33 | |
| 26) | *Moss, Buf. | 84 | 335 | 4.0 | 31 | |
| 27) | Wilkins, Ind. | 84 | 308 | 3.7 | 22 | 1 |
| 28) | Hines, Ind. | 74 | 276 | 3.7 | 31 | 3 |
| 29t) | Burkhead, N.E. | 67 | 274 | 4.1 | 18 | 3 |
| 29t) | Snell, Pit. | 84 | 274 | 3.3 | 30 | 3 |

AFC / THIRD-AND-ONE RUSHING LEADERS

| Rank | Player, Team | Att | FD | Pct |
|---|--|-----------------------|-----------------------|--------------------------------------|
| 1t) | Snell, Pit. | 8 | 8 | 100.0 |
| 1t) | Bernard, Cin. | 4 | 4 | 100.0 |
| 1t) | *Burrow, Cin. | 4 | 4 | 100.0 |
| 1t) | Yeldon, Buf. | 4 | 4 | 100.0 |
| 1t) | Chubb, Cle. | 3 | 3 | 100.0 |
| 6) | Newton, N.E. | 12 | 11 | 91.7 |
| 7) | Edwards, Bal. | 9 | 8 | 88.9 |
| 8) | Hunt, Cle. | 7 | 6 | 85.7 |
| | | | | |
| 9) | Henry, Ten. | 13 | 10 | 76.9 |
| | Ballage, NY-J-LA-C | 13 7 | | 76.9 |
| 10t) | | 7 | 5 | |
| 10t) 10t) | Ballage, NY-J-LA-C | 7 | 5 5 | 71.4 |
| 10t) 10t) 10t) | Ballage, NY-J-LA-C Da. Johnson, Hou. | 7 | 5 5 5 | 71.4 71.4 |
| 10t) 10t) 10t) 13) | Ballage, NY-J-LA-C Da. Johnson, Hou. *Moss, Buf. | 7 7 7 | 5 5 5 4 | 71.4 71.4 71.4 |
| 10t) 10t) 10t) 13) 14) | Ballage, NY-J-LA-C Da. Johnson, Hou. *Moss, Buf. Conner, Pit. | 7 7 7 6 | 5 5 5 4 5 | 71.4 71.4 71.4 66.7 |
| 10t) 10t) 10t) 13) 14) 15) | Ballage, NY-J-LA-C Da. Johnson, Hou. *Moss, Buf. Conner, Pit. *J. Robinson, Jac. | 7 7 7 6 8 | 5 5 4 5 6 | 71.4 71.4 71.4 66.7 62.5 |

| AFC | / LEADERS IN RECEPTIONS | | | | | |
|---|---|---|--|---|---|---|
| Rank | Player, Team | | Yards | Avg | Long | TD |
| 1) | Diggs, Buf. | 100 | | 11.7 | | |
| 2) | Allen, LA-C | 99 | 975 | 9.8 | 28 | 8 |
| 3) | Kelce, K.C. (TE) | 90 | 1250 | 13.9 | 45 | 9 |
| 4) | <pre>Kelce, K.C. (TE) Waller, L.V. (TE) Smith-Schuster, Pit.</pre> | 84 | 817 | 9.7 | 38t | 7 |
| | | | 655 | | | |
| | Boyd, Cin. | | 840 | | | |
| | T. Hill, K.C. | 77 | | 15.0 | | |
| | Beasley, Buf. | | 838 | | | |
| | D. Johnson, Pit. | | 694 | | | |
| | *Higgins, Cin. | 58 | | 13.4 | | |
| | Cooks, Hou. | 57 | | 13.8 | | |
| | C. Davis, Ten. | 56 | 835 | 14.9 | 50 | |
| | Parker, Mia. | 56 | | 12.1 | 28 | 4 |
| | Henry, LA-C (TE) | | 548 | | | |
| | Landry, Cle. | | 676 | | | |
| | Fuller, Hou. | | 879 | | | |
| | A. Brown, Ten. | | 837 | | | |
| | Ebron, Pit. (TE) | | 511 | | | |
| | Hines, Ind. (RB) *Claypool, Pit. | 2.T | 401 | 13.3 | | |
| | | 50 47 | 504 504 | 12.6 | | |
| | Renfrow, L.V. Cole, Jac. | 47 | | 12.1 | | |
| | Hilton, Ind. | | 604 | | | 4 |
| | *J. Robinson, Jac. (RB) | 46 | | 7.1 | | |
| | Chark, Jac. | | | 13.1 | | |
| | Gesicki, Mia. (TE) | | | 13.7 | | 6 |
| | Fant, Den. (TE) | | 492 | | | |
| | Patrick, Den. | | 643 | | | |
| | Byrd, N.E. | 42 | 566 | 13.5 | | |
| | Crowder, NY-J | 42 | | 12.1 | | |
| | Meyers, N.E. | 42 | 505 | 12.0 | 33 | 0 |
| | | 4.0 | | | 2.6 | |
| 29t) | *Snenault, Jac. | 42 | 441 | 10.5 | 36 | 2 |
| 29t) | *Shenault, Jac. | 42 | 441 | 10.5 | 36 | 2 |
| AFC | / RECEIVING YARDAGE LEADERS | | | | | |
| AFC Rank | / RECEIVING YARDAGE LEADERS Player, Team | Yards | Rec | Avg 1 | Long ' | TD |
| AFC Rank 1) | / RECEIVING YARDAGE LEADERS Player, Team Kelce, K.C. (TE) | Yards 1250 | Rec 90 | Avg 1 13.9 | Long ' | TD 9 |
| AFC Rank 1) 2) | / RECEIVING YARDAGE LEADERS Player, Team Kelce, K.C. (TE) Diggs, Buf. | Yards 1250 1167 | Rec 90 100 | Avg 1 13.9 11.7 | Long ' 45 49 | TD 9 5 |
| AFC Rank 1) 2) 3) | / RECEIVING YARDAGE LEADERS Player, Team Kelce, K.C. (TE) Diggs, Buf. T. Hill, K.C. | Yards 1250 1167 1158 | Rec 90 100 | Avg 1 13.9 11.7 15.0 | Long ' 45 49 75t | TD 9 5 14 |
| AFC Rank 1) 2) 3) 4) | / RECEIVING YARDAGE LEADERS Player, Team Kelce, K.C. (TE) Diggs, Buf. T. Hill, K.C. Allen, LA-C | Yards 1250 1167 1158 975 | Rec 90 100 77 99 | Avg 113.9 11.7 15.0 9.8 | Long ' 45 49 75t 28 | TD 9 5 14 8 |
| AFC Rank 1) 2) 3) 4) 5) | / RECEIVING YARDAGE LEADERS Player, Team Kelce, K.C. (TE) Diggs, Buf. T. Hill, K.C. Allen, LA-C Fuller, Hou. | Yards 1250 1167 1158 975 879 | Rec 90 100 77 99 53 | Avg 1 13.9 11.7 15.0 9.8 16.6 | Long ' 45 49 75t 28 77t | TD 9 5 14 8 |
| AFC Rank 1) 2) 3) 4) 5) | / RECEIVING YARDAGE LEADERS Player, Team Kelce, K.C. (TE) Diggs, Buf. T. Hill, K.C. Allen, LA-C Fuller, Hou. Boyd, Cin. | Yards 1250 1167 1158 975 879 840 | Rec 90 100 77 99 53 78 | Avg 1 13.9 11.7 15.0 9.8 16.6 10.8 | Long ' 45 49 75t 28 77t 72t | TD 9 5 14 8 8 |
| AFC Rank 1) 2) 3) 4) 5) 6) | / RECEIVING YARDAGE LEADERS Player, Team Kelce, K.C. (TE) Diggs, Buf. T. Hill, K.C. Allen, LA-C Fuller, Hou. Boyd, Cin. Beasley, Buf. | Yards 1250 1167 1158 975 879 840 838 | Rec 90 100 77 99 53 78 71 | Avg 1 13.9 11.7 15.0 9.8 16.6 10.8 | Long ' 45 49 75t 28 77t 72t 35 | TD 9 5 14 8 8 4 4 |
| AFC Rank 1) 2) 3) 4) 5) 6) 7) | / RECEIVING YARDAGE LEADERS Player, Team Kelce, K.C. (TE) Diggs, Buf. T. Hill, K.C. Allen, LA-C Fuller, Hou. Boyd, Cin. Beasley, Buf. A. Brown, Ten. | Yards 1250 1167 1158 975 879 840 838 837 | Rec 90 100 77 99 53 78 71 51 | Avg 113.9 11.7 15.0 9.8 16.6 10.8 11.8 16.4 | Long '45 49 75t 28 77t 72t 35 73t | TD 9 5 14 8 8 4 4 |
| AFC Rank 1) 2) 3) 4) 5) 6) 7) 8) 9) | / RECEIVING YARDAGE LEADERS Player, Team Kelce, K.C. (TE) Diggs, Buf. T. Hill, K.C. Allen, LA-C Fuller, Hou. Boyd, Cin. Beasley, Buf. A. Brown, Ten. C. Davis, Ten. | Yards 1250 1167 1158 975 879 840 838 837 | Rec 90 100 77 99 53 78 71 51 | Avg 113.9 11.7 15.0 9.8 16.6 10.8 11.8 16.4 14.9 | Long '45 49 75t 28 77t 72t 35 73t | TD 9 5 14 8 8 4 4 9 4 |
| AFC Rank 1) 2) 3) 4) 5) 6) 7) 8) 9) | / RECEIVING YARDAGE LEADERS Player, Team Kelce, K.C. (TE) Diggs, Buf. T. Hill, K.C. Allen, LA-C Fuller, Hou. Boyd, Cin. Beasley, Buf. A. Brown, Ten. C. Davis, Ten. | Yards 1250 1167 1158 975 879 840 838 837 835 | Rec 90 100 77 99 53 78 71 51 56 84 | Avg 113.9 11.7 15.0 9.8 16.6 10.8 11.8 16.4 14.9 9.7 | Jong 45 49 75t 28 77t 72t 35 73t 50 38t | TD 9 5 14 8 8 4 4 9 4 7 |
| AFC Rank 1) 2) 3) 4) 5) 6) 7) 8) 9) 10) 11) | / RECEIVING YARDAGE LEADERS Player, Team Kelce, K.C. (TE) Diggs, Buf. T. Hill, K.C. Allen, LA-C Fuller, Hou. Boyd, Cin. Beasley, Buf. A. Brown, Ten. C. Davis, Ten. Waller, L.V. (TE) Cooks, Hou. | Yards 1250 1167 1158 975 879 840 838 837 835 | Rec 90 100 77 99 53 78 71 51 56 84 57 | Avg 113.9 11.7 15.0 9.8 16.6 10.8 11.8 14.9 9.7 | 10ng 145 49 75t 28 77t 72t 35 73t 50 38t 57t | TD 9 5 14 8 8 4 4 9 4 7 3 |
| AFC Rank 1) 2) 3) 4) 5) 6) 7) 8) 9) 10) 11) 12) | / RECEIVING YARDAGE LEADERS Player, Team Kelce, K.C. (TE) Diggs, Buf. T. Hill, K.C. Allen, LA-C Fuller, Hou. Boyd, Cin. Beasley, Buf. A. Brown, Ten. C. Davis, Ten. Waller, L.V. (TE) Cooks, Hou. *Higgins, Cin. | Yards 1250 1167 1158 975 879 840 838 837 835 | Rec 90 100 77 99 53 78 71 51 56 84 57 58 | Avg 113.9 11.7 15.0 9.8 16.6 10.8 11.8 14.9 9.7 13.8 13.4 | A5 49 75t 28 77t 72t 35 73t 50 38t 57t 67 | TD 9 5 14 8 8 4 4 9 4 7 3 5 |
| AFC Rank 1) 2) 3) 4) 5) 6) 7) 8) 9) 10) 11) 12) 13) | / RECEIVING YARDAGE LEADERS Player, Team Kelce, K.C. (TE) Diggs, Buf. T. Hill, K.C. Allen, LA-C Fuller, Hou. Boyd, Cin. Beasley, Buf. A. Brown, Ten. C. Davis, Ten. Waller, L.V. (TE) Cooks, Hou. *Higgins, Cin. D. Johnson, Pit. | Yards 1250 1167 1158 975 879 840 838 837 835 817 784 778 694 | Rec 90 100 77 99 53 78 71 51 56 84 57 58 69 | Avg 113.9 11.7 15.0 9.8 16.6 10.8 11.8 14.9 9.7 13.8 13.4 10.1 | Tong 45 45 49 75t 28 77t 72t 35 73t 50 38t 57t 67 46 | TD 9 5 14 8 8 4 4 9 4 7 3 5 5 |
| AFC Rank 1) 2) 3) 4) 5) 6) 7) 8) 9) 11) 12) 13) 14) | / RECEIVING YARDAGE LEADERS Player, Team Kelce, K.C. (TE) Diggs, Buf. T. Hill, K.C. Allen, LA-C Fuller, Hou. Boyd, Cin. Beasley, Buf. A. Brown, Ten. C. Davis, Ten. Waller, L.V. (TE) Cooks, Hou. *Higgins, Cin. D. Johnson, Pit. Parker, Mia. | Yards 1250 1167 1158 975 879 840 838 837 835 817 784 778 694 677 | Rec 90 100 77 99 53 78 71 51 56 84 57 58 69 56 | Avg 113.9 11.7 15.0 9.8 16.6 10.8 11.8 14.9 9.7 13.8 13.4 10.1 12.1 | Tong 45 49 75t 28 77t 72t 35 73t 50 38t 57t 67 46 28 | TD 9 5 14 8 8 4 4 9 4 7 3 5 5 4 |
| Rank 1) 2) 3) 4) 5) 6) 7) 8) 9) 11) 12) 13) 14) 15) | / RECEIVING YARDAGE LEADERS Player, Team Kelce, K.C. (TE) Diggs, Buf. T. Hill, K.C. Allen, LA-C Fuller, Hou. Boyd, Cin. Beasley, Buf. A. Brown, Ten. C. Davis, Ten. Waller, L.V. (TE) Cooks, Hou. *Higgins, Cin. D. Johnson, Pit. Parker, Mia. Landry, Cle. | Yards 1250 1167 1158 975 879 840 838 837 835 817 784 778 694 677 676 | Rec 90 100 77 99 53 78 71 51 56 84 57 58 69 56 54 | Avg 113.9 11.7 15.0 9.8 16.6 10.8 11.8 14.9 9.7 13.8 13.4 10.1 12.1 12.5 | A5 49 75t 28 77t 72t 35 73t 50 38t 57t 67 46 28 32 | TD 9 5 14 8 8 4 4 9 4 7 3 5 5 4 2 |
| Rank 1) 2) 3) 4) 5) 6) 7) 8) 9) 10) 11) 12) 13) 14) 15) | / RECEIVING YARDAGE LEADERS Player, Team Kelce, K.C. (TE) Diggs, Buf. T. Hill, K.C. Allen, LA-C Fuller, Hou. Boyd, Cin. Beasley, Buf. A. Brown, Ten. C. Davis, Ten. Waller, L.V. (TE) Cooks, Hou. *Higgins, Cin. D. Johnson, Pit. Parker, Mia. Landry, Cle. *Claypool, Pit. | Yards 1250 1167 1158 975 879 840 838 837 835 817 784 778 694 677 676 664 | Rec 90 100 77 99 53 78 71 51 56 84 57 58 69 56 54 50 | Avg 1 13.9 11.7 15.0 9.8 16.6 10.8 11.8 16.4 14.9 9.7 13.8 13.4 10.1 12.1 12.5 13.3 | 38t 57t 67 46 28 38t 57t 67 46 28 32 84t | TD 9 5 14 8 8 4 4 9 4 7 3 5 5 4 2 8 |
| Rank 1) 2) 3) 4) 5) 6) 7) 8) 9) 10) 11) 12) 13) 14) 15) 16) 17) | / RECEIVING YARDAGE LEADERS Player, Team Kelce, K.C. (TE) Diggs, Buf. T. Hill, K.C. Allen, LA-C Fuller, Hou. Boyd, Cin. Beasley, Buf. A. Brown, Ten. C. Davis, Ten. Waller, L.V. (TE) Cooks, Hou. *Higgins, Cin. D. Johnson, Pit. Parker, Mia. Landry, Cle. *Claypool, Pit. Smith-Schuster, Pit. | Yards 1250 1167 1158 975 879 840 838 837 835 817 784 778 694 677 676 664 655 | Rec 90 100 77 99 53 78 71 51 56 84 57 58 69 56 54 50 79 | Avg 1 13.9 11.7 15.0 9.8 16.6 10.8 11.8 16.4 14.9 9.7 13.8 13.4 10.1 12.1 12.5 13.3 8.3 | 35 73t 73t 73t 73t 73t 50 38t 57t 67 46 28 32 84t 31t | TD 9 5 14 8 8 4 4 9 4 7 3 5 5 4 2 8 7 |
| AFC Rank 1) 2) 3) 4) 5) 6) 7) 8) 9) 10) 11) 12) 13) 14) 15) 16) 17) 18) | / RECEIVING YARDAGE LEADERS Player, Team Kelce, K.C. (TE) Diggs, Buf. T. Hill, K.C. Allen, LA-C Fuller, Hou. Boyd, Cin. Beasley, Buf. A. Brown, Ten. C. Davis, Ten. Waller, L.V. (TE) Cooks, Hou. *Higgins, Cin. D. Johnson, Pit. Parker, Mia. Landry, Cle. *Claypool, Pit. Smith-Schuster, Pit. Patrick, Den. | Yards 1250 1167 1158 975 879 840 838 837 835 817 784 778 694 677 676 664 655 643 | Rec 90 100 77 99 53 78 71 51 56 84 57 58 69 56 54 50 79 43 | Avg 1 13.9 11.7 15.0 9.8 16.6 10.8 11.8 16.4 14.9 9.7 13.8 13.4 10.1 12.1 12.5 13.3 8.3 15.0 | 35 75t 28 77t 72t 35 73t 50 38t 57t 67 46 28 32 84t 31t 61 | TD 9 5 1 4 8 8 4 4 9 4 7 3 5 5 4 2 8 7 6 |
| Rank 1) 2) 3) 4) 5) 6) 7) 8) 9) 10) 11) 12) 13) 14) 15) 16) 17) | / RECEIVING YARDAGE LEADERS Player, Team Kelce, K.C. (TE) Diggs, Buf. T. Hill, K.C. Allen, LA-C Fuller, Hou. Boyd, Cin. Beasley, Buf. A. Brown, Ten. C. Davis, Ten. Waller, L.V. (TE) Cooks, Hou. *Higgins, Cin. D. Johnson, Pit. Parker, Mia. Landry, Cle. *Claypool, Pit. Smith-Schuster, Pit. Patrick, Den. *Jeudy, Den. | Yards 1250 1167 1158 975 879 840 838 837 835 817 784 778 694 677 676 664 655 | Rec 90 100 77 99 53 78 71 51 56 84 57 58 69 56 54 50 79 43 40 | Avg 1 13.9 11.7 15.0 9.8 16.6 10.8 11.8 16.4 14.9 9.7 13.8 13.4 10.1 12.1 12.5 13.3 8.3 | 35 73t 73t 73t 73t 73t 50 38t 57t 67 46 28 32 84t 31t | TD 9 5 14 8 8 4 4 9 4 7 3 5 5 4 2 8 7 |
| Rank 1) 2) 3) 4) 5) 6) 7) 8) 9) 10) 11) 12) 13) 14) 15) 16) 17) 18) 19) | / RECEIVING YARDAGE LEADERS Player, Team Kelce, K.C. (TE) Diggs, Buf. T. Hill, K.C. Allen, LA-C Fuller, Hou. Boyd, Cin. Beasley, Buf. A. Brown, Ten. C. Davis, Ten. Waller, L.V. (TE) Cooks, Hou. *Higgins, Cin. D. Johnson, Pit. Parker, Mia. Landry, Cle. *Claypool, Pit. Smith-Schuster, Pit. Patrick, Den. *Jeudy, Den. Agholor, L.V. | Yards 1250 1167 1158 975 879 840 838 837 835 817 784 778 694 677 676 664 655 643 636 | Rec 90 100 77 99 53 78 71 51 56 84 57 58 69 56 54 50 79 43 40 38 | Avg 1 13.9 11.7 15.0 9.8 16.6 10.8 11.8 16.4 14.9 9.7 13.8 13.4 10.1 12.5 13.3 8.3 15.0 15.9 | 35 75t 28 77t 72t 35 73t 50 38t 57t 67 46 28 32 84t 31t 61 48t | TD 9 5 14 8 8 4 4 9 4 7 3 5 5 4 2 8 7 6 2 |
| AFC Rank 1) 2) 3) 4) 5) 6) 7) 8) 9) 10) 11) 12) 13) 14) 15) 16) 17) 18) 19) 20) | / RECEIVING YARDAGE LEADERS Player, Team Kelce, K.C. (TE) Diggs, Buf. T. Hill, K.C. Allen, LA-C Fuller, Hou. Boyd, Cin. Beasley, Buf. A. Brown, Ten. C. Davis, Ten. Waller, L.V. (TE) Cooks, Hou. *Higgins, Cin. D. Johnson, Pit. Parker, Mia. Landry, Cle. *Claypool, Pit. Smith-Schuster, Pit. Patrick, Den. *Jeudy, Den. | Yards 1250 1167 1158 975 879 840 838 837 835 817 784 778 694 677 676 664 655 643 636 | Rec 90 100 77 99 53 78 71 51 56 84 57 58 69 56 54 50 79 43 40 38 46 | Avg 1 13.9 11.7 15.0 9.8 16.6 10.8 11.8 16.4 14.9 9.7 13.8 13.4 10.1 12.5 13.3 8.3 15.0 15.9 16.7 | 35 73t 73t 73t 73t 73t 73t 38t 57t 46 28 32 84t 31t 48t 59t | TD 9 5 14 8 8 4 4 9 4 7 3 5 5 4 2 8 7 6 2 7 |
| AFC Rank 1) 2) 3) 4) 5) 6) 7) 8) 9) 10) 11) 12) 13) 14) 15) 16) 17) 18) 19) 20) 21) | / RECEIVING YARDAGE LEADERS Player, Team Kelce, K.C. (TE) Diggs, Buf. T. Hill, K.C. Allen, LA-C Fuller, Hou. Boyd, Cin. Beasley, Buf. A. Brown, Ten. C. Davis, Ten. Waller, L.V. (TE) Cooks, Hou. *Higgins, Cin. D. Johnson, Pit. Parker, Mia. Landry, Cle. *Claypool, Pit. Smith-Schuster, Pit. Patrick, Den. *Jeudy, Den. Agholor, L.V. Hilton, Ind. | Yards 1250 1167 1158 975 879 840 838 837 835 817 784 778 694 677 676 664 655 643 636 635 604 | Rec 90 100 77 99 53 78 71 51 56 84 57 58 69 56 54 50 79 43 40 38 46 44 | Avg 1 13.9 11.7 15.0 9.8 16.6 10.8 11.8 16.4 14.9 9.7 13.8 13.4 10.1 12.5 13.3 8.3 15.0 15.9 16.7 13.1 | 75t 28 772t 35 73t 50 38t 67 46 28 32 84t 31t 61 48t 50 | TD 9 5 1 4 8 8 4 4 9 4 7 3 5 5 4 2 8 7 6 2 7 4 |
| AFC Rank 1) 2) 3) 4) 5) 6) 7) 8) 9) 10) 11) 12) 13) 14) 15) 16) 17) 18) 19) 20) 21) 22) | / RECEIVING YARDAGE LEADERS Player, Team Kelce, K.C. (TE) Diggs, Buf. T. Hill, K.C. Allen, LA-C Fuller, Hou. Boyd, Cin. Beasley, Buf. A. Brown, Ten. C. Davis, Ten. Waller, L.V. (TE) Cooks, Hou. *Higgins, Cin. D. Johnson, Pit. Parker, Mia. Landry, Cle. *Claypool, Pit. Smith-Schuster, Pit. Patrick, Den. *Jeudy, Den. Agholor, L.V. Hilton, Ind. Gesicki, Mia. (TE) | Yards 1250 1167 1158 975 879 840 838 837 835 817 784 778 694 677 676 664 655 643 636 635 604 602 | Rec 90 100 77 99 53 78 71 51 56 54 50 79 43 40 38 46 44 47 | Avg 1 13.9 11.7 15.0 9.8 16.6 10.8 11.8 14.9 9.7 13.8 13.4 10.1 12.1 12.5 13.3 8.3 15.0 15.9 16.7 13.1 | 38t 57 46 38t 57 46 38t 57 46 38 461 48t 50 70 | TD 9 5 4 8 8 4 4 9 4 7 3 5 5 4 2 8 7 6 2 7 4 6 |
| AFC Rank 1) 2) 3) 4) 5) 6) 7) 8) 9) 10) 11) 12) 13) 14) 15) 16) 17) 18) 19) 20) 21) 22) 23) | / RECEIVING YARDAGE LEADERS Player, Team Kelce, K.C. (TE) Diggs, Buf. T. Hill, K.C. Allen, LA-C Fuller, Hou. Boyd, Cin. Beasley, Buf. A. Brown, Ten. C. Davis, Ten. Waller, L.V. (TE) Cooks, Hou. *Higgins, Cin. D. Johnson, Pit. Parker, Mia. Landry, Cle. *Claypool, Pit. Smith-Schuster, Pit. Patrick, Den. *Jeudy, Den. Agholor, L.V. Hilton, Ind. Gesicki, Mia. (TE) Renfrow, L.V. | Yards 1250 1167 1158 975 879 840 838 837 835 817 784 778 694 677 676 664 655 643 636 635 604 602 594 | Rec 90 100 77 99 53 78 71 51 56 84 57 58 69 56 54 50 79 43 40 38 46 44 47 45 | Avg 1 13.9 11.7 15.0 9.8 16.6 10.8 11.8 16.4 14.9 9.7 13.8 13.4 10.1 12.1 12.5 13.3 8.3 15.0 15.9 16.7 13.7 12.6 | 35 75t 28 77t 28 77t 35 73t 50 38t 57t 67 46 28 32 84t 31t 61 48t 59t 50 70 70 70 70 70 70 70 70 70 7 | TD 9 5 4 8 8 4 4 9 4 7 3 5 5 4 2 8 7 6 2 7 4 6 2 |
| AFC Rank 1) 2) 3) 4) 5) 6) 7) 8) 9) 10) 11) 12) 13) 14) 15) 16) 17) 18) 19) 20) 21) 22) 23) 24) | / RECEIVING YARDAGE LEADERS Player, Team Kelce, K.C. (TE) Diggs, Buf. T. Hill, K.C. Allen, LA-C Fuller, Hou. Boyd, Cin. Beasley, Buf. A. Brown, Ten. C. Davis, Ten. Waller, L.V. (TE) Cooks, Hou. *Higgins, Cin. D. Johnson, Pit. Parker, Mia. Landry, Cle. *Claypool, Pit. Smith-Schuster, Pit. Patrick, Den. *Jeudy, Den. Agholor, L.V. Hilton, Ind. Gesicki, Mia. (TE) Renfrow, L.V. Chark, Jac. | Yards 1250 1167 1158 975 879 840 838 837 835 817 784 778 694 677 676 664 655 643 636 635 604 602 594 591 | Rec 90 100 77 99 53 78 71 51 56 84 57 58 69 56 54 50 79 43 40 38 46 44 47 45 36 | Avg 1 13.9 11.7 15.0 9.8 16.6 10.8 11.8 16.4 14.9 9.7 13.8 13.4 10.1 12.5 13.3 8.3 15.0 15.9 16.7 13.1 13.7 12.6 13.1 | 35 75t 28 77t 28 77t 35 73t 50 38t 57t 67 46 28 32 84t 31t 61 48t 59t 50 70 53 73t | TD 9 5 1 4 8 8 4 4 9 4 7 3 5 5 4 2 8 7 6 2 7 4 6 2 4 |
| Rank 1) 2) 3) 4) 5) 6) 7) 8) 9) 10) 11) 12) 13) 14) 15) 16) 17) 18) 19) 20) 21) 22) 23) 24) 25) | / RECEIVING YARDAGE LEADERS Player, Team Kelce, K.C. (TE) Diggs, Buf. T. Hill, K.C. Allen, LA-C Fuller, Hou. Boyd, Cin. Beasley, Buf. A. Brown, Ten. C. Davis, Ten. Waller, L.V. (TE) Cooks, Hou. *Higgins, Cin. D. Johnson, Pit. Parker, Mia. Landry, Cle. *Claypool, Pit. Smith-Schuster, Pit. Patrick, Den. *Jeudy, Den. Agholor, L.V. Hilton, Ind. Gesicki, Mia. (TE) Renfrow, L.V. Chark, Jac. Williams, LA-C | Yards 1250 1167 1158 975 879 840 838 837 835 817 784 778 694 677 676 664 655 643 636 635 604 602 594 591 572 | Rec 90 100 77 99 53 78 71 51 56 84 57 58 69 56 54 50 79 43 40 38 46 44 47 45 36 47 | Avg 1 13.9 11.7 15.0 9.8 16.6 10.8 11.8 16.4 14.9 9.7 13.8 13.4 10.1 12.5 13.3 8.3 15.0 15.9 16.7 13.1 13.7 12.6 13.1 15.9 | 38t 5746 38t 5746 38t 5746 28 32 84t 31t 48t 59t 50 70 53 73t 64t | TD 9 5 4 8 8 4 4 9 4 7 3 5 5 4 2 8 7 6 2 7 4 6 2 4 4 |
| Rank 1) 2) 3) 4) 5) 6) 7) 8) 9) 10) 11) 12) 13) 14) 15) 16) 17) 18) 19) 20) 21) 22) 23) 24) 25) 26) | / RECEIVING YARDAGE LEADERS Player, Team Kelce, K.C. (TE) Diggs, Buf. T. Hill, K.C. Allen, LA-C Fuller, Hou. Boyd, Cin. Beasley, Buf. A. Brown, Ten. C. Davis, Ten. Waller, L.V. (TE) Cooks, Hou. *Higgins, Cin. D. Johnson, Pit. Parker, Mia. Landry, Cle. *Claypool, Pit. Smith-Schuster, Pit. Patrick, Den. *Jeudy, Den. Agholor, L.V. Hilton, Ind. Gesicki, Mia. (TE) Renfrow, L.V. Chark, Jac. Williams, LA-C Cole, Jac. | Yards 1250 1167 1158 975 879 840 838 837 835 817 784 778 694 677 676 664 655 643 636 635 604 602 594 591 572 571 | Rec 90 100 77 99 53 78 71 51 56 84 57 58 69 56 54 50 79 43 40 38 46 44 47 45 36 47 42 | Avg 1 13.9 11.7 15.0 9.8 16.6 10.8 11.8 16.4 14.9 9.7 13.8 13.4 10.1 12.5 13.3 8.3 15.0 15.9 16.7 13.1 13.7 12.6 13.1 15.9 12.1 | 35 73t 72t 35 73t 57 46 28 32 84t 148t 590 73 4t 51 | TD 9 5 4 8 8 4 4 9 4 7 3 5 5 4 2 8 7 6 2 7 4 6 2 4 4 5 |
| Rank 1) 2) 3) 4) 5) 6) 7) 8) 9) 10) 11) 12) 13) 14) 15) 16) 17) 18) 19) 20) 21) 22) 23) 24) 25) 26) 27) | Player, Team Kelce, K.C. (TE) Diggs, Buf. T. Hill, K.C. Allen, LA-C Fuller, Hou. Boyd, Cin. Beasley, Buf. A. Brown, Ten. C. Davis, Ten. Waller, L.V. (TE) Cooks, Hou. *Higgins, Cin. D. Johnson, Pit. Parker, Mia. Landry, Cle. *Claypool, Pit. Smith-Schuster, Pit. Patrick, Den. *Jeudy, Den. Agholor, L.V. Hilton, Ind. Gesicki, Mia. (TE) Renfrow, L.V. Chark, Jac. Williams, LA-C Cole, Jac. Byrd, N.E. | Yards 1250 1167 1158 975 879 840 838 837 835 817 784 778 694 677 676 664 655 643 636 635 604 602 594 591 572 571 566 | Rec 90 100 77 99 53 78 71 51 56 84 57 58 69 56 54 50 79 43 40 38 46 44 47 45 36 47 42 41 | Avg 1 13.9 11.7 15.0 9.8 16.6 10.8 11.8 16.4 14.9 9.7 13.8 13.4 10.1 12.5 13.3 8.3 15.0 15.9 16.7 13.1 13.7 12.6 13.1 15.9 12.1 13.5 | 38t 50 38t 57 50 38t 57 46 28 32 84t 48t 50 73 61 48t 50 70 51 62 63 64 64 64 64 64 64 64 64 64 64 | TD 9 5 4 8 8 4 4 9 4 7 3 5 5 4 2 8 7 6 2 7 4 6 2 4 4 5 1 |
| Rank 1) 2) 3) 4) 5) 6) 7) 8) 9) 10) 11) 12) 13) 14) 15) 16) 17) 18) 19) 20) 21) 22) 23) 24) 25) 26) 27) 28) | Player, Team Kelce, K.C. (TE) Diggs, Buf. T. Hill, K.C. Allen, LA-C Fuller, Hou. Boyd, Cin. Beasley, Buf. A. Brown, Ten. C. Davis, Ten. Waller, L.V. (TE) Cooks, Hou. *Higgins, Cin. D. Johnson, Pit. Parker, Mia. Landry, Cle. *Claypool, Pit. Smith-Schuster, Pit. Patrick, Den. *Jeudy, Den. Agholor, L.V. Hilton, Ind. Gesicki, Mia. (TE) Renfrow, L.V. Chark, Jac. Williams, LA-C Cole, Jac. Byrd, N.E. M. Brown, Bal. | Yards 1250 1167 1158 975 879 840 838 837 835 817 784 778 694 677 676 664 655 643 636 635 604 602 594 591 572 571 566 555 | Rec 90 100 77 99 53 78 71 51 56 84 57 58 69 56 54 50 79 43 40 38 46 44 47 45 36 47 42 41 55 | Avg 1 13.9 11.7 15.0 9.8 16.6 10.8 11.8 16.4 14.9 9.7 13.8 13.4 10.1 12.5 13.3 8.3 15.0 15.9 16.7 13.1 13.7 12.6 13.1 15.9 12.1 13.5 13.5 | 38t 50 38t 50 38t 57 46 28 32 31t 48t 50 70 53 73t 42t 70t | TD 9 5 4 8 8 4 4 9 4 7 3 5 5 4 2 8 7 6 2 7 4 6 2 4 4 5 1 4 |

AFC / THIRD-DOWN RECEIVING LEADERS

| APC . | / INTED-DOMN RECEIVING | DEADERS | | | | |
|-------|------------------------|---------|-------|-------|-------|----|
| Rank | Player, Team | Rec | Yards | Avg L | ong I | 'D |
| 1) | Allen, LA-C | 32 | 336 | 10.5 | 28 | 6 |
| 2) | Smith-Schuster, Pit. | 26 | 212 | 8.2 | 21 | 3 |
| 3) | Waller, L.V. (TE) | 24 | 281 | 11.7 | 29 | 0 |
| 4) | Diggs, Buf. | 22 | 232 | 10.5 | 23 | 1 |
| 5) | Kelce, K.C. (TE) | 20 | 316 | 15.8 | 44 | 2 |
| 6) | Boyd, Cin. | 19 | 264 | | | 3 |
| 7) | *Claypool, Pit. | 17 | 267 | 15.7 | 35t | 2 |
| 8t) | T. Hill, K.C. | 16 | 251 | 15.7 | 44t | 4 |
| 8t) | D. Johnson, Pit. | 16 | 154 | 9.6 | 20 | 1 |
| 10t) | Renfrow, L.V. | 15 | 246 | 16.4 | 53 | 1 |
| 10t) | Crowder, NY-J | 15 | 199 | 13.3 | 69t | 3 |
| 10t) | Ebron, Pit. (TE) | 15 | 153 | 10.2 | 22 | 1 |
| 10t) | Henry, LA-C (TE) | 15 | 133 | 8.9 | 18 | 2 |
| | Firkser, Ten. (TE) | 15 | | 7.2 | 14 | 0 |
| 15t) | Williams, LA-C | 14 | 268 | 19.1 | 64t | 2 |
| 15t) | Hilton, Ind. | 14 | 168 | 12.0 | 21t | 2 |
| 15t) | Meyers, N.E. | 14 | 120 | 8.6 | 19 | 0 |
| 18t) | Patrick, Den. | 13 | 215 | 16.5 | 40 | 2 |
| 18t) | Andrews, Bal. (TE) | 13 | 198 | 15.2 | 30 | 3 |
| 18t) | Green, Cin. | 13 | 143 | 11.0 | 22 | 1 |
| 18t) | Beasley, Buf. | 13 | 141 | 10.8 | 23 | 1 |
| 18t) | Fant, Den. (TE) | 13 | 140 | 10.8 | 37 | 0 |
| 18t) | Landry, Cle. | 13 | 138 | 10.6 | 20 | 0 |
| 18t) | *Shenault, Jac. | 13 | 129 | 9.9 | 36 | 0 |
| 18t) | Eifert, Jac. (TE) | 13 | 113 | 8.7 | 19t | 1 |
| 26t) | Fuller, Hou. | 12 | 195 | 16.3 | 77t | 2 |
| 26t) | *Pittman, Ind. | 12 | 145 | 12.1 | 30 | 0 |
| 28t) | Agholor, L.V. | 11 | 200 | 18.2 | 45t | 2 |
| 28t) | *Jeudy, Den. | 11 | 174 | 15.8 | 43 | 1 |
| 28t) | Cole, Jac. | 11 | 145 | 13.2 | 51 | 3 |
| 28t) | Parker, Mia. | 11 | 122 | 11.1 | 23 | 2 |
| | Snead, Bal. | 11 | 108 | 9.8 | 19t | 1 |
| 200) | | | | | | |

WEEK 14 / THROUGH SUNDAY, DECEMBER 13, 2020

| AFC / | ' LEADING | SCORERS. | NONKICKERS |
|-------|-----------|----------|------------|

| Rank | Player, Team | TD | Rush | Rec | Ret | X2 | Pts |
|------|---------------------------|----|------|-----|-----|----|-----|
| 1) | T. Hill, K.C. (WR) | 16 | 2 | 14 | 0 | 0 | 96 |
| 2) | Henry, Ten. (RB) | 14 | 14 | 0 | 0 | 0 | 84 |
| 3) | Newton, N.E. (QB) | 11 | 11 | 0 | 0 | 0 | 66 |
| 4t) | A. Brown, Ten. (WR) | 10 | 0 | 9 | 1 | 0 | 60 |
| 4t) | *Claypool, Pit. (WR) | 10 | 2 | 8 | 0 | 0 | 60 |
| 6) | *J. Robinson, Jac. (RB) | 9 | 7 | 2 | 0 | 1 | 56 |
| 7t) | Jacobs, L.V. (RB) | 9 | 9 | 0 | 0 | 0 | 54 |
| 7t) | Kelce, K.C. (TE) | 9 | 0 | 9 | 0 | 0 | 54 |
| 9) | Allen, LA-C (WR) | 8 | 0 | 8 | 0 | 1 | 50 |
| 10t) | Fuller, Hou. (WR) | 8 | 0 | 8 | 0 | 0 | 48 |
| 10t) | Hunt, Cle. (RB) | 8 | 4 | 4 | 0 | 0 | 48 |
| 10t) | J. Smith, Ten. (TE) | 8 | 1 | 7 | 0 | 0 | 48 |
| 13t) | Hines, Ind. (RB) | 7 | 3 | 4 | 0 | 1 | 44 |
| 13t) | Smith-Schuster, Pit. (WR) | 7 | 0 | 7 | 0 | 1 | 44 |
| 15t) | Agholor, L.V. (WR) | 7 | 0 | 7 | 0 | 0 | 42 |
| 15t) | J. Allen, Buf. (QB) | 7 | 6 | 1 | 0 | 0 | 42 |
| 15t) | Chubb, Cle. (RB) | 7 | 7 | 0 | 0 | 0 | 42 |
| 15t) | Gordon, Den. (RB) | 7 | 6 | 1 | 0 | 0 | 42 |
| 15t) | *Taylor, Ind. (RB) | 7 | 6 | 1 | 0 | 0 | 42 |
| 15t) | Waller, L.V. (TE) | 7 | 0 | 7 | 0 | 0 | 42 |
| 21t) | Andrews, Bal. (TE) | 6 | 0 | 6 | 0 | 0 | 36 |
| 21t) | Burkhead, N.E. (RB) | 6 | 3 | 3 | 0 | 0 | 36 |
| 21t) | Cole, Jac. (WR) | 6 | 0 | 5 | 1 | 0 | 36 |
| 21t) | *Davis, Buf. (WR) | 6 | 0 | 6 | 0 | 0 | 36 |
| 21t) | Gesicki, Mia. (TE) | 6 | 0 | 6 | 0 | 0 | 36 |
| 21t) | Patrick, Den. (WR) | 6 | 0 | 6 | 0 | 0 | 36 |
| | | | | | | | |

| AFC | / LEADING SCORERS, KICKERS | | | | | |
|------|----------------------------|-------|-------|-------|------|-----|
| Rank | Player, Team | PAT | FG | Pct | Long | Pts |
| 1) | Sanders, Mia. | 30/30 | 30/32 | .938 | 56 | 120 |
| 2t) | *Blankenship, Ind. | 35/37 | 27/30 | .900 | 44 | 116 |
| 2t) | Carlson, L.V. | 38/39 | 26/28 | .929 | 54 | 116 |
| 4) | *Bass, Buf. | 38/40 | 25/31 | .806 | 58 | 113 |
| 5) | Butker, K.C. | 40/46 | 23/25 | .920 | 58 | 109 |
| 6) | Tucker, Bal. | 35/35 | 21/23 | .913 | 55 | 98 |
| 7) | Gostkowski, Ten. | 39/41 | 17/25 | .680 | 55 | 90 |
| 8t) | Fairbairn, Hou. | 29/31 | 20/24 | .833 | 54 | 89 |
| 8t) | Folk, N.E. | 26/28 | 21/23 | .913 | 51 | 89 |
| 10t) | Bullock, Cin. | 24/25 | 21/26 | .808 | 55 | 87 |
| 10t) | McManus, Den. | 21/24 | 22/24 | .917 | 58 | 87 |
| 12) | Boswell, Pit. | 32/36 | 18/19 | .947 | 59 | 86 |
| 13) | Badgley, LA-C | 28/31 | 19/26 | .731 | 53 | 85 |
| 14) | Parkey, Cle. | 33/34 | 17/19 | .895 | 46 | 84 |
| 15) | *Sloman, LA-R-Ten. | 18/21 | 8/11 | .727 | 42 | 42 |
| 16) | Ficken, NY-J | 8/10 | 9/10 | .900 | 54 | 35 |
| 17) | Castillo, NY-J | 6/ 7 | 8/13 | .615 | 55 | 30 |
| 18) | Rosas, Jac. | 3/ 3 | 7/10 | .700 | 54 | 24 |
| 19) | Lambo, Jac. | 8/10 | 5/5 | 1.000 | 59 | 23 |
| 20) | McLaughlin, MinJac. | 3/4 | 4/5 | .800 | 52 | 15 |
| 21) | Wright, Pit. | 2/ 2 | 1/ 1 | 1.000 | 37 | 5 |
| 22) | Brown, Jac. | 1/ 1 | 1/ 2 | .500 | 31 | 4 |
| 23) | Hauschka, Jac. | 2/ 2 | 0/2 | .000 | | 2 |
| 24t) | Seibert, CleCin. | 1/ 2 | 0/1 | .000 | | 1 |
| 24t) | *B. Wright, Jac. | 1/ 2 | 0/ 0 | | | 1 |

AFC / TOUCHBACKS ON KICKOFFS

| Rank | Player, Team | TB |
|------|--------------------|----|
| 1) | Butker, K.C. | 59 |
| 2) | Sanders, Mia. | 51 |
| 3) | *Bass, Buf. | 50 |
| 4) | Gostkowski, Ten. | 47 |
| 5) | Tucker, Bal. | 46 |
| 6t) | Carlson, L.V. | 45 |
| 6t) | McManus, Den. | 45 |
| 8) | Bullock, Cin. | 43 |
| 9) | Long, LA-C | 42 |
| 10) | Boswell, Pit. | 40 |
| 11t) | Bailey, N.E. | 36 |
| 11t) | Fairbairn, Hou. | 36 |
| 13) | Parkey, Cle. | 34 |
| 14) | Sanchez, Ind. | 29 |
| 15) | Cooke, Jac. | 25 |
| 16) | *Sloman, LA-R-Ten. | 22 |
| 17) | *Mann, NY-J | 16 |
| 18) | Ficken, NY-J | 13 |
| 19) | *Blankenship, Ind. | 11 |
| 20) | Rosas, Jac. | 7 |
| 21) | Lambo, Jac. | 2 |
| 22) | Wright, Pit. | 1 |
| | | |

AFC / MOST YARDS FROM SCRIMMAGE

| | | | Total | Rus | shing | 3 | Receiving | | | |
|------|-----------------------------|-------|---------|------|-------|-----|-----------|-------|-----|------|
| Rank | Player, Team | Yards | Att+Rec | Avg | Yards | Att | Avg | Yards | Rec | Avg |
| 1) | Henry, Ten. (RB) | 1641 | 314 | 5.2 | 1532 | | 5.2 | 109 | 17 | 6.4 |
| 2) | *J. Robinson, Jac. (RB) | 1361 | 270 | 5.0 | 1035 | 224 | 4.6 | 326 | 46 | 7.1 |
| 3) | T. Hill, K.C. (WR) | 1280 | 89 | 14.4 | 122 | 12 | 10.2 | 1158 | 77 | 15.0 |
| 4) | Kelce, K.C. (TE) | 1250 | 90 | 13.9 | 0 | 0 | | 1250 | 90 | 13.9 |
| 5) | Diggs, Buf. (WR) | 1168 | 101 | 11.6 | 1 | 1 | 1.0 | 1167 | 100 | 11.7 |
| 6) | *Taylor, Ind. (RB) | 1045 | 199 | 5.3 | 759 | 168 | 4.5 | 286 | 31 | 9.2 |
| 7) | Jacobs, L.V. (RB) | 1031 | 249 | 4.1 | 831 | 219 | 3.8 | 200 | 30 | 6.7 |
| 8) | *Edwards-Helaire, K.C. (RB) | 1017 | 202 | 5.0 | 724 | 167 | 4.3 | 293 | 35 | 8.4 |
| 9) | Allen, LA-C (WR) | 975 | 99 | 9.8 | 0 | 0 | | 975 | 99 | 9.8 |
| 10) | Hunt, Cle. (RB) | 914 | 196 | 4.7 | 739 | 171 | 4.3 | 175 | 25 | 7.0 |
| 11) | Fuller, Hou. (WR) | 879 | 54 | 16.3 | 0 | 1 | 0.0 | 879 | 53 | 16.6 |
| 12) | Boyd, Cin. (WR) | 878 | 82 | 10.7 | 38 | 4 | 9.5 | 840 | 78 | 10.8 |
| 13t) | Chubb, Cle. (RB) | 874 | 140 | 6.2 | 799 | 133 | 6.0 | 75 | 7 | 10.7 |
| 13t) | Gordon, Den. (RB) | 874 | 186 | 4.7 | 753 | 162 | 4.6 | 121 | 24 | 5.0 |
| 15) | Beasley, Buf. (WR) | 838 | 71 | 11.8 | 0 | 0 | | 838 | 71 | 11.8 |
| 16) | A. Brown, Ten. (WR) | 837 | 51 | 16.4 | 0 | 0 | | 837 | 51 | 16.4 |
| 17) | C. Davis, Ten. (WR) | 835 | 56 | 14.9 | 0 | 0 | | 835 | 56 | 14.9 |
| 18) | Waller, L.V. (TE) | 817 | 84 | 9.7 | 0 | 0 | | 817 | 84 | 9.7 |
| 19) | Conner, Pit. (RB) | 808 | 180 | 4.5 | 663 | 155 | 4.3 | 145 | 25 | 5.8 |
| 20) | Singletary, Buf. (RB) | 807 | 167 | 4.8 | 576 | 135 | 4.3 | 231 | 32 | 7.2 |
| 21) | *Higgins, Cin. (WR) | 806 | 63 | 12.8 | 28 | 5 | 5.6 | 778 | 58 | 13.4 |
| 22) | Cooks, Hou. (WR) | 784 | 57 | 13.8 | 0 | 0 | | 784 | 57 | 13.8 |
| 23) | Harris, N.E. (RB) | 743 | 142 | 5.2 | | 137 | 5.0 | 52 | 5 | 10.4 |
| 24) | Ekeler, LA-C (RB) | 735 | 127 | 5.8 | 407 | 86 | 4.7 | 328 | 41 | 8.0 |
| 25) | Gaskin, Mia. (RB) | 726 | 153 | 4.7 | 477 | 121 | 3.9 | 249 | 32 | 7.8 |
| 26) | D. Johnson, Pit. (WR) | 707 | 71 | 10.0 | 13 | 2 | 6.5 | 694 | 69 | 10.1 |
| 27) | *Claypool, Pit. (WR) | 686 | 59 | 11.6 | 22 | 9 | 2.4 | 664 | 50 | 13.3 |
| 28) | Landry, Cle. (WR) | 683 | 57 | 12.0 | 7 | 3 | 2.3 | 676 | 54 | 12.5 |
| 29t) | Hines, Ind. (RB) | 677 | 125 | 5.4 | 276 | 74 | 3.7 | 401 | 51 | 7.9 |
| 29t) | Parker, Mia. (WR) | 677 | 56 | 12.1 | 0 | 0 | | 677 | 56 | 12.1 |

AFC / LEADERS IN FIRST DOWNS Rank Player, Team Rush Rec Tot

| Rank | Player, Team | Rush | Rec | Tot |
|------|-----------------------------|------|-----|-----|
| 1) | Henry, Ten. (RB) | 75 | 4 | 79 |
| 2) | Kelce, K.C. (TE) | 0 | 67 | 67 |
| 3) | *J. Robinson, Jac. (RB) | 51 | 14 | 65 |
| 4) | Allen, LA-C (WR) | 0 | 60 | 60 |
| 5) | *Taylor, Ind. (RB) | 46 | 12 | 58 |
| 6t) | T. Hill, K.C. (WR) | 5 | 50 | 55 |
| 6t) | Jacobs, L.V. (RB) | 48 | 7 | |
| 8) | Diggs, Buf. (WR) | 0 | 53 | 53 |
| 9t) | Hunt, Cle. (RB) | 38 | 13 | 51 |
| 9t) | Waller, L.V. (TE) | 0 | 51 | 51 |
| 11) | *Edwards-Helaire, K.C. (RB) | 36 | 12 | 48 |
| 12t) | Beasley, Buf. (WR) | 0 | 47 | 47 |
| 12t) | Newton, N.E. (QB) | 46 | 1 | 47 |
| 14) | *Higgins, Cin. (WR) | 1 | 44 | 45 |
| 15t) | Boyd, Cin. (WR) | 1 | 43 | 44 |
| 15t) | Conner, Pit. (RB) | 37 | 7 | 44 |
| 17t) | Chubb, Cle. (RB) | 39 | 4 | 43 |
| 17t) | C. Davis, Ten. (WR) | 0 | 43 | 43 |
| 19) | Singletary, Buf. (RB) | 36 | 6 | 42 |
| 20t) | A. Brown, Ten. (WR) | 0 | 39 | 39 |
| 20t) | Gordon, Den. (RB) | 34 | 5 | 39 |
| 20t) | Hines, Ind. (RB) | 18 | 21 | 39 |
| 20t) | Parker, Mia. (WR) | 0 | 39 | 39 |
| 24t) | Fuller, Hou. (WR) | 0 | 38 | 38 |
| 24t) | D. Johnson, Pit. (WR) | 0 | 38 | 38 |
| 24t) | Landry, Cle. (WR) | 2 | 36 | 38 |
| 27t) | Ekeler, LA-C (RB) | 22 | 15 | 37 |
| 27t) | Smith-Schuster, Pit. (WR) | 0 | 37 | 37 |
| 29t) | *Claypool, Pit. (WR) | 4 | 32 | 36 |
| 29t) | Cooks, Hou. (WR) | 0 | 36 | 36 |
| 29t) | Jackson, Bal. (QB) | 36 | 0 | 36 |
| 29+1 | De Tehmen Hen (DD) | 26 | 10 | 26 |
| 200) | Da. Johnson, Hou. (RB) | 20 | 10 | 36 |

AFC / LEADING PUNTERS

| | | | | | | | | | | Opp | Ret | In | Net |
|------|--------------------|----|-------|----|------|----|-----|-----|----|-----|-----|----|------|
| Rank | Player, Team | No | Yards | Lg | Avg | TB | Blk | Dwn | OB | Ret | Yds | 20 | Avg |
| 1) | Bojorquez, Buf. | 34 | 1692 | 72 | 49.8 | 6 | 0 | 3 | 6 | 13 | 121 | 13 | 42.7 |
| 2) | Bailey, N.E. | 40 | 1951 | 71 | 48.8 | 3 | 0 | 10 | 4 | 8 | 46 | 23 | 46.1 |
| 3) | Cooke, Jac. | 49 | 2334 | 67 | 47.6 | 5 | 0 | 13 | 6 | 17 | 108 | 18 | 43.4 |
| 4) | Huber, Cin. | 56 | 2652 | 70 | 47.4 | 6 | 0 | 12 | 2 | 24 | 141 | 17 | 42.7 |
| 5) | Long, LA-C | 49 | 2318 | 63 | 47.3 | 3 | 3 | 3 | 4 | 32 | 502 | 9 | 33.8 |
| 6) | Martin, Den. | 52 | 2457 | 69 | 47.3 | 3 | 1 | 3 | 11 | 23 | 198 | 15 | 41.5 |
| 7) | Anger, Hou. | 47 | 2188 | 67 | 46.6 | 5 | 0 | 4 | 4 | 17 | 108 | 14 | 42.1 |
| 8) | *T. Townsend, K.C. | 40 | 1849 | 67 | 46.2 | 6 | 0 | 3 | 6 | 13 | 93 | 14 | 40.9 |
| 9) | Koch, Bal. | 45 | 2028 | 59 | 45.1 | 1 | 0 | 5 | 7 | 15 | 71 | 20 | 43.0 |
| 10) | Berry, Pit. | 42 | 1878 | 62 | 44.7 | 2 | 0 | 4 | 6 | 14 | 158 | 17 | 40.0 |
| 11) | *Mann, NY-J | 65 | 2904 | 60 | 44.7 | 5 | 0 | 7 | 8 | 30 | 332 | 13 | 38.0 |
| 12) | Haack, Mia. | 55 | 2449 | 63 | 44.5 | 2 | 0 | 12 | 4 | 16 | 136 | 22 | 41.3 |
| 13) | Gillan, Cle. | 37 | 1643 | 59 | 44.4 | 1 | 0 | 3 | 3 | 20 | 193 | 11 | 38.6 |
| 14) | Cole, L.V. | 34 | 1497 | 63 | 44.0 | 1 | 0 | 5 | 5 | 10 | 84 | 16 | 41.0 |

AFC / LEADING PUNTERS, NET AVERAGE

| AL C | / HEADING TONIERD, NET P | 7 4 1717 | 1011 | | | | | | | | | | |
|------|--------------------------|----------|-------|----|------|----|-----|-----|----|-----|-----|----|------|
| | | | | | | | | | | Opp | Ret | In | Net |
| Rank | Player, Team | No | Yards | Lg | Avg | TB | Blk | Dwn | OB | Ret | Yds | 20 | Avg |
| 1) | Bailey, N.E. | 40 | 1951 | 71 | 48.8 | 3 | 0 | 10 | 4 | 8 | 46 | 23 | 46.1 |
| 2) | Cooke, Jac. | 49 | 2334 | 67 | 47.6 | 5 | 0 | 13 | 6 | 17 | 108 | 18 | 43.4 |
| 3) | Koch, Bal. | 45 | 2028 | 59 | 45.1 | 1 | 0 | 5 | 7 | 15 | 71 | 20 | 43.0 |
| 4) | Huber, Cin. | 56 | 2652 | 70 | 47.4 | 6 | 0 | 12 | 2 | 24 | 141 | 17 | 42.7 |
| 5) | Bojorquez, Buf. | 34 | 1692 | 72 | 49.8 | 6 | 0 | 3 | 6 | 13 | 121 | 13 | 42.7 |
| 6) | Anger, Hou. | 47 | 2188 | 67 | 46.6 | 5 | 0 | 4 | 4 | 17 | 108 | 14 | 42.1 |
| 7) | Martin, Den. | 52 | 2457 | 69 | 47.3 | 3 | 1 | 3 | 11 | 23 | 198 | 15 | 41.5 |
| 8) | Haack, Mia. | 55 | 2449 | 63 | 44.5 | 2 | 0 | 12 | 4 | 16 | 136 | 22 | 41.3 |
| 9) | Cole, L.V. | 34 | 1497 | 63 | 44.0 | 1 | 0 | 5 | 5 | 10 | 84 | 16 | 41.0 |
| 10) | *T. Townsend, K.C. | 40 | 1849 | 67 | 46.2 | 6 | 0 | 3 | 6 | 13 | 93 | 14 | 40.9 |
| 11) | Berry, Pit. | 42 | 1878 | 62 | 44.7 | 2 | 0 | 4 | 6 | 14 | 158 | 17 | 40.0 |
| 12) | Gillan, Cle. | 37 | 1643 | 59 | 44.4 | 1 | 0 | 3 | 3 | 20 | 193 | 11 | 38.6 |
| 13) | *Mann, NY-J | 65 | 2904 | 60 | 44.7 | 5 | 0 | 7 | 8 | 30 | 332 | 13 | 38.0 |
| 14) | Long, LA-C | 49 | 2318 | 63 | 47.3 | 3 | 3 | 3 | 4 | 32 | 502 | 9 | 33.8 |
| | | | | | | | | | | | | | |

AFC / PUNT RETURN LEADERS

| Rank | Player, Team | Ret | FC | Yards | Avg | Long | TD |
|------|----------------|-----|----|-------|------|------|----|
| 1) | Roberts, Buf. | 22 | 12 | 254 | 11.5 | 38 | 0 |
| 2) | Grant, Mia. | 28 | 7 | 323 | 11.5 | 88t | 1 |
| 3) | McCloud, Pit. | 23 | 16 | 263 | 11.4 | 57 | 0 |
| 4) | Erickson, Cin. | 18 | 15 | 182 | 10.1 | 29 | 0 |
| 5) | Raymond, Ten. | 23 | 10 | 208 | 9.0 | 40 | 0 |
| 6) | Hines, Ind. | 22 | 8 | 184 | 8.4 | 21 | 0 |
| 7) | *Proche, Bal. | 21 | 16 | 175 | 8.3 | 17 | 0 |
| • | • | 21 | 16 | 175 | 8.3 | 17 | 0 |

AFC / KICKOFF RETURN LEADERS

| , | | | | | | |
|------|----------------------|-----|-------|------|------|----|
| Rank | Player, Team | Ret | Yards | Avg | Long | TD |
| 1) | *Rodgers, Ind. | 23 | 673 | 29.3 | 101t | 1 |
| 2) | *Duvernay, Bal. | 16 | 468 | 29.3 | 93t | 1 |
| 3) | Roberts, Buf. | 28 | 810 | 28.9 | 60 | 0 |
| 4) | B. Wilson, Cin. | 21 | 571 | 27.2 | 103t | 1 |
| 5) | Olszewski, N.E. | 17 | 397 | 23.4 | 33 | 0 |
| 6) | McCloud, Pit. | 21 | 487 | 23.2 | 49 | 0 |
| 7) | *Peoples-Jones, Cle. | 17 | 368 | 21.6 | 33 | 0 |
| 8) | *Reed, LA-C | 21 | 435 | 20.7 | 46 | 0 |

| AFC | / LEADERS IN INTERCEPTIONS | | | | | |
|------|----------------------------|-----|-------|------|------|----|
| Rank | Player, Team | Int | Yards | Avg | Long | TD |
| 1) | X. Howard, Mia. | 9 | 71 | 7.9 | 29 | 0 |
| 2) | J. Jackson, N.E. | 7 | 58 | 8.3 | 30 | 0 |
| 3) | Mathieu, K.C. | 6 | 70 | 11.7 | 25t | 1 |
| 4t) | Simmons, Den. | 4 | 83 | 20.8 | 46 | 0 |
| 4t) | Fitzpatrick, Pit. | 4 | 77 | 19.3 | 37 | 1 |
| 4t) | K. Moore, Ind. | 4 | 45 | 11.3 | 29t | 1 |
| 7t) | Butler, Ten. | 3 | 108 | 36.0 | 68 | 0 |
| 7t) | Heath, L.V. | 3 | 89 | 29.7 | 47 | 0 |
| 7t) | M. Davis, LA-C | 3 | 86 | 28.7 | 78t | 1 |
| 7t) | Sorensen, K.C. | 3 | 67 | 22.3 | 50t | 1 |
| 7t) | Desir, NY-J-Bal. | 3 | 58 | 19.3 | 35t | 1 |
| 7t) | White, Buf. | 3 | 28 | 9.3 | 28 | 0 |
| 7t) | Peters, Bal. | 3 | 17 | 5.7 | 12 | 0 |
| 7t) | Bates, Cin. | 3 | 12 | 4.0 | 12 | 0 |
| 7t) | Hooker, Ten. | 3 | 9 | 3.0 | 6 | 0 |

| <u>/t)</u> | Hooker, Ten. | 3 | 9 |
|------------|--|-------|---|
| . = 0 | / | | |
| | / LEADERS IN SACKS Player, Team | Sacks | |
| 1) | T. Watt, Pit. (LB) | 12.0 | |
| 2) | Garrett, Cle. (DE) | 10.5 | |
| | Dupree, Pit. (LB) | 8.0 | |
| | Ogbah, Mia. (DE) | 8.0 | |
| | Tuitt, Pit. (DE) | 8.0 | |
| | Bosa, LA-C (DE) | 7.5 | |
| 6t) | Chubb Den (I.B) | 7.5 | |
| 6t) | Chubb, Den. (LB) Houston, Ind. (DE) | 7.5 | |
| 9t) | Jones, K.C. (DT) | 6.5 | |
| | Reed, Den. (LB) | 6.5 | |
| | Autry, Ind. (DE) | 6.0 | |
| | Crosby, L.V. (DE) | 6.0 | |
| | Ngakoue, MinBal. (DE) | 6.0 | |
| | Van Noy, Mia. (LB) | 6.0 | |
| | Williams, NY-J (DT) | 6.0 | |
| | Baker, Mia. (LB) | 5.0 | |
| 16t) | Clark, K.C. (DE) | 5.0 | |
| 16t) | Klein, Buf. (LB) | 5.0 | |
| | Vernon, Cle. (DE) | 5.0 | |
| | Watt, Hou. (DE) | 5.0 | |
| | Buckner, Ind. (DT) | 4.5 | |
| | Hughes, Buf. (DE) | 4.5 | |
| | Landry, Ten. (LB) | 4.5 | |
| | Lawson, Cin. (DE) | 4.5 | |
| 21t) | Nwosu, LA-C (LB) | 4.5 | |
| 21t) | Smoot, Jac. (DE) | 4.5 | |
| 21t) | Walker, Den. (DE) | 4.5 | |
| 28t) | Addison, Buf. (DE) | 4.0 | |
| 28t) | Campbell, Bal. (DE) | 4.0 | |
| 28t) | D. Jones, Den. (DE) | 4.0 | |
| | Judon, Bal. (LB) | 4.0 | |
| 28t) | Lawson, Mia. (LB) | 4.0 | |
| | Mercilus, Hou. (LB) | 4.0 | |
| | Clayborn, Cle. (DE) | 3.5 | |
| | Lewis, Ind. (DE) | 3.5 | |
| | Richardson, Cle. (DT) | | |
| 34t) | Winovich, N.E. (DE) | 3.5 | |
| | | | |
| | | | |

| ank | Player, Team | TotF | Rec Off | ERec I | DefRec |
|---|--|---|---|--|---|
| .) | Lock, Den. | | 5 | 5 | 0 |
|) | *Burrow, Cin. | | 4 | 4 | 0 |
| | Clark, Bal. | | 3 | 1 | 2 |
| | *Herbert, LA-C | | 3 | 3 | 0 |
| | J. Jackson, N.E. | | 3 | 1 | 2 |
| | Jackson, Bal. | | 3 | 3 | 0 |
| | Bell, Cin. | | 2 | 0 | 2 |
| | Conner, Pit. | | 2 | 2 | 0 |
| | Je. Davis, Mia. | | 2 | 2 | 0 |
| | Fort, Bal. | | 2 | 0 | 2 |
| | Garrett, Cle. | | 2 | 0 | 2 |
| | Harris, N.E. | | 2 | 2 | 0 |
| | | | 2 | 2 | 0 |
| | Hunt, Cle. | | 2 | 1 | 1 |
| t) t) | *Igbinoghene, Mia. | | 2 | 2 | 0 |
| - | Ingram, Bal. | | 2 | | |
| t) | Jack, Jac. | | | 0 | 2 |
| | Joseph, Cle. | | 2 | 0 | 2 |
| | Leonard, Ind. | | 2 | 0 | 2 |
| | Levine, Bal. | | 2 | 0 | 2 |
| | Mahomes, K.C. | | 2 | 2 | 0 |
| | Mayfield, Cle. | | 2 | 2 | 0 |
| t) | Newton, N.E. | | 2 | 2 | 0 |
| t) | Niemann, K.C. | | 2 | 0 | 2 |
| t) | Norman, Buf. | | 2 | 0 | 2 |
| t) | Peters, Bal. | | 2 | 0 | 2 |
| t) | *Queen, Bal. | | 2 | 0 | 2 |
| t) | Roethlisberger, Pit. | | 2 | 2 | 0 |
| | Simmons, Ten. | | 2 | 0 | 2 |
| t) | Smith-Schuster, Pit. | | 2 | 2 | 0 |
| t) | Snell, Pit. | | 2 | 1 | 1 |
| t) | Tannehill, Ten. | | 2 | 2 | 0 |
| t) | Van Noy, Mia. | | 2 | 0 | 2 |
| t) | Vigil, LA-C | | 2 | 0 | 2 |
| t) | Watson, Hou. | | 2 | 2 | 0 |
| t) | White, Buf. | | 2 | 0 | 2 |
| t) | Williams, Pit. | | 2 | 0 | 2 |
| ank | Plaver, Team | RIES Ret | Yards | Ava | Long TI |
| .) | Player, Team Lock, Den. *Burrow, Cin. | | Yards 0 0 | 0.0 | Long TI 0 (|
| | - | Ret 5 | 0 | _ | 0 (|
| .) | Lock, Den. *Burrow, Cin. *Herbert, LA-C | Ret 5 4 | 0 0 | 0.0 | 0 (|
| t) (t) | Lock, Den. *Burrow, Cin. *Herbert, LA-C Jackson, Bal. | Ret 5 4 3 | 0 0 0 | 0.0 | 0 (|
| t) t) t) | Lock, Den. *Burrow, Cin. *Herbert, LA-C Jackson, Bal. Conner, Pit. | Ret 5 4 3 3 2 | 0 0 0 0 | 0.0 0.0 0.0 0.0 | 0 (0 (0 (0 (|
| t) t) t) t) | Lock, Den. *Burrow, Cin. *Herbert, LA-C Jackson, Bal. Conner, Pit. Je. Davis, Mia. | Ret 5 4 3 3 2 2 | 0 0 0 0 0 | 0.0 0.0 0.0 0.0 | O (0 O (0 O (0 O (0 |
|) t) t) t) t) | Lock, Den. *Burrow, Cin. *Herbert, LA-C Jackson, Bal. Conner, Pit. Je. Davis, Mia. Harris, N.E. | Ret 5 4 3 3 2 2 2 | 0 0 0 0 0 | 0.0 0.0 0.0 0.0 0.0 | 0 (0 (0 (0 (0 (0 (|
| t) t) t) t) t) t) | Lock, Den. *Burrow, Cin. *Herbert, LA-C Jackson, Bal. Conner, Pit. Je. Davis, Mia. Harris, N.E. Hunt, Cle. | Ret 5 4 3 3 2 2 2 2 2 2 | 0 0 0 0 0 0 | 0.0 0.0 0.0 0.0 0.0 0.0 | 0 (0 (0 (0 (0 (0 (0 (|
| () (t) (t) (t) (t) (t) (t) | Lock, Den. *Burrow, Cin. *Herbert, LA-C Jackson, Bal. Conner, Pit. Je. Davis, Mia. Harris, N.E. Hunt, Cle. Ingram, Bal. | Ret 5 4 3 3 2 2 2 2 2 2 2 | 0 0 0 0 0 0 0 | 0.0 0.0 0.0 0.0 0.0 0.0 0.0 | 0 (0 0 (0 0 (0 0 (0 0 (0 0 (0 |
|) t) t) t) t) t) t) | Lock, Den. *Burrow, Cin. *Herbert, LA-C Jackson, Bal. Conner, Pit. Je. Davis, Mia. Harris, N.E. Hunt, Cle. Ingram, Bal. Mahomes, K.C. | Ret 5 4 3 3 2 2 2 2 2 2 2 2 2 2 | 0 0 0 0 0 0 0 | 0.0 0.0 0.0 0.0 0.0 0.0 0.0 | 0 (0 (0 (0 (0 (0 (0 (0 (0 (0 (0 (0 (0 (0 |
|) t) t) t) t) t) t) t) | Lock, Den. *Burrow, Cin. *Herbert, LA-C Jackson, Bal. Conner, Pit. Je. Davis, Mia. Harris, N.E. Hunt, Cle. Ingram, Bal. Mahomes, K.C. Mayfield, Cle. | Ret 5 4 3 3 2 2 2 2 2 2 2 2 2 2 | 0 0 0 0 0 0 0 0 | 0.0 0.0 0.0 0.0 0.0 0.0 0.0 0.0 | 0 (0 (0 (0 (0 (0 (0 (0 (0 (0 (0 (0 (0 (0 |
|) t) t) t) t) t) t) t) | Lock, Den. *Burrow, Cin. *Herbert, LA-C Jackson, Bal. Conner, Pit. Je. Davis, Mia. Harris, N.E. Hunt, Cle. Ingram, Bal. Mahomes, K.C. Mayfield, Cle. Newton, N.E. | Ret 5 4 3 3 2 2 2 2 2 2 2 2 2 2 2 2 | 0 0 0 0 0 0 0 0 | 0.0 0.0 0.0 0.0 0.0 0.0 0.0 0.0 0.0 | |
|)) t) t) t) t) t) t) t) t) t) t) t) t) | Lock, Den. *Burrow, Cin. *Herbert, LA-C Jackson, Bal. Conner, Pit. Je. Davis, Mia. Harris, N.E. Hunt, Cle. Ingram, Bal. Mahomes, K.C. Mayfield, Cle. Newton, N.E. Roethlisberger, Pit. | Ret 5 4 3 3 2 2 2 2 2 2 2 2 2 2 2 2 2 2 2 2 2 | 0 0 0 0 0 0 0 0 0 | 0.0 0.0 0.0 0.0 0.0 0.0 0.0 0.0 0.0 | |
|)))tttttttttttt | Lock, Den. *Burrow, Cin. *Herbert, LA-C Jackson, Bal. Conner, Pit. Je. Davis, Mia. Harris, N.E. Hunt, Cle. Ingram, Bal. Mahomes, K.C. Mayfield, Cle. Newton, N.E. Roethlisberger, Pit. Smith-Schuster, Pit. | Ret 5 4 3 3 2 2 2 2 2 2 2 2 2 2 2 2 2 2 2 2 2 | 0 0 0 0 0 0 0 0 0 | 0.0 0.0 0.0 0.0 0.0 0.0 0.0 0.0 0.0 0.0 | |
|)))ttttttttttttttt | Lock, Den. *Burrow, Cin. *Herbert, LA-C Jackson, Bal. Conner, Pit. Je. Davis, Mia. Harris, N.E. Hunt, Cle. Ingram, Bal. Mahomes, K.C. Mayfield, Cle. Newton, N.E. Roethlisberger, Pit. Smith-Schuster, Pit. Tannehill, Ten. | Ret 5 4 3 3 2 2 2 2 2 2 2 2 2 2 2 2 2 2 2 2 2 | 0 0 0 0 0 0 0 0 0 0 | 0.0 0.0 0.0 0.0 0.0 0.0 0.0 0.0 0.0 0.0 | |
|)))tttttttttttttt | Lock, Den. *Burrow, Cin. *Herbert, LA-C Jackson, Bal. Conner, Pit. Je. Davis, Mia. Harris, N.E. Hunt, Cle. Ingram, Bal. Mahomes, K.C. Mayfield, Cle. Newton, N.E. Roethlisberger, Pit. Smith-Schuster, Pit. | Ret 5 4 3 3 2 2 2 2 2 2 2 2 2 2 2 2 2 2 2 2 2 | 0 0 0 0 0 0 0 0 0 | 0.0 0.0 0.0 0.0 0.0 0.0 0.0 0.0 0.0 0.0 | |
|)))ttttttttttttttttt | Lock, Den. *Burrow, Cin. *Herbert, LA-C Jackson, Bal. Conner, Pit. Je. Davis, Mia. Harris, N.E. Hunt, Cle. Ingram, Bal. Mahomes, K.C. Mayfield, Cle. Newton, N.E. Roethlisberger, Pit. Smith-Schuster, Pit. Tannehill, Ten. | Ret 5 4 3 3 2 2 2 2 2 2 2 2 2 2 2 2 2 2 2 2 2 | 0 0 0 0 0 0 0 0 0 0 | 0.0 0.0 0.0 0.0 0.0 0.0 0.0 0.0 0.0 0.0 | |
|))) tttttttttttttttttttttttttttttttt | Lock, Den. *Burrow, Cin. *Herbert, LA-C Jackson, Bal. Conner, Pit. Je. Davis, Mia. Harris, N.E. Hunt, Cle. Ingram, Bal. Mahomes, K.C. Mayfield, Cle. Newton, N.E. Roethlisberger, Pit. Smith-Schuster, Pit. Tannehill, Ten. Watson, Hou. | Ret 5 4 3 3 2 2 2 2 2 2 2 2 2 2 2 2 2 2 2 2 2 | | 0.0 0.0 0.0 0.0 0.0 0.0 0.0 0.0 0.0 0.0 | |
|))) tt)) tt)) tt)) tt)) tt)) tt)) tt)) tt)) tt)) tt)) tt)) tt)) tt)) tt)) tt) ttt)) tt) ttt) tt) Lock, Den. *Burrow, Cin. *Herbert, LA-C Jackson, Bal. Conner, Pit. Je. Davis, Mia. Harris, N.E. Hunt, Cle. Ingram, Bal. Mahomes, K.C. Mayfield, Cle. Newton, N.E. Roethlisberger, Pit. Smith-Schuster, Pit. Tannehill, Ten. Watson, Hou. / DEFENSIVE FUMBLE RECOVE | Ret 5 4 3 3 2 2 2 2 2 2 2 2 2 2 2 2 2 2 2 2 2 | 0 0 0 0 0 0 0 0 0 0 0 0 0 0 0 0 7 | 0.0 0.0 0.0 0.0 0.0 0.0 0.0 0.0 0.0 0.0 | 0 (0 (0 (0 (0 (0 (0 (0 (0 (0 (|
|))) tt) tt) tt) tt) tt) ttt) ttt) tt | Lock, Den. *Burrow, Cin. *Herbert, LA-C Jackson, Bal. Conner, Pit. Je. Davis, Mia. Harris, N.E. Hunt, Cle. Ingram, Bal. Mahomes, K.C. Mayfield, Cle. Newton, N.E. Roethlisberger, Pit. Smith-Schuster, Pit. Tannehill, Ten. Watson, Hou. / DEFENSIVE FUMBLE RECOVE Player, Team Clark, Bal. | Ret 5 4 3 3 2 2 2 2 2 2 2 2 2 2 2 2 2 2 2 2 2 | 0 0 0 0 0 0 0 0 0 0 0 0 0 7 7 8 7 | 0.0 0.0 0.0 0.0 0.0 0.0 0.0 0.0 0.0 0.0 | 0 0 0 0 0 0 0 0 0 0 0 0 0 0 0 0 0 0 0 |
|))) tt) tt) tt) tt) tt) ttt) ttt) FC ank tt) | Lock, Den. *Burrow, Cin. *Herbert, LA-C Jackson, Bal. Conner, Pit. Je. Davis, Mia. Harris, N.E. Hunt, Cle. Ingram, Bal. Mahomes, K.C. Mayfield, Cle. Newton, N.E. Roethlisberger, Pit. Smith-Schuster, Pit. Tannehill, Ten. Watson, Hou. / DEFENSIVE FUMBLE RECOVE Player, Team Clark, Bal. Bell, Cin. | Ret 5 4 3 3 2 2 2 2 2 2 2 2 2 2 2 2 2 2 2 2 2 | 0 0 0 0 0 0 0 0 0 0 0 0 0 0 0 0 0 0 0 | 0.0 0.0 0.0 0.0 0.0 0.0 0.0 0.0 0.0 0.0 | 0 (0 (0 (0 (0 (0 (0 (0 (0 (0 (0 (0 (0 (0 |
|)) tt))) tt))))) tt)))) tt))) t)) tt)) tt)) tt))) tt))) tt))) tt))) tt))) tt))) tt))) tt)) | Lock, Den. *Burrow, Cin. *Herbert, LA-C Jackson, Bal. Conner, Pit. Je. Davis, Mia. Harris, N.E. Hunt, Cle. Ingram, Bal. Mahomes, K.C. Mayfield, Cle. Newton, N.E. Roethlisberger, Pit. Smith-Schuster, Pit. Tannehill, Ten. Watson, Hou. / DEFENSIVE FUMBLE RECOVE Player, Team Clark, Bal. Bell, Cin. *Queen, Bal. | Ret 5 4 3 3 2 2 2 2 2 2 2 2 2 2 2 2 2 2 2 2 2 | 0 0 0 0 0 0 0 0 0 0 0 0 0 0 0 0 0 0 0 | 0.0 0.0 0.0 0.0 0.0 0.0 0.0 0.0 0.0 0.0 | 0 (0 (0 (0 (0 (0 (0 (0 (0 (0 (0 (0 (0 (0 |
|)) tttttttttttttttt | Lock, Den. *Burrow, Cin. *Herbert, LA-C Jackson, Bal. Conner, Pit. Je. Davis, Mia. Harris, N.E. Hunt, Cle. Ingram, Bal. Mahomes, K.C. Mayfield, Cle. Newton, N.E. Roethlisberger, Pit. Smith-Schuster, Pit. Tannehill, Ten. Watson, Hou. / DEFENSIVE FUMBLE RECOVE Player, Team Clark, Bal. Bell, Cin. *Queen, Bal. Vigil, LA-C | Ret 5 4 3 3 2 2 2 2 2 2 2 2 2 2 2 2 2 2 2 2 2 | 0 0 0 0 0 0 0 0 0 0 0 0 0 0 0 0 0 0 0 | 0.0 0.0 0.0 0.0 0.0 0.0 0.0 0.0 0.0 0.0 | 0 (0 (0 (0 (0 (0 (0 (0 (0 (0 (0 (0 (0 (0 |
|)) ttttttttttttttttttttttttttttttttttt | Lock, Den. *Burrow, Cin. *Herbert, LA-C Jackson, Bal. Conner, Pit. Je. Davis, Mia. Harris, N.E. Hunt, Cle. Ingram, Bal. Mahomes, K.C. Mayfield, Cle. Newton, N.E. Roethlisberger, Pit. Smith-Schuster, Pit. Tannehill, Ten. Watson, Hou. / DEFENSIVE FUMBLE RECOVE Player, Team Clark, Bal. Bell, Cin. *Queen, Bal. Vigil, LA-C Van Noy, Mia. | Ret 5 4 3 3 2 2 2 2 2 2 2 2 2 2 2 2 2 2 2 2 2 | 0 0 0 0 0 0 0 0 0 0 0 0 0 0 0 0 0 0 0 | 0.0 0.0 0.0 0.0 0.0 0.0 0.0 0.0 0.0 0.0 | 0 (0 (0 (0 (0 (0 (0 (0 (0 (0 (0 (0 (0 (0 |
|)) ttttttttttttt | Lock, Den. *Burrow, Cin. *Herbert, LA-C Jackson, Bal. Conner, Pit. Je. Davis, Mia. Harris, N.E. Hunt, Cle. Ingram, Bal. Mahomes, K.C. Mayfield, Cle. Newton, N.E. Roethlisberger, Pit. Smith-Schuster, Pit. Tannehill, Ten. Watson, Hou. / DEFENSIVE FUMBLE RECOVE Player, Team Clark, Bal. Bell, Cin. *Queen, Bal. Vigil, LA-C Van Noy, Mia. Fort, Bal. | Ret 5 4 3 3 2 2 2 2 2 2 2 2 2 2 2 2 2 2 2 2 2 | 0 0 0 0 0 0 0 0 0 0 0 0 0 0 0 0 0 0 0 | 0.0 0.0 0.0 0.0 0.0 0.0 0.0 0.0 0.0 0.0 | 0 (0 (0 (0 (0 (0 (0 (0 (0 (0 (0 (0 (0 (0 |
|)) ttttttttttttt | Lock, Den. *Burrow, Cin. *Herbert, LA-C Jackson, Bal. Conner, Pit. Je. Davis, Mia. Harris, N.E. Hunt, Cle. Ingram, Bal. Mahomes, K.C. Mayfield, Cle. Newton, N.E. Roethlisberger, Pit. Smith-Schuster, Pit. Tannehill, Ten. Watson, Hou. / DEFENSIVE FUMBLE RECOVE Player, Team Clark, Bal. Bell, Cin. *Queen, Bal. Vigil, LA-C Van Noy, Mia. Fort, Bal. Jack, Jac. | Ret 5 4 3 3 2 2 2 2 2 2 2 2 2 2 2 2 2 2 2 2 2 | 0 0 0 0 0 0 0 0 0 0 0 0 0 0 0 0 0 0 0 | 0.0 0.0 0.0 0.0 0.0 0.0 0.0 0.0 0.0 0.0 | 0 (0 (0 (0 (0 (0 (0 (0 (0 (0 (0 (0 (0 (0 |
|)))t)))))))))))))))))))))))))))))))))) | Lock, Den. *Burrow, Cin. *Herbert, LA-C Jackson, Bal. Conner, Pit. Je. Davis, Mia. Harris, N.E. Hunt, Cle. Ingram, Bal. Mahomes, K.C. Mayfield, Cle. Newton, N.E. Roethlisberger, Pit. Smith-Schuster, Pit. Tannehill, Ten. Watson, Hou. / DEFENSIVE FUMBLE RECOVE Player, Team Clark, Bal. Bell, Cin. *Queen, Bal. Vigil, LA-C Van Noy, Mia. Fort, Bal. Jack, Jac. Norman, Buf. | Ret 5 4 3 3 2 2 2 2 2 2 2 2 2 2 2 2 2 2 2 2 2 | 0 0 0 0 0 0 0 0 0 0 0 0 0 0 0 0 0 0 0 | 0.0 0.0 0.0 0.0 0.0 0.0 0.0 0.0 | 0 (0 (0 (0 (0 (0 (0 (0 (0 (0 (0 (0 (0 (0 |
|)))ttttttttttttt | Lock, Den. *Burrow, Cin. *Herbert, LA-C Jackson, Bal. Conner, Pit. Je. Davis, Mia. Harris, N.E. Hunt, Cle. Ingram, Bal. Mahomes, K.C. Mayfield, Cle. Newton, N.E. Roethlisberger, Pit. Smith-Schuster, Pit. Tannehill, Ten. Watson, Hou. / DEFENSIVE FUMBLE RECOVE Player, Team Clark, Bal. Bell, Cin. *Queen, Bal. Vigil, LA-C Van Noy, Mia. Fort, Bal. Jack, Jac. Norman, Buf. Leonard, Ind. | Ret 5 4 3 3 2 2 2 2 2 2 2 2 2 2 2 2 2 2 2 2 2 | 0 0 0 0 0 0 0 0 0 0 0 0 0 0 0 0 0 0 0 | 0.0 0.0 0.0 0.0 0.0 0.0 0.0 0.0 0.0 0.0 | 0 (0 (0 (0 (0 (0 (0 (0 (0 (0 (0 (0 (0 (0 |
|)))tttttttttttttt | Lock, Den. *Burrow, Cin. *Herbert, LA-C Jackson, Bal. Conner, Pit. Je. Davis, Mia. Harris, N.E. Hunt, Cle. Ingram, Bal. Mahomes, K.C. Mayfield, Cle. Newton, N.E. Roethlisberger, Pit. Smith-Schuster, Pit. Tannehill, Ten. Watson, Hou. / DEFENSIVE FUMBLE RECOVE Player, Team Clark, Bal. Bell, Cin. *Queen, Bal. Vigil, LA-C Van Noy, Mia. Fort, Bal. Jack, Jac. Norman, Buf. Leonard, Ind. Levine, Bal. | Ret 5 4 3 3 2 2 2 2 2 2 2 2 2 2 2 2 2 2 2 2 2 | 0 0 0 0 0 0 0 0 0 0 0 0 0 0 0 0 0 0 0 | 0.0 0.0 0.0 0.0 0.0 0.0 0.0 0.0 | 0 (0 0 0 0 0 0 0 0 0 0 0 0 0 0 0 0 0 0 |
|)) ttttttttttt | Lock, Den. *Burrow, Cin. *Herbert, LA-C Jackson, Bal. Conner, Pit. Je. Davis, Mia. Harris, N.E. Hunt, Cle. Ingram, Bal. Mahomes, K.C. Mayfield, Cle. Newton, N.E. Roethlisberger, Pit. Smith-Schuster, Pit. Tannehill, Ten. Watson, Hou. / DEFENSIVE FUMBLE RECOVE Player, Team Clark, Bal. Bell, Cin. *Queen, Bal. Vigil, LA-C Van Noy, Mia. Fort, Bal. Jack, Jac. Norman, Buf. Leonard, Ind. Levine, Bal. Garrett, Cle. | Ret 5 4 3 3 2 2 2 2 2 2 2 2 2 2 2 2 2 2 2 2 2 | 0 0 0 0 0 0 0 0 0 0 0 0 0 0 0 0 0 0 0 | 0.0 0.0 0.0 0.0 0.0 0.0 0.0 0.0 | 0 (0 (0 (0 (0 (0 (0 (0 (0 (0 (0 (0 (0 (0 |
|)) ttttttttttt | Lock, Den. *Burrow, Cin. *Herbert, LA-C Jackson, Bal. Conner, Pit. Je. Davis, Mia. Harris, N.E. Hunt, Cle. Ingram, Bal. Mahomes, K.C. Mayfield, Cle. Newton, N.E. Roethlisberger, Pit. Tannehill, Ten. Watson, Hou. / DEFENSIVE FUMBLE RECOVE Player, Team Clark, Bal. Bell, Cin. *Queen, Bal. Vigil, LA-C Van Noy, Mia. Fort, Bal. Jack, Jac. Norman, Buf. Leonard, Ind. Levine, Bal. Garrett, Cle. J. Jackson, N.E. | Ret 5 4 3 3 2 2 2 2 2 2 2 2 2 2 2 2 2 2 2 2 2 | 0 0 0 0 0 0 0 0 0 0 0 0 0 0 0 0 0 0 0 | 0.0 0.0 0.0 0.0 0.0 0.0 0.0 0.0 | 0 (0 (0 (0 (0 (0 (0 (0 (0 (0 (0 (0 (0 (0 |
|)) tttttttttt | Lock, Den. *Burrow, Cin. *Herbert, LA-C Jackson, Bal. Conner, Pit. Je. Davis, Mia. Harris, N.E. Hunt, Cle. Ingram, Bal. Mahomes, K.C. Mayfield, Cle. Newton, N.E. Roethlisberger, Pit. Tannehill, Ten. Watson, Hou. / DEFENSIVE FUMBLE RECOVE Player, Team Clark, Bal. Bell, Cin. *Queen, Bal. Vigil, LA-C Van Noy, Mia. Fort, Bal. Jack, Jac. Norman, Buf. Leonard, Ind. Levine, Bal. Garrett, Cle. J. Jackson, N.E. Joseph, Cle. | Ret 5 4 3 3 2 2 2 2 2 2 2 2 2 2 2 2 2 2 2 2 2 | 0 0 0 0 0 0 0 0 0 0 0 0 0 0 0 0 0 0 0 | 0.0 0.0 0.0 0.0 0.0 0.0 0.0 0.0 | 0 (0 (0 (0 (0 (0 (0 (0 (0 (0 (0 (0 (0 (0 |
|)) ttttttttttt | Lock, Den. *Burrow, Cin. *Herbert, LA-C Jackson, Bal. Conner, Pit. Je. Davis, Mia. Harris, N.E. Hunt, Cle. Ingram, Bal. Mahomes, K.C. Mayfield, Cle. Newton, N.E. Roethlisberger, Pit. Tannehill, Ten. Watson, Hou. / DEFENSIVE FUMBLE RECOVE Player, Team Clark, Bal. Bell, Cin. *Queen, Bal. Vigil, LA-C Van Noy, Mia. Fort, Bal. Jack, Jac. Norman, Buf. Leonard, Ind. Levine, Bal. Garrett, Cle. J. Jackson, N.E. Joseph, Cle. Niemann, K.C. | Ret 5 4 3 3 2 2 2 2 2 2 2 2 2 2 2 2 2 2 2 2 2 | 0 0 0 0 0 0 0 0 0 0 0 0 0 0 0 0 0 0 0 | 0.0 0.0 0.0 0.0 0.0 0.0 0.0 0.0 | DO () () () () () () () () () (|
|)) tttttttttttt | Lock, Den. *Burrow, Cin. *Herbert, LA-C Jackson, Bal. Conner, Pit. Je. Davis, Mia. Harris, N.E. Hunt, Cle. Ingram, Bal. Mahomes, K.C. Mayfield, Cle. Newton, N.E. Roethlisberger, Pit. Smith-Schuster, Pit. Tannehill, Ten. Watson, Hou. / DEFENSIVE FUMBLE RECOVE Player, Team Clark, Bal. Bell, Cin. *Queen, Bal. Vigil, LA-C Van Noy, Mia. Fort, Bal. Jack, Jac. Norman, Buf. Leonard, Ind. Levine, Bal. Garrett, Cle. J. Jackson, N.E. Joseph, Cle. Niemann, K.C. Simmons, Ten. | Ret 5 4 3 3 2 2 2 2 2 2 2 2 2 2 2 2 2 2 2 2 2 | 0 0 0 0 0 0 0 0 0 0 0 0 0 0 0 0 0 0 0 | 0.0 0.0 0.0 0.0 0.0 0.0 0.0 0.0 | DO () () () () () () () () () (|
|)) ttttttttttt | Lock, Den. *Burrow, Cin. *Herbert, LA-C Jackson, Bal. Conner, Pit. Je. Davis, Mia. Harris, N.E. Hunt, Cle. Ingram, Bal. Mahomes, K.C. Mayfield, Cle. Newton, N.E. Roethlisberger, Pit. Smith-Schuster, Pit. Tannehill, Ten. Watson, Hou. / DEFENSIVE FUMBLE RECOVE Player, Team Clark, Bal. Bell, Cin. *Queen, Bal. Vigil, LA-C Van Noy, Mia. Fort, Bal. Jack, Jac. Norman, Buf. Leonard, Ind. Levine, Bal. Garrett, Cle. J. Jackson, N.E. Joseph, Cle. Niemann, K.C. Simmons, Ten. Williams, Pit. | Ret 5 4 3 3 2 2 2 2 2 2 2 2 2 2 2 2 2 2 2 2 2 | 0 0 0 0 0 0 0 0 0 0 0 0 0 0 0 0 0 0 0 | 0.0 0.0 0.0 0.0 0.0 0.0 0.0 0.0 | DO () () () () () () () () () (|
|)) tttttttttttt \mathbf{F} atttttttttttttttttttttttttttttttttttt | Lock, Den. *Burrow, Cin. *Herbert, LA-C Jackson, Bal. Conner, Pit. Je. Davis, Mia. Harris, N.E. Hunt, Cle. Ingram, Bal. Mahomes, K.C. Mayfield, Cle. Newton, N.E. Roethlisberger, Pit. Smith-Schuster, Pit. Tannehill, Ten. Watson, Hou. / DEFENSIVE FUMBLE RECOVE Player, Team Clark, Bal. Bell, Cin. *Queen, Bal. Vigil, LA-C Van Noy, Mia. Fort, Bal. Jack, Jac. Norman, Buf. Leonard, Ind. Levine, Bal. Garrett, Cle. J. Jackson, N.E. Joseph, Cle. Niemann, K.C. Simmons, Ten. | Ret 5 4 3 3 2 2 2 2 2 2 2 2 2 2 2 2 2 2 2 2 2 | 0 0 0 0 0 0 0 0 0 0 0 0 0 0 0 0 0 0 0 | 0.0 0.0 0.0 0.0 0.0 0.0 0.0 0.0 | DO () () () () () () () () () (|

| NFC / LEADING PASSERS | | | | | | | | | | |
|--|--|---|---|--|--|---|---|---|---|---|
| D1 | 7 t t | | ct wa | Av | _ | Pct | T | T L | | Rating |
| Player, Team | Att Cor | | mp Yds .6 3685 | | n TD | | Long | | | Points |
| Rodgers, G.B. Brees, N.O. | | | .6 3685 .5 2196 | | 3 39 7 18 | 6.0 | 78t) 52t | 4 3 | | 119.7 110.0 |
| Wilson, Sea. | | | .4 3685 | | 6 36 | 7.8 | | 12 | | 109.0 |
| Cousins, Min. | | | .5 3298 | | 4 27 | 6.8 | | 12 | | 102.7 |
| Prescott, Dal. | | | .0 1856 | | | 4.1 | | 4 | 1.8 | 99.6 |
| Brady, T.B. | | | .8 3496 | | 3 30 | | 50 | 11 | 2.2 | 96.3 |
| Bridgewater, Car. | | | .7 3102 | | 4 14 | | 1 75t | 8 | 2.0 | 96.1 |
| Stafford, Det. | 462 29 | 5 63 | .9 3522 | 7.6 | 2 22 | 4.8 | 3 73 | 9 | 1.9 | 94.8 |
| K. Murray, Ariz | 461 30 | 9 67. | .0 3231 | 7.0 | 1 23 | 5.0 | 80t | 10 | 2.2 | 94.7 |
| Trubisky, Chi. | | | .8 1336 | | 1 13 | 6.5 | | 5 | 2.5 | 94.5 |
| Goff, LA-R | | | .2 3509 | | 9 18 | 3.8 | | 11 | 2.3 | 92.7 |
| Ryan, Atl. | | | .7 3660 | | | 3.8 | | 11 | 2.2 | 89.3 |
| Mullens, S.F. | | | .5 2218 | | 5 10 | | 49 | 10 | 3.4 | 85.7 |
| Dalton, Dal. | | | .5 1340 | | | 4.0 | | 6 | 2.7 | 83.9 |
| Foles, Chi. | | | .0 1852 | | 5 10 | 3.2 | | 8 | 2.6 | 81.0 |
| Smith, Was. | | | .4 1420 | | | | 68t | 6 | 2.7 | |
| Jones, NY-G | | | .6 2462 .4 2620 | | 5 8 0 16 | | 53 59 | 9 15 | 2.4 | |
| Wentz, Phi. | 43/ 2: | DI 5/. | .4 2020 | 6.0 | 0 16 | 3./ | 59 | 12 | 3.4 | 72.8 |
| NFC / LEADING PASSERS, R | ANKS | | | | | | | | | |
| | | | ct | Av | _ | Pct | _ | _ | | Rating |
| Player, Team | Att Cor | _ | - | | n TD | | Long | | | Points |
| Rodgers, G.B. | 7 5 | | 4 1t | | 1 | 1 | | 2t | 1 | 1 |
| Brees, N.O. | 13 12 | | 1 13 | 9 | 8t | 5 | | 1 | 2 | 2 |
| Wilson, Sea. | 4 1 | | 3 1t 7 7 | . 4 | | 2 | | 16t | 13 16 | 3 |
| Cousins, Min. | 10 9 | | | | | 3 | | 16t | 16 | 4 |
| Prescott, Dal. Brady, T.B. | 16 15 2 3 | | 6 14 3 6 | 11 | 15t 3 | 9 6 | | 2t 13t | 3 8 | 5 6 |
| Bridgewater, Car. | 9 8 | | 2 9 | 6 | 11 | 14t | | 7t | 5 | 7 |
| Stafford, Det. | | 7 14 | | 7 | 6 | 8 | | 9t | 4 | <u>8</u> |
| K. Murray, Ariz | 6 6 | | 8 8 | 12 | 5 | 7 | | 11t | 6 | 9 |
| Trubisky, Chi. | 18 18 | | | | 12 | 4 | | 4 | 11 | 10 |
| Goff, LA-R | | | 5 5 | 8 | 8t | 12 | | 13t | 9 | 11 |
| Ryan, Atl. | | 16 | | 10 | 7 | 11 | | 13t | 7 | 12 |
| Mullens, S.F. | 14 14 | | | | 13t | 14t | _ | 11t | 18 | 13 |
| Dalton, Dal. | | 5t 13 | | | 15t | 10 | | 5t | 14 | 14 |
| Foles, Chi. | 12 13 | | | | 13t | 16 | | 7t | 12 | 15 |
| Smith, Was. | 17 16 | | 9 16 | | 19t | 18 | | 5t | 15 | 16 |
| Jones, NY-G | 11 13 | | | | 17 | 17 | | 9t | 10 | 17 |
| | | | / 11 | | | | | 9し | T 0 | |
| Wentz, Phi. | 8 10 | | | | 10 | 13 | | 18 | 17 | 18 |
| | 8 10 |) 18 | | | | | | | | |
| NFC / FOURTH-QUARTER PAS | 8 10 |) 18 DERS | 8 10 | 17 | 10 | 13 | ጥቦን | 18 | 17 | 18 |
| NFC / FOURTH-QUARTER PAS | 8 10 SING LEAD Att 0 | DERS Comp (| 8 10 Comp% Y | 17 ards | 10 YPA | 13 TD | | 18 Int | 17 | 18 Rating |
| NFC / FOURTH-QUARTER PAS Rank Player, Team 1) Cousins, Min. | 8 10 SING LEAD Att 0 108 | DERS Comp (74 | 8 10 Comp% Y 68.5 | 17 ards 894 | 10 YPA 8.28 | 13 TD 11 | 10.2 | 18 Int 1 | 17 Int% 0.9 | 18 Rating 123.8 |
| NFC / FOURTH-QUARTER PAS Rank Player, Team 1) Cousins, Min. 2) Brees, N.O. | 8 10 SING LEAD Att 0 108 64 | DERS Comp (74 50 | 8 10 Comp% Y 68.5 78.1 | 17 ards 894 503 | 10 YPA 8.28 7.86 | 13 TD 11 4 | 10.2 | 18 Int 1 0 | 17 Int% 0.9 0.0 | 18 Rating 123.8 120.2 |
| NFC / FOURTH-QUARTER PAS Rank Player, Team 1) Cousins, Min. 2) Brees, N.O. 3) Brady, T.B. | 8 10 SING LEAD Att 0 108 64 108 | DERS Comp (74 50 72 | 8 10 Comp% Y 68.5 78.1 66.7 | 17 Tards 894 503 847 | YPA 8.28 7.86 7.84 | 13 TD 11 4 9 | 10.2 6.3 8.3 | 18 Int 1 0 | 17 Int% 0.9 0.0 0.9 | 18 Rating 123.8 120.2 114.2 |
| NFC / FOURTH-QUARTER PAS Rank Player, Team 1) Cousins, Min. 2) Brees, N.O. 3) Brady, T.B. 4) Trubisky, Chi. | 8 10 SING LEAD Att 0 108 64 108 56 | DERS Comp (74 50 72 37 | S 10 Comp% Y 68.5 78.1 66.7 66.1 | 17 Tards 894 503 847 339 | YPA 8.28 7.86 7.84 6.05 | 13 TD 11 4 9 6 | 10.2 6.3 8.3 10.7 | Int 1 0 1 | Int% 0.9 0.0 0.9 1.8 | Rating 123.8 120.2 114.2 110.6 |
| NFC / FOURTH-QUARTER PASS Rank Player, Team 1) Cousins, Min. 2) Brees, N.O. 3) Brady, T.B. 4) Trubisky, Chi. 5) Goff, LA-R | 8 10 SING LEAD Att 0 108 64 108 56 92 | DERS Comp (74 50 72 37 63 | S 10 Comp% Y 68.5 78.1 66.7 66.1 68.5 | 17 Tards 894 503 847 339 739 | YPA 8.28 7.86 7.84 6.05 8.03 | TD 11 4 9 6 6 | 10.2 6.3 8.3 10.7 6.5 | Int 1 0 1 1 | Int% 0.9 0.0 0.9 1.8 1.1 | Rating 123.8 120.2 114.2 110.6 109.8 |
| NFC / FOURTH-QUARTER PASS Rank Player, Team 1) Cousins, Min. 2) Brees, N.O. 3) Brady, T.B. 4) Trubisky, Chi. 5) Goff, LA-R 6) Rodgers, G.B. | 8 10 SING LEAD Att (108 64 108 56 92 93 | DERS COMP (74 50 72 37 63 64 | Comp% Y 68.5 78.1 66.7 66.1 68.5 68.8 | 17 fards 894 503 847 339 739 706 | YPA 8.28 7.86 7.84 6.05 8.03 7.59 | TD 11 4 9 6 6 5 | 10.2 6.3 8.3 10.7 6.5 5.4 | Int 1 0 1 1 0 0 | Int% 0.9 0.0 0.9 1.8 1.1 | Rating 123.8 120.2 114.2 110.6 109.8 109.0 |
| NFC / FOURTH-QUARTER PASS Rank Player, Team 1) Cousins, Min. 2) Brees, N.O. 3) Brady, T.B. 4) Trubisky, Chi. 5) Goff, LA-R 6) Rodgers, G.B. 7) Mullens, S.F. | 8 10 SING LEAD Att (108 64 108 56 92 93 118 | DERS Comp (74 50 72 37 63 64 82 | Comp% Y 68.5 78.1 66.7 66.1 68.5 68.8 69.5 | 17 Fards 894 503 847 339 739 706 997 | YPA 8.28 7.86 7.84 6.05 8.03 7.59 8.45 | TD 11 4 9 6 6 5 6 | 10.2 6.3 8.3 10.7 6.5 5.4 5.1 | 18 Int 1 0 1 1 0 3 | Int% 0.9 0.0 0.9 1.8 1.1 0.0 2.5 | 18 Rating 123.8 120.2 114.2 110.6 109.8 109.0 101.6 |
| NFC / FOURTH-QUARTER PAS Rank Player, Team 1) Cousins, Min. 2) Brees, N.O. 3) Brady, T.B. 4) Trubisky, Chi. 5) Goff, LA-R 6) Rodgers, G.B. 7) Mullens, S.F. 8) Prescott, Dal. | 8 10 SING LEAD Att (108 64 108 56 92 93 118 88 | DERS Comp (74 50 72 37 63 64 82 57 | Somp% Y 68.5 78.1 66.7 66.1 68.5 68.8 69.5 64.8 | 17 Fards 894 503 847 339 739 706 997 631 | YPA 8.28 7.86 7.84 6.05 8.03 7.59 8.45 7.17 | TD 11 4 9 6 6 5 6 4 | 10.2 6.3 8.3 10.7 6.5 5.4 5.1 4.5 | 18 Int 1 0 1 1 0 3 2 | Int% 0.9 0.0 0.9 1.8 1.1 0.0 2.5 2.3 | Rating 123.8 120.2 114.2 110.6 109.8 109.0 101.6 91.6 |
| NFC / FOURTH-QUARTER PAS Rank Player, Team 1) Cousins, Min. 2) Brees, N.O. 3) Brady, T.B. 4) Trubisky, Chi. 5) Goff, LA-R 6) Rodgers, G.B. 7) Mullens, S.F. 8) Prescott, Dal. 9) Dalton, Dal. | 8 10 SING LEAD Att 0 108 64 108 56 92 93 118 88 71 | DERS Comp (74 50 72 37 63 64 82 57 48 | Somp% Y 68.5 78.1 66.7 66.1 68.5 68.8 69.5 64.8 67.6 | 17 Fards 894 503 847 339 739 706 997 631 431 | YPA 8.28 7.86 7.84 6.05 8.03 7.59 8.45 7.17 6.07 | TD 11 4 9 6 6 5 6 4 4 | 10.2 6.3 8.3 10.7 6.5 5.4 5.1 4.5 5.6 | Int | Int% 0.9 0.0 0.9 1.8 1.1 0.0 2.5 2.3 2.8 | Rating 123.8 120.2 114.2 110.6 109.8 109.0 101.6 91.6 90.8 |
| NFC / FOURTH-QUARTER PAS Rank Player, Team 1) Cousins, Min. 2) Brees, N.O. 3) Brady, T.B. 4) Trubisky, Chi. 5) Goff, LA-R 6) Rodgers, G.B. 7) Mullens, S.F. 8) Prescott, Dal. 9) Dalton, Dal. 10) Wilson, Sea. | 8 10 SING LEAD Att 0 108 64 108 56 92 93 118 88 71 119 | DERS Comp (74 50 72 37 63 64 82 57 48 73 | S 10 Comp% Y 68.5 78.1 66.7 66.1 68.5 68.8 69.5 64.8 67.6 61.3 | 17 Fards 894 503 847 339 739 706 997 631 431 915 | YPA 8.28 7.86 7.84 6.05 8.03 7.59 8.45 7.17 6.07 7.69 | TD 11 4 9 6 6 5 6 4 4 | 10.2 6.3 8.3 10.7 6.5 5.4 5.1 4.5 | Int | Int% 0.9 0.0 0.9 1.8 1.1 0.0 2.5 2.3 2.8 4.2 | Rating 123.8 120.2 114.2 110.6 109.8 109.0 101.6 91.6 90.8 90.1 |
| NFC / FOURTH-QUARTER PAS Rank Player, Team 1) Cousins, Min. 2) Brees, N.O. 3) Brady, T.B. 4) Trubisky, Chi. 5) Goff, LA-R 6) Rodgers, G.B. 7) Mullens, S.F. 8) Prescott, Dal. 9) Dalton, Dal. 10) Wilson, Sea. 11) Bridgewater, Car. | 8 10 SING LEAD Att 0 108 64 108 56 92 93 118 88 71 | DERS Comp (74 50 72 37 63 64 82 57 48 | S 10 Comp% Y 68.5 78.1 66.7 66.1 68.5 68.8 69.5 64.8 67.6 61.3 | 17 Fards 894 503 847 339 739 706 997 631 431 | YPA 8.28 7.86 7.84 6.05 8.03 7.59 8.45 7.17 6.07 | TD 11 4 9 6 6 5 6 4 4 8 1 | 10.2 6.3 8.3 10.7 6.5 5.4 5.1 4.5 5.6 6.7 | Int | Int% 0.9 0.0 0.9 1.8 1.1 0.0 2.5 2.3 2.8 | Rating 123.8 120.2 114.2 110.6 109.8 109.0 101.6 91.6 90.8 90.1 |
| NFC / FOURTH-QUARTER PAS Rank Player, Team 1) Cousins, Min. 2) Brees, N.O. 3) Brady, T.B. 4) Trubisky, Chi. 5) Goff, LA-R 6) Rodgers, G.B. 7) Mullens, S.F. 8) Prescott, Dal. 9) Dalton, Dal. 10) Wilson, Sea. | 8 10 SING LEAD Att (108 64 108 56 92 93 118 88 71 119 118 | DERS Comp (74 50 72 37 63 64 82 57 48 73 85 | S 10 Comp% Y 68.5 78.1 66.7 66.1 68.5 68.8 69.5 64.8 67.6 61.3 72.0 | 17 Tards 894 503 847 339 739 706 997 631 431 915 1013 | YPA 8.28 7.86 7.84 6.05 8.03 7.59 8.45 7.17 6.07 7.69 8.58 | TD 11 4 9 6 6 5 6 4 4 8 1 | 10.2 6.3 8.3 10.7 6.5 5.4 5.1 4.5 5.6 6.7 0.8 | Int 1 0 1 1 0 3 2 2 5 3 | Int% 0.9 0.0 0.9 1.8 1.1 0.0 2.5 2.3 2.8 4.2 2.5 | Rating 123.8 120.2 114.2 110.6 109.8 109.0 101.6 91.6 90.8 90.1 90.1 |
| NFC / FOURTH-QUARTER PAS Rank Player, Team 1) Cousins, Min. 2) Brees, N.O. 3) Brady, T.B. 4) Trubisky, Chi. 5) Goff, LA-R 6) Rodgers, G.B. 7) Mullens, S.F. 8) Prescott, Dal. 9) Dalton, Dal. 10) Wilson, Sea. 11) Bridgewater, Car. 12) Foles, Chi. | 8 10 SING LEAD Att (108 64 108 56 92 93 118 88 71 119 118 123 | DERS Comp (74 50 72 37 63 64 82 57 48 73 85 77 | S 10 Comp% Y 68.5 78.1 66.7 66.1 68.5 68.8 69.5 64.8 67.6 61.3 72.0 62.6 60.4 | 17 Tards 894 503 847 339 739 706 997 631 431 915 1013 697 | YPA 8.28 7.86 7.84 6.05 8.03 7.59 8.45 7.17 6.07 7.69 8.58 5.67 | TD 11 4 9 6 6 5 6 4 4 8 1 7 | 10.2 6.3 8.3 10.7 6.5 5.4 5.1 4.5 5.6 6.7 0.8 5.7 | 18 Int 1 0 1 1 0 3 2 5 3 2 | Int% 0.9 0.0 0.9 1.8 1.1 0.0 2.5 2.3 2.8 4.2 2.5 1.6 | Rating 123.8 120.2 114.2 110.6 109.8 109.0 101.6 91.6 90.8 90.1 90.1 90.1 88.7 |
| NFC / FOURTH-QUARTER PAS Rank Player, Team 1) Cousins, Min. 2) Brees, N.O. 3) Brady, T.B. 4) Trubisky, Chi. 5) Goff, LA-R 6) Rodgers, G.B. 7) Mullens, S.F. 8) Prescott, Dal. 9) Dalton, Dal. 10) Wilson, Sea. 11) Bridgewater, Car. 12) Foles, Chi. 13) K. Murray, Ariz | 8 10 SING LEAD Att (108 64 108 56 92 93 118 88 71 119 118 123 96 | DERS Comp (74 50 72 37 63 64 82 57 48 73 85 77 58 | Somp% Y 68.5 78.1 66.7 66.1 68.5 68.8 69.5 64.8 67.6 61.3 72.0 62.6 60.4 | 17 Tards 894 503 847 339 739 706 997 631 431 915 1013 697 656 | YPA 8.28 7.86 7.84 6.05 8.03 7.59 8.45 7.17 6.07 7.69 8.58 5.67 6.83 | TD 11 4 9 6 6 5 6 4 4 8 1 7 6 5 | 10.2 6.3 8.3 10.7 6.5 5.4 5.1 4.5 5.6 6.7 0.8 5.7 6.3 | 18 Int 1 0 1 1 0 3 2 5 3 2 3 | Int% 0.9 0.0 0.9 1.8 1.1 0.0 2.5 2.3 2.8 4.2 2.5 1.6 3.1 | Rating 123.8 120.2 114.2 110.6 109.8 109.0 101.6 91.6 90.8 90.1 90.1 88.7 85.2 |
| NFC / FOURTH-QUARTER PAS Rank Player, Team 1) Cousins, Min. 2) Brees, N.O. 3) Brady, T.B. 4) Trubisky, Chi. 5) Goff, LA-R 6) Rodgers, G.B. 7) Mullens, S.F. 8) Prescott, Dal. 9) Dalton, Dal. 10) Wilson, Sea. 11) Bridgewater, Car. 12) Foles, Chi. 13) K. Murray, Ariz 14) Stafford, Det. | 8 10 SING LEAD Att (108 64 108 56 92 93 118 88 71 119 118 123 96 147 | DERS Comp (74 50 72 37 63 64 82 57 48 73 85 77 58 90 | S 10 Comp% Y 68.5 78.1 66.7 66.1 68.5 68.8 69.5 64.8 67.6 61.3 72.0 62.6 60.4 61.2 | 17 Tards 894 503 847 339 739 706 997 631 431 915 1013 697 656 1032 | YPA 8.28 7.86 7.84 6.05 8.03 7.59 8.45 7.17 6.07 7.69 8.58 5.67 6.83 7.02 | TD 11 4 9 6 6 5 6 4 4 8 1 7 6 5 5 | 10.2 6.3 8.3 10.7 6.5 5.4 5.1 4.5 5.6 6.7 0.8 5.7 6.3 3.4 | 18 Int 1 0 1 1 0 3 2 5 3 2 3 | Int% 0.9 0.0 0.9 1.8 1.1 0.0 2.5 2.3 2.8 4.2 2.5 1.6 3.1 2.0 | Rating 123.8 120.2 114.2 110.6 109.8 109.0 101.6 91.6 90.1 90.1 90.1 88.7 85.2 83.8 77.9 |
| NFC / FOURTH-QUARTER PAS Rank Player, Team 1) Cousins, Min. 2) Brees, N.O. 3) Brady, T.B. 4) Trubisky, Chi. 5) Goff, LA-R 6) Rodgers, G.B. 7) Mullens, S.F. 8) Prescott, Dal. 9) Dalton, Dal. 10) Wilson, Sea. 11) Bridgewater, Car. 12) Foles, Chi. 13) K. Murray, Ariz 14) Stafford, Det. 15) Haskins, Was. | 8 10 SING LEAD Att 0 108 64 108 56 92 93 118 88 71 119 118 123 96 147 | DERS Comp (74 50 72 37 63 64 82 57 48 73 85 77 58 90 22 | 8 10 Comp% Y 68.5 78.1 66.7 66.1 68.5 68.8 69.5 64.8 67.6 61.3 72.0 62.6 60.4 61.2 | 17 Tards 894 503 847 339 739 706 997 631 431 915 1013 697 656 1032 | YPA 8.28 7.86 7.84 6.05 8.03 7.59 8.45 7.17 6.07 7.69 8.58 5.67 6.83 7.02 | TD 11 4 9 6 6 5 6 4 4 8 1 7 6 5 | 10.2 6.3 8.3 10.7 6.5 5.4 5.1 4.5 5.6 6.7 0.8 5.7 6.3 3.4 | Int 1 0 1 1 0 3 2 2 5 3 2 3 3 1 | Int% 0.9 0.0 0.9 1.8 1.1 0.0 2.5 2.3 2.8 4.2 2.5 1.6 3.1 2.0 | Rating 123.8 120.2 114.2 110.6 109.8 109.0 101.6 91.6 90.1 90.1 90.1 88.7 85.2 83.8 77.9 |
| NFC / FOURTH-QUARTER PAS Rank Player, Team 1) Cousins, Min. 2) Brees, N.O. 3) Brady, T.B. 4) Trubisky, Chi. 5) Goff, LA-R 6) Rodgers, G.B. 7) Mullens, S.F. 8) Prescott, Dal. 9) Dalton, Dal. 10) Wilson, Sea. 11) Bridgewater, Car. 12) Foles, Chi. 13) K. Murray, Ariz 14) Stafford, Det. 15) Haskins, Was. 16) Wentz, Phi. | 8 10 SING LEAD Att 0 108 64 108 56 92 93 118 88 71 119 118 123 96 147 36 130 140 66 | DERS Comp (74 50 72 37 63 64 82 57 48 73 85 77 58 90 22 70 86 39 | S 10 Comp% Y 68.5 78.1 66.7 66.1 68.5 68.8 69.5 64.8 67.6 61.3 72.0 62.6 60.4 61.2 61.1 53.8 61.4 59.1 | 17 Fards 894 503 847 339 739 706 997 631 431 915 1013 697 656 1032 286 725 1026 424 | YPA 8.28 7.86 7.84 6.05 8.03 7.59 8.45 7.17 6.07 7.69 8.58 5.67 6.83 7.02 | TD 11 4 9 6 6 5 6 4 4 8 1 7 6 5 5 5 5 5 | 10.2 6.3 8.3 10.7 6.5 5.4 5.1 4.5 5.6 6.7 0.8 5.7 6.3 3.4 | Int 1 0 1 1 0 3 2 2 5 3 2 3 3 1 4 6 2 | Int% 0.9 0.0 0.9 1.8 1.1 0.0 2.5 2.3 2.8 4.2 2.5 1.6 3.1 2.0 | Rating 123.8 120.2 114.2 110.6 109.8 109.0 101.6 91.6 90.1 90.1 90.1 88.7 85.2 83.8 77.9 77.9 |
| NFC / FOURTH-QUARTER PAS Rank Player, Team 1) Cousins, Min. 2) Brees, N.O. 3) Brady, T.B. 4) Trubisky, Chi. 5) Goff, LA-R 6) Rodgers, G.B. 7) Mullens, S.F. 8) Prescott, Dal. 9) Dalton, Dal. 10) Wilson, Sea. 11) Bridgewater, Car. 12) Foles, Chi. 13) K. Murray, Ariz 14) Stafford, Det. 15) Haskins, Was. 16) Wentz, Phi. 17) Ryan, Atl. 18) Smith, Was. 19) Jones, NY-G | 8 10 SING LEAD Att 0 108 64 108 56 92 93 118 88 71 119 118 123 96 147 36 130 140 66 119 | DERS Comp (74 50 72 37 63 64 82 57 48 73 85 77 58 90 22 70 86 | 8 10 Comp% Y 68.5 78.1 66.7 66.1 68.5 68.8 69.5 64.8 67.6 61.3 72.0 62.6 60.4 61.2 61.1 53.8 61.4 | 17 Tards 894 503 847 339 739 706 997 631 431 915 1013 697 656 1032 286 725 1026 | YPA 8.28 7.86 7.84 6.05 8.03 7.59 8.45 7.17 6.07 7.69 8.58 5.67 6.83 7.02 7.94 5.58 7.33 | TD 11 4 9 6 6 5 6 4 4 8 1 7 6 5 5 1 8 5 2 | 10.2 6.3 8.3 10.7 6.5 5.4 5.1 4.5 5.6 6.7 0.8 5.7 6.3 3.4 2.8 6.2 3.6 | Int 1 0 1 1 0 3 2 2 5 3 2 3 3 4 6 | Int% 0.9 0.0 0.9 1.8 1.1 0.0 2.5 2.3 2.8 4.2 2.5 1.6 3.1 2.0 2.8 3.1 4.3 | Rating 123.8 120.2 114.2 110.6 109.8 109.0 101.6 91.6 90.8 90.1 90.1 90.1 88.7 85.2 83.8 77.9 77.9 75.6 |
| NFC / FOURTH-QUARTER PAS Rank Player, Team 1) Cousins, Min. 2) Brees, N.O. 3) Brady, T.B. 4) Trubisky, Chi. 5) Goff, LA-R 6) Rodgers, G.B. 7) Mullens, S.F. 8) Prescott, Dal. 9) Dalton, Dal. 10) Wilson, Sea. 11) Bridgewater, Car. 12) Foles, Chi. 13) K. Murray, Ariz 14) Stafford, Det. 15) Haskins, Was. 16) Wentz, Phi. 17) Ryan, Atl. 18) Smith, Was. 19) Jones, NY-G NFC / THIRD-DOWN PASSING | 8 10 SING LEAD Att 0 108 64 108 56 92 93 118 88 71 119 118 123 96 147 36 130 140 66 119 LEADERS | DERS Comp (74 50 72 37 63 64 82 57 48 73 85 77 58 90 22 70 86 39 69 | S 10 Comp% Y 68.5 78.1 66.7 66.1 68.5 68.8 69.5 64.8 67.6 61.3 72.0 62.6 60.4 61.2 61.1 53.8 61.4 59.1 58.0 | 17 Tards 894 503 847 339 739 706 997 631 431 915 1013 697 656 1032 286 725 1026 424 663 | YPA 8.28 7.86 7.84 6.05 8.03 7.59 8.45 7.17 6.07 7.69 8.58 5.67 6.83 7.02 7.94 5.58 7.33 6.42 5.57 | TD 11 4 9 6 6 5 6 4 4 8 1 7 6 5 1 8 5 2 3 | 10.2 6.3 8.3 10.7 6.5 5.4 5.1 4.5 5.6 6.7 0.8 5.7 6.3 3.4 2.8 6.2 3.6 3.0 2.5 | 18 Int 1 0 1 1 0 3 2 2 5 3 2 3 3 1 4 6 2 2 | Int% 0.9 0.0 0.9 1.8 1.1 0.0 2.5 2.3 2.8 4.2 2.5 1.6 3.1 2.0 2.8 3.1 4.3 3.0 1.7 | Rating 123.8 120.2 114.2 110.6 109.8 109.0 101.6 91.6 90.1 90.1 90.1 88.7 85.2 83.8 77.9 77.9 75.6 75.0 |
| NFC / FOURTH-QUARTER PAS Rank Player, Team 1) Cousins, Min. 2) Brees, N.O. 3) Brady, T.B. 4) Trubisky, Chi. 5) Goff, LA-R 6) Rodgers, G.B. 7) Mullens, S.F. 8) Prescott, Dal. 9) Dalton, Dal. 10) Wilson, Sea. 11) Bridgewater, Car. 12) Foles, Chi. 13) K. Murray, Ariz 14) Stafford, Det. 15) Haskins, Was. 16) Wentz, Phi. 17) Ryan, Atl. 18) Smith, Was. 19) Jones, NY-G NFC / THIRD-DOWN PASSING | 8 10 SING LEAD Att 0 108 64 108 56 92 93 118 88 71 119 118 123 96 147 36 130 140 66 119 LEADERS Att 0 | DERS Comp (74 | S 10 Comp% Y 68.5 78.1 66.7 66.1 68.5 68.8 69.5 64.8 67.6 61.3 72.0 62.6 60.4 61.2 61.1 53.8 61.4 59.1 58.0 Comp% Y | 17 Tards 894 503 847 339 739 706 997 631 431 915 1013 697 656 1032 286 725 1026 424 663 | YPA 8.28 7.86 7.84 6.05 8.03 7.59 8.45 7.17 6.07 7.69 8.58 5.67 6.83 7.02 7.94 5.58 7.33 6.42 5.57 | TD 11 4 9 6 6 5 6 4 4 8 1 7 6 5 1 8 5 2 3 TD | 10.2 6.3 8.3 10.7 6.5 5.4 5.1 4.5 5.6 6.7 0.8 5.7 6.3 3.4 2.8 6.2 3.6 3.0 2.5 | Int | Int% 0.9 0.0 0.9 1.8 1.1 0.0 2.5 2.3 2.8 4.2 2.5 1.6 3.1 2.0 2.8 3.1 4.3 3.0 1.7 Int% | Rating 123.8 120.2 114.2 110.6 109.8 109.0 101.6 91.6 90.8 90.1 90.1 90.1 88.7 85.2 83.8 77.9 75.6 75.0 Rating |
| NFC / FOURTH-QUARTER PAS Rank Player, Team 1) Cousins, Min. 2) Brees, N.O. 3) Brady, T.B. 4) Trubisky, Chi. 5) Goff, LA-R 6) Rodgers, G.B. 7) Mullens, S.F. 8) Prescott, Dal. 9) Dalton, Dal. 10) Wilson, Sea. 11) Bridgewater, Car. 12) Foles, Chi. 13) K. Murray, Ariz 14) Stafford, Det. 15) Haskins, Was. 16) Wentz, Phi. 17) Ryan, Atl. 18) Smith, Was. 19) Jones, NY-G NFC / THIRD-DOWN PASSING Rank Player, Team 1) Brees, N.O. | 8 10 SING LEAD Att (108 64 108 56 92 93 118 88 71 119 118 123 96 147 36 130 140 66 119 LEADERS Att (75 | DERS Comp (| S 10 Comp% Y 68.5 78.1 66.7 66.1 68.5 68.8 69.5 64.8 67.6 61.3 72.0 62.6 60.4 61.2 61.1 53.8 61.4 59.1 58.0 Comp% Y 76.0 | 17 Tards 894 503 847 339 739 706 997 631 431 915 1013 697 656 1032 286 725 1026 424 663 Tards 549 | YPA 8.28 7.86 7.84 6.05 8.03 7.59 8.45 7.17 6.07 7.69 8.58 5.67 6.83 7.02 7.94 5.58 7.33 6.42 5.57 YPA 7.32 | TD 11 4 9 6 6 5 6 4 4 8 1 7 6 5 1 8 5 2 3 TD 5 | 10.2 6.3 8.3 10.7 6.5 5.4 5.1 4.5 5.6 6.7 0.8 5.7 6.3 3.4 2.8 6.2 3.6 3.0 2.5 TD% 6.7 | Int | Int% 0.9 0.0 0.9 1.8 1.1 0.0 2.5 2.3 2.8 4.2 2.5 1.6 3.1 2.0 2.8 3.1 4.3 3.0 1.7 Int% 1.3 | Rating 123.8 120.2 114.2 110.6 109.8 109.0 101.6 91.6 90.8 90.1 90.1 90.1 88.7 85.2 83.8 77.9 75.6 75.0 Rating 112.6 |
| NFC / FOURTH-QUARTER PAS Rank Player, Team 1) Cousins, Min. 2) Brees, N.O. 3) Brady, T.B. 4) Trubisky, Chi. 5) Goff, LA-R 6) Rodgers, G.B. 7) Mullens, S.F. 8) Prescott, Dal. 9) Dalton, Dal. 10) Wilson, Sea. 11) Bridgewater, Car. 12) Foles, Chi. 13) K. Murray, Ariz 14) Stafford, Det. 15) Haskins, Was. 16) Wentz, Phi. 17) Ryan, Atl. 18) Smith, Was. 19) Jones, NY-G NFC / THIRD-DOWN PASSING Rank Player, Team 1) Brees, N.O. 2) Rodgers, G.B. | 8 10 SING LEAD Att (108 64 108 56 92 93 118 88 71 119 118 123 96 147 36 130 140 66 119 LEADERS Att (75 119 | DERS Comp (74 | 8 10 Comp% Y 68.5 78.1 66.7 66.1 68.5 68.8 69.5 64.8 67.6 61.3 72.0 62.6 60.4 61.2 61.1 53.8 61.4 59.1 58.0 Comp% Y 76.0 63.9 | 17 Tards 894 503 847 339 739 706 997 631 431 915 1013 697 656 1032 286 725 1026 424 663 Tards 549 1122 | YPA 8.28 7.86 7.84 6.05 8.03 7.59 8.45 7.17 6.07 7.69 8.58 5.67 6.83 7.02 7.94 5.58 7.33 6.42 5.57 YPA 7.32 9.43 | 13 TD 11 4 9 6 6 5 6 4 4 8 1 7 6 5 1 8 5 2 3 TD 5 10 | 10.2 6.3 8.3 10.7 6.5 5.4 5.1 4.5 5.6 6.7 0.8 5.7 6.3 3.4 2.8 6.2 3.6 3.0 2.5 TD% 6.7 8.4 | Int | Int% 0.9 0.0 0.9 1.8 1.1 0.0 2.5 2.3 2.8 4.2 2.5 1.6 3.1 2.0 2.8 3.1 4.3 3.0 1.7 Int% 1.3 2.5 | Rating 123.8 120.2 114.2 110.6 109.8 109.0 101.6 91.6 90.8 90.1 90.1 88.7 85.2 83.8 77.9 77.9 75.6 75.0 Rating 112.6 112.1 |
| NFC / FOURTH-QUARTER PAS Rank Player, Team 1) Cousins, Min. 2) Brees, N.O. 3) Brady, T.B. 4) Trubisky, Chi. 5) Goff, LA-R 6) Rodgers, G.B. 7) Mullens, S.F. 8) Prescott, Dal. 9) Dalton, Dal. 10) Wilson, Sea. 11) Bridgewater, Car. 12) Foles, Chi. 13) K. Murray, Ariz 14) Stafford, Det. 15) Haskins, Was. 16) Wentz, Phi. 17) Ryan, Atl. 18) Smith, Was. 19) Jones, NY-G NFC / THIRD-DOWN PASSING Rank Player, Team 1) Brees, N.O. 2) Rodgers, G.B. 3) Brady, T.B. | 8 10 SING LEAD Att (108 64 108 56 92 93 118 88 71 119 118 123 96 147 36 130 140 66 119 LEADERS Att (75 119 133 | DERS Comp (74 50 72 37 63 64 82 57 48 73 85 77 58 90 22 70 86 39 69 69 69 69 69 | 8 10 Comp% Y 68.5 78.1 66.7 66.1 68.5 68.8 69.5 64.8 67.6 61.3 72.0 62.6 60.4 61.2 61.1 53.8 61.4 59.1 58.0 Comp% Y 76.0 63.9 60.9 | 17 Tards 894 503 847 339 739 706 997 631 431 915 1013 697 656 1032 286 725 1026 424 663 Tards 549 1122 869 | YPA 8.28 7.86 7.84 6.05 8.03 7.59 8.45 7.17 6.07 7.69 8.58 5.67 6.83 7.02 7.94 5.58 7.33 6.42 5.57 YPA 7.32 9.43 6.53 | 13 TD 11 4 9 6 6 5 6 4 4 8 1 7 6 5 1 8 5 2 3 TD 5 10 11 | 10.2 6.3 8.3 10.7 6.5 5.4 5.1 4.5 5.6 6.7 0.8 5.7 6.3 3.4 2.8 6.2 3.6 3.0 2.5 TD% 6.7 8.4 8.3 | Int | Int% 0.9 0.0 0.9 1.8 1.1 0.0 2.5 2.3 2.8 4.2 2.5 1.6 3.1 2.0 2.8 3.1 4.3 3.0 1.7 Int% 1.3 2.5 0.0 | Rating 123.8 120.2 114.2 110.6 109.8 109.0 101.6 91.6 90.8 90.1 90.1 88.7 85.2 83.8 77.9 77.9 75.6 75.0 Rating 112.6 112.1 107.6 |
| NFC / FOURTH-QUARTER PAS Rank Player, Team 1) Cousins, Min. 2) Brees, N.O. 3) Brady, T.B. 4) Trubisky, Chi. 5) Goff, LA-R 6) Rodgers, G.B. 7) Mullens, S.F. 8) Prescott, Dal. 9) Dalton, Dal. 10) Wilson, Sea. 11) Bridgewater, Car. 12) Foles, Chi. 13) K. Murray, Ariz 14) Stafford, Det. 15) Haskins, Was. 16) Wentz, Phi. 17) Ryan, Atl. 18) Smith, Was. 19) Jones, NY-G NFC / THIRD-DOWN PASSING Rank Player, Team 1) Brees, N.O. 2) Rodgers, G.B. 3) Brady, T.B. 4) Cousins, Min. | 8 10 SING LEAD Att 0 108 64 108 56 92 93 118 88 71 119 118 123 96 147 36 130 140 66 119 LEADERS Att 0 75 119 133 96 | DERS Comp (74 50 72 37 63 64 82 57 48 73 85 77 58 90 22 70 86 39 69 69 69 69 69 69 69 | 8 10 Comp% Y 68.5 78.1 66.7 66.1 68.5 68.8 69.5 64.8 67.6 61.3 72.0 62.6 60.4 61.2 61.1 53.8 61.4 59.1 58.0 Comp% Y 76.0 63.9 60.9 66.7 | 17 Tards 894 503 847 339 739 706 997 631 431 915 1013 697 656 1032 286 725 1026 424 663 Tards 549 1122 869 790 | YPA 8.28 7.86 7.84 6.05 8.03 7.59 8.45 7.17 6.07 7.69 8.58 5.67 6.83 7.02 7.94 5.58 7.33 6.42 5.57 YPA 7.32 9.43 6.53 8.23 | 13 TD 11 4 9 6 6 5 6 4 4 8 1 7 6 5 1 8 5 2 3 TD 5 10 11 6 | 10.2 6.3 8.3 10.7 6.5 5.4 5.1 4.5 5.6 6.7 0.8 5.7 6.3 3.4 2.8 6.2 3.6 3.0 2.5 TD% 6.7 8.4 8.3 6.3 | Int | Int% 0.9 0.0 0.9 1.8 1.1 0.0 2.5 2.3 2.8 4.2 2.5 1.6 3.1 2.0 2.8 3.1 4.3 3.0 1.7 Int% 1.3 2.5 0.0 2.1 | Rating 123.8 120.2 114.2 110.6 109.8 109.0 101.6 91.6 90.8 90.1 90.1 88.7 85.2 83.8 77.9 77.9 75.6 75.0 Rating 112.6 112.1 107.6 104.1 |
| NFC / FOURTH-QUARTER PAS Rank Player, Team 1) Cousins, Min. 2) Brees, N.O. 3) Brady, T.B. 4) Trubisky, Chi. 5) Goff, LA-R 6) Rodgers, G.B. 7) Mullens, S.F. 8) Prescott, Dal. 9) Dalton, Dal. 10) Wilson, Sea. 11) Bridgewater, Car. 12) Foles, Chi. 13) K. Murray, Ariz 14) Stafford, Det. 15) Haskins, Was. 16) Wentz, Phi. 17) Ryan, Atl. 18) Smith, Was. 19) Jones, NY-G NFC / THIRD-DOWN PASSING Rank Player, Team 1) Brees, N.O. 2) Rodgers, G.B. 3) Brady, T.B. 4) Cousins, Min. 5) Ryan, Atl. | 8 10 SING LEAD Att 0 108 64 108 56 92 93 118 88 71 119 118 123 96 147 36 130 140 66 119 LEADERS Att 0 75 119 133 96 118 | DERS Comp (74 50 72 37 63 64 82 57 48 73 85 77 58 90 22 70 86 39 69 57 76 81 64 74 | 8 10 Comp% Y 68.5 78.1 66.7 66.1 68.5 68.8 69.5 64.8 67.6 61.3 72.0 62.6 60.4 61.2 61.1 53.8 61.4 59.1 58.0 Comp% Y 76.0 63.9 60.9 60.9 66.7 62.7 | 17 Tards 894 503 847 339 739 706 997 631 431 915 1013 697 656 1032 286 725 1026 424 663 Tards 549 1122 869 790 839 | YPA 8.28 7.86 7.84 6.05 8.03 7.59 8.45 7.17 6.07 7.69 8.58 5.67 6.83 7.02 7.94 5.58 7.33 6.42 5.57 YPA 7.32 9.43 6.53 8.23 7.11 | TD 11 4 9 6 6 5 6 4 4 8 1 7 6 5 1 8 5 2 3 TD 5 10 11 6 7 | 10.2 6.3 8.3 10.7 6.5 5.4 5.1 4.5 5.6 6.7 0.8 5.7 6.3 3.4 2.8 6.2 3.6 3.0 2.5 TD% 6.7 8.3 6.3 5.9 | Int | Int% 0.9 0.0 0.9 1.8 1.1 0.0 2.5 2.3 2.8 4.2 2.5 1.6 3.1 2.0 2.8 3.1 4.3 3.0 1.7 Int% 1.3 2.5 0.0 2.1 1.7 | Rating 123.8 120.2 114.2 110.6 109.8 109.0 101.6 91.6 90.1 90.1 90.1 88.7 85.2 83.8 77.9 77.9 75.6 75.0 Rating 112.6 112.1 107.6 104.1 96.7 |
| NFC / FOURTH-QUARTER PAS Rank Player, Team 1) Cousins, Min. 2) Brees, N.O. 3) Brady, T.B. 4) Trubisky, Chi. 5) Goff, LA-R 6) Rodgers, G.B. 7) Mullens, S.F. 8) Prescott, Dal. 9) Dalton, Dal. 10) Wilson, Sea. 11) Bridgewater, Car. 12) Foles, Chi. 13) K. Murray, Ariz 14) Stafford, Det. 15) Haskins, Was. 16) Wentz, Phi. 17) Ryan, Atl. 18) Smith, Was. 19) Jones, NY-G NFC / THIRD-DOWN PASSING Rank Player, Team 1) Brees, N.O. 2) Rodgers, G.B. 3) Brady, T.B. 4) Cousins, Min. 5) Ryan, Atl. 6) Jones, NY-G | 8 10 SING LEAD Att 0 108 64 108 56 92 93 118 88 71 119 118 123 96 147 36 130 140 66 119 LEADERS Att 0 75 119 133 96 118 118 110 | DERS Comp (74 50 72 37 63 64 82 57 48 73 85 77 58 90 22 70 86 39 69 57 76 81 64 75 | 8 10 Comp% Y 68.5 78.1 66.7 66.1 68.5 68.8 69.5 64.8 67.6 61.3 72.0 62.6 60.4 61.2 61.1 53.8 61.4 59.1 58.0 Comp% Y 76.0 63.9 60.9 66.7 62.7 68.2 | 17 Tards 894 503 847 339 739 706 997 631 431 915 1013 697 656 1032 286 725 1026 424 663 Tards 549 1122 869 790 839 808 | YPA 8.28 7.86 7.84 6.05 8.03 7.59 8.45 7.17 6.07 7.69 8.58 7.02 7.94 5.58 7.33 6.42 5.57 YPA 7.32 9.43 6.53 8.23 7.11 7.35 | TD 11 4 9 6 6 5 6 4 4 8 1 7 6 5 5 2 3 TD 5 10 11 6 7 4 | 10.2 6.3 8.3 10.7 6.5 5.4 5.6 6.7 0.8 5.7 6.3 3.4 2.8 6.2 3.6 3.0 2.5 TD% 6.7 8.3 6.3 6.3 6.3 | Int | Int% 0.9 0.0 0.9 1.8 1.1 0.0 2.5 2.3 2.8 4.2 2.5 1.6 3.1 2.0 2.8 3.1 4.3 3.0 1.7 Int% 1.3 2.5 0.0 2.1 1.7 1.8 | Rating 123.8 120.2 114.2 110.6 109.8 109.0 101.6 90.8 90.1 90.1 88.7 85.2 83.8 77.9 77.9 75.6 75.0 Rating 112.6 112.1 107.6 104.1 96.7 94.1 |
| Rank Player, Team 1) Cousins, Min. 2) Brees, N.O. 3) Brady, T.B. 4) Trubisky, Chi. 5) Goff, LA-R 6) Rodgers, G.B. 7) Mullens, S.F. 8) Prescott, Dal. 9) Dalton, Dal. 10) Wilson, Sea. 11) Bridgewater, Car. 12) Foles, Chi. 13) K. Murray, Ariz 14) Stafford, Det. 15) Haskins, Was. 16) Wentz, Phi. 17) Ryan, Atl. 18) Smith, Was. 19) Jones, NY-G NFC / THIRD-DOWN PASSING Rank Player, Team 1) Brees, N.O. 2) Rodgers, G.B. 3) Brady, T.B. 4) Cousins, Min. 5) Ryan, Atl. 6) Jones, NY-G 7) Stafford, Det. | 8 10 SING LEAD Att 0 108 64 108 56 92 93 118 88 71 119 118 123 96 147 36 130 140 66 119 LEADERS Att 0 75 119 133 96 118 120 118 119 133 96 118 110 112 | DERS Comp (74 50 72 37 63 64 82 57 48 73 85 77 58 90 22 70 86 39 69 57 76 81 64 74 75 69 | 8 10 Comp% Y 68.5 78.1 66.7 66.1 68.5 68.8 69.5 64.8 67.6 61.3 72.0 62.6 60.4 61.2 61.1 53.8 61.4 59.1 58.0 Comp% Y 76.0 63.9 60.9 66.7 62.7 68.2 61.6 | 17 Tards 894 503 847 339 739 706 997 631 431 915 1013 697 656 1032 286 725 1026 424 663 Tards 549 1122 869 790 839 808 1004 | YPA 8.28 7.86 7.84 6.05 8.03 7.59 8.45 7.17 6.07 7.69 8.58 7.02 7.94 5.58 7.33 6.42 5.57 YPA 7.32 9.43 6.53 8.23 7.11 7.35 8.96 | TD 11 4 9 6 6 5 6 4 4 8 1 7 6 5 1 8 5 2 3 TD 5 10 11 6 7 4 4 4 | 10.2 6.3 8.3 10.7 6.5 5.4 5.6 6.7 0.8 5.7 6.3 3.4 2.8 6.2 3.6 3.0 2.5 TD% 6.7 8.3 6.3 6.3 9.3 6.3 9.3 9.3 9.3 9.3 9.3 9.3 9.3 9.3 9.3 9 | Int | Int% 0.9 0.0 0.9 1.8 1.1 0.0 2.5 2.3 2.8 4.2 2.5 1.6 3.1 2.0 2.8 3.1 4.3 3.0 1.7 Int% 1.3 2.5 0.0 2.1 1.7 1.8 2.7 | Rating 123.8 120.2 114.2 110.6 109.8 109.0 101.6 90.8 90.1 90.1 88.7 85.2 83.8 77.9 77.9 75.6 75.0 Rating 112.6 112.1 107.6 104.1 96.7 94.1 91.5 |
| Rank Player, Team 1) Cousins, Min. 2) Brees, N.O. 3) Brady, T.B. 4) Trubisky, Chi. 5) Goff, LA-R 6) Rodgers, G.B. 7) Mullens, S.F. 8) Prescott, Dal. 9) Dalton, Dal. 10) Wilson, Sea. 11) Bridgewater, Car. 12) Foles, Chi. 13) K. Murray, Ariz 14) Stafford, Det. 15) Haskins, Was. 16) Wentz, Phi. 17) Ryan, Atl. 18) Smith, Was. 19) Jones, NY-G NFC / THIRD-DOWN PASSING Rank Player, Team 1) Brees, N.O. 2) Rodgers, G.B. 3) Brady, T.B. 4) Cousins, Min. 5) Ryan, Atl. 6) Jones, NY-G 7) Stafford, Det. 8) Goff, LA-R | 8 10 SING LEAD Att 0 108 64 108 56 92 93 118 88 71 119 118 123 96 147 36 130 140 66 119 LEADERS Att 0 75 119 133 96 118 110 112 123 | DERS Comp (74 50 72 37 63 64 82 57 48 73 85 77 58 90 22 70 86 39 69 57 76 81 64 74 75 69 81 | 8 10 Comp% Y 68.5 78.1 66.7 66.1 68.5 68.8 69.5 64.8 67.6 61.3 72.0 62.6 60.4 61.2 61.1 53.8 61.4 59.1 58.0 Comp% Y 76.0 63.9 66.7 62.7 68.2 61.6 | 17 Tards 894 503 847 339 739 706 997 631 431 915 1013 697 656 1032 286 725 1026 424 663 Tards 549 1122 869 790 839 808 1004 1015 | YPA 8.28 7.86 7.84 6.05 8.03 7.59 8.45 7.17 6.07 7.69 8.58 7.02 7.94 5.58 7.33 6.42 5.57 YPA 7.32 9.43 6.53 8.23 7.11 7.35 8.96 8.25 | TD 11 4 9 6 6 5 6 4 4 8 1 7 6 5 1 8 5 2 3 TD 5 10 11 6 7 4 4 4 5 | 10.2 6.3 8.3 10.7 6.5 5.4 5.1 4.5 5.6 6.7 0.8 5.7 6.3 3.4 2.8 6.2 3.6 3.0 2.5 TD% 6.7 8.3 6.3 6.3 6.3 6.3 6.3 6.3 6.3 6.3 6.3 6 | Int | Int% 0.9 0.0 0.9 1.8 1.1 0.0 2.5 2.3 2.8 4.2 2.5 1.6 3.1 2.0 2.8 3.1 4.3 3.0 1.7 Int% 1.3 2.5 0.0 2.1 1.7 1.8 2.7 | Rating 123.8 120.2 114.2 110.6 109.8 109.0 101.6 90.8 90.1 90.1 88.7 85.2 83.8 77.9 77.9 75.6 75.0 Rating 112.6 112.1 107.6 104.1 96.7 94.1 91.5 |
| Rank Player, Team 1) Cousins, Min. 2) Brees, N.O. 3) Brady, T.B. 4) Trubisky, Chi. 5) Goff, LA-R 6) Rodgers, G.B. 7) Mullens, S.F. 8) Prescott, Dal. 9) Dalton, Dal. 10) Wilson, Sea. 11) Bridgewater, Car. 12) Foles, Chi. 13) K. Murray, Ariz 14) Stafford, Det. 15) Haskins, Was. 16) Wentz, Phi. 17) Ryan, Atl. 18) Smith, Was. 19) Jones, NY-G NFC / THIRD-DOWN PASSING Rank Player, Team 1) Brees, N.O. 2) Rodgers, G.B. 3) Brady, T.B. 4) Cousins, Min. 5) Ryan, Atl. 6) Jones, NY-G 7) Stafford, Det. 8) Goff, LA-R 9) Bridgewater, Car. | 8 10 SING LEAD Att 0 108 64 108 56 92 93 118 88 71 119 118 123 96 147 36 130 140 66 119 LEADERS Att 0 75 119 133 96 118 110 112 123 100 | DERS Comp (74 50 72 37 63 64 82 57 48 73 85 77 58 90 22 70 86 39 69 57 76 81 64 74 75 69 81 69 | 8 10 Comp% Y 68.5 78.1 66.7 66.1 68.5 68.8 69.5 64.8 67.6 61.3 72.0 62.6 60.4 61.2 61.1 53.8 61.4 59.1 58.0 Comp% Y 76.0 63.9 60.9 66.7 62.7 68.2 61.6 65.9 69.0 | 17 Tards 894 503 847 339 739 706 997 631 431 915 1013 697 656 1032 286 725 1026 424 663 Tards 549 1122 869 790 839 808 1004 1015 781 | YPA 8.28 7.86 7.84 6.05 8.03 7.59 8.45 7.17 6.07 7.69 8.58 7.02 7.94 5.58 7.33 6.42 5.57 YPA 7.32 9.43 6.53 8.23 7.11 7.35 8.96 8.25 7.81 | TD 11 4 9 6 6 5 6 4 4 8 1 7 6 5 1 8 5 2 3 TD 5 10 11 6 7 4 4 4 5 2 | 10.2 6.3 8.3 10.7 6.5 5.4 5.1 4.5 5.6 6.7 0.8 5.7 6.3 3.4 2.8 6.2 3.6 3.0 2.5 TD% 6.7 8.4 8.3 6.3 5.9 3.6 3.6 4.1 2.0 | Int | Int% 0.9 0.0 0.9 1.8 1.1 0.0 2.5 2.3 2.8 4.2 2.5 1.6 3.1 4.3 3.0 1.7 Int% 1.3 2.5 0.0 2.1 1.7 1.8 2.7 3.3 3.0 | Rating 123.8 120.2 114.2 110.6 109.8 109.0 101.6 90.8 90.1 90.1 88.7 85.2 83.8 77.9 77.9 75.6 75.0 Rating 112.6 112.1 107.6 104.1 96.7 94.1 91.5 91.3 86.3 |
| Rank Player, Team 1) Cousins, Min. 2) Brees, N.O. 3) Brady, T.B. 4) Trubisky, Chi. 5) Goff, LA-R 6) Rodgers, G.B. 7) Mullens, S.F. 8) Prescott, Dal. 9) Dalton, Dal. 10) Wilson, Sea. 11) Bridgewater, Car. 12) Foles, Chi. 13) K. Murray, Ariz 14) Stafford, Det. 15) Haskins, Was. 16) Wentz, Phi. 17) Ryan, Atl. 18) Smith, Was. 19) Jones, NY-G NFC / THIRD-DOWN PASSING Rank Player, Team 1) Brees, N.O. 2) Rodgers, G.B. 3) Brady, T.B. 4) Cousins, Min. 5) Ryan, Atl. 6) Jones, NY-G 7) Stafford, Det. 8) Goff, LA-R 9) Bridgewater, Car. 10) Mullens, S.F. | 8 10 SING LEAD Att 0 108 64 108 56 92 93 118 88 71 119 118 123 96 147 36 130 140 66 119 LEADERS Att 0 75 119 133 96 118 110 112 123 100 72 | DERS Comp (| 8 10 Comp% Y 68.5 78.1 66.7 66.1 68.5 68.8 69.5 64.8 67.6 61.3 72.0 62.6 60.4 61.1 53.8 61.4 59.1 58.0 Comp% Y 76.0 63.9 66.7 62.7 68.2 61.6 65.9 69.0 58.3 | 17 Tards 894 503 847 339 739 706 997 631 431 915 1013 656 1032 286 725 1026 424 663 Tards 549 1122 869 790 839 808 1004 1015 781 477 | YPA 8.28 7.86 7.84 6.05 8.03 7.59 8.45 7.17 6.07 7.69 8.58 7.02 7.94 5.58 7.33 6.42 5.57 YPA 7.32 9.43 6.53 8.23 7.11 7.35 8.96 8.25 7.81 6.63 | TD 11 4 9 6 6 5 6 4 4 8 1 7 6 5 1 8 5 2 3 TD 5 10 11 6 7 4 4 4 5 2 5 | 10.2 6.3 8.3 10.7 6.5 5.4 5.1 4.5 5.6 6.7 0.8 5.7 6.3 3.4 2.8 6.2 3.6 3.0 2.5 TD% 6.7 8.4 8.3 6.3 5.9 3.6 3.6 9.3 6.9 9.3 9.3 9.3 9.3 9.3 9.3 9.3 9.3 9.3 9 | Int | Int% 0.9 0.0 0.9 1.8 1.1 0.0 2.5 2.3 2.8 4.2 2.5 1.6 3.1 2.0 2.8 3.1 4.3 3.0 1.7 Int% 1.3 2.5 0.0 2.1 1.7 1.8 2.7 3.3 3.0 5.6 | Rating 123.8 120.2 114.2 110.6 109.8 109.0 101.6 90.8 90.1 90.1 88.7 85.2 83.8 77.9 77.9 75.6 75.0 Rating 112.6 112.1 107.6 104.1 96.7 94.1 91.5 91.3 86.3 78.3 |
| Rank Player, Team 1) Cousins, Min. 2) Brees, N.O. 3) Brady, T.B. 4) Trubisky, Chi. 5) Goff, LA-R 6) Rodgers, G.B. 7) Mullens, S.F. 8) Prescott, Dal. 9) Dalton, Dal. 10) Wilson, Sea. 11) Bridgewater, Car. 12) Foles, Chi. 13) K. Murray, Ariz 14) Stafford, Det. 15) Haskins, Was. 16) Wentz, Phi. 17) Ryan, Atl. 18) Smith, Was. 19) Jones, NY-G NFC / THIRD-DOWN PASSING Rank Player, Team 1) Brees, N.O. 2) Rodgers, G.B. 3) Brady, T.B. 4) Cousins, Min. 5) Ryan, Atl. 6) Jones, NY-G 7) Stafford, Det. 8) Goff, LA-R 9) Bridgewater, Car. 10) Mullens, S.F. 11) Wentz, Phi. | 8 10 SING LEAD Att 0 108 64 108 56 92 93 118 88 71 119 118 123 96 147 36 130 140 66 119 LEADERS Att 0 75 119 133 96 118 110 112 123 100 72 98 | DERS Comp (| 8 10 Comp% Y 68.5 78.1 66.7 66.1 68.5 68.8 69.5 64.8 67.6 61.3 72.0 62.6 60.4 61.2 61.1 53.8 61.4 59.1 58.0 Comp% Y 76.0 63.9 66.7 62.7 68.2 61.6 65.9 69.0 58.3 55.1 | 17 Tards 894 503 847 339 739 706 997 631 431 915 1013 697 656 1032 286 725 1026 424 663 Tards 549 1122 869 790 839 808 1004 1015 781 477 628 | YPA 8.28 7.86 7.84 6.05 8.03 7.59 8.45 7.17 6.07 7.69 8.58 5.67 6.83 7.02 7.94 5.58 7.33 6.42 5.57 YPA 7.32 9.43 6.53 8.23 7.11 7.35 8.96 8.25 7.81 6.63 6.41 | 13 TD 11 4 9 6 6 5 6 4 4 8 1 7 6 5 1 8 5 2 3 TD 5 10 11 6 7 4 4 5 2 5 3 | 10.2 6.3 8.3 10.7 6.5 5.4 5.1 4.5 5.6 6.7 0.8 5.7 6.3 3.4 2.8 6.2 3.6 3.0 2.5 TD% 6.7 8.4 8.3 6.3 5.9 3.6 3.6 9.3 1.0 1.0 1.0 1.0 1.0 1.0 1.0 1.0 1.0 1.0 | 18 Int 1 0 1 1 0 3 2 2 5 3 2 3 3 Int 1 4 6 2 2 Int 1 3 0 2 2 2 3 4 3 4 2 | Int% 0.9 0.0 0.9 1.8 1.1 0.0 2.5 2.3 2.8 4.2 2.5 1.6 3.1 2.0 2.8 3.1 4.3 3.0 1.7 Int% 1.3 2.5 0.0 2.1 1.7 1.8 2.7 3.3 3.0 5.6 2.0 | Rating 123.8 120.2 114.2 110.6 109.8 109.0 101.6 91.6 90.1 90.1 90.1 88.7 85.2 83.8 77.9 75.6 75.0 Rating 112.6 112.1 107.6 104.1 96.7 94.1 91.5 91.3 86.3 78.3 76.4 |
| Rank Player, Team 1) Cousins, Min. 2) Brees, N.O. 3) Brady, T.B. 4) Trubisky, Chi. 5) Goff, LA-R 6) Rodgers, G.B. 7) Mullens, S.F. 8) Prescott, Dal. 9) Dalton, Dal. 10) Wilson, Sea. 11) Bridgewater, Car. 12) Foles, Chi. 13) K. Murray, Ariz 14) Stafford, Det. 15) Haskins, Was. 16) Wentz, Phi. 17) Ryan, Atl. 18) Smith, Was. 19) Jones, NY-G NFC / THIRD-DOWN PASSING Rank Player, Team 1) Brees, N.O. 2) Rodgers, G.B. 3) Brady, T.B. 4) Cousins, Min. 5) Ryan, Atl. 6) Jones, NY-G 7) Stafford, Det. 8) Goff, LA-R 9) Bridgewater, Car. 10) Mullens, S.F. 11) Wentz, Phi. 12) Wilson, Sea. | 8 10 SING LEAD Att (108 64 108 56 92 93 118 88 71 119 118 123 96 147 36 130 140 66 119 LEADERS Att (75 119 133 96 118 110 112 123 100 72 98 94 | DERS Comp (74 50 72 37 63 64 82 57 48 77 58 90 22 70 86 39 69 69 69 69 69 69 69 69 69 69 69 69 69 | 8 10 Comp% Y 68.5 78.1 66.7 66.1 68.5 68.8 69.5 64.8 67.6 61.3 72.0 62.6 60.4 61.2 61.1 53.8 61.4 59.1 58.0 Comp% Y 76.0 63.9 66.7 68.2 61.6 65.9 69.0 58.3 55.1 61.7 | 17 Tards 894 503 847 339 739 706 997 631 431 915 1013 697 656 1032 286 725 1026 424 663 Tards 549 1122 869 790 839 808 1004 1015 781 477 628 610 | YPA 8.28 7.86 7.84 6.05 8.03 7.59 8.45 7.17 6.07 7.69 8.58 5.67 6.83 7.02 7.94 5.58 7.33 6.42 5.57 YPA 7.32 9.43 6.53 8.23 7.11 7.35 8.96 8.25 7.81 6.63 6.41 6.49 | 13 TD 11 4 9 6 6 5 6 4 4 8 1 7 6 5 1 8 5 2 3 TD 5 10 11 6 7 4 4 5 2 5 3 4 | 10.2 6.3 8.3 10.7 6.5 5.4 5.6 6.7 0.8 5.7 6.3 3.4 2.8 3.6 3.0 2.5 TD% 6.7 8.3 6.3 5.7 8.4 8.3 6.3 5.9 3.6 4.1 2.0 6.9 9.3 9.3 9.3 9.3 9.3 9.3 9.3 9.3 9.3 9 | Int | Int% 0.9 0.0 0.9 1.8 1.1 0.0 2.5 2.3 2.8 4.2 2.5 1.6 3.1 2.0 2.8 3.1 4.3 3.0 1.7 Int% 1.3 2.5 0.0 2.1 1.7 1.8 2.7 3.3 3.0 5.6 2.0 5.3 | Rating 123.8 120.2 114.2 110.6 109.8 109.0 101.6 91.6 90.1 90.1 88.7 85.2 83.8 77.9 77.9 75.6 75.0 Rating 112.6 112.1 107.6 104.1 96.7 94.1 91.5 91.3 86.3 78.3 76.4 72.6 |
| Rank Player, Team 1) Cousins, Min. 2) Brees, N.O. 3) Brady, T.B. 4) Trubisky, Chi. 5) Goff, LA-R 6) Rodgers, G.B. 7) Mullens, S.F. 8) Prescott, Dal. 9) Dalton, Dal. 10) Wilson, Sea. 11) Bridgewater, Car. 12) Foles, Chi. 13) K. Murray, Ariz 14) Stafford, Det. 15) Haskins, Was. 16) Wentz, Phi. 17) Ryan, Atl. 18) Smith, Was. 19) Jones, NY-G NFC / THIRD-DOWN PASSING Rank Player, Team 1) Brees, N.O. 2) Rodgers, G.B. 3) Brady, T.B. 4) Cousins, Min. 5) Ryan, Atl. 6) Jones, NY-G 7) Stafford, Det. 8) Goff, LA-R 9) Bridgewater, Car. 10) Mullens, S.F. 11) Wentz, Phi. | 8 10 SING LEAD Att 0 108 64 108 56 92 93 118 88 71 119 118 123 96 147 36 130 140 66 119 LEADERS Att 0 75 119 133 96 118 110 112 123 100 72 98 | DERS Comp (| 8 10 Comp% Y 68.5 78.1 66.7 66.1 68.5 68.8 69.5 64.8 67.6 61.3 72.0 62.6 60.4 61.2 61.1 53.8 61.4 59.1 58.0 Comp% Y 76.0 63.9 66.7 62.7 68.2 61.6 65.9 69.0 58.3 55.1 | 17 Tards 894 503 847 339 739 706 997 631 431 915 1013 697 656 1032 286 725 1026 424 663 Tards 549 1122 869 790 839 808 1004 1015 781 477 628 | YPA 8.28 7.86 7.84 6.05 8.03 7.59 8.45 7.17 6.07 7.69 8.58 5.67 6.83 7.02 7.94 5.58 7.33 6.42 5.57 YPA 7.32 9.43 6.53 8.23 7.11 7.35 8.96 8.25 7.81 6.63 6.41 | 13 TD 11 4 9 6 6 5 6 4 4 8 1 7 6 5 1 8 5 2 3 TD 5 10 11 6 7 4 4 5 2 5 3 | 10.2 6.3 8.3 10.7 6.5 5.4 5.1 4.5 5.6 6.7 0.8 5.7 6.3 3.4 2.8 6.2 3.6 3.0 2.5 TD% 6.7 8.4 8.3 6.3 5.9 3.6 3.6 9.3 1.0 1.0 1.0 1.0 1.0 1.0 1.0 1.0 1.0 1.0 | 18 Int 1 0 1 1 0 3 2 2 5 3 2 3 3 Int 1 4 6 2 2 Int 1 3 0 2 2 2 3 4 3 4 2 | Int% 0.9 0.0 0.9 1.8 1.1 0.0 2.5 2.3 2.8 4.2 2.5 1.6 3.1 2.0 2.8 3.1 4.3 3.0 1.7 Int% 1.3 2.5 0.0 2.1 1.7 1.8 2.7 3.3 3.0 5.6 2.0 | Rating 123.8 120.2 114.2 110.6 109.8 109.0 101.6 91.6 90.1 90.1 88.7 85.2 83.8 77.9 77.9 75.6 75.0 Rating 112.6 112.1 107.6 104.1 96.7 94.1 91.5 91.3 86.3 78.3 76.4 72.6 |

| NFC | / LEADING RUSHERS | | | | | |
|------|----------------------|-----|-------|-----|------|----------|
| Rank | Player, Team | Att | Yards | Avg | Long | TD |
| 1) | Cook, Min. | 273 | 1352 | 5.0 | 70t | 14 |
| 2) | Jones, T.B. | 180 | 900 | 5.0 | 98t | 6 |
| 3) | Drake, Ariz | 201 | 848 | 4.2 | 69t | 9 |
| 4) | Elliott, Dal. | 211 | 832 | 3.9 | 26 | 5 |
| 5) | A. Jones, G.B. | 160 | 823 | 5.1 | 77t | 7 |
| 6) | Montgomery, Chi. | 170 | 760 | 4.5 | 80t | 4 |
| 7) | Sanders, Phi. | 132 | 746 | 5.7 | 82t | 5 |
| 8) | Kamara, N.O. | 154 | 723 | 4.7 | 49 | 10 |
| 9) | K. Murray, Ariz (QB) | 115 | 712 | 6.2 | 48 | 10 |
| 10) | *A. Gibson, Was. | 141 | 659 | 4.7 | 40 | 11 |
| 11) | Gurley, Atl. | 181 | 645 | 3.6 | 35t | 9 |
| 12) | Murray, N.O. | 130 | 581 | 4.5 | 36t | 4 |
| 13) | Henderson, LA-R | 125 | 564 | 4.5 | 40 | 5 |
| 14) | Gallman, NY-G | 121 | | 4.6 | | 6 |
| 15) | Davis, Car. | 137 | 555 | 4.1 | 25 | 5 |
| 16) | *Akers, LA-R | 109 | 528 | 4.8 | 61 | 2 |
| 17) | Peterson, Det. | | 508 | | | |
| 18) | Carson, Sea. | | 505 | | | 5 |
| 19) | J. Williams, G.B. | | 473 | | | 2 |
| 20) | Mostert, S.F. | 90 | | 5.0 | | 2 |
| 21) | Wilson, Sea. (QB) | 69 | | 6.1 | | |
| 22) | Edmonds, Ariz | 83 | | 4.9 | | 1 |
| 23) | | 55 | | 7.3 | | |
| 24) | T. Hill, N.O. (QB) | 73 | | | | |
| , | Brown, LA-R | 90 | | | | |
| 26) | *Swift, Det. | 77 | | 4.6 | | 5 |
| 27) | - | | 339 | | | |
| 28) | • | | 338 | | | 1 |
| • | Hill, Atl. | 79 | | | 35t | 1 |
| 30) | McKinnon, S.F. | 80 | 315 | 3.9 | 55 | 5 |

NFC / THIRD-AND-ONE RUSHING LEADERS

| Rank | Player, Team | Att | FD | Pct |
|------|-------------------|-----|----|-------|
| 1t) | Jones, T.B. | 7 | 7 | 100.0 |
| 1t) | Barber, Was. | 5 | 5 | 100.0 |
| 1t) | Murray, N.O. | 5 | 5 | 100.0 |
| 1t) | Kamara, N.O. | 4 | 4 | 100.0 |
| 1t) | Montgomery, Chi. | 4 | 4 | 100.0 |
| 6) | J. Williams, G.B. | 9 | 8 | 88.9 |
| 7t) | Brown, LA-R | 7 | 6 | 85.7 |
| 7t) | Wentz, Phi. | 7 | 6 | 85.7 |
| 9t) | Drake, Ariz | 10 | 8 | 80.0 |
| 9t) | Gurley, Atl. | 5 | 4 | 80.0 |
| 11) | Elliott, Dal. | 13 | 10 | 76.9 |
| 12) | T. Hill, N.O. | 8 | 6 | 75.0 |
| 13) | Cook, Min. | 12 | 8 | 66.7 |

| NFC / LEADI | ERS IN RECEPTIONS | | | | | |
|--|---|--|---|--|---|---|
| Rank Player | | Rec | Yards | | | |
| · - | ns, Ariz | 94 | | 12.3 | | |
| | ams, G.B. | | 1144 | | | |
| | son, Chi. | 86 | | 11.9 | | |
| 4) Anders | | | 996 | 10.9 | /5t | 2 |
| 5) Locket 6) Cooper | r, Dal. | 81 80 | 989 | 11.8 | 4/L | 8 5 |
| | LA-R | 79 | | 11.0 | | |
| | a, N.O. (RB) | | 699 | 9.1 | 52t | 4 |
| | , LA-R | | 796 | | | |
| 10) McLau | rin, Was. | 73 | | 13.7 | | |
| | lf, Sea. | 69 | | 17.1 | | |
| 12) Ridley | | 67 | | 15.4 | | |
| | erson, Min. | 65 | 1078 | 16.6 | 71t | 7 |
| 14t) *Lamb | | 61 61 | | 12.2 9.6 | | |
| 14t) Samuel 16) Thiele | | 60 | | 12.7 | | |
| | nson, Det. (TE) | 58 | 657 | 11.3 | 51 | |
| | sic, Was. (RB) | | 426 | 7.3 | 26 | |
| | , Car. (RB) | | 371 | | | |
| 20) M. Joi | nes, Det. | 55 | 667 | 12.1 | 27t | 6 |
| 21) Gage, | Atl. | | 604 | | | |
| 22t) J. Joi | | 51 | | 15.1 | | 3 |
| 22t) M. Eva | | 51 | | 13.1 | | |
| 22t) Godwin | | 51 | | 11.5 | | |
| | tz, Dal. (TE) | 51 50 | | 10.0 18.5 | | |
| 26t) Moore 26t) *Aiyul | | | 924 660 | | | |
| | m, NY-G (TE) | 50 | | 10.5 | | |
| | omas, Was. (TE) | 49 | | 9.6 | | |
| 30t) Gallu | | | 647 | | | |
| | n, G.B. (TE) | | 533 | | | 9 |
| 30t) Ward, | Phi. | 46 | | 8.1 | | 4 |
| 20+1 ==================================== | ds, Ariz (RB) | 1 - | ~ 4 🗆 | | 2.0 | _ |
| 30L) Edition | AS, ALIZ (ND) | 46 | 347 | 7.5 | 30 | 3 |
| | | 46 | 347 | 7.5 | 30 | 3 |
| NFC / RECE | IVING YARDAGE LEADERS | | | | | |
| NFC / RECE | IVING YARDAGE LEADERS r, Team | Yards | Rec | Avg I | Long | TD |
| NFC / RECETANT Players 1) Metcal | IVING YARDAGE LEADERS r, Team lf, Sea. | Yards 1180 | Rec 69 | Avg 1 17.1 | Long 62 | TD 10 |
| NFC / RECE Rank Player 1) Metca 2) Hopkin | IVING YARDAGE LEADERS r, Team | Yards | Rec 69 94 | Avg I | Long | TD 10 5 |
| NFC / RECE: Rank Player 1) Metca: 2) Hopkin 3) D. Ada | IVING YARDAGE LEADERS r, Team lf, Sea. ns, Ariz | Yards 1180 1155 | Rec 69 94 91 | Avg 1 17.1 12.3 | Long 62 60 | TD 10 5 |
| NFC / RECE: Rank Player 1) Metcal 2) Hopkin 3) D. Ada 4) *Jeffe 5) Ridley | IVING YARDAGE LEADERS r, Team lf, Sea. ns, Ariz ams, G.B. | Yards 1180 1155 1144 | Rec 69 94 91 65 | Avg 1 17.1 12.3 12.6 16.6 15.4 | Long 62 60 56t 71t 63 | TD 10 5 14 7 8 |
| NFC / RECE: Rank Player 1) Metcal 2) Hopkin 3) D. Ada 4) *Jeffe 5) Ridley 6) Robins | IVING YARDAGE LEADERS r, Team lf, Sea. ns, Ariz ams, G.B. erson, Min. y, Atl. son, Chi. | Yards 1180 1155 1144 1078 1029 1027 | Rec 69 94 91 65 67 86 | Avg 1 17.1 12.3 12.6 16.6 15.4 11.9 | Long 62 60 56t 71t 63 42 | TD 10 5 14 7 8 6 |
| Rank Player 1) Metcal 2) Hopkin 3) D. Ada 4) *Jeffe 5) Ridley 6) Robins 7) McLaur | IVING YARDAGE LEADERS r, Team lf, Sea. ns, Ariz ams, G.B. erson, Min. y, Atl. son, Chi. rin, Was. | Yards 1180 1155 1144 1078 1029 1027 | Rec 69 94 91 65 67 86 73 | Avg 1 17.1 12.3 12.6 16.6 15.4 11.9 13.7 | Long 62 60 56t 71t 63 42 68t | TD 10 5 14 7 8 6 3 |
| Rank Player 1) Metcal 2) Hopkin 3) D. Ada 4) *Jeffe 5) Ridley 6) Robins 7) McLaur 8) Anders | IVING YARDAGE LEADERS r, Team lf, Sea. ns, Ariz ams, G.B. erson, Min. y, Atl. son, Chi. rin, Was. son, Car. | Yards 1180 1155 1144 1078 1029 1027 1001 996 | Rec 69 94 91 65 67 86 73 83 | Avg 117.1 12.3 12.6 16.6 15.4 11.9 13.7 12.0 | Long 62 60 56t 71t 63 42 68t 75t | TD 10 5 14 7 8 6 3 2 |
| NFC / RECETARANK Players 1) Metcal 2) Hopkin 3) D. Ada 4) *Jeffe 5) Ridley 6) Robins 7) McLaur 8) Anders 9) Cooper | IVING YARDAGE LEADERS r, Team lf, Sea. ns, Ariz ams, G.B. erson, Min. y, Atl. son, Chi. rin, Was. son, Car. r, Dal. | Yards 1180 1155 1144 1078 1029 1027 1001 996 942 | Rec 69 94 91 65 67 86 73 83 | Avg 117.1 12.3 12.6 16.6 15.4 11.9 13.7 12.0 11.8 | Long 62 60 56t 71t 63 42 68t 75t 58 | TD 10 5 14 7 8 6 3 2 5 |
| NFC / RECE: Rank Player 1) Metca: 2) Hopkin 3) D. Ada 4) *Jeffe 5) Ridley 6) Robins 7) McLaur 8) Anders 9) Cooper 10) Moore | IVING YARDAGE LEADERS r, Team lf, Sea. ns, Ariz ams, G.B. erson, Min. y, Atl. son, Chi. rin, Was. son, Car. r, Dal. , Car. | Yards 1180 1155 1144 1078 1027 1001 996 942 924 | Rec 69 94 91 65 67 86 73 83 80 50 | Avg 117.1 12.3 12.6 16.6 15.4 11.9 13.7 12.0 11.8 18.5 | Long 62 60 56t 71t 63 42 68t 75t 58 74t | TD 10 5 14 7 8 6 3 2 5 4 |
| NFC / RECE: Rank Player 1) Metca: 2) Hopkin 3) D. Ada 4) *Jeffe 5) Ridley 6) Robins 7) McLaus 8) Anders 9) Cooper 10) Moore 11) Locket | IVING YARDAGE LEADERS r, Team lf, Sea. ns, Ariz ams, G.B. erson, Min. y, Atl. son, Chi. rin, Was. son, Car. r, Dal. , Car. tt, Sea. | Yards 1180 1155 1144 1078 1029 1027 1001 996 942 924 886 | Rec 69 94 91 65 67 86 73 83 80 50 81 | Avg 117.1 12.3 12.6 16.6 15.4 11.9 13.7 12.0 11.8 18.5 10.9 | Long 62 60 56t 71t 63 42 68t 75t 58 | TD 10 5 14 7 8 6 3 2 5 4 8 |
| NFC / RECE: Rank Player 1) Metca: 2) Hopkin 3) D. Ada 4) *Jeffe 5) Ridley 6) Robins 7) McLaus 8) Anders 9) Cooper 10) Moore 11) Locket 12) Kupp, | IVING YARDAGE LEADERS r, Team lf, Sea. ns, Ariz ams, G.B. erson, Min. y, Atl. son, Chi. rin, Was. son, Car. r, Dal. , Car. tt, Sea. LA-R | Yards 1180 1155 1144 1078 1029 1027 1001 996 942 924 886 869 | Rec 69 94 91 65 67 86 73 83 80 50 81 | Avg 1 17.1 12.3 12.6 16.6 15.4 11.9 13.7 12.0 11.8 18.5 10.9 11.0 | Long 62 60 56t 71t 63 42 68t 75t 58 74t 47t 55t | TD 10 5 14 7 8 6 3 2 5 4 8 3 |
| NFC / RECE: Rank Player 1) Metca: 2) Hopkin 3) D. Ada 4) *Jeffe 5) Ridley 6) Robins 7) McLaus 8) Anders 9) Cooper 10) Moore 11) Locker 12) Kupp, 13) Woods | IVING YARDAGE LEADERS r, Team lf, Sea. ns, Ariz ams, G.B. erson, Min. y, Atl. son, Chi. rin, Was. son, Car. r, Dal. , Car. tt, Sea. | Yards 1180 1155 1144 1078 1029 1027 1001 996 942 924 886 | Rec 69 94 91 65 67 86 73 83 80 50 81 79 | Avg 117.1 12.3 12.6 16.6 15.4 11.9 13.7 12.0 11.8 18.5 10.9 | Long 62 60 56t 71t 63 42 68t 75t 58 74t 47t | TD 10 5 14 7 8 6 3 2 5 4 8 |
| NFC / RECE: Rank Player 1) Metcal 2) Hopkin 3) D. Ada 4) *Jeffe 5) Ridle 6) Robins 7) McLau 8) Anders 9) Coopes 10) Moore 11) Locket 12) Kupp, 13) Woods 14) J. Jon | IVING YARDAGE LEADERS r, Team lf, Sea. ns, Ariz ams, G.B. erson, Min. y, Atl. son, Chi. rin, Was. son, Car. r, Dal. , Car. tt, Sea. LA-R , LA-R | Yards 1180 1155 1144 1078 1029 1027 1001 996 942 924 886 869 796 | Rec 69 94 91 65 67 86 73 83 80 50 81 79 76 51 60 | Avg 1 17.1 12.3 12.6 16.6 15.4 11.9 13.7 12.0 11.8 18.5 10.9 11.0 10.5 15.1 | Long 62 60 56t 71t 63 42 68t 75t 58 74t 47t 55t 44 | TD 10 5 14 7 8 6 3 2 5 4 8 3 5 |
| NFC / RECE: Rank Player 1) Metca: 2) Hopkin 3) D. Ada 4) *Jeffe 5) Ridley 6) Robins 7) McLaux 8) Anders 9) Coopes 10) Moore 11) Lockes 12) Kupp, 13) Woods 14) J. Jon 15) Thiele 16) *Lamb | IVING YARDAGE LEADERS r, Team lf, Sea. ns, Ariz ams, G.B. erson, Min. y, Atl. son, Chi. rin, Was. son, Car. r, Dal. , Car. tt, Sea. LA-R nes, Atl. en, Min. , Dal. | Yards 1180 1155 1144 1078 1029 1027 1001 996 942 924 886 869 796 771 760 742 | Rec 69 94 91 65 67 86 73 83 80 50 81 79 76 51 60 61 | Avg 117.1 12.3 12.6 16.6 15.4 11.9 13.7 12.0 11.8 18.5 10.9 11.0 10.5 15.1 12.7 12.2 | Long 62 60 56t 71t 63 42 68t 75t 58 74t 47t 56t 44 51 43t | TD 10 5 14 7 8 6 3 2 5 4 8 3 5 3 12 4 |
| NFC / RECE: Rank Player 1) Metcal 2) Hopkin 3) D. Ada 4) *Jeffe 5) Ridley 6) Robins 7) McLaux 8) Anders 9) Coopes 10) Moore 11) Lockes 12) Kupp, 13) Woods 14) J. Jon 15) Thiele 16) *Lamb 17) Kamara | IVING YARDAGE LEADERS r, Team lf, Sea. ns, Ariz ams, G.B. erson, Min. y, Atl. son, Chi. rin, Was. son, Car. r, Dal. , Car. tt, Sea. LA-R , LA-R nes, Atl. en, Min. , Dal. a, N.O. (RB) | Yards 1180 1155 1144 1078 1029 1027 1001 996 942 924 886 869 796 771 760 742 699 | Rec 69 94 91 65 67 86 73 83 80 50 81 79 76 51 60 61 77 | Avg 117.1 12.3 12.6 16.6 15.4 11.9 13.7 12.0 11.8 18.5 10.9 11.0 10.5 15.1 12.7 12.2 9.1 | Long 62 60 56t 71t 63 42 68t 75t 55t 47t 55t 44 51 43t 52t | TD 10 5 14 7 8 6 3 2 5 4 8 3 5 3 12 4 4 |
| Rank Player 1) Metcal 2) Hopkin 3) D. Ada 4) *Jeffe 5) Ridley 6) Robins 7) McLaur 8) Anders 9) Cooper 10) Moore 11) Locket 12) Kupp, 13) Woods 14) J. Jon 15) Thiele 16) *Lamb 17) Kamara 18) M. Eva | IVING YARDAGE LEADERS r, Team lf, Sea. ns, Ariz ams, G.B. erson, Min. y, Atl. son, Chi. rin, Was. son, Car. r, Dal. , Car. tt, Sea. LA-R nes, Atl. en, Min. , Dal. a, N.O. (RB) ans, T.B. | Yards 1180 1155 1144 1078 1029 1027 1001 996 942 924 886 869 796 771 760 742 699 669 | Rec 69 94 91 65 67 86 73 83 80 50 81 79 76 61 77 51 | Avg 1 17.1 12.3 12.6 16.6 15.4 11.9 13.7 12.0 11.8 15.1 12.7 12.2 9.1 13.1 | Long 62 60 56t 71t 63 42 68t 75t 55t 47t 55t 44 51 43t 52t | TD 10 5 14 7 8 6 3 2 5 4 8 3 5 3 12 4 4 11 |
| NFC / RECE: Rank Player 1) Metca: 2) Hopkin 3) D. Ada 4) *Jeffe 5) Ridley 6) Robins 7) McLaur 8) Anders 9) Cooper 10) Moore 11) Locker 12) Kupp, 13) Woods 14) J. Jon 15) Thiele 16) *Lamb 17) Kamara 18) M. Eva 19) M. Jon | IVING YARDAGE LEADERS r, Team lf, Sea. ns, Ariz ams, G.B. erson, Min. y, Atl. son, Chi. rin, Was. son, Car. r, Dal. , Car. tt, Sea. LA-R , LA-R nes, Atl. en, Min. , Dal. a, N.O. (RB) ans, T.B. nes, Det. | Yards 1180 1155 1144 1078 1029 1027 1001 996 942 924 886 869 796 771 760 742 699 669 | Rec 69 94 91 65 67 86 73 83 80 50 81 79 76 51 55 5 | Avg 1 17.1 12.3 12.6 16.6 15.4 11.9 13.7 12.0 11.8 18.5 10.9 11.0 10.5 15.1 12.7 12.2 9.1 13.1 12.1 | Long 62 60 56t 71t 63 42 68t 75t 58 74t 47t 56t 44 51 43t 52t 50 27t | TD 10 5 14 7 8 6 3 2 5 4 8 3 5 3 12 4 4 11 6 |
| NFC / RECE: Rank Player 1) Metcal 2) Hopkin 3) D. Ada 4) *Jeffe 5) Ridley 6) Robins 7) McLaur 8) Anders 9) Cooper 10) Moore 11) Locket 12) Kupp, 13) Woods 14) J. Jon 15) Thiele 16) *Lamb 17) Kamara 18) M. Eva 19) M. Jon 20) *Aiyul | IVING YARDAGE LEADERS r, Team lf, Sea. ns, Ariz ams, G.B. erson, Min. y, Atl. son, Chi. rin, Was. son, Car. r, Dal. , Car. tt, Sea. LA-R nes, Atl. en, Min. , Dal. a, N.O. (RB) ans, T.B. nes, Det. k, S.F. | Yards 1180 1155 1144 1078 1029 1027 1001 996 942 924 886 869 796 771 760 742 699 669 667 | Rec 69 94 91 65 67 86 73 83 80 50 81 79 76 51 60 61 77 51 55 50 | Avg 1 17.1 12.3 12.6 16.6 15.4 11.9 13.7 12.0 11.8 18.5 10.9 11.0 10.5 15.1 12.7 12.2 9.1 13.1 12.1 13.2 | Long 62 60 56t 71t 63 42 68t 75t 58 74t 55t 47t 56t 43 52t 50 27t | TD 10 5 14 7 8 6 3 2 5 4 8 3 5 3 12 4 4 11 6 |
| Rank Player 1) Metcal 2) Hopkin 3) D. Ada 4) *Jeffe 5) Ridle 6) Robins 7) McLau 8) Anders 9) Cooper 10) Moore 11) Locker 12) Kupp, 13) Woods 14) J. Jon 15) Thiele 16) *Lamb 17) Kamara 18) M. Eva 19) M. Jon 20) *Aiyul 21) Hocker | IVING YARDAGE LEADERS r, Team lf, Sea. ns, Ariz ams, G.B. erson, Min. y, Atl. son, Chi. rin, Was. son, Car. r, Dal. , Car. tt, Sea. LA-R , LA-R nes, Atl. en, Min. , Dal. a, N.O. (RB) ans, T.B. nes, Det. k, S.F. nson, Det. (TE) | Yards 1180 1155 1144 1078 1029 1027 1001 996 942 924 886 869 796 771 760 742 699 669 667 660 657 | Rec 69 94 91 65 67 86 73 83 80 50 81 79 76 51 60 61 77 51 55 50 58 | Avg 1 17.1 12.3 12.6 16.6 15.4 11.9 13.7 12.0 11.8 18.5 10.9 11.0 10.5 15.1 12.7 12.2 9.1 13.1 12.1 13.2 | Long 62 60 56t 71t 63 42 68t 75t 47t 556t 47t 56t 43t 52t 50 27t 49 51 | TD 10 5 14 7 8 6 3 2 5 4 8 3 5 3 12 4 4 11 6 4 |
| Rank Player 1) Metca: 2) Hopkin 3) D. Ada 4) *Jeffe 5) Ridler 6) Robins 7) McLaux 8) Anders 9) Cooper 10) Moore 11) Locker 12) Kupp, 13) Woods 14) J. Jon 15) Thiele 16) *Lamb 17) Kamara 18) M. Eva 19) M. Jon 20) *Aiyul 21) Hocker 22) Gallur | IVING YARDAGE LEADERS r, Team lf, Sea. ns, Ariz ams, G.B. erson, Min. y, Atl. son, Chi. rin, Was. son, Car. r, Dal. , Car. tt, Sea. LA-R , LA-R nes, Atl. en, Min. , Dal. a, N.O. (RB) ens, T.B. nes, Det. k, S.F. nson, Det. (TE) p, Dal. | Yards 1180 1155 1144 1078 1029 1027 1001 996 942 924 886 869 796 771 760 742 699 669 667 | Rec 69 94 91 65 67 86 73 83 80 50 81 79 76 51 60 61 77 51 55 50 58 46 | Avg 1 17.1 12.3 12.6 16.6 15.4 11.9 13.7 12.0 11.8 18.5 10.9 11.0 10.5 15.1 12.7 12.2 9.1 13.1 12.1 13.2 | Long 62 60 56t 71t 63 42 68t 75t 58 74t 55t 47t 56t 43 52t 50 27t | TD 10 5 14 7 8 6 3 2 5 4 8 3 5 3 12 4 4 11 6 4 6 2 |
| Rank Player 1) Metca: 2) Hopkin 3) D. Ada 4) *Jeffe 5) Ridler 6) Robins 7) McLaux 8) Anders 9) Cooper 10) Moore 11) Locker 12) Kupp, 13) Woods 14) J. Jon 15) Thiele 16) *Lamb 17) Kamara 18) M. Eva 19) M. Jon 20) *Aiyul 21) Hocker 22) Gallur | IVING YARDAGE LEADERS r, Team lf, Sea. ns, Ariz ams, G.B. erson, Min. y, Atl. son, Chi. rin, Was. son, Car. r, Dal. , Car. tt, Sea. LA-R , LA-R nes, Atl. en, Min. , Dal. a, N.O. (RB) ens, T.B. nes, Det. k, S.F. nson, Det. (TE) p, Dal. ayton, NY-G | Yards 1180 1155 1144 1078 1029 1027 1001 996 942 924 886 869 796 771 760 742 699 669 667 660 657 | Rec 69 94 91 65 67 86 73 83 80 50 81 79 76 51 60 61 77 51 55 50 58 46 42 | Avg 1 17.1 12.3 12.6 16.6 15.4 11.9 13.7 12.0 11.8 18.5 10.9 11.0 10.5 15.1 12.7 12.2 9.1 13.1 12.1 13.2 11.3 | Long 62 60 56t 71t 63 42 68t 75t 55t 47t 55t 43t 52t 52 7t 49 51 | TD 10 5 14 7 8 6 3 2 5 4 8 3 5 3 12 4 4 11 6 4 |
| NFC / RECE: Rank Player 1) Metca: 2) Hopkin 3) D. Ada 4) *Jeffe 5) Ridley 6) Robins 7) McLaux 8) Anders 9) Coopes 10) Moore 11) Locket 12) Kupp, 13) Woods 14) J. Jon 15) Thiele 16) *Lamb 17) Kamara 18) M. Eva 19) M. Jon 20) *Aiyul 21) Hocket 22) Gallun 23) D. Sla 24) Gage, 25) Valdes | IVING YARDAGE LEADERS r, Team lf, Sea. ns, Ariz ams, G.B. erson, Min. y, Atl. son, Chi. rin, Was. son, Car. r, Dal. , Car. tt, Sea. LA-R , LA-R nes, Atl. en, Min. , Dal. a, N.O. (RB) ens, T.B. nes, Det. k, S.F. nson, Det. (TE) p, Dal. ayton, NY-G | Yards 1180 1155 1144 1078 1029 1027 1001 996 942 924 886 869 796 771 760 742 699 667 660 657 647 629 | Rec 69 94 91 65 67 86 73 83 80 50 81 79 76 51 60 61 77 51 55 50 58 46 42 54 | Avg 1 17.1 12.3 12.6 16.6 15.4 11.9 13.7 12.0 11.8 18.5 10.9 11.0 10.5 15.1 12.7 12.2 9.1 13.1 12.1 13.2 11.3 | Long 62 60 56t 71t 63 42 68t 75t 55t 47 55t 43 52 52 49 52 41 52 41 | TD 10 5 14 7 8 6 3 2 5 4 8 3 5 3 12 4 4 11 6 4 6 2 3 2 5 |
| NFC / RECE: Rank Player 1) Metca: 2) Hopkin 3) D. Ada 4) *Jeffe 5) Ridley 6) Robins 7) McLaux 8) Anders 9) Coopes 10) Moore 11) Locket 12) Kupp, 13) Woods 14) J. Jon 15) Thiele 16) *Lamb 17) Kamara 18) M. Eva 19) M. Jon 20) *Aiyul 21) Hocket 22) Gallup 23) D. Sla 24) Gage, 25) Valdes 26) Godwin | IVING YARDAGE LEADERS r, Team lf, Sea. ns, Ariz ams, G.B. erson, Min. y, Atl. son, Chi. rin, Was. son, Car. r, Dal. , Car. tt, Sea. LA-R nes, Atl. en, Min. , Dal. a, N.O. (RB) ans, T.B. nes, Det. k, S.F. nson, Det. (TE) p, Dal. ayton, NY-G Atl. s-Scantling, G.B. n, T.B. | Yards 1180 1155 1144 1078 1029 1027 1001 996 942 924 886 869 796 771 760 742 699 667 660 657 647 629 604 603 587 | Rec 69 94 91 65 67 86 73 83 80 50 81 79 76 51 60 61 77 51 55 50 58 46 42 54 31 51 | Avg 1 17.1 12.3 12.6 16.6 15.4 11.9 13.7 12.0 11.8 18.5 10.9 11.0 10.5 15.1 12.7 12.2 9.1 13.1 12.1 13.2 11.3 14.1 15.0 11.2 19.5 11.5 | Long 62 60 56t 71t 63 42 68t 75t 47t 556t 44 51 43t 52t 52 41t 35 78t 44 | TD 10 5 14 7 8 6 3 2 5 4 8 3 5 3 12 4 4 11 6 2 3 2 5 3 |
| NFC / RECE: Rank Player 1) Metca: 2) Hopkin 3) D. Ada 4) *Jeffe 5) Ridley 6) Robins 7) McLaux 8) Anders 9) Coopes 10) Moore 11) Lockes 12) Kupp, 13) Woods 14) J. Jon 15) Thiele 16) *Lamb 17) Kamara 18) M. Eva 19) M. Jon 20) *Aiyul 21) Hockes 22) Gallun 23) D. Sla 24) Gage, 25) Valdes 26) Godwin 27) Samues | IVING YARDAGE LEADERS r, Team lf, Sea. ns, Ariz ams, G.B. erson, Min. y, Atl. son, Chi. rin, Was. son, Car. r, Dal. , Car. tt, Sea. LA-R , LA-R nes, Atl. en, Min. , Dal. a, N.O. (RB) ans, T.B. nes, Det. k, S.F. nson, Det. (TE) p, Dal. ayton, NY-G Atl. s-Scantling, G.B. n, T.B. l, Car. | Yards 1180 1155 1144 1078 1029 1027 1001 996 942 924 886 869 796 771 760 742 699 669 667 647 629 604 603 587 585 | Rec 69 94 91 65 67 86 73 83 80 50 81 79 76 51 60 61 77 51 55 50 58 46 42 54 31 51 61 | Avg 1 17.1 12.3 12.6 16.6 15.4 11.9 13.7 12.0 11.8 18.5 10.9 11.0 10.5 15.1 12.7 12.2 9.1 13.1 12.1 13.2 11.3 14.1 15.0 11.2 19.5 11.5 9.6 | Long 62 60 56t 71t 63 42 68t 75t 47t 556t 43t 52 43t 52 41t 35 78t 44 35 | TD 10 5 14 7 8 6 3 2 5 4 8 3 5 3 12 4 4 11 6 2 3 2 5 3 3 |
| NFC / RECE: Rank Player 1) Metcal 2) Hopkin 3) D. Ada 4) *Jeffe 5) Ridley 6) Robins 7) McLaur 8) Anders 9) Coopes 10) Moore 11) Lockes 12) Kupp, 13) Woods 14) J. Jon 15) Thiele 16) *Lamb 17) Kamara 18) M. Eva 19) M. Jon 20) *Aiyul 21) Hockes 22) Gallu 23) D. Sla 24) Gage, 25) Valdes 26) Godwin 27) Samuel 28) Amende | IVING YARDAGE LEADERS r, Team lf, Sea. ns, Ariz ams, G.B. erson, Min. y, Atl. son, Chi. rin, Was. son, Car. r, Dal. , Car. tt, Sea. LA-R , LA-R nes, Atl. en, Min. , Dal. a, N.O. (RB) ens, T.B. nes, Det. k, S.F. nson, Det. (TE) p, Dal. ayton, NY-G Atl. s-Scantling, G.B. n, T.B. l, Car. bla, Det. | Yards 1180 1155 1144 1078 1029 1027 1001 996 942 924 886 869 796 771 760 742 699 667 660 657 647 629 604 603 587 585 | Rec 69 94 91 65 67 86 73 83 80 50 81 79 76 51 60 61 77 51 55 50 58 46 42 54 31 51 61 37 | Avg 1 17.1 12.3 12.6 16.6 15.4 11.9 13.7 12.0 11.8 18.5 10.9 11.0 10.5 15.1 12.7 12.2 9.1 13.1 12.1 13.2 11.3 14.1 15.0 11.5 9.6 14.6 | Long 62 60 56t 71t 63 42 68t 75t 47t 556t 43t 50 27t 49 51 52 41t 35 78t 44 35 50 | TD 10 5 14 7 8 6 3 2 5 4 8 3 5 3 12 4 4 11 6 2 3 2 5 3 3 0 |
| NFC / RECE: Rank Player 1) Metcal 2) Hopkin 3) D. Ada 4) *Jeffe 5) Ridley 6) Robins 7) McLaur 8) Anders 9) Cooper 10) Moore 11) Locker 12) Kupp, 13) Woods 14) J. Jon 15) Thiele 16) *Lamb 17) Kamara 18) M. Eva 19) M. Jon 20) *Aiyul 21) Hocker 22) Gallur 23) D. Sla 24) Gage, 25) Valdes 26) Godwin 27) Samuel 28) Amendo 29) Tonyan | IVING YARDAGE LEADERS r, Team lf, Sea. ns, Ariz ams, G.B. erson, Min. y, Atl. son, Chi. rin, Was. son, Car. r, Dal. , Car. tt, Sea. LA-R , LA-R nes, Atl. en, Min. , Dal. a, N.O. (RB) ans, T.B. nes, Det. k, S.F. nson, Det. (TE) p, Dal. ayton, NY-G Atl. s-Scantling, G.B. n, T.B. l, Car. | Yards 1180 1155 1144 1078 1029 1027 1001 996 942 924 886 869 796 771 760 742 699 669 667 647 629 604 603 587 585 | Rec 69 94 91 65 67 86 73 83 80 50 81 79 76 51 55 50 58 46 42 54 31 51 61 37 46 | Avg 1 17.1 12.3 12.6 16.6 15.4 11.9 13.7 12.0 11.8 18.5 10.9 11.0 10.5 15.1 12.7 12.2 9.1 13.1 12.1 13.2 11.3 14.1 15.0 11.2 19.5 11.5 9.6 | Long 62 60 56t 71t 63 42 68t 75t 47t 556t 43t 52 43t 52 41t 35 78t 44 35 | TD 10 5 14 7 8 6 3 2 5 4 8 3 5 3 12 4 4 11 6 2 3 2 5 3 3 |

WEEK 14 / THROUGH SUNDAY, DECEMBER 13, 2020

| NFC | / | THIRD-DOWN | RECEIVING | LEADERS |
|-----|---|------------|-----------|---------|
|-----|---|------------|-----------|---------|

| Rank | Player, Team | Rec | Yards | Avg L | ong T | 'D |
|------|----------------------|-----|-------|-------|-------|----|
| 1) | Samuel, Car. | 25 | 282 | 11.3 | 24 | 1 |
| 2) | D. Adams, G.B. | 24 | 327 | 13.6 | 49 | 4 |
| 3) | *Lamb, Dal. | 21 | 244 | 11.6 | 37 | 1 |
| 4t) | Kupp, LA-R | 20 | 319 | 16.0 | 55t | 1 |
| 4t) | Ridley, Atl. | 20 | 290 | 14.5 | 39t | 4 |
| 4t) | Hopkins, Ariz | 20 | 262 | 13.1 | 60 | 3 |
| 7t) | Engram, NY-G (TE) | 19 | 228 | 12.0 | 53 | 0 |
| 7t) | Gage, Atl. | 19 | 219 | 11.5 | 27 | 0 |
| 9t) | *Jefferson, Min. | 17 | 302 | 17.8 | 54 | 1 |
| 9t) | Tate, NY-G | 17 | 205 | 12.1 | 39 | 0 |
| 9t) | Hockenson, Det. (TE) | 17 | 188 | 11.1 | 35 | 0 |
| 9t) | Kamara, N.O. (RB) | 17 | 113 | 6.6 | 21 | 1 |
| 13t) | Woods, LA-R | 16 | 166 | 10.4 | 31 | 2 |
| 13t) | McKissic, Was. (RB) | 16 | 133 | 8.3 | 26 | 0 |
| 15t) | Anderson, Car. | 15 | 162 | 10.8 | 41t | 1 |
| 15t) | Lockett, Sea. | 15 | 144 | 9.6 | 21 | 0 |
| 17t) | M. Jones, Det. | 14 | 212 | 15.1 | 27t | |
| 17t) | Metcalf, Sea. | 14 | 207 | 14.8 | 52 | 1 |
| 17t) | Godwin, T.B. | 14 | 195 | 13.9 | 44 | 1 |
| 17t) | Smith, N.O. | 14 | 189 | 13.5 | 29 | 1 |
| 17t) | Thielen, Min. | 14 | 155 | 11.1 | 35 | 3 |
| 17t) | Ward, Phi. | 14 | 130 | 9.3 | 29t | 1 |
| 17t) | Shepard, NY-G | 14 | 112 | 8.0 | 24 | 1 |
| 17t) | L. Thomas, Was. (TE) | 14 | 109 | 7.8 | 15t | 2 |
| 25t) | Moore, Car. | 13 | 220 | 16.9 | 57t | 1 |
| 25t) | McLaurin, Was. | 13 | 164 | 12.6 | 33 | 0 |
| 25t) | Cook, N.O. (TE) | 13 | 149 | 11.5 | 41t | 3 |
| 25t) | A. Miller, Chi. | 13 | 136 | 10.5 | 28t | 1 |
| 25t) | M. Evans, T.B. | 13 | 122 | 9.4 | 22 | 4 |
| | | | | | | |

WEEK 14 / THROUGH SUNDAY, DECEMBER 13, 2020

| NFC | / LEADING SCORERS, NONKICKER | RS | | | | | |
|------|------------------------------|--------|--------|--------|-----|----|-----|
| Rank | Player, Team | TD | Rush | Rec | Ret | X2 | Pts |
| 1) | Cook, Min. (RB) | 15 | 14 | 1 | 0 | 3 | 96 |
| 2t) | D. Adams, G.B. (WR) | 14 | 0 | 14 | 0 | 0 | 84 |
| 2t) | Kamara, N.O. (RB) | 14 | 10 | 4 | 0 | 0 | 84 |
| 4) | Thielen, Min. (WR) | 12 | 0 | 12 | 0 | 1 | 74 |
| 5t) | M. Evans, T.B. (WR) | 11 | 0 | 11 | 0 | 0 | 66 |
| 5t) | *A. Gibson, Was. (RB) | 11 | 11 | 0 | 0 | 0 | 66 |
| 7t) | Metcalf, Sea. (WR) | 10 | 0 | 10 | 0 | 0 | 60 |
| 7t) | K. Murray, Ariz (QB) | 10 | 10 | 0 | 0 | 0 | 60 |
| 9t) | Carson, Sea. (RB) | 9 | 5 | 4 | 0 | 0 | 54 |
| 9t) | Drake, Ariz (RB) | 9 | 9 | 0 | 0 | 0 | 54 |
| 9t) | Gurley, Atl. (RB) | 9 | 9 | 0 | 0 | 0 | 54 |
| 9t) | A. Jones, G.B. (RB) | 9 | 7 | 2 | 0 | 0 | 54 |
| 9t) | Tonyan, G.B. (TE) | 9 | 0 | 9 | 0 | 0 | 54 |
| 14) | Ridley, Atl. (WR) | 8 | 0 | 8 | 0 | 1 | 50 |
| 15) | Lockett, Sea. (WR) | 8 | 0 | 8 | 0 | 0 | 48 |
| 16) | *Jefferson, Min. (WR) | 7 | 0 | 7 | 0 | 2 | 46 |
| 17) | Elliott, Dal. (RB) | 7 | 5 | 2 | 0 | 1 | 44 |
| 18t) | Davis, Car. (RB) | 7 | 5 | 2 | 0 | 0 | 42 |
| | Jones, T.B. (RB) | 7 | 6 | 1 | 0 | 0 | 42 |
| | *Swift, Det. (RB) | 7 | 5 | 2 | 0 | 0 | 42 |
| | Woods, LA-R (WR) | 7 | 2 | 5 | 0 | 0 | 42 |
| | Hockenson, Det. (TE) | 6 | 0 | 6 | 0 | 1 | 38 |
| | Montgomery, Chi. (RB) | 6 | 4 | 2 | 0 | 1 | 38 |
| | *Aiyuk, S.F. (WR) | 6 | 2 | 4 | 0 | 0 | 36 |
| | Cook, N.O. (TE) | 6 | 0 | 6 | 0 | 0 | 36 |
| | Gallman, NY-G (RB) | 6 | 6 | 0 | 0 | 0 | 36 |
| | Graham, Chi. (TE) | 6 | 0 | 6 | 0 | 0 | 36 |
| | Henderson, LA-R (RB) | 6 | 5 | 1 | 0 | 0 | 36 |
| | T. Hill, N.O. (QB) | 6 | 5 | 1 | 0 | 0 | 36 |
| | M. Jones, Det. (WR) | 6 | 0 | 6 | 0 | 0 | 36 |
| | Kirk, Ariz (WR) | 6 | 0 | 6 | 0 | 0 | 36 |
| | McCaffrey, Car. (RB) | 6 | 5 | 1 | 0 | 0 | 36 |
| | McKinnon, S.F. (RB) | 6 | 5 | 1 | 0 | 0 | 36 |
| | Dav. Moore, Sea. (WR) | 6 | 0 | 6 | 0 | 0 | 36 |
| | Peterson, Det. (RB) | 6 | 6 | 0 | 0 | 0 | 36 |
| | Robinson, Chi. (WR) | 6 6 | 0 5 | 6 1 | 0 | 0 | 36 |
| 24L) | Wilson, S.F. (RB) | О | 5 | Τ | 0 | 0 | 36 |

| NFC | / LEADING SCORERS, KICKERS | | | | | |
|------|----------------------------|-------|-------|-------|------|-----|
| Rank | Player, Team | PAT | FG | Pct | Long | Pts |
| 1) | Koo, Atl. | 25/28 | 33/34 | .971 | 54 | 124 |
| 2) | Succop, T.B. | 38/41 | 24/26 | .923 | 50 | 110 |
| 3) | Slye, Car. | 29/31 | 26/33 | .788 | 56 | 107 |
| 4) | Lutz, N.O. | 44/44 | 20/25 | .800 | 53 | 104 |
| 5) | Zuerlein, Dal. | 23/26 | 25/31 | .806 | 59 | 98 |
| 6) | Myers, Sea. | 43/46 | 18/18 | 1.000 | 61 | 97 |
| 7) | Gano, NY-G | 18/19 | 26/27 | .963 | 55 | 96 |
| 8) | Hopkins, Was. | 27/28 | 22/29 | .759 | 51 | 93 |
| 9) | Crosby, G.B. | 47/50 | 15/15 | 1.000 | 57 | 92 |
| 10t) | Prater, Det. | 33/34 | 19/26 | .731 | 59 | 90 |
| 10t) | Santos, Chi. | 27/28 | 21/23 | .913 | 55 | 90 |
| 12) | Z. Gonzalez, Ariz | 38/39 | 16/22 | .727 | 56 | 86 |
| 13) | Gould, S.F. | 31/32 | 17/19 | .895 | 52 | 82 |
| 14) | D. Bailey, Min. | 27/31 | 12/18 | .667 | 53 | 63 |
| 15) | Elliott, Phi. | 18/20 | 13/18 | .722 | 54 | 57 |
| 16) | Gay, IndLA-R | 13/13 | 6/8 | .750 | 48 | 31 |
| 17) | Nugent, Ariz | 2/ 2 | 4/4 | 1.000 | 37 | 14 |
| 18) | Forbath, CarChiLA-R | 4/5 | 2/ 3 | .667 | 23 | 10 |
| 19) | Fry, Atl. | 1/ 2 | 1/ 1 | 1.000 | 23 | 4 |

NFC / TOUCHBACKS ON KICKOFFS

| | 1000112110112 01: 1120110112 | |
|------|------------------------------|----------|
| Rank | Player, Team | TB |
| 1) | Pinion, T.B. | 67 |
| 2) | Slye, Car. | 61 |
| 3) | Hopkins, Was. | 55 |
| 4) | Lutz, N.O. | 52 |
| 5) | Zuerlein, Dal. | 46 |
| 6) | D. Bailey, Min. | 44 |
| 7) | Myers, Sea. | 43 |
| 8) | Crosby, G.B. | 42 |
| 9) | Z. Gonzalez, Ariz | 36 |
| 10) | Elliott, Phi. | 35 |
| 11) | Wishnowsky, S.F. | 34 |
| 12) | Santos, Chi. | 32 |
| 13) | Gano, NY-G | 26 |
| 14) | Koo, Atl. | 23 |
| 15) | Gay, IndLA-R | 19 |
| 16) | Fox, Det. | 16 |
| 17) | *Hofrichter, Atl. | 12 |
| 18) | Prater, Det. | <u>5</u> |
| 19t) | Forbath, CarChiLA-R | 4 |
| 19t) | J. Scott, G.B. | 4 |
| 21t) | Fry, Atl. | 2 |
| 21t) | Nugent, Ariz | 2 |
| 23) | Gould, S.F. | 1 |
| | | |

NFC / MOST YARDS FROM SCRIMMAGE

| NFC | / MOST YARDS FROM SCRIMMAGE | | m - + - 1 | | D | 1 | _ | D | | |
|------|-----------------------------|------|-----------|------|-------|-------|------|-------|------------------|------|
| D 1- | D] | 37 3 | Total | 7 | | shing | , | | eivir | _ |
| | Player, Team | | Att+Rec | 5.4 | Yards | | | Yards | 37 | Avg |
| 1) | Cook, Min. (RB) | 1674 | 310 | 6.2 | 1352 | | 5.0 | 322 | 3 <i>1</i> 77 | 8.7 |
| 2) | Kamara, N.O. (RB) | 1422 | 231 | | | 154 | 4.7 | 699 | | 9.1 |
| 3) | Metcalf, Sea. (WR) | 1180 | | 17.1 | 0 | 0 | | 1180 | | 17.1 |
| 4) | Hopkins, Ariz (WR) | 1155 | | 12.3 | 0 | - | | 1155 | | 12.3 |
| 5) | D. Adams, G.B. (WR) | 1144 | | 12.6 | 0 | 0 | | 1144 | | 12.6 |
| 6) | Elliott, Dal. (RB) | 1117 | 256 | 4.4 | | 211 | 3.9 | 285 | 45 | 6.3 |
| 7) | A. Jones, G.B. (RB) | 1108 | 198 | 5.6 | | 160 | 5.1 | 285 | 38 | 7.5 |
| 8) | Montgomery, Chi. (RB) | 1093 | 212 | 5.2 | | 170 | 4.5 | 333 | 42 | 7.9 |
| 9) | *Jefferson, Min. (WR) | 1080 | | 16.4 | 2 | 1 | 2.0 | 1078 | | 16.6 |
| 10) | Jones, T.B. (RB) | 1065 | 208 | 5.1 | | 180 | 5.0 | 165 | 28 | 5.9 |
| 11) | Ridley, Atl. (WR) | 1043 | | 14.9 | 14 | 3 | 4.7 | 1029 | | 15.4 |
| 12) | McLaurin, Was. (WR) | 1031 | | 13.7 | 30 | | 15.0 | 1001 | | 13.7 |
| 13) | Robinson, Chi. (WR) | 1026 | _ | 11.8 | -1 | 1 | -1.0 | 1027 | | 11.9 |
| 14) | Anderson, Car. (WR) | 1012 | | 11.8 | 16 | 3 | 5.3 | 996 | | 12.0 |
| 15) | Cooper, Dal. (WR) | 963 | | 11.5 | 21 | 4 | 5.3 | 942 | | 11.8 |
| 16) | Drake, Ariz (RB) | 951 | 219 | 4.3 | 848 | 201 | 4.2 | 103 | 18 | 5.7 |
| 17) | Moore, Car. (WR) | 945 | _ | 18.5 | 21 | | 21.0 | 924 | | 18.5 |
| 18) | Davis, Car. (RB) | 926 | 194 | 4.8 | | 137 | 4.1 | 371 | 57 | 6.5 |
| 19) | Woods, LA-R (WR) | 910 | 97 | 9.4 | 114 | 21 | 5.4 | 796 | 76 | 10.5 |
| 20) | Kupp, LA-R (WR) | 902 | 83 | 10.9 | 33 | 4 | 8.3 | 869 | 79 | 11.0 |
| 21) | *A. Gibson, Was. (RB) | 892 | 173 | 5.2 | 659 | 141 | 4.7 | 233 | 32 | 7.3 |
| 22) | Sanders, Phi. (RB) | 890 | 155 | 5.7 | | 132 | 5.7 | 144 | 23 | 6.3 |
| 23) | Lockett, Sea. (WR) | 886 | | 10.9 | 0 | 0 | | 886 | | 10.9 |
| 24) | *Lamb, Dal. (WR) | 802 | 69 | 11.6 | 60 | 8 | 7.5 | 742 | | 12.2 |
| 25) | Thielen, Min. (WR) | 775 | | | 15 | 3 | 5.0 | 760 | 60 | 12.7 |
| 26) | J. Jones, Atl. (WR) | 771 | 51 | 15.1 | 0 | 0 | | 771 | 51 | 15.1 |
| 27) | Edmonds, Ariz (RB) | 751 | 129 | 5.8 | 404 | 83 | 4.9 | 347 | 46 | 7.5 |
| 28) | Gurley, Atl. (RB) | 743 | 200 | 3.7 | 645 | 181 | 3.6 | 98 | 19 | 5.2 |
| 29) | Carson, Sea. (RB) | 737 | 129 | 5.7 | 505 | 99 | 5.1 | 232 | 30 | 7.7 |
| 30) | McKissic, Was. (RB) | 725 | 124 | 5.8 | 299 | 66 | 4.5 | 426 | 58 | 7.3 |

| NFC | / LEADERS IN FIRST DOWNS | | | |
|------|--------------------------|------|-----|-----|
| Rank | Player, Team | Rush | Rec | Tot |
| 1) | Cook, Min. (RB) | 77 | 16 | 93 |
| 2) | Kamara, N.O. (RB) | 47 | 31 | 78 |
| 3) | Elliott, Dal. (RB) | 55 | 17 | 72 |
| 4) | Hopkins, Ariz (WR) | 0 | 64 | 64 |
| 5t) | D. Adams, G.B. (WR) | 0 | 58 | 58 |
| 5t) | Montgomery, Chi. (RB) | 39 | 19 | 58 |
| 7t) | Drake, Ariz (RB) | 51 | 4 | 55 |
| 7t) | Metcalf, Sea. (WR) | 0 | 55 | 55 |
| 9t) | A. Jones, G.B. (RB) | 41 | 13 | 54 |
| 9t) | Robinson, Chi. (WR) | 0 | 54 | 54 |
| 11) | Ridley, Atl. (WR) | 1 | 50 | 51 |
| 12) | Cooper, Dal. (WR) | 1 | 49 | 50 |
| 13t) | Davis, Car. (RB) | 31 | | 48 |
| 13t) | McLaurin, Was. (WR) | 2 | 46 | 48 |
| 15) | Lockett, Sea. (WR) | 0 | 47 | 47 |
| 16t) | Jones, T.B. (RB) | | 2 | |
| 16t) | K. Murray, Ariz (QB) | 46 | 0 | 46 |
| 16t) | Woods, LA-R (WR) | 8 | 38 | 46 |
| 19t) | Anderson, Car. (WR) | 1 | | _ |
| | Henderson, LA-R (RB) | 37 | 8 | |
| | *Jefferson, Min. (WR) | | 44 | |
| | Carson, Sea. (RB) | 31 | | |
| 22t) | *A. Gibson, Was. (RB) | | 9 | |
| | Gurley, Atl. (RB) | | 3 | |
| | McKissic, Was. (RB) | 20 | | |
| | Moore, Car. (WR) | 1 | | |
| 22t) | Thielen, Min. (WR) | 0 | | |
| - | Kupp, LA-R (WR) | 3 | | |
| | Sanders, Phi. (RB) | | 7 | |
| | M. Evans, T.B. (WR) | | 40 | |
| 30t) | *Lamb, Dal. (WR) | 3 | 37 | 40 |

NFC / LEADING PUNTERS

| MIC | / HEADING FUNIERS | | | | | | | | | | | | |
|------|-------------------|----|-------|----|------|----|-----|-----|----|-----|-----|----|------|
| | | | | | | | | | | Opp | Ret | In | Net |
| Rank | Player, Team | No | Yards | Lg | Avg | TB | Blk | Dwn | OB | Ret | Yds | 20 | Avg |
| 1) | Fox, Det. | 48 | 2378 | 67 | 49.5 | 6 | 0 | 9 | 4 | 14 | 76 | 20 | 45.5 |
| 2) | M. Dickson, Sea. | 47 | 2316 | 67 | 49.3 | 6 | 0 | 8 | 3 | 19 | 153 | 23 | 43.5 |
| 3) | Way, Was. | 60 | 2907 | 61 | 48.5 | 2 | 0 | 9 | 0 | 29 | 172 | 22 | 44.9 |
| 4) | Johnston, Phi. | 58 | 2794 | 66 | 48.2 | 4 | 0 | 5 | 4 | 37 | 248 | 20 | 42.5 |
| 5) | Wishnowsky, S.F. | 52 | 2485 | 60 | 47.8 | 6 | 1 | 4 | 2 | 19 | 143 | 20 | 41.9 |
| 6) | *Charlton, Car. | 33 | 1525 | 67 | 46.2 | 3 | 0 | 3 | 2 | 14 | 159 | 14 | 39.6 |
| 7) | Hekker, LA-R | 55 | 2529 | 63 | 46.0 | 5 | 0 | 9 | 7 | 19 | 264 | 25 | 39.4 |
| 8) | O'Donnell, Chi. | 59 | 2694 | 64 | 45.7 | 5 | 0 | 9 | 2 | 24 | 287 | 25 | 39.1 |
| 9) | Pinion, T.B. | 47 | 2145 | 62 | 45.6 | 2 | 0 | 4 | 9 | 20 | 154 | 15 | 41.5 |
| 10) | J. Scott, G.B. | 38 | 1730 | 62 | 45.5 | 3 | 1 | 4 | 9 | 14 | 271 | 12 | 35.9 |
| 11) | Colquitt, Min. | 45 | 2032 | 59 | 45.2 | 3 | 2 | 6 | 0 | 28 | 281 | 8 | 36.0 |
| 12) | Dixon, NY-G | 55 | 2475 | 71 | 45.0 | 4 | 1 | 13 | 2 | 21 | 192 | 25 | 39.3 |
| 13) | Lee, Ariz | 45 | 1979 | 58 | 44.0 | 2 | 0 | 6 | 1 | 21 | 197 | 16 | 38.7 |
| 14) | Morstead, N.O. | 49 | 2087 | 58 | 42.6 | 2 | 0 | 5 | 3 | 14 | 53 | 21 | 40.7 |
| 15) | *Hofrichter, Atl. | 45 | 1874 | 56 | 41.6 | 2 | 0 | 4 | 4 | 17 | 90 | 14 | 38.8 |

NFC / LEADING PUNTERS, NET AVERAGE

| 111 0 | / HEIDING FUNTERS / HEI I | V | 101 | | | | | | | | | | |
|-------|---------------------------|----|-------|----|------|----|-----|-----|----|-----|-----|----|------|
| | | | | | | | | | | Opp | Ret | In | Net |
| Rank | Player, Team | No | Yards | Lg | Avg | TB | Blk | Dwn | OB | Ret | Yds | 20 | Avg |
| 1) | Fox, Det. | 48 | 2378 | 67 | 49.5 | 6 | 0 | 9 | 4 | 14 | 76 | 20 | 45.5 |
| 2) | Way, Was. | 60 | 2907 | 61 | 48.5 | 2 | 0 | 9 | 0 | 29 | 172 | 22 | 44.9 |
| 3) | M. Dickson, Sea. | 47 | 2316 | 67 | 49.3 | 6 | 0 | 8 | 3 | 19 | 153 | 23 | 43.5 |
| 4) | Johnston, Phi. | 58 | 2794 | 66 | 48.2 | 4 | 0 | 5 | 4 | 37 | 248 | 20 | 42.5 |
| 5) | Wishnowsky, S.F. | 52 | 2485 | 60 | 47.8 | 6 | 1 | 4 | 2 | 19 | 143 | 20 | 41.9 |
| 6) | Pinion, T.B. | 47 | 2145 | 62 | 45.6 | 2 | 0 | 4 | 9 | 20 | 154 | 15 | 41.5 |
| 7) | Morstead, N.O. | 49 | 2087 | 58 | 42.6 | 2 | 0 | 5 | 3 | 14 | 53 | 21 | 40.7 |
| 8) | *Charlton, Car. | 33 | 1525 | 67 | 46.2 | 3 | 0 | 3 | 2 | 14 | 159 | 14 | 39.6 |
| 9) | Hekker, LA-R | 55 | 2529 | 63 | 46.0 | 5 | 0 | 9 | 7 | 19 | 264 | 25 | 39.4 |
| 10) | Dixon, NY-G | 55 | 2475 | 71 | 45.0 | 4 | 1 | 13 | 2 | 21 | 192 | 25 | 39.3 |
| 11) | O'Donnell, Chi. | 59 | 2694 | 64 | 45.7 | 5 | 0 | 9 | 2 | 24 | 287 | 25 | 39.1 |
| 12) | *Hofrichter, Atl. | 45 | 1874 | 56 | 41.6 | 2 | 0 | 4 | 4 | 17 | 90 | 14 | 38.8 |
| 13) | Lee, Ariz | 45 | 1979 | 58 | 44.0 | 2 | 0 | 6 | 1 | 21 | 197 | 16 | 38.7 |
| 14) | Colquitt, Min. | 45 | 2032 | 59 | 45.2 | 3 | 2 | 6 | 0 | 28 | 281 | 8 | 36.0 |
| 15) | J. Scott, G.B. | 38 | 1730 | 62 | 45.5 | 3 | 1 | 4 | 9 | 14 | 271 | 12 | 35.9 |
| | | | | | | | | | | | | | |

NFC / PUNT RETURN LEADERS

| Rank | Player, Team | Ret | FC | Yards | Avg | Long | TD |
|------|-----------------|-----|----|-------|------|------|----|
| 1) | D. Harris, N.O. | 17 | 5 | 207 | 12.2 | 42 | 0 |
| 2) | *Lamb, Dal. | 20 | 5 | 152 | 7.6 | 27 | 0 |
| 3) | S. Sims, Was. | 19 | 16 | 141 | 7.4 | 22 | 0 |
| 4) | Ward, Phi. | 17 | 15 | 116 | 6.8 | 22 | 0 |
| 5) | Kirk, Ariz | 20 | 6 | 132 | 6.6 | 24 | 0 |
| 6) | Webster, LA-R | 20 | 13 | 110 | 5.5 | 15 | 0 |

NFC / KICKOFF RETURN LEADERS

| Rank | Player, Team | Ret | Yards | Avg | Long | TD |
|------|------------------|-----|-------|------|------|----|
| 1) | Patterson, Chi. | 29 | 873 | 30.1 | 104t | 1 |
| 2) | Agnew, Det. | 20 | 527 | 26.4 | 71 | 0 |
| 3) | Pollard, Dal. | 28 | 685 | 24.5 | 67 | 0 |
| 4) | Cooper, Car. | 18 | 430 | 23.9 | 38 | 0 |
| 5) | Edmonds, Ariz | 18 | 417 | 23.2 | 54 | 0 |
| 6) | D. Johnson, Was. | 22 | 487 | 22.1 | 46 | 0 |
| 7) | Scott, Phi. | 20 | 438 | 21.9 | 46 | 0 |
| 8) | Powell, Atl. | 17 | 343 | 20.2 | 29 | 0 |

NFC / LEADERS IN INTERCEPTIONS

| Rank | Player, Team | Int | Yards | Avg | Long | TD |
|------|-------------------|-----|-------|------|------|----|
| 1t) | C. Davis, T.B. | 4 | 42 | 10.5 | 34 | 0 |
| 1t) | Diggs, Sea. | 4 | 32 | 8.0 | 32 | 0 |
| 1t) | H. Smith, Min. | 4 | 24 | 6.0 | 16 | 0 |
| 1t) | D. Williams, LA-R | 4 | 21 | 5.3 | 19 | 0 |
| 1t) | Fuller, Was. | 4 | 0 | 0.0 | 0 | 0 |
| 6t) | Jackson, Car. | 3 | 110 | 36.7 | 66 | 0 |
| 6t) | J. Jenkins, N.O. | 3 | 53 | 17.7 | 36t | 1 |
| 6t) | *Fuller, LA-R | 3 | 45 | 15.0 | 37 | 0 |
| 6t) | M. Williams, N.O. | 3 | 37 | 12.3 | 20 | 0 |
| 6t) | Wreh-Wilson, Atl. | 3 | 26 | 8.7 | 23 | 0 |
| 6t) | Wilson, Min. | 3 | 23 | 7.7 | 16 | 0 |
| 6t) | Bradberry, NY-G | 3 | 19 | 6.3 | 19 | 0 |
| 6t) | Kirkpatrick, Ariz | 3 | 13 | 4.3 | 13 | 0 |
| 6t) | P. Peterson, Ariz | 3 | 7 | 2.3 | 7 | 0 |
| 6t) | Savage, G.B. | 3 | 4 | 1.3 | 4 | 0 |
| 6t) | Kendricks, Min. | 3 | 0 | 0.0 | 0 | 0 |

| NFC / | LEADERS IN SACKS | |
|-------|---|-------|
| | Player, Team | Sacks |
| | Donald, LA-R (DE) | 12.5 |
| | Hendrickson, N.O. (DE) | |
| 2t) | Z. Smith, G.B. (LB) | 10.5 |
| 4) | Reddick, Ariz (LB) | 10.0 |
| 5) | | 9.5 |
| 6t) | J. Adams, Sea. (DB) | 8.5 |
| 6t) | L. Williams, NY-G (DE) | 8.5 |
| | Barrett, T.B. (LB) | 8.0 |
| 9t) | Floyd, LA-R (LB) | 7.5 |
| 9t.) | Hyder, S.F. (DE) | 7.5 |
| | K. Mack, Chi. (LB) | 7.5 |
| | Graham, Phi. (DE) | 7.0 |
| 12t) | | 7.0 |
| | Sweat, Was. (DE) | 7.0 |
| 15t) | | 6.5 |
| | Jordan, N.O. (DE) | 6.5 |
| | Burns, Car. (DE) | 6.0 |
| 17t) | | 6.0 |
| | Sweat, Phi. (DE) | 6.0 |
| | Barnett, Phi. (DE) | 5.5 |
| | Kerrigan, Was. (DE) | 5.5 |
| | *Young, Was. (DE) | 5.5 |
| 23t) | | 5.0 |
| 23t) | ± , | 5.0 |
| 23t) | | 5.0 |
| 23t) | Gary, G.B. (LB) | 5.0 |
| 23t) | • | 5.0 |
| 23t) | | 5.0 |
| 23t) | | 5.0 |
| 23t) | | 5.0 |
| 23t) | | 5.0 |
| 32t) | Hargrave, Phi. (NT) | 4.5 |
| 32t) | Lawrence, Dal. (DE) | 4.5 |
| 32t) | J. Reed, Sea. (DT) | 4.5 |
| 35t) | Davis, N.O. (LB) | 4.0 |
| 35t) | | 4.0 |
| | Fox, LA-R (DE) | 4.0 |
| | Keke, G.B. (DE) | 4.0 |
| | Mayowa, Sea. (DE) | 4.0 |
| | Nichols, Chi. (NT) | 4.0 |
| 35t) | Ro. Smith, Chi. (LB) | 4.0 |

| NFC / | / FUMBLE RECOVERIES | | | |
|-------|----------------------|--------|--------|--------|
| Rank | Player, Team | TotRec | OffRec | DefRec |
| 1) | Wentz, Phi. | 4 | 4 | 0 |
| 2t) | Brady, T.B. | 3 | 3 | 0 |
| 2t) | T. Hill, N.O. | 3 | 3 | 0 |
| 2t) | Jones, NY-G | 3 | 3 | 0 |
| 2t) | Kamara, N.O. | 3 | 3 | 0 |
| 2t) | Tuioti-Mariner, Atl. | 3 | 1 | 2 |
| 7t) | Boston, Car. | 2 | 0 | 2 |
| 7t) | Brees, N.O. | 2 | 2 | 0 |
| 7t) | *Callaway, N.O. | 2 | 0 | 2 |
| 7t) | *Chinn, Car. | 2 | 0 | 2 |
| 7t) | David, T.B. | 2 | 0 | 2 |
| 7t) | Elliott, Dal. | 2 | 2 | 0 |
| 7t) | Floyd, LA-R | 2 | 0 | 2 |
| 7t) | Foles, Chi. | 2 | 2 | 0 |
| 7t) | Gray, N.O. | 2 | 2 | 0 |
| 7t) | M. Harris, S.F. | 2 | 0 | 2 |
| | *Hartsfield, Car. | 2 | 0 | 2 |
| 7t) | Haynes, Car. | 2 | 0 | 2 |
| 7t) | Hill, LA-R | 2 | 0 | 2 |
| 7t) | *Hurts, Phi. | 2 | 2 | 0 |
| 7t) | Kelce, Phi. | 2 | 2 | 0 |
| 7t) | K. Mack, Chi. | 2 | 0 | 2 |
| 7t) | McLeod, Phi. | 2 | 0 | 2 |
| | *Metellus, Min. | 2 | 1 | 1 |
| 7t) | A. Miller, Chi. | 2 | 2 | 0 |
| 7t) | Dav. Moore, Sea. | 2 | 2 | 0 |
| 7t) | K. Murray, Ariz | 2 | 2 | 0 |
| 7t) | Obada, Car. | 2 | 0 | 2 |
| 7t) | Pierre-Paul, T.B. | 2 | 0 | 2 |
| 7t) | Reynolds, LA-R | 2 | 2 | 0 |
| 7t) | Sherfield, Ariz | 2 | 0 | 2 |
| 7t) | S. Sims, Was. | 2 | 2 | 0 |
| 7t) | Smith, N.O. | 2 | 2 | 0 |
| 7t) | Z. Smith, G.B. | 2 | 0 | 2 |
| 7t) | *Swain, Sea. | 2 | 1 | 1 |
| 7t) | Trubisky, Chi. | 2 | 2 | 0 |
| 7t) | P. Williams, N.O. | 2 | 0 | 2 |
| 7t) | D. Wilson, Dal. | 2 | 0 | 2 |
| | Wilson, Min. | 2 | 0 | 2 |
| | *Wright, Was. | 2 | 2 | 0 |
| 7t) | Wright, Sea. | 2 | 0 | 2 |
| - / | <u> </u> | _ | _ | _ |
| | | | | |

NFC / OFFENSIVE FUMBLE RECOVERIES

| Rank | Player, Team | Ret | Yards | Avg | Long | TD |
|------|------------------|-----|-------|------|------|----|
| 1) | Wentz, Phi. | 4 | 0 | 0.0 | 0 | 0 |
| 2t) | Brady, T.B. | 3 | 0 | 0.0 | 0 | 0 |
| 2t) | T. Hill, N.O. | 3 | 0 | 0.0 | 0 | 0 |
| 2t) | Jones, NY-G | 3 | 0 | 0.0 | 0 | 0 |
| 2t) | Kamara, N.O. | 3 | 0 | 0.0 | 0 | 0 |
| 6t) | Brees, N.O. | 2 | 0 | 0.0 | 0 | 0 |
| 6t) | Elliott, Dal. | 2 | 0 | 0.0 | 0 | 0 |
| 6t) | Foles, Chi. | 2 | 0 | 0.0 | 0 | 0 |
| 6t) | Gray, N.O. | 2 | 0 | 0.0 | 0 | 0 |
| 6t) | *Hurts, Phi. | 2 | 0 | 0.0 | 0 | 0 |
| 6t) | Kelce, Phi. | 2 | 0 | 0.0 | 0 | 0 |
| 6t) | A. Miller, Chi. | 2 | 0 | 0.0 | 0 | 0 |
| 6t) | Dav. Moore, Sea. | 2 | 0 | 0.0 | 0 | 0 |
| 6t) | K. Murray, Ariz | 2 | 0 | 0.0 | 0 | 0 |
| 6t) | S. Sims, Was. | 2 | 0 | 0.0 | 0 | 0 |
| 6t) | Smith, N.O. | 2 | 0 | 0.0 | 0 | 0 |
| 6t) | Trubisky, Chi. | 2 | 0 | 0.0 | 0 | 0 |
| 6t) | *Wright, Was. | 2 | 0 | 0.0 | 0 | 0 |
| 6t) | Reynolds, LA-R | 2 | -2 | -1.0 | 8 | 0 |

NFC / DEFENSIVE FUMBLE RECOVERIES

| Rank | Player, Team | Ret | Yards | Avg | Long | TD |
|------|----------------------|-----|-------|------|------|----|
| 1t) | Obada, Car. | 2 | 54 | 27.0 | 54 | 0 |
| 1t) | McLeod, Phi. | 2 | 50 | 25.0 | 53t | 1 |
| 1t) | *Chinn, Car. | 2 | 45 | 22.5 | 28t | 2 |
| 1t) | Hill, LA-R | 2 | 20 | 10.0 | 20t | 1 |
| 1t) | Wilson, Min. | 2 | 7 | 3.5 | 4 | 0 |
| 1t) | Pierre-Paul, T.B. | 2 | 6 | 3.0 | 6 | 0 |
| 1t) | Haynes, Car. | 2 | 1 | 0.5 | 1 | 0 |
| 1t) | Tuioti-Mariner, Atl. | 2 | 1 | 0.5 | 1 | 0 |
| 1t) | Boston, Car. | 2 | 0 | 0.0 | 0 | 0 |
| 1t) | *Callaway, N.O. | 2 | 0 | 0.0 | 0 | 0 |
| 1t) | David, T.B. | 2 | 0 | 0.0 | 0 | 0 |
| 1t) | Floyd, LA-R | 2 | 0 | 0.0 | 0 | 0 |
| 1t) | M. Harris, S.F. | 2 | 0 | 0.0 | 0 | 0 |
| 1t) | *Hartsfield, Car. | 2 | 0 | 0.0 | 0 | 0 |
| 1t) | K. Mack, Chi. | 2 | 0 | 0.0 | 0 | 0 |
| 1t) | Sherfield, Ariz | 2 | 0 | 0.0 | 0 | 0 |
| 1t) | Z. Smith, G.B. | 2 | 0 | 0.0 | 0 | 0 |
| 1t) | P. Williams, N.O. | 2 | 0 | 0.0 | 0 | 0 |
| 1t) | D. Wilson, Dal. | 2 | 0 | 0.0 | 0 | 0 |
| 1t) | Wright, Sea. | 2 | 0 | 0.0 | 0 | 0 |

NFL / LEADING PASSERS

| NET / TEMPING PASSERS | | | | | | | |
|--------------------------|------|------|------|------|---------|-------------|-------------------------|
| | | | Pct | | Avg | Pct | Pct Rating |
| Player, Team | Att | Comp | _ | | Gain TD | TD Long Int | Int Points |
| Rodgers, G.B. | 448 | | 69.6 | | 8.23 39 | 8.7 78t 4 | 0.9 119.7 |
| Mahomes, K.C. | 497 | | 68.4 | | 8.47 33 | 6.6 75t 5 | 1.0 112.3 |
| Brees, N.O. | 298 | | 73.5 | | 7.37 18 | 6.0 52t 3 | 1.0 110.0 |
| Watson, Hou. | 431 | | 68.9 | | 8.73 25 | 5.8 77t 6 | 1.4 109.4 |
| Wilson, Sea. | 463 | 326 | 70.4 | 3685 | 7.96 36 | 7.8 62 12 | 2.6 109.0 |
| Tannehill, Ten. | 403 | 265 | 65.8 | 3209 | 7.96 28 | 6.9 73t 5 | 1.2 108.0 |
| J. Allen, Buf. | 471 | 323 | 68.6 | 3641 | 7.73 28 | 5.9 49 9 | 1.9 103.3 |
| Cousins, Min. | 400 | 270 | 67.5 | 3298 | 8.24 27 | 6.8 71t 12 | 3.0 102.7 |
| Carr, L.V. | 440 | | 68.2 | | 7.60 24 | 5.5 72t 7 | 1.6 102.1 |
| Prescott, Dal. | 222 | | 68.0 | | 8.36 9 | 4.1 58 4 | 1.8 99.6 |
| Mayfield, Cle. | 327 | 205 | 62.7 | 2442 | 7.47 21 | 6.4 75t 7 | 2.1 97.9 |
| Rivers, Ind. | 454 | 309 | 68.1 | 3507 | 7.72 20 | 4.4 55 9 | 2.0 97.4 |
| Brady, T.B. | 497 | 322 | 64.8 | 3496 | 7.03 30 | 6.0 50 11 | 2.2 96.3 |
| Bridgewater, Car. | 406 | 287 | 70.7 | 3102 | 7.64 14 | 3.4 75t 8 | 2.0 96.1 |
| *Tagovailoa, Mia. | 184 | 114 | 62.0 | 1214 | 6.60 9 | 4.9 35 1 | 0.5 95.2 |
| Roethlisberger, Pit. | 521 | 345 | 66.2 | 3292 | 6.32 29 | 5.6 84t 9 | 1.7 94.9 |
| Stafford, Det. | 462 | 295 | 63.9 | 3522 | 7.62 22 | 4.8 73 9 | 1.9 94.8 |
| K. Murray, Ariz | 461 | 309 | 67.0 | 3231 | 7.01 23 | 5.0 80t 10 | 2.2 94.7 |
| *Herbert, LA-C | 499 | | 66.3 | | 6.95 25 | 5.0 72t 10 | 2.0 94.7 |
| Trubisky, Chi. | 199 | 127 | 63.8 | 1336 | 6.71 13 | 6.5 35 5 | 2.5 94.5 |
| Jackson, Bal. | 293 | 187 | 63.8 | 2055 | 7.01 17 | 5.8 47 7 | 2.4 93.9 |
| Minshew, Jac. | 298 | 194 | 65.1 | 2033 | 6.82 14 | 4.7 51 5 | 1.7 93.4 |
| Fitzpatrick, Mia. | 254 | 174 | 68.5 | 1909 | 7.52 12 | 4.7 70 8 | 3.1 93.1 |
| Goff, LA-R | 475 | 324 | 68.2 | 3509 | 7.39 18 | 3.8 56t 11 | 2.3 92.7 |
| *Burrow, Cin. | 404 | 264 | 65.3 | 2688 | 6.65 13 | 3.2 67 5 | 1.2 89.8 |
| Ryan, Atl. | 498 | 317 | 63.7 | 3660 | 7.35 19 | 3.8 63 11 | 2.2 89.3 |
| Mullens, S.F. | 290 | 190 | 65.5 | 2218 | 7.65 10 | 3.4 49 10 | 3.4 85.7 |
| Dalton, Dal. | 223 | 146 | 65.5 | 1340 | 6.01 9 | 4.0 54t 6 | 2.7 83.9 |
| Foles, Chi. | 311 | 202 | 65.0 | 1852 | 5.95 10 | 3.2 50 8 | 2.6 81.0 |
| Smith, Was. | 220 | 146 | 66.4 | 1420 | 6.45 4 | 1.8 68t 6 | 2.7 79.0 |
| Newton, N.E. | 301 | 199 | 66.1 | 2172 | 7.22 5 | 1.7 50 10 | 3.3 78.9 |
| Jones, NY-G | 382 | 239 | 62.6 | 2462 | 6.45 8 | 2.1 53 9 | 2.4 78.2 |
| Lock, Den. | 323 | 185 | 57.3 | 2198 | 6.80 13 | 4.0 61 13 | 4.0 74.8 |
| Wentz, Phi. | 437 | 251 | 57.4 | 2620 | 6.00 16 | 3.7 59 15 | 3.4 72.8 |
| Darnold, NY-J | 267 | 156 | 58.4 | 1560 | 5.84 5 | 1.9 69t 9 | 3.4 67.3 |
| | | | | | | | |
| NFL / LEADING PASSERS, R | ANKS | | | | | | |
| | | | Pct | | Avg | Pct | Pct Rating |
| D1 III | | ~ | ~ | ** 7 | a ' mp | FFD T T 1 | T 1 D 1 1 |

| | | | PCC | | Avg | PCL | | | Racing |
|----------------------|-----|------|-----|-----|---------|-----|--------|----|--------|
| Player, Team | | Comp | - | Yds | Gain TD | | ng Int | | Points |
| Rodgers, G.B. | 12 | 9 | 4 | 3t | 5 1 | 1 | 3t | 2 | 1 |
| Mahomes, K.C. | 4t | 2 | 8 | 1 | 2 3 | 5 | 5t | 3 | 2 |
| Brees, N.O. | 25t | 21 | 1 | 24 | 17 17t | 8 | 2 | 4 | 3 |
| Watson, Hou. | 15 | 13 | 5 | 2 | 1 9t | 12 | 10t | 7 | 4 |
| Wilson, Sea. | 8 | 4 | 3 | 3t | 7 2 | 2 | 32t | 26 | 5 |
| Tannehill, Ten. | 18 | 17 | 19 | 16 | 6 6t | 3 | 5t | 6 | 6 |
| J. Allen, Buf. | 7 | 6 | 6 | 6 | 8 6t | 10 | 19t | 12 | 7 |
| Cousins, Min. | 19 | 16 | 13 | 13 | 4 8 | 4 | 32t | 29 | 8 |
| Carr, L.V. | 13 | 12 | 10 | 12 | 13 11 | 14 | 13t | 8 | 9 |
| Prescott, Dal. | 32 | 31 | 12 | 29 | 3 29t | 22 | 3t | 11 | 10 |
| Mayfield, Cle. | 21 | 22 | 30 | 21 | 15 14 | 7 | 13t | 17 | 11 |
| Rivers, Ind. | 11 | 10t | 11 | 9 | 9 15 | 21 | 19t | 15 | 12 |
| Brady, T.B. | 4t | 7 | 25 | 10 | 20 4 | 9 | 29t | 20 | 13 |
| Bridgewater, Car. | 16 | 15 | 2 | 17 | 11 21t | 28t | 16t | 14 | 14 |
| *Tagovailoa, Mia. | 35 | 35 | 32 | 35 | 28 29t | 17 | 1 | 1 | 15 |
| Roethlisberger, Pit. | 1 | 1 | 17 | 14 | 31 5 | 13 | 19t | 10 | 16 |
| Stafford, Det. | 9 | 14 | 26 | 7 | 12 13 | 18 | 19t | 13 | 17 |
| K. Murray, Ariz | 10 | 10t | 14 | 15 | 22 12 | 16 | 25t | 18 | 18 |
| *Herbert, LA-C | 2 | 3 | 16 | 11 | 23 9t | 15 | 25t | 16 | 19 |
| Trubisky, Chi. | 34 | 34 | 28 | 34 | 26 23t | 6 | 5t | 24 | 20 |
| Jackson, Bal. | 27 | 27 | 27 | 26 | 21 19 | 11 | 13t | 23 | 21 |
| Minshew, Jac. | 25t | 25 | 23 | 27 | 24 21t | 20 | 5t | 9 | 22 |
| Fitzpatrick, Mia. | 30 | 29 | 7 | 28 | 14 26 | 19 | 16t | 30 | 23 |
| Goff, LA-R | 6 | 5 | 9 | 8 | 16 17t | 26 | 29t | 21 | 24 |
| *Burrow, Cin. | 17 | 18 | 22 | 18 | 27 23t | 30 | 5t | 5 | 25 |
| Ryan, Atl. | 3 | 8 | 29 | 5 | 18 16 | 25 | 29t | 19 | 26 |
| Mullens, S.F. | 28 | 26 | 20 | 22 | 10 27t | 28t | 25t | 34 | 27 |
| Dalton, Dal. | 31 | 32t | 21 | 33 | 32 29t | 23 | 10t | 27 | 28 |
| Foles, Chi. | 23 | 23 | 24 | 30 | 34 27t | 31 | 16t | 25 | 29 |
| Smith, Was. | 33 | 32t | 15 | 32 | 29 37t | 34 | 10t | 28 | 30 |
| Newton, N.E. | 24 | 24 | 18 | 25 | 19 35t | 35 | 25t | 31 | 31 |
| Jones, NY-G | 20 | 20 | 31 | 20 | 30 32 | 32 | 19t | 22 | 32 |
| Lock, Den. | 22 | 28 | 35 | 23 | 25 23t | 24 | 34 | 35 | 33 |
| Wentz, Phi. | 14 | 19 | 34 | 19 | 33 20 | 27 | 35 | 33 | 34 |
| Darnold, NY-J | 29 | 30 | 33 | 31 | 35 35t | 33 | 19t | 32 | 35 |
| · | | | | | | | | | |

| NFL | / FOURTH-QUARTER PASSIN | IG LEA | DERS | | | | | | |
|--|--|--|---|---|---|---|---|---|--|
| | Player, Team | | _ | Comp% | | YPA TD | | | Int% Rating |
| 1) | Cousins, Min. | 108 | 74 | 68.5 | 894 | 8.28 11 | | 1 | 0.9 123.8 |
| 2) 3) | Brees, N.O. | 64 | 50 74 | 78.1 | 503 886 | 7.86 4 8.36 10 | | 0 2 | 0.0 120.2 1.9 118.7 |
| 3) 4) | Mahomes, K.C. *Tagovailoa, Mia. | 106 41 | 30 | 69.8 73.2 | 303 | 7.39 3 | 9.4 7.3 | 0 | 0.0 118.2 |
| 5) | Watson, Hou. | 119 | 80 | 67.2 | 1076 | 9.04 10 | 8.4 | 2 | 1.7 116.8 |
| 6) | Brady, T.B. | 108 | 72 | 66.7 | 847 | 7.84 9 | 8.3 | 1 | 0.9 114.2 |
| 7) | Trubisky, Chi. | 56 | 37 | 66.1 | 339 | 6.05 6 | 10.7 | 1 | 1.8 110.6 |
| 8) | Goff, LA-R | 92 | 63 | 68.5 | 739 | 8.03 6 | | 1 | 1.1 109.8 |
| 9) | Roethlisberger, Pit. | 119 | 89 | 74.8 | 791 | 6.65 10 | 8.4 | 3 | 2.5 109.6 |
| 10) | Rodgers, G.B. | 93 | 64 | 68.8 | 706 | 7.59 5 | 5.4 | 0 | 0.0 109.0 |
| 11) | J. Allen, Buf. | 109 | 76 | 69.7 | 999 | 9.17 7 | | 3 | 2.8 108.3 |
| 12) | Tannehill, Ten. | 113 | 77 | 68.1 | 732 | 6.48 8 | | 1 | 0.9 105.8 |
| 13) | Mullens, S.F. | 118 | 82 74 | 69.5 | 997 738 | 8.45 6 6.96 6 | 5.1 5.7 | 3 2 | 2.5 101.6 1.9 100.3 |
| 14) 15) | *Burrow, Cin. Jackson, Bal. | 106 53 | 33 | 69.8 62.3 | 736 350 | 6.96 6 6.60 2 | | 0 | 0.0 94.1 |
| 16) | Prescott, Dal. | 88 | 57 | 64.8 | 631 | 7.17 4 | | 2 | 2.3 91.6 |
| 17) | Dalton, Dal. | 71 | 48 | 67.6 | 431 | 6.07 4 | | 2 | 2.8 90.8 |
| 18) | Wilson, Sea. | 119 | 73 | 61.3 | 915 | 7.69 8 | | 5 | 4.2 90.1 |
| 19) | Bridgewater, Car. | 118 | 85 | 72.0 | 1013 | 8.58 1 | 0.8 | 3 | 2.5 90.1 |
| 20) | Foles, Chi. | 123 | 77 | 62.6 | 697 | 5.67 7 | 5.7 | 2 | 1.6 90.1 |
| 21) | Carr, L.V. | 105 | 69 | 65.7 | 632 | 6.02 6 | 5.7 | 3 | 2.9 89.1 |
| 22) | K. Murray, Ariz | 96 | 58 | 60.4 | 656 | 6.83 6 | 6.3 | 3 | 3.1 88.7 |
| 23) | Minshew, Jac. | 118 | 70 | 59.3 | 745 | 6.31 6 | 5.1 | 2 | 1.7 87.7 |
| 24) | Mayfield, Cle. | 54 | 29 | 53.7 | 390 | 7.22 4 | | 2 | 3.7 86.2 |
| 25) | Stafford, Det. | 147 | 90 | 61.2 | 1032 | 7.02 5 | | 3 | 2.0 85.2 |
| 26) | Rivers, Ind. | 109 | 73 | 67.0 | 772 | 7.08 3 | | 3 | 2.8 85.1 |
| 27) 28) | Haskins, Was. | 36 87 | 22 56 | 61.1 64.4 | 286 598 | 7.94 1 6.87 1 | | 1 1 | 2.8 83.8 1.1 83.4 |
| 29) | Newton, N.E. *Herbert, LA-C | 141 | 95 | 67.4 | 885 | 6.28 4 | | 4 | 2.8 82.0 |
| 30) | Wentz, Phi. | 130 | 70 | 53.8 | 725 | 5.58 8 | 6.2 | 4 | 3.1 77.9 |
| 31) | Ryan, Atl. | 140 | 86 | 61.4 | 1026 | 7.33 5 | 3.6 | 6 | 4.3 77.9 |
| 32) | Smith, Was. | 66 | 39 | 59.1 | 424 | 6.42 2 | | 2 | 3.0 75.6 |
| 33) | Jones, NY-G | 119 | 69 | 58.0 | 663 | 5.57 3 | | 2 | 1.7 75.0 |
| 34) | Lock, Den. | 101 | 56 | 55.4 | 724 | 7.17 7 | | 7 | 6.9 72.4 |
| 35) | Fitzpatrick, Mia. | 65 | 42 | 64.6 | 396 | 6.09 2 | 3.1 | 4 | 6.2 65.9 |
| 36) | Darnold, NY-J | 64 | 36 | 56.3 | 304 | 4.75 1 | 1.6 | 2 | 3.1 60.9 |
| 37) | Flacco, NY-J | 48 | 22 | 45.8 | 230 | 4.79 1 | | 1 | 2.1 58.5 |
| 38) | Stidham, N.E. | 33 | 18 | 54.5 | 212 | 6.42 2 | 6.1 | 3 | 9.1 56.6 |
| 39) | *Luton, Jac. | 37 | 21 | 56.8 | 186 | 5.03 0 | 0.0 | 2 | 5.4 47.8 |
| | | | | | | | | | |
| NFL | / THIRD-DOWN PASSING LI | EADERS | 3 | | | | | | |
| | Player, Team | | - | Comp% | Yards | YPA TD | TD% | Int | Int% Rating |
| 1) | Mahomes, K.C. | 105 | 68 | 64.8 | 974 | 9.28 10 | 9.5 | 0 | 0.0 126.4 |
| 2) | Minshew, Jac. | 67 | 46 | 68.7 | 507 | 7.57 6 | 9.0 | 1 | 1.5 114.5 |
| 3) | Brees, N.O. | 75 | 57 | 76.0 | 549 | 7.32 5 | 6.7 | 1 | 1.3 112.6 |
| 4) | Rodgers, G.B. | 119 | 76 | 63.9 | 1122 | 9.43 10 | 8.4 | 3 | 2.5 112.1 |
| 5) | Carr, L.V. | 120 | 80 | 66.7 | 1136 | 9.47 7 | | 2 | 1.7 109.6 |
| 6) | Brady, T.B. | 133 | 81 | 60.9 | 869 | 6.53 11 | | 0 | 0.0 107.6 |
| 7) | Cousins, Min. | 96 | 64 | 66.7 | 790 | 8.23 6 | 6.3 | 2 | 2.1 104.1 |
| 8) 9) | *Herbert, LA-C J. Allen, Buf. | 131 94 | 84 62 | 64.1 66.0 | 954 713 | 7.28 13 7.59 5 | 9.9 5.3 | 6 2 | 4.6 99.9 2.1 97.5 |
| 10) | Ryan, Atl. | 118 | 74 | 62.7 | 839 | 7.39 3 | | 2 | 1.7 96.7 |
| 11) | Jones, NY-G | 110 | 75 | 68.2 | 808 | 7.35 4 | | 2 | 1.8 94.1 |
| 12) | Stafford, Det. | 112 | 69 | 61.6 | 1004 | 8.96 4 | | 3 | 2.7 91.5 |
| 13) | | 123 | 81 | 65.9 | 1015 | | | 4 | |
| | GOII, LA-R | | | | | 8.∠5 5 | 4.1 | | 3.3 91.3 |
| 14) | Goff, LA-R Jackson, Bal. | 83 | 50 | 60.2 | 582 | 8.25 5 7.01 6 | 7.2 | 3 | 3.3 91.3 3.6 90.5 |
| 15) | | | | | | | 7.2 | | |
| 15) 16) | Jackson, Bal. Watson, Hou. Roethlisberger, Pit. | 83 102 144 | 50 | 60.2 | 582 | 7.01 6 | 7.2 3.9 | 3 2 3 | 3.6 90.5 2.0 89.7 2.1 89.6 |
| 15) 16) 17) | Jackson, Bal. Watson, Hou. Roethlisberger, Pit. Rivers, Ind. | 83 102 144 114 | 50 59 91 73 | 60.2 57.8 63.2 64.0 | 582 846 944 887 | 7.01 6 8.29 4 6.56 7 7.78 6 | 7.2 3.9 4.9 5.3 | 3 2 3 5 | 3.6 90.5 2.0 89.7 2.1 89.6 4.4 87.1 |
| 15) 16) 17) 18) | Jackson, Bal. Watson, Hou. Roethlisberger, Pit. Rivers, Ind. Bridgewater, Car. | 83 102 144 114 100 | 50 59 91 73 69 | 60.2 57.8 63.2 64.0 69.0 | 582 846 944 887 781 | 7.01 6 8.29 4 6.56 7 7.78 6 7.81 2 | 7.2 3.9 4.9 5.3 2.0 | 3 2 3 5 3 | 3.6 90.5 2.0 89.7 2.1 89.6 4.4 87.1 3.0 86.3 |
| 15) 16) 17) 18) 19) | Jackson, Bal. Watson, Hou. Roethlisberger, Pit. Rivers, Ind. Bridgewater, Car. Tannehill, Ten. | 83 102 144 114 100 102 | 50 59 91 73 69 54 | 60.2 57.8 63.2 64.0 69.0 52.9 | 582 846 944 887 781 542 | 7.01 6 8.29 4 6.56 7 7.78 6 7.81 2 5.31 5 | 7.2 3.9 4.9 5.3 2.0 4.9 | 3 2 3 5 3 1 | 3.6 90.5 2.0 89.7 2.1 89.6 4.4 87.1 3.0 86.3 1.0 80.6 |
| 15) 16) 17) 18) 19) | Jackson, Bal. Watson, Hou. Roethlisberger, Pit. Rivers, Ind. Bridgewater, Car. Tannehill, Ten. Mullens, S.F. | 83 102 144 114 100 102 | 50 59 91 73 69 54 | 60.2 57.8 63.2 64.0 69.0 52.9 58.3 | 582 846 944 887 781 542 477 | 7.01 6 8.29 4 6.56 7 7.78 6 7.81 2 5.31 5 | 7.2 3.9 4.9 5.3 2.0 4.9 6.9 | 3 2 3 5 3 1 | 3.6 90.5 2.0 89.7 2.1 89.6 4.4 87.1 3.0 86.3 1.0 80.6 5.6 78.3 |
| 15) 16) 17) 18) 19) 20) 21) | Jackson, Bal. Watson, Hou. Roethlisberger, Pit. Rivers, Ind. Bridgewater, Car. Tannehill, Ten. Mullens, S.F. Wentz, Phi. | 83 102 144 114 100 102 72 98 | 50 59 91 73 69 54 42 54 | 60.2 57.8 63.2 64.0 69.0 52.9 58.3 55.1 | 582 846 944 887 781 542 477 628 | 7.01 6 8.29 4 6.56 7 7.78 6 7.81 2 5.31 5 6.63 5 6.41 3 | 7.2 3.9 4.9 5.3 2.0 4.9 6.9 3.1 | 3 2 3 5 3 1 4 2 | 3.6 90.5 2.0 89.7 2.1 89.6 4.4 87.1 3.0 86.3 1.0 80.6 5.6 78.3 2.0 76.4 |
| 15) 16) 17) 18) 19) 20) 21) 22) | Jackson, Bal. Watson, Hou. Roethlisberger, Pit. Rivers, Ind. Bridgewater, Car. Tannehill, Ten. Mullens, S.F. Wentz, Phi. *Burrow, Cin. | 83 102 144 114 100 102 72 98 91 | 50 59 91 73 69 54 42 54 55 | 60.2 57.8 63.2 64.0 69.0 52.9 58.3 55.1 60.4 | 582 846 944 887 781 542 477 628 639 | 7.01 6 8.29 4 6.56 7 7.78 6 7.81 2 5.31 5 6.63 5 6.41 3 7.02 2 | 7.2 3.9 4.9 5.3 2.0 4.9 6.9 3.1 2.2 | 3 2 3 5 3 1 4 2 3 | 3.6 90.5 2.0 89.7 2.1 89.6 4.4 87.1 3.0 86.3 1.0 80.6 5.6 78.3 2.0 76.4 3.3 75.3 |
| 15) 16) 17) 18) 19) 20) 21) 22) 23) | Jackson, Bal. Watson, Hou. Roethlisberger, Pit. Rivers, Ind. Bridgewater, Car. Tannehill, Ten. Mullens, S.F. Wentz, Phi. *Burrow, Cin. Newton, N.E. | 83 102 144 114 100 102 72 98 91 67 | 50 59 91 73 69 54 42 54 55 45 | 60.2 57.8 63.2 64.0 69.0 52.9 58.3 55.1 60.4 67.2 | 582 846 944 887 781 542 477 628 639 400 | 7.01 6 8.29 4 6.56 7 7.78 6 7.81 2 5.31 5 6.63 5 6.41 3 7.02 2 5.97 2 | 7.2 3.9 4.9 5.3 2.0 4.9 6.9 3.1 2.2 3.0 | 3 2 3 5 3 1 4 2 3 3 | 3.6 90.5 2.0 89.7 2.1 89.6 4.4 87.1 3.0 86.3 1.0 80.6 5.6 78.3 2.0 76.4 3.3 75.3 4.5 74.2 |
| 15) 16) 17) 18) 19) 20) 21) 22) 23) 24) | Jackson, Bal. Watson, Hou. Roethlisberger, Pit. Rivers, Ind. Bridgewater, Car. Tannehill, Ten. Mullens, S.F. Wentz, Phi. *Burrow, Cin. Newton, N.E. Wilson, Sea. | 83 102 144 114 100 102 72 98 91 67 94 | 50 59 91 73 69 54 42 54 55 45 | 60.2 57.8 63.2 64.0 69.0 52.9 58.3 55.1 60.4 67.2 61.7 | 582 846 944 887 781 542 477 628 639 400 610 | 7.01 6 8.29 4 6.56 7 7.78 6 7.81 2 5.31 5 6.63 5 6.41 3 7.02 2 5.97 2 6.49 4 | 7.2 3.9 4.9 5.3 2.0 4.9 6.9 3.1 2.2 3.0 4.3 | 3 2 3 5 3 1 4 2 3 3 5 | 3.6 90.5 2.0 89.7 2.1 89.6 4.4 87.1 3.0 86.3 1.0 80.6 5.6 78.3 2.0 76.4 3.3 75.3 4.5 74.2 5.3 72.6 |
| 15) 16) 17) 18) 19) 20) 21) 22) 23) 24) 25) | Jackson, Bal. Watson, Hou. Roethlisberger, Pit. Rivers, Ind. Bridgewater, Car. Tannehill, Ten. Mullens, S.F. Wentz, Phi. *Burrow, Cin. Newton, N.E. Wilson, Sea. Mayfield, Cle. | 83 102 144 114 100 102 72 98 91 67 94 97 | 50 59 91 73 69 54 42 54 55 45 58 52 | 60.2 57.8 63.2 64.0 69.0 52.9 58.3 55.1 60.4 67.2 61.7 53.6 | 582 846 944 887 781 542 477 628 639 400 610 562 | 7.01 6 8.29 4 6.56 7 7.78 6 7.81 2 5.31 5 6.63 5 6.41 3 7.02 2 5.97 2 6.49 4 5.79 5 | 7.2 3.9 4.9 5.3 2.0 4.9 6.9 3.1 2.2 3.0 4.3 5.2 | 3 2 3 5 3 1 4 2 3 3 | 3.6 90.5 2.0 89.7 2.1 89.6 4.4 87.1 3.0 86.3 1.0 80.6 5.6 78.3 2.0 76.4 3.3 75.3 4.5 74.2 5.3 72.6 4.1 70.9 |
| 15) 16) 17) 18) 19) 20) 21) 22) 23) 24) 25) 26) | Jackson, Bal. Watson, Hou. Roethlisberger, Pit. Rivers, Ind. Bridgewater, Car. Tannehill, Ten. Mullens, S.F. Wentz, Phi. *Burrow, Cin. Newton, N.E. Wilson, Sea. Mayfield, Cle. Foles, Chi. | 83 102 144 114 100 102 72 98 91 67 94 97 81 | 50 59 91 73 69 54 42 54 55 45 | 60.2 57.8 63.2 64.0 69.0 52.9 58.3 55.1 60.4 67.2 61.7 53.6 51.9 | 582 846 944 887 781 542 477 628 639 400 610 562 356 | 7.01 6 8.29 4 6.56 7 7.78 6 7.81 2 5.31 5 6.63 5 6.41 3 7.02 2 5.97 2 6.49 4 5.79 5 4.40 4 | 7.2 3.9 4.9 5.3 2.0 4.9 6.9 3.1 2.2 3.0 4.3 5.2 4.9 | 3 2 3 5 3 1 4 2 3 3 5 4 | 3.6 90.5 2.0 89.7 2.1 89.6 4.4 87.1 3.0 86.3 1.0 80.6 5.6 78.3 2.0 76.4 3.3 75.3 4.5 74.2 5.3 72.6 4.1 70.9 2.5 69.8 |
| 15) 16) 17) 18) 19) 20) 21) 22) 23) 24) 25) | Jackson, Bal. Watson, Hou. Roethlisberger, Pit. Rivers, Ind. Bridgewater, Car. Tannehill, Ten. Mullens, S.F. Wentz, Phi. *Burrow, Cin. Newton, N.E. Wilson, Sea. Mayfield, Cle. | 83 102 144 114 100 102 72 98 91 67 94 97 | 50 59 91 73 69 54 42 54 55 45 58 52 42 | 60.2 57.8 63.2 64.0 69.0 52.9 58.3 55.1 60.4 67.2 61.7 53.6 | 582 846 944 887 781 542 477 628 639 400 610 562 | 7.01 6 8.29 4 6.56 7 7.78 6 7.81 2 5.31 5 6.63 5 6.41 3 7.02 2 5.97 2 6.49 4 5.79 5 4.40 4 | 7.2 3.9 4.9 5.3 2.0 4.9 6.9 3.1 2.2 3.0 4.3 5.2 4.9 5.5 | 3 2 3 5 3 1 4 2 3 3 5 4 2 4 2 | 3.6 90.5 2.0 89.7 2.1 89.6 4.4 87.1 3.0 86.3 1.0 80.6 5.6 78.3 2.0 76.4 3.3 75.3 4.5 74.2 5.3 72.6 4.1 70.9 |
| 15) 16) 17) 18) 20) 21) 22) 23) 24) 25) 26) 27) | Jackson, Bal. Watson, Hou. Roethlisberger, Pit. Rivers, Ind. Bridgewater, Car. Tannehill, Ten. Mullens, S.F. Wentz, Phi. *Burrow, Cin. Newton, N.E. Wilson, Sea. Mayfield, Cle. Foles, Chi. K. Murray, Ariz | 83 102 144 114 100 102 72 98 91 67 94 97 81 | 50 59 91 73 69 54 54 55 45 58 52 42 60 | 60.2 57.8 63.2 64.0 69.0 52.9 58.3 55.1 60.4 67.2 61.7 53.6 51.9 54.5 | 582 846 944 887 781 542 477 628 639 400 610 562 356 636 | 7.01 6 8.29 4 6.56 7 7.78 6 7.81 2 5.31 5 6.63 5 6.41 3 7.02 2 5.97 2 6.49 4 5.79 5 4.40 4 5.78 6 | 7.2 3.9 4.9 5.3 2.0 4.9 3.1 2.2 3.0 4.3 5.2 4.9 5.5 2.3 | 3 2 3 5 3 1 4 2 3 3 5 4 2 6 | 3.6 90.5 2.0 89.7 2.1 89.6 4.4 87.1 3.0 86.3 1.0 80.6 5.6 78.3 2.0 76.4 3.3 75.3 4.5 74.2 5.3 72.6 4.1 70.9 2.5 69.8 5.5 67.1 |

| Rank | Player, Team | Att | Yards | Avg | Long | TD |
|------|------------------------|-----|-------|-----|------|----|
| 1) | Henry, Ten. | 297 | 1532 | 5.2 | 94t | 14 |
| 2) | Cook, Min. | 273 | 1352 | 5.0 | 70t | 14 |
| 3) | *J. Robinson, Jac. | 224 | 1035 | 4.6 | 47 | 7 |
| 4) | Jones, T.B. | 180 | 900 | 5.0 | 98t | 6 |
| 5) | Drake, Ariz | 201 | 848 | 4.2 | 69t | 9 |
| 6) | Elliott, Dal. | 211 | 832 | 3.9 | 26 | 5 |
| 7) | Jacobs, L.V. | 219 | 831 | 3.8 | 24 | 9 |
| 8) | A. Jones, G.B. | 160 | 823 | 5.1 | 77t | 7 |
| 9) | Chubb, Cle. | 133 | 799 | 6.0 | 59 | 7 |
| 10) | Montgomery, Chi. | 170 | 760 | 4.5 | 80t | 4 |
| 11) | *Taylor, Ind. | 168 | 759 | 4.5 | 62t | 6 |
| 12) | Gordon, Den. | 162 | 753 | 4.6 | 65 | 6 |
| 13) | Sanders, Phi. | 132 | 746 | 5.7 | 82t | 5 |
| 14) | Hunt, Cle. | 171 | 739 | 4.3 | 33 | 4 |
| 15) | *Edwards-Helaire, K.C. | 167 | 724 | 4.3 | 31 | 4 |
| 16) | Kamara, N.O. | 154 | 723 | 4.7 | 49 | 10 |
| 17) | K. Murray, Ariz (QB) | 115 | 712 | 6.2 | 48 | 10 |
| 18) | Harris, N.E. | 137 | 691 | 5.0 | 41 | 2 |
| 19) | Jackson, Bal. (QB) | 116 | 669 | 5.8 | 50t | 4 |
| 20) | Conner, Pit. | 155 | 663 | 4.3 | 59 | 5 |
| 21) | *A. Gibson, Was. | 141 | 659 | 4.7 | 40 | 11 |
| 22) | Gurley, Atl. | 181 | 645 | 3.6 | 35t | 9 |
| 23) | Murray, N.O. | 130 | 581 | 4.5 | 36t | 4 |
| 24) | Singletary, Buf. | 135 | 576 | 4.3 | 24 | 1 |
| 25) | Henderson, LA-R | 125 | 564 | 4.5 | 40 | 5 |
| 26) | Gallman, NY-G | 121 | 561 | 4.6 | 60 | 6 |
| 27) | Davis, Car. | 137 | 555 | 4.1 | 25 | 5 |
| 28) | Gore, NY-J | 150 | 546 | 3.6 | 17 | 1 |
| 29) | *Akers, LA-R | 109 | 528 | 4.8 | 61 | 2 |
| 30) | Peterson, Det. | 139 | 508 | 3.7 | 27 | 6 |

NFL / THIRD-AND-ONE RUSHING LEADERS

| Rank | Player, Team | Att | FD | Pct |
|-------------|--------------------|-----|----|-------|
| 1t) | Snell, Pit. | 8 | 8 | 100.0 |
| 1t) | Jones, T.B. | 7 | 7 | 100.0 |
| 1t) | Barber, Was. | 5 | 5 | 100.0 |
| 1t) | Murray, N.O. | 5 | 5 | 100.0 |
| 1t) | Bernard, Cin. | 4 | 4 | 100.0 |
| 1t) | *Burrow, Cin. | 4 | 4 | 100.0 |
| 1t) | Kamara, N.O. | 4 | 4 | 100.0 |
| 1t) | Montgomery, Chi. | 4 | 4 | 100.0 |
| 1t) | Yeldon, Buf. | 4 | 4 | 100.0 |
| 1t) | Chubb, Cle. | 3 | 3 | 100.0 |
| 11) | Newton, N.E. | 12 | 11 | 91.7 |
| 12t) | Edwards, Bal. | 9 | 8 | 88.9 |
| 12t) | J. Williams, G.B. | 9 | 8 | 88.9 |
| 14t) | Brown, LA-R | 7 | 6 | 85.7 |
| 14t) | Hunt, Cle. | 7 | 6 | 85.7 |
| 14t) | Wentz, Phi. | 7 | 6 | 85.7 |
| 17t) | Drake, Ariz | 10 | 8 | 80.0 |
| 17t) | Gurley, Atl. | 5 | 4 | 80.0 |
| 19t) | Elliott, Dal. | 13 | 10 | 76.9 |
| <u>19t)</u> | Henry, Ten. | 13 | 10 | 76.9 |
| 21) | T. Hill, N.O. | 8 | | 75.0 |
| 22t) | Ballage, NY-J-LA-C | 7 | | 71.4 |
| 22t) | Da. Johnson, Hou. | 7 | 5 | 71.4 |
| 22t) | *Moss, Buf. | 7 | 5 | 71.4 |
| 25t) | Cook, Min. | 12 | 8 | 66.7 |
| 25t) | Conner, Pit. | 6 | 4 | 66.7 |
| 27) | *J. Robinson, Jac. | 8 | 5 | 62.5 |
| 28) | *Kelley, LA-C | 10 | 6 | 60.0 |
| 29) | Jacobs, L.V. | 7 | _ | |
| 30) | J. Allen, Buf. | 10 | 5 | 50.0 |

| WEEK | 14 / THROUGH SUNDAY, DECEMB | SER 13 | , 202 | <u>0</u> | | |
|-------|-------------------------------------|--------|-------|---------------------|--------|-----|
| | | | | | | |
| | / LEADERS IN RECEPTIONS | D | 373 | 7 | T | mp. |
| | Player, Team | | | Avg | | |
| 1) | Diggs, Buf. | 100 | | 11.7 | | 5 |
| 2) | Allen, LA-C | | | 9.8 | 28 | 8 |
| 3) | Hopkins, Ariz | 94 | | 12.3 | | |
| | D. Adams, G.B. | 91 | 1144 | 12.6 | 56t | |
| | Kelce, K.C. (TE) | 90 | | 13.9 | | 9 |
| 6) | Robinson, Chi. Waller, L.V. (TE) | 86 | | 11.9 | | 6 |
| | | | | 9.7 | 38t | |
| | Anderson, Car. | | | 12.0 | | |
| | Lockett, Sea. | 81 | 886 | 10.9 | | |
| | Cooper, Dal. | 80 | 942 | 11.8 | 58 | |
| | Kupp, LA-R | 79 | | 11.0 | | 3 |
| | Smith-Schuster, Pit. | 79 | | 8.3 | | 7 |
| 13) | Boyd, Cin. | 78 | 840 | 10.8 | 72t | 4 |
| 14t) | T. Hill, K.C. | 77 | 1158 | 15.0 | 75t | 14 |
| 14t) | Kamara, N.O. (RB) | 77 | 699 | 9.1 | 52t | 4 |
| 16) | Woods, LA-R | 76 | 796 | 10.5 | 56t | 5 |
| | McLaurin, Was. | 73 | 1001 | 13.7 | 68t | 3 |
| | Beasley, Buf. | 71 | 838 | 11.8 | 35 | 4 |
| | Metcalf, Sea. | 69 | 1180 | 17.1 | 62 | 10 |
| | D. Johnson, Pit. | 69 | 694 | 10.1 | 46 | 5 |
| | Ridley, Atl. | 67 | | 15.4 | | 8 |
| | *Jefferson, Min. | 65 | | 16.6 | | |
| | *Lamb, Dal. | 61 | | 12.2 | | |
| | Samuel, Car. | 61 | 585 | 9.6 | 35 | 3 |
| | Thielen, Min. | 60 | | 12.7 | | 12 |
| | *Higgins, Cin. | | | 10 1 | | 5 |
| | Hockenson, Det. (TE) | 58 | 657 | 13.4 11.3 | 51 | 6 |
| | McKissic, Was. (RB) | 58 | 426 | 7.3 | 26 | |
| | Cooks, Hou. | 57 | | 13.8 | | |
| | Davis, Car. (RB) | 57 | | 6.5 | | 2 |
| | C. Davis, Ten. | 56 | | 14.9 | | 4 |
| | Parker, Mia. | 56 | | 12.1 | | 4 |
| • | · | | | | | |
| NFL , | RECEIVING YARDAGE LEADERS | | | | | |
| Rank | Player, Team | Yards | Rec | Avg 1 | Long : | ΓD |
| 1) | Kelce, K.C. (TE) | 1250 | 90 | 13.9 | 45 | 9 |
| 2) | Metcalf, Sea. | 1180 | 69 | 17.1 | 62 | 10 |
| 3) | Diggs, Buf. | | | 11.7 | | 5 |
| 4) | T. Hill, K.C. | | | 15.0 | | |
| | Hopkins, Ariz | | | 12.3 | | |
| | D. Adams, G.B. | 1144 | 91 | 12.6 | 56t 1 | 14 |
| 7) | *Jefferson Min | | | 16 6 | 71+ | |

| ICAIIII | rayer, ream | Tarab | 1000 | 1119 | 10119 | |
|---------|-------------------|-------|------|------|-------|----|
| 1) | Kelce, K.C. (TE) | 1250 | 90 | 13.9 | 45 | 9 |
| 2) | Metcalf, Sea. | 1180 | 69 | 17.1 | 62 | 10 |
| 3) | Diggs, Buf. | 1167 | 100 | 11.7 | 49 | 5 |
| 4) | T. Hill, K.C. | 1158 | 77 | 15.0 | 75t | 14 |
| 5) | Hopkins, Ariz | 1155 | 94 | 12.3 | 60 | 5 |
| 6) | D. Adams, G.B. | 1144 | 91 | 12.6 | 56t | 14 |
| 7) | *Jefferson, Min. | 1078 | 65 | 16.6 | 71t | 7 |
| 8) | Ridley, Atl. | 1029 | 67 | 15.4 | 63 | 8 |
| 9) | Robinson, Chi. | 1027 | 86 | 11.9 | 42 | 6 |
| 10) | McLaurin, Was. | 1001 | 73 | 13.7 | 68t | 3 |
| 11) | Anderson, Car. | 996 | 83 | 12.0 | 75t | 2 |
| 12) | Allen, LA-C | 975 | 99 | 9.8 | 28 | 8 |
| 13) | Cooper, Dal. | 942 | 80 | 11.8 | 58 | 5 |
| 14) | Moore, Car. | 924 | 50 | 18.5 | 74t | 4 |
| 15) | Lockett, Sea. | 886 | 81 | 10.9 | 47t | 8 |
| 16) | Fuller, Hou. | 879 | 53 | 16.6 | 77t | 8 |
| 17) | Kupp, LA-R | 869 | 79 | 11.0 | 55t | 3 |
| 18) | Boyd, Cin. | 840 | 78 | 10.8 | 72t | 4 |
| 19) | Beasley, Buf. | 838 | | 11.8 | | 4 |
| 20) | A. Brown, Ten. | 837 | 51 | 16.4 | 73t | |
| 21) | C. Davis, Ten. | 835 | 56 | 14.9 | 50 | 4 |
| 22) | Waller, L.V. (TE) | 817 | 84 | 9.7 | 38t | 7 |
| 23) | Woods, LA-R | 796 | | 10.5 | | |
| 24) | Cooks, Hou. | 784 | 57 | 13.8 | 57t | 3 |
| 25) | *Higgins, Cin. | 778 | 58 | 13.4 | 67 | |
| 26) | J. Jones, Atl. | 771 | 51 | 15.1 | 44 | 3 |
| 27) | Thielen, Min. | 760 | 60 | 12.7 | 51 | 12 |
| 28) | *Lamb, Dal. | 742 | 61 | 12.2 | 43t | 4 |
| 29) | Kamara, N.O. (RB) | 699 | 77 | 9.1 | 52t | 4 |
| 30) | D. Johnson, Pit. | 694 | 69 | 10.1 | 46 | 5 |
| | z. compon, rrc. | | 0 - | | 10 | _ |

WEEK 14 / THROUGH SUNDAY, DECEMBER 13, 2020

| MP II | THIRD-DOWN RECEIVING | DEADERS | | | | |
|-------|----------------------|---------|-------|-------|-------|----|
| Rank | Player, Team | Rec | Yards | Avg L | ong I | 'D |
| 1) | Allen, LA-C | 32 | 336 | 10.5 | 28 | 6 |
| 2) | Smith-Schuster, Pit. | 26 | 212 | 8.2 | 21 | 3 |
| 3) | Samuel, Car. | 25 | 282 | 11.3 | 24 | 1 |
| 4t) | D. Adams, G.B. | 24 | 327 | 13.6 | 49 | 4 |
| 4t) | Waller, L.V. (TE) | 24 | 281 | 11.7 | 29 | 0 |
| 6) | Diggs, Buf. | 22 | 232 | 10.5 | 23 | 1 |
| 7) | *Lamb, Dal. | 21 | 244 | 11.6 | 37 | 1 |
| 8t) | Kupp, LA-R | 20 | 319 | 16.0 | 55t | 1 |
| 8t) | Kelce, K.C. (TE) | 20 | 316 | 15.8 | 44 | 2 |
| 8t) | Ridley, Atl. | 20 | 290 | 14.5 | 39t | 4 |
| 8t) | Hopkins, Ariz | 20 | 262 | 13.1 | 60 | 3 |
| 12t) | Boyd, Cin. | 19 | 264 | 13.9 | 72t | 3 |
| 12t) | Engram, NY-G (TE) | 19 | 228 | 12.0 | 53 | 0 |
| 12t) | Gage, Atl. | 19 | 219 | 11.5 | 27 | 0 |
| 15t) | *Jefferson, Min. | 17 | 302 | 17.8 | 54 | 1 |
| 15t) | *Claypool, Pit. | 17 | 267 | 15.7 | 35t | 2 |
| 15t) | Tate, NY-G | 17 | 205 | 12.1 | 39 | 0 |
| 15t) | Hockenson, Det. (TE) | 17 | 188 | 11.1 | 35 | |
| 15t) | Kamara, N.O. (RB) | 17 | 113 | 6.6 | 21 | 1 |
| 20t) | T. Hill, K.C. | 16 | 251 | 15.7 | 44t | |
| 20t) | Woods, LA-R | 16 | 166 | 10.4 | 31 | |
| 20t) | D. Johnson, Pit. | 16 | 154 | 9.6 | 20 | 1 |
| 20t) | McKissic, Was. (RB) | 16 | 133 | 8.3 | 26 | 0 |
| 24t) | Renfrow, L.V. | 15 | 246 | 16.4 | 53 | 1 |
| 24t) | Crowder, NY-J | 15 | 199 | 13.3 | 69t | 3 |
| 24t) | Anderson, Car. | 15 | 162 | 10.8 | 41t | 1 |
| 24t) | Ebron, Pit. (TE) | 15 | 153 | 10.2 | 22 | 1 |
| 24t) | Lockett, Sea. | 15 | 144 | 9.6 | 21 | 0 |
| | Henry, LA-C (TE) | 15 | 133 | 8.9 | 18 | 2 |
| 24t) | Firkser, Ten. (TE) | 15 | 108 | 7.2 | 14 | 0 |

WEEK 14 / THROUGH SUNDAY, DECEMBER 13, 2020

| Rank | / LEADING SCORERS, NONKICKE Player, Team | | Rush | Rec | Ret | х2 | Pts |
|------|--|----|------|-----|-----|----|-----|
| 1t) | Cook, Min. (RB) | 15 | 14 | 1 | 0 | 3 | 96 |
| 1t) | T. Hill, K.C. (WR) | 16 | 2 | 14 | 0 | 0 | 96 |
| 3t) | D. Adams, G.B. (WR) | 14 | 0 | 14 | 0 | 0 | 84 |
| 3t) | | 14 | 14 | 0 | 0 | 0 | 84 |
| 3t) | Kamara, N.O. (RB) | 14 | 10 | 4 | 0 | 0 | 84 |
| 6) | Thielen, Min. (WR) | 12 | 0 | 12 | 0 | 1 | 74 |
| 7t) | M. Evans, T.B. (WR) | 11 | 0 | 11 | 0 | 0 | 66 |
| 7t) | *A. Gibson, Was. (RB) | 11 | 11 | 0 | 0 | 0 | 66 |
| 7t) | Newton, N.E. (QB) | 11 | 11 | 0 | 0 | 0 | 66 |
| 10t) | A. Brown, Ten. (WR) | 10 | 0 | 9 | 1 | 0 | 60 |
| 10t) | *Claypool, Pit. (WR) | 10 | 2 | 8 | 0 | 0 | 60 |
| 10t) | Metcalf, Sea. (WR) | 10 | 0 | 10 | 0 | 0 | 60 |
| 10t) | K. Murray, Ariz (QB) | 10 | 10 | 0 | 0 | 0 | 60 |
| 14) | *J. Robinson, Jac. (RB) | 9 | 7 | 2 | 0 | 1 | 56 |
| 15t) | Carson, Sea. (RB) | 9 | 5 | 4 | 0 | 0 | 54 |
| 15t) | Drake, Ariz (RB) | 9 | 9 | 0 | 0 | 0 | 54 |
| 15t) | Gurley, Atl. (RB) | 9 | 9 | 0 | 0 | 0 | 54 |
| 15t) | Jacobs, L.V. (RB) | 9 | 9 | 0 | 0 | 0 | 54 |
| 15t) | A. Jones, G.B. (RB) | 9 | 7 | 2 | 0 | 0 | 54 |
| 15t) | Kelce, K.C. (TE) | 9 | 0 | 9 | 0 | 0 | 54 |
| 15t) | Tonyan, G.B. (TE) | 9 | 0 | 9 | 0 | 0 | 54 |
| 22t) | Allen, LA-C (WR) | 8 | 0 | 8 | 0 | 1 | 50 |
| 22t) | Ridley, Atl. (WR) | 8 | 0 | 8 | 0 | 1 | 50 |
| 24t) | Fuller, Hou. (WR) | 8 | 0 | 8 | 0 | 0 | 48 |
| 24t) | Hunt, Cle. (RB) | 8 | 4 | 4 | 0 | 0 | 48 |
| 24t) | Lockett, Sea. (WR) | 8 | 0 | 8 | 0 | 0 | 48 |
| 24t) | J. Smith, Ten. (TE) | 8 | 1 | 7 | 0 | 0 | 48 |
| 28) | *Jefferson, Min. (WR) | 7 | 0 | 7 | 0 | 2 | 46 |
| 29t) | Elliott, Dal. (RB) | 7 | 5 | 2 | 0 | 1 | 44 |
| 29t) | Hines, Ind. (RB) | 7 | 3 | 4 | 0 | 1 | 44 |
| 29t) | Smith-Schuster, Pit. (WR) | 7 | 0 | 7 | 0 | 1 | 44 |

| NFL . | / LEADING SCORERS, KICKERS | | | | | |
|--------------------|-------------------------------------|-----------------|-----------------------|---------------|----------|-----------------|
| Rank | Player, Team | PAT | | Pct | | |
| | | | 33/34 | | | 124 |
| | Sanders, Mia. *Blankenship, Ind. | | 30/32 27/30 | | 56 44 | 120 116 |
| | Carlson, L.V. | | 26/28 | | | 116 |
| - | *Bass, Buf. | | 25/31 | | | 113 |
| 6) | Succop, T.B. | | 24/26 | | 50 | 110 |
| 7) | Butker, K.C. | | 23/25 | .920 | 58 | 109 |
| | Slye, Car. | | 26/33 | | 56 | 107 |
| | Lutz, N.O. Tucker, Bal. | 44/44 35/35 | 20/25 21/23 | .800 | 53 55 | 104 98 |
| | Zuerlein, Dal. | 23/26 | 25/31 | .806 | 59 | 98 |
| | Myers, Sea. | | 18/18 | | | |
| | Gano, NY-G | | 26/27 | | | |
| | Hopkins, Was. | | 22/29 | | | 93 |
| | Crosby, G.B. Gostkowski, Ten. | | 15/15 17/25 | | | 92 90 |
| | Prater, Det. | | 19/26 | | | 90 |
| | Santos, Chi. | 27/28 | 21/23 | .913 | 55 | 90 |
| | Fairbairn, Hou. | 29/31 | 20/24 | .833 | 54 | 89 |
| - | Folk, N.E. | | 21/23 | .913 | 51 | |
| | Bullock, Cin. McManus, Den. | | 21/26 22/24 | | | 87 87 |
| | Boswell, Pit. | | 18/19 | | | 86 |
| | Z. Gonzalez, Ariz | | 16/22 | | | 86 |
| 25) | Badgley, LA-C | 28/31 | 19/26 | .731 | 53 | 85 |
| | Parkey, Cle. | | 17/19 | | | 84 |
| | Gould, S.F. | | 17/19 | .895 | 52 | 82 |
| 28) 29) | D. Bailey, Min. Elliott, Phi. | | 12/18 13/18 | | | 63 57 |
| | *Sloman, LA-R-Ten. | | 8/11 | | | 42 |
| | Ficken, NY-J | | 9/10 | | | 35 |
| | Gay, IndLA-R | | 6/8 | | | 31 |
| | Castillo, NY-J | 6/7 | | | | 30 |
| | Rosas, Jac. Lambo, Jac. | 3/3 8/10 | 7/10 | | 54 59 | 24 23 |
| | McLaughlin, MinJac. | 3/4 | 4/5 | 1.000 | 52 | |
| 37) | Nugent, Ariz | 2/ 2 | | 1.000 | 37 | 14 |
| | Forbath, CarChiLA-R | 4/ 5 | 2/ 3 | .667 | 23 | 10 |
| | Wright, Pit. | 2/2 | | 1.000 | 37 | 5 |
| | Brown, Jac. | 1/1 | | .500 1.000 | 31 | 4 |
| | Fry, Atl. Hauschka, Jac. | 1/ 2 2/ 2 | | | 23 | 4 2 |
| | Seibert, CleCin. | 1/ 2 | | | | 1 |
| | *B. Wright, Jac. | 1/ 2 | | | | 1 |
| | / TOUCHBACKS ON KICKOFFS | mp. | | | | |
| Rank 1) | Player, Team Pinion, T.B. | TB 67 | | | | |
| 2) | Slye, Car. | 61 | | | | |
| 3) | Butker, K.C. | 59 | | | | |
| 4) | Hopkins, Was. | 55 | | | | |
| 5) | Lutz, N.O. | 52 | | | | |
| | Sanders, Mia. *Bass, Buf. | 51 50 | | | | |
| | Gostkowski, Ten. | 47 | | | | |
| | Tucker, Bal. | 46 | | | | |
| | Zuerlein, Dal. | 46 | | | | |
| | Carlson, L.V. | 45 | | | | |
| • | McManus, Den. D. Bailey, Min. | 45 44 | | | | |
| | Bullock, Cin. | 43 | | | | |
| | Myers, Sea. | 43 | | | | |
| | Crosby, G.B. | 42 | | | | |
| | Long, LA-C | 42 | | | | |
| | Boswell, Pit. Bailey, N.E. | 40 36 | | | | |
| | Fairbairn, Hou. | 36 | | | | |
| | Z. Gonzalez, Ariz | 36 | | | | |
| 22) | Elliott, Phi. | 35 | | | | |
| | Parkey, Cle. | 34 | | | | |
| | Wishnowsky, S.F. Santos, Chi. | 34 32 | | | | |
| | Sanchez, Ind. | 32 29 | | | | |
| | Gano, NY-G | 26 | | | | |
| 28) | Cooke, Jac. | 25 | | | | |
| | Koo, Atl. | 23 | | | | |
| | *Sloman, LA-R-Ten. | 22 | | | | |
| 31) 32t) | Gay, IndLA-R Fox, Det. | 19 16 | | | | |
| 32t) | *Mann, NY-J | 16 | | | | |
| • | | | | | | |

NFL / MOST YARDS FROM SCRIMMAGE

| NFL . | / MOST YARDS FROM SCRIMMAGE | | _ | | | | | | | |
|-------|-----------------------------|--------|---------|------|------|-------|------|-------|-------|------|
| | _ | _ | Total | | | shing | • | | eivir | _ |
| | Player, Team | | Att+Rec | _ | | | _ | Yards | | Avg |
| 1) | Cook, Min. (RB) | 1674 | 310 | 5.4 | 1352 | | 5.0 | 322 | 37 | 8.7 |
| 2) | Henry, Ten. (RB) | 1641 | 314 | 5.2 | 1532 | | 5.2 | 109 | 17 | 6.4 |
| 3) | Kamara, N.O. (RB) | 1422 | 231 | 6.2 | | 154 | 4.7 | 699 | 77 | 9.1 |
| 4) | *J. Robinson, Jac. (RB) | 1361 | 270 | 5.0 | 1035 | | 4.6 | 326 | 46 | 7.1 |
| 5) | T. Hill, K.C. (WR) | 1280 | | 14.4 | 122 | 12 | 10.2 | 1158 | 77 | 15.0 |
| 6) | Kelce, K.C. (TE) | 1250 | 90 | 13.9 | 0 | 0 | | 1250 | 90 | 13.9 |
| 7) | Metcalf, Sea. (WR) | 1180 | 69 | 17.1 | 0 | 0 | | 1180 | 69 | 17.1 |
| 8) | Diggs, Buf. (WR) | 1168 | 101 | 11.6 | 1 | 1 | 1.0 | 1167 | 100 | 11.7 |
| 9) | Hopkins, Ariz (WR) | 1155 | 94 | 12.3 | 0 | 0 | | 1155 | 94 | 12.3 |
| 10) | D. Adams, G.B. (WR) | 1144 | 91 | 12.6 | 0 | 0 | | 1144 | 91 | 12.6 |
| 11) | Elliott, Dal. (RB) | 1117 | 256 | 4.4 | 832 | 211 | 3.9 | 285 | 45 | 6.3 |
| 12) | A. Jones, G.B. (RB) | 1108 | 198 | 5.6 | 823 | 160 | 5.1 | 285 | 38 | 7.5 |
| 13) | Montgomery, Chi. (RB) | 1093 | 212 | 5.2 | 760 | 170 | 4.5 | 333 | 42 | 7.9 |
| 14) | *Jefferson, Min. (WR) | 1080 | 66 | 16.4 | 2 | 1 | 2.0 | 1078 | 65 | 16.6 |
| 15) | Jones, T.B. (RB) | 1065 | 208 | 5.1 | 900 | 180 | 5.0 | 165 | 28 | 5.9 |
| 16) | *Taylor, Ind. (RB) | 1045 | 199 | 5.3 | 759 | 168 | 4.5 | 286 | 31 | 9.2 |
| 17) | Ridley, Atl. (WR) | 1043 | 70 | 14.9 | 14 | 3 | 4.7 | 1029 | 67 | 15.4 |
| 18t) | Jacobs, L.V. (RB) | 1031 | 249 | 4.1 | 831 | 219 | 3.8 | 200 | 30 | 6.7 |
| 18t) | McLaurin, Was. (WR) | 1031 | 75 | 13.7 | 30 | 2 | 15.0 | 1001 | 73 | 13.7 |
| 20) | Robinson, Chi. (WR) | 1026 | 87 | 11.8 | -1 | 1 | -1.0 | 1027 | 86 | 11.9 |
| 21) | *Edwards-Helaire, K.C. (RB) |) 1017 | 202 | 5.0 | 724 | 167 | 4.3 | 293 | 35 | 8.4 |
| 22) | Anderson, Car. (WR) | 1012 | 86 | 11.8 | 16 | 3 | 5.3 | 996 | 83 | 12.0 |
| 23) | Allen, LA-C (WR) | 975 | 99 | 9.8 | 0 | 0 | | 975 | 99 | 9.8 |
| 24) | Cooper, Dal. (WR) | 963 | 84 | 11.5 | 21 | 4 | 5.3 | 942 | 80 | 11.8 |
| 25) | Drake, Ariz (RB) | 951 | 219 | 4.3 | 848 | 201 | 4.2 | 103 | 18 | 5.7 |
| 26) | Moore, Car. (WR) | 945 | 51 | 18.5 | 21 | 1 | 21.0 | 924 | 50 | 18.5 |
| 27) | Davis, Car. (RB) | 926 | 194 | 4.8 | 555 | 137 | 4.1 | 371 | 57 | 6.5 |
| 28) | Hunt, Cle. (RB) | 914 | 196 | 4.7 | 739 | 171 | 4.3 | 175 | 25 | 7.0 |
| 29) | Woods, LA-R (WR) | 910 | 97 | 9.4 | 114 | 21 | 5.4 | 796 | 76 | 10.5 |
| 30) | Kupp, LA-R (WR) | 902 | 83 | 10.9 | 33 | 4 | 8.3 | 869 | 79 | 11.0 |
| | | | | | | | | | | |

NFL / LEADERS IN FIRST DOWNS Rank Player, Team

| NET / TE | ADERS IN FIRST DOWNS | | | |
|-----------|-------------------------|------|-----|-----|
| Rank Play | yer, Team | Rush | Rec | Tot |
| 1) Cool | c, Min. (RB) | 77 | 16 | 93 |
| 2) Henr | ry, Ten. (RB) | | 4 | 79 |
| 3) Kama | ara, N.O. (RB) | 47 | 31 | 78 |
| 4) Ell: | iott, Dal. (RB) | 55 | 17 | 72 |
| 5) Kelo | ce, K.C. (TE) | 0 | 67 | 67 |
| 6) *J. | Robinson, Jac. (RB) | 51 | 14 | 65 |
| 7) Hop | kins, Ariz (WR) | 0 | 64 | 64 |
| 8) Alle | en, LA-C (WR) | 0 | 60 | 60 |
| 9t) D. 2 | Adams, G.B. (WR) | 0 | 58 | 58 |
| 9t) Mont | gomery, Chi. (RB) | 39 | 19 | 58 |
| 9t) *Tay | ylor, Ind. (RB) | 46 | 12 | 58 |
| 12t) Dral | ke, Ariz (RB) | 51 | 4 | 55 |
| 12t) T. I | Hill, K.C. (WR) | 5 | 50 | 55 |
| 12t) Jaco | obs, L.V. (RB) | 48 | 7 | 55 |
| 12t) Meto | calf, Sea. (WR) | 0 | 55 | 55 |
| 16t) A. d | Jones, G.B. (RB) | 41 | 13 | 54 |
| 16t) Rob | inson, Chi. (WR) | 0 | 54 | 54 |
| 18) Digg | gs, Buf. (WR) | 0 | 53 | 53 |
| 19t) Hunt | c, Cle. (RB) | 38 | 13 | 51 |
| 19t) Rid | ley, Atl. (WR) | 1 | 50 | 51 |
| 19t) Wal: | ler, L.V. (TE) | 0 | 51 | 51 |
| 22) Coop | per, Dal. (WR) | 1 | 49 | 50 |
| 23t) Dav: | is, Car. (RB) | 31 | 17 | 48 |
| 23t) *Edv | wards-Helaire, K.C. (RB |) 36 | 12 | 48 |
| 23t) McLa | aurin, Was. (WR) | 2 | 46 | 48 |
| 26t) Beas | sley, Buf. (WR) | 0 | 47 | 47 |
| 26t) Loc | kett, Sea. (WR) | 0 | 47 | 47 |
| 26t) New | con, N.E. (QB) | 46 | 1 | 47 |
| 29t) Jone | es, T.B. (RB) | 44 | 2 | 46 |
| 29t) K. I | Murray, Ariz (QB) | 46 | 0 | 46 |
| 29t) Wood | ds, LA-R (WR) | 8 | 38 | 46 |
| | | | | |

NFL / LEADING PUNTERS

| 111 11 | / HEIDING TONIERD | | | | | | | | | | | | |
|--------|--------------------|----|-------|----|------|---|---|----|----|----|-----|----|------|
| | _ | | _ | | | | | | | | Ret | | |
| | Player, Team | | Yards | _ | _ | | | | | | | | Avg |
| 1) | Bojorquez, Buf. | 34 | 1692 | | 49.8 | 6 | 0 | 3 | 6 | 13 | 121 | | |
| 2) | Fox, Det. | 48 | | | 49.5 | 6 | 0 | 9 | 4 | 14 | 76 | 20 | 45.5 |
| 3) | M. Dickson, Sea. | 47 | 2316 | 67 | 49.3 | 6 | 0 | 8 | 3 | 19 | 153 | 23 | 43.5 |
| 4) | Bailey, N.E. | 40 | 1951 | 71 | 48.8 | 3 | 0 | 10 | 4 | 8 | 46 | 23 | 46.1 |
| 5) | Way, Was. | 60 | 2907 | 61 | 48.5 | 2 | 0 | 9 | 0 | 29 | 172 | 22 | 44.9 |
| 6) | Johnston, Phi. | 58 | 2794 | 66 | 48.2 | 4 | 0 | 5 | 4 | 37 | 248 | 20 | 42.5 |
| 7) | Wishnowsky, S.F. | 52 | 2485 | 60 | 47.8 | 6 | 1 | 4 | 2 | 19 | 143 | 20 | 41.9 |
| 8) | Cooke, Jac. | 49 | 2334 | 67 | 47.6 | 5 | 0 | 13 | 6 | 17 | 108 | 18 | 43.4 |
| 9) | Huber, Cin. | 56 | 2652 | 70 | 47.4 | 6 | 0 | 12 | 2 | 24 | 141 | 17 | 42.7 |
| 10) | Long, LA-C | 49 | 2318 | 63 | 47.3 | 3 | 3 | 3 | 4 | 32 | 502 | 9 | 33.8 |
| 11) | Martin, Den. | 52 | 2457 | 69 | 47.3 | 3 | 1 | 3 | 11 | 23 | 198 | 15 | 41.5 |
| 12) | Anger, Hou. | 47 | 2188 | 67 | 46.6 | 5 | 0 | 4 | 4 | 17 | 108 | 14 | 42.1 |
| 13) | *T. Townsend, K.C. | 40 | 1849 | 67 | 46.2 | 6 | 0 | 3 | 6 | 13 | 93 | 14 | 40.9 |
| 14) | *Charlton, Car. | 33 | 1525 | 67 | 46.2 | 3 | 0 | 3 | 2 | 14 | 159 | 14 | 39.6 |
| 15) | Hekker, LA-R | 55 | 2529 | 63 | 46.0 | 5 | 0 | 9 | 7 | 19 | 264 | 25 | 39.4 |
| 16) | O'Donnell, Chi. | 59 | 2694 | 64 | 45.7 | 5 | 0 | 9 | 2 | 24 | 287 | 25 | 39.1 |
| 17) | Pinion, T.B. | 47 | 2145 | 62 | 45.6 | 2 | 0 | 4 | 9 | 20 | 154 | 15 | 41.5 |
| 18) | J. Scott, G.B. | 38 | 1730 | 62 | 45.5 | 3 | 1 | 4 | 9 | 14 | 271 | 12 | 35.9 |
| 19) | Colquitt, Min. | 45 | 2032 | 59 | 45.2 | 3 | 2 | 6 | 0 | 28 | 281 | 8 | 36.0 |
| 20) | Koch, Bal. | 45 | 2028 | 59 | 45.1 | 1 | 0 | 5 | 7 | 15 | 71 | 20 | 43.0 |
| 21) | Dixon, NY-G | 55 | 2475 | 71 | 45.0 | 4 | 1 | 13 | 2 | 21 | 192 | 25 | 39.3 |
| 22) | Berry, Pit. | 42 | 1878 | 62 | 44.7 | 2 | 0 | 4 | 6 | 14 | 158 | 17 | 40.0 |
| 23) | *Mann, NY-J | 65 | 2904 | 60 | 44.7 | 5 | 0 | 7 | 8 | 30 | 332 | 13 | 38.0 |
| 24) | Haack, Mia. | 55 | 2449 | 63 | 44.5 | 2 | 0 | 12 | 4 | 16 | 136 | 22 | 41.3 |
| 25) | Gillan, Cle. | 37 | 1643 | 59 | 44.4 | 1 | 0 | 3 | 3 | 20 | 193 | 11 | 38.6 |
| 26) | Cole, L.V. | 34 | 1497 | 63 | 44.0 | 1 | 0 | 5 | 5 | 10 | 84 | 16 | 41.0 |
| 27) | Lee, Ariz | 45 | 1979 | 58 | 44.0 | 2 | 0 | 6 | 1 | 21 | 197 | 16 | 38.7 |
| 28) | Morstead, N.O. | 49 | | | 42.6 | 2 | 0 | 5 | 3 | 14 | 53 | | 40.7 |
| 29) | *Hofrichter, Atl. | 45 | | | 41.6 | 2 | 0 | 4 | 4 | 17 | | | 38.8 |
| | • | | | | | | | | | | | | |

NFL / LEADING PUNTERS, NET AVERAGE

| MPII, | DEADING PUNIERS, NEI P | | AGE | | | | | | | | | | |
|-------|------------------------|----|-------|----|------|----|-----|-----|----|-----|-----|----|------|
| | | | | | | | | | | Opp | Ret | In | Net |
| Rank | Player, Team | No | Yards | Lg | Avg | TB | Blk | Dwn | OB | Ret | Yds | 20 | Avg |
| 1) | Bailey, N.E. | 40 | 1951 | 71 | 48.8 | 3 | 0 | 10 | 4 | 8 | 46 | 23 | 46.1 |
| 2) | Fox, Det. | 48 | 2378 | 67 | 49.5 | 6 | 0 | 9 | 4 | 14 | 76 | 20 | 45.5 |
| 3) | Way, Was. | 60 | 2907 | 61 | 48.5 | 2 | 0 | 9 | 0 | 29 | 172 | 22 | 44.9 |
| 4) | M. Dickson, Sea. | 47 | 2316 | 67 | 49.3 | 6 | 0 | 8 | 3 | 19 | 153 | 23 | 43.5 |
| 5) | Cooke, Jac. | 49 | 2334 | 67 | 47.6 | 5 | 0 | 13 | 6 | 17 | 108 | 18 | 43.4 |
| 6) | Koch, Bal. | 45 | 2028 | 59 | 45.1 | 1 | 0 | 5 | 7 | 15 | 71 | 20 | 43.0 |
| 7) | Huber, Cin. | 56 | 2652 | 70 | 47.4 | 6 | 0 | 12 | 2 | 24 | 141 | 17 | 42.7 |
| 8) | Bojorquez, Buf. | 34 | 1692 | 72 | 49.8 | 6 | 0 | 3 | 6 | 13 | 121 | 13 | 42.7 |
| 9) | Johnston, Phi. | 58 | 2794 | 66 | 48.2 | 4 | 0 | 5 | 4 | 37 | 248 | 20 | 42.5 |
| 10) | Anger, Hou. | 47 | 2188 | 67 | 46.6 | 5 | 0 | 4 | 4 | | | | 42.1 |
| 11) | Wishnowsky, S.F. | 52 | 2485 | 60 | 47.8 | 6 | 1 | 4 | 2 | 19 | 143 | 20 | 41.9 |
| 12) | Pinion, T.B. | 47 | 2145 | 62 | 45.6 | 2 | 0 | 4 | 9 | 20 | 154 | 15 | 41.5 |
| 13) | Martin, Den. | 52 | 2457 | 69 | 47.3 | 3 | 1 | 3 | 11 | 23 | 198 | 15 | 41.5 |
| 14) | Haack, Mia. | 55 | 2449 | 63 | 44.5 | 2 | 0 | 12 | 4 | 16 | 136 | 22 | 41.3 |
| 15) | Cole, L.V. | 34 | 1497 | 63 | 44.0 | 1 | 0 | 5 | 5 | 10 | 84 | 16 | 41.0 |
| 16) | *T. Townsend, K.C. | 40 | 1849 | 67 | 46.2 | 6 | 0 | 3 | 6 | 13 | 93 | 14 | 40.9 |
| 17) | Morstead, N.O. | 49 | 2087 | 58 | 42.6 | 2 | 0 | 5 | 3 | 14 | 53 | 21 | 40.7 |
| 18) | Berry, Pit. | 42 | 1878 | 62 | 44.7 | 2 | 0 | 4 | 6 | 14 | 158 | 17 | 40.0 |
| 19) | *Charlton, Car. | 33 | 1525 | 67 | 46.2 | 3 | 0 | 3 | 2 | 14 | 159 | 14 | 39.6 |
| 20) | Hekker, LA-R | 55 | 2529 | 63 | 46.0 | 5 | 0 | 9 | 7 | 19 | 264 | 25 | 39.4 |
| 21) | Dixon, NY-G | 55 | 2475 | 71 | 45.0 | 4 | 1 | 13 | 2 | 21 | 192 | 25 | 39.3 |
| 22) | O'Donnell, Chi. | 59 | 2694 | 64 | 45.7 | 5 | 0 | 9 | 2 | 24 | 287 | 25 | 39.1 |
| 23) | *Hofrichter, Atl. | 45 | 1874 | 56 | 41.6 | 2 | 0 | 4 | 4 | 17 | 90 | 14 | 38.8 |
| 24) | Lee, Ariz | 45 | 1979 | 58 | 44.0 | 2 | 0 | 6 | 1 | 21 | 197 | 16 | 38.7 |
| 25) | Gillan, Cle. | 37 | 1643 | 59 | 44.4 | 1 | 0 | 3 | 3 | 20 | 193 | 11 | 38.6 |
| 26) | *Mann, NY-J | 65 | 2904 | 60 | 44.7 | 5 | 0 | 7 | 8 | 30 | 332 | 13 | 38.0 |
| 27) | Colquitt, Min. | 45 | 2032 | 59 | 45.2 | 3 | 2 | 6 | 0 | 28 | 281 | 8 | 36.0 |
| 28) | J. Scott, G.B. | 38 | 1730 | 62 | 45.5 | 3 | 1 | 4 | 9 | 14 | 271 | 12 | 35.9 |
| 29) | Long, LA-C | 49 | 2318 | 63 | 47.3 | 3 | 3 | 3 | 4 | 32 | 502 | 9 | 33.8 |
| | | | | | | | | | | | | | |

| NFL | / PUNT RETURN LEADERS | | | | | | |
|------|-----------------------|-----|----|-------|------|------|----|
| Rank | Player, Team | Ret | FC | Yards | Avg | Long | TD |
| 1) | D. Harris, N.O. | 17 | 5 | 207 | 12.2 | 42 | 0 |
| 2) | Roberts, Buf. | 22 | 12 | 254 | 11.5 | 38 | 0 |
| 3) | Grant, Mia. | 28 | 7 | 323 | 11.5 | 88t | 1 |
| 4) | McCloud, Pit. | 23 | 16 | 263 | 11.4 | 57 | 0 |
| 5) | Erickson, Cin. | 18 | 15 | 182 | 10.1 | 29 | 0 |
| 6) | Raymond, Ten. | 23 | 10 | 208 | 9.0 | 40 | 0 |
| 7) | Hines, Ind. | 22 | 8 | 184 | 8.4 | 21 | 0 |
| 8) | *Proche, Bal. | 21 | 16 | 175 | 8.3 | 17 | 0 |
| 9) | *Lamb, Dal. | 20 | 5 | 152 | 7.6 | 27 | 0 |
| 10) | S. Sims, Was. | 19 | 16 | 141 | 7.4 | 22 | 0 |
| 11) | Ward, Phi. | 17 | 15 | 116 | 6.8 | 22 | 0 |
| 12) | Kirk, Ariz | 20 | 6 | 132 | 6.6 | 24 | 0 |
| 13) | Webster, LA-R | 20 | 13 | 110 | 5.5 | 15 | 0 |
| | | | | | | | |

| NFL / | ' KICKOFF | RETURN | LEADERS |
|-------|-----------|--------|---------|
|-------|-----------|--------|---------|

| Rank | Player, Team | Ret | Yards | Avg | Long | TD |
|------|----------------------|-----|-------|------|------|----|
| 1) | Patterson, Chi. | 29 | 873 | 30.1 | 104t | 1 |
| 2) | *Rodgers, Ind. | 23 | 673 | 29.3 | 101t | 1 |
| 3) | *Duvernay, Bal. | 16 | 468 | 29.3 | 93t | 1 |
| 4) | Roberts, Buf. | 28 | 810 | 28.9 | 60 | 0 |
| 5) | B. Wilson, Cin. | 21 | 571 | 27.2 | 103t | 1 |
| 6) | Agnew, Det. | 20 | 527 | 26.4 | 71 | 0 |
| 7) | Pollard, Dal. | 28 | 685 | 24.5 | 67 | 0 |
| 8) | Cooper, Car. | 18 | 430 | 23.9 | 38 | 0 |
| 9) | Olszewski, N.E. | 17 | 397 | 23.4 | 33 | 0 |
| 10) | McCloud, Pit. | 21 | 487 | 23.2 | 49 | 0 |
| 11) | Edmonds, Ariz | 18 | 417 | 23.2 | 54 | 0 |
| 12) | D. Johnson, Was. | 22 | 487 | 22.1 | 46 | 0 |
| 13) | Scott, Phi. | 20 | 438 | 21.9 | 46 | 0 |
| 14) | *Peoples-Jones, Cle. | 17 | 368 | 21.6 | 33 | 0 |
| 15) | *Reed, LA-C | 21 | 435 | 20.7 | 46 | 0 |
| 16) | Powell, Atl. | 17 | 343 | 20.2 | 29 | 0 |
| | | | | | | |

| NFL . | / LEADERS IN INTERCEPTIONS | | | | | |
|-------|----------------------------|-----|-------|------|------|----|
| Rank | Player, Team | Int | Yards | Avg | Long | TD |
| 1) | X. Howard, Mia. | 9 | 71 | 7.9 | 29 | 0 |
| 2) | J. Jackson, N.E. | 7 | 58 | 8.3 | 30 | 0 |
| 3) | Mathieu, K.C. | 6 | 70 | 11.7 | 25t | 1 |
| 4t) | Simmons, Den. | 4 | 83 | 20.8 | 46 | 0 |
| 4t) | Fitzpatrick, Pit. | 4 | 77 | 19.3 | 37 | 1 |
| 4t) | K. Moore, Ind. | 4 | | | 29t | |
| 4t) | C. Davis, T.B. | 4 | 42 | 10.5 | 34 | 0 |
| 4t) | Diggs, Sea. | 4 | 32 | 8.0 | 32 | 0 |
| 4t) | H. Smith, Min. | 4 | 24 | 6.0 | 16 | 0 |
| 4t) | D. Williams, LA-R | 4 | 21 | 5.3 | 19 | 0 |
| 4t) | Fuller, Was. | 4 | 0 | 0.0 | 0 | 0 |
| 12t) | Jackson, Car. | 3 | 110 | 36.7 | 66 | 0 |
| 12t) | Butler, Ten. | 3 | 108 | 36.0 | 68 | 0 |
| | Heath, L.V. | 3 | 89 | 29.7 | 47 | 0 |
| 12t) | M. Davis, LA-C | 3 | | | 78t | |
| 12t) | Sorensen, K.C. | 3 | | | 50t | |
| 12t) | Desir, NY-J-Bal. | 3 | 58 | 19.3 | 35t | 1 |
| 12t) | J. Jenkins, N.O. | 3 | 53 | 17.7 | 36t | 1 |
| 12t) | *Fuller, LA-R | 3 | | | 37 | 0 |
| 12t) | M. Williams, N.O. | 3 | 37 | 12.3 | 20 | 0 |
| 12t) | White, Buf. | 3 | 28 | 9.3 | 28 | 0 |
| 12t) | Wreh-Wilson, Atl. | 3 | 26 | 8.7 | 23 | 0 |
| 12t) | Wilson, Min. | 3 | 23 | 7.7 | 16 | 0 |
| 12t) | Bradberry, NY-G | 3 | 19 | 6.3 | 19 | 0 |
| 12t) | Peters, Bal. | 3 | 17 | 5.7 | 12 | 0 |
| 12t) | Kirkpatrick, Ariz | 3 | | 4.3 | | 0 |
| 12t) | Bates, Cin. | 3 | | 4.0 | 12 | 0 |
| 12t) | Hooker, Ten. | 3 | 9 | | | 0 |
| 12t) | P. Peterson, Ariz | 3 | 7 | 2.3 | | 0 |
| 12t) | Savage, G.B. | 3 | 4 | 1.3 | 4 | 0 |
| 12t) | Kendricks, Min. | 3 | 0 | 0.0 | 0 | 0 |
| | | | | | | |

| NFL / LEADERS IN SACKS | NFL | IN SAC | LEADERS | SACKS |
|------------------------|-----|--------|---------|-------|
|------------------------|-----|--------|---------|-------|

| Rank | Player, Team | Sacks |
|------|------------------------|-------|
| | Donald, LA-R (DE) | 12.5 |
| 2) | T. Watt, Pit. (LB) | 12.0 |
| 3t) | Garrett, Cle. (DE) | 10.5 |
| | Hendrickson, N.O. (DE) | 10.5 |
| 3t) | Z. Smith, G.B. (LB) | 10.5 |
| 6) | Reddick, Ariz (LB) | 10.0 |
| 7) | Pierre-Paul, T.B. (LB) | 9.5 |
| 8t) | J. Adams, Sea. (DB) | 8.5 |
| 8t) | L. Williams, NY-G (DE) | 8.5 |
| 10t) | Barrett, T.B. (LB) | 8.0 |
| 10t) | Dupree, Pit. (LB) | 8.0 |
| 10t) | Ogbah, Mia. (DE) | 8.0 |
| 10t) | Tuitt, Pit. (DE) | 8.0 |
| | Bosa, LA-C (DE) | 7.5 |
| 14t) | Chubb, Den. (LB) | 7.5 |
| 14t) | Floyd, LA-R (LB) | 7.5 |
| 14t) | Houston, Ind. (DE) | 7.5 |
| 14t) | Hyder, S.F. (DE) | 7.5 |
| | K. Mack, Chi. (LB) | 7.5 |
| | Graham, Phi. (DE) | 7.0 |
| 20t) | R. Okwara, Det. (DE) | 7.0 |
| | Sweat, Was. (DE) | 7.0 |
| | Cox, Phi. (DT) | 6.5 |
| | Jones, K.C. (DT) | 6.5 |
| | Jordan, N.O. (DE) | 6.5 |
| | Reed, Den. (LB) | 6.5 |
| | Autry, Ind. (DE) | 6.0 |
| | Burns, Car. (DE) | 6.0 |
| | Crosby, L.V. (DE) | 6.0 |
| | Ngakoue, MinBal. (DE) | 6.0 |
| | Onyemata, N.O. (DT) | 6.0 |
| | Sweat, Phi. (DE) | 6.0 |
| | Van Noy, Mia. (LB) | 6.0 |
| 27t) | Williams, NY-J (DT) | 6.0 |

| | / FUMBLE RECOVERIES Player, Team | TotRec | OffRec | DefRec |
|----------------------|----------------------------------|--------|--------|--------|
| 1) | Lock, Den. | 5 | 5 | 0 |
| 2t) | *Burrow, Cin. | 4 | 4 | 0 |
| 2t) | Wentz, Phi. | 4 | 4 | 0 |
| | Brady, T.B. | 3 | 3 | 0 |
| | Clark, Bal. | 3 | 1 | 2 |
| | *Herbert, LA-C | 3 | 3 | 0 |
| | T. Hill, N.O. | 3 | 3 | 0 |
| | J. Jackson, N.E. | 3 | 1 | 2 |
| | Jackson, Bal. | 3 | 3 | 0 |
| | Jones, NY-G | 3 | 3 | 0 |
| | Kamara, N.O. | 3 | 3 | 0 |
| | Tuioti-Mariner, Atl. | 2 | 1 | 2 |
| | Bell, Cin. Boston, Car. | 2 | 0 | 2 2 |
| | Brees, N.O. | 2 | 2 | 0 |
| | *Callaway, N.O. | 2 | 0 | 2 |
| | *Chinn, Car. | 2 | 0 | 2 |
| - | Conner, Pit. | 2 | 2 | 0 |
| | David, T.B. | 2 | 0 | 2 |
| | Je. Davis, Mia. | 2 | 2 | 0 |
| | Elliott, Dal. | 2 | 2 | 0 |
| | Floyd, LA-R | 2 | 0 | 2 |
| | Foles, Chi. | 2 | 2 | 0 |
| | Fort, Bal. | 2 | 0 | 2 |
| | Garrett, Cle. | 2 | 0 | 2 |
| | Gray, N.O. | 2 | 2 | 0 |
| | Harris, N.E. | 2 | 2 | 0 |
| 13t) | M. Harris, S.F. | 2 | 0 | 2 |
| 13t) | *Hartsfield, Car. | 2 | 0 | 2 |
| 13t) | Haynes, Car. | 2 | 0 | 2 |
| 13t) | Hill, LA-R | 2 | 0 | 2 |
| 13t) | Hunt, Cle. | 2 | 2 | 0 |
| 13t) | *Hurts, Phi. | 2 | 2 | 0 |
| 13t) | *Igbinoghene, Mia. | 2 | 1 | 1 |
| 13t) | Ingram, Bal. | 2 | 2 | 0 |
| 13t) | Jack, Jac. | 2 | 0 | 2 |
| | Joseph, Cle. | 2 | 0 | 2 |
| | Kelce, Phi. | 2 | 2 | 0 |
| | Leonard, Ind. | 2 | 0 | 2 |
| | Levine, Bal. | 2 | 0 | 2 |
| | K. Mack, Chi. | 2 | 0 | 2 |
| | Mahomes, K.C. | 2 | 2 | 0 |
| | Mayfield, Cle. | 2 | 2 | 0 |
| | McLeod, Phi. | 2 | 0 | 2 |
| | *Metellus, Min. | 2 | 1 | 1 |
| | A. Miller, Chi. | 2 | 2 | 0 |
| | Dav. Moore, Sea. | 2 2 | 2 2 | 0 |
| | K. Murray, Ariz | 2 | 2 | 0 |
| | Newton, N.E. Niemann, K.C. | 2 | 0 | 0 2 |
| | | 2 | 0 | 2 |
| | Norman, Buf. Obada, Car. | 2 | 0 | 2 |
| | Peters, Bal. | 2 | 0 | 2 |
| | Pierre-Paul, T.B. | 2 | 0 | 2 |
| | *Queen, Bal. | 2 | 0 | 2 |
| | Reynolds, LA-R | 2 | 2 | 0 |
| | Roethlisberger, Pit. | 2 | 2 | 0 |
| | Sherfield, Ariz | 2 | 0 | 2 |
| | Simmons, Ten. | 2 | 0 | 2 |
| | S. Sims, Was. | 2 | 2 | 0 |
| | Smith, N.O. | 2 | 2 | 0 |
| | Z. Smith, G.B. | 2 | 0 | 2 |
| | Smith-Schuster, Pit. | 2 | 2 | 0 |
| 13t) | Snell, Pit. | 2 | 1 | 1 |
| 13t) | *Swain, Sea. | 2 | 1 | 1 |
| | Tannehill, Ten. | 2 | 2 | 0 |
| | Trubisky, Chi. | 2 | 2 | 0 |
| | Van Noy, Mia. | 2 | 0 | 2 |
| 13t) | Vigil, LA-C | 2 | 0 | 2 |
| | Watson, Hou. | 2 | 2 | 0 |
| | White, Buf. | 2 | 0 | 2 |
| | P. Williams, N.O. | 2 | 0 | 2 |
| | Williams, Pit. | 2 | 0 | 2 |
| | | 0 | ^ | 0 |
| 13t) | D. Wilson, Dal. | 2 | 0 | 2 |
| 13t) 13t) | Wilson, Min. | 2 | 0 | 2 |
| 13t) 13t) 13t) | | | | 2 |

| NFL / OFFENSIVE FUMBLE RECOVERI | ES | | | | |
|---------------------------------|--------|-------|------|------|----|
| Rank Player, Team | Ret | Yards | Avg | Long | TD |
| 1) Lock, Den. | 5 | 0 | 0.0 | 0 | 0 |
| 2t) *Burrow, Cin. | 4 | 0 | 0.0 | 0 | 0 |
| 2t) Wentz, Phi. | 4 | 0 | 0.0 | 0 | 0 |
| 4t) Brady, T.B. | 3 | 0 | 0.0 | 0 | 0 |
| 4t) *Herbert, LA-C | 3 | 0 | 0.0 | 0 | 0 |
| 4t) T. Hill, N.O. | 3 | 0 | 0.0 | 0 | 0 |
| 4t) Jackson, Bal. | 3 | 0 | 0.0 | 0 | 0 |
| 4t) Jones, NY-G | 3 | 0 | 0.0 | 0 | 0 |
| 4t) Kamara, N.O. | 3 | 0 | 0.0 | 0 | 0 |
| 10t) Brees, N.O. | 2 | 0 | 0.0 | 0 | 0 |
| 10t) Conner, Pit. | 2 | 0 | 0.0 | 0 | 0 |
| 10t) Je. Davis, Mia. | 2 | 0 | 0.0 | 0 | 0 |
| 10t) Elliott, Dal. | 2 | 0 | 0.0 | | 0 |
| 10t) Foles, Chi. | 2 | 0 | | | 0 |
| 10t) Gray, N.O. | 2 | | 0.0 | | 0 |
| 10t) Harris, N.E. | 2 | | 0.0 | | 0 |
| 10t) Hunt, Cle. | 2 | | 0.0 | | 0 |
| 10t) *Hurts, Phi. | 2 | 0 | | 0 | 0 |
| 10t) Ingram, Bal. | 2 | 0 | 0.0 | 0 | - |
| 10t) Kelce, Phi. | 2 | 0 | 0.0 | 0 | 0 |
| 10t) Mahomes, K.C. | 2 | 0 | 0.0 | 0 | 0 |
| 10t) Mayfield, Cle. | 2 | 0 | 0.0 | 0 | 0 |
| 10t) A. Miller, Chi. | 2 | 0 | 0.0 | | |
| 10t) Dav. Moore, Sea. | 2 | 0 | 0.0 | 0 | 0 |
| 10t) K. Murray, Ariz | 2 | | 0.0 | | 0 |
| 10t) Newton, N.E. | 2 | 0 | 0.0 | 0 | 0 |
| 10t) Roethlisberger, Pit. | 2 | | 0.0 | | 0 |
| 10t) S. Sims, Was. | 2 | 0 | 0.0 | | 0 |
| 10t) Smith, N.O. | 2 | 0 | 0.0 | | 0 |
| 10t) Smith-Schuster, Pit. | 2 | | 0.0 | 0 | 0 |
| 10t) Tannehill, Ten. | 2 | | 0.0 | 0 | 0 |
| 10t) Trubisky, Chi. | 2 | | 0.0 | 0 | 0 |
| 10t) Watson, Hou. | 2 | | 0.0 | 0 | 0 |
| 10t) *Wright, Was. | 2 2 | 0 | | 0 | 0 |
| 10t) Reynolds, LA-R | 2 | -2 | -1.0 | 8 | 0 |

NFL / DEFENSIVE FUMBLE RECOVERIES Rank Player, Team Ret Yards Avg Long TD

| Rank | Player, Team | Ret | Yards | Avg | Long | $^{ m TD}$ |
|------|----------------------|-----|-------|------|------|------------|
| 1t) | Clark, Bal. | 2 | 66 | 33.0 | 65t | 1 |
| 1t) | Bell, Cin. | 2 | | 32.5 | | 0 |
| 1t) | Obada, Car. | 2 | | 27.0 | | 0 |
| 1t) | *Queen, Bal. | 2 | | 26.5 | | 1 |
| 1t) | McLeod, Phi. | 2 | | 25.0 | | 1 |
| | *Chinn, Car. | 2 | | 22.5 | | 2 |
| 1t) | Vigil, LA-C | 2 | | 22.0 | | 0 |
| 1t) | Van Noy, Mia. | 2 | 28 | 14.0 | 28 | 0 |
| | Fort, Bal. | 2 | | 12.0 | | 1 |
| 1t) | Hill, LA-R | 2 | 20 | 10.0 | 20t | 1 |
| 1t) | Jack, Jac. | 2 | | 8.0 | | 0 |
| 1t) | Norman, Buf. | 2 | | 3.5 | | 0 |
| 1t) | Wilson, Min. | 2 | | 3.5 | | 0 |
| | Pierre-Paul, T.B. | 2 | 6 | | | 0 |
| 1t) | Leonard, Ind. | 2 | 3 | | | 0 |
| 1t) | Haynes, Car. | 2 | 1 | 0.5 | | 0 |
| 1t) | Levine, Bal. | 2 | 1 | 0.5 | 1 | 0 |
| 1t) | Tuioti-Mariner, Atl. | 2 | 1 | 0.5 | 1 | 0 |
| 1t) | Boston, Car. | 2 | 0 | 0.0 | 0 | 0 |
| 1t) | *Callaway, N.O. | 2 | 0 | 0.0 | 0 | 0 |
| 1t) | David, T.B. | 2 | 0 | 0.0 | 0 | 0 |
| 1t) | Floyd, LA-R | 2 | 0 | 0.0 | 0 | 0 |
| 1t) | Garrett, Cle. | 2 | 0 | 0.0 | 0 | 0 |
| 1t) | M. Harris, S.F. | 2 | 0 | | 0 | 0 |
| 1t) | *Hartsfield, Car. | 2 | 0 | 0.0 | 0 | 0 |
| 1t) | J. Jackson, N.E. | 2 | 0 | 0.0 | 0 | 0 |
| 1t) | Joseph, Cle. | 2 | 0 | 0.0 | 0 | 0 |
| | K. Mack, Chi. | 2 | 0 | 0.0 | 0 | 0 |
| | Niemann, K.C. | 2 | 0 | 0.0 | 0 | 0 |
| | Sherfield, Ariz | 2 | 0 | | 0 | 0 |
| | Simmons, Ten. | 2 | 0 | 0.0 | 0 | 0 |
| 1t) | Z. Smith, G.B. | 2 | 0 | 0.0 | 0 | 0 |
| 1t) | P. Williams, N.O. | 2 | 0 | | 0 | 0 |
| 1t) | Williams, Pit. | 2 | 0 | | 0 | 0 |
| 1t) | D. Wilson, Dal. | 2 | 0 | 0.0 | 0 | 0 |
| | Wright, Sea. | 2 | 0 | 0.0 | 0 | 0 |
| 1t) | White, Buf. | 2 | -1 | -0.5 | 0 | 0 |
| 1t) | Peters, Bal. | 2 | -3 | -1.5 | 0 | 0 |
| | | | | | | |

AFC / SINGLE-GAME HIGHS / PLAYERS

C.J. (73)

```
Most Points-- 24, Claypool, Pitt. vs. Phil., 10/11, (4 td, 0 fg, 0 xp, 0 2pt)
Passing Yards-- 462, Mahomes, K.C. at T.B., 11/29, (37-49, 462, 3 td, 0 int)
Longest Pass-- 84, Roethlisberger, Pitt. vs. Denv., 9/20, (to Claypool, Chase, td)
Passing Touchdowns-- 5, Mayfield, Clev. at Cin., 10/25, (22-28, 297, 5 td, 1 int)
Passing Touchdowns-- 5, Mahomes, K.C. vs. NY-J, 11/1, (31-42, 416, 5 td, 0 int)
Rushing Yards-- 215, Henry, Tenn. at Jax , 12/13, (26-215, 2 td)
Rushing Attempts-- 31, Henry, Tenn. at Denv., 9/14, (31-116, 0 td) Rushing Attempts-- 31, Jacobs, L.V. at Clev., 11/1, (31-129, 0 td)
Longest Rush-- 94, Henry, Tenn. vs. Hou., 10/18 (OT), td
Longest Rush-- 65, Gordon, Denv. at K.C., 12/6
Receptions -- 16, Allen, LA-C vs. NY-J, 11/22, (16-145, 1 td)
Receiving Yards-- 269, T. Hill, K.C. at T.B., 11/29, (13-269, 3 td)
Kickoff Return Yards-- 212, Rodgers, Ind. at Clev., 10/11, (5-212, 1 td)
Kickoff Returns-- 6, Roberts, Buff. at Tenn., 10/13, (6-138, 0 td)
Kickoff Returns-- 6, Olszewski, N.E. vs. S.F., 10/25, (6-155, 0 td)
Longest Kickoff Return-- 103, B. Wilson, Cin. vs. NY-G, 11/29, td
Punt Return Yards-- 145, Olszewski, N.E. at LA-C, 12/6, (3-145, 1 fc, 1 td)
Punt Returns-- 6, Grant, Miami vs. NY-J, 10/18, (6-83, 1 fc, 0 td)
Longest Punt Return-- 91, Cole, Jax at G.B., 11/15, td
Interceptions-- 2, (8 times in Non-Overtime Games)
Longest Interception Return -- 78, M. Davis, LA-C at T.B., 10/4, td
Sacks-- 3.0, (5 times in Non-Overtime Games)
Scrimmage Yards-- 269, T. Hill, K.C. at T.B., 11/29, (Rush 0-0, Rec 13-269)
Longest Punt-- 72, Bojorquez, Buff. vs. LA-R, 9/27
Punts-- 10, Mann, NY-J at Miami, 10/18, (10-462, 46.2)
Field Goals Made-- 6, (3 times in Non-Overtime Games)
Longest Field Goal-- 59, Lambo, Jax vs. Hou., 11/8
Longest Field Goal-- 59, Boswell, Pitt. at Dal., 11/8
NFC / SINGLE-GAME HIGHS / PLAYERS
\textbf{Most Points} \texttt{-- 24, Cook, Minn. at G.B., } 11/1\texttt{, (4 td, 0 fg, 0 xp, 0 2pt)}
Passing Yards-- 502, Prescott, Dal. vs. Clev., 10/4, (41-58, 502, 4 td, 1 int)
Longest Pass-- 80, K. Murray, Ariz. at Dal., 10/19, (to Kirk, Christian, td)
Passing Touchdowns-- 5, (3 times in Non-Overtime Games)
Rushing Yards-- 206, Cook, Minn. vs. Det., 11/8, (22-206, 2 td)
Rushing Attempts-- 32, Cook, Minn. vs. Jax , 12/6 (OT), (32-120, 0 td)
Rushing Attempts-- 30, Cook, Minn. at G.B., 11/1, (30-163, 3 td) Rushing Attempts-- 30, Cook, Minn. at Chi., 11/16, (30-96, 0 td)
Longest Rush-- 98, Jones, T.B. at Car., 11/15, td
Receptions-- 15, Lockett, Sea. at Ariz., 10/25 (OT), (15-200, 3 td)
Receptions-- 15, Kittle, S.F. vs. Phil., 10/4, (15-183, 1 td)
Receiving Yards-- 200, Lockett, Sea. at Ariz., 10/25 (OT), (15-200, 3 td)
Receiving Yards-- 196, D. Adams, G.B. at Hou., 10/25, (13-196, 2 td)
Kickoff Return Yards-- 151, Cannon, Car. vs. T.B., 11/15, (3-151, 0 td)
Kickoff Returns-- 7, Shepherd, G.B. at Ind., 11/22 (OT), (7-138, 0 td)
Kickoff Returns-- 5, (3 times in Non-Overtime Games)
Longest Kickoff Return-- 104, Patterson, Chi. vs. Minn., 11/16, td
Punt Return Yards-- 77, Kirk, Ariz. at NY-G, 12/13, (6-77, 0 fc, 0 td)
Punt Returns -- 6, Callaway, N.O. vs. LA-C, 10/12 (OT), (6-69, 1 fc, 0 td)
Punt Returns-- 6, Dw. Harris, Chi. at Tenn., 11/8, (6-64, 0 fc, 0 td)
Punt Returns-- 6, Kirk, Ariz. at NY-G, 12/13, (6-77, 0 fc, 0 td)
```

Longest Punt Return-- 73, Goodwin, Dal. vs. Pitt., 11/8, Wilson, Ced (0) lateral to Goodwin,

Longest Punt Return-- 73, Reagor, Phil. at G.B., 12/6, td

Field Goals Made-- 5, Slye, Car. at LA-C, 9/27, (5-5, 31 lg) Field Goals Made-- 5, Koo, Atl. vs. L.V., 11/29, (5-5, 54 lg)

Longest Interception Return-- 90, Baker, Ariz. vs. Sea., 10/25 (OT) Longest Interception Return-- 79, Young, LA-R vs. N.E., 12/10, td

Scrimmage Yards-- 252, Cook, Minn. vs. Det., 11/8, (Rush 22-206, Rec 2-46)

Interceptions -- 2, (6 times in Non-Overtime Games)

Sacks-- 5.0, Reddick, Ariz. at NY-G, 12/13

Longest Punt -- 71, Dixon, NY-G vs. Phil., 11/15 Punts -- 10, Way, Wash. vs. LA-R, 10/11, (10-511,

Longest Field Goal-- 61, Myers, Sea. at LA-R, 11/15

NFL / SINGLE-GAME HIGHS / PLAYERS

```
Most Points-- 24, Claypool, Pitt. vs. Phil., 10/11, (4 td, 0 fg, 0 xp, 0 2pt)
Most Points-- 24, Cook, Minn. at G.B., 11/1, (4 td, 0 fg, 0 xp, 0 2pt)
Passing Yards-- 502, Prescott, Dal. vs. Clev., 10/4, (41-58, 502, 4 td, 1 int)
Longest Pass-- 84, Roethlisberger, Pitt. vs. Denv., 9/20, (to Claypool, Chase, td)
Passing Touchdowns-- 5, (5 times in Non-Overtime Games)
Rushing Yards-- 215, Henry, Tenn. at Jax , 12/13, (26-215, 2 td)
Rushing Attempts-- 32, Cook, Minn. vs. Jax , 12/6 (OT), (32-120, 0 td) Rushing Attempts-- 31, Henry, Tenn. at Denv., 9/14, (31-116, 0 td)
Rushing Attempts-- 31, Jacobs, L.V. at Clev., 11/1, (31-129, 0 td)
Longest Rush-- 98, Jones, T.B. at Car., 11/15, td
Receptions-- 16, Allen, LA-C vs. NY-J, 11/22, (16-145, 1 td)
Receiving Yards-- 269, T. Hill, K.C. at T.B., 11/29, (13-269, 3 td)
Kickoff Return Yards-- 212, Rodgers, Ind. at Clev., 10/11, (5-212, 1 td)
Kickoff Returns-- 7, Shepherd, G.B. at Ind., 11/22 (OT), (7-138, 0 td)
Kickoff Returns-- 6, Roberts, Buff. at Tenn., 10/13, (6-138, 0 td)
Kickoff Returns-- 6, Olszewski, N.E. vs. S.F., 10/25, (6-155, 0 td)
Longest Kickoff Return-- 104, Patterson, Chi. vs. Minn., 11/16, td
Punt Return Yards-- 145, Olszewski, N.E. at LA-C, 12/6, (3-145, 1 fc, 1 td)
Punt Returns-- 6, Callaway, N.O. vs. LA-C, 10/12 (OT), (6-69, 1 fc, 0 td)
Punt Returns-- 6, (3 times in Non-Overtime Games)
Longest Punt Return-- 91, Cole, Jax at G.B., 11/15, td
Interceptions -- 2, (14 times in Non-Overtime Games)
Longest Interception Return-- 90, Baker, Ariz. vs. Sea., 10/25 (OT) Longest Interception Return-- 79, Young, LA-R vs. N.E., 12/10, td
Sacks-- 5.0, Reddick, Ariz. at NY-G, 12/13
Scrimmage Yards-- 269, T. Hill, K.C. at T.B., 11/29, (Rush 0-0, Rec 13-269)
Longest Punt -- 72, Bojorquez, Buff. vs. LA-R, 9/27
Punts-- 10, Way, Wash. vs. LA-R, 10/11, (10-511, 51.1)
Punts-- 10, Mann, NY-J at Miami, 10/18, (10-462, 46.2)
Field Goals Made-- 6, (3 times in Non-Overtime Games)
Longest Field Goal-- 61, Myers, Sea. at LA-R, 11/15
```

300-Yard Passing Games

```
502, Prescott, DAL vs. CLE 10/04 (41-58, 4 TD) 472, Prescott, DAL at SEA 09/27 (37-57, 3 TD)
462, Mahomes, KC at TB 11/29 (37-49, 3 TD)
450, Prescott, DAL vs. ATL 09/20 (34-47, 1 TD)
450, Ryan, ATL vs. SEA 09/13 (37-54, 2 TD)
416, Mahomes, KC vs. NYJ 11/01 (31-42, 5 TD)
415, J. Allen, BUF at MIA 09/20 (24-35, 4 TD)
415, J. Allen, BUF vs. SEA 11/08 (31-38, 3 TD)
406, Burrow, CIN vs. CLE 10/25 (35-47, 3 TD)
402, Stafford, DET at CHI 12/06 (27-42, 3 TD)
397, Newton, NE at SEA 09/20 (30-44, 1 TD)
393, Mahomes, KC at MIA 12/13 (24-34, 2 TD)
390, Wilson, SEA at BUF 11/08 (28-41, 2 TD)
390, Smith, WAS at DET 11/15 (38-55, 0 TD)
389, Tannehill, TEN vs. CLE 12/06 (29-45, 3 TD)
388, Wilson, SEA at ARI 10/25 (ot) (33-50, 3 TD)
385, Mahomes, KC at BAL 09/28 (31-42, 4 TD) 381, Carr, LV at NYJ 12/06 (28-47, 3 TD) \,
380, K. Murray, ARI at NYJ 10/11 (27-37, 1 TD)
376, Goff, LAR at TB 11/23 (39-51, 3 TD)
375, J. Allen, BUF at SF 12/07 (32-40, 4 TD)
372, Mahomes, KC vs. CAR 11/08 (30-45, 4 TD)
371, Ryan, ATL at MIN 10/18 (30-40, 4 TD)
371, Rivers, IND vs. CIN 10/18 (29-44, 3 TD)
369, Brady, TB vs. LAC 10/04 (30-46, 5 TD)
369, Brady, TB at LV 10/25 (33-45, 4 TD)
367, Bridgewater, CAR at TB 09/20 (33-42,
366, Tannehill, TEN vs. HOU 10/18 (ot) (30-41, 4 TD)
366, Herbert, LAC vs. NYJ 11/22 (37-49, 3 TD)
365, Newton, NE at HOU 11/22 (26-40, 1 TD)
364, Rodgers, GB at MIN 09/13 (32-44, 4 TD)
363, Rivers, IND at JAX 09/13 (36-46, 1 TD)
360, K. Murray, ARI vs. SEA 10/25 (ot) (34-48, 3 TD)
360, Wilson, SEA at MIA 10/04 (24-34, 2 TD)
359, Wentz, PHI vs. NYG 10/22 (25-43, 2 TD)
359, Watson, HOU vs. JAX 10/11 (25-35, 3 TD)
355, Goff, LAR at MIA 11/01 (35-61, 1 TD)
351, Goff, LAR at ARI 12/06 (37-47, 1 TD)
351, Minshew, JAX at CIN 10/04 (27-40, 2 TD)
350, Fitzpatrick, MIA at SF 10/11 (22-28, 3 TD)
348\,\text{Mahomes}\,\text{, KC} at LV 11/22 (34-45, 2 TD)
347, Herbert, LAC vs. JAX 10/25 (27-43, 3 TD)
347, Carr, LV at KC 10/11 (22-31, 3 TD)
345, Brady, TB vs. KC 11/29 (27-41, 3 TD)
344, Watson, HOU vs. NE 11/22 (28-37, 2 TD)
343, Mullens, SF at NYG 09/27 (25-36, 1 TD)
343, Cousins, MIN vs. ATL 10/18 (24-36, 3 TD)
341, Brady, TB at CAR 11/15 (28-39, 3 TD)
341, Watson, HOU vs. IND 12/06 (26-38, 0 TD) 340, Mahomes, KC vs. LV 10/11 (22-43, 2 TD)
340, Stafford, DET at ATL 10/25 (25-36, 1 TD)
339, Minshew, JAX at TEN 09/20 (30-45, 3 TD)
338, Ryan, ATL vs. DET 10/25 (31-42, 1 TD)
336, Stafford, DET vs. IND 11/01 (24-42, 3 TD)
335, Foles, CHI at TEN 11/08 (36-52, 2 TD)
335, Watson, HOU at TEN 10/18 (ot) (28-37, 4 TD)
334, Mayfield, CLE at TEN 12/06 (25-33, 4 TD)
333, Roethlisberger, PIT vs. CIN 11/15 (27-46,
330, Herbert, LAC vs. CAR 09/27 (35-49, 1 TD)
328, Fitzpatrick, MIA vs. BUF 09/20 (31-47, 2 TD)
327, Rodgers, GB vs. ATL 10/05 (27-33, 4 TD)
326, Herbert, LAC vs. LV 11/08 (28-42, 2 TD)
325, Brees, NO vs. LAC 10/12 (ot) (33-47, 1 TD)
325, Smith, WAS vs. NYG 11/08 (24-32, 1 TD)
325, Rodgers, GB vs. JAX 11/15 (24-34, 2 TD)
322, Wilson, SEA at ATL 09/13 (31-35, 4 TD)
321, Tannehill, TEN at MIN 09/27 (23-37, 0 TD)
321, Goff, LAR at BUF 09/27 (23-32, 2 TD)
318, Watson, HOU at DET 11/26 (17-25, 4 TD)
318, Mahomes, KC vs. DEN 12/06 (25-40, 1 TD)
316, Mullens, SF vs. BUF 12/07 (26-39, 3 TD)
316, Burrow, CIN at CLE 09/17 (37-61, 3 TD)
316, Herbert, LAC at BUF 11/29 (31-52, 1 TD)
316, Carr, LV vs. IND 12/13 (31-45, 2 TD)
316, Tagovailoa, MIA vs. KC 12/13 (28-48, 2 TD)
315, Fitzpatrick, MIA vs. SEA 10/04 (29-45, 0 TD)
315, Wilson, SEA vs. DAL 09/27 (27-40, 5 TD)
314, Haskins, WAS vs. BAL 10/04 (32-45, 0 TD)
```

314, Cousins, MIN vs. DAL 11/22 (22-30, 3 TD)

- 313, Burrow, CIN at IND 10/18 (25-39, 0 TD)
- 313, Bridgewater, CAR at ATL 10/11 (27-36, 2 TD)
- 313, Lock, DEN at ATL 11/08 (25-48, 2 TD)
- 312, Burrow, CIN at PHI 09/27 (ot) (31-44, 2 TD)
- 312, J. Allen, BUF vs. NYJ 09/13 (33-46, 2 TD)
- 312, Brees, NO at LV 09/21 (26-38, 1 TD)
- 311, Carr, LV vs. BUF 10/04 (32-44, 2 TD)
- 311, Rodgers, GB at IND 11/22 (ot) (27-38, 3 TD)
- 311, Roethlisberger, PIT vs. DEN 09/20 (29-41, 2 TD)
- 311, Herbert, LAC vs. KC 09/20 (ot) (22-33, 1 TD)
- 311, J. Allen, BUF vs. LAR 09/27 (24-33, 4 TD)
- 310, Bridgewater, CAR at KC 11/08 (36-49, 2 TD)
- 309, Goff, LAR at WAS 10/11 (21-30, 2 TD)
- 309, Watson, HOU vs. GB 10/25 (29-39, 2 TD)
- 308, Rivers, IND at TEN 11/12 (29-39, 1 TD)
- 307, Cousins, MIN vs. CAR 11/29 (34-45, 3 TD)
- 307, J. Allen, BUF at NYJ 10/25 (30-43, 0 TD)
- 306, Roethlisberger, PIT at DAL 11/08 (29-42, 3 TD)
- 305, Cousins, MIN vs. JAX 12/06 (ot) (28-43, 3 TD)
- 305, Rodgers, GB at SF 11/05 (25-31, 4 TD)
- 305, Roethlisberger, PIT vs. WAS 12/07 (33-53, 2 TD)
- 304, Luton, JAX vs. HOU 11/08 (26-38, 1 TD)
- 302, Goff, LAR vs. SEA 11/15 (27-37, 0 TD) 302, Mahomes, KC at LAC 09/20 (ot) (27-47, 2 TD)
- 301, Minshew, JAX at HOU 10/11 (31-49, 2 TD)
- 300, Burrow, CIN vs. JAX 10/04 (25-36, 1 TD) 300, Watson, HOU vs. MIN 10/04 (20-33, 2 TD)

WEEK 14 / THROUGH SUNDAY, DECEMBER 13, 2020 100-Yard Receiving Games 269, T. Hill, KC at TB 11/29 (13 rec., 3 TD) 200, Lockett, SEA at ARI 10/25 (ot) (15 rec., 3 TD) 200, Waller, LV at NYJ 12/06 (13 rec., 2 TD) 196, D. Adams, GB at HOU 10/25 (13 rec., 2 TD) 184, James, SF vs. GB 11/05 (9 rec., 1 TD) 183, Kittle, SF vs. PHI 10/04 (15 rec., 1 TD) 182, C. Davis, TEN vs. CLE 12/06 (11 rec., 1 TD) 179, Edelman, NE at SEA 09/20 (8 rec., 0 TD) 177, Metcalf, SEA at PHI 11/30 (10 rec., 0 TD) 175, Jefferson, MIN vs. TEN 09/27 (7 rec., 1 TD) 173, D. Adams, GB at SF 11/05 (10 rec., 1 TD) 171, Fuller, HOU at DET 11/26 (6 rec., 2 TD) 169, Meyers, NE at NYJ 11/09 (12 rec., 0 TD) 166, Jefferson, MIN vs. ATL 10/18 (9 rec., 2 TD) 161, Metcalf, SEA vs. SF 11/01 (12 rec., 2 TD) 161, Cooks, HOU vs. JAX 10/11 (8 rec., 1 TD) 159, Kelce, KC vs. CAR 11/08 (10 rec., 0 TD) 157, J. Jones, ATL vs. SEA 09/13 (9 rec., 0 TD) 156, D. Adams, GB at MIN 09/13 (14 rec., 2 TD) 153, Diggs, BUF at MIA 09/20 (8 rec., 1 TD) 153, A. Brown, TEN vs. PIT 10/25 (6 rec., 1 TD) 152, Fulgham, PHI at PIT 10/11 (10 rec., 1 TD) 151, Hopkins, ARI at SF 09/13 (14 rec., 0 TD) 149, Valdes-Scantling, GB vs. JAX 11/15 (4 rec., 1 TD) 146, Chark, JAX vs. HOU 11/08 (7 rec., 1 TD) 146, Lazard, GB at NO 09/27 (6 rec., 1 TD) 145, Kupp, LAR at TB 11/23 (11 rec., 0 TD) 145, Allen, LAC vs. NYJ 11/22 (16 rec., 1 TD) 143, Landry, CLE at JAX 11/29 (8 rec., 1 TD) 143, Cole, JAX vs. DET 10/18 (6 rec., 0 TD) 141, Coutee, HOU vs. IND 12/06 (8 rec., 0 TD) 139, Kamara, NO vs. GB 09/27 (13 rec., 2 TD) 138, Gallup, DAL at SEA 09/27 (6 rec., 1 TD) 137, J. Jones, ATL at MIN 10/18 (8 rec., 2 TD) 137, J. Jones, ATL at CAR 10/29 (7 rec., 0 TD) 137, Hopkins, ARI vs. DET 09/27 (10 rec., 0 TD) 136, Ridley, ATL vs. CAR 10/11 (8 rec., 0 TD) 136, Kelce, KC vs. DEN 12/06 (8 rec., 1 TD) 136, Kelce, KC at MIA 12/13 (8 rec., 1 TD) 136, Hopkins, ARI at NYG 12/13 (9 rec., 0 TD) 135, Jefferson, MIN at CHI 11/16 (8 rec., 0 TD) 134, Cooper, DAL vs. CLE 10/04 (12 rec., 1 TD) 133, Samuel, SF at LAR 11/29 (11 rec., 0 TD) 132, Byrd, NE at HOU 11/22 (6 rec., 1 TD) 132, Allen, LAC vs. CAR 09/27 (13 rec., 1 TD) 131, Hopkins, ARI at NYJ 10/11 (6 rec., 1 TD) 130, Woods, LAR at TB 11/23 (12 rec., 1 TD) 130, Gesicki, MIA vs. BUF 09/20 (8 rec., 1 TD) 130, Beasley, BUF at SF 12/07 (9 rec., 1 TD) 130, Ridley, ATL vs. SEA 09/13 (9 rec., 2 TD) 130, Diggs, BUF vs. PIT 12/13 (10 rec., 1 TD) 129, Engram, NYG at CIN 11/29 (6 rec., 0 TD) 129, D. Slayton, NYG at DAL 10/11 (8 rec., 0 TD) 128, C. Davis, TEN at CIN 11/01 (8 rec., 1 TD) 127, Hopkins, ARI vs. BUF 11/15 (7 rec., 1 TD) 127, Moore, CAR vs. DET 11/22 (7 rec., 0 TD) 127, Kelce, KC at LV 11/22 (8 rec., 1 TD) 125, Jeudy, DEN at ATL 11/08 (7 rec., 1 TD) 125, Higgins, CIN at IND 10/18 (6 rec., 0 TD) 125, Boyd, CIN at PHI 09/27 (ot) (10 rec., 0 TD) 125, McLaurin, WAS at ARI 09/20 (7 rec., 1 TD) 125, Allen, LAC vs. JAX 10/25 (10 rec., 0 TD) 124, Ridley, ATL at LAC 12/13 (8 rec., 1 TD) 124, Lamb, DAL vs. NYG 10/11 (8 rec., 0 TD) 123, Robinson, CHI vs. HOU 12/13 (9 rec., 1 TD) 123, Kirk, ARI vs. MIA 11/08 (5 rec., 1 TD) 123, Fuller, HOU at TEN 10/18 (ot) (6 rec., 1 TD) 123, Robinson, CHI at ATL 09/27 (10 rec., 1 TD) 123, Thielen, MIN vs. DAL 11/22 (8 rec., 2 TD) 122, Sanders, NO vs. LAC 10/12 (ot) (12 rec., 0 TD) 122, M. Evans, TB vs. LAC 10/04 (7 rec., 1 TD) 121, D. Adams, GB vs. PHI 12/06 (10 rec., 2 TD) 121, Jefferson, MIN vs. JAX 12/06 (ot) (9 rec., 1 TD) 120, Moore, CAR at TB 09/20 (8 rec., 0 TD) 119, Aiyuk, SF vs. WAS 12/13 (10 rec., 0 TD)

119, Patrick, DEN vs. MIA 11/22 (5 rec., 0 TD)
119, Parker, MIA at NYJ 11/29 (8 rec., 0 TD)
118, Ruggs III, LV at KC 10/11 (2 rec., 1 TD)
118, Diggs, BUF vs. SEA 11/08 (9 rec., 0 TD)
118, Raymond, TEN at MIN 09/27 (3 rec., 0 TD)
118, McLaurin, WAS vs. BAL 10/04 (10 rec., 0 TD)

```
116, Crowder, NYJ vs. ARI 10/11 (8 rec., 1 TD)
116, D. Johnson, PIT vs. CIN 11/15 (6 rec., 1 TD)
116, M. Jones, DET at CHI 12/06 (8 rec., 1 TD)
115, D. Adams, GB at DET 12/13 (7 rec., 1 TD)
115, Diggs, BUF at LV 10/04 (6 rec., 0 TD)
115, Aiyuk, SF at NE 10/25 (6 rec., 0 TD)
115, Higgins, CIN at PIT 11/15 (7 rec., 1 TD)
115, Crowder, NYJ at BUF 09/13 (7 rec., 1 TD)
115, McLaurin, WAS vs. NYG 11/08 (7 rec., 1 TD)
114, Anderson, CAR vs. LV 09/13 (6 rec., 1 TD)
114, Gage, ATL vs. SEA 09/13 (9 rec., 0 TD)
114, Golladay, DET at ATL 10/25 (6 rec., 0 TD)
114, Thielen, MIN at HOU 10/04 (8 rec., 1 TD)
113, Hall, DET vs. IND 11/01 (4 rec., 0 TD)
113, T. Hill, KC vs. CAR 11/08 (9 rec., 2 TD)
113, Patrick, DEN at NYJ 10/01 (6 rec., 1 TD)
113, Firkser, TEN vs. HOU 10/18 (ot) (8 rec., 1 TD)
113, C. Davis, TEN at BAL 11/22 (ot) (5 rec., 0 TD)
112, Cooper, DAL vs. WAS 11/26 (6 rec., 1 TD)
112, Fuller, HOU at KC 09/10 (8 rec., 0 TD)
112, Anderson, CAR at ATL 10/11 (8 rec., 0 TD)
112, A. Brown, TEN at JAX 12/13 (7 rec., 1 TD)
112, Beasley, BUF at NYJ 10/25 (11 rec., 0 TD)
111, Alie-Cox, IND vs. MIN 09/20 (5 rec., 0 TD)
111, D. Johnson, PIT at JAX 11/22 (12 rec., 0 TD)
110, Kupp, LAR at MIA 11/01 (11 rec., 0 TD) \,
110, Thielen, MIN vs. GB 09/13 (6 rec., 2 TD)
110, Claypool, PIT vs. PHI 10/11 (7 rec., 3 TD)
110, Parker, MIA vs. SEA 10/04 (10 rec., 0 TD)
110, C. Sims, WAS vs. NYG 11/08 (3 rec., 0 TD)
110, Hilton, IND at HOU 12/06 (8 rec., 1 TD)
110, Ridley, ATL vs. CHI 09/27 (5 rec., 0 TD)
110, Higgins, CLE at CIN 10/25 (6 rec., 0 TD)
110, Metcalf, SEA vs. DAL 09/27 (4 rec., 1 TD)
109, Kelce, KC vs. NYJ 11/01 (8 rec., 1 TD)
109, Ridley, ATL at DAL 09/20 (7 rec., 2 TD)
109, Beasley, BUF at ARI 11/15 (11 rec., 1 TD)
109, Williams, LAC at NO 10/12 (ot) (5 rec., 2 TD)
109, S. Miller, TB at LV 10/25 (6 rec., 1 TD) 109, Anderson, CAR at TB 09/20 (9 rec., 0 TD)
109, Kittle, SF vs. LAR 10/18 (7 rec., 1 TD)
108, Johnson, IND vs. CIN 10/18 (5 rec., 0 TD)
108, Fuller, HOU vs. MIN 10/04 (6 rec., 1 TD)
108, Ridley, ATL vs. NO 12/06 (5 rec., 0 TD)
108, Metcalf, SEA at BUF 11/08 (7 rec., 1 TD)
108, Kelce, KC vs. LV 10/11 (8 rec., 1 TD)
107, Kupp, LAR at BUF 09/27 (9 rec., 1 TD)
107, C. Wilson, DAL at SEA 09/27 (5 rec., 2 TD)
107, Agholor, LV vs. TB 10/25 (5 rec., 1 TD)
106, Metcalf, SEA at MIA 10/04 (4 rec., 0 TD)
106, Diggs, BUF at TEN 10/13 (10 rec., 0 TD)
106, D. Adams, GB at IND 11/22 (ot) (7 rec., 1 TD)
106, Gronkowski, TB vs. KC 11/29 (6 rec., 0 TD)
106, Lamb, DAL vs. ATL 09/20 (6 rec., 0 TD)
106, Williams, MIA at SF 10/11 (4 rec., 1 TD)
106, Snead, BAL vs. PIT 11/01 (5 rec., 0 TD)
105, Waller, LV vs. NO 09/21 (12 rec., 1 TD)
105, Samuel, CAR at KC 11/08 (9 rec., 1 TD)
105, Golladay, DET at JAX 10/18 (4 rec., 0 TD)
105, Woods, LAR vs. DAL 09/13 (6 rec., 0 TD)
105, Thomas, NO at ATL 12/06 (9 rec., 0 TD)
104, M. Evans, TB vs. CAR 09/20 (7 rec., 1 TD)
104, Crowder, NYJ vs. DEN 10/01 (7 rec., 0 TD)
104, Thomas, NO vs. ATL 11/22 (9 rec., 0 TD)
103, Zaccheaus, ATL vs. DEN 11/08 (4 rec., 1 TD)
103, Jefferson, MIN at HOU 10/04 (4 rec., 0 TD)
103, Allen, LAC vs. LV 11/08 (9 rec., 1 TD)
103, Hopkins, ARI vs. SEA 10/25 (ot) (10 rec., 1 TD)
102, T. Hill, KC at LV 11/22 (11 rec., 1 TD)
102, D. Slayton, NYG vs. PIT 09/14 (6 rec., 2 TD)
101, Robinson, CHI vs. IND 10/04 (7 rec., 1 TD)
101, Goedert, PHI at WAS 09/13 (8 rec., 1 TD)
101, A. Brown, TEN vs. CHI 11/08 (4 rec., 1 TD)
101, Boyd, CIN vs. CLE 10/25 (11 rec., 1 TD)
101, M. Brown, BAL vs. CLE 09/13 (5 rec., 0 TD)
101, Hansen, HOU vs. IND 12/06 (5 rec., 0 TD)
101, Pittman, IND at TEN 11/12 (7 rec., 0 TD)
101, Perriman, NYJ vs. NE 11/09 (5 rec., 2 TD)
101, C. Davis, TEN at DEN 09/14 (7 rec., 0 TD)
101, Patrick, DEN at NE 10/18 (4 rec., 0 TD)
100, Fuller, HOU at JAX 11/08 (5 rec., 1 TD)
100, Lockett, SEA vs. DAL 09/27 (9 rec., 3 TD)
100, Agholor, LV vs. IND 12/13 (5 rec., 1 TD)
100, Beasley, BUF vs. LAR 09/27 (6 rec., 0 TD)
100, Cooper, DAL vs. ATL 09/20 (6 rec., 0 TD)
```

100-Yard Rushing Games

```
215, Henry, TEN at JAX 12/13 (26 att., 2 TD) 212, Henry, TEN vs. HOU 10/18 (ot) (22 att., 2 TD)
206, Cook, MIN vs. DET 11/08 (22 att., 2 TD)
192, Jones, TB at CAR 11/15 (23 att., 1 TD)
181, Cook, MIN vs. TEN 09/27 (22 att., 1 TD)
178, Henry, TEN at IND 11/29 (27 att., 3 TD)
171, Akers, LAR vs. NE 12/10 (29 att., 0 TD)
168, A. Jones, GB vs. DET 09/20 (18 att., 2 TD)
164, Drake, ARI at DAL 10/19 (20 att., 2 TD)
163, Cook, MIN at GB 11/01 (30 att., 3 TD)
161, Edwards-Helaire, KC at BUF 10/19 (26 att., 0 TD)
151, Mixon, CIN vs. JAX 10/04 (25 att., 2 TD)
150, Taylor, IND at LV 12/13 (20 att., 2 TD)
144, Chubb, CLE at JAX 11/29 (19 att., 1 TD)
138, Edwards-Helaire, KC vs. HOU 09/10 (25 att., 1 TD)
135, Gallman, NYG at SEA 12/06 (16 att., 0 TD)
133, Henry, TEN at BAL 11/22 (ot) (28 att., 1 TD)
131, Gordon, DEN at KC 12/06 (15 att., 0 TD)
130, Cook, MIN at HOU 10/04 (27 att., 2 TD)
130, A. Jones, GB vs. PHI 12/06 (15 att., 1 TD)
129, Jacobs, LV at CLE 11/01 (31 att., 0 TD)
128, J. Robinson, JAX vs. CLE 11/29 (22 att., 1 TD)
128, A. Gibson, WAS vs. DAL 10/25 (20 att., 1 TD)
126, Chubb, CLE vs. HOU 11/15 (19 att., 1 TD)
124, Chubb, CLE vs. CIN 09/17 (22 att., 2 TD)
124, Murray, NO at DEN 11/29 (19 att., 2 TD)
121, Gurley, ATL vs. CAR 10/11 (14 att., 1 TD)
121, Harris, NE vs. BAL 11/15 (22 att., 0 TD)
120, Cook, MIN vs. JAX 12/06 (ot) (32 att., 0 TD)
119, Henry, TEN at MIN 09/27 (26 att., 2 TD)
119, J. Robinson, JAX at LAC 10/25 (22 att., 1 TD)
118, Sanders, PHI vs. BAL 10/18 (9 att., 0 TD)
117, Michel, NE vs. LV 09/27 (9 att., 0 TD)
116, Swift, DET at JAX 10/18 (14 att., 2 TD)
116, Henry, TEN at DEN 09/14 (31 att., 0 TD)
115, A. Gibson, WAS at DAL 11/26 (20 att., 3 TD)
115, Cook, MIN vs. DAL 11/22 (27 att., 1 TD)
115, Sanders, PHI vs. NO 12/13 (14 att., 2 TD)
114, Henderson, LAR at BUF 09/27 (20 att., 1 TD)
114, Chubb, CLE vs. PHI 11/22 (20 att., 0 TD)
113, Dobbins, BAL vs. PIT 11/01 (15 att., 0 TD)
113, Jones, TB vs. GB 10/18 (23 att., 2 TD) 113, Snell, PIT at NYG 09/14 (19 att., 0 TD)
113, Montgomery, CHI vs. HOU 12/13 (11 att., 1 TD)
112, Henry, TEN at CIN 11/01 (18 att., 1 TD)
112, Wilson, SF at NE 10/25 (17 att., 3 TD)
112, Jacobs, LV vs. DEN 11/15 (21 att., 2 TD)
112, Mattison, MIN at SEA 10/11 (20 att., 0 TD)
111, Jones, TB vs. LAC 10/04 (20 att., 0 TD)
109, Conner, PIT vs. HOU 09/27 (18 att., 1 TD)
109, J. Robinson, JAX at GB 11/15 (23 att., 0 TD)
108, Jackson, BAL at PHI 10/18 (9 att., 1 TD)
108, Chubb, CLE vs. WAS 09/27 (19 att., 2 TD)
107, Gordon, DEN at NYJ 10/01 (23 att., 2 TD)
106, K. Murray, ARI vs. MIA 11/08 (11 att., 1 TD)
106, Jones, TB at CHI 10/08 (17 att., 0 TD)
106, Hurts, PHI vs. NO 12/13 (18 att., 0 TD)
106, Conner, PIT vs. DEN 09/20 (16 att., 1 TD)
104, Johnson, NYJ vs. LV 12/06 (22 att.,
104, Hunt, CLE vs. HOU 11/15 (19 att., 0 TD)
103, Elliott, DAL at MIN 11/22 (21 att., 0 TD)
103, Fournette, TB vs. CAR 09/20 (12 att., 2 TD)
103, Henry, TEN vs. IND 11/12 (19 att., 0 TD)
103, Montgomery, CHI at GB 11/29 (11 att., 0 TD)
102, Cook, MIN at TB 12/13 (22 att., 1 TD)
102, J. Robinson, JAX at TEN 09/20 (16 att., 1 TD)
102, Harris, NE at BUF 11/01 (16 att., 1 TD)
101, Conner, PIT vs. CLE 10/18 (20 att., 1 TD) 101, Taylor, IND vs. MIN 09/20 (26 att., 1 TD)
101, Lindsay, DEN at NE 10/18 (23 att., 0 TD)
101, Edwards, BAL vs. DAL 12/08 (7 att., 0 TD)
100, Harris, NE at KC 10/05 (17 att., 0 TD)
100, Drake, ARI vs. BUF 11/15 (16 att., 0 TD)
```

WEEK 14 / THROUGH SUNDAY, DECEMBER 13, 2020

| OFFENSE | LA-C | L.V. | Buff. | Denv. | Car. | G.B. | Chi. | Minn. |
|-----------------------------------|--------------|--------------|--------------|--------------|--------------|--------------|-----------------|--------------|
| GAMES (Won-Lost) | 4-9 | 7-6 | 10-3 | 5-8 | 4-9 | 10-3 | 6-7 | 6-7 |
| FIRST DOWNS | 301 | 287 | 313 | 242 | 279 | 294 | 263 | 301 |
| Rushing Passing | 92 182 | 95 165 | 98 183 | 73 136 | 86 164 | 90 181 | 63 178 | 114 163 |
| Penalty | 27 | 27 | 32 | 33 | 29 | 23 | 22 | 24 |
| YDS GAINED (tot) | 4979 | 4801 | 4880 | 4272 | 4628 | 5169 | 4158 | 5013 |
| Avg per Game | 383.0 | 369.3 | 375.4 | 328.6 | 356.0 | 397.6 | 319.8 | 385.6 |
| RUSHING (net) | 1464 | 1533 | 1333 | 1523 | 1402 | 1610 | 1212 | 1910 |
| Avg per Game Rushes | 112.6 382 | 117.9 369 | 102.5 331 | 117.2 354 | 107.8 325 | 123.8 360 | 93.2 287 | 146.9 392 |
| Yards per Rush | 3.8 | 4.2 | 4.0 | 4.3 | 325 4.3 | 4.5 | 4.2 | 4.9 |
| PASSING (net) | 3515 | 3268 | 3547 | 2749 | 3226 | 3559 | 2946 | 3103 |
| Avg per Game | 270.4 | | 272.8 | 211.5 | 248.2 | 273.8 | 226.6 | 238.7 |
| Passes Att. | 531 | 446 | 478 | 436 | 450 | 448 | 515 | 400 |
| Completed Pct Completed | 348 65.5 | 304 68.2 | 328 68.6 | 248 56.9 | 315 70.0 | 312 69.6 | 330 64.1 | 270 67.5 |
| Yards Gained | 3679 | 3397 | 3695 | 2938 | 3403 | 3685 | 3206 | 3298 |
| Sacked | 28 | 21 | 25 | 25 | 26 | 14 | 33 | 31 |
| Yards Lost | 164 | 129 | 148 | 189 | 177 | 126 | 260 | 195 |
| Had intercepted | 10 | 7 | 9 | 21 | 10 | 4 | 13 | 12 |
| Yards Opp Ret Opp TDs on Int | 146 0 | 195 2 | 133 0 | 327 2 | 14 0 | 70 1 | 95 0 | 177 1 |
| PUNTS | 52 | 34 | 34 | 53 | 33 | 39 | 59 | 47 |
| Avg Yards | 44.6 | 44.0 | 49.8 | 46.4 | 46.2 | 44.4 | 45.7 | 43.2 |
| PUNT RETURNS | 17 | 16 | 22 | 14 | 16 | 9 | 21 | 14 |
| Avg Return | 5.3 | 10.4 | 11.5 | 13.5 | 5.6 | 4.6 | 7.8 | 3.5 |
| Returned for TD KICKOFF RETURNS | 0 35 | 0 21 | 0 30 | 1 21 | 0 24 | 0 27 | 0 4 1 | 0 28 |
| Avg Return | 21.5 | 19.8 | 27.1 | 20.5 | 25.5 | 18.9 | 24.4 | 20.9 |
| Returned for TD | 0 | 0 | 0 | 0 | 0 | 0 | 1 | 0 |
| PENALTIES | 72 | 74 | 88 | 64 | 84 | 75 | 79 | 74 |
| Yards Penalized | 622 | 636 | 823 | 565 | 646 | 604 | 685 | 590 |
| FUMBLES BY Fumbles Lost | 14 6 | 20 13 | 15 10 | 20 | 7 3 | 9 5 | 16 5 | 17 10 |
| Opp Fumbles | 11 | 8 | 18 | 8 11 | 18 | 11 | 14 | 16 |
| Opp Fum Lost | 6 | 5 | 9 | 3 | 13 | 5 | 7 | 6 |
| POSS. TIME (avg) | | 31:13 | 31:20 | 28:32 | 30:47 | 33:02 | 29:23 | 30:05 |
| TOUCHDOWNS | 35 | 39 | 41 | 28 | 33 | 52 | 31 | 42 |
| Rushing Passing | 8 25 | 15 24 | 10 30 | 9 18 | 16 15 | 11 39 | 6 23 | 15 27 |
| Returns | 2 | 0 | 1 | 1 | 2 | 2 | 23 | 0 |
| EXTRA-PT KICKS | 28/31 | 38/39 | 38/40 | 21/24 | 29/31 | 47/50 | 27/28 | 27/31 |
| 2-PT CONVERSIONS | 1/4 | 0/0 | 0/1 | 1/4 | 1/2 | 2/2 | 2/3 | 8/11 |
| FIELD GOALS/FGA | 19/26 | 26/28 | 25/31 | 22/24 | 26/33 | 15/15 | 21/23 | 12/18 |
| POINTS SCORED | 297 | 350 | 359 | 257 | 307 | 410 | 282 | 333 |
| DEFENSE | LA-C | L.V. | Buff. | Denv. | Car. | G.B. | Chi. | Minn. |
| POINTS ALLOWED | 362 | 391 | 321 | 347 | 332 | 323 | 291 | 355 |
| OPP FIRST DOWNS | 256 | 312 | 294 | 266 | 300 | 276 | 274 | 286 |
| Rushing Passing | 87 145 | 97 182 | 106 166 | 89 157 | 88 182 | 94 155 | 87 155 | 93 172 |
| Penalty | 24 | 33 | 22 | 20 | 30 | 27 | 32 | 21 |
| OPP YARDS GAINED | 4382 | 4994 | 4730 | 4572 | 4737 | 4364 | 4517 | 4895 |
| Avg per Game | 337.1 | 384.2 | 363.8 | 351.7 | 364.4 | 335.7 | 347.5 | 376.5 |
| OPP RUSHING(net) | 1560 | 1665 | 1559 | 1703 | 1477 | 1426 | 1501 | 1559 |
| Avg per Game Rushes | 120.0 341 | 128.1 352 | 119.9 342 | 131.0 367 | 113.6 332 | 109.7 312 | 115.5 375 | 119.9 363 |
| Yards per Rush | 4.6 | 4.7 | 4.6 | 4.6 | 4.4 | 4.6 | 4.0 | 4.3 |
| OPP PASSING(net) | 2822 | 3329 | 3171 | 2869 | 3260 | 2938 | 3016 | 3336 |
| Avg per Game | 217.1 | 256.1 | 243.9 | 220.7 | 250.8 | 226.0 | 232.0 | 256.6 |
| Passes Att. | 431 273 | 472 297 | 461 304 | 456 301 | 477 330 | 433 281 | 451 283 | 461 302 |
| Completed Pct Completed | 63.3 | 62.9 | 65.9 | 66.0 | 69.2 | 64.9 | 463 62.7 | 65.5 |
| Sacked | 23 | 15 | 31 | 36 | 19 | 35 | 30 | 21 |
| Yards Lost | 132 | 83 | 172 | 237 | 129 | 224 | 201 | 117 |
| INTERCEPTED BY | 9 | 10 | 12 | 8 | 5 | 8 | 7 | 11 |
| Yards Returned Returned for TD | 157 2 | 156 0 | 129 1 | 110 0 | 110 0 | 55 1 | 65 0 | 47 0 |
| OPP PUNT RETURNS | 32 | 10 | 13 | 23 | 14 | 14 | 24 | 28 |
| Avg return | 15.7 | 8.4 | 9.3 | 8.6 | 11.4 | 19.4 | 12.0 | 10.0 |
| OPP KICKOFF RET | 23 | 29 | 26 | 15 | 6 | 34 | 31 | 18 |
| Avg return | 27.7 | 23.9 | 17.8 | 27.9 | 20.3 | 24.1 | 19.9 | 23.2 |
| OPP TOUCHDOWNS Rushing | 42 13 | 46 21 | 37 16 | 36 17 | 38 14 | 38 13 | 31 9 | 38 8 |
| Passing | 26 | 22 | 21 | 16 | 23 | 22 | 20 | 26 |
| Returns | 3 | 3 | 0 | 3 | 1 | 3 | 2 | 4 |
| | | | | | | | | |

WEEK 14 / THROUGH SUNDAY, DECEMBER 13, 2020

| OFFENSE | Det. | Tenn. | Hou. | Ind. | Jax | Balt. | N.E. | Miami |
|-------------------------------|--------------|--------------|--------------|--------------|--------------|--------------|--------------|--------------|
| GAMES (Won-Lost) | 5-8 | 9-4 | 4-9 | 9-4 | 1-12 | 7-5 | 6-7 | 8-5 |
| FIRST DOWNS | 290 | 310 | 255 | 300 | 261 | 227 | 280 | 274 |
| Rushing Passing | 72 185 | 109 167 | 65 174 | 97 172 | 69 169 | 108 105 | 123 131 | 74 167 |
| Penalty | 33 | 34 | 16 | 31 | 23 | 14 | 26 | 33 |
| YDS GAINED (tot) | 4570 | 5128 | 4634 | 4897 | 4389 | 4059 | 4328 | 4204 |
| Avg per Game | 351.5 | 394.5 | 356.5 | 376.7 | 337.6 | 338.3 | 332.9 | 323.4 |
| RUSHING (net) | 1174 | 2051 | 1121 | 1469 | 1328 | 2028 | 1918 | 1238 |
| Avg per Game | 90.3 | 157.8 | 86.2 | 113.0 | 102.2 | 169.0 | 147.5 | 95.2 |
| Rushes Yards per Rush | 303 3.9 | 415 4.9 | 289 3.9 | 371 4.0 | 282 4.7 | 392 5.2 | 427 4.5 | 341 3.6 |
| PASSING (net) | 3396 | 3077 | 3513 | 3428 | 3061 | 2031 | 2410 | 2966 |
| Avg per Game | 261.2 | 236.7 | 270.2 | 263.7 | 235.5 | 169.3 | 185.4 | 228.2 |
| Passes Att. | 482 | 405 | 432 | 462 | 508 | 314 | 361 | 439 |
| Completed | 306 | 266 | 297 | 311 | 315 | 198 | 235 | 288 |
| Pct Completed Yards Gained | 63.5 | 65.7 | 68.8 3761 | 67.3 3524 | 62.0 3257 | 63.1 | 65.1 2576 | 65.6 |
| Sacked | 3645 37 | 3216 20 | 40 | 3524 15 | 3257 | 2189 27 | 2576 | 3123 28 |
| Yards Lost | 249 | 139 | 248 | 96 | 196 | 158 | 166 | 157 |
| Had intercepted | 10 | 5 | 6 | 9 | 14 | 9 | 14 | 9 |
| Yards Opp Ret | 85 | 62 | 104 | 93 | 128 | 58 | 256 | 55 |
| Opp TDs on Int | 3 | 0 | 0 | 1 | 0 | 2 | 2 | 0 |
| PUNTS | 48 | 44 | 48 | 38 45.8 | 49 | 45 | 40 | 55 |
| Avg Yards PUNT RETURNS | 49.5 12 | 45.2 23 | 46.1 19 | 45.8 23 | 47.6 16 | 45.1 21 | 48.8 17 | 44.5 30 |
| Avg Return | 9.8 | 9.0 | 8.2 | 8.5 | 11.8 | 8.3 | 17.6 | 11.2 |
| Returned for TD | 0 | 0 | 0 | 0 | 1 | 0 | 1 | 1 |
| KICKOFF RETURNS | 25 | 29 | 25 | 36 | 22 | 17 | 24 | 9 |
| Avg Return | 23.0 | 19.3 | 19.8 | 26.8 | 19.9 | 29.3 | 24.5 | 18.9 |
| Returned for TD | 0 | 1 | 0 | 1 | 0 | 1 | 0 | 0 |
| PENALTIES Yards Penalized | 74 659 | 74 696 | 63 505 | 80 766 | 87 835 | 76 738 | 50 442 | 60 499 |
| FUMBLES BY | 8 | 12 | 14 | 6 | 13 | 19 | 14 | 15 |
| Fumbles Lost | 4 | 4 | 8 | 3 | 7 | 6 | 4 | 6 |
| Opp Fumbles | 14 | 17 | 9 | 14 | 9 | 24 | 10 | 16 |
| Opp Fum Lost | 5 | 6 | 5 | 7 | 5 | 11 | 4 | 9 |
| POSS. TIME (avg) | 28:09 | 28:40 | 27:03 | 30:51 41 | 27:43 | 30:31 | 30:19 | 30:34 |
| TOUCHDOWNS Rushing | 36 13 | 49 18 | 34 8 | 15 | 31 9 | 36 14 | 31 19 | 34 10 |
| Passing | 23 | 28 | 25 | 20 | 19 | 18 | 8 | 21 |
| Returns | 0 | 3 | 1 | 6 | 3 | 4 | 4 | 3 |
| EXTRA-PT KICKS | 33/34 | 39/41 | 29/31 | 35/37 | 18/22 | 35/35 | 26/28 | 30/30 |
| 2-PT CONVERSIONS | 2/2 | 3/6 | 1/3 | 2/4 | 3/9 | 1/1 | 1/3 | 3/4 |
| FIELD GOALS/FGA POINTS SCORED | 19/26 310 | 17/25 390 | 20/24 295 | 27/30 372 | 17/24 261 | 21/23 316 | 21/23 277 | 30/32 330 |
| FOINIS SCORED | 310 | 370 | 275 | 372 | 201 | 310 | 211 | 330 |
| DEFENSE | Det. | Tenn. | Hou. | Ind. | Jax | Balt. | N.E. | Miami |
| POINTS ALLOWED | 389 | 336 | 359 | 300 | 383 | 231 | 279 | 245 |
| OPP FIRST DOWNS | 326 | 311 | 315 | 263 | 317 | 263 | 261 | 271 |
| Rushing Passing | 104 194 | 87 198 | 111 184 | 83 153 | 109 170 | 70 167 | 98 144 | 97 151 |
| Penalty | 28 | 26 | 20 | 27 | 38 | 26 | 19 | 23 |
| OPP YARDS GAINED | 5157 | 5037 | 5286 | 4252 | 5446 | 4052 | 4453 | 4710 |
| Avg per Game | 396.7 | 387.5 | 406.6 | 327.1 | 418.9 | 337.7 | 342.5 | 362.3 |
| OPP RUSHING(net) | 1727 | 1480 | 1980 | 1290 | 1892 | 1339 | 1612 | 1563 |
| Avg per Game Rushes | 132.8 392 | 113.8 | 152.3 396 | 99.2 338 | 145.5 | 111.6 | 124.0 | 120.2 |
| Yards per Rush | 392 | 346 4.3 | 5.0 | 3.8 | 410 4.6 | 301 4.4 | 366 4.4 | 341 4.6 |
| OPP PASSING(net) | 3430 | 3557 | 3306 | 2962 | 3554 | 2713 | 2841 | 3147 |
| Avg per Game | 263.8 | 273.6 | 254.3 | 227.8 | 273.4 | 226.1 | 218.5 | 242.1 |
| Passes Att. | 448 | 527 | 447 | 430 | 444 | 457 | 394 | 446 |
| Completed | 303 | 346 | 308 | 276 | 310 | 299 | 260 | 281 |
| Pct Completed Sacked | 67.6 18 | 65.7 14 | 68.9 31 | 64.2 28 | 69.8 16 | 65.4 28 | 66.0 19 | 63.0 34 |
| Yards Lost | 154 | 113 | 204 | 190 | 89 | 214 | 126 | 293 |
| INTERCEPTED BY | 7 | 12 | 3 | 15 | 9 | 7 | 15 | 16 |
| Yards Returned | 65 | 184 | 19 | 266 | 181 | 61 | 140 | 140 |
| Returned for TD | 0 | 0 | 1 | 4 | 1 | 0 | 1 | 0 |
| OPP PUNT RETURNS | 14 | 18 | 17 | 18 | 17 | 15 | 8 | 16 |
| Avg return OPP KICKOFF RET | 5.4 41 | 9.4 27 | 6.4 31 | 7.8 40 | 6.4 22 | 4.7 22 | 5.8 25 | 8.5 21 |
| Avg return | 20.8 | 21.4 | 20.8 | 21.7 | 19.0 | 22.0 | 21.1 | 16.2 |
| OPP TOUCHDOWNS | 50 | 42 | 43 | 35 | 44 | 28 | 31 | 31 |
| Rushing | 21 | 13 | 17 | 15 | 16 | 8 | 12 | 14 |
| Passing | 26 | 28 | 25 | 17 | 28 | 17 | 17 | 16 |
| Returns | 3 | 1 | 1 | 3 | 0 | 3 | 2 | 1 |

WEEK 14 / THROUGH SUNDAY, DECEMBER 13, 2020

| OFFENSE | S.F. | Dal. | Sea. | Wash. | T.B. | Atl. | NY-J | LA-R |
|----------------------------------|---------------|---------------|---------------|---------------|---------------|---------------|---------------|--------------------|
| GAMES (Won-Lost) | 5-8 | 4-9 | 9-4 | 6-7 | 8-5 | 4-9 | 0-13 | 9-4 |
| FIRST DOWNS Rushing | 283 79 | 308 97 | 304 88 | 260 86 | 279 66 | 295 74 | 213 76 | 295 108 |
| Passing | 177 | 190 | 189 | 150 | 177 | 188 | 110 | 170 |
| Penalty | 27 | 21 | 27 | 24 | 36 | 33 | 27 | 17 |
| YDS GAINED (tot) | 4738 | 4838 | 5038 | 4089 | 4656 | 4774 | 3507 | 5062 |
| Avg per Game RUSHING (net) | 364.5 1426 | 372.2 1442 | 387.5 1574 | 314.5 1316 | 358.2 1263 | 367.2 1278 | 269.8 1348 | 389.4 1676 |
| Avg per Game | 109.7 | 110.9 | 121.1 | 101.2 | 97.2 | 98.3 | 103.7 | 128.9 |
| Rushes | 347 | 347 | 334 | 334 | 303 | 347 | 316 | 395 |
| Yards per Rush | 4.1 | 4.2 | 4.7 | 3.9 | 4.2 | 3.7 | 4.3 | 4.2 |
| PASSING (net) Avg per Game | 3312 254.8 | 3396 261.2 | 3464 266.5 | 2773 213.3 | 3393 261.0 | 3496 268.9 | 2159 166.1 | 3386 260.5 |
| Passes Att. | 468 | 528 | 468 | 467 | 498 | 500 | 401 | 475 |
| Completed | 307 | 342 | 330 | 303 | 322 | 318 | 230 | 324 |
| Pct Completed Yards Gained | 65.6 3546 | 64.8 3669 | 70.5 3718 | 64.9 3048 | 64.7 3496 | 63.6 3699 | 57.4 2424 | 68.2 3509 |
| Sacked | 3340 | 34 | 41 | 40 | 16 | 33 | 36 | 330 <i>9</i> 17 |
| Yards Lost | 234 | 273 | 254 | 275 | 103 | 203 | 265 | 123 |
| Had intercepted | 15 | 11 | 12 | 10 | 11 | 11 | 12 | 11 |
| Yards Opp Ret Opp TDs on Int | 279 2 | 72 2 | 199 1 | 148 0 | 244 2 | 40 0 | 104 3 | 74 1 |
| PUNTS | 53 | 34 | 47 | 60 | 47 | 45 | 65 | 55 |
| Avg Yards | 46.9 | 44.1 | 49.3 | 48.5 | 45.6 | 41.6 | 44.7 | 46.0 |
| PUNT RETURNS | 18 | 24 | 16 | 26 | 20 | 16 | 6 | 28 |
| Avg Return Returned for TD | 9.1 | 9.8 | 9.0 | 6.0 0 | 6.2 0 | 9.3 | 7.8 0 | 5.7 0 |
| KICKOFF RETURNS | 20 | 29 | 25 | 27 | 18 | 18 | 35 | 17 |
| Avg Return | 20.2 | 25.8 | 22.7 | 20.7 | 21.4 | 19.8 | 19.7 | 20.2 |
| Returned for TD | 0 75 | 0 80 | 0 71 | 0 71 | 0 72 | 0 69 | 0 | 0 56 |
| PENALTIES Yards Penalized | 640 | 660 | 551 | 574 | 617 | 615 | 85 803 | 50 529 |
| FUMBLES BY | 16 | 19 | 13 | 19 | 10 | 8 | 7 | 17 |
| Fumbles Lost | 10 | 13 | 5 | 9 | 5 | 4 | 5 | 10 |
| Opp Fumbles Opp Fum Lost | 20 7 | 13 9 | 15 7 | 17 5 | 15 7 | 20 9 | 17 7 | 14 8 |
| POSS. TIME (avg) | = | 28:07 | 30:21 | 30:05 | 28:19 | 30:30 | 26:41 | 32:00 |
| TOUCHDOWNS | 36 | 32 | 48 | 32 | 43 | 33 | 19 | 40 |
| Rushing | 17 | 10 | 12 | 17 | 12 | 12 | 7 | 19 |
| Passing Returns | 18 1 | 20 2 | 36 0 | 12 3 | 30 1 | 20 1 | 11 1 | 18 3 |
| EXTRA-PT KICKS | 31/32 | 23/26 | 43/46 | 27/28 | 38/41 | 26/30 | 14/17 | 35/39 |
| 2-PT CONVERSIONS | 1/4 | 4/6 | 1/2 | 0/4 | 0/2 | 1/3 | 1/2 | 1/1 |
| FIELD GOALS/FGA POINTS SCORED | 17/19 300 | 25/31 298 | 18/18 393 | 22/29 287 | 24/26 370 | 34/35 328 | 17/23 183 | 16/22 325 |
| FOINIS SCORED | 300 | 200 | 373 | 207 | 370 | 320 | 103 | 323 |
| DEFENSE | S.F. | Dal. | Sea. | Wash. | T.B. | Atl. | NY-J | LA-R |
| POINTS ALLOWED OPP FIRST DOWNS | 311 255 | 400 285 | 324 313 | 275 238 | 294 259 | 322 289 | 393 319 | 246 233 |
| Rushing | 233 81 | 118 | 83 | 236 77 | 459 66 | 209 77 | 81 | ∠33 77 |
| Passing | 144 | 140 | 208 | 139 | 172 | 186 | 199 | 139 |
| Penalty | 30 | 27 | 22 | 22 | 21 | 26 | 39 | 17 |
| OPP YARDS GAINED Avg per Game | 4109 316.1 | 4912 377.8 | 5074 390.3 | 4075 313.5 | 4294 330.3 | 5078 390.6 | 5195 399.6 | 3716 285.8 |
| OPP RUSHING(net) | 1375 | 2115 | 1241 | 1393 | 1052 | 1415 | 1467 | 1224 |
| Avg per Game | 105.8 | 162.7 | 95.5 | 107.2 | 80.9 | 108.8 | 112.8 | 94.2 |
| Rushes Yards per Rush | 354 3.9 | 417 5.1 | 319 3.9 | 338 4.1 | 304 3.5 | 319 4.4 | 379 3.9 | 315 3.9 |
| OPP PASSING(net) | 2734 | 2797 | 3833 | 2682 | 3242 | 3663 | 3728 | 2492 |
| Avg per Game | 210.3 | 215.2 | 294.8 | 206.3 | 249.4 | 281.8 | 286.8 | 191.7 |
| Passes Att. | 417 | 406 | 539 | 441 | 493 | 494 | 487 | 458 |
| Completed Pct Completed | 270 64.7 | 264 65.0 | 363 67.3 | 280 63.5 | 342 69.4 | 344 69.6 | 346 71.0 | 286 62.4 |
| Sacked | 23 | 24 | 36 | 40 | 40 | 25 | 21 | 42 |
| Yards Lost | 143 | 133 | 176 | 274 | 296 | 188 | 112 | 285 |
| INTERCEPTED BY Yards Returned | 11 123 | 5 79 | 11 61 | 12 124 | 14 169 | 9 143 | 9 114 | 13 182 |
| Returned for TD | 123 1 | 79 0 | 0 | 124 2 | 169 | 143 | 114 | 182 |
| OPP PUNT RETURNS | 19 | 10 | 19 | 29 | 20 | 17 | 30 | 19 |
| Avg return | 7.5 | 5.5 | 8.1 | 5.9 | 7.7 | 5.3 | 11.1 | 13.9 |
| OPP KICKOFF RET Avg return | 26 23.8 | 22 21.0 | 31 22.0 | 7 28.3 | 10 37.2 | 37 23.5 | 19 25.7 | 22 28.7 |
| OPP TOUCHDOWNS | 33 | 48 | 38 | 30 | 37.2 | 38 | 45 | 28.7 |
| Rushing | 8 | 17 | 16 | 10 | 9 | 12 | 14 | 10 |
| Passing | 21 | 28 | 21 | 19 | 24 | 26 | 28 | 14 |
| Returns | 4 | 3 | 1 | 1 | 2 | 0 | 3 | 4 |

WEEK 14 / THROUGH SUNDAY, DECEMBER 13, 2020

| OFFENSE | Phil. | Ariz. | K.C. | N.O. | Clev. | NY-G | Pitt. | Cin. | |
|-------------------------------|---------------|---------------|---------------|---------------|---------------|---------------|---------------|---------------|--|
| GAMES (Won-Lost) | 4-8-1 | 7-6 | 12-1 | 10-3 | 9-3 | 5-8 | 11-2 | 2-10-1 | |
| FIRST DOWNS Rushing | 270 93 | 320 119 | 322 84 | 296 114 | 254 99 | 237 77 | 266 67 | 268 71 | |
| Passing | 142 | 173 | 212 | 164 | 136 | 139 | 169 | 176 | |
| Penalty | 35 | 28 | 26 | 18 | 19 | 21 | 30 | 21 | |
| YDS GAINED (tot) | 4239 | 5063 | 5579 | 4808 | 4371 | 3901 | 4362 | 4151 | |
| Avg per Game RUSHING (net) | 326.1 1641 | 389.5 1966 | 429.2 1452 | 369.8 1785 | 364.3 1893 | 300.1 1515 | 335.5 1158 | 319.3 1200 | |
| Avg per Game | 126.2 | 151.2 | 111.7 | 137.3 | 157.8 | 116.5 | 89.1 | 92.3 | |
| Rushes | 316 | 404 | 324 | 402 | 388 | 338 | 316 | 318 | |
| Yards per Rush | 5.2 | 4.9 | 4.5 | 4.4 | 4.9 | 4.5 | 3.7 | 3.8 | |
| PASSING (net) | 2598 199.8 | 3097 238.2 | 4127 317.5 | 3023 232.5 | 2478 206.5 | 2386 183.5 | 3204 246.5 | 2951 227.0 | |
| Avg per Game Passes Att. | 482 | 461 | 506 | 428 | 341 | 419 | 525 | 509 | |
| Completed | 276 | 309 | 347 | 312 | 214 | 261 | 348 | 330 | |
| Pct Completed | 57.3 | 67.0 | 68.6 | 72.9 | 62.8 | 62.3 | 66.3 | 64.8 | |
| Yards Gained Sacked | 2929 53 | 3231 21 | 4255 19 | 3191 26 | 2568 17 | 2634 41 | 3301 11 | 3285 46 | |
| Yards Lost | 331 | 134 | 128 | 168 | 90 | 248 | 97 | 334 | |
| Had intercepted | | 10 | 5 | 5 | 7 | 10 | 9 | 9 | |
| Yards Opp Ret | 122 | 145 | 84 | 84 | 110 | 52 | 170 | 23 | |
| Opp TDs on Int | 1 | 1 | 0 | 0 | 1 | 0 | 1 | 0 | |
| PUNTS Avg Yards | 58 48.2 | 45 44.0 | 40 46.2 | 49 42.6 | 37 44.4 | 56 44.2 | 62 44.2 | 56 47.4 | |
| PUNT RETURNS | 21 | 21 | 18 | 33 | 18 | 16 | 30 | 18 | |
| Avg Return | 9.4 | 6.3 | 8.8 | 10.2 | 4.8 | 10.7 | 10.4 | 10.1 | |
| Returned for TD | 1 | 0 | 1 | 0 | 0 | 0 | 0 | 0 | |
| KICKOFF RETURNS | 23 | 21 21.7 | 18 | 26 25 1 | 25 22.1 | 27 21.4 | 22 23.2 | 28 25.2 | |
| Avg Return Returned for TD | 21.6 | 21.7 | 25.5 1 | 25.1 0 | 0 | 0 | 23.2 | 25.2 1 | |
| PENALTIES | 80 | 94 | 89 | 80 | 76 | 68 | 69 | 73 | |
| Yards Penalized | 628 | 727 | 755 | 843 | 665 | 529 | 597 | 595 | |
| FUMBLES BY | 23 | 16 | 13 | 25 | 12 | 17 | 18 | 20 | |
| Fumbles Lost Opp Fumbles | 7 16 | 5 14 | 7 12 | 9 10 | 6 21 | 10 24 | 5 17 | 13 7 | |
| Opp Fum Lost | 9 | 8 | 5 | 7 | 10 | 10 | 8 | 3 | |
| POSS. TIME (avg) | 28:40 | 29:05 | 30:05 | 32:22 | 30:40 | 29:18 | 31:31 | 31:12 | |
| TOUCHDOWNS | 34 | 43 | 48 | 44 | 36 | 23 | 42 | 26 | |
| Rushing Passing | 12 18 | 20 23 | 11 33 | 21 22 | 12 22 | 12 9 | 10 29 | 9 16 | |
| Returns | 4 | 0 | 4 | 1 | 2 | 2 | 3 | 1 | |
| EXTRA-PT KICKS | 18/20 | 40/41 | 40/46 | 44/44 | 33/35 | 18/19 | 34/38 | 25/26 | |
| 2-PT CONVERSIONS | | 0/2 | 2/2 | 0/0 | 1/1 | 2/4 | 2/4 | 0/0 | |
| FIELD GOALS/FGA POINTS SCORED | 13/18 277 | 20/26 358 | 23/25 403 | 20/25 368 | 17/20 306 | 26/27 238 | 19/20 349 | 21/26 244 | |
| POINTS SCORED | 211 | 330 | 403 | 300 | 300 | 230 | 349 | 244 | |
| DEFENSE | Phil. | Ariz. | K.C. | N.O. | Clev. | NY-G | Pitt. | Cin. | |
| POINTS ALLOWED | 328 | 303 | 281 | 265 | 321 | 291 | 237 | 338 | |
| OPP FIRST DOWNS Rushing | 276 81 | 294 95 | 286 96 | 244 59 | 277 88 | 278 84 | 226 69 | 284 94 | |
| Passing | 169 | 166 | 159 | 143 | 171 | 173 | 134 | 167 | |
| Penalty | 26 | 33 | 31 | 42 | 18 | 21 | 23 | 23 | |
| OPP YARDS GAINED | 4523 | 4478 | 4665 | 3879 | 4335 | 4458 | 3940 | 4970 | |
| Avg per Game OPP RUSHING(net) | 347.9 1655 | 344.5 1554 | 358.8 1669 | 298.4 1159 | 361.3 1252 | 342.9 1319 | 303.1 1312 | 382.3 1712 | |
| Avg per Game | 127.3 | | 128.4 | 89.2 | | 101.5 | 100.9 | 131.7 | |
| Rushes | 390 | 347 | 358 | 312 | 305 | 335 | 314 | 369 | |
| Yards per Rush | 4.2 | 4.5 | 4.7 | 3.7 | 4.1 | 3.9 | 4.2 | 4.6 | |
| OPP PASSING(net) | 2868 220.6 | 2924 224.9 | 2996 230.5 | 2720 209.2 | 3083 256.9 | 3139 241.5 | 2628 202.2 | 3258 250.6 | |
| Avg per Game Passes Att. | 431 | 466 | 457 | 432 | 455 | 469 | 452 | 451 | |
| Completed | 292 | 306 | 285 | 262 | 297 | 315 | 253 | 285 | |
| Pct Completed | 67.7 | 65.7 | 62.4 | 60.6 | 65.3 | 67.2 | 56.0 | 63.2 | |
| Sacked | 43 | 37 | 24 | 36 | 30 | 33 | 45 | 15 | |
| Yards Lost INTERCEPTED BY | 283 4 | 274 10 | 136 15 | 223 13 | 209 10 | 267 10 | 311 17 | 69 9 | |
| Yards Returned | 63 | 123 | 256 | 106 | 184 | 101 | 172 | 63 | |
| Returned for TD | 1 | 0 | 2 | 1 | 2 | 1 | 3 | 0 | |
| OPP PUNT RETURNS | 37 | 21 | 13 | 14 | 20 | 21 | 25 | 24 | |
| Avg return OPP KICKOFF RET | 6.7 24 | 9.4 34 | 7.2 20 | 3.8 21 | 9.7 29 | 9.1 34 | 9.4 31 | 5.9 15 | |
| Avg return | 22.5 | 19.8 | 24.5 | 17.0 | 26.4 | 23.0 | 22.1 | 23.3 | |
| OPP TOUCHDOWNS | 38 | 34 | 33 | 29 | 39 | 31 | 27 | 36 | |
| Rushing | 18 | 12 | 11 | 7 | 11 | 11 | 7 | 9 | |
| Passing | 19 1 | 20 2 | 21 1 | 22 0 | 25 3 | 18 2 | 19 1 | 25 2 | |
| Returns | Τ | ۷ | Τ | U | 3 | ۷ | Τ | ∠ | |

NFL/Avg

OFFENSE

| OFFENSE | NFL/AVG |
|---|--|
| GAMES (Won-Lost) FIRST DOWNS | |
| ETDOT DOWNO | 279.6 |
| | |
| Rushing | 88.3 |
| Passing | 165.1 |
| | |
| Penalty | 26.2 |
| YDS GAINED (tot) | 4602.7 |
| | |
| Avg per Game | 355.8 |
| RUSHING (net) | 1507.7 |
| | |
| Avg per Game | 116.5 |
| Rushes | 348.4 |
| | |
| Yards per Rush | 4.3 |
| PASSING (net) | 3094.9 |
| Avg per Game | |
| | 239.2 |
| Passes Att. | 455.7 |
| Completed | 298.3 |
| | |
| Pct Completed | 65.4 |
| Yards Gained | 3284.2 |
| | |
| Sacked | 28.5 |
| Yards Lost | 189.3 |
| | |
| Had intercepted | 10.2 |
| Yards Opp Ret | 123.4 |
| | |
| Opp TDs on Int | 0.9 |
| PUNTS | 47.7 |
| | |
| Avg Yards | 45.8 |
| PUNT RETURNS | 19.3 |
| | |
| Avg Return | 8.8 |
| Returned for TD | 0.2 |
| KICKOFF RETURNS | 24.8 |
| | |
| Avg Return | 22.5 |
| Returned for TD | 0.2 |
| | |
| PENALTIES | 74.4 |
| Yards Penalized | 645.0 |
| FUMBLES BY | 14.8 |
| | |
| Fumbles Lost | 7.0 |
| Opp Fumbles | 14.8 |
| Opp rambies | 7.0 |
| Opp Fum Lost POSS. TIME (avg) | |
| POSS. TIME (avg) | 30:00 |
| TOUCHDOWNS | 36.6 |
| TOUCHDOWNS | |
| | |
| Rushing | 12.8 |
| | |
| Passing | 21.9 |
| | 21.9 2.0 |
| Passing Returns | 21.9 2.0 |
| Passing Returns EXTRA POINTS(tot) | 21.9 2.0 93% |
| Passing Returns EXTRA POINTS(tot) Kicks Made/2Pt | 21.9 2.0 93% 49% |
| Passing Returns EXTRA POINTS(tot) Kicks Made/2Pt | 21.9 2.0 93% 49% |
| Passing Returns EXTRA POINTS(tot) Kicks Made/2Pt FIELD GOALS/FGA | 21.9 2.0 93% 49% 21/25 |
| Passing Returns EXTRA POINTS(tot) Kicks Made/2Pt | 21.9 2.0 93% 49% |
| Passing Returns EXTRA POINTS(tot) Kicks Made/2Pt FIELD GOALS/FGA | 21.9 2.0 93% 49% 21/25 |
| Passing Returns EXTRA POINTS(tot) Kicks Made/2Pt FIELD GOALS/FGA POINTS SCORED | 21.9 2.0 93% 49% 21/25 317.9 |
| Passing Returns EXTRA POINTS(tot) Kicks Made/2Pt FIELD GOALS/FGA POINTS SCORED DEFENSE | 21.9 2.0 93% 49% 21/25 317.9 NFL/Avg |
| Passing Returns EXTRA POINTS(tot) Kicks Made/2Pt FIELD GOALS/FGA POINTS SCORED DEFENSE POINTS ALLOWED | 21.9 2.0 93% 49% 21/25 317.9 NFL/Avg 317.9 |
| Passing Returns EXTRA POINTS(tot) Kicks Made/2Pt FIELD GOALS/FGA POINTS SCORED DEFENSE POINTS ALLOWED | 21.9 2.0 93% 49% 21/25 317.9 NFL/Avg 317.9 |
| Passing Returns EXTRA POINTS(tot) Kicks Made/2Pt FIELD GOALS/FGA POINTS SCORED DEFENSE POINTS ALLOWED OPP FIRST DOWNS | 21.9 2.0 93% 49% 21/25 317.9 NFL/Avg 317.9 279.6 |
| Passing Returns EXTRA POINTS(tot) Kicks Made/2Pt FIELD GOALS/FGA POINTS SCORED DEFENSE POINTS ALLOWED OPP FIRST DOWNS Rushing | 21.9 2.0 93% 49% 21/25 317.9 NFL/Avg 317.9 279.6 88.3 |
| Passing Returns EXTRA POINTS(tot) Kicks Made/2Pt FIELD GOALS/FGA POINTS SCORED DEFENSE POINTS ALLOWED OPP FIRST DOWNS | 21.9 2.0 93% 49% 21/25 317.9 NFL/Avg 317.9 279.6 |
| Passing Returns EXTRA POINTS(tot) Kicks Made/2Pt FIELD GOALS/FGA POINTS SCORED DEFENSE POINTS ALLOWED OPP FIRST DOWNS Rushing Passing | 21.9 2.0 93% 49% 21/25 317.9 NFL/Avg 317.9 279.6 88.3 165.1 |
| Passing Returns EXTRA POINTS(tot) Kicks Made/2Pt FIELD GOALS/FGA POINTS SCORED DEFENSE POINTS ALLOWED OPP FIRST DOWNS Rushing Passing Penalty | 21.9 2.0 93% 49% 21/25 317.9 NFL/Avg 317.9 279.6 88.3 165.1 26.2 |
| Passing Returns EXTRA POINTS(tot) Kicks Made/2Pt FIELD GOALS/FGA POINTS SCORED DEFENSE POINTS ALLOWED OPP FIRST DOWNS Rushing Passing Penalty OPP YARDS GAINED | 21.9 2.0 93% 49% 21/25 317.9 NFL/Avg 317.9 279.6 88.3 165.1 26.2 4602.7 |
| Passing Returns EXTRA POINTS(tot) Kicks Made/2Pt FIELD GOALS/FGA POINTS SCORED DEFENSE POINTS ALLOWED OPP FIRST DOWNS Rushing Passing Penalty OPP YARDS GAINED | 21.9 2.0 93% 49% 21/25 317.9 NFL/Avg 317.9 279.6 88.3 165.1 26.2 4602.7 |
| Passing Returns EXTRA POINTS(tot) Kicks Made/2Pt FIELD GOALS/FGA POINTS SCORED DEFENSE POINTS ALLOWED OPP FIRST DOWNS Rushing Passing Penalty OPP YARDS GAINED Avg per Game | 21.9 2.0 93% 49% 21/25 317.9 NFL/Avg 317.9 279.6 88.3 165.1 26.2 4602.7 355.8 |
| Passing Returns EXTRA POINTS(tot) Kicks Made/2Pt FIELD GOALS/FGA POINTS SCORED DEFENSE POINTS ALLOWED OPP FIRST DOWNS Rushing Passing Penalty OPP YARDS GAINED Avg per Game OPP RUSHING(net) | 21.9 2.0 93% 49% 21/25 317.9 NFL/Avg 317.9 279.6 88.3 165.1 26.2 4602.7 355.8 1507.7 |
| Passing Returns EXTRA POINTS(tot) Kicks Made/2Pt FIELD GOALS/FGA POINTS SCORED DEFENSE POINTS ALLOWED OPP FIRST DOWNS Rushing Passing Penalty OPP YARDS GAINED Avg per Game | 21.9 2.0 93% 49% 21/25 317.9 NFL/Avg 317.9 279.6 88.3 165.1 26.2 4602.7 355.8 |
| Passing Returns EXTRA POINTS(tot) Kicks Made/2Pt FIELD GOALS/FGA POINTS SCORED DEFENSE POINTS ALLOWED OPP FIRST DOWNS Rushing Passing Penalty OPP YARDS GAINED Avg per Game OPP RUSHING(net) Avg per Game | 21.9 2.0 93% 49% 21/25 317.9 NFL/Avg 317.9 279.6 88.3 165.1 26.2 4602.7 355.8 1507.7 116.5 |
| Passing Returns EXTRA POINTS(tot) Kicks Made/2Pt FIELD GOALS/FGA POINTS SCORED DEFENSE POINTS ALLOWED OPP FIRST DOWNS Rushing Passing Penalty OPP YARDS GAINED Avg per Game OPP RUSHING(net) Avg per Game Rushes | 21.9 2.0 93% 49% 21/25 317.9 NFL/Avg 317.9 279.6 88.3 165.1 26.2 4602.7 355.8 1507.7 116.5 348.4 |
| Passing Returns EXTRA POINTS(tot) Kicks Made/2Pt FIELD GOALS/FGA POINTS SCORED DEFENSE POINTS ALLOWED OPP FIRST DOWNS Rushing Passing Penalty OPP YARDS GAINED Avg per Game OPP RUSHING(net) Avg per Game Rushes Yards per Rush | 21.9 2.0 93% 49% 21/25 317.9 NFL/Avg 317.9 279.6 88.3 165.1 26.2 4602.7 355.8 1507.7 116.5 348.4 4.3 |
| Passing Returns EXTRA POINTS(tot) Kicks Made/2Pt FIELD GOALS/FGA POINTS SCORED DEFENSE POINTS ALLOWED OPP FIRST DOWNS Rushing Passing Penalty OPP YARDS GAINED Avg per Game OPP RUSHING(net) Avg per Game Rushes Yards per Rush | 21.9 2.0 93% 49% 21/25 317.9 NFL/Avg 317.9 279.6 88.3 165.1 26.2 4602.7 355.8 1507.7 116.5 348.4 4.3 |
| Passing Returns EXTRA POINTS(tot) Kicks Made/2Pt FIELD GOALS/FGA POINTS SCORED DEFENSE POINTS ALLOWED OPP FIRST DOWNS Rushing Passing Penalty OPP YARDS GAINED Avg per Game OPP RUSHING(net) Avg per Game Rushes Yards per Rush OPP PASSING(net) | 21.9 2.0 93% 49% 21/25 317.9 NFL/Avg 317.9 279.6 88.3 165.1 26.2 4602.7 355.8 1507.7 116.5 348.4 4.3 3094.9 |
| Passing Returns EXTRA POINTS(tot) Kicks Made/2Pt FIELD GOALS/FGA POINTS SCORED DEFENSE POINTS ALLOWED OPP FIRST DOWNS Rushing Passing Penalty OPP YARDS GAINED Avg per Game OPP RUSHING(net) Avg per Game Rushes Yards per Rush OPP PASSING(net) Avg per Game | 21.9 2.0 93% 49% 21/25 317.9 NFL/Avg 317.9 279.6 88.3 165.1 26.2 4602.7 355.8 1507.7 116.5 348.4 4.3 3094.9 239.2 |
| Passing Returns EXTRA POINTS(tot) Kicks Made/2Pt FIELD GOALS/FGA POINTS SCORED DEFENSE POINTS ALLOWED OPP FIRST DOWNS Rushing Passing Penalty OPP YARDS GAINED Avg per Game OPP RUSHING(net) Avg per Game Rushes Yards per Rush OPP PASSING(net) | 21.9 2.0 93% 49% 21/25 317.9 NFL/Avg 317.9 279.6 88.3 165.1 26.2 4602.7 355.8 1507.7 116.5 348.4 4.3 3094.9 239.2 455.7 |
| Passing Returns EXTRA POINTS(tot) Kicks Made/2Pt FIELD GOALS/FGA POINTS SCORED DEFENSE POINTS ALLOWED OPP FIRST DOWNS Rushing Passing Penalty OPP YARDS GAINED Avg per Game OPP RUSHING(net) Avg per Game Rushes Yards per Rush OPP PASSING(net) Avg per Game Passes Att. | 21.9 2.0 93% 49% 21/25 317.9 NFL/Avg 317.9 279.6 88.3 165.1 26.2 4602.7 355.8 1507.7 116.5 348.4 4.3 3094.9 239.2 455.7 |
| Passing Returns EXTRA POINTS(tot) Kicks Made/2Pt FIELD GOALS/FGA POINTS SCORED DEFENSE POINTS ALLOWED OPP FIRST DOWNS Rushing Passing Penalty OPP YARDS GAINED Avg per Game OPP RUSHING(net) Avg per Game Rushes Yards per Rush OPP PASSING(net) Avg per Game Passes Att. Completed | 21.9 2.0 93% 49% 21/25 317.9 NFL/AVG 317.9 279.6 88.3 165.1 26.2 4602.7 355.8 1507.7 116.5 348.4 4.3 3094.9 239.2 455.7 298.3 |
| Passing Returns EXTRA POINTS(tot) Kicks Made/2Pt FIELD GOALS/FGA POINTS SCORED DEFENSE POINTS ALLOWED OPP FIRST DOWNS Rushing Passing Penalty OPP YARDS GAINED Avg per Game OPP RUSHING(net) Avg per Game Rushes Yards per Rush OPP PASSING(net) Avg per Game Passes Att. Completed Pct Completed | 21.9 2.0 93% 49% 21/25 317.9 NFL/Avg 317.9 279.6 88.3 165.1 26.2 4602.7 355.8 1507.7 116.5 348.4 4.3 3094.9 239.2 455.7 298.3 65.4 |
| Passing Returns EXTRA POINTS(tot) Kicks Made/2Pt FIELD GOALS/FGA POINTS SCORED DEFENSE POINTS ALLOWED OPP FIRST DOWNS Rushing Passing Penalty OPP YARDS GAINED Avg per Game OPP RUSHING(net) Avg per Game Rushes Yards per Rush OPP PASSING(net) Avg per Game Passes Att. Completed | 21.9 2.0 93% 49% 21/25 317.9 NFL/AVG 317.9 279.6 88.3 165.1 26.2 4602.7 355.8 1507.7 116.5 348.4 4.3 3094.9 239.2 455.7 298.3 |
| Passing Returns EXTRA POINTS(tot) Kicks Made/2Pt FIELD GOALS/FGA POINTS SCORED DEFENSE POINTS ALLOWED OPP FIRST DOWNS Rushing Passing Penalty OPP YARDS GAINED Avg per Game OPP RUSHING(net) Avg per Game Rushes Yards per Rush OPP PASSING(net) Avg per Game Passes Att. Completed Pct Completed Sacked | 21.9 2.0 93% 49% 21/25 317.9 279.6 88.3 165.1 26.2 4602.7 355.8 1507.7 116.5 348.4 4.3 3094.9 239.2 455.7 298.3 65.4 28.5 |
| Passing Returns EXTRA POINTS(tot) Kicks Made/2Pt FIELD GOALS/FGA POINTS SCORED DEFENSE POINTS ALLOWED OPP FIRST DOWNS Rushing Passing Penalty OPP YARDS GAINED Avg per Game OPP RUSHING(net) Avg per Game Rushes Yards per Rush OPP PASSING(net) Avg per Game Passes Att. Completed Pct Completed Sacked Yards Lost | 21.9 2.0 93% 49% 21/25 317.9 279.6 88.3 165.1 26.2 4602.7 355.8 1507.7 116.5 348.4 4.3 3094.9 239.2 455.7 298.3 65.4 28.5 189.3 |
| Passing Returns EXTRA POINTS(tot) Kicks Made/2Pt FIELD GOALS/FGA POINTS SCORED DEFENSE POINTS ALLOWED OPP FIRST DOWNS RUSHING Passing Penalty OPP YARDS GAINED Avg per Game OPP RUSHING(net) Avg per Game Rushes Yards per Rush OPP PASSING(net) Avg per Game Passes Att. Completed Pct Completed Sacked Yards Lost INTERCEPTED BY | 21.9 2.0 93% 49% 21/25 317.9 279.6 88.3 165.1 26.2 4602.7 355.8 1507.7 116.5 348.4 4.3 3094.9 239.2 455.7 298.3 65.4 28.5 189.3 10.2 |
| Passing Returns EXTRA POINTS(tot) Kicks Made/2Pt FIELD GOALS/FGA POINTS SCORED DEFENSE POINTS ALLOWED OPP FIRST DOWNS Rushing Passing Penalty OPP YARDS GAINED Avg per Game OPP RUSHING(net) Avg per Game Rushes Yards per Rush OPP PASSING(net) Avg per Game Passes Att. Completed Pct Completed Sacked Yards Lost | 21.9 2.0 93% 49% 21/25 317.9 279.6 88.3 165.1 26.2 4602.7 355.8 1507.7 116.5 348.4 4.3 3094.9 239.2 455.7 298.3 65.4 28.5 189.3 10.2 |
| Passing Returns EXTRA POINTS(tot) Kicks Made/2Pt FIELD GOALS/FGA POINTS SCORED DEFENSE POINTS ALLOWED OPP FIRST DOWNS Rushing Passing Penalty OPP YARDS GAINED Avg per Game OPP RUSHING(net) Avg per Game Rushes Yards per Rush OPP PASSING(net) Avg per Game Passes Att. Completed Pct Completed Sacked Yards Lost INTERCEPTED BY Yards Returned | 21.9 2.0 93% 49% 21/25 317.9 279.6 88.3 165.1 26.2 4602.7 355.8 1507.7 116.5 348.4 4.3 3094.9 239.2 455.7 298.3 65.4 28.5 189.3 10.2 123.4 |
| Passing Returns EXTRA POINTS(tot) Kicks Made/2Pt FIELD GOALS/FGA POINTS SCORED DEFENSE POINTS ALLOWED OPP FIRST DOWNS Rushing Passing Penalty OPP YARDS GAINED Avg per Game OPP RUSHING(net) Avg per Game Rushes Yards per Rush OPP PASSING(net) Avg per Game Passes Att. Completed Pct Completed Sacked Yards Lost INTERCEPTED BY Yards Returned Returned for TD | 21.9 2.0 93% 49% 21/25 317.9 279.6 88.3 165.1 26.2 4602.7 355.8 1507.7 116.5 348.4 4.3 3094.9 239.2 455.7 298.3 65.4 28.5 189.3 10.2 123.4 0.9 |
| Passing Returns EXTRA POINTS(tot) Kicks Made/2Pt FIELD GOALS/FGA POINTS SCORED DEFENSE POINTS ALLOWED OPP FIRST DOWNS Rushing Passing Penalty OPP YARDS GAINED Avg per Game OPP RUSHING(net) Avg per Game Rushes Yards per Rush OPP PASSING(net) Avg per Game Passes Att. Completed Pct Completed Sacked Yards Lost INTERCEPTED BY Yards Returned | 21.9 2.0 93% 49% 21/25 317.9 279.6 88.3 165.1 26.2 4602.7 355.8 1507.7 116.5 348.4 4.3 3094.9 239.2 455.7 298.3 65.4 28.5 189.3 10.2 123.4 0.9 19.3 |
| Passing Returns EXTRA POINTS(tot) Kicks Made/2Pt FIELD GOALS/FGA POINTS SCORED DEFENSE POINTS ALLOWED OPP FIRST DOWNS Rushing Passing Penalty OPP YARDS GAINED Avg per Game OPP RUSHING(net) Avg per Game Rushes Yards per Rush OPP PASSING(net) Avg per Game Passes Att. Completed Pct Completed Sacked Yards Lost INTERCEPTED BY Yards Returned Returned for TD OPP PUNT RETURNS | 21.9 2.0 93% 49% 21/25 317.9 279.6 88.3 165.1 26.2 4602.7 355.8 1507.7 116.5 348.4 4.3 3094.9 239.2 455.7 298.3 65.4 28.5 189.3 10.2 123.4 0.9 19.3 |
| Passing Returns EXTRA POINTS(tot) Kicks Made/2Pt FIELD GOALS/FGA POINTS SCORED DEFENSE POINTS ALLOWED OPP FIRST DOWNS Rushing Passing Penalty OPP YARDS GAINED Avg per Game OPP RUSHING(net) Avg per Game Rushes Yards per Rush OPP PASSING(net) Avg per Game Passes Att. Completed Pct Completed Sacked Yards Lost INTERCEPTED BY Yards Returned Returned for TD OPP PUNT RETURNS Avg return | 21.9 2.0 93% 49% 21/25 317.9 279.6 88.3 165.1 26.2 4602.7 355.8 1507.7 116.5 348.4 4.3 3094.9 239.2 455.7 298.3 65.4 28.5 189.3 10.2 123.4 0.9 19.3 8.8 |
| Passing Returns EXTRA POINTS(tot) Kicks Made/2Pt FIELD GOALS/FGA POINTS SCORED DEFENSE POINTS ALLOWED OPP FIRST DOWNS Rushing Passing Penalty OPP YARDS GAINED Avg per Game OPP RUSHING(net) Avg per Game Rushes Yards per Rush OPP PASSING(net) Avg per Game Passes Att. Completed Pct Completed Sacked Yards Lost INTERCEPTED BY Yards Returned Returned for TD OPP PUNT RETURNS Avg return OPP KICKOFF RET | 21.9 2.0 93% 49% 21/25 317.9 279.6 88.3 165.1 26.2 4602.7 355.8 1507.7 116.5 348.4 4.3 3094.9 239.2 455.7 298.3 65.4 28.5 189.3 10.2 123.4 0.9 19.3 8.8 24.8 |
| Passing Returns EXTRA POINTS(tot) Kicks Made/2Pt FIELD GOALS/FGA POINTS SCORED DEFENSE POINTS ALLOWED OPP FIRST DOWNS Rushing Passing Penalty OPP YARDS GAINED Avg per Game OPP RUSHING(net) Avg per Game Rushes Yards per Rush OPP PASSING(net) Avg per Game Passes Att. Completed Pct Completed Sacked Yards Lost INTERCEPTED BY Yards Returned Returned for TD OPP PUNT RETURNS Avg return | 21.9 2.0 93% 49% 21/25 317.9 279.6 88.3 165.1 26.2 4602.7 355.8 1507.7 116.5 348.4 4.3 3094.9 239.2 455.7 298.3 65.4 28.5 189.3 10.2 123.4 0.9 19.3 8.8 24.8 22.5 |
| Passing Returns EXTRA POINTS(tot) Kicks Made/2Pt FIELD GOALS/FGA POINTS SCORED DEFENSE POINTS ALLOWED OPP FIRST DOWNS Rushing Passing Penalty OPP YARDS GAINED Avg per Game OPP RUSHING(net) Avg per Game Rushes Yards per Rush OPP PASSING(net) Avg per Game Passes Att. Completed Pct Completed Sacked Yards Lost INTERCEPTED BY Yards Returned Returned for TD OPP PUNT RETURNS Avg return OPP KICKOFF RET | 21.9 2.0 93% 49% 21/25 317.9 279.6 88.3 165.1 26.2 4602.7 355.8 1507.7 116.5 348.4 4.3 3094.9 239.2 455.7 298.3 65.4 28.5 189.3 10.2 123.4 0.9 19.3 8.8 24.8 |
| Passing Returns EXTRA POINTS(tot) Kicks Made/2Pt FIELD GOALS/FGA POINTS SCORED DEFENSE POINTS ALLOWED OPP FIRST DOWNS Rushing Passing Penalty OPP YARDS GAINED Avg per Game OPP RUSHING(net) Avg per Game Rushes Yards per Rush OPP PASSING(net) Avg per Game Passes Att. Completed Pct Completed Sacked Yards Lost INTERCEPTED BY Yards Returned Returned for TD OPP PUNT RETURNS Avg return OPP KICKOFF RET Avg return OPP TOUCHDOWNS | 21.9 2.0 93% 49% 21/25 317.9 279.6 88.3 165.1 26.2 4602.7 355.8 1507.7 116.5 348.4 4.3 3094.9 239.2 455.7 298.3 65.4 28.5 189.3 10.2 123.4 0.9 19.3 8.8 24.8 22.5 36.6 |
| Passing Returns EXTRA POINTS(tot) Kicks Made/2Pt FIELD GOALS/FGA POINTS SCORED DEFENSE POINTS ALLOWED OPP FIRST DOWNS Rushing Passing Penalty OPP YARDS GAINED Avg per Game OPP RUSHING(net) Avg per Game Rushes Yards per Rush OPP PASSING(net) Avg per Game Passes Att. Completed Pct Completed Sacked Yards Lost INTERCEPTED BY Yards Returned Returned for TD OPP PUNT RETURNS Avg return OPP KICKOFF RET Avg return OPP TOUCHDOWNS Rushing | 21.9 2.0 93% 49% 21/25 317.9 279.6 88.3 165.1 26.2 4602.7 355.8 1507.7 116.5 348.4 4.3 3094.9 239.2 455.7 298.3 65.4 28.5 189.3 10.2 123.4 0.9 19.3 8.8 24.8 22.5 36.6 12.8 |
| Passing Returns EXTRA POINTS(tot) Kicks Made/2Pt FIELD GOALS/FGA POINTS SCORED DEFENSE POINTS ALLOWED OPP FIRST DOWNS Rushing Passing Penalty OPP YARDS GAINED Avg per Game OPP RUSHING(net) Avg per Game Rushes Yards per Rush OPP PASSING(net) Avg per Game Passes Att. Completed Pct Completed Sacked Yards Lost INTERCEPTED BY Yards Returned Returned for TD OPP PUNT RETURNS Avg return OPP KICKOFF RET Avg return OPP TOUCHDOWNS | 21.9 2.0 93% 49% 21/25 317.9 279.6 88.3 165.1 26.2 4602.7 355.8 1507.7 116.5 348.4 4.3 3094.9 239.2 455.7 298.3 65.4 28.5 189.3 10.2 123.4 0.9 19.3 8.8 24.8 22.5 36.6 |
| Passing Returns EXTRA POINTS(tot) Kicks Made/2Pt FIELD GOALS/FGA POINTS SCORED DEFENSE POINTS ALLOWED OPP FIRST DOWNS Rushing Passing Penalty OPP YARDS GAINED Avg per Game OPP RUSHING(net) Avg per Game Rushes Yards per Rush OPP PASSING(net) Avg per Game Passes Att. Completed Pct Completed Sacked Yards Lost INTERCEPTED BY Yards Returned Returned for TD OPP PUNT RETURNS Avg return OPP KICKOFF RET Avg return OPP TOUCHDOWNS Rushing | 21.9 2.0 93% 49% 21/25 317.9 279.6 88.3 165.1 26.2 4602.7 355.8 1507.7 116.5 348.4 4.3 3094.9 239.2 455.7 298.3 65.4 28.5 189.3 10.2 123.4 0.9 19.3 8.8 24.8 22.5 36.6 12.8 21.9 |
| Passing Returns EXTRA POINTS(tot) Kicks Made/2Pt FIELD GOALS/FGA POINTS SCORED DEFENSE POINTS ALLOWED OPP FIRST DOWNS RUSHING PASSING Penalty OPP YARDS GAINED AVG per Game OPP RUSHING(net) AVG per Game Rushes Yards per Rush OPP PASSING(net) AVG per Game Passes Att. Completed Pct Completed Sacked Yards Lost INTERCEPTED BY Yards Returned Returned for TD OPP PUNT RETURNS AVG return OPP KICKOFF RET AVG return OPP TOUCHDOWNS RUSHING PASSING | 21.9 2.0 93% 49% 21/25 317.9 279.6 88.3 165.1 26.2 4602.7 355.8 1507.7 116.5 348.4 4.3 3094.9 239.2 455.7 298.3 65.4 28.5 189.3 10.2 123.4 0.9 19.3 8.8 24.8 22.5 36.6 12.8 |

AFC / TEAM/OFFENSE RANK

(A) (B) (C) (D) (E) (F) (G) (H) (I) (J) (K) (L) (M) (N) (O) (P) (Q) Tm BAL 6t BUF CIN 15 CLE DEN 13 HOU 2. 1.0 IND JAC 10 KC LV LAC MIA 14 2. NE бt NYJ 16 16 14 14 16 PIT 11 1 11 6 11 TEN 2

AFC / OPPONENT/DEFENSE RANK

(F) (G) (H) (I) (J) (K) (L) (M) (N) (O) (P) (Q) (R)Tm (A) (B) (C) (D) (E) (S) BAL 4 BUF 10 **CIN 11** 13t CLE 8 9t. 9 DEN 2. HOU 15 4t IND 2 JAC 16 4t 6t 15 13t KC LV LAC 3 6t 16 MIA 9 б 2. NF. 1.0 1.0 2. NYJ 14 6t 15 6t 16 PIT 9t 2 <u>TEN</u> 13

- (A) Total Yards per Game
- (B) Yards per Play
- (C) Rushing Yards per Game
- (D) Rushing Yards per Attempt
- (E) Passing Net Yards per Game
- (F) Passing Net Yards per Play
- (G) Passing, Percent Had Intercepted
- (H) Sacks per Pass Play
- (I) First Downs per Game
- (J) Third Down Efficiency
- (K) Fourth Down Efficiency
- (L) Punt Return Average
- (M) Kickoff Return Average
- (N) Gross Punting Average
- (O) Net Punting Average
- (P) Points per Game
- (Q) Field Goal Percentage

Combined Offense/Defense Rank

- (R) Points per Game Differential
- (S) Net Yards per Game Differential

NFC / TEAM/OFFENSE RANK

| Tm | (A) | (B) | (C) | (D) | (E) | (F) | (G) | (H) | (I) | (J) | (K) | (L) | (M) | (N) | (0) | (P) | (Q) |
|-----|-----|-----|-----|-----|-----|-----|-----|-----|-----|-----|-----|-----|-----|-----|-----|-----|-----|
| ARI | 2 | 5 | 1 | 3 | 11 | 11 | 6 | 4 | 1 | 7 | 2 | 10 | 7 | 13 | 14 | 5 | 11 |
| ATL | 8 | 11 | 13 | 16 | 2 | 9 | 7 | 9 | 6t | 4 | 8 | 6 | 15 | 16 | 13 | 7 | 3 |
| CAR | 11 | 4 | 11 | 8 | 9 | 5 | 9 | 5 | 11t | 9 | 9 | 14 | 2 | 6 | 9 | 10 | 10 |
| CHI | 14 | 14 | 15 | 10 | 13 | 14 | 12 | 7 | 14 | 16 | 14 | 9 | 4 | 8 | 12 | 14 | 6 |
| DAL | 6 | 12 | 9 | 12 | 4t | 12 | 4 | 8 | 2 | 10 | 12 | 4 | 1 | 12 | 7 | 12 | 8 |
| DET | 12 | 10 | 16 | 15 | 4t | 10 | 3 | 11 | 9 | 8 | 13 | 3 | 5 | 1 | 1 | 9 | 13 |
| GB | 1 | 1 | 6 | 6 | 1 | 1 | 1 | 1 | 8 | 1 | 4 | 15 | 16 | 10 | 16 | 1 | 1t |
| LAR | 3 | 6 | 4 | 9 | 7 | 3 | 10 | 3 | 6t | 3 | 10t | 13 | 13 | 7 | 10 | 8 | 14 |
| MIN | 5 | 2 | 2 | 2 | 10 | 2 | 14 | 12 | 4 | 6 | 6 | 16 | 11 | 14 | 15 | 6 | 16 |
| NO | 7 | 8 | 3 | 7 | 12 | 6 | 2 | 6 | 5 | 2 | 5 | 2 | 3 | 15 | 8 | 4 | 9 |
| NYG | 16 | 15 | 8 | 5 | 16 | 15 | 11 | 15 | 16 | 13 | 1 | 1 | 9 | 11 | 11 | 16 | 4 |
| PHI | 13 | 13 | 5 | 1 | 15 | 16 | 16 | 16 | 13 | 14 | 15 | 5 | 8 | 4 | 4 | 15 | 15 |
| SF | 9 | 9 | 10 | 13 | 8 | 7 | 15 | 10 | 10 | 11 | 16 | 7 | 14 | 5 | 5 | 11 | 7 |
| SEA | 4 | 3 | 7 | 4 | 3 | 4 | 13 | 14 | 3 | 12 | 10t | 8 | 6 | 2 | 3 | 2 | 1t |
| TB | 10 | 7 | 14 | 11 | 6 | 8 | 8 | 2 | 11t | 5 | 7 | 11 | 10 | 9 | 6 | 3 | 5 |
| WAS | 15 | 16 | 12 | 14 | 14 | 13 | 5 | 13 | 15 | 15 | 3 | 12 | 12 | 3 | 2 | 13 | 12 |

NFC / OPPONENT/DEFENSE RANK

| Tm | (A) | (B) | (C) | (D) | (E) | (F) | (G) | (H) | (I) | (J) | (K) | (L) | (M) | (N) | (0) | (P) | (Q) | (R) | (S) |
|-----|-----|-----|-----|-----|-----|-----|-----|-----|-----|-----|-----|-----|-----|-----|-----|-----|-----|-----|-----|
| ARI | 8 | 7 | 12 | 14 | 7 | 4 | 7 | 7 | 13 | 11 | 12t | 11 | 2 | 11 | 7 | 7 | 13t | 6 | 5 |
| ATL | 15 | 16 | 8 | 12 | 15 | 15 | 11 | 13 | 12 | 9 | 4 | 2 | 11 | 10 | 10 | 9 | 5 | 8 | 13 |
| CAR | 11 | 12 | 10 | 13 | 12 | 12 | 15 | 16 | 14 | 16 | 15 | 13 | 4 | 2 | 4 | 13 | 16 | 12 | 11 |
| CHI | 9 | 8 | 11 | 7 | 9 | 9 | 13 | 10 | 6 | 5 | 14 | 14 | 3 | 7 | 5 | 4t | 4 | 9 | 14 |
| DAL | 13 | 14 | 16 | 16 | 5 | 11 | 14 | 11 | 10 | 15 | 5 | 4 | 6 | 12 | 2 | 16 | 10 | 16 | 10 |
| DET | 16 | 15 | 15 | 11 | 14 | 16 | 12 | 15 | 16 | 14 | 9 | 3 | 5 | 1 | 1 | 15 | 11 | 15 | 16 |
| GB | 6 | 10 | 9 | 15 | 8 | 10 | 10 | 6 | 7t | 8 | 7 | 16 | 13 | 4 | 11 | 10 | 8 | 2 | 3 |
| LAR | 1 | 1 | 3 | 4 | 1 | 1 | 3 | 2 | 1 | 1 | 3 | 15 | 15 | 15 | 16 | 1 | 7 | 3 | 1 |
| MIN | 12 | 13 | 13 | 10 | 13 | 14 | 6 | 14 | 11 | 3 | 16 | 12 | 10 | 6 | 13 | 14 | 12 | 11 | 7 |
| NO | 2 | 2 | 2 | 2 | 3 | 3 | 1 | 4 | 3 | 7 | 8 | 1 | 1 | 13 | 3 | 2 | 6 | 1 | 2 |
| NYG | 7 | 9 | 5 | 6 | 10 | 8 | 8 | 8 | 9 | 12 | 12t | 10 | 9 | 14 | 9 | 4t | 9 | 14 | 15 |
| PHI | 10 | 6 | 14 | 9 | 6 | 5 | 16 | 1 | 7t | 6 | 2 | 6 | 8 | 9 | 12 | 12 | 3 | 13 | 12 |
| SF | 4 | 5 | 6 | 3 | 4 | 7 | 5 | 12 | 4 | 2 | 11 | 7 | 12 | 16 | 15 | 8 | 15 | 10 | 4 |
| SEA | 14 | 11 | 4 | 5 | 16 | 13 | 9 | 9 | 15 | 13 | 6 | 9 | 7 | 5 | 6 | 11 | 2 | 5 | 9 |
| TB | 5 | 4 | 1 | 1 | 11 | 6 | 2 | 5 | 5 | 10 | 10 | 8 | 16 | 3 | 8 | 6 | 1 | 4 | 6 |
| WAS | 3 | 3 | 7 | 8 | 2 | 2 | 4 | 3 | 2 | 4 | 1 | 5 | 14 | 8 | 14 | 3 | 13t | 7 | 8 |

- (A) Total Yards per Game(B) Yards per Play
- (C) Rushing Yards per Game
- (D) Rushing Yards per Attempt(E) Passing Net Yards per Game
- (F) Passing Net Yards per Play
- (G) Passing, Percent Had Intercepted
- (H) Sacks per Pass Play
- (I) First Downs per Game
- (J) Third Down Efficiency
- (K) Fourth Down Efficiency
- (L) Punt Return Average
- (M) Kickoff Return Average
- (N) Gross Punting Average
- (O) Net Punting Average
- (P) Points per Game
- (Q) Field Goal Percentage

Combined Offense/Defense Rank

- (R) Points per Game Differential
- (S) Net Yards per Game Differential

NFL / TEAM/OFFENSE RANK

| Tm | (A) | (B) | (C) | (D) | (E) | (F) | (G) | (H) | (I) | (J) | (K) | (L) | (M) | (N) | (0) | (P) | (Q) |
|--|--|--|--|--|---|--|---|---|---|--|--|--|---|---|---|--|--|
| BAL | 21 | 18 | 1 | 2 | 31 | 25 | 26 | 26 | 29 | 8 | 9 | 20 | 1 | 19 | 6 | 12 | 11t |
| BUF | 10 | 8 | 22 | 23 | 3 | 7 | 9 | 11 | 3 | 3 | 1 | 4 | 2 | 1 | 8 | 8 | 19t |
| CIN | 29 | 31 | 29 | 29 | 23 | 29 | 8 | 29 | 23 | 29 | 4 | 10 | 7 | 8 | 7 | 30 | 18 |
| CLE | 16 | 7 | 3 | 4 | 27 | 9 | 13 | 10 | 20 | 12 | 28 | 30 | 14 | 23 | 28 | 14 | 16 |
| DEN | 25 | 24 | 13 | 15 | 26 | 24 | 32 | 13 | 30 | 27 | 32 | 2 | 22 | 10 | 13 | 29 | 10 |
| HOU | 18 | 5 | 32 | 26 | 5 | 3 | 5 | 30 | 28 | 15 | 19t | 21 | 26 | 13 | 11 | 23 | 17 |
| IND | 9 | 10 | 15 | 24 | 8 | 6 | 11 | 4 | 9 | 24 | 11 | 19 | 3 | 15 | 19 | 5 | 14 |
| JAC | 22 | 20 | 23 | 8 | 20 | 26 | 25 | 16 | 26 | 19 | 31 | 3 | 25 | 7 | 5 | 28 | 30 |
| KC | 1 | 1 | 17 | 11 | 1 | 1 | 2 | 6 | 1 | 4 | 12t | 18 | 5t | 11 | 17 | 2 | 9 |
| LV | 13 | 11 | 12 | 21 | 14 | 8 | 6 | 8 | 15 | 1 | 7 | 7 | 28 | 28 | 16 | 10 | 7 |
| LAC | 8 | 23 | 16 | 28 | 4 | 20 | 10 | 12 | 7t | 7 | 26 | 29 | 17 | 21 | 32 | 22 | 26t |
| MIA | 27 | 25 | 27 | 32 | 22 | 19 | 12 | 17 | 21 | 25 | 2 | 5 | 31 | 22 | 14 | 15 | 6 |
| NE | 24 | 22 | 5 | 9 | 29 | 21 | 31 | 24 | 17 | 17 | 17 | 1 | 9 | 4 | 1 | 26t | 11t |
| NYJ | 32 | 32 | 21 | 16 | 32 | 31 | 27 | 28 | 32 | 31 | 29 | 22 | 29 | 20 | 29 | 32 | 25 |
| PIT | 23 | 26 | 31 | 31 | 16 | 23 | 7 | 1 | 24 | 9 | 24t | 8 | 11 | 26 | 25 | 11 | 5 |
| TEN | 3 | 3 | 2 | 3 | 19 | 4 | 4 | 9 | 4 | 16 | 5 | 16 | 30 | 18 | 20 | 4 | 31 |
| | | | | | | | | | | | | | | | | | |
| ARI | 4 | 12 | 4 | 6 | 18 | 18 | 17 | 7 | 2 | 14 | 6 | 24 | 15 | 29 | 27 | 9 | 23 |
| ARI ATL | 4 14 | 12 19 | 4 25 | 6 30 | 18 6 | 18 16 | 17 18 | 7 20 | 2 11t | 14 10 | 6 16 | 24 14 | 15 27 | 29 32 | 27 26 | 9 16 | 3 |
| | 14 | | _ | - | _ | _ | | • | | | - | | _ | | | | |
| ATL | 14 | 19 | 25 | 30 | 6 | 16 | 18 | 20 | 11t | 10 | 16 | 14 | 27 | 32 | 26 | 16 | 3 |
| ATL CAR | 14 19 | 19 9 | 25 20 | 30 14 | 6 15 | 16 12 | 18 20 | 20 14 | 11t 18t | 10 20 | 16 18 | 14 28 | 27 5t | 32 12 16 27 | 26 21 | 16 19 | 3 22 |
| ATL CAR CHI | 14 19 28 | 19 9 28 | 25 20 28 | 30 14 18 | 6 15 24 9t 9t | 16 12 28 22 17 | 18 20 23 | 20 14 18 | 11t 18t 25 5 14 | 10 20 32 | 16 18 24t | 14 28 23 | 27 5t 10 | 32 12 16 | 26 21 24 | 16 19 25 | 3 22 11t |
| ATL CAR CHI DAL | 14 19 28 11 | 19 9 28 21 17 | 25 20 28 18 | 30 14 18 20 27 | 6 15 24 9t 9t | 16 12 28 22 17 | 18 20 23 15 14 | 20 14 18 19 22 | 11t 18t 25 5 14 | 10 20 32 21 | 16 18 24t 22 23 | 14 28 23 12 11 31 | 27 5t 10 4 12 32 | 32 12 16 27 | 26 21 24 15 2 31 | 16 19 25 21 18 | 3 22 11t 19t 26t 1t |
| ATL CAR CHI DAL DET | 14 19 28 11 20 2 5 | 19 9 28 21 17 2 13 | 25 20 28 18 30 | 30 14 18 20 27 | 6 15 24 9t 9t 2 12 | 16 12 28 22 17 2 10 | 18 20 23 15 14 1 21 | 20 14 18 19 22 5 | 11t 18t 25 5 14 13 11t | 10 20 32 21 18 2 6 | 16 18 24t 22 23 10 19t | 14 28 23 12 11 31 27 | 27 5t 10 4 12 32 23 | 32 12 16 27 2 24 14 | 26 21 24 15 2 31 22 | 16 19 25 21 18 1 | 3 22 11t 19t 26t 1t 28 |
| ATL CAR CHI DAL DET GB | 14 19 28 11 20 2 5 7 | 19 9 28 21 17 | 25 20 28 18 30 | 30 14 18 20 27 | 6 15 24 9t 9t | 16 12 28 22 17 2 10 5 | 18 20 23 15 14 | 20 14 18 19 22 | 11t 18t 25 5 14 13 11t 7t | 10 20 32 21 18 | 16 18 24t 22 23 | 14 28 23 12 11 31 | 27 5t 10 4 12 32 | 32 12 16 27 2 | 26 21 24 15 2 31 | 16 19 25 21 18 | 3 22 11t 19t 26t 1t 28 32 |
| ATL CAR CHI DAL DET GB LAR | 14 19 28 11 20 2 5 | 19 9 28 21 17 2 13 | 25 20 28 18 30 10 8 | 30 14 18 20 27 12 17 | 6 15 24 9t 9t 2 12 | 16 12 28 22 17 2 10 | 18 20 23 15 14 1 21 | 20 14 18 19 22 5 | 11t 18t 25 5 14 13 11t | 10 20 32 21 18 2 6 | 16 18 24t 22 23 10 19t 14 12t | 14 28 23 12 11 31 27 | 27 5t 10 4 12 32 23 | 32 12 16 27 2 24 14 30 31 | 26 21 24 15 2 31 22 | 16 19 25 21 18 1 17 13 7 | 3 22 11t 19t 26t 1t 28 |
| ATL CAR CHI DAL DET GB LAR MIN | 14 19 28 11 20 2 5 7 | 19 9 28 21 17 2 13 4 | 25 20 28 18 30 10 8 6 | 30 14 18 20 27 12 17 5 | 6 15 24 9t 9t 2 12 | 16 12 28 22 17 2 10 5 | 18 20 23 15 14 1 21 28 | 20 14 18 19 22 2 5 23 | 11t 18t 25 5 14 13 11t 7t | 10 20 32 21 18 2 6 | 16 18 24t 22 23 10 19t 14 | 14 28 23 12 11 31 27 32 | 27 5t 10 4 12 32 23 20 | 32 12 16 27 2 24 14 30 | 26 21 24 15 2 31 22 30 | 16 19 25 21 18 1 17 | 3 22 11t 19t 26t 1t 28 32 |
| ATL CAR CHI DAL DET GB LAR MIN NO | 14 19 28 11 20 2 5 7 12 | 19 9 28 21 17 2 13 4 15 | 25 20 28 18 30 10 8 6 7 | 30 14 18 20 27 12 17 5 | 6 15 24 9t 9t 2 12 17 21 | 16 12 28 22 17 2 10 5 | 18 20 23 15 14 1 21 28 3 | 20 14 18 19 22 5 23 15 | 11t 18t 25 5 14 13 11t 7t | 10 20 32 21 18 2 6 13 | 16 18 24t 22 23 10 19t 14 12t | 14 28 23 12 11 31 27 32 9 | 27 5t 10 4 12 32 23 20 8 | 32 12 16 27 2 24 14 30 31 | 26 21 24 15 2 31 22 30 18 | 16 19 25 21 18 1 17 13 7 | 3 22 11t 19t 26t 1t 28 32 21 |
| ATL CAR CHI DAL DET GB LAR MIN NO NYG | 14 19 28 11 20 2 5 7 12 31 26 15 | 19 9 28 21 17 2 13 4 15 29 | 25 20 28 18 30 10 8 6 7 | 30 14 18 20 27 12 17 5 13 | 6 15 24 9t 9t 2 12 17 21 30 | 16 12 28 22 17 2 10 5 13 30 | 18 20 23 15 14 1 21 28 3 22 | 20 14 18 19 22 5 23 15 31 | 11t 18t 25 5 14 13 11t 7t 10 | 10 20 32 21 18 2 6 13 5 | 16 18 24t 22 23 10 19t 14 12t 3 | 14 28 23 12 11 31 27 32 9 6 | 27 5t 10 4 12 32 23 20 8 18 | 32 12 16 27 2 24 14 30 31 25 | 26 21 24 15 2 31 22 30 18 23 | 16 19 25 21 18 1 17 13 7 | 3 22 11t 19t 26t 1t 28 32 21 4 |
| ATL CAR CHI DAL DET GB LAR MIN NO NYG PHI | 14 19 28 11 20 2 5 7 12 31 26 | 19 9 28 21 17 2 13 4 15 29 27 | 25 20 28 18 30 10 8 6 7 14 9 | 30 14 18 20 27 12 17 5 13 10 | 6 15 24 9t 9t 2 12 17 21 30 28 | 16 12 28 22 17 2 10 5 13 30 32 | 18 20 23 15 14 1 21 28 3 22 30 | 20 14 18 19 22 5 23 15 31 32 | 11t 18t 25 5 14 13 11t 7t 10 31 22 | 10 20 32 21 18 2 6 13 5 26 28 | 16 18 24t 22 23 10 19t 14 12t 3 | 14 28 23 12 11 31 27 32 9 6 13 | 27 5t 10 4 12 32 23 20 8 18 16 | 32 12 16 27 2 24 14 30 31 25 6 | 26 21 24 15 2 31 22 30 18 23 9 | 16 19 25 21 18 1 17 13 7 31 26t | 3 22 11t 19t 26t 1t 28 32 21 4 29 |
| ATL CAR CHI DAL DET GB LAR MIN NO NYG PHI SF | 14 19 28 11 20 2 5 7 12 31 26 15 | 19 9 28 21 17 2 13 4 15 29 27 16 | 25 20 28 18 30 10 8 6 7 14 9 | 30 14 18 20 27 12 17 5 13 10 1 | 6 15 24 9t 9t 12 17 21 30 28 13 | 16 12 28 22 17 2 10 5 13 30 32 14 | 18 20 23 15 14 1 21 28 3 22 30 29 | 20 14 18 19 22 5 23 15 31 32 21 | 11t 18t 25 5 14 13 11t 7t 10 31 22 16 | 10 20 32 21 18 2 6 13 5 26 28 22 | 16 18 24t 22 23 10 19t 14 12t 3 27 30 | 14 28 23 12 11 31 27 32 9 6 13 15 | 27 5t 10 4 12 32 23 20 8 18 16 24 | 32 12 16 27 2 24 14 30 31 25 6 | 26 21 24 15 2 31 22 30 18 23 9 | 16 19 25 21 18 1 17 13 7 31 26t 20 | 3 22 11t 19t 26t 1t 28 32 21 4 29 |

Team/Offense Rank

- (A) Total Yards per Game(B) Yards per Play
- (C) Rushing Yards per Game
- (D) Rushing Yards per Attempt (E) Passing Net Yards per Game
- (F) Passing Net Yards per Play
- (G) Passing, Percent Had Intercepted
- (H) Sacks per Pass Play
- (I) First Downs per Game
- (J) Third Down Efficiency
- (K) Fourth Down Efficiency
- (L) Punt Return Average
- (M) Kickoff Return Average (N) Gross Punting Average
- (O) Net Punting Average
- (P) Points per Game
- (Q) Field Goal Percentage

NFL / OPPONENT/DEFENSE RANK

(A) (B) (C) (D) (E) (F) (G) (H) (I) (J) (K) (L) (M) (N) (O) (P) (Q) (R) (S) Tm BAL 10 6 13 8t 2 BUF 20 19t 22t 18 27t 18t 29 CIN 24 2.7 2.8 2.7 2.1 2.8 2.1 2.2 2.0 2.0 2.2 CLE 18 2.5 15t 19 5t 19 DEN 16 HOU 31 9t 9 2.3 2.5 2.5 IND JAC 32 9t 4 11t 31 19t 20 27t 12 KC LV 29t 31 30t 22 23 12t 31 LAC MIA 19 13t 16 NE NYJ 30 2.2 12t 27 11t 32 2.6 2. PIT 3 1 23 15t 2 **TEN 26** 24t 11 22t 23t 22 2.2 ARI 13 ATL 28 CAR 21 27t 28 30t 21 CHI 14 9t. 9 DAL 23 29t 8t 5 DET 29 32 _ _ 1 18 4 GB 13t 12 15 32 18t 5 LAR 2. 5t 30 MIN 22 2.7 19t 2.4 19t. 15 2.5 2.6 2.8 2.5 2.0 NO 13t NYG 12 23t 20 9t 20 24 PHI 15 13t 4 11 SF 6 10 SEA 27 7 15 TB 19 14 4 8 WAS 4 3.0 24t 14

Opponent/Defense Rank

- (A) Total Yards per Game
- (B) Yards per Play
- (C) Rushing Yards per Game
- (D) Rushing Yards per Attempt
- (E) Passing Net Yards per Game
- (F) Passing Net Yards per Play
- (G) Passing, Percent Had Intercepted
- (H) Sacks per Pass Play
- (I) First Downs per Game
- (J) Third Down Efficiency
- (K) Fourth Down Efficiency
- (L) Punt Return Average
- (M) Kickoff Return Average
- (N) Gross Punting Average(O) Net Punting Average
- (P) Points per Game
- (Q) Field Goal Percentage
- (Q) Field Goal Percentage
- Combined Offense/Defense Rank
- (R) Points per Game Differential
- (S) Net Yards per Game Differential

| AFC | / TOTAL OFFENSE | | | | | | |
|------|-----------------|-------|---------|---------|-------|---------|---------|
| Rank | Team | Total | Rushing | Passing | Total | Rushing | Passing |
| 1) | Kansas City | 5579 | 1452 | 4127 | 429.2 | 111.7 | 317.5 |
| 2) | Tennessee | 5128 | 2051 | 3077 | 394.5 | 157.8 | 236.7 |
| 3) | L.A. Chargers | 4979 | 1464 | 3515 | 383.0 | 112.6 | 270.4 |
| 4) | Indianapolis | 4897 | 1469 | 3428 | 376.7 | 113.0 | 263.7 |
| 5) | Buffalo | 4880 | 1333 | 3547 | 375.4 | 102.5 | 272.8 |
| 6) | Las Vegas | 4801 | 1533 | 3268 | 369.3 | 117.9 | 251.4 |
| 7) | Cleveland | 4371 | 1893 | 2478 | 364.3 | 157.8 | 206.5 |
| 8) | Houston | 4634 | 1121 | 3513 | 356.5 | 86.2 | 270.2 |
| 9) | Baltimore | 4059 | 2028 | 2031 | 338.3 | 169.0 | 169.3 |
| 10) | Jacksonville | 4389 | 1328 | 3061 | 337.6 | 102.2 | 235.5 |
| 11) | Pittsburgh | 4362 | 1158 | 3204 | 335.5 | 89.1 | 246.5 |
| 12) | New England | 4328 | 1918 | 2410 | 332.9 | 147.5 | 185.4 |
| 13) | Denver | 4272 | 1523 | 2749 | 328.6 | 117.2 | 211.5 |
| 14) | Miami | 4204 | 1238 | 2966 | 323.4 | 95.2 | 228.2 |
| 15) | Cincinnati | 4151 | 1200 | 2951 | 319.3 | 92.3 | 227.0 |
| 16) | N.Y. Jets | 3507 | 1348 | 2159 | 269.8 | 103.7 | 166.1 |
| AFC | / TOTAL DEFENSE | | | | | | |
| Rank | Team | Total | Rushing | Passing | Total | Rushing | Passing |
| 1) | Pittsburgh | 3940 | 1312 | 2628 | 303.1 | 100.9 | 202.2 |
| 2) | Indianapolis | 4252 | 1290 | 2962 | 327.1 | 99.2 | 227.8 |
| 3) | L.A. Chargers | 4382 | 1560 | 2822 | 337.1 | 120.0 | 217.1 |
| 4) | Baltimore | 4052 | 1339 | 2713 | 337.7 | 111.6 | 226.1 |
| 5) | New England | 4453 | 1612 | 2841 | 342.5 | 124.0 | 218.5 |
| 6) | Denver | 4572 | 1703 | 2869 | 351.7 | 131.0 | 220.7 |
| 7) | Kansas City | 4665 | 1669 | 2996 | 358.8 | 128.4 | 230.5 |
| 8) | Cleveland | 4335 | 1252 | 3083 | 361.3 | 104.3 | 256.9 |
| 9) | Miami | 4710 | 1563 | 3147 | 362.3 | 120.2 | 242.1 |
| 10) | Buffalo | 4730 | 1559 | 3171 | 363.8 | 119.9 | 243.9 |
| 11) | Cincinnati | 4970 | 1712 | 3258 | 382.3 | 131.7 | 250.6 |
| 12) | Las Vegas | 4994 | 1665 | 3329 | 384.2 | 128.1 | 256.1 |

NFC / TOTAL OFFENSE

11) Cincinnati 12) Las Vegas 13) Tennessee

15) Houston 16) Jacksonville

| Rank | Team | Total | Rushing | Passing | Total | Rushing | Passing |
|------|---------------|-------|---------|---------|-------|---------|---------|
| 1) | Green Bay | 5169 | 1610 | 3559 | 397.6 | 123.8 | 273.8 |
| 2) | Arizona | 5063 | 1966 | 3097 | 389.5 | 151.2 | 238.2 |
| 3) | L.A. Rams | 5062 | 1676 | 3386 | 389.4 | 128.9 | 260.5 |
| 4) | Seattle | 5038 | 1574 | 3464 | 387.5 | 121.1 | 266.5 |
| 5) | Minnesota | 5013 | 1910 | 3103 | 385.6 | 146.9 | 238.7 |
| 6) | Dallas | 4838 | 1442 | 3396 | 372.2 | 110.9 | 261.2 |
| 7) | New Orleans | 4808 | 1785 | 3023 | 369.8 | 137.3 | 232.5 |
| 8) | Atlanta | 4774 | 1278 | 3496 | 367.2 | 98.3 | 268.9 |
| 9) | San Francisco | 4738 | 1426 | 3312 | 364.5 | 109.7 | 254.8 |
| 10) | Tampa Bay | 4656 | 1263 | 3393 | 358.2 | 97.2 | 261.0 |
| 11) | Carolina | 4628 | 1402 | 3226 | 356.0 | 107.8 | 248.2 |
| 12) | Detroit | 4570 | 1174 | 3396 | 351.5 | 90.3 | 261.2 |
| 13) | Philadelphia | 4239 | 1641 | 2598 | 326.1 | 126.2 | 199.8 |
| 14) | Chicago | 4158 | 1212 | 2946 | 319.8 | 93.2 | 226.6 |
| 15) | Washington | 4089 | 1316 | 2773 | 314.5 | 101.2 | 213.3 |
| 16) | N.Y. Giants | 3901 | 1515 | 2386 | 300.1 | 116.5 | 183.5 |
| | | | | | | | |

1665

 14)
 N.Y. Jets
 5195
 1467
 3728
 399.6
 112.8
 286.8

 15)
 Houston
 5286
 1980
 3306
 406.6
 152.3
 254.3

 16)
 Jacksonville
 5446
 1892
 3554
 418.9
 145.5
 273.4

1480

4994 **5037**

5446

3329

3557

384.2 128.1 387.5 113.8

387.5

256.1 **273.6**

NFC / TOTAL DEFENSE

| Rank | Team | Total | Rushing | Dagging | Total | Rushing | Dagging |
|------|---------------|-------|---------|---------|-------|---------|---------|
| | | 3716 | 1224 | 2492 | 285.8 | 94.2 | 191.7 |
| 1) | L.A. Rams | | | | | | |
| 2) | New Orleans | 3879 | 1159 | 2720 | 298.4 | 89.2 | 209.2 |
| 3) | Washington | 4075 | 1393 | 2682 | 313.5 | 107.2 | 206.3 |
| 4) | San Francisco | 4109 | 1375 | 2734 | 316.1 | 105.8 | 210.3 |
| 5) | Tampa Bay | 4294 | 1052 | 3242 | 330.3 | 80.9 | 249.4 |
| 6) | Green Bay | 4364 | 1426 | 2938 | 335.7 | 109.7 | 226.0 |
| 7) | N.Y. Giants | 4458 | 1319 | 3139 | 342.9 | 101.5 | 241.5 |
| 8) | Arizona | 4478 | 1554 | 2924 | 344.5 | 119.5 | 224.9 |
| 9) | Chicago | 4517 | 1501 | 3016 | 347.5 | 115.5 | 232.0 |
| 10) | Philadelphia | 4523 | 1655 | 2868 | 347.9 | 127.3 | 220.6 |
| 11) | Carolina | 4737 | 1477 | 3260 | 364.4 | 113.6 | 250.8 |
| 12) | Minnesota | 4895 | 1559 | 3336 | 376.5 | 119.9 | 256.6 |
| 13) | Dallas | 4912 | 2115 | 2797 | 377.8 | 162.7 | 215.2 |
| 14) | Seattle | 5074 | 1241 | 3833 | 390.3 | 95.5 | 294.8 |
| 15) | Atlanta | 5078 | 1415 | 3663 | 390.6 | 108.8 | 281.8 |
| 16) | Detroit | 5157 | 1727 | 3430 | 396.7 | 132.8 | 263.8 |

NFL / TOTAL OFFENSE

| NFL | / TOTAL OFFENSE | | | | | | |
|----------------|-----------------|-------|---------|---------|-------|---------|----------------|
| Rank | Team | Total | Rushing | Passing | Total | Rushing | Passing |
| 1) | Kansas City | 5579 | 1452 | 4127 | 429.2 | | |
| 2) | Green Bay | 5169 | 1610 | 3559 | 397.6 | | |
| 3) | Tennessee | 5128 | 2051 | 3077 | 394.5 | | 236.7 |
| $\frac{37}{4}$ | Arizona | 5063 | | 3077 | 389.5 | | |
| 5) | L.A. Rams | 5062 | | 3386 | 389.4 | | |
| 6) | Seattle | 5038 | 1574 | 3464 | 387.5 | | |
| 7) | Minnesota | 5013 | | 3103 | 385.6 | | |
| 8) | L.A. Chargers | 4979 | | 3515 | 383.0 | | 270.4 |
| 9) | Indianapolis | 4897 | | 3428 | 376.7 | | |
| 10) | Buffalo | 4880 | 1333 | 3547 | 375.4 | | 272.8 |
| 11) | Dallas | 4838 | 1442 | 3396 | 372.2 | 110.9 | |
| 12) | New Orleans | 4808 | 1785 | 3023 | 369.8 | | 232.5 |
| 13) | Las Vegas | 4801 | | 3268 | 369.3 | | |
| 14) | Atlanta | 4774 | | 3496 | 367.2 | | 268.9 |
| 15) | San Francisco | 4738 | 1426 | 3312 | 364.5 | | |
| 16) | Cleveland | 4371 | | 2478 | 364.3 | | 206.5 |
| 17) | Tampa Bay | 4656 | 1263 | 3393 | 358.2 | | |
| 18) | Houston | 4634 | | 3513 | 356.5 | 86.2 | |
| 19) | Carolina | 4628 | 1402 | 3226 | 356.0 | 107.8 | |
| 20) | Detroit | 4570 | 1174 | 3396 | 351.5 | 90.3 | 240.2 261.2 |
| 21) | Baltimore | 4059 | | 2031 | 338.3 | | |
| 22) | Jacksonville | 4389 | 1328 | 3061 | 337.6 | 102.2 | |
| 23) | Pittsburgh | 4362 | | 3204 | 335.5 | | |
| 24) | New England | 4302 | | 2410 | 332.9 | | |
| 25) | Denver | 4272 | | 2749 | 328.6 | | |
| 26) | Philadelphia | 4239 | | 2598 | 326.1 | | |
| 27) | Miami | 4204 | | 2966 | 323.4 | | |
| 28) | Chicago | 4158 | 1212 | 2946 | 319.8 | 93.2 | |
| 29) | Cincinnati | 4151 | 1212 | 2951 | 319.3 | 92.3 | |
| 30) | Washington | 4089 | 1316 | 2773 | 314.5 | | |
| 31) | N.Y. Giants | 3901 | 1515 | 2386 | 300.1 | | 183.5 |
| 32) | N.Y. Jets | 3507 | 1348 | 2159 | 269.8 | 103.7 | |
| 34) | N.I. UECS | 3307 | 1340 | 2139 | 209.0 | 103.7 | 100.1 |
| NFL | / TOTAL DEFENSE | | | | | | |
| Rank | Team | Total | Rushing | Passing | Total | Rushing | Passing |
| | L.A. Rams | 3716 | 1224 | 2492 | 285.8 | 94.2 | 191.7 |
| 2) | New Orleans | 3879 | 1159 | 2720 | 298.4 | 89.2 | 209.2 |
| 3) | Pittsburgh | 3940 | 1312 | 2628 | 303.1 | | 202.2 |
| 4) | Washington | 4075 | 1393 | 2682 | 313.5 | 107.2 | 206.3 |
| 5) | San Francisco | 4109 | 1375 | 2734 | 316.1 | 105.8 | 210.3 |
| 6) | Indianapolis | 4252 | 1290 | 2962 | 327.1 | 99.2 | 227.8 |
| 7) | Tampa Bay | 4294 | 1052 | 3242 | 330.3 | 80.9 | 249.4 |
| 8) | Green Bay | 4364 | | 2938 | 335.7 | | 226.0 |
| 9) | L.A. Chargers | 4382 | 1560 | 2822 | 337.1 | 120.0 | 217.1 |
| 10) | Baltimore | 4052 | 1339 | 2713 | 337.7 | 111.6 | 226.1 |
| 11) | New England | 4453 | 1612 | 2841 | 342.5 | 124.0 | 218.5 |
| 12) | N.Y. Giants | 4458 | 1319 | 3139 | 342.9 | 101.5 | 241.5 |
| 13) | Arizona | 4478 | 1554 | 2924 | 344.5 | 119.5 | 224.9 |
| 14) | Chicago | 4517 | | 3016 | 347.5 | 115.5 | 232.0 |
| 15) | Philadelphia | 4523 | 1655 | 2868 | 347.9 | | 220.6 |
| 16) | Denver | 4572 | | 2869 | 351.7 | | 220.7 |
| 17) | Kansas City | 4665 | 1669 | 2996 | 358.8 | 128.4 | |
| 18) | Cleveland | 4335 | 1252 | 3083 | 361.3 | 104.3 | 256.9 |
| 19) | Miami | 4710 | 1563 | 3147 | 362.3 | 120.2 | 242.1 |
| 20) | Buffalo | 4730 | 1559 | 3171 | 363.8 | 119.9 | 243.9 |
| 21) | Carolina | 4737 | 1477 | 3260 | 364.4 | 113.6 | 250.8 |
| 22) | Minnesota | 4895 | 1559 | 3336 | 376.5 | 119.9 | 256.6 |
| | Dallag | 4912 | 2115 | 2797 | 377 8 | | |

4912

4970

4994

<u>5</u>037

5074

5078

5157

5195

5286

5446

23) Dallas

25)

28)

24) Cincinnati

26) Tennessee

Atlanta

32) Jacksonville

27) Seattle

29) Detroit

30) N.Y. Jets

31) Houston

Las Vegas

2115

1712

1665

1480

1241

1415

1727

1467

1980

1892

3329

3557

3663

3430

3728

3306

3554

3833

2797

3258 382.3

377.8

384.2

387.5

390.3

390.6

396.7

406.6

418.9

399.6

162.7

131.7

128.1

113.8

95.5

108.8

132.8

112.8

145.5

152.3

250.6

256.1

273.6

294.8

281.8

286.8

254.3

273.4

263.8

215.2

AFC / TAKEAWAYS, GIVEAWAYS

| | | TAKEAWAYS | | | | IVEAV | VAYS | Net |
|------|---------------|-----------|-------|-------|-----|--------------|-------------|-------|
| Rank | Team | Int 1 | Fum ' | Total | Int | Fum | Total | Diff |
| 1) | Pittsburgh | 17 | 8 | 25 | 9 | 5 | 14 | = +11 |
| 2t) | Indianapolis | 15 | 7 | 22 | 9 | 3 | 12 | = +10 |
| 2t) | Miami | 16 | 9 | 25 | 9 | 6 | 15 | = +10 |
| 4) | Tennessee | 12 | 6 | 18 | 5 | 4 | 9 | = +9 |
| 5) | Kansas City | 15 | 5 | 20 | 5 | 7 | 12 | = +8 |
| 6) | Cleveland | 10 | 10 | 20 | 7 | 6 | 13 | = +7 |
| 7) | Baltimore | 7 | 11 | 18 | 9 | 6 | 15 | = +3 |
| 8) | Buffalo | 12 | 9 | 21 | 9 | 10 | 19 | = +2 |
| 9) | New England | 15 | 4 | 19 | 14 | 4 | 18 | = +1 |
| 10t) | L.A. Chargers | 9 | 6 | 15 | 10 | 6 | 16 | = -1 |
| 10t) | N.Y. Jets | 9 | 7 | 16 | 12 | 5 | 17 | = -1 |
| 12) | Las Vegas | 10 | 5 | 15 | 7 | 13 | 20 | = -5 |
| 13) | Houston | 3 | 5 | 8 | 6 | 8 | 14 | = -6 |
| 14) | Jacksonville | 9 | 5 | 14 | 14 | 7 | 21 | = -7 |
| 15) | Cincinnati | 9 | 3 | 12 | 9 | 13 | 22 | = -10 |
| 16) | Denver | 8 | 3 | 11 | 21 | 8 | 29 | = -18 |
| | Totals | 176 | 103 | 279 | 155 | 111 | 266 | = +13 |

NFC / TAKEAWAYS, GIVEAWAYS

| | | TAKEAWAYS | | | | EVEAV | VAYS | Net | |
|------|---------------|-----------|-------|--------------|-----|--------------|-------|-----|-----|
| Rank | Team | Int E | Tum : | rotal | Int | Fum | Total | D | iff |
| 1) | New Orleans | 13 | 7 | 20 | 5 | 9 | 14 | = | +6 |
| 2t) | Carolina | 5 | 13 | 18 | 10 | 3 | 13 | = | +5 |
| 2t) | Tampa Bay | 14 | 7 | 21 | 11 | 5 | 16 | = | +5 |
| 4) | Green Bay | 8 | 5 | 13 | 4 | 5 | 9 | = | +4 |
| 5t) | Arizona | 10 | 8 | 18 | 10 | 5 | 15 | = | +3 |
| 5t) | Atlanta | 9 | 9 | 18 | 11 | 4 | 15 | = | +3 |
| 7) | Seattle | 11 | 7 | 18 | 12 | 5 | 17 | = | +1 |
| 8t) | L.A. Rams | 13 | 8 | 21 | 11 | 10 | 21 | = | 0 |
| 8t) | N.Y. Giants | 10 | 10 | 20 | 10 | 10 | 20 | = | 0 |
| 10t) | Detroit | 7 | 5 | 12 | 10 | 4 | 14 | = | -2 |
| 10t) | Washington | 12 | 5 | 17 | 10 | 9 | 19 | = | -2 |
| 12) | Chicago | 7 | 7 | 14 | 13 | 5 | 18 | = | -4 |
| 13) | Minnesota | 11 | 6 | 17 | 12 | 10 | 22 | = | -5 |
| 14) | San Francisco | 11 | 7 | 18 | 15 | 10 | 25 | = | -7 |
| 15t) | Dallas | 5 | 9 | 14 | 11 | 13 | 24 | = | -10 |
| 15t) | Philadelphia | 4 | 9 | 13 | 16 | 7 | 23 | = | -10 |
| | Totals | 150 | 122 | 272 | 171 | 114 | 285 | = | -13 |

| | | IVEA | VEAWAYS | | | | | | |
|------|---------------|-------|---------|--------------|-----|-----|-------|---|------|
| Rank | Team | Int 1 | | rotal | | | Total | 1 | Diff |
| 1) | Pittsburgh | 17 | 8 | 25 | 9 | 5 | 14 | = | +11 |
| 2t) | Indianapolis | 15 | 7 | 22 | 9 | 3 | 12 | = | +10 |
| 2t) | Miami | 16 | 9 | 25 | 9 | 6 | 15 | = | +10 |
| 4) | Tennessee | 12 | 6 | 18 | 5 | 4 | 9 | = | +9 |
| 5) | Kansas City | 15 | 5 | 20 | 5 | 7 | 12 | = | +8 |
| 6) | Cleveland | 10 | 10 | 20 | 7 | 6 | 13 | = | +7 |
| 7) | New Orleans | 13 | 7 | 20 | 5 | 9 | 14 | = | +6 |
| 8t) | Carolina | 5 | 13 | 18 | 10 | 3 | 13 | = | +5 |
| 8t) | Tampa Bay | 14 | 7 | 21 | 11 | 5 | 16 | = | +5 |
| 10) | Green Bay | 8 | 5 | 13 | 4 | 5 | 9 | = | +4 |
| 11t) | Baltimore | 7 | 11 | 18 | 9 | 6 | 15 | = | +3 |
| 11t) | Arizona | 10 | 8 | 18 | 10 | 5 | 15 | = | +3 |
| 11t) | Atlanta | 9 | 9 | 18 | 11 | 4 | 15 | = | +3 |
| 14) | Buffalo | 12 | 9 | 21 | 9 | 10 | 19 | = | +2 |
| 15t) | New England | 15 | 4 | 19 | 14 | 4 | 18 | = | +1 |
| 15t) | Seattle | 11 | 7 | 18 | 12 | 5 | 17 | = | +1 |
| 17t) | L.A. Rams | 13 | 8 | 21 | 11 | 10 | 21 | = | C |
| 17t) | N.Y. Giants | 10 | 10 | 20 | 10 | 10 | 20 | = | C |
| 19t) | L.A. Chargers | 9 | 6 | 15 | 10 | 6 | 16 | = | -1 |
| 19t) | N.Y. Jets | 9 | 7 | 16 | 12 | 5 | 17 | = | -1 |
| 21t) | Detroit | 7 | 5 | 12 | 10 | 4 | 14 | = | -2 |
| 21t) | Washington | 12 | 5 | 17 | 10 | 9 | 19 | = | -2 |
| 23) | Chicago | 7 | 7 | 14 | 13 | 5 | 18 | = | - 4 |
| 24t) | Las Vegas | 10 | 5 | 15 | 7 | 13 | 20 | = | - 5 |
| 24t) | Minnesota | 11 | 6 | 17 | 12 | 10 | 22 | = | - 5 |
| 26) | Houston | 3 | 5 | 8 | 6 | 8 | 14 | = | -6 |
| 27t) | Jacksonville | 9 | 5 | 14 | 14 | 7 | 21 | = | - 7 |
| 27t) | San Francisco | 11 | 7 | 18 | 15 | 10 | 25 | = | - 7 |
| 29t) | Cincinnati | 9 | 3 | 12 | 9 | 13 | 22 | = | -10 |
| 29t) | Dallas | 5 | 9 | 14 | 11 | 13 | 24 | = | -10 |
| 29t) | Philadelphia | 4 | 9 | 13 | 16 | 7 | 23 | = | -10 |
| 32) | Denver | 8 | 3 | 11 | 21 | 8 | 29 | = | -18 |
| - | Totals | 326 | 225 | 551 | 326 | 225 | 551 | = | 0 |

AFC / TEAM/OFFENSE INSIDE THE 20

| Rank | Team | Poss | Pts | TD | TD% | FG | Score | Score% |
|------|---------------|------|-----|----|------|----|-------|--------|
| 1) | Tennessee | 52 | 281 | 38 | 73.1 | 6 | 44 | 84.6 |
| 2) | Cleveland | 40 | 219 | 28 | 70.0 | 8 | 36 | 90.0 |
| 3) | Pittsburgh | 45 | 231 | 29 | 64.4 | 10 | 39 | 86.7 |
| 4) | Miami | 49 | 247 | 29 | 59.2 | 14 | 43 | 87.8 |
| 5) | Jacksonville | 39 | 181 | 23 | 59.0 | 9 | 32 | 82.1 |
| 6) | Buffalo | 53 | 257 | 31 | 58.5 | 14 | 45 | 84.9 |
| 7) | Houston | 38 | 187 | 22 | 57.9 | 12 | 34 | 89.5 |
| 8t) | Indianapolis | 49 | 240 | 28 | 57.1 | 15 | 43 | 87.8 |
| 8t) | Kansas City | 49 | 243 | 28 | 57.1 | 17 | 45 | 91.8 |
| 8t) | L.A. Chargers | 42 | 200 | 24 | 57.1 | 12 | 36 | 85.7 |
| 8t) | Las Vegas | 49 | 249 | 28 | 57.1 | 18 | 46 | 93.9 |
| 12) | Baltimore | 40 | 185 | 22 | 55.0 | 10 | 32 | 80.0 |
| 13) | Denver | 33 | 146 | 18 | 54.5 | 8 | 26 | 78.8 |
| 14) | New England | 44 | 194 | 23 | 52.3 | 12 | 35 | 79.5 |
| 15) | Cincinnati | 39 | 172 | 20 | 51.3 | 11 | 31 | 79.5 |
| 16) | N.Y. Jets | 30 | 112 | 12 | 40.0 | 10 | 22 | 73.3 |

AFC / OPPONENTS/DEFENSE INSIDE THE 20

| Rank | Team | Poss | Pts | TD | TD% | FG | Score | Score% |
|------|---------------|------|-----|-----|------|----|-------|--------|
| 1) | Denver | 49 | 227 | 24 | 49.0 | 21 | 45 | 91.8 |
| 2) | Pittsburgh | 35 | 157 | 19 | 54.3 | 8 | 27 | 77.1 |
| 3) | N.Y. Jets | 52 | 239 | 30 | 57.7 | 10 | 40 | 76.9 |
| 4) | Miami | 38 | 171 | 22 | 57.9 | 6 | 28 | 73.7 |
| 5) | L.A. Chargers | 44 | 219 | 26 | 59.1 | 14 | 40 | 90.9 |
| 6) | Jacksonville | 48 | 239 | 29 | 60.4 | 13 | 42 | 87.5 |
| 7) | Cleveland | 49 | 246 | 30 | 61.2 | 12 | 42 | 85.7 |
| 8) | Baltimore | 34 | 174 | 21 | 61.8 | 9 | 30 | 88.2 |
| 9) | Houston | 50 | 252 | 31 | 62.0 | 12 | 43 | 86.0 |
| 10) | Buffalo | 51 | 262 | 32 | 62.7 | 12 | 44 | 86.3 |
| 11) | Indianapolis | 43 | 215 | 27 | 62.8 | 8 | 35 | 81.4 |
| 12) | New England | 38 | 200 | 24 | 63.2 | 11 | 35 | 92.1 |
| 13) | Cincinnati | 49 | 259 | 31 | 63.3 | 15 | 46 | 93.9 |
| 14) | Las Vegas | 55 | 293 | 36 | 65.5 | 15 | 51 | 92.7 |
| 15) | Tennessee | 51 | 276 | 36 | 70.6 | 10 | 46 | 90.2 |
| 16) | Kansas City | 36 | 203 | 2.7 | 75.0 | 6 | 33 | 91 7 |

NFC / TEAM/OFFENSE INSIDE THE 20

| Rank | Team | Poss | Pts | TD | TD% | FG | Score | Score% |
|------|---------------|------|-----|----|------|----|-------|--------|
| 1) | Green Bay | 48 | 279 | 37 | 77.1 | 7 | 44 | 91.7 |
| 2) | Seattle | 47 | 263 | 35 | 74.5 | 7 | 42 | 89.4 |
| 3) | Minnesota | 44 | 242 | 32 | 72.7 | 6 | 38 | 86.4 |
| 4) | Tampa Bay | 48 | 273 | 34 | 70.8 | 13 | 47 | 97.9 |
| 5) | Arizona | 48 | 263 | 33 | 68.8 | 11 | 44 | 91.7 |
| 6) | San Francisco | 44 | 228 | 30 | 68.2 | 7 | 37 | 84.1 |
| 7) | New Orleans | 53 | 288 | 36 | 67.9 | 12 | 48 | 90.6 |
| 8) | L.A. Rams | 48 | 250 | 31 | 64.6 | 12 | 43 | 89.6 |
| 9) | Detroit | 47 | 244 | 30 | 63.8 | 11 | 41 | 87.2 |
| 10) | Philadelphia | 36 | 171 | 22 | 61.1 | 6 | 28 | 77.8 |
| 11) | Chicago | 39 | 200 | 23 | 59.0 | 13 | 36 | 92.3 |
| 12) | Washington | 41 | 192 | 23 | 56.1 | 11 | 34 | 82.9 |
| 13) | Carolina | 45 | 217 | 25 | 55.6 | 15 | 40 | 88.9 |
| 14t) | Dallas | 42 | 185 | 21 | 50.0 | 13 | 34 | 81.0 |
| 14t) | N.Y. Giants | 34 | 154 | 17 | 50.0 | 12 | 29 | 85.3 |
| 16) | Atlanta | 47 | 210 | 23 | 48.9 | 18 | 41 | 87.2 |

NFC / OPPONENTS/DEFENSE INSIDE THE 20

| Rank | Team | Poss | Pts | TD | $\mathtt{TD}\%$ | FG | Score | Score% |
|------|---------------|------|-----|----|-----------------|----|-------|--------|
| 1t) | N.Y. Giants | 46 | 206 | 23 | 50.0 | 17 | 40 | 87.0 |
| 1t) | Washington | 36 | 164 | 18 | 50.0 | 13 | 31 | 86.1 |
| 3t) | Chicago | 44 | 205 | 23 | 52.3 | 16 | 39 | 88.6 |
| 3t) | Minnesota | 44 | 201 | 23 | 52.3 | 14 | 37 | 84.1 |
| 5) | Arizona | 45 | 205 | 24 | 53.3 | 13 | 37 | 82.2 |
| 6) | San Francisco | 34 | 172 | 19 | 55.9 | 13 | 32 | 94.1 |
| 7) | L.A. Rams | 37 | 177 | 22 | 59.5 | 8 | 30 | 81.1 |
| 8t) | Carolina | 47 | 249 | 29 | 61.7 | 16 | 45 | 95.7 |
| 8t) | Dallas | 47 | 238 | 29 | 61.7 | 12 | 41 | 87.2 |
| 10) | Tampa Bay | 42 | 207 | 26 | 61.9 | 9 | 35 | 83.3 |
| 11) | Seattle | 48 | 234 | 31 | 64.6 | 8 | 39 | 81.3 |
| 12t) | New Orleans | 36 | 188 | 24 | 66.7 | 7 | 31 | 86.1 |
| 12t) | Philadelphia | 39 | 197 | 26 | 66.7 | 6 | 32 | 82.1 |
| 14) | Green Bay | 40 | 228 | 27 | 67.5 | 12 | 39 | 97.5 |
| 15) | Atlanta | 44 | 229 | 30 | 68.2 | 7 | 37 | 84.1 |
| 16) | Detroit | 51 | 271 | 36 | 70.6 | 7 | 43 | 84.3 |

NFL / TEAM/OFFENSE INSIDE THE 20

| Rank | Team | Poss | Pts | TD | TD% | FG | Score | Score% |
|------|---------------|------|-----|----|------|----|-------|--------|
| 1) | Green Bay | 48 | 279 | 37 | 77.1 | 7 | 44 | 91.7 |
| 2) | Seattle | 47 | 263 | 35 | 74.5 | 7 | 42 | 89.4 |
| 3) | Tennessee | 52 | 281 | 38 | 73.1 | 6 | 44 | 84.6 |
| 4) | Minnesota | 44 | 242 | 32 | 72.7 | 6 | 38 | 86.4 |
| 5) | Tampa Bay | 48 | 273 | 34 | 70.8 | 13 | 47 | 97.9 |
| 6) | Cleveland | 40 | 219 | 28 | 70.0 | 8 | 36 | 90.0 |
| 7) | Arizona | 48 | 263 | 33 | 68.8 | 11 | 44 | 91.7 |
| 8) | San Francisco | 44 | 228 | 30 | 68.2 | 7 | 37 | 84.1 |
| 9) | New Orleans | 53 | 288 | 36 | 67.9 | 12 | 48 | 90.6 |
| 10) | L.A. Rams | 48 | 250 | 31 | 64.6 | 12 | 43 | 89.6 |
| 11) | Pittsburgh | 45 | 231 | 29 | 64.4 | 10 | 39 | 86.7 |
| 12) | Detroit | 47 | 244 | 30 | 63.8 | 11 | 41 | 87.2 |
| 13) | Philadelphia | 36 | 171 | 22 | 61.1 | 6 | 28 | 77.8 |
| 14) | Miami | 49 | 247 | 29 | 59.2 | 14 | 43 | 87.8 |
| 15t) | Chicago | 39 | 200 | 23 | 59.0 | 13 | 36 | 92.3 |
| 15t) | | 39 | 181 | 23 | 59.0 | 9 | 32 | 82.1 |
| 17) | Buffalo | 53 | 257 | 31 | 58.5 | 14 | 45 | 84.9 |
| 18) | Houston | 38 | 187 | 22 | 57.9 | 12 | 34 | 89.5 |
| 19t) | - | 49 | 240 | 28 | 57.1 | 15 | 43 | 87.8 |
| | Kansas City | 49 | 243 | 28 | 57.1 | 17 | 45 | 91.8 |
| 19t) | L.A. Chargers | 42 | 200 | 24 | 57.1 | 12 | 36 | 85.7 |
| 19t) | Las Vegas | 49 | 249 | 28 | 57.1 | 18 | 46 | 93.9 |
| 23) | Washington | 41 | 192 | 23 | 56.1 | 11 | 34 | 82.9 |
| 24) | Carolina | 45 | 217 | 25 | 55.6 | 15 | 40 | 88.9 |
| 25) | Baltimore | 40 | 185 | 22 | 55.0 | 10 | 32 | 80.0 |
| 26) | Denver | 33 | 146 | 18 | 54.5 | 8 | 26 | 78.8 |
| 27) | New England | 44 | 194 | 23 | 52.3 | 12 | 35 | 79.5 |
| 28) | Cincinnati | 39 | 172 | 20 | 51.3 | 11 | 31 | 79.5 |
| 29t) | Dallas | 42 | 185 | 21 | 50.0 | 13 | 34 | 81.0 |
| 29t) | N.Y. Giants | 34 | 154 | 17 | 50.0 | 12 | 29 | 85.3 |
| 31) | Atlanta | 47 | 210 | 23 | 48.9 | 18 | 41 | 87.2 |
| 32) | N.Y. Jets | 30 | 112 | 12 | 40.0 | 10 | 22 | 73.3 |

NFL / OPPONENTS/DEFENSE INSIDE THE 20

| | Team | Poss | Pts | TD | TD% | | | Score% |
|------|---------------|------|-----|----|------|----|----|--------|
| 1) | Denver | 49 | 227 | 24 | 49.0 | 21 | 45 | 91.8 |
| 2t) | N.Y. Giants | 46 | 206 | 23 | 50.0 | 17 | 40 | 87.0 |
| 2t) | Washington | 36 | 164 | 18 | 50.0 | 13 | 31 | 86.1 |
| 4t) | Chicago | 44 | 205 | 23 | 52.3 | 16 | 39 | 88.6 |
| 4t) | Minnesota | 44 | 201 | 23 | 52.3 | 14 | 37 | 84.1 |
| 6) | Arizona | 45 | 205 | 24 | 53.3 | 13 | 37 | 82.2 |
| 7) | Pittsburgh | 35 | 157 | 19 | 54.3 | 8 | 27 | 77.1 |
| 8) | San Francisco | 34 | 172 | 19 | 55.9 | 13 | 32 | 94.1 |
| 9) | N.Y. Jets | 52 | 239 | 30 | 57.7 | 10 | 40 | 76.9 |
| 10) | Miami | 38 | 171 | 22 | 57.9 | 6 | 28 | 73.7 |
| 11) | L.A. Chargers | 44 | 219 | 26 | 59.1 | 14 | 40 | 90.9 |
| 12) | L.A. Rams | 37 | 177 | 22 | 59.5 | 8 | 30 | 81.1 |
| 13) | Jacksonville | 48 | 239 | 29 | 60.4 | 13 | 42 | 87.5 |
| 14) | Cleveland | 49 | 246 | 30 | 61.2 | 12 | 42 | 85.7 |
| 15t) | Carolina | 47 | 249 | 29 | 61.7 | 16 | 45 | 95.7 |
| 15t) | Dallas | 47 | 238 | 29 | 61.7 | 12 | 41 | 87.2 |
| 17) | Baltimore | 34 | 174 | 21 | 61.8 | 9 | 30 | 88.2 |
| 18) | Tampa Bay | 42 | 207 | 26 | 61.9 | 9 | 35 | 83.3 |
| 19) | Houston | 50 | 252 | 31 | 62.0 | 12 | 43 | 86.0 |
| 20) | Buffalo | 51 | 262 | 32 | 62.7 | 12 | 44 | 86.3 |
| 21) | Indianapolis | 43 | 215 | 27 | 62.8 | 8 | 35 | 81.4 |
| 22) | New England | 38 | 200 | 24 | 63.2 | 11 | 35 | 92.1 |
| 23) | Cincinnati | 49 | 259 | 31 | 63.3 | 15 | 46 | 93.9 |
| 24) | Seattle | 48 | 234 | 31 | 64.6 | 8 | 39 | 81.3 |
| 25) | Las Vegas | 55 | 293 | 36 | 65.5 | 15 | 51 | 92.7 |
| 26t) | New Orleans | 36 | 188 | 24 | 66.7 | 7 | 31 | 86.1 |
| 26t) | Philadelphia | 39 | 197 | 26 | 66.7 | 6 | 32 | 82.1 |
| 28) | Green Bay | 40 | 228 | 27 | 67.5 | 12 | 39 | 97.5 |
| 29) | Atlanta | 44 | 229 | 30 | 68.2 | 7 | 37 | 84.1 |
| 30t) | Detroit | 51 | 271 | 36 | 70.6 | 7 | 43 | 84.3 |
| 30t) | Tennessee | 51 | 276 | 36 | 70.6 | 10 | 46 | 90.2 |
| 32) | Kansas City | 36 | 203 | 27 | 75.0 | 6 | 33 | 91.7 |

 ${\tt AFC}$ / OFFENSE/TEAMS: FIRST DOWNS, THIRD DOWNS, FOURTH DOWNS

| | | FIRST DOWNS | | TH | IRD DO | WNS | FOURTH DOWNS | | | | |
|------|---------------|-------------|------|------|--------|------|--------------|------|------|-----|------|
| Rank | Team | Total | Rush | Pass | Pen | Made | Att | Pct | Made | Att | Pct |
| 1) | Kansas City | 322 | 84 | 212 | 26 | 75 | 154 | 48.7 | 8 | 13 | 61.5 |
| 2) | Buffalo | 313 | 98 | 183 | 32 | 75 | 152 | 49.3 | 5 | 6 | 83.3 |
| 3) | Tennessee | 310 | 109 | 167 | 34 | 63 | 150 | 42.0 | 10 | 14 | 71.4 |
| 4) | L.A. Chargers | 301 | 92 | 182 | 27 | 86 | 193 | 44.6 | 11 | 23 | 47.8 |
| 5) | Indianapolis | 300 | 97 | 172 | 31 | 64 | 163 | 39.3 | 15 | 24 | 62.5 |
| 6) | Las Vegas | 287 | 95 | 165 | 27 | 81 | 162 | 50.0 | 9 | 13 | 69.2 |
| 7) | New England | 280 | 123 | 131 | 26 | 64 | 153 | 41.8 | 9 | 16 | 56.3 |
| 8) | Cleveland | 254 | 99 | 136 | 19 | 62 | 144 | 43.1 | 6 | 18 | 33.3 |
| 9) | Miami | 274 | 74 | 167 | 33 | 63 | 161 | 39.1 | 4 | 5 | 80.0 |
| 10) | Cincinnati | 268 | 71 | 176 | 21 | 66 | 177 | 37.3 | 18 | 25 | 72.0 |
| 11) | Pittsburgh | 266 | 67 | 169 | 30 | 81 | 186 | 43.5 | 7 | 14 | 50.0 |
| 12) | Jacksonville | 261 | 69 | 169 | 23 | 69 | 168 | 41.1 | 6 | 21 | 28.6 |
| 13) | Houston | 255 | 65 | 174 | 16 | 66 | 157 | 42.0 | 7 | 13 | 53.8 |
| 14) | Baltimore | 227 | 108 | 105 | 14 | 68 | 156 | 43.6 | 9 | 14 | 64.3 |
| 15) | Denver | 242 | 73 | 136 | 33 | 62 | 165 | 37.6 | 2 | 12 | 16.7 |
| 16) | N.Y. Jets | 213 | 76 | 110 | 27 | 53 | 161 | 32.9 | 5 | 16 | 31.3 |
| | Totals | 4373 | 1400 | 2554 | 419 | 1098 | 2602 | 42.2 | 131 | 247 | 53.0 |

AFC / DEFENSE/OPPONENTS: FIRST DOWNS, THIRD DOWNS, FOURTH DOWNS

| | | FIRST DOWNS | | TH | IRD DO | WNS | FOURTH DOWNS | | | | |
|------|---------------|-------------|------|------|--------|------|--------------|------|------|-----|------|
| Rank | Team | Total | Rush | Pass | Pen | Made | Att | Pct | Made | Att | Pct |
| 1) | Pittsburgh | 226 | 69 | 134 | 23 | 68 | 183 | 37.2 | 5 | 17 | 29.4 |
| 2) | L.A. Chargers | 256 | 87 | 145 | 24 | 71 | 165 | 43.0 | 4 | 8 | 50.0 |
| 3) | New England | 261 | 98 | 144 | 19 | 61 | 152 | 40.1 | 4 | 11 | 36.4 |
| 4) | Indianapolis | 263 | 83 | 153 | 27 | 69 | 162 | 42.6 | 5 | 9 | 55.6 |
| 5) | Denver | 266 | 89 | 157 | 20 | 71 | 181 | 39.2 | 4 | 10 | 40.0 |
| 6) | Miami | 271 | 97 | 151 | 23 | 52 | 157 | 33.1 | 11 | 23 | 47.8 |
| 7) | Cincinnati | 284 | 94 | 167 | 23 | 72 | 168 | 42.9 | 8 | 12 | 66.7 |
| 8) | Baltimore | 263 | 70 | 167 | 26 | 53 | 148 | 35.8 | 12 | 27 | 44.4 |
| 9) | Kansas City | 286 | 96 | 159 | 31 | 67 | 158 | 42.4 | 12 | 18 | 66.7 |
| 10) | Buffalo | 294 | 106 | 166 | 22 | 63 | 151 | 41.7 | 10 | 17 | 58.8 |
| 11) | Cleveland | 277 | 88 | 171 | 18 | 64 | 148 | 43.2 | 19 | 22 | 86.4 |
| 12) | Tennessee | 311 | 87 | 198 | 26 | 95 | 182 | 52.2 | 13 | 22 | 59.1 |
| 13) | Las Vegas | 312 | 97 | 182 | 33 | 81 | 162 | 50.0 | 12 | 14 | 85.7 |
| 14) | Houston | 315 | 111 | 184 | 20 | 77 | 168 | 45.8 | 9 | 17 | 52.9 |
| 15) | Jacksonville | 317 | 109 | 170 | 38 | 69 | 164 | 42.1 | 9 | 14 | 64.3 |
| 16) | N.Y. Jets | 319 | 81 | 199 | 39 | 76 | 164 | 46.3 | 5 | 10 | 50.0 |
| | Totals | 4521 | 1462 | 2647 | 412 | 1109 | 2613 | 42.4 | 142 | 251 | 56.6 |

NFC / OFFENSE/TEAMS: FIRST DOWNS, THIRD DOWNS, FOURTH DOWNS

| | | F | IRST I | DOWNS | | TH: | IRD DO | WNS | FOU | RTH D | OWNS |
|------|---------------|-------|--------|-------|-----|------|--------|------|------|-------|------|
| Rank | Team | Total | Rush | Pass | Pen | Made | Att | Pct | Made | Att | Pct |
| 1) | Arizona | 320 | 119 | 173 | 28 | 71 | 167 | 42.5 | 12 | 17 | 70.6 |
| 2) | Dallas | 308 | 97 | 190 | 21 | 69 | 170 | 40.6 | 16 | 30 | 53.3 |
| 3) | Seattle | 304 | 88 | 189 | 27 | 59 | 148 | 39.9 | 7 | 13 | 53.8 |
| 4) | Minnesota | 301 | 114 | 163 | 24 | 63 | 148 | 42.6 | 10 | 17 | 58.8 |
| 5) | New Orleans | 296 | 114 | 164 | 18 | 81 | 174 | 46.6 | 8 | 13 | 61.5 |
| 6t) | Atlanta | 295 | 74 | 188 | 33 | 78 | 180 | 43.3 | 12 | 21 | 57.1 |
| 6t) | L.A. Rams | 295 | 108 | 170 | 17 | 81 | 181 | 44.8 | 7 | 13 | 53.8 |
| 8) | Green Bay | 294 | 90 | 181 | 23 | 76 | 153 | 49.7 | 12 | 19 | 63.2 |
| 9) | Detroit | 290 | 72 | 185 | 33 | 66 | 160 | 41.3 | 9 | 17 | 52.9 |
| 10) | San Francisco | 283 | 79 | 177 | 27 | 63 | 158 | 39.9 | 4 | 13 | 30.8 |
| 11t) | Carolina | 279 | 86 | 164 | 29 | 65 | 159 | 40.9 | 10 | 18 | 55.6 |
| 11t) | Tampa Bay | 279 | 66 | 177 | 36 | 69 | 160 | 43.1 | 7 | 12 | 58.3 |
| 13) | Philadelphia | 270 | 93 | 142 | 35 | 64 | 171 | 37.4 | 10 | 27 | 37.0 |
| 14) | Chicago | 263 | 63 | 178 | 22 | 53 | 166 | 31.9 | 10 | 20 | 50.0 |
| 15) | Washington | 260 | 86 | 150 | 24 | 65 | 178 | 36.5 | 10 | 15 | 66.7 |
| 16) | N.Y. Giants | 237 | 77 | 139 | 21 | 66 | 170 | 38.8 | 13 | 17 | 76.5 |
| | Totals | 4574 | 1426 | 2730 | 418 | 1089 | 2643 | 41.2 | 157 | 282 | 55.7 |

NFC / DEFENSE/OPPONENTS: FIRST DOWNS, THIRD DOWNS, FOURTH DOWNS

| | | F | FIRST DOWNS | | | TH | IRD DO | WNS | FOURTH DOWNS | | |
|------|---------------|-------|-----------------------|------|------|------|--------|------|--------------|-----|------|
| Rank | Team | Total | Total Rush Pass Pen I | | Made | Att | Pct | Made | Att | Pct | |
| 1) | L.A. Rams | 233 | 77 | 139 | 17 | 57 | 166 | 34.3 | 8 | 20 | 40.0 |
| 2) | Washington | 238 | 77 | 139 | 22 | 65 | 175 | 37.1 | 6 | 19 | 31.6 |
| 3) | New Orleans | 244 | 59 | 143 | 42 | 66 | 171 | 38.6 | 13 | 24 | 54.2 |
| 4) | San Francisco | 255 | 81 | 144 | 30 | 57 | 157 | 36.3 | 8 | 13 | 61.5 |
| 5) | Tampa Bay | 259 | 66 | 172 | 21 | 68 | 166 | 41.0 | 11 | 19 | 57.9 |
| 6) | Chicago | 274 | 87 | 155 | 32 | 67 | 180 | 37.2 | 13 | 20 | 65.0 |
| 7t) | Green Bay | 276 | 94 | 155 | 27 | 58 | 147 | 39.5 | 8 | 15 | 53.3 |
| 7t) | Philadelphia | 276 | 81 | 169 | 26 | 65 | 173 | 37.6 | 6 | 16 | 37.5 |
| 9) | N.Y. Giants | 278 | 84 | 173 | 21 | 68 | 163 | 41.7 | 10 | 16 | 62.5 |
| 10) | Dallas | 285 | 118 | 140 | 27 | 85 | 170 | 50.0 | 8 | 18 | 44.4 |
| 11) | Minnesota | 286 | 93 | 172 | 21 | 57 | 154 | 37.0 | 15 | 22 | 68.2 |
| 12) | Atlanta | 289 | 77 | 186 | 26 | 65 | 161 | 40.4 | 9 | 21 | 42.9 |
| 13) | Arizona | 294 | 95 | 166 | 33 | 66 | 160 | 41.3 | 10 | 16 | 62.5 |
| 14) | Carolina | 300 | 88 | 182 | 30 | 80 | 158 | 50.6 | 4 | 6 | 66.7 |
| 15) | Seattle | 313 | 83 | 208 | 22 | 80 | 172 | 46.5 | 9 | 19 | 47.4 |
| 16) | Detroit | 326 | 104 | 194 | 28 | 74 | 159 | 46.5 | 8 | 14 | 57.1 |
| | Totals | 4426 | 1364 | 2637 | 425 | 1078 | 2632 | 41.0 | 146 | 278 | 52.5 |

NFL / OFFENSE/TEAMS: FIRST DOWNS, THIRD DOWNS, FOURTH DOWNS

| | | FIRST DOWNS | | | TH | IRD DO | WNS | FOURTH DOWNS | | | |
|------|---------------|-------------|------|------|-----|--------|------|--------------|------|-----|------|
| Rank | Team | Total | Rush | Pass | Pen | Made | Att | Pct | Made | Att | Pct |
| 1) | Kansas City | 322 | 84 | 212 | 26 | 75 | 154 | 48.7 | 8 | 13 | 61.5 |
| 2) | Arizona | 320 | 119 | 173 | 28 | 71 | 167 | 42.5 | 12 | 17 | 70.6 |
| 3) | Buffalo | 313 | 98 | 183 | 32 | 75 | 152 | 49.3 | 5 | 6 | 83.3 |
| 4) | Tennessee | 310 | 109 | 167 | 34 | 63 | 150 | 42.0 | 10 | 14 | 71.4 |
| 5) | Dallas | 308 | 97 | 190 | 21 | 69 | 170 | 40.6 | 16 | 30 | 53.3 |
| 6) | Seattle | 304 | 88 | 189 | 27 | 59 | 148 | 39.9 | 7 | 13 | 53.8 |
| 7t) | L.A. Chargers | 301 | 92 | 182 | 27 | 86 | 193 | 44.6 | 11 | 23 | 47.8 |
| 7t) | Minnesota | 301 | 114 | 163 | 24 | 63 | 148 | 42.6 | 10 | 17 | 58.8 |
| 9) | Indianapolis | 300 | 97 | 172 | 31 | 64 | 163 | 39.3 | 15 | 24 | 62.5 |
| 10) | New Orleans | 296 | 114 | 164 | 18 | 81 | 174 | 46.6 | 8 | 13 | 61.5 |
| 11t) | Atlanta | 295 | 74 | 188 | 33 | 78 | 180 | 43.3 | 12 | 21 | 57.1 |
| 11t) | L.A. Rams | 295 | 108 | 170 | 17 | 81 | 181 | 44.8 | 7 | 13 | 53.8 |
| 13) | Green Bay | 294 | 90 | 181 | 23 | 76 | 153 | 49.7 | 12 | 19 | 63.2 |
| 14) | Detroit | 290 | 72 | 185 | 33 | 66 | 160 | 41.3 | 9 | 17 | 52.9 |
| 15) | Las Vegas | 287 | 95 | 165 | 27 | 81 | 162 | 50.0 | 9 | 13 | 69.2 |
| 16) | San Francisco | 283 | 79 | 177 | 27 | 63 | 158 | 39.9 | 4 | 13 | 30.8 |
| 17) | New England | 280 | 123 | 131 | 26 | 64 | 153 | 41.8 | 9 | 16 | 56.3 |
| 18t) | Carolina | 279 | 86 | 164 | 29 | 65 | 159 | 40.9 | 10 | 18 | 55.6 |
| 18t) | Tampa Bay | 279 | 66 | 177 | 36 | 69 | 160 | 43.1 | 7 | 12 | 58.3 |
| 20) | Cleveland | 254 | 99 | 136 | 19 | 62 | 144 | 43.1 | 6 | 18 | 33.3 |
| 21) | Miami | 274 | 74 | 167 | 33 | 63 | 161 | 39.1 | 4 | 5 | 80.0 |
| 22) | Philadelphia | 270 | 93 | 142 | 35 | 64 | 171 | 37.4 | 10 | 27 | 37.0 |
| 23) | Cincinnati | 268 | 71 | 176 | 21 | 66 | 177 | 37.3 | 18 | 25 | 72.0 |
| 24) | Pittsburgh | 266 | 67 | 169 | 30 | 81 | 186 | 43.5 | 7 | 14 | 50.0 |
| 25) | Chicago | 263 | 63 | 178 | 22 | 53 | 166 | 31.9 | 10 | 20 | 50.0 |
| 26) | Jacksonville | 261 | 69 | 169 | 23 | 69 | 168 | 41.1 | 6 | 21 | 28.6 |
| 27) | Washington | 260 | 86 | 150 | 24 | 65 | 178 | 36.5 | 10 | 15 | 66.7 |
| 28) | Houston | 255 | 65 | 174 | 16 | 66 | 157 | 42.0 | 7 | 13 | 53.8 |
| 29) | Baltimore | 227 | 108 | 105 | 14 | 68 | 156 | 43.6 | 9 | 14 | 64.3 |
| 30) | Denver | 242 | 73 | 136 | 33 | 62 | 165 | 37.6 | 2 | 12 | 16.7 |
| 31) | N.Y. Giants | 237 | 77 | 139 | 21 | 66 | 170 | 38.8 | 13 | 17 | 76.5 |
| 32) | N.Y. Jets | 213 | 76 | 110 | 27 | 53 | 161 | 32.9 | 5 | 16 | 31.3 |
| | Totals | 8947 | 2826 | 5284 | 837 | 2187 | 5245 | 41.7 | 288 | 529 | 54.4 |

NFL / DEFENSE/OPPONENTS: FIRST DOWNS, THIRD DOWNS, FOURTH DOWNS

| | | FIRST DOWNS | | | TH | CRD DO | WNS | FOU | FOURTH DOWNS | | |
|------|---------------|-------------|------|------|-----|--------|------|------|--------------|-----|------|
| Rank | Team | Total | Rush | Pass | Pen | Made | Att | Pct | Made | Att | Pct |
| 1) | Pittsburgh | 226 | 69 | 134 | 23 | 68 | 183 | 37.2 | 5 | 17 | 29.4 |
| 2) | L.A. Rams | 233 | 77 | 139 | 17 | 57 | 166 | 34.3 | 8 | 20 | 40.0 |
| 3) | Washington | 238 | 77 | 139 | 22 | 65 | 175 | 37.1 | 6 | 19 | 31.6 |
| 4) | New Orleans | 244 | 59 | 143 | 42 | 66 | 171 | 38.6 | 13 | 24 | 54.2 |
| 5) | San Francisco | 255 | 81 | 144 | 30 | 57 | 157 | 36.3 | 8 | 13 | 61.5 |
| 6) | L.A. Chargers | 256 | 87 | 145 | 24 | 71 | 165 | 43.0 | 4 | 8 | 50.0 |
| 7) | Tampa Bay | 259 | 66 | 172 | 21 | 68 | 166 | 41.0 | 11 | 19 | 57.9 |
| 8) | New England | 261 | 98 | 144 | 19 | 61 | 152 | 40.1 | 4 | 11 | 36.4 |
| 9) | Indianapolis | 263 | 83 | 153 | 27 | 69 | 162 | 42.6 | 5 | 9 | 55.6 |
| 10) | Denver | 266 | 89 | 157 | 20 | 71 | 181 | 39.2 | 4 | 10 | 40.0 |
| 11) | Miami | 271 | 97 | 151 | 23 | 52 | 157 | 33.1 | 11 | 23 | 47.8 |
| 12) | Chicago | 274 | 87 | 155 | 32 | 67 | 180 | 37.2 | 13 | 20 | 65.0 |
| 13t) | Green Bay | 276 | 94 | 155 | 27 | 58 | 147 | 39.5 | 8 | 15 | 53.3 |
| 13t) | Philadelphia | 276 | 81 | 169 | 26 | 65 | 173 | 37.6 | 6 | 16 | 37.5 |
| 15) | N.Y. Giants | 278 | 84 | 173 | 21 | 68 | 163 | 41.7 | 10 | 16 | 62.5 |
| 16) | Cincinnati | 284 | 94 | 167 | 23 | 72 | 168 | 42.9 | 8 | 12 | 66.7 |
| 17) | Baltimore | 263 | 70 | 167 | 26 | 53 | 148 | 35.8 | 12 | 27 | 44.4 |
| 18) | Dallas | 285 | 118 | 140 | 27 | 85 | 170 | 50.0 | 8 | 18 | 44.4 |
| 19t) | Kansas City | 286 | 96 | 159 | 31 | 67 | 158 | 42.4 | 12 | 18 | 66.7 |
| 19t) | Minnesota | 286 | 93 | 172 | 21 | 57 | 154 | 37.0 | 15 | 22 | 68.2 |
| 21) | Atlanta | 289 | 77 | 186 | 26 | 65 | 161 | 40.4 | 9 | 21 | 42.9 |
| 22t) | Buffalo | 294 | 106 | 166 | 22 | 63 | 151 | 41.7 | 10 | 17 | 58.8 |
| 22t) | Arizona | 294 | 95 | 166 | 33 | 66 | 160 | 41.3 | 10 | 16 | 62.5 |
| 24) | Carolina | 300 | 88 | 182 | 30 | 80 | 158 | 50.6 | 4 | 6 | 66.7 |
| 25) | Cleveland | 277 | 88 | 171 | 18 | 64 | 148 | 43.2 | 19 | 22 | 86.4 |
| 26) | Tennessee | 311 | 87 | 198 | 26 | 95 | 182 | 52.2 | 13 | 22 | 59.1 |
| 27) | Las Vegas | 312 | 97 | 182 | 33 | 81 | 162 | 50.0 | 12 | 14 | 85.7 |
| 28) | Seattle | 313 | 83 | 208 | 22 | 80 | 172 | 46.5 | 9 | 19 | 47.4 |
| 29) | Houston | 315 | 111 | 184 | 20 | 77 | 168 | 45.8 | 9 | 17 | 52.9 |
| 30) | Jacksonville | 317 | 109 | 170 | 38 | 69 | 164 | 42.1 | 9 | 14 | 64.3 |
| 31) | N.Y. Jets | 319 | 81 | 199 | 39 | 76 | 164 | 46.3 | 5 | 10 | 50.0 |
| 32) | Detroit | 326 | 104 | 194 | 28 | 74 | 159 | 46.5 | 8 | 14 | 57.1 |
| | Totals | 8947 | 2826 | 5284 | 837 | 2187 | 5245 | 41.7 | 288 | 529 | 54.4 |

AFC / FIRST-DOWN PLAYS BY TEAMS

| Rank | Team | Yds/Play | Plays | Yards |
|------|---------------|----------|-------|-------|
| 1) | Cleveland | 6.44 | 342 | 2201 |
| 2) | Tennessee | 6.38 | 392 | 2501 |
| 3) | Kansas City | 6.19 | 396 | 2450 |
| 4) | Houston | 6.18 | 345 | 2133 |
| 5) | Buffalo | 6.17 | 398 | 2456 |
| 6) | Jacksonville | 5.81 | 367 | 2131 |
| 7) | Miami | 5.80 | 376 | 2181 |
| 8) | Indianapolis | 5.59 | 386 | 2156 |
| 9) | Baltimore | 5.28 | 318 | 1680 |
| 10) | New England | 5.01 | 368 | 1843 |
| 11) | Las Vegas | 4.91 | 378 | 1857 |
| 12) | N.Y. Jets | 4.89 | 329 | 1609 |
| 13) | Pittsburgh | 4.86 | 369 | 1793 |
| 14) | Denver | 4.81 | 359 | 1727 |
| 15) | L.A. Chargers | 4.77 | 405 | 1931 |
| 16) | Cincinnati | 4.23 | 379 | 1603 |
| | TOTAL | 5.46 | 5907 | 32252 |

AFC / FIRST-DOWN PLAYS BY OPPONENTS

| Rank | Team | Yds/Play | Plays | Yards |
|------|---------------|----------|-------|-------|
| 1) | Pittsburgh | 4.67 | 347 | 1619 |
| 2) | Las Vegas | 4.92 | 384 | 1890 |
| 3) | Indianapolis | 5.07 | 357 | 1810 |
| 4) | Kansas City | 5.07 | 378 | 1918 |
| 5) | Baltimore | 5.16 | 352 | 1816 |
| 6) | Denver | 5.18 | 383 | 1984 |
| 7) | Cleveland | 5.39 | 357 | 1924 |
| 8) | L.A. Chargers | 5.40 | 355 | 1916 |
| 9) | Tennessee | 5.76 | 393 | 2262 |
| 10) | Cincinnati | 5.77 | 384 | 2215 |
| 11) | New England | 5.87 | 353 | 2073 |
| 12) | N.Y. Jets | 5.99 | 409 | 2451 |
| 13) | Buffalo | 6.19 | 384 | 2377 |
| 14) | Houston | 6.25 | 404 | 2527 |
| 15) | Miami | 6.34 | 374 | 2372 |
| 16) | Jacksonville | 6.56 | 406 | 2664 |
| | TOTAL | 5.62 | 6020 | 33818 |

NFC / FIRST-DOWN PLAYS BY TEAMS Rank Team Yds/Play Plays Yards

| Rank | Team | Yds/Play | Plays | Yards |
|------|---------------|----------|-------|-------|
| 1) | Minnesota | 6.73 | 391 | 2633 |
| 2) | Seattle | 6.13 | 395 | 2423 |
| 3) | L.A. Rams | 6.12 | 404 | 2471 |
| 4) | New Orleans | 6.02 | 387 | 2329 |
| 5) | Green Bay | 6.01 | 371 | 2231 |
| 6) | Arizona | 5.93 | 413 | 2451 |
| 7) | Atlanta | 5.82 | 393 | 2286 |
| 8) | Detroit | 5.75 | 377 | 2166 |
| 9) | Carolina | 5.65 | 362 | 2044 |
| 10) | San Francisco | 5.56 | 383 | 2129 |
| 11) | Dallas | 5.46 | 411 | 2246 |
| 12) | Chicago | 5.45 | 368 | 2005 |
| 13) | Tampa Bay | 5.35 | 367 | 1964 |
| 14) | N.Y. Giants | 5.05 | 347 | 1752 |
| 15) | Washington | 4.96 | 374 | 1854 |
| 16) | Philadelphia | 4.75 | 373 | 1773 |
| | TOTAL | 5.68 | 6116 | 34757 |

| NFC | / FIRST-DOWN PLAYS BY | OPPONENTS | | |
|-----|-----------------------|-----------|-------|-------|
| Ran | k Team | Yds/Play | Plays | Yards |
| 1) | L.A. Rams | 4.95 | 355 | 1757 |
| 2) | N.Y. Giants | 5.00 | 374 | 1870 |
| 3) | New Orleans | 5.01 | 335 | 1679 |
| 4) | Tampa Bay | 5.19 | 369 | 1916 |
| 5) | Chicago | 5.28 | 381 | 2011 |
| 6) | Arizona | 5.30 | 389 | 2060 |
| 7) | San Francisco | 5.32 | 363 | 1930 |
| 8) | Carolina | 5.53 | 382 | 2111 |
| 9) | Seattle | 5.53 | 415 | 2297 |
| 10) | Philadelphia | 5.62 | 385 | 2162 |
| 11) | Washington | 5.62 | 354 | 1989 |
| 12) | Atlanta | 5.73 | 381 | 2182 |
| 13) | Minnesota | 5.77 | 380 | 2194 |
| 14) | Dallas | 5.82 | 378 | 2200 |
| 15) | Green Bay | 5.99 | 358 | 2144 |
| 16) | Detroit | 6.66 | 404 | 2689 |
| · | TOTAL | 5.53 | 6003 | 33191 |

NFL / FIRST-DOWN PLAYS BY TEAMS

| Rank | Team | Yds/Play | Plays | Yards |
|------|---------------|----------|--------------|-------|
| 1) | Minnesota | 6.73 | 3 9 1 | 2633 |
| 2) | Cleveland | 6.44 | 342 | 2201 |
| 3) | Tennessee | 6.38 | 392 | 2501 |
| 4) | Kansas City | 6.19 | 396 | 2450 |
| 5) | Houston | 6.18 | 345 | 2133 |
| 6) | Buffalo | 6.17 | 398 | 2456 |
| 7) | Seattle | 6.13 | 395 | 2423 |
| 8) | L.A. Rams | 6.12 | 404 | 2471 |
| 9) | New Orleans | 6.02 | 387 | 2329 |
| 10) | Green Bay | 6.01 | 371 | 2231 |
| 11) | Arizona | 5.93 | 413 | 2451 |
| 12) | Atlanta | 5.82 | 393 | 2286 |
| 13) | Jacksonville | 5.81 | 367 | 2131 |
| 14) | Miami | 5.80 | 376 | 2181 |
| 15) | Detroit | 5.75 | 377 | 2166 |
| 16) | Carolina | 5.65 | 362 | 2044 |
| 17) | Indianapolis | 5.59 | 386 | 2156 |
| 18) | San Francisco | 5.56 | 383 | 2129 |
| 19) | Dallas | 5.46 | 411 | 2246 |
| 20) | Chicago | 5.45 | 368 | 2005 |
| 21) | Tampa Bay | 5.35 | 367 | 1964 |
| 22) | Baltimore | 5.28 | 318 | 1680 |
| 23) | N.Y. Giants | 5.05 | 347 | 1752 |
| 24) | New England | 5.01 | 368 | 1843 |
| 25) | Washington | 4.96 | 374 | 1854 |
| 26) | Las Vegas | 4.91 | 378 | 1857 |
| 27) | N.Y. Jets | 4.89 | 329 | 1609 |
| 28) | Pittsburgh | 4.86 | 369 | 1793 |
| 29) | Denver | 4.81 | 359 | 1727 |
| 30) | L.A. Chargers | 4.77 | 405 | 1931 |
| 31) | Philadelphia | 4.75 | 373 | 1773 |
| 32) | Cincinnati | 4.23 | 379 | 1603 |
| | TOTAL | 5.57 | 12023 | 67009 |

NFL / FIRST-DOWN PLAYS BY OPPONENTS

| Rank | Team | Yds/Play | Plays | Yards |
|------|---------------|----------|-------|-------|
| 1) | Pittsburgh | 4.67 | 347 | 1619 |
| 2) | Las Vegas | 4.92 | 384 | 1890 |
| 3) | L.A. Rams | 4.95 | 355 | 1757 |
| 4) | N.Y. Giants | 5.00 | 374 | 1870 |
| 5) | New Orleans | 5.01 | 335 | 1679 |
| 6) | Indianapolis | 5.07 | 357 | 1810 |
| 7) | Kansas City | 5.07 | 378 | 1918 |
| 8) | Baltimore | 5.16 | 352 | 1816 |
| 9) | Denver | 5.18 | 383 | 1984 |
| 10) | Tampa Bay | 5.19 | 369 | 1916 |
| 11) | Chicago | 5.28 | 381 | 2011 |
| 12) | Arizona | 5.30 | 389 | 2060 |
| 13) | San Francisco | 5.32 | 363 | 1930 |
| 14) | Cleveland | 5.39 | 357 | 1924 |
| 15) | L.A. Chargers | 5.40 | 355 | 1916 |
| 16) | Carolina | 5.53 | 382 | 2111 |
| 17) | Seattle | 5.53 | 415 | 2297 |
| 18) | Philadelphia | 5.62 | 385 | 2162 |
| 19) | Washington | 5.62 | 354 | 1989 |
| 20) | Atlanta | 5.73 | 381 | 2182 |
| 21) | Tennessee | 5.76 | 393 | 2262 |
| 22) | Cincinnati | 5.77 | 384 | 2215 |
| 23) | Minnesota | 5.77 | 380 | 2194 |
| 24) | Dallas | 5.82 | 378 | 2200 |
| 25) | New England | 5.87 | 353 | 2073 |
| 26) | Green Bay | 5.99 | 358 | 2144 |
| 27) | N.Y. Jets | 5.99 | 409 | 2451 |
| 28) | Buffalo | 6.19 | 384 | 2377 |
| 29) | Houston | 6.25 | 404 | 2527 |
| 30) | Miami | 6.34 | 374 | 2372 |
| 31) | Jacksonville | 6.56 | 406 | 2664 |
| 32) | Detroit | 6.66 | 404 | 2689 |
| | TOTAL | 5.57 | 12023 | 67009 |

AFC / KICKOFFS (Receiving Team)

| Rank | Team | TotKO | AdjKO | TB | TB% | ΕZ | EZ% | OB | I20 | Avg.Start |
|------|---------------|-------|-------|-----|------|-----|------|----|------------|-----------|
| 1) | Baltimore | 51 | 48 | 31 | 64.6 | 37 | 72.5 | 0 | 3 | 27.9 |
| 2) | Cincinnati | 78 | 77 | 48 | 62.3 | 59 | 75.6 | 1 | 5 | 27.1 |
| 3) | Indianapolis | 68 | 65 | 30 | 46.2 | 53 | 77.9 | 0 | 3 | 26.7 |
| 4) | Buffalo | 69 | 59 | 32 | 54.2 | 49 | 71.0 | 0 | 5 | 26.7 |
| 5) | Cleveland | 68 | 64 | 39 | 60.9 | 46 | 67.6 | 0 | 5 | 25.9 |
| 6) | Kansas City | 65 | 60 | 45 | 75.0 | 53 | 81.5 | 0 | 5 | 25.4 |
| 7) | Tennessee | 70 | 69 | 40 | 58.0 | 45 | 64.3 | 0 | 8 | 25.4 |
| 8) | New England | 65 | 64 | 39 | 60.9 | 55 | 84.6 | 1 | 7 | 25.0 |
| 9) | Las Vegas | 81 | 78 | 58 | 74.4 | 65 | 80.2 | 1 | 6 | 25.0 |
| 10) | Pittsburgh | 56 | 53 | 31 | 58.5 | 42 | 75.0 | 0 | 7 | 24.7 |
| 11) | Miami | 52 | 50 | 42 | 84.0 | 45 | 86.5 | 0 | 2 | 24.7 |
| 12) | N.Y. Jets | 82 | 80 | 46 | 57.5 | 60 | 73.2 | 1 | 14 | 24.7 |
| 13) | Jacksonville | 80 | 77 | 58 | 75.3 | 65 | 81.3 | 0 | 6 | 24.6 |
| 14) | Houston | 71 | 69 | 44 | 63.8 | 53 | 74.6 | 1 | 6 | 24.4 |
| 15) | L.A. Chargers | 74 | 74 | 38 | 51.4 | 53 | 71.6 | 1 | 15 | 24.4 |
| 16) | Denver | 79 | 79 | 58 | 73.4 | 69 | 87.3 | 0 | 9 | 23.7 |
| | Totals | 1109 | 1066 | 679 | 63.7 | 849 | 79.6 | 6 | 106 | 25.3 |

AFC / KICKOFFS (Kicking Team)

| Rank | Team | TotKO | AdjKO | TB | TB% | EZ | EZ% | OB | I20 | Avg.Start |
|------|---------------|-------|-------|-----|------|-----|------|----|------------|-----------|
| 1) | Buffalo | 76 | 76 | 50 | 65.8 | 56 | 73.7 | 0 | 11 | 23.6 |
| 2) | New England | 62 | 61 | 36 | 59.0 | 46 | 74.2 | 0 | 7 | 23.9 |
| 3) | Miami | 75 | 71 | 51 | 71.8 | 61 | 81.3 | 1 | 9 | 24.0 |
| 4) | Baltimore | 68 | 68 | 46 | 67.6 | 54 | 79.4 | 0 | 9 | 24.3 |
| 5) | Houston | 68 | 66 | 36 | 54.5 | 46 | 67.6 | 0 | 6 | 24.4 |
| 6) | Pittsburgh | 73 | 73 | 41 | 56.2 | 55 | 75.3 | 1 | 10 | 24.8 |
| 7) | Tennessee | 76 | 72 | 47 | 65.3 | 56 | 73.7 | 0 | 7 | 24.9 |
| 8) | Las Vegas | 76 | 74 | 45 | 60.8 | 60 | 78.9 | 0 | 8 | 24.9 |
| 9) | Indianapolis | 80 | 78 | 40 | 51.3 | 55 | 68.8 | 0 | 10 | 25.2 |
| 10) | N.Y. Jets | 49 | 48 | 29 | 60.4 | 38 | 77.6 | 0 | 4 | 25.4 |
| 11) | Cincinnati | 60 | 59 | 43 | 72.9 | 48 | 80.0 | 1 | 3 | 25.6 |
| 12) | Jacksonville | 62 | 58 | 34 | 58.6 | 42 | 67.7 | 2 | 5 | 25.7 |
| 13) | Kansas City | 81 | 81 | 59 | 72.8 | 67 | 82.7 | 2 | 4 | 26.2 |
| 14) | Denver | 63 | 59 | 45 | 76.3 | 53 | 84.1 | 0 | 5 | 26.3 |
| 15) | L.A. Chargers | 66 | 62 | 42 | 67.7 | 54 | 81.8 | 0 | 3 | 26.3 |
| 16) | Cleveland | 64 | 64 | 34 | 53.1 | 45 | 70.3 | 1 | 3 | 27.2 |
| | Totals | 1099 | 1070 | 678 | 63.4 | 836 | 78.1 | 8 | 104 | 25.1 |

Note: Average team drive start DOES NOT include onside kicks or kickoffs at the end of a half unless either kickoff is returned for a touchdown. All other kickoffs (returned kickoffs, fair catches, touchback and kickoffs out of bounds) are included. Kickoffs resulting in the kicking team retaining possession are not included.

NFC / KICKOFFS (Receiving Team)

| Rank | Team | TotKO | AdjKO | TB | TB% | ΕZ | EZ% | ОВ | 120 | Avg.Start |
|------|---------------|-------|-------|-----|------|-----|------|----|-----|-----------|
| 1) | Chicago | 70 | 69 | 28 | 40.6 | 50 | 71.4 | 1 | 10 | 26.8 |
| 2) | New Orleans | 63 | 62 | 35 | 56.5 | 49 | 77.8 | 1 | 4 | 25.8 |
| 3) | Dallas | 79 | 78 | 50 | 64.1 | 65 | 82.3 | 0 | 8 | 25.8 |
| 4) | Seattle | 73 | 68 | 43 | 63.2 | 52 | 71.2 | 0 | 6 | 25.6 |
| 5) | Green Bay | 69 | 62 | 37 | 59.7 | 42 | 60.9 | 2 | 2 | 25.6 |
| 6) | Carolina | 73 | 69 | 47 | 68.1 | 61 | 83.6 | 1 | 8 | 25.5 |
| 7) | L.A. Rams | 54 | 52 | 34 | 65.4 | 40 | 74.1 | 1 | 2 | 25.3 |
| 8) | Tampa Bay | 65 | 62 | 45 | 72.6 | 53 | 81.5 | 0 | 3 | 25.3 |
| 9) | Minnesota | 81 | 80 | 52 | 65.0 | 61 | 75.3 | 1 | 3 | 25.2 |
| 10) | Detroit | 77 | 76 | 51 | 67.1 | 67 | 87.0 | 0 | 5 | 25.1 |
| 11) | N.Y. Giants | 69 | 66 | 40 | 60.6 | 52 | 75.4 | 1 | 5 | 25.0 |
| 12) | San Francisco | 70 | 69 | 50 | 72.5 | 56 | 80.0 | 0 | 5 | 24.7 |
| 13) | Washington | 65 | 65 | 38 | 58.5 | 44 | 67.7 | 0 | 9 | 24.6 |
| 14) | Philadelphia | 73 | 70 | 46 | 65.7 | 53 | 72.6 | 1 | 7 | 24.6 |
| 15) | Arizona | 64 | 64 | 43 | 67.2 | 53 | 82.8 | 0 | 5 | 24.6 |
| 16) | Atlanta | 66 | 61 | 43 | 70.5 | 52 | 78.8 | 0 | 8 | 23.8 |
| | Totals | 1111 | 1073 | 682 | 63.6 | 850 | 79.2 | 9 | 90 | 25.2 |

NFC / KICKOFFS (Kicking Team)

| Rank | Team | TotKO | AdjKO | TB | TB% | ΕZ | EZ% | OB | I20 | Avg.Start |
|------|---------------|-------|-------|-----|------|-----|------|----|------------|-----------|
| 1) | Arizona | 74 | 69 | 38 | 55.1 | 54 | 73.0 | 1 | 13 | 23.5 |
| 2) | New Orleans | 75 | 69 | 52 | 75.4 | 63 | 84.0 | 1 | 10 | 23.6 |
| 3) | Carolina | 70 | 67 | 61 | 91.0 | 65 | 92.9 | 0 | 2 | 24.5 |
| 4) | Seattle | 77 | 72 | 43 | 59.7 | 57 | 74.0 | 0 | 11 | 24.5 |
| 5) | Chicago | 66 | 62 | 32 | 51.6 | 41 | 62.1 | 0 | 8 | 24.7 |
| 6) | Detroit | 64 | 63 | 21 | 33.3 | 36 | 56.3 | 2 | 11 | 25.0 |
| 7) | Atlanta | 77 | 73 | 37 | 50.7 | 59 | 76.6 | 1 | 7 | 25.4 |
| 8) | Philadelphia | 62 | 59 | 35 | 59.3 | 46 | 74.2 | 0 | 2 | 25.5 |
| 9) | Dallas | 71 | 67 | 46 | 68.7 | 54 | 76.1 | 0 | 0 | 25.7 |
| 10) | Green Bay | 80 | 78 | 46 | 59.0 | 65 | 81.3 | 0 | 6 | 25.9 |
| 11) | Washington | 65 | 62 | 55 | 88.7 | 57 | 87.7 | 0 | 2 | 25.9 |
| 12) | San Francisco | 65 | 60 | 35 | 58.3 | 49 | 75.4 | 0 | 4 | 25.9 |
| 13) | L.A. Rams | 68 | 68 | 45 | 66.2 | 57 | 83.8 | 1 | 5 | 26.4 |
| 14) | Minnesota | 66 | 62 | 44 | 71.0 | 49 | 74.2 | 0 | 4 | 26.5 |
| 15) | Tampa Bay | 79 | 78 | 67 | 85.9 | 75 | 94.9 | 1 | 1 | 26.7 |
| 16) | N.Y. Giants | 62 | 60 | 26 | 43.3 | 36 | 58.1 | 0 | 6 | 26.9 |
| | Totals | 1121 | 1069 | 683 | 63.9 | 863 | 80.7 | 7 | 92 | 25.4 |

Note: Average team drive start DOES NOT include onside kicks or kickoffs at the end of a half unless either kickoff is returned for a touchdown. All other kickoffs (returned kickoffs, fair catches, touchback and kickoffs out of bounds) are included. Kickoffs resulting in the kicking team retaining possession are not included.

NFL / KICKOFFS (Receiving Team)

| Rank | Team | TotKO | AdjKO | тв | TB% | EZ | EZ% | ОВ | 120 | Avg.Start |
|------|---------------|-------|-------|-----|-------|-----|------|----|-----|-----------|
| 1) | Baltimore | 51 | 48 | 31 | 64.6 | 37 | 72.5 | 0 | 3 | 27.9 |
| 2) | Cincinnati | 78 | 77 | 48 | 62.3 | 59 | 75.6 | 1 | 5 | 27.1 |
| 3) | Chicago | 70 | 69 | 28 | 40.6 | 50 | 71.4 | 1 | 10 | 26.8 |
| 4) | Indianapolis | 68 | 65 | 30 | 46.2 | 53 | 77.9 | 0 | 3 | 26.7 |
| 5) | Buffalo | 69 | 59 | 32 | 54.2 | 49 | 71.0 | 0 | 5 | 26.7 |
| 6) | Cleveland | 68 | 64 | 39 | 60.9 | 46 | 67.6 | 0 | 5 | 25.9 |
| 7) | New Orleans | 63 | 62 | 35 | 56.5 | 49 | 77.8 | 1 | 4 | 25.8 |
| 8) | Dallas | 79 | 78 | 50 | 64.1 | 65 | 82.3 | 0 | 8 | 25.8 |
| 9) | Seattle | 73 | 68 | 43 | 63.2 | 52 | 71.2 | 0 | 6 | 25.6 |
| 10) | Green Bay | 69 | 62 | 37 | 59.7 | 42 | 60.9 | 2 | 2 | 25.6 |
| 11) | Carolina | 73 | 69 | 47 | 68.1 | 61 | 83.6 | 1 | 8 | 25.5 |
| 12) | Kansas City | 65 | 60 | 45 | 75.0 | 53 | 81.5 | 0 | 5 | 25.4 |
| 13) | Tennessee | 70 | 69 | 40 | 58.0 | 45 | 64.3 | 0 | 8 | 25.4 |
| 14) | L.A. Rams | 54 | 52 | 34 | 65.4 | 40 | 74.1 | 1 | 2 | 25.3 |
| 15) | Tampa Bay | 65 | 62 | 45 | 72.6 | 53 | 81.5 | 0 | 3 | 25.3 |
| 16) | Minnesota | 81 | 80 | 52 | 65.0 | 61 | 75.3 | 1 | 3 | 25.2 |
| 17) | Detroit | 77 | 76 | 51 | 67.1 | 67 | 87.0 | 0 | 5 | 25.1 |
| 18) | New England | 65 | 64 | 39 | 60.9 | 55 | 84.6 | 1 | 7 | 25.0 |
| 19) | Las Vegas | 81 | 78 | 58 | 74.4 | 65 | 80.2 | 1 | 6 | 25.0 |
| 20) | N.Y. Giants | 69 | 66 | 40 | 60.6 | 52 | 75.4 | 1 | 5 | 25.0 |
| 21) | Pittsburgh | 56 | 53 | 31 | 58.5 | 42 | 75.0 | 0 | 7 | 24.7 |
| 22) | San Francisco | 70 | 69 | 50 | 72.5 | 56 | 80.0 | 0 | 5 | 24.7 |
| 23) | Miami | 52 | 50 | 42 | 84.0 | 45 | 86.5 | 0 | 2 | 24.7 |
| 24) | N.Y. Jets | 82 | 80 | 46 | 57.5 | 60 | 73.2 | 1 | 14 | 24.7 |
| 25) | Washington | 65 | 65 | 38 | 58.5 | 44 | 67.7 | 0 | 9 | 24.6 |
| 26) | Philadelphia | 73 | 70 | 46 | 65.7 | 53 | 72.6 | 1 | 7 | 24.6 |
| 27) | Arizona | 64 | 64 | 43 | 67.2 | 53 | 82.8 | 0 | 5 | 24.6 |
| 28) | Jacksonville | 80 | 77 | 58 | 75.3 | 65 | 81.3 | 0 | 6 | 24.6 |
| 29) | Houston | 71 | 69 | 44 | 63.8 | 53 | 74.6 | 1 | 6 | 24.4 |
| 30) | L.A. Chargers | 74 | 74 | 38 | 51.4 | 53 | 71.6 | 1 | 15 | 24.4 |
| 31) | Atlanta | 66 | 61 | 43 | 70.5 | 52 | 78.8 | 0 | 8 | 23.8 |
| 32) | Denver | 79 | 79 | 58 | 73.4 | 69 | 87.3 | 0 | 9 | 23.7 |
| | Totals | 2220 | 21391 | 361 | 63.61 | 699 | 79.4 | 15 | 196 | 25.3 |

Note: Average opponent drive start DOES NOT include onside kicks or kickoffs at the end of a half unless either kickoff is returned for a touchdown. All other kickoffs (returned kickoffs, fair catches, touchback and kickoffs out of bounds) are included. Kickoffs resulting in the kicking team retaining possession are not included.

NFL / KICKOFFS (Kicking Team)

| Rank | Team | TotKO | AdjKO | тв | TB% | EZ | EZ% | ОВ | 120 | Avg.Start |
|------|---------------|-------|-------|-----|-------|------|------|----|-----|-----------|
| 1) | Arizona | 74 | 69 | 38 | 55.1 | 54 | 73.0 | 1 | 13 | 23.5 |
| 2) | New Orleans | 75 | 69 | 52 | 75.4 | 63 | 84.0 | 1 | 10 | 23.6 |
| 3) | Buffalo | 76 | 76 | 50 | 65.8 | 56 | 73.7 | 0 | 11 | 23.6 |
| 4) | New England | 62 | 61 | 36 | 59.0 | 46 | 74.2 | 0 | 7 | 23.9 |
| 5) | Miami | 75 | 71 | 51 | 71.8 | 61 | 81.3 | 1 | 9 | 24.0 |
| 6) | Baltimore | 68 | 68 | 46 | 67.6 | 54 | 79.4 | 0 | 9 | 24.3 |
| 7) | Houston | 68 | 66 | 36 | 54.5 | 46 | 67.6 | 0 | 6 | 24.4 |
| 8) | Carolina | 70 | 67 | 61 | 91.0 | 65 | 92.9 | 0 | 2 | 24.5 |
| 9) | Seattle | 77 | 72 | 43 | 59.7 | 57 | 74.0 | 0 | 11 | 24.5 |
| 10) | Chicago | 66 | 62 | 32 | 51.6 | 41 | 62.1 | 0 | 8 | 24.7 |
| 11) | Pittsburgh | 73 | 73 | 41 | 56.2 | 55 | 75.3 | 1 | 10 | 24.8 |
| 12) | Tennessee | 76 | 72 | 47 | 65.3 | 56 | 73.7 | 0 | 7 | 24.9 |
| 13) | Las Vegas | 76 | 74 | 45 | 60.8 | 60 | 78.9 | 0 | 8 | 24.9 |
| 14) | Detroit | 64 | 63 | 21 | 33.3 | 36 | 56.3 | 2 | 11 | 25.0 |
| 15) | Indianapolis | 80 | 78 | 40 | 51.3 | 55 | 68.8 | 0 | 10 | 25.2 |
| 16) | Atlanta | 77 | 73 | 37 | 50.7 | 59 | 76.6 | 1 | 7 | 25.4 |
| 17) | N.Y. Jets | 49 | 48 | 29 | 60.4 | 38 | 77.6 | 0 | 4 | 25.4 |
| 18) | Philadelphia | 62 | 59 | 35 | 59.3 | 46 | 74.2 | 0 | 2 | 25.5 |
| 19) | Cincinnati | 60 | 59 | 43 | 72.9 | 48 | 80.0 | 1 | 3 | 25.6 |
| 20) | Dallas | 71 | 67 | | 68.7 | 54 | 76.1 | 0 | 0 | 25.7 |
| 21) | Jacksonville | 62 | 58 | 34 | 58.6 | 42 | 67.7 | 2 | 5 | 25.7 |
| 22) | Green Bay | 80 | 78 | 46 | 59.0 | 65 | 81.3 | 0 | 6 | 25.9 |
| 23) | Washington | 65 | 62 | 55 | 88.7 | 57 | 87.7 | 0 | 2 | 25.9 |
| 24) | San Francisco | 65 | 60 | 35 | 58.3 | 49 | 75.4 | 0 | 4 | 25.9 |
| 25) | Kansas City | 81 | 81 | 59 | 72.8 | 67 | 82.7 | 2 | 4 | 26.2 |
| 26) | Denver | 63 | 59 | 45 | 76.3 | 53 | 84.1 | 0 | 5 | 26.3 |
| 27) | L.A. Chargers | 66 | 62 | 42 | 67.7 | 54 | 81.8 | 0 | 3 | 26.3 |
| 28) | L.A. Rams | 68 | 68 | 45 | 66.2 | 57 | 83.8 | 1 | 5 | 26.4 |
| 29) | Minnesota | 66 | 62 | 44 | 71.0 | 49 | 74.2 | 0 | 4 | 26.5 |
| 30) | Tampa Bay | 79 | 78 | 67 | 85.9 | 75 | 94.9 | 1 | 1 | 26.7 |
| 31) | N.Y. Giants | 62 | 60 | 26 | 43.3 | 36 | 58.1 | 0 | 6 | 26.9 |
| 32) | Cleveland | 64 | 64 | 34 | 53.1 | 45 | 70.3 | 1 | 3 | 27.2 |
| | Totals | 2220 | 21391 | 361 | 63.61 | .699 | 79.4 | 15 | 196 | 25.3 |

Note: Average team drive start DOES NOT include onside kicks or kickoffs at the end of a half unless either kickoff is returned for a touchdown. All other kickoffs (returned kickoffs, fair catches, touchback and kickoffs out of bounds) are included. Kickoffs resulting in the kicking team retaining possession are not included.

National Football League / WEEK 14 / THROUGH SUNDAY, DECEMBER 13, 2020 TEAM RANKINGS American Football Conference

| All | er rear | LFOOT | LDail | COLLE | | |
|--------|---------|--------|-------|-------|-------|------|
| | Off | ense | | Det | Eense | |
| | Total | Rush | Pass | Total | Rush | Pass |
| Balt. | 9 | *1 | 15 | 4 | 4 | 5 |
| Buff. | 5 | 11 | 2 | 10 | 7 | 9 |
| Cin. | 15 | 14 | 11 | 11 | 14 | 10 |
| Cleve. | 7 | 3 | 13 | 8 | 3 | 13 |
| Denver | 13 | 6 | 12 | 6 | 13 | 4 |
| Hou. | 8 | 16 | 4 | 15 | 16 | 11 |
| Ind. | 4 | 7 | 5 | 2 | 1 | 6 |
| Jax | 10 | 12 | 9 | 16 | 15 | 14 |
| K.C. | *1 | 9 | *1 | 7 | 12 | 7 |
| L.V. | 6 | 5 | 6 | 12 | 11 | 12 |
| L.AC | : 3 | 8 | 3 | 3 | 8 | 2 |
| Miami | 14 | 13 | 10 | 9 | 9 | 8 |
| N.E. | 12 | 4 | 14 | 5 | 10 | 3 |
| Jets | 16 | 10 | 16 | 14 | 5 | 16 |
| Pitt. | 11 | 15 | 7 | 1 | 2 | 1 |
| Tenn. | 2 | 2 | 8 | 13 | 6 | 15 |
| Na | tional | L Foot | tball | Confe | rence | |

| Na | tiona. | L Foot | :ball | Confe | | |
|--------|--------|--------|------------|-------|------|------|
| | Off | Eense | | Det | | |
| | Total | Rush | Pass | Total | Rush | Pass |
| Ariz. | 2 | 1 | 11 | 8 | 12 | 7 |
| Atl. | 8 | 13 | 2 | 15 | 8 | 15 |
| Car. | 11 | 11 | 9 | 11 | 10 | 12 |
| Chi. | 14 | 15 | 13 | 9 | 11 | 9 |
| Dallas | 6 | 9 | 4 T | 13 | 16 | 5 |
| Det. | 12 | 16 | 4 T | 16 | 15 | 14 |
| G.B. | 1 | 6 | 1 | 6 | 9 | 8 |
| Rams | 3 | 4 | 7 | *1 | 3 | *1 |
| Minn. | 5 | 2 | 10 | 12 | 13 | 13 |
| N.O. | 7 | 3 | 12 | 2 | 2 | 3 |
| Giants | 16 | 8 | 16 | 7 | 5 | 10 |
| Phil. | 13 | 5 | 15 | 10 | 14 | 6 |
| S.F. | 9 | 10 | 8 | 4 | 6 | 4 |
| Sea. | 4 | 7 | 3 | 14 | 4 | 16 |
| T.B. | 10 | 14 | 6 | 5 | *1 | 11 |
| Wash. | 15 | 12 | 14 | 3 | 7 | 2 |

sh. 15 12 14 3 7 2 National Football League

| Offense Defense Total Rush Pass Total Rush | | | | | | | | | | | | | |
|---|-------|------------------|----------------|-------|-----|----|--|--|--|--|--|--|--|
| | Total | Total | Rush | Pass | | | | | | | | | |
| Ariz. | 4 | 4 | 18 | 13 | 18 | 11 | | | | | | | |
| Atl. | 14 | 25 | 6 | 28 | 11 | 30 | | | | | | | |
| Balt. | 21 | *1 | 31 | 10 | 13 | 13 | | | | | | | |
| Buff. | 10 | 22 | 3 | 20 | 19T | 19 | | | | | | | |
| Car. | 19 | 20 | 15 | 21 | 15 | 22 | | | | | | | |
| Chi. | 28 | 28 | 24 | 14 | 17 | 16 | | | | | | | |
| Cin. | 29 | 29 | 23 | 24 | 28 | 21 | | | | | | | |
| Cleve. | 16 | 3 | 27 | 18 | 8 | 26 | | | | | | | |
| Dallas | 11 | 18 | 9Т | 23 | 32 | 6 | | | | | | | |
| Denver | 25 | 13 | 26 | 16 | 27 | 10 | | | | | | | |
| Det. | 20 | 30 | 9т | 29 | 29 | 27 | | | | | | | |
| G.B. | 2 | 10 | 2 | 8 | 12 | 12 | | | | | | | |
| Hou. | 18 | 32 | 5 | 31 | 31 | 23 | | | | | | | |
| Ind. | 9 | 15 | 8 | 6 | 5 | 14 | | | | | | | |
| Jax | 22 | 23 | 20 | 32 | 30 | 28 | | | | | | | |
| K.C. | *1 | 17 | *1 | 17 | 26 | 15 | | | | | | | |
| L.V. | 13 | 12 | 14 | 25 | 25 | 24 | | | | | | | |
| L.AC | 8 | 16 | 4 | 9 | 21 | 7 | | | | | | | |
| Rams | 5 | 8 | 12 | *1 | 3 | *1 | | | | | | | |
| Miami | 27 | 27 | 22 | 19 | 22 | 18 | | | | | | | |
| Minn. | 7 | 6 | 17 | 22 | 19T | 25 | | | | | | | |
| N.E. | 24 | 5 | 29 | 11 | 23 | 8 | | | | | | | |
| N.O. | 12 | 7 | 21 | 2 | 2 | 4 | | | | | | | |
| Giants | 31 | 14 | 30 | 12 | 7 | 17 | | | | | | | |
| Jets | 32 | 21 | 32 | 30 | 14 | 31 | | | | | | | |
| Phil. | 26 | 9 | 28 | 15 | 24 | 9 | | | | | | | |
| Pitt. | 23 | 31 | 16 | 3 | 6 | 2 | | | | | | | |
| S.F. | 15 | 19 | 13 | 5 | 9 | 5 | | | | | | | |
| Sea. | 6 | 11 | 7 | 27 | 4 | 32 | | | | | | | |
| T.B. | 17 | 26 | 11 | 7 | *1 | 20 | | | | | | | |
| Tenn. | 3 | 2 | 19 | 26 | 16 | 29 | | | | | | | |
| Wash. | 30 | 24 | 25 | 4 | 10 | 3 | | | | | | | |
| T * | | ed for aque l | _ | ition | | | | | | | | | |
| | | | - - | | | | | | | | | | |

Team/Offense Rank (Within League)

| BAL | BUF | CIN | CLE | DEN | HOU | IND | JAX | KC | LV | LAC | MIA | NE | NYJ | PIT | TEN | | ARI | ATL | CAR | CHI | DAL | DET | GB | LAR | MIN | NO | NYG | PHI | SF | SEA | TB | WAS |
|-----|-----|-----|-----|-----|-----|-----|-----|-----|----|-----|-----|-----|-----|-----|-----|---------------|-----|-----|-----|-----|-----|-----|----|-----|-----|-----|-----|-----|----|-----|-----|-----|
| 21 | 10 | 29 | 16 | 25 | 18 | 9 | 22 | 1 | 13 | 8 | 27 | 24 | 32 | 23 | 3 | TYds/G | 4 | 14 | 19 | 28 | 11 | 20 | 2 | 5 | 7 | 12 | 31 | 26 | 15 | 6 | 17 | 30 |
| 18 | 8 | 31 | 7 | 24 | 5 | 10 | 20 | 1 | 11 | 23 | 25 | 22 | 32 | 26 | 3 | TYds/P | 12 | 19 | 9 | 28 | 21 | 17 | 2 | 13 | 4 | 15 | 29 | 27 | 16 | 6 | 14 | 30 |
| 1 | 22 | 29 | 3 | 13 | 32 | 15 | 23 | 17 | 12 | 16 | 27 | 5 | 21 | 31 | 2 | RYds/G | 4 | 25 | 20 | 28 | 18 | 30 | 10 | 8 | 6 | 7 | 14 | 9 | 19 | 11 | 26 | 24 |
| 2 | 23 | 29 | 4 | 15 | 26 | 24 | 8 | 11 | 21 | 28 | 32 | 9 | 16 | 31 | 3 | RshAvg | 6 | 30 | 14 | 18 | 20 | 27 | 12 | 17 | 5 | 13 | 10 | 1 | 22 | 7 | 19 | 25 |
| 31 | 3 | 23 | 27 | 26 | 5 | 8 | 20 | 1 | 14 | 4 | 22 | 29 | 32 | 16 | 19 | PsYd/G | 18 | 6 | 15 | 24 | 9t | 9t | 2 | 12 | 17 | 21 | 30 | 28 | 13 | 7 | 11 | 25 |
| 25 | 7 | 29 | 9 | 24 | 3 | 6 | 26 | 1 | 8 | 20 | 19 | 21 | 31 | 23 | 4 | PasAvg | 18 | 16 | 12 | 28 | 22 | 17 | 2 | 10 | 5 | 13 | 30 | 32 | 14 | 11 | 15 | 27 |
| 26 | 9 | 8 | 13 | 32 | 5 | 11 | 25 | 2 | 6 | 10 | 12 | 31 | 27 | 7 | 4 | %HdInt | 17 | 18 | 20 | 23 | 15 | 14 | 1 | 21 | 28 | 3 | 22 | 30 | 29 | 24 | 19 | 16 |
| 26 | 11 | 29 | 10 | 13 | 30 | 4 | 16 | 6 | 8 | 12 | 17 | 24 | 28 | 1 | 9 | Sac/PP | 7 | 20 | 14 | 18 | 19 | 22 | 2 | 5 | 23 | 15 | 31 | 32 | 21 | 27 | 3 | 25 |
| 29 | 3 | 23 | 20 | 30 | 28 | 9 | 26 | 1 | 15 | 7t | 21 | 17 | 32 | 24 | 4 | 1D/Gm | 2 | 11t | 18t | 25 | 5 | 14 | 13 | 11t | 7t | 10 | 31 | 22 | 16 | 6 | 18t | 27 |
| 8 | 3 | 29 | 12 | 27 | 15 | 24 | 19 | 4 | 1 | 7 | 25 | 17 | 31 | 9 | 16 | 3D Eff | 14 | 10 | 20 | 32 | 21 | 18 | 2 | 6 | 13 | 5 | 26 | 28 | 22 | 23 | 11 | 30 |
| 9 | 1 | 4 | 28 | 32 | 19t | 11 | 31 | 12t | 7 | 26 | 2 | 17 | 29 | 24t | 5 | 4D Eff | 6 | 16 | 18 | 24t | 22 | 23 | 10 | 19t | 14 | 12t | 3 | 27 | 30 | 19t | 15 | 8 |
| 20 | 4 | 10 | 30 | 2 | 21 | 19 | 3 | 18 | 7 | 29 | 5 | 1 | 22 | 8 | 16 | PR Avg | 24 | 14 | 28 | 23 | 12 | 11 | 31 | 27 | 32 | 9 | 6 | 13 | 15 | 17 | 25 | 26 |
| 1 | 2 | 7 | 14 | 22 | 26 | 3 | 25 | 5t | 28 | 17 | 31 | 9 | 29 | 11 | 30 | KR Avg | 15 | 27 | 5t | 10 | 4 | 12 | 32 | 23 | 20 | 8 | 18 | 16 | 24 | 13 | 19 | 21 |
| 19 | 1 | 8 | 23 | 10 | 13 | 15 | 7 | 11 | 28 | 21 | 22 | 4 | 20 | 26 | 18 | GPntAv | 29 | 32 | 12 | 16 | 27 | 2 | 24 | 14 | 30 | 31 | 25 | 6 | 9 | 3 | 17 | 5 |
| 6 | 8 | 7 | 28 | 13 | 11 | 19 | 5 | 17 | 16 | 32 | 14 | 1 | 29 | 25 | 20 | NPntAv | 27 | 26 | 21 | 24 | 15 | 2 | 31 | 22 | 30 | 18 | 23 | 9 | 10 | 4 | 12 | 3 |
| 12 | 8 | 30 | 14 | 29 | 23 | 5 | 28 | 2 | 10 | 22 | 15 | 26t | 32 | 11 | 4 | Pts/Gm | 9 | 16 | 19 | 25 | 21 | 18 | 1 | 17 | 13 | 7 | 31 | 26t | 20 | 3 | 6 | 24 |
| 11t | 19t | 18 | 16 | 10 | 17 | 14 | 30 | 9 | 7 | 26t | 6 | 11t | 25 | 5 | 31 | FG% | 23 | 3 | 22 | 11t | 19t | 26t | 1t | 28 | 32 | 21 | 4 | 29 | 15 | 1t | 8 | 24 |

Opponent/Defense Rank (Within League)

| BAL | BUF | CIN | CLE | DEN | HOU | IND | JAX | KC | LV | LAC | MIA | NE | NYJ | PIT | TEN | | ARI | ATL | CAR | CHI | DAL | DET | GB | LAR | MIN | NO | NYG | PHI | SF | SEA | тв | WAS |
|-----|-----|-----|-----|-----|-----|-----|-----|-----|-----|-----|-----|-----|-----|-----|-----|---------------|-----|-----|-----|-----|-----|-----|-----|-----|-----|-----|-----|-----|----|-----|----|-----|
| 10 | 20 | 24 | 18 | 16 | 31 | 6 | 32 | 17 | 25 | 9 | 19 | 11 | 30 | 3 | 26 | TYds/G | 13 | 28 | 21 | 14 | 23 | 29 | 8 | 1 | 22 | 2 | 12 | 15 | 5 | 27 | 7 | 4 |
| 6 | 18 | 27 | 14 | 11 | 30 | 13 | 32 | 16 | 28 | 15 | 23 | 21 | 26 | 2 | 20 | TYds/P | 9 | 31 | 22 | 10 | 25 | 29 | 17 | 1 | 24 | 3 | 12 | 8 | 7 | 19 | 5 | 4 |
| 13 | 19t | 28 | 8 | 27 | 31 | 5 | 30 | 26 | 25 | 21 | 22 | 23 | 14 | 6 | 16 | RYds/G | 18 | 11 | 15 | 17 | 32 | 29 | 12 | 3 | 19t | 2 | 7 | 24 | 9 | 4 | 1 | 10 |
| 19 | 22 | 27 | 10 | 28 | 31 | 3 | 26 | 29 | 30 | 24 | 25 | 16 | 4 | 12 | 14 | RshAvg | 21 | 18 | 20 | 9 | 32 | 17 | 23 | 6 | 15 | 2 | 8 | 13 | 5 | 7 | 1 | 11 |
| 13 | 19 | 21 | 26 | 10 | 23 | 14 | 28 | 15 | 24 | 7 | 18 | 8 | 31 | 2 | 29 | PsYd/G | 11 | 30 | 22 | 16 | 6 | 27 | 12 | 1 | 25 | 4 | 17 | 9 | 5 | 32 | 20 | 3 |
| 4 | 17 | 28 | 16 | 7 | 26 | 18 | 32 | 12 | 24 | 11 | 20 | 25 | 30 | 2 | 22 | PasAvg | 6 | 29 | 21 | 14 | 19 | 31 | 15 | 1 | 27 | 5 | 13 | 8 | 10 | 23 | 9 | 3 |
| 28 | 11 | 21 | 14 | 25 | 32 | 4 | 20 | 5 | 17 | 18 | 3 | 1 | 22 | 2 | 13 | %HdInt | 15 | 24 | 30 | 27 | 29 | 26 | 23 | 8 | 12 | 6 | 16 | 31 | 10 | 19 | 7 | 9 |
| 18 | 13 | 30 | 16 | 9 | 12 | 17 | 29 | 22 | 31 | 21 | 10 | 24 | 26 | 2 | 32 | Sac/PP | 8 | 23 | 28 | 15 | 19 | 27 | 7 | 3 | 25 | 5 | 11 | 1 | 20 | 14 | 6 | 4 |
| 17 | 22t | 16 | 25 | 10 | 29 | 9 | 30 | 19t | 27 | 6 | 11 | 8 | 31 | 1 | 26 | 1D/Gm | 22t | 21 | 24 | 12 | 18 | 32 | 13t | 2 | 19t | 4 | 15 | 13t | 5 | 28 | 7 | 3 |
| 3 | 18 | 22 | 24 | 11 | 25 | 21 | 19 | 20 | 29t | 23 | 1 | 13 | 26 | 7 | 32 | 3D Eff | 16 | 14 | 31 | 8 | 29t | 28 | 12 | 2 | 5 | 10 | 17 | 9 | 4 | 27 | 15 | 6 |
| 8t | 20 | 27t | 32 | 5t | 14 | 17 | 25 | 27t | 31 | 12t | 11 | 3 | 12t | 1 | 21 | 4D Eff | 23t | 7 | 27t | 26 | 8t | 18 | 15 | 5t | 30 | 16 | 23t | 4 | 22 | 10 | 19 | 2 |
| 2 | 21 | 7 | 25 | 19 | 9t | 15 | 9t | 12 | 17 | 31 | 18 | 6 | 27 | 23 | 24 | PR Avg | 22 | 3 | 28 | 29 | 5 | 4 | 32 | 30 | 26 | 1 | 20 | 11 | 13 | 16 | 14 | 8 |
| 15 | 3 | 20 | 27 | 29 | 9 | 13 | 4 | 25 | 23 | 28 | 1 | 11 | 26 | 16 | 12 | KR Avg | 5 | 21 | 7 | 6 | 10 | 8 | 24 | 31 | 19 | 2 | 18 | 17 | 22 | 14 | 32 | 30 |
| 25 | 10 | 26 | 12 | 6 | 9 | 5 | 3 | 24 | 20 | 31 | 13 | 19 | 2 | 17 | 29 | GPntAv | 22 | 21 | 4 | 15 | 23 | 1 | 8 | 30 | 14 | 27 | 28 | 18 | 32 | 11 | 7 | 16 |
| 21 | 6 | 20 | 17 | 7 | 12 | 5 | 1 | 27 | 11 | 29 | 4 | 3 | 8 | 16 | 23 | NPntAv | 18 | 24 | 13 | 14 | 9 | 2 | 25 | 32 | 28 | 10 | 22 | 26 | 31 | 15 | 19 | 30 |
| 4 | 15 | 22 | 24 | 23 | 26 | 12 | 28 | 8 | 30 | 27 | 2 | 7 | 31 | 1 | 21 | Pts/Gm | 13 | 16 | 20 | 9t | 32 | 29 | 17 | 3 | 25 | 5 | 9t | 19 | 14 | 18 | 11 | 6 |
| 2 | 32 | 18t | 15t | 29 | 5 | 8 | 11t | 3 | 30t | 26 | 1 | 13t | 11t | 15t | 27 | FG% | 24t | 10 | 30t | 9 | 21 | 22 | 18t | 17 | 23 | 13t | 20 | 7 | 28 | 6 | 4 | 24t |



FEATURE CLIPS

AMY ADAMS STRUNK BROUGHT HER FATHER'S TEAM BACK TO LIFE

BY BRUCE SCHOENFELD ESPN W NOVEMBER 5, 2018

SHE'S STUCK IN traffic, a side effect of the explosive growth that makes Nashville, Tennessee, an enticing place to own an NFL team. By the time Amy Adams Strunk arrives at Nissan Stadium, it's only an hour before kickoff, so she heads straight to the field.

Right away, it starts. "Miss Amy!"

A ruddy-complexioned man in his 30s, wearing a deep blue Tennessee Titans jersey and a lanyard around his neck, is waving like a traffic cop. One of several dozen season-ticket holders randomly chosen to spend the pregame on the Titans' sideline, he has spotted his team's owner and can't help shouting. It's like he already knew her, he'll say.

That's later, after the selfie with her arm around him and the embrace she gives his wife, two devoted Titans fans she'd never met. From there, she's on to another couple, and a 6-year-old boy she bends down to talk with eye to eye. "We love you," the wife says.

There's a man in the front row of the stands holding a sign claiming he has come all the way from France. She strides over to find out more. "Bonjour," she says. He looks at her with a quizzical expression, like, "Why is this woman talking to me?"

"That's the owner," someone tells him.

His eyes get wide. "Of the team?"

She's at the Titans' bench, visiting with Mike Vrabel, her head coach, when someone on the field shouts her name. It's kicker Ryan Succop, standing at the 50. When Succop pulls her close for a bear hug, she disappears for a moment.

AMY ADAMS STRUNK

From there, Adams Strunk walks toward the sideline to greet the Glazer brothers, Joel and Bryan. They own the Tampa Bay Buccaneers, Tennessee's opponent on this August evening. And it seems that, like most NFL owners, they don't know quite what to make of her.

Really, who can blame them? Owners typically make a fortune, then buy a team. Or else they put in years working in football as the family business, which it has been across generations for Rooneys and Bidwills, Maras and McCaskeys, Browns and DeBartolos, and lately Irsays and Krafts and, indeed, Glazers.

Adams Strunk, instead, spent her early professional years as the owner of a few car dealerships and some oil interests that her father, former owner Bud Adams, had given her. She has a passion for horses and she's quite a tennis player. She has raised two girls and a boy, who seem like admirable people. But she hadn't worked a day in the sport when she gained control of the Titans in 2015.

"They look at me," says Adams Strunk, now 63, "and they're probably thinking, 'What does she know? She doesn't know anything. She doesn't have a business degree. She hasn't been in football. How is she going to make a go of this? We want our partners to have a certain background, and she definitely doesn't have it." She pauses. "I mean, I get that."

Unlike the Glazers, who apprenticed under their father, Malcolm, and inherited the Bucs when he died, Adams Strunk wrested control of this \$2 billion franchise from her sister and brother-in-law because she was determined that it be run well. She did it because she felt obliged to protect the memory of Bud Adams -- even though he hadn't wanted her anywhere near his football team. Since then, the Titans have improved dramatically. From 2-14, they came within a game of the AFC Championship Game last

season. Their ties to Nashville today run deeper than they ever have.

In just three years, Amy Adams Strunk rescued her father's legacy. And she did it by taking almost everything she watched him do as an owner and turning it upside down.

BUD ADAMS ISN'T in the Pro Football Hall of Fame, but he ought to be. When Lamar Hunt couldn't entice anyone to sell him an NFL team and instead started a competing league, Adams was his first call. "I'm in," said Adams, who was in the process of getting rich in oil. That was the AFL, which opened for business in 1960.

Before his Houston Oilers played a game, Adams wooed Billy Cannon, the reigning Heisman Trophy winner and best-known football player in America. After dinner at the family home, Adams sent his wife and three children to bed and got down to bidness. Pouring a drink, he asked Cannon what could convince him to spurn the NFL. "That sure is a nice car out there in the driveway," the halfback drawled. He meant the white Cadillac convertible Bud had given wife Nancy for her birthday just a few days before.

Sure enough, when Nancy came down in the morning to drive the kids to school, the car had vanished. "Billy wanted it," Adams shrugged, displaying in three words both his determination to succeed and his valuation of a woman's worth in the world.

Cannon was named MVP in each of the first two AFL title games. The Oilers, not incidentally, won both.

Those were the only championships they ever won. But the franchise grew exponentially, from a shoestring startup to a valuation of hundreds of millions of dollars. "Amy's daddy was a role model and a wannabe of mine, not just a great owner but a great businessman," says Jerry Jones of the Dallas Cowboys, who used to linger in the hallways outside AFL meetings, hoping to get a word with Adams.

Adams ran his franchise like a quarterback runs a huddle. He demanded to make every decision, not just whom to draft but whether to repair the fax machine. That level of control applied even to his son and heir apparent, Kenneth III. As for his two daughters, he wouldn't let them work for the team. "He thought that women were unable to reach a serious understanding of the game," says Steve Underwood, who worked under Adams as a lawyer and team executive for more than three decades. There was a reason. Adams believed, that every general manager in the NFL was a man. "Women could never be capable of understanding things like sizing up men to be head coaches," is how Underwood characterizes Adams' thinking. "'How could a woman possibly be capable of that?""

That was fine with Amy. "I never saw myself in football," she says, sitting in her office under an oil painting of former Oilers quarterback Dan Pastorini. "It wasn't the life I wanted. My dad could be very charming, and there were times he was a great father. But he was very hard. He wouldn't have brought me along, 'Someday I want you to run the team.' Nooooo. It would have been about control."

As the years passed, Adams found ways to thwart his son's progress. Ken yearned for his approval, but Adams mistrusted most those he knew best. Amy and her sister, Susie, would get on the phone and commiserate. "We'd say, 'Poor Ken.' We were just glad it wasn't us."

Still, Amy wasn't prepared for the call one June morning in 1987. Ken's wife had come through their garage door with the couple's 3-year-old and 7-month-old children and the dog. She found her husband, then 29, in a puddle of blood, a gun beside him. "He was crushed by the pressure," Amy says.

Ken's suicide hit her hard. She plunged into depression, talking about her brother every day for years, obsessing over whether she

AMY ADAMS STRUNK

should have seen the signs. In 1990, she and her husband divorced.

Bud reacted differently. "He shut down," Amy says. "And after Ken died, his obsession with control ramped up."

Amy stepped away. Years passed. She met and married a cattle breeder named Tim Strunk, and gave her daughter and son a half-sister. Life seemed idyllic with Tim and the little ones until the morning in 1997 when he left to take a load of cattle to auction. He was struck by an 18-wheeler three miles from home and died at the scene.

This time, family sustained her. Her sister closed ranks. Her parents did what they could. And she found solace in football, losing herself in the passion of her team. "I was Superfan," she says.

But that was changing, too.

BY 1997, BUD ADAMS had abandoned Houston's decrepit Astrodome and moved the Oilers to Nashville. In his mind, though, the Titans remained the Oilers, with different uniforms and a new stadium just a quick flight away. He made no effort to meet fans or connect with the city. "He didn't want to spend his time doing that," Underwood says. "In his mind, he had people to do that."

That was fine while the Titans were winning. But as their fortunes faded following the Super Bowl season of 1999, what had never been a torrid love affair became a marriage of convenience. As Adams grew older, and then old, he became detached. By the time he died in 2013, the Titans were in disarray. "The team was a mess," Amy says. "My dad's later years, things kind of fell off the wagon."

The Titans hadn't won a playoff game in a decade. The facilities, once state-of-the-art, were showing wear. "Nobody knew what was going on," recalls Phil Bredesen, who helped bring the team to Nashville as the city's mayor and later served as Tennessee's

governor. "There was just a sense of lots of stuff not getting done. The details of that don't leak out, but the effects of it do."

Worse, perhaps, the franchise had lost relevance. Folksy Nashville, with its spicy fried chicken and throwback Grand Ole Opry, had grown into one of America's most enticing destinations. The Predators were the hot ticket, along with the country acts that played Broadway each night. Conventioneers Tourism numbers congregated. soared. The Titans seemed shabby, dated, a vestige of the previous generation. "You'd see more Vols shirts than Titans shirts at Titans games," insists Nathan Followill, drummer for the Nashville-based band Kings of Leon and a seasonticket holder, referencing the state university's Tennessee Volunteers.

"When you have so many years of going downhill, it becomes less and less important to people," Underwood explains. "Amy saw that. She wanted to change direction."

But Amy wasn't in charge. Tommy Smith, Susie's husband, had worked for the team for years. Long before he died in October 2013, Adams had created a trust that allocated a third of his assets to Susie, a third to Amy, a third to his late son's family. Tommy would run the team with the others as silent partners. "We were all on board with it," says Kenneth Adams IV, Ken's son, who also had started working for the Titans.

Following in his father-in-law's footsteps, Tommy was Bud Lite. Ownership meant absolute control. As the losses accumulated during that 2014 season, Amy made suggestions. When they were rebuffed without consideration, she started to wonder if there might be a better way. "We weren't working it out as a family," she says. "It was just another dictatorship."

The team finished 2-14, the worst record in Titans history. "This was our chance to start fixing everything that had gone wrong during my father's last years," Amy says.

AMY ADAMS STRUNK

"Tommy wasn't doing that." The NFL is a league of constant adaptation, she believes. The Titans hadn't adapted. "The offenses, the defenses, the business part of it," she says. "If it ain't broke, sure, don't fix it. But if it is broke, you better get in there and figure out what to do."

That winter, Amy spent New Year's Eve at the family ranch in central Texas. Late at night, over a glass of wine that wasn't her first, she asked Barclay Adams, Kenneth IV's brother, if their family was satisfied with the way the team was being run. Barclay hesitated, and Amy wondered what she'd gotten herself into. Then Barclay said, "No, we aren't."

"Then we need to talk," Amy told him.

It turned out Kenneth had been having similar conversations with Tommy, with similar results. "We didn't see an end in sight," Kenneth says now. "'You going to move off from that coach?' 'No, I'm good with him.' 'You going to move off from that GM?' 'No, we're good.""

"I don't want this to be a mark on our names," Amy told him. Kenneth agreed. Together, they expressed their concern to Tommy and Susie. They asked if someone from one of the other two families could have a seat at the table. "We were talking for a month or six weeks," Amy says. "I was still hopeful that Susie, as controlling owner, would come around. If it's truly a family operation, why did the other twothirds have no say? All the power had coalesced right there in Tommy and Susie. And that was proving not to be a good thing."

Together, Amy and Kenneth knew, their shares constituted a majority. "But I don't think it ever dawned on them," Amy says of Tommy and Susie. "It never occurred to them that we were unhappy enough to do anything. Or that I had a willingness to try to make it happen if they wouldn't."

By March, Amy and Kenneth had had enough. They decided to oust

Tommy as president. "I felt bad," Amy says. "But we'd given him 18 months. He'd had his opportunity." In a statement on the Titans' website, Tommy announced that he was leaving as president and CEO because juggling his family and professional duties had proved too difficult. Then he and Susie disappeared from sight.

Underwood was summoned out of retirement to run the team as president and CEO. And Amy went to work.

"YOU HAVE TO bring them along slowly," Adams Strunk explains. She's crouched in the dirt, dragging a metal bar just far enough from a jump so a horse can gauge where he needs to land. Moments later, here comes Rowan, who weighs as much as three linemen combined. He approaches the barricade and canters over. "That's g-o-o-o-d," she enthuses.

She'd returned home to Houston after college (a year at Pine Manor near Boston, the rest at the University of Texas in Austin) and worked as a travel agent. Soon enough, she abandoned city living for a 4.000-acre family ranch off a two-lane road on the edge of Harris County. She started training riders and grooming horses. Bud and Nancy told everyone she'd be back in a month. She's still there, except when she isn't. Lately that means extended time in Nashville, where she now owns a home with her husband, a retired airline pilot.

Horses and football have been the threads running through her life. She has ridden since childhood, competing until she fell off once too often. "At my age," Adams Strunk says, "you don't want to be doing that." She made businesses out of breeding and raising horses, stabling, even staging fox hunts in the wild. It wasn't running a major corporation or a hedge fund, but there were lessons to be learned there in the dirt. "When you do horses, at whatever level, you have an ownership view," says Debbie Phillips, the widow of the former Oilers coach Bum Phillips, who met

Adams Strunk while training cutting horses in the 1980s. "Bum was always surprised at how well I could assess the talent on the field. Amy does exactly the same thing. She has that ownership eye."

"I can't go back on my business experience like some owners -- you know, 'I've done it this way in the past," Adams Strunk says, sitting with a glass of water at a woodblock island the size of a flatbed truck in her kitchen. "But I can go back on my personal experience. Maybe it's a wild, crazy horse, and you just learn that if you work it enough, he'll come around. Whatever. What happened was, over all those years, I became confident that if something needed to be done, I could do it. I'm not afraid to make hard decisions."

It didn't take long before she needed to. When the Titans started poorly in 2015, she fired head coach Ken Whisenhunt and replaced him with assistant Mike Mularkey. "The offense was a great offense for Philip Rivers, but we just didn't have the players to make it work," she says. It wasn't the losing as much as as the need to keep franchise QB Marcus Mariota ambulatory. "I approach things practically," she says. "And the practical part of this was, in that offense, Marcus was likely to get hurt."

She knew the firing might define her as an owner into the future. "If it doesn't work out," she said to herself, "this will be on you forever." Underwood cautioned against it. "You make a change like that in the middle of the season," he'd said, "most of the time it doesn't work out well." But she had spent her life watching football, and she understood what she was watching. "I just knew somehow," she says, "that it was the right thing to do."

After that 2015 season, Adams Strunk fired GM Ruston Webster. Around the league, it was assumed that she'd use a recruiting firm or consultant to find a replacement, a practice that has become common. Instead, Underwood and Kenneth Adams helped her compile a list of

possibilities. Then she researched

them online.

Jon Robinson had run college scouting for the New England Patriots. He seemed unconventional, especially when he sat down to a vegan lunch during his interview. He wasn't yet 40. And he was the most candid of the candidates, insisting that minor tweaks would not reverse the decline. "The system's broken," he said. "That's the reason you're not winning. It's broke and you need to fix it."

It was what Adams Strunk longed to hear. "Everything he was saying, Kenneth and I already knew," she says. "Now here was someone who wasn't afraid to say it. By the time he left the interview, I just knew that he was our guy."

Less than a year into her first job in football, she'd fired and hired both a coach and a GM. She wasn't sure why, but the path forward seemed clear. "I'm a big believer in osmosis," Jerry Jones explains. "If you're around an activity for as long as Amy has been, you're soaking it up. You develop instincts. That's what I see in Amy. I can tell from her logic, the way she approaches problems. She knows what she's doing."

IN TWO YEARS, Robinson ran off two-thirds of the team. The Titans improved to 9-7 in 2016, then repeated that last season. They won their playoff game at Kansas City in miraculous fashion 22-21.

That showed how far they'd come. Getting steamrollered by the Patriots the next week showed how far they had to go. It made another hard decision that much easier. "I just thought we'd reached the ceiling," says Adams Strunk, who fired Mularkey a week after the Titans' season ended. "In Nashville, people understood. Outside, it was probably like, 'She's nuts.""

Change is the theme whenever a new a coach is hired, but players often remain dubious. "If they walk into the same building," Robinson

AMY ADAMS STRUNK

says, "if they sit down at the same locker and everything looks the same, they look around at each other and they're like, 'What's changed?"

The Titans arrived at their training facility this summer and found new blue uniforms in their lockers. After years of wear, the turf beneath the practice bubble had been replaced. So had the bubble itself. The locker room had been reconfigured so the entire team can see each other. "When you walk in the building now, it resonates," Robinson says. "These ain't the same old Titans. It was very cool of her to write that check."

They ain't the same old Titans because Adams Strunk isn't the same owner. "I worked with her dad for many, many years in the league," says Amy Trask, the former Oakland Raiders CEO. "Amy's style is clearly different." Bud Adams had no problem signing players to huge contracts, but considered upgrading facilities a needless expense. If a building was two decades old, well, he figured it ought to last another eight. "That's not me," Adams Strunk says. "We needed to come out of the dark ages and adapt to how things work now."

The players noticed. "Actions speak louder than words," says Taylor Lewan, the left tackle. "She put vents in here so our pads cool down and don't get all gross and moldy. It shows that she really cares." Lewan was sure that once he reached the pros, he'd be little more than a number. "I'd already felt that in college," he says. "For her to come in and be excited to see me, to give me a hug when I'm all sweaty in my pads, it does something," he says.

But who'd guess that such warmth might pay off in tangible terms? A week into training camp, Lewan signed an \$80 million contract, the largest ever for an offensive lineman. He could have cashed in most anywhere, but he decided to stay because he felt wanted. "It was the way Amy talks with my wife when she sees her," he says one afternoon after a weight-room session. "The way she takes time to

show that she cares about me as a person. Every time she sees me, she'll ask, 'How's Taylin? How's Wynne?' our daughter."

He pauses and looks around the locker room. "The new facilities are great and all," he says. "But I'm a physical guy. I love to show affection. So she's the perfect owner for me."

And also, it appears, for Nashville, which appreciates connecting with an owner more than a larger market might. With the help of Adams Strunk's outreach, the Titans are hot again. A crowd of more than 30,000 attended the downtown party unveiling the new uniforms, a remarkable turnout that led the NFL to award the city its 2019 draft. For the first time, fans say, their hometown team is truly theirs.

None of it will mean much, Adams Strunk knows, if the team can't contend. "I'm warm, I like to show people how I feel, that's who I am," she says. "But I also have no problem doing whatever it takes to win. That is definitely my priority." For guidance, she consults with her inner circle: Kenneth Adams, Underwood and, increasingly, Robinson. Then she'll go outside it and hear as many relevant perspectives as she can get.

The options will be weighed by a committee of one. In that sense, at least, she is her father's daughter.

"The final decision," she says, "is mine."

###

HALL OF FAME QB
WARREN MOON: TITANS
OWNER AMY ADAMS
STRUNK HAS MADE THE
OILERS "FEEL LIKE THEY
ARE PART OF
SOMETHING"

BY JIM WYATT TITANS ONLINE FEBRUARY 20, 2019

NASHVILLE, Tenn. – Amy Adams Strunk was an enthusiastic fan of the Houston Oilers when quarterback Warren Moon arrived with the franchise back in 1984.

The daughter of late Titans owner and founder Bud Adams, Strunk was fond of the team's players, her heroes, and the success of the Oilers made her father happy. Led by Moon, the Oilers set a franchise record of reaching the playoffs seven consecutive seasons (1987-93) during the "Run and Shoot" era.

Thirty-five years later, the Oilers are a thing of the past, having left the city after the 1996 season. Strunk, however, is doing her part as the team's controlling owner to keep their memory alive, and it's something Moon appreciates.

"I really like the way she's reached out to the former Oiler players, and tried to make them more welcome to the Tennessee Titans organization," said Moon, who played from 1984-93 with the team. "The weird thing about the Oilers, more than other teams, is all those great players who played for the Oilers, it's almost like they don't have an identity any more. Every other former player has their team to look to, a team to identify with. I've played on other teams like the Seahawks, the Chiefs and the Vikings, and I can always go back to those alumni weekends and feel like I am a part of those teams.

"For a long time, the Oilers didn't have that. Bud Adams wasn't necessarily reaching out to the former players, and they had nowhere to go. Some might have been reached out to by the Houston Texans, but they weren't Houston

AMY ADAMS STRUNK

Texans – they were Houston Oilers. But that's changed. I think it is great she has reached out and done that, and made guys feel like they a part of something again."

Strunk organized an Oilers reunion last year in Houston, an event Moon attended. Over 60 players and many former coaches attended the reunion.

In addition to Moon, quarterback Dan Pastorini attended the event, along with former Oilers Bruce Matthews, Robert Brazile, Billy "White Shoes" Johnson, Kenny Burrough, Mike Renfro, Mike Barber, Gregg Bingham, David Carter, Ray Childress, Wade Phillips, Kevin Gilbride, Mike Rozier, Al Smith, Spencer Tillman, Lamar Lathon, Sean Jones, Vernon Perry, Zeke Moore, Cris Dishman, Bubba McDowell, Bo Eason, Keith Bostic, Jeff Donaldson, Lorenzo White and receivers Ernest Givins. Haywood Jeffires, Curtis Duncan. Smith has been a regular at Titans Homecoming events in Nashville.

"The guys felt like they were welcome again," Moon said. "They felt like they were a part of something they didn't feel like they were a part of for a long time."

Last season, Brazile served as the Honorary 12th Titan for a game. He also received his Hall of Fame Ring of Excellence in a special ceremony at Nissan Stadium, and went into the team's Ring of Honor, where his name is on display atop the stadium.

Strunk sent her private plane to pick up Brazile's family in Mobile, Alabama, and brought them to Nashville. Strunk also threw a party for Brazile and his family in Canton, Ohio.

Strunk has said she wants the Oilers to feel like they have a home with the team

"The guys in Houston, no fault of their own, kind of got left out – they kind of became NFL orphans, and it always bothered me," Strunk said in October when Brazile was in town. "And it became important for me to include them, and have a reunion and start bridging whatever happened in the past to get them feeling like they are part of our family."

Moon, who is on the Pro Football Hall of Fame Board of Trustees with Strunk, said he's gotten to know her over the last few years.

A Hall of Famer who threw for 49,325 yards in 17 NFL seasons with the Oilers, Vikings, Seahawks and Chiefs, Moon said he feels like the organization is in good hands with Strunk. Moon made his comments leading up to Super Bowl LIII in Atlanta.

"I really like her," Moon said of Strunk. "I really like how she seems to be really interested and focused on the football team, with the Titans, and she wants them to be a really good football team, you can tell. She is putting out the necessary money as far as upgrading the training facility and providing the team with what it needs to improve.

"As long as you are doing that and giving the football people the resources they need to be successful, the team is going to have a chance to be good. And she is doing that."

###

AMY ADAMS STRUNK

CONTROLLING OWNER AMY ADAMS STRUNK CREDITED WITH CHANGING DIRECTION OF TITANS FRANCHISE

BY JIM WYATT TITANS ONLINE JUNE 19, 2019

NASHVILLE – When Houston Oilers owner Bud Adams first made plans to move his NFL franchise to Nashville, there was plenty of uncertainty surrounding how things might work out.

Among the curious was his daughter, Amy, who had never been to Tennessee.

"I knew it was a pretty city, and I knew that my dad would be drawn to a southern city, that's just how he thought," she said. "When we did come to visit – before the team ever moved here — we came on the 4th of July and we saw the fireworks and did a few other things around town. I knew then this would be a great place."

Fast-forward a few decades plus and now it's Titans controlling owner Amy Adams Strunk who has taken her late father's vision and done her part to make it even grander. Today, the Titans are a team on the rise, with three straight winning seasons for the first time since the move.

And the city is in the NFL spotlight after hosting the most successful NFL Draft in league history.

Over the weekend, Strunk was recognized as the 2019 Tennessean of the Year by the Tennessee Sports Hall of Fame, and she has plenty of folks singing her praises for her work in jump-starting a franchise that just five years ago had the worst record in the NFL.

"A lot of times, when you own a franchise, you often get taken for granted," NFL Network analyst Charles Davis said of Strunk. "People think: 'You've got money, and you can do that.' But what she has done in her

time at the head of the Titans organization, pulling everything together, has been impressive, and that is because of her leadership and it is because of her guidance and because of her demanding accountability.

"I think this state is very fortunate to have her leading the Tennessee Titans."

Jim Wyatt

V

@jwyattsports

Charles Davis (@CFD22) with some high praise for @Titans controlling owner Amy Adams Strunk. @theTSHF @nflnetwork

In April, NFL commissioner Roger Goodell credited Strunk for her role in bringing the 2019 NFL Draft to the city. It came on the same day Strunk donated \$100,000 to a pair of Nashville non-profits charged with fighting hunger in the community.

This year's draft easily shattered records for attendance, as over 600,000 fans fill the streets of Nashville for the three-day event. This year's NFL Draft generated a record \$133 million in direct spending -- a 79 percent increase over the \$74 million at the 2018 Dallas event. The economic impact was another record-breaker at \$224 million, also a 79 percent increase over the \$125 million in 2018.

"I've gotten to know Amy," former University of Tennessee and long-time NFL quarterback Peyton Manning said of Strunk. "She has carried on her father's legacy and done some things unique with her leadership style and has the Titans in a great place.

"Bringing the draft here tells you everything you need to know about how serious the NFL is about the Titans and their fan support here. ... Amy deserves a lot of credit."

Jim Wyatt

1

@jwyattsports

Peyton Manning on @Titans controlling owner Amy Adams Strunk, who is being honored as the 2019 Tennessean of the Year by @theTSHF. The former @Vol_Football QB is being inducted tonight.

Last week, when Strunk announced plans to retire the jersey numbers of Titans greats Eddie George and Steve McNair, George also praised the Titans owner, who took over as the team's controlling owner in 2015. Back then, Ken Whisenhunt was the team's head coach, and Ruston Webster was the general manager.

George said Strunk has taken the team's ownership to another level on the field, and off.

"She's an amazing woman, and she's doing it the right way," George said. "Bud had his ways, and he did it the way he wanted to do it and he was very successful. But what she is doing and how she is investing into the players and creating a culture here, and giving back to the community of Nashville, becoming a strong pillar in Nashville.

"Bringing in former players with open arms -- you don't get that nowadays. Most owners and most organizations and most programs around the country, including college, are really standoffish. But to constantly pull us back in and ask our opinions on certain issues or to soak up knowledge. ... She is a gracious woman, a very successful businesswoman."

Before thanking Tennesseans – from organizers to volunteers to fans – for doing their part to make the 2019 NFL Draft a success while accepting the TSHOF Tennessean of the Year award, Strunk smiled when asked about how much has changed over the years.

Strunk has not only made some big decisions on the football side – HC Mike Vrabel and GM Jon Robinson

replaced former coaches and GMs – but she's also changed the look inside the building at Saint Thomas Sports Park and at Nissan Stadium, with upgrades and additions. She even changed the team's uniforms.

Along the way, she's also restored the passion and the confidence in the team's fan base.

"It just feels great," she said. "I know when I took over four years ago, some people were probably like: Who is she? What is she going to bring to our team? Is she capable? I just decided I was going to put my head down and go to work and hopefully get things straightened out and all that would take care of itself."

Needless to say, those questions have since been answered.

And the appreciation is on full display as Strunk is regularly swarmed by fans when she makes her way onto the field prior to games, or at team functions.

Strunk admits, however, she still navigates through the aisles at supermarkets in town, where she owns multiple homes, undetected on most days.

"Very few people recognize me," she said with a smile. "I bet I've had two people ever in the grocery story recognize me, so I am still kind of incognito.

"I think if there's anything to do with the football, I'm recognized right away. But when I'm just grabbing oranges, limes and lemons, I'm just there as a shopper, too."

In the future, Strunk would like to bring something else to the city.

She'd love to see the Titans on center stage.

In February.

"Who would have ever thought 20 years ago this is what (Nashville) would look like?," Strunk, thinking back to the success of the NFL

AMY ADAMS STRUNK

Draft, said. "But I am so proud of it, and so happy to see the city of Nashville in the spotlight.

"This success will lead to bigger moments in the future," she said while behind a podium over the weekend, "moments that hopefully include a Lombardi Trophy, and a championship parade sometime real soon."

TITANS OWNER AMY ADAMS STRUNK DISTRIBUTES \$450,000 IN GRANT FUNDING TO 10 LOCAL NON-PROFITS AS "WE STAND FOR" CAMPAIGN TAKES CENTER STAGE

BY JIM WYATT TITANS ONLINE JULY 31, 2019

NASHVILLE – A year ago, the Titans launched the "We Stand For" campaign, designed to bring the public's attention to the causes that are important to the team's players, coaches and executives.

On Tuesday, it was on full display - along with some big checks handed out by controlling owner Amy Adams Strunk.

Several of the team's leaders, including general manager Jon Robinson, head coach Mike Vrabel and three players – tight end Delanie Walker, linebacker Wesley Woodyard, and defensive lineman Jurrell Casey – were on hand for a community engagement panel at Nissan Stadium, where they discussed the causes that are dear to them.

Then, Amy Adams Strunk handed out \$450,000 in grant funding to 10 local non-profit organizations at the end of a luncheon.

"Mike said, "We're all family,' and what they stand for, we stand for," Strunk said. "We want to be a part of the community and be a part of the change, and just be good Samaritans. (Our players) take their feelings about this community (seriously) – they're so strong. And they just want to do what they can to make it a better place. Nashville is great, but we can always be better.

"Today was fun. It was a surprise (to the check recipients) and that made it even more fun. ... It just means so much that we have taken on different causes now that maybe we wouldn't have thought about if our

AMY ADAMS STRUNK

players hadn't brought them to us. I think it's a great thing."

The grants handed out on Tuesday ranged from \$25,000 to \$100,000 and support non-profit organizations in the spaces of education, African American history and culture, social justice, diversionary and re-entry programs, immigrant outreach and domestic violence and sexual assault.

The \$100,000 grant recipients:

- * National Museum of African American Music
- * NAACP Freedom Fund

The \$50,000 grant recipients:

- * Community Achieves by Metro Nashville Public Schools
- * Nashville GRAD

The \$25,000 grant recipients:

- * Project Return
- * Davidson County Drug Court Program (DC4)
- * Thistle Farms
- * Sexual Assault Center
- * Nashville International Center for Empowerment
- * Conexion Americas

@jwyattsports

"We Stand For" campaign takes center stage on Tuesday as HC, GM, players discuss causes dear to them on a day @Titans controlling owner Amy Adams Strunk hands out \$450,000 in grant funding to 10 non-profit organizations.

Grant recipients were selected not only on merit but also based on their affiliation with a cause identified as important to a player, coach or executive through the team's "We Stand For" campaign.

The organization's hope for the "We Stand For" campaign is to foster

positive dialogue around the community work of its players and executives and raise awareness for the associated causes. The campaign was launched to give Titans players, coaches and front office a platform to better showcase causes and charities that are important to them, and to foster positive dialogue around their community and the work of their associated charities.

Along with his wife Ryann, the Caseys established the Casey Fund, a nonprofit dedicated to addressing the needs of at-risk youth as well as formerly incarcerated individuals by raising money for re-entry programs, inner-city youth programs, mentoring, and halfway houses.

Casey said the organization's work in the community – and Strunk's generosity – has inspired everyone to do more.

"It's unbelievable," said Casey, the 2018 Titans recipient of the Walter Payton Man of the Year award. "For you to have an owner and an organization to do something this incredible in the community, something we fight for all the time. ... For Amy to do something like this, I am baffled, I am speechless. She has done something so amazing it touches my heart down deep."

AMY ADAMS STRUNK

TENNESSEE TITANS
HELPING WITH TORNADO
CLEANUP, TITANS
FOUNDATION TO DONATE
\$1M TO DISASTER
RECOVERY

BY MARIAH TIMMS AND JESSICA BLISS THE TENNESSEAN MARCH 5, 2020

Disaster recovery is a community effort. The Tennessee Titans are taking that to heart.

In support of those impacted by the tornado that swept through Nashville, Mt. Juliet, Cookeville and surrounding communities, the Titans Foundation announced a \$1 million donation to The Community Foundation of Middle Tennessee to aid in recovery efforts.

The Community Foundation is handling most of the donations to cleanup and relief in the wake of the storm. With the gift, the total for the Middle Tennessee Emergency Response Fund at The Community Foundation has now exceeded \$2,127,674.

The Foundation will disperse the donation from the Titans to nonprofits across the state, working to provide immediate and long-term relief response to victims and their families.

Those include volunteer support efforts by Hands On Nashville, as well as Westminster Home Connection, Family and Children's Service, the Community Resource Center, Crossroads Campus and many more.

In addition, The NFL Foundation will make a \$250,000 contribution to the Community Foundation and work with local schools to assess needs for football field repair and equipment replacement.

"We are so encouraged about the amount of charity people have shown in the aftermath of Monday night's tragedy," Titans owner Amy Adams Strunk said in a statement.

"As leaders in the community, we want to lend our help to this cause of healing and rebuilding. Together we will help our neighbors through this long and difficult process. We are hopeful that others will join us in supporting this effort any way they can."

Titans players and their families plan to go out with Hands On Nashville on Friday to help with recovery needs in person.

"Everyone in these communities and throughout Tennessee should be eternally grateful to the Tennessee Titans for their tremendous efforts in helping the victims of the tornadoes," said Ellen Lehman, President of the Community Fund. "This is an extraordinary gift toward our ability to respond and restore the damage caused by these disastrous storms."

How to sign up to volunteer

If you want to volunteer to help with the tornado cleanup, there will be several chances to volunteer this weekend

The mayor's office and Hands On Nashville are organizing all-day volunteer days Saturday and Sunday in the areas impacted by the tornado that devastated multiple neighborhoods in Middle Tennessee.

"We know that lots of you just want to do something," the Hands on Nashville wrote on its blog Tuesday. "We hear you. We love you. And what we're hearing from the mayor's office and our emergency responders is that it's not quite time to deploy citizen volunteers."

The post explained that the areas hardest hit are "'very dangerous" with gas leaks, downed power lines and tree damage/debris in the streets, the post continued. "What emergency crews need is for us to stay clear so they can do their work."

Interested volunteers can sign up for the weekend cleanup effort at www.hon.org. Hands On Nashville said it will be in touch with more details on how to get involved.

Although sites and other specifics for these efforts have not been announced, organizers say there will be two workday shifts Saturday and Sunday for cleanup volunteers. The weekend shifts are from 9 a.m. to 1 p.m. and 1 p.m. to 5 p.m. Saturday and Sunday, and there will likely be other opportunities as the cleanup continues.

Meanwhile, the mayor's office and HON officials say that emergency response personnel are continuing to assess the situation and identify high-priority areas. Anyone interested in volunteering can sign up at HON.org.

How to donate

To donate money to tornado recovery efforts, contact the Community Foundation of Middle Tennessee at www.cfmt.org.

To donate items — in particular baby food, baby and toddler clothes, batteries, flashlights, formula, underwear, bras, gloves, trash bags, box cutters, bleach and personal hygiene items — drop off or mail to the Community Resource Center at 218 Omohundro Place, Nashville, Tennessee, 37210. Find more information about the Community Resource Center at www.crcnashville.org.

To donate food, see www.secondharvestmidtn.org.
Second Harvest is coordinating with the Red Cross and the Office of Emergency Management to identify additional food resource needs at area shelters and at partner agencies, and to provide food and other services to those displaced by the storm.

To donate blood, find a Red Cross drive at www.redcrossblood.org. The Red Cross says there is an urgent need for blood.

CONTROLLING OWNER VOWS TO SUPPORT PLAYER PROTESTS

BY DAVID BOCLAIR SI.COM JUNE 11, 2020

NASHVILLE – Controlling owner Amy Adams Strunk vowed to support Tennessee Titans players in peaceful protests aimed to raise awareness of racial inequality in the United States and noted that "hearts, minds and institutions need to change throughout our country."

Adams Strunk, a daughter of franchise founder K.S. "Bud" Adams, issued a statement Thursday after the team completed its virtual offseason program. In it, she revealed that the NFL franchise has created a fans resource guide to provide information on how to advance the conversation on race relations, provide facts and connect people to anti-racism resources.

Her comments followed those of coach Mike Vrabel and general manager Jon Robinson, each of whom delivered their thoughts on current events during video conferences with local media.

Amy Adams Strunk's complete statement:

I want to add my voice and the voice of our organization to the calls for equality and reiterate our firm stance against all forms of racism.

Hearts, minds and institutions need to change throughout our country. Those who face racism need to be heard, and more importantly, understood by those who haven't listened before.

Our organization and our players have dedicated time and resources to these issues through the 'We Stand For' campaign and we are making a difference in our own community, tackling issues like educational equity, judicial reform, policing policies and assistance for underserved areas. We are proud to support those efforts and we will

AMY ADAMS STRUNK

continue to find ways to impact our region. As part of this, we are providing information to our fans through a resource guide (https://www.tennesseetitans.com/c ommunity/we-stand-for/resource-center) so others can join us in these steps to progress.

Hearing our players and coaches speak over the last two weeks has been constructive to this vital discussion. I support our players using peaceful protests and their platforms to advance us as a nation. I would encourage those who haven't thought about these issues before to understand the pain, anger and frustration of the black community. Black lives matter. We should all agree on that.

TITANS GM JON ROBINSON FIGHTS HIS BIGGEST BATTLE AT HIS HOUSE

BY BRAD SCHMITT THE TENNESSEAN APRIL 19, 2018

After the Easter egg hunt a few years back, Taylor Robinson dove into a package of Peeps marshmallow candies and ate two before the 6-year-old girl bent over and announced she had a bellyache.

Her father, Titans GM Jon Robinson, was dubious.

"We thought she just wanted to skip church and eat candy all day," he said.

Then again, Robinson thought, some other things had been bothering him and his wife, Jaimie, about their older daughter.

Taylor had been drinking a lot of water lately and using the bathroom a lot. And she'd lost six pounds in a month.

Robinson went online and put "excessive thirst," "excessive urination" and "weight loss" into Web MD. And Google. And Yahoo.

All three websites came back with the same answer.

In 2012, then 6-year-old Taylor Robinson, looking pale

In 2012, then 6-year-old Taylor Robinson, looking pale and gaunt, just before being diagnosed with type 1 diabetes (Photo: Submitted)

A few hours later, emergency room physicians confirmed the Robinsons' fears: Taylor has type 1 diabetes. She likely would be taking insulin for the rest of her life.

The two parents stepped out into the hallway and cried.

"Here this is hitting me upside the face," Jon Robinson said.

JON ROBINSON

Scared, questions swirled around his mind – Will Taylor be able to live a normal life like any other kid? Will she be able to go to the ice cream shop? Will she be able to go to sleepovers? Will Taylor be accepted?

Since then, the Robinsons have learned how to manage the disease and – just as important – they've plugged into communities of families of children with diabetes.

They're active with the Juvenile Diabetes Research Foundation, and the Robinsons on Saturday (April 21) are hosting the first black-tie fundraiser on the field of Nissan Stadium.

While manageable, life with diabetes can be challenging and, sometimes, scary.

Robinson, 42, loves overseeing the Titans battle on the field, but his biggest fight is to find a cure for his daughter's disease.

"She's very comfortable with it, and it's just a part of her now," he said.

"But we all know what she deals with, and we're not accepting of it. We're trying to help her beat it."

A bouquet of positive pregnancy test sticks

The family was built on football: Jon and Jaimie met in the late 1990s at sports bar Bubba's II, in Thibodaux, La., where Jon was a football coach at Nicholls State University.

Several years after the couple got married in 2002, Jon found out his wife was pregnant. That happened when he came home from a scouting trip for the New England Patriots, and there were a dozen positive pregnancy test sticks in a basket.

"She knows me," Jon said, smiling. "I'd have asked, 'Did you take more than one?"

This 2009 picture was taken at New England Patriots

This 2009 picture was taken at New England Patriots training camp, about three years before Taylor Robinson, left, was diagnosed with diabetes. From left to right, Taylor, Jon, Jaimie and Bailey (Photo: Submitted)

A tough player and coach all his life, Jon expected to be the disciplinarian with his kids. Soon after Taylor was born, both parents realized Jon was the softie.

About five months before the diabetes diagnosis, the Robinsons started noticing Taylor asked to have water by her bed. They'd hear the toilet flush several times overnight, but didn't think much of it

"We were oblivious," Jon said.

After doctors confirmed diabetes in 2012, Taylor cried during the first few insulin injections. Within weeks, though, she insisted on giving herself the shots.

The girl learned about food, sugars, portion size, controlling carbohydrates and taking care of herself. She learned how to use an app on her phone that lets her and her parents know at all times what her sugar level is.

Going back to school was, well, kinda cool for the first-grader.

"Our nurse came and talked to our class about what diabetes is and how it affects me," Taylor said. "It felt good. I almost felt kind of proud of it because I was different."

A year later, the tears flow

There were many sleepless nights at first, as Taylor and her parents obsessed about the numbers and the beeping alarms.

Jon was emotional at first, and he worked a lot. So Jaimie saw herself as the tough-minded caregiver who had to execute plans to keep their daughter healthy: "There was not time for tears."

Until there was.

Taylor Robinson, older daughter of Titans GM Jon Robinson,

Taylor Robinson, older daughter of Titans GM Jon Robinson, in 2012 just after she started taking insulin shots to treat her diabetes (Photo: Submitted)

About a year in, all the emotions of the ordeal caught up with Jaimie, and she found herself crying often, for nearly a month.

"It's just hitting me now," she told her husband then, "that Taylor has to deal with this her entire life."

The most frightening moment happened in a parking lot of an outlet mall.

Taylor said she wasn't feeling good, and she doubled up on the floor of the family SUV, in and out of consciousness.

Her parents shouted, "Taylor! Taylor!" and fed her Gatorade when she was awake enough to drink.

Eventually, the girl threw up and felt much better.

Taylor said her life is pretty normal, and yes, she has been able to go to sleepovers at friends' houses.

She said she just keeps her blood sugar alarm under her pillow so it won't wake her friends up if it goes off.

Jaimie agrees that things are pretty routine now with diabetes care.

"A lot of people feel sorry for us, but I'll be honest, once you get the swing of it, it's not hard," she said.

"It's difficult to tell her, 'No, you can't have that second cupcake,' because her sugar would be through the roof. But she's amazing. That's what makes it easy for Jon and me."

In fact, sometimes the Robinsons consider the disease a blessing.

JON ROBINSON

It has given them purpose, to raise awareness and to raise money for research.

"Fate, call it whatever you want to call it," Jon said. "God picked us because we now by his grace are financially in the position to where we have a bigger shovel to find a cure."

Reach Brad Schmitt at brad@tennessean.com at 615-259-8384 or on Twitter @bradschmitt.

The JDRF Promise Gala – on the field

What: A black-tie fundraiser dinner for diabetes research for the Juvenile Diabetes Research Foundation

When: 6 p.m. Saturday (April 21)

Where: Nissan Stadium, 1 Titans

Way

Cost: \$350

Info/tickets: JDRF.org/PromiseGala

WANT TO BE A SCOUT? TITANS GM JON ROBINSON ON WHAT HE WATCHES FOR AT THE COMBINE

BY JOHN GLENNON THE ATHLETIC FEBRUARY 19, 2020

In less than a week, more than 300 talented prospects will descend on Indianapolis for the NFL Scouting Combine, where they will try to sprint, backpedal, cut, leap, throw and catch their way into the hearts of league personnel.

America will get more of a chance than ever to watch the so-called Underwear Olympics this year, as the combine will make its way into prime time for the first time Feb. 27-29.

But what exactly are we watching? After all, not every drill or test fits every player. A 40-yard dash is much more important to a skill-position player than a big man, while a drop-and-flip drill might be an important indicator of a lineman's flexibility.

So The Athletic went to an expert.

Titans general manager Jon Robinson broke down what he looks for — generally speaking — in every position at the combine.

A few things to keep in mind:

- Robinson said good ol' game film is most important in scouting prospects, but the ability to collect measurables and watch players up close at the combine is important as well.
- The combine features six measurable tests that are open to all invited prospects: the 40-yard dash, the bench press, the vertical jump, the broad jump, the three-cone drill and the shuttle run. There are also numerous position-specific drills that are tailored toward revealing more particular strengths or weaknesses.

Quarterback

Players drafted by Robinson: Luke Falk (sixth round, 2018)

Important combine tests, drills to watch: Footwork in position-specific drills, especially ones such as the pocket-movement drill and the seven-step rollouts to each side. Also, touch and accuracy on go routes, deep routes and corner routes.

Straight from the GM: "You're looking at their functional athleticism. They don't necessarily have to be the fastest, but do they have enough functional athleticism that, when put under pressure, are they going to be able to escape and keep the play alive? They do a lot of movement stuff with those guys, like bootlegs, moving in the pocket. So, you look at that.

"They're also throwing to a totally different cast of characters (at the combine). They've never thrown with these guys, most likely. So they don't really know how these guys are going to run the routes. They don't know how fast they are in and out of their breaks. So, (you watch) their ability to anticipate to players they've never thrown to. Can they anticipate the pace of the route and know when to let the ball go? And can they put it in a position where he can catch it and run with it?

"Some of the deep-field target stuff also — their touch and accuracy. Do they throw it out of bounds or do they hold it on that red line and let (the receiver) fade into it, kind of along the boundary? And how do they handle themselves with their group? Do they have any leadership at all or are they just kind of a number out there, and they're waiting on their number to go get called to throw? Are they trying to develop some type of chemistry with the players they're throwing the ball to?"

Running back

Players drafted by Robinson: Khalfani Muhammad (seventh round, 2017), Derrick Henry (second round, 2016)

Important combine tests, drills to One test Robinson watch: referenced is the three-cone drill, which challenges a prospect's ability to change directions at a high speed while weaving through three cones set up in an L-formation. There are also a couple of positionspecific drills in which the running back is forced to make quick decisions following a handoff, based on which way the drill director tells him to move. It's important that the back can react very quickly.

Straight from the GM: "I think their ability to catch the football is important. How do they do in those drills? Certainly (among the measured-data tests), the three-cone is a pretty good drill. They're turning and changing direction. How quickly are they getting in and out of different situations and showing their ability to bend?

"I like the cut drills where they kind of press the hole and they run, and then the coach moves the bag one way or the other. How reactive are they to the movement of a supposed linebacker, making the right cut and accelerating?

"So, you're looking somewhat at movement, but you're relying more on the game film because you don't have anybody hitting you (at the combine). And those guys get hit every single play (in the NFL) unless they're untouched for a touchdown. You can't see at the combine their ability to take on contact on the field. Can they run through contact?"

Wide receiver

Players drafted by Robinson: A.J. Brown (second round, 2019), Corey Davis (first round, 2017), Taywan Taylor (third round, 2017), Tajae Sharpe (fifth round, 2016)

Important combine tests, drills to watch: The 40-yard dash is obviously key, but not make-orbreak. Performance in the shuttle

runs shows body control, while the vertical jump is a good indicator of explosiveness off the snap. In the position-specific drills, look at how quickly wide receivers react in the over-the-shoulder drill, when the quarterback is yelling commands like "ball" during the route. That's when wide receivers start looking back in order to track the ball before catching it.

Straight from the GM: "They all get open different. Every receiver comes in a different package. You've got the smaller, quicker guys who get open with their quickness, their shake. You've got the speed guys who may not be the strongest, but they can run and you've got to account for that. Then you've got the size guys who may be a little speed deficient, but they're really strong at the top of the route. So, when you watch the film, they get open that way.

"I think you look at certainly their 40 time. How fast do they run? And you try to equate that to their game speed. Does it look similar? Do you need to go back and watch it again? Is there something that you missed? (You watch) the shuttles, their body control in the shuttles, especially the slot receivers on the short shuttles. Their vertical jump — how explosive are they? Are they going to be able to go up and high-point a ball on a red zone throw or something?

"And then in the position drills, you're looking for their ability to follow the directions that the receivers coach or whoever is showing them. Are they watching the guy in front of them run the route? Do they mess it up when they run it? All of the little things that, when they may not think we're watching, we look at.

"And their ability to get in and out of their breaks. Do they catch the ball cleanly? Some of the routes are what they are. They've been doing the same routes forever. I'd like to see some different routes, but I don't make the rules."

Players drafted by Robinson: Jonnu Smith (third round, 2017)

Important combine tests, drills to watch: If the prospect is an "F" tight end — whose strength is typically as a pass-catcher — then the short shuttles and three-cone tests are important to show how quickly he can get in and out of his route. If the prospect is a "Y" tight end — whose strength is more as a blocker — the multiple catch/gauntlet drill will help show whether he still has the ability to contribute in the passing game from time to time.

Straight from the GM: "First off, you have to look at: Is he really a pass-catcher? Is he more of a third-down or passing-target type of tight end or is he a 'Y' type, more of a blocker? Is the functionality of movement as a blocking tight end good enough to run a short underneath pass? Does he have the quickness to snap around and catch the football? You're not going to ask that guy, if his strength is as a blocker, to really run a bunch of choice routes or stretch the field or anything like that.

"Do they have enough athleticism and/or size to create space between them and the defender if they're covered in man? Then that's what you're looking for. And are they instinctive enough — this is really more watching the film — to find voids in the zone and know where their landmarks should be, knowing that they may have to adjust the route to give the quarterback an open target?

"Now the pass-catching types, the 'F' types, you're going to look more at the athleticism. Can he drop his weight in and out of his breaks? How quick does he snap around at the top of the cone and work back down? The shuttle times are important for those guys, especially if they're running those choice routes underneath. How quickly can they get through the shuttles, more so the short shuttles than the three-cone?

"And probably most importantly, how do they catch the football? Are they body catchers? Are they hands catchers, that kind of thing?

Offensive line

Players drafted by Robinson: Nate Davis (third round, 2019), Corey Levin (sixth round, 2017), Brad Seaton (seventh round, 2017), Jack Conklin (first round, 2016), Sebastian Tretola (sixth round, 2016)

Important combine tests, drills to watch: The 10-yard dash is not an official test, but times at 10 and 20 yards are recorded while players run the 40-yard dash. Those short distances are more valuable indicators of how big men move. Vertical jumps are a good indication of the ability to explode from a stance. And positioning is key for linemen, too, so the "drop-and-flip drill" — when a player starts in the middle of the field and backpedals per the coach's direction, flipping his hips four times before sprinting upfield — is important.

Straight from the GM: "The (40-yard dash) is a number, but I think you're looking more at the 10 time, how quickly can he get out of his stance and accelerate for 10 yards. The likelihood that an offensive lineman is really going to sprint 40 yards ... usually it's out of celebration. So, you look at the 10 time, the explosiveness. You do look at the vertical jump. Can they move that amount of weight and mass upward? It's a good measure and correlation of how explosive they are out of their hips.

"When you get to the actual on-field drills, (you watch) their ability to change direction in the (pulling) drills. How quickly can they get out of their stance, and can they get around the cone? Can they adjust to someone holding the bag? You're not necessarily looking at how much they pop the bag or how much they move that person because I'd say that's not really realistic to what they're going to see in a game-type setting.

"The drill where they have to flip their hips in a pass set ... I think it's where they work straight back and flip their hips back and forth, you can see how loose their hips are, their lower-body fluidity.

"The (pass-protection) rush drill where the guy rushes around the edge, I don't know how much merit there is in it. Because some of the (participating) defensive ends are really (down) linemen, but they're acting as defensive ends. Some of them go fast. Some of them don't run the (prescribed route). It's just not really consistent.

"But when you're watching movement, those drills that I've kind of alluded to at least can kind of clarify what you see on film or make you go back and look at it like, 'These guys have a little looser hips than I thought. Let me go back and watch that tape.'

"The stuff where they're trying to drive block somebody off ... most of these guys play against pretty good competition, so you're going to rely more on the film rather than how well they hit a bag."

Defensive line

Players drafted by Robinson: Jeffery Simmons (first round, 2019), Austin Johnson (second round, 2016)

Important combine tests, drills to watch: Unusual as it might seem, vertical jump is an important test because it reveals how much explosion a big man can generate from a flat-footed stance. Often times, that translates to the player's ability to uncoil from a stance and knock an offensive lineman backward.

Straight from the GM: "With those guys, it's really change of direction. You can't measure the power. I mean, they do a couple drills where they hit bags, but that's basically useless. Can they play laterally? Do they have good footwork? Their 10 time is important, too, as is their vertical jump. I think the short shuttle is a good indication of their

ability to change direction. Are they stiff in the hips? Can they bend? And can they accelerate out of a squatted position and get back going full speed?

"(You also watch) their kind of intensity about how they attack the drills. Are they going through the motions or are they really out there competing? I think you can get a measured amount of competitiveness from that group, and how they attack each drill.

"You can see the movement stuff, their ability to flip their hips if they're pass-rushers. But if the guy is really a nose tackle, you're going to watch the film on that guy, to see how much he posts up guys trying to double team him. And there's not a drill that really measures that at the combine. So, with those guys, it's really their functional movement, their ability to bend, their explosiveness, their quickness out of their stance."

Linebacker

Players drafted by Robinson: D'Andre Walker (fifth round, 2019), David Long (sixth round, 2019), Rashaan Evans (first round, 2018), Harold Landry (second round, 2018), Jayon Brown (fifth round, 2017), Josh Carraway (seventh round, 2017), Kevin Dodd (second round, 2016), Aaron Wallace (seventh round, 2016)

Important combine tests, drills to watch: The 40-yard dash is important because linebackers often have to track back on plays after a long run or completed pass. Another key test is the short shuttle because it can illustrate reaction time. In the short shuttle, the prospect starts in the three-point stance, explodes out 5 yards to his right and touches the line. He then goes back 10 yards to his left, touches the line with his left hand, pivots and finally turns to run 5 more yards before finishing.

Straight from the GM: "You're looking for (10-yard dash) times here, also for 40s, their long speed, their ability to chase back side, the three-cone, their ability to change

direction, bend the corner, accelerate, the pass-rush drill they do where they time that off the edge. That's about getting off on the snap of the football and accelerating around the edge.

"Again, you can't measure the hand use, the power and all that kind of stuff. But just their ability to change direction. For our defense, can (edge-rushers) transition and do some linebacker stuff? How are they in space? Are their hips fluid enough to be a curl dropper and maybe break to an in cut? Can they wall and carry a potential tight end up the seam if asked to do that? What about their ability to play a couple different spots, maybe on the line and off the ball as a linebacker?"

Defensive back

Players drafted by Robinson: Amani Hooker (fourth round, 2019), Dane Cruikshank (fifth round, 2018), Adoree' Jackson (first round, 2017), Kevin Byard (third round, 2016), LeShaun Sims (fifth round, 2016), Kalan Reed (seventh round, 2016)

Important combine tests, drills to watch: Much like at wide receiver, the 40-yard dash is clearly important, but not make-or-break. The same can be said for the vertical jump. As far as position-specific drills, reaction time for defensive backs is key, so drills like the "W" are effective indicators. In that drill, a player starts 5 yards away from the drill director and backpedals for 5 yards. The drill director will then indicate when it's time for the player to execute a 45-degree break toward a cone. It is repeated twice more before the defensive back catches the football.

Straight from the GM: "It's funny. When I talk to corners, I always ask them what they think is important for good corner play. They talk about speed. They talk about footwork, and all that stuff is important. I was like, 'Let me simplify it for you: Don't let your guy catch the ball, and tackle. Let's start there.'

"But all those other little factors play into that. Certainly, their foot quickness. I mean, the 40 time is important. You don't want slow guys. But is their play speed on tape competitive? Because a guy runs a 4.55, I wouldn't say that kills him. You go back and look at the tape and you say, 'Is speed really a detriment to him or is he a physical player who is competitive consistently at the catch-point?'

"Their change of direction (is important), their ability to put their foot in the ground and come out of a break. Or do they pump the pedals to try to get out of it? Vertical jump again (is important), short shuttle, stuff that shows their quickness, their explosion. All that, and then ball skills. Can they track the football? Can they catch the football? When you're the only guy with all the eyes on you and the ball is up there, does it look like a marble or a beach ball? Some guys it looks like a marble and that shows pretty quickly."

TITANS GM SAYS FORGET THE ANTHEM, FOCUS ON PLEDGE

BY DAVID BOCLAIR SI.COM JUNE 11, 2020

NASHVILLE – To those who ponder exactly how they might feel about if NFL players conduct silent protests during the national anthem again this fall, Tennessee Titans general manager Jon Robinson says consider the Pledge of Allegiance.

"A pledge is a solemn oath," Robinson said Thursday. "It says, 'One nation.' Not a black nation or a white nation, it says, 'one nation.' It says, 'indivisible,' which means united, not able to be pulled apart, 'with liberty,' which means a state of being free from oppressive restrictions, and 'justice,' which is defined by equality of being fair and reasonable, 'for all,' which is for everyone, regardless of the color of your skin.

"So, I just think this pledge, this oath that we've all recited, if we can truly put that into action, we can work to change. We can work to change the hearts and minds of those that need to be changed. That liberty, that justice, that feeling of one nation, a nation of human beings, a nation of God's children – I think that's our charge."

Robinson met with media who cover the Titans on Thursday in a video conference that followed the conclusion of the franchise's virtual offseason program.

Before he took questions, he issued a statement related to current affairs, particularly the nationwide protests to raise awareness and accountability about racial equality in the United States. Now in his fifth year on the job and with nearly two decades of experience as an NFL staffer or executive, he classified this offseason has been as educational as any for him. He also provided assurances that franchise officials would support players who

JON ROBINSON

chose to protest, including during the season.

"I've been on web conference calls with others around the league," Robinson said. "I've had several personal discussions with our players, with members of our staff, all of which have been extremely educational for me. Those conversations have been real. They have been empowering.

"Our players, especially, have been outstanding. They were open and they wanted assurance from the organization that when they do use their platforms, their voices, to speak for those whose voice may not be as loud or who don't have a voice, when they use their voices to speak out against these injustices, that they have our support. And they do."

Consider it his pledge.

"There shouldn't be a standard for how to live as a black person in our country," Robinson said. "... It's been an extremely moving couple of weeks, and I want to be a part."

ONE-ON-ONE WITH TITANS GM JON ROBINSON ON TITANS' GENDER DIVERSITY EFFORTS

BY LINDSAY JONES THE ATHLETIC SEPTEMBER 25, 2020

Titans general manager Jon Robinson and head coach Mike Vrabel were first-time participants at the NFL's Women's Careers in Football Forum during the NFL scouting combine in February, and both left Indianapolis wondering: How do we find spots for women on our staff in Tennessee?

It wasn't just a rhetorical question. Within weeks, Robinson and Vrabel had a plan to create an offseason internship program, with a role on Vrabel's coaching staff and a spot on Robinson's personnel staff that would be dedicated to women. They asked their boss, Titans owner Amy Adams Strunk, if they could name the program after her. Because of pandemic-related changes to the offseason, the inaugural year of the program turned out differently than originally planned, but maybe to the benefit of the 2020 interns, strength and conditioning assistant coach Christie Bartlett and scouting and team operations assistant Mical Johnson. Both women had their internships extended through the regular season.

The Athletic spoke with Robinson about this program, how the Titans might expand this internship program in the future, as well as how pandemic-related rules changes will impact scouting and roster management into the future.

We'll just get right into the Amy Adams Struck Women in Sports Program. How did this all come about?

Back at the combine, Coach Vrabel and I were asked to participate in a symposium with women who work in football, across the country, mostly in college. And he was on a panel, I was part of a discussion

group with some ladies who had cool backgrounds, who worked in various portions in college football, and I just explained to them the process of pro football and some of the roles. Not so much on the business side, but on the football side, whether it's in scouting, whether it's in operations, whether it's security, whether it's in the training room, or coaching, the departments that kind of fall under the football umbrella of an organization. I had some good discussions with some of the ladies, several were interested in an internship program if we ever started one. So I came back, I talked about it with (Vrabel) and he and I posed it to Amy, our owner, who's outstanding to work for. And with her being a woman in the football world, a world that is predominantly dominated by men, we wanted to make sure she was open to the program to try to create some diversity on the football side of things.

I've got two daughters, one is 14, and one is 11. My 11-year-old is in sports. My 14-year-old is more into dance, but she follows our football team religiously, she knows all the players and asked me about injuries all the time. So Amy, you know, she was like, "that sounds great. Let's do it." I think that's really, really cool. We said, would you be OK, if we name it after you because of what you've done for this organization and for the NFL? She goes above and beyond. So that's kind of how it came about.

So what came next in terms of getting applications? Did you work with Sam Rapoport (who runs the women's forum and leads gender diversity efforts) from the league?

So we get back from the combine, we've got the plan in place, and I've got several resumes and business cards from the ladies who I met with at the combine. And we were ready to move forward with that pool of candidates and then COVID hits. And so no travel, you know, and the one thing that these ladies at the discussion panel talked to me about was, they have their own jobs at

their colleges and the timing has to be right, so training camp was really going to be hard for them to break away. So we were going to kind of do it during OTAs. Well, then OTAs got canceled.

So I started brainstorming, I was like, well, we're in Nashville. We've got several universities here locally. I'm sure there are qualified ladies who are interested in the sports world sports administration, whatever it may be. So I reached out to all the local campuses here, Vanderbilt, Belmont, Lipscomb, Tennessee State, Middle Tennessee State and just told them what we were trying to do. I got probably close to 100 resumes from ladies who were interested in the program. It was only going to be a two-week internship program. It was going to be a weekend scouting and then a week of football operations for the football admin position. And then Coach Vrabel did the same thing in the coaching and put out feelers for female coaches. He found Christie Bartlett who had just worked in the XFL. She's working in our strength program still.

And then I narrowed the list of 100 for the football admin internship down to 10. I did Zoom interviews with all 10. And we found Mical. And she worked for two weeks during training camp, to start, and that kind of went on to three weeks, because she did a great job. And now she comes in on Mondays, and helps put our advanced reports together for the coaches for our weekly opponent.

Is this the first time you've had a woman working in your personnel department? What have you learned about having maybe some women in your football ops?

Yes it is, you know, what's been really cool is to see their passion for football. They're sports driven. Christie has got a passion for coaching. And I don't think Mical really knew what scouting was, but one thing that impressed me about her, in our interviews on Zoom, was her desire to evaluate athletic skills of players and how they fit different

roles on a team regardless of sport. She worked for the Vanderbilt football program for a little bit. So she had some exposure to that. And once she got in here, she really took it upon herself to evaluate players on her own, when we would discuss players who were on the street, who were looking for a shot to come into camp, she would try to dig up film and watch those guys, as we talked about them, so that she would have some understanding of their skill set and how they might fit our football team. So that was one thing that I thought was really, really cool to watch her kind of take the bull by the horns. And to learn now what we're trying to do here in the personnel department.

This is the first year of this internship program in Tennessee, where do you think it goes from here? How do you envision it growing?

This is something that we definitely want to continue based upon the way that the two candidates attacked opportunity the this year. Obviously, their performance led to extended internships. And I told Mical, we'll see how things go here, that this may lead to a permanent spot for you here. Moving forward, we'll see how that goes. But I would say that, if a spot opens up in the scouting world, you'd be the leader in the clubhouse based on the way that you conducted yourself. Now, all internships are kind of like an extended interview if you will, and she's aced it so far. So, I think that we'll continue to do this program to bring more ladies in and expose them to what we do to see if there is a passion that they have there for this side of the game.

How have Mical and Christie impacted your team in the time they've been with you?

Mical and Christie weren't intimidated at all by stepping into a pro football environment. They were extremely coachable. They're willing to learn. They attack whatever tests we gave them and still do. They didn't shy away from wanting to attack the opportunity. I

think that says a lot about them. And I'm extremely appreciative for (Strunk) and the rest of the organization supporting our endeavor to create diversity in our workplace.

You mentioned that you conducted the interviews for this internship role on Zoom. How has everything you do scouting-wise and running a personnel department changed this year, and how will college scouting be different this fall?

If you go back a couple years, that technology with video and scouting has changed the way you do school calls or you go to visit college campuses to scout players in the fall anyway, because you have all the access to the film on your iPad pretty quickly. So, in the old days when I first got into the personnel business in scouting, you had to physically go to the school and get the film tapes and go down to a thing to watch them and then take them back to the coach, you know? You don't really have to do that now because everything is pushed to you through a cloud, a server, and you have it on your iPad. And I think that maybe some of the interviews and the meetings that you typically have on campus, those will be virtual now. I do think there's some authenticity to being able to go on campus and watch players practice and talk to different people within that college department and that football program about the players. I think that's an important part that we're obviously going to miss out on because of all the restrictions with COVID. But were able to pull off a draft, virtually. I had my doubts in early April, but it ended up going off, I would say, without a hitch. I think that's one thing that we'll look at is a way to take things that we've learned from this pandemic and incorporate it so that we can continue to work smarter, and not necessarily do everything the hard way.

Could that apply to some in-season things too that have changed in 2020, like having more flexibility with the injured reserve list and expanded practice squads?

From a club standpoint, you know, we want to try to have as many of our players that we're going to count on game day as possible to be available. Certainly, the flexibility with the rosters and the way they've adjusted the IR roles we've been able to pull everybody back has been that's been helpful for us. And we'll see how that adjusts moving forward.

You guys are 2-0, what have you learned about your guys through two weeks? How do you feel about the way that you guys won those first two games — the crazy game in Denver in Week 1 and then against Jacksonville last week?

I think it's just hard to win in the National Football League. Regardless of who you're playing, everybody's got good players. And it boils down to execution and making plays when they count and having the mindset that when the game's on the line that you're going to rise to the occasion, you're going to have some mental toughness to push through tough times and find a way to win it. And I think that's what we've done the last couple weeks, we've weathered the storm and at the end of the day, we found a way to execute at the crucial moments in those situations where those handfuls of four or five plays come down to you winning or losing.

HOW MIKE VRABEL WENT FROM TRASH-TALKING LINEBACKER TO TOUCHDOWN-CATCHING TIGHT END

BY TRAVIS HANEY THE ATHLETIC NOVEMBER 7, 2018

It's been more than a decade since Christian Fauria played for the Patriots, but there's no statute of limitations for ball-busting in the world of Boston sports radio. So the former tight end is more than fair game for his daily show on juggernaut WEEI.

A regular gag from callers: How did you let a linebacker steal all those touchdowns from you?

"It became this running joke back then," Fauria said. "And it's still going now, only with people who call our show."

The calls are about Mike Vrabel. We'll call him the Original Touchdown Vulture. He leached away scores from Fauria and other New England offensive players from 2002-08.

Vrabel caught 10 passes for 10 touchdowns in his time as a Patriot. He added two more scores with Kansas City from 2009-10, as his playing career wound down.

Now in his initial season as Tennessee's head coach, this week marks the first time that a Vrabel-led team will meet mentor Bill Belichick and the franchise with which he's most associated. Belichick on Monday even stumped for Vrabel to be in the Patriots Hall of Fame.

"He's one of the best we've ever had," Belichick said.

Touchdowns certainly help the legacy. Touchdowns on the biggest stage help even more. Scores in New England's wins in Super Bowl XXXVIII (vs. Panthers) and XXXIX (vs. Eagles) cemented the status of the creative formation,

throwing a 250-pound linebacker in there for goal-line situations.

And then throwing to him.

"Had it not been in the Super Bowl," Vrabel said. "I don't know if it would have been what it became."

That includes people in Boston still talking about it, news that clearly delights Vrabel when he hears about it. Immediately, in a single Cheshire grin, it becomes obvious who Vrabel was as a player: He was equal parts dedicated student of the game — and notorious trash-talker.

He loved to needle anyone and everyone who came into his atmosphere, even that hooded curmudgeon in charge of the whole operation. No one was safe.

"He used to drive us crazy in practice," said former New England offensive coordinator Charlie Weis, adding that Vrabel and safety Rodney Harrison often practiced with the scout team. Weis said it allowed them to get full-speed reps against the first-team offense, keeping them sharper.

It also made the banter more lively, especially when it came to quarterback Tom Brady.

"They would talk trash to Brady the entire practice," Weis said. "They were always fired up."

Switching sides: Vrabel the 'traitor'

Ah, but that back and forth then made Fridays interesting. That's when Vrabel, at some point during practice, would migrate from the defensive side to the offensive huddle for the team's goal-line work. That made him something of a traitor to outspoken defenders such as Harrison, Willie McGinest and Tedy Bruschi.

He very suddenly became the target of the chatter. Instead of being in pursuit, he was being pursued.

"The worst part was when I'd have to go on the other side," Vrabel told The Athletic last week. "The defense would be like, 'We're going to freaking kill you.' It's Rodney and it's McGinest. It's Bruschi. They're just talking. They were trying to knock the shit out of me."

In those Friday practices, Vrabel essentially wound up on an island. Defenders were trying to hammer him; offensive players were rolling their eyes as this defector appeared in their midst.

"What's up, fellas?" he'd say as he arrived in the huddle, ear-to-ear smile on his face.

"He came to take away our touchdowns," Fauria said. "Look, it's not like they're handing those things out.

"He already had this big ego and he was already established. It was like, 'Great, now we have to hear about him scoring touchdowns? Now we've got to deal with this, too?"

Belichick was establishing his wizardry. He'd later do the same thing on the goal line with a 6-6, 305-pound offensive lineman (Tom Ashworth) and a 6-6, 317-pound defensive lineman (Richard Seymour).

"I just thought, 'Bill's just fucking with us. This is part of his master plan to show he's a genius and we're getting screwed because of it," Fauria said. "He said, 'I can put a linebacker at tight end, or a receiver (Troy Brown) at defensive back."

Fauria then imitated a Belichick-ian evil-genius laugh.

Genesis of the formation

The beginnings of the move came not with Belichick or Brady, but the quarterback who preceded Brady. As a rookie, Vrabel and his family received invites to hang out at Drew Bledsoe's home. Bledsoe, like Vrabel, had young children. After the two became friends, Bledsoe then invited Vrabel to come out with him for pregame warmups.

Vrabel would run tight end routes in those pregames, just messing around.

But it caught Bledsoe's eye. Vrabel was actually quite good at it. Bledsoe passed along the recommendation to Weis.

Weis didn't recall Bledsoe's rec, but he did remember being shorthanded for a 2002 game in San Diego. He said there was a mini-tryout among defensive players for the role as the team's third tight end. Vrabel easily stood out, perhaps in part because of that pregame route-running.

Against the Chargers that day, Vrabel caught the first of his 12 career touchdowns.

"It was as if he'd been playing tight end all along," Weis said. "He was physical. He was athletic. He could really catch the ball. He wasn't a stiff out there. He wasn't some glorified lineman playing tight end. He was just the way he is with everything else, too: He was conscientious. Knowing what to do was important to him.

"We had confidence in him from when we first put him in there."

Still, there was some adjustment required, particularly when it came to the sanctity of Brady's offensive huddle.

The third day Vrabel practiced at tight end, he got open in the middle of the field. He turned into a Pop Warner player, waving his arms emphatically to get the quarterback's attention.

"Tommy! Tommy!" Tommy!" Vrabel yelled.

The ball didn't go his way. Vrabel trekked back to the huddle, where Brady was there to meet him.

"Don't ever do that again if you want me to throw you the freaking ball," Brady told Vrabel.

"I thought I was open and that's what you did. I didn't know," Vrabel said sheepishly. "I saw Randy Moss do it. ... I learned the Brady etiquette, I guess."

Brady Lesson No. 2: Celebrate with the offense when you score.

As Vrabel began to score with regularity, beginning in 2004, he would sprint from the end zone to the sideline to celebrate with his defensive teammates.

"Tom would be like, 'If you ever run off the damn field again ..." Vrabel said. "I was excited, you know? I would just start sprinting and go to the defense.

"Tom would say, 'Don't you ever run off.' I said, 'OK, I got you.""

A natural receiver

Looking back, Vrabel thinks the best catch he had came in a 2006 game in Green Bay.

Officially, though, it didn't count; it was one of just four times in his career that he was targeted but he didn't make the catch. Brady was trying to throw the ball away in the back of the end zone, but Vrabel read his quarterback's eyes and broke toward the base of the goal post. He got one foot in, and then the other — but his elbow hit before he could get the second foot down.

It was an objectively outstanding play, regardless whether it counted.

"He really had to show some athletic ability," Fauria said. "I remember walking off the field and thinking, 'Damn, that was a good catch.' That was a pro catch. That wasn't a gimmick of some tackle being eligible."

The best official catch for Vrabel was a 2004 score in a win in St. Louis.

Current Titans tight end Luke Stocker watched a YouTube clip of that touchdown, nodding as Vrabel made a nimble grab in the back left corner of the end zone with a defender trailing him. "The thing that impresses me is that he lines up his eyes and his hands; that's next-level for what you're taught as a receiver," Stocker said.

Stocker added that he hadn't seen much of Vrabel's pass-catching highlights, but the Titans roster has a certain awareness of who Vrabel was — a three-time Super Bowl champ — both defensively and offensively.

Vrabel was a first-team All-Pro selection in 2007. He finished his career as a linebacker with 740 tackles, 57 sacks, 19 forced fumbles and 11 interceptions.

"Guys know his pedigree and what he's been through, who he was in the league and where he's been," Stocker said. "He definitely has clout."

But he's remained playful as a coach, teasing players the same way he did his former teammates and coaches. He almost had a little-brother persona as a player.

Vrabel took particular delight in jabbing at Moss when the Hall of Fame receiver arrived in 2007. As Vrabel would trot in for goal-line situations, it often meant Moss was out of the game.

Vrabel would find Moss, mockingly pointing to the sideline.

""See ya, Moss," Vrabel would say, waving at Moss. ""You've got to go."

The cantankerous Moss responded about how you'd imagine.

The Patriots had first-round tight ends in Ben Watson (No. 32 overall pick in 2004) and Daniel Graham (No. 21 pick in 2002), and yet Vrabel would find a way to squeeze them.

"He was just snatching away our freaking reps," Fauria said. "It was such a Bill thing. One of those tight ends was coming off the field because Vrabel was going on the field."

The other linebackers were left somewhat jealous that Vrabel was the one who made the move. In the end, they'd live vicariously through him.

"All of us thought we could play tight end," said Matt Chatham, a Pats linebacker from 2000-05 and a current contributor for The Athletic. "Vrabel was really good at it, really good at framing it up.

"We were all going crazy on the sideline. We loved it. It's just funny that our guy was making plays from the linebacker group."

Transition from huddle to sideline

Weis and Vrabel's former teammates are not at all surprised to see him now as an NFL head coach. They're betting on the 43-year-old fast riser, too.

"He'll stick to a plan. He'll produce. He's smart, tough," Weis said. "He won't deviate from the plan. That's exactly what you're going to get. That's why you know he'll be successful."

Intelligence was a recurring theme from those discussing Vrabel's makeup. Vrabel often makes fun of himself about over-preparing.

"You knew Mike Vrabel was going to be a head coach somewhere in some form or fashion," said Kevin Faulk, a New England running back from 1999-2011. "He just had that coach's mentality as a player, and he used that to help himself out. He was just so smart and so intelligent. It's awesome to see."

Fauria compared Vrabel's ascent to that of Red Sox manager Alex Cora, the 43-year-old whose team just won the World Series.

"Mike has a really good personality that young guys tend to follow," Fauria said. "He's honest. He's direct. He has a lot of credibility. I think people respond to that. It was no surprise to me that he, one, became a coach and, two, rose as fast as he has."

MIKE VRABEL

Fauria can probably expect a few calls this week about Vrabel. He'll be ready.

"He was this snarky, condescending smartass, but he could back it up," Fauria said. "He was always backing it up."

HOW MIKE VRABEL BALANCES LIFE WITH A HEAD COACH'S RELENTLESS SCHEDULE

BY TURRON DAVENPORT ESPN.COM JULY 22, 2019

NASHVILLE, Tenn. -- Chinese takeout. That was what Tennessee Titans head coach Mike Vrabel said he was planning to eat for Thanksgiving dinner last year.

Of course, Vrabel would have liked to have joined his family for the holiday, but he had to stay at the office to prepare for a Week 12 game against the Houston Texans on Monday Night Football. That's NFL life.

Like most NFL coaches, Mike Vrabel keeps long hours even in the offseason.

Even the offseason is demanding. Here's a sample of what Vrabel's schedule looked like during minicamp:

4:30 a.m.: Leave for the office

Coaches fitness club. They pick different things to do -- sometimes they push the blocking sled. It's another bonding opportunity for them. Vrabel makes it a point to commit to finding 30 minutes for his own health. "This is a stressful environment. I have to remind myself to take care of myself mentally and physically."

Breakfast

Plan team meeting

Meet with coordinators

Meet with director of sports medicine Todd Toriscelli to talk about the health of the team

Sit in on different position meetings

Stop by the training room to talk to players

Practice

News conference

More meetings, review practice film

6 p.m.: Leave the office

In addition to his responsibilities at the facility, the Titans' community events in the evening can keep Vrabel out later.

"If there's something going on at night, I have to get some more work done during the day so that I can get out for that appearance or event," Vrabel said.

The second-year head coach always has football on his mind, continuously evaluating ways to improve his team. But he's also a family man who strives to stay involved with his wife, Jen, and two sons, Carter and Tyler. How does he balance the two?

In short, it's maintaining priorities despite numerous demands of the

Staying connected

Vrabel's oldest son, Tyler, is a 19year-old redshirt freshman offensive lineman for Boston College. Sometimes Vrabel flies up to Massachusetts to check out Tyler's games if the Titans have a bye week or a Thursday night game.

BC Football 🔗



Great to have @tylervrabel and @CoachVrabel50 in the for Tuesday's practice.#WeAreBC

His younger son, Carter, 17, is a pitcher on Father Ryan High School's baseball team in Nashville. Vrabel has no problem wrapping up his day at St. Thomas Sports Park to take in Carter's games, even if one of them starts at 4:30 p.m.

"You love what your family loves. There's a lot of baseball games. Carter loves baseball. When there is a baseball game, I am leaving," Vrabel said.

Since Carter is at games or practice a lot, Jen doesn't cook as much as she used to. But Vrabel said his favorite dish she makes is lemon chicken with pasta. Jen said she got the recipe from Heidi Bruschi, the wife of former New England Patriots teammate Tedy Bruschi.

"She made it the first time we went over to their house for dinner. I was like, 'I need this recipe!'" Jen said.

Staying connected with family is something Vrabel stresses to members of his staff, too, especially during the offseason.

"I tell our staff that we work too much during the season for any of our guys to miss something that their family has in the offseason. That's not healthy for their families," Vrabel said while sitting at his desk after a minicamp practice in June. "It's not healthy for them. They're not going to be productive here at work if they're thinking, 'Man, I wish I was at that game.' If their kid has a game or a dance recital. I need them to be involved in that."

Vrabel's assistants appreciate his work-life philosophy. Defensive coordinator Dean Pees especially thankful to Vrabel for allowing him to go to Canton, Ohio, last year during training camp for former Baltimore Ravens linebacker Ray Lewis' Hall of Fame induction ceremony. Pees will be taking the trip once again this August when Ravens safety Ed Reed is inducted. Both players played for Pees in Baltimore.

"Coach Vrabel does a great job of giving coaches long weekends off during the offseason, along with several full weeks off during that same period," Pees said. "We have almost five weeks off in the summer. During the season, he is a head coach that doesn't watch the clock. It's get your work done and go home -- myself along with all the coaches truly appreciate that."

Navigating the season grind

Strangely, coaching in the NFL has afforded the Vrabels more time together than when he was a linebackers coach at Ohio State.

"Fridays are always our nights because we have a teenage son that doesn't want to hang out with Mom and Dad, so he goes to high school football games," Jen said. "It's fun. He's usually home earlier, and we grab dinner. When he coached in college, he really didn't have a night like that, so we cherish that night. It was the same when he played. Fridays were always the best. It became like a date night or family night."

But on other weekday nights during the season, Vrabel can get home from the facility as late as 11 p.m. He needs time to wind down before he can sleep -- that's when he has to fight poor eating habits. Vrabel shook his head at the thought of all the late-night snacks and leftover pizza he has put away.

Eating healthy in season can be tricky. Like most team employees, Vrabel mostly eats what is provided at the team facility. He loves the Buffalo chicken wraps.

"I've been hammering too many of those. They put them there, and every time you walk by, you're tempted to grab one," Vrabel said with a smile.

Despite the workaholic NFL culture, Mike Vrabel still manages to get away with his family, including his wife, Jen, and his sons Tyler, center, and Carter, right. Courtesy of Mike Vrabel

On weeks when the Titans have road games, Vrabel doesn't see his family much on Saturdays or Sundays. Vrabel and his wife primarily text each other to keep in contact. Backto-back road games are the worst because there are times when the team returns to Nashville late at night so Vrabel might not see his family on consecutive weekends. Jen bought Mike an inflatable queen-sized mattress for the occasional nights when he has to crash at the office.

Sleeping at the facility is something Vrabel tries to avoid. But sometimes it's necessary to save time and get a jump on the next day.

Home games afford him a chance for more family time. Vrabel goes to the facility around 12:30 p.m. on Saturday but returns in time to chill with the family. "We like to sit around and watch college football," Jen said.

After a casual college football scouting session, Vrabel heads to the team hotel around 7 or 7:30 p.m. before a home game. The Sunday afternoon games allow him to get home earlier and see his family before going back to work Monday.

So what do the Vrabels do to get away from the grind? They planned an RV trip to Atlanta this summer. Vrabel laughed as he told the media that he did a good enough job on a similar trip last year to talk Jen into taking the journey again. Sitting behind the wheel on the four-hour trip gave him plenty of time to think. Although it's the offseason, the relentless pursuit of finding an edge over the opponent won't allow Vrabel to detach from football entirely, especially with training camp rapidly approaching.

"I think it all the time. You're always thinking about a play or a player throughout the course of your day or night or time off," Vrabel said.

TITANS HC MIKE VRABEL CALLS FOR "INCLUSION, DIVERSITY, EQUALITY, OPPORTUNITY"

BY JIM WYATT TENNESSEE TITANS JUNE 2, 2020

NASHVILLE – Mike Vrabel wasn't scheduled to be on a Zoom conference call with reporters on Tuesday.

But the Titans head coach jumped in ahead of his defensive assistants scheduled to speak so he could tackle a topic that's important to him and the players he coaches: social justice issues, and the need for unity in our society.

Vrabel admitted that he did not see the issue as clearly as he needed, and he challenged leaders everywhere to do better.

Vrabel said he's had a number of conversations with Titans controlling owner Amy Adams Strunk and General Manager Jon Robinson in recent days in the wake of George Floyd's death in Minneapolis, and the protests that have followed across the country, including in Nashville.

And he's also had numerous talks with his players.

Mike Vrabel: Important to Respect Each Other to Make Positive Change

"There's just some things I would like to say: First, I'd like to first acknowledge my own personal privilege, one that is real," Vrabel said. "And I'd like to acknowledge a social blind spot that either I was unaware of or chose not to see. I've had the unbelievable opportunity to listen to our players the last two days in our team meetings. I listen to them with an open mind and hear and learn what they believe in and how they feel. Amy, Jon and myself have tried to put great people and great fathers and great husbands and great student-athletes onto our football team, and the majority of

those men are African-American with a much different experience and background than I'll ever know. And by listening and understanding those thoughts and feelings, and how they feel, has helped me recognize what is important, and what is important is we find ways to respect each others' feelings, that we respect each others' beliefs, that we respect each others' efforts to make positive change in our community where we work, the communities where we live and the communities where we grew up."

Vrabel also talked about his upbringing, and about the definition of leadership, while also addressing the role race relations play in a sports locker room.

"Being an only child of a basketball coach, playing for the Ohio State Buckeyes, Pittsburgh Steelers, and New England Patriots and Kansas City Chiefs afforded me a great luxury of seeing how successful locker rooms are built and managed," Vrabel said. "They're built and managed on fair competition, love, loyalty, accountability, teamwork. What they're not built on is race, creed, color or money.

"I would say that in closing, leaders are prepared, leaders take decisive action and inspire a group of people towards a common goal. That common goal is inclusion, diversity, equality, opportunity. So, on behalf of the Tennessee Titans — our owner, our general manager, the head football coach, our staff — we want to support and will continue to help lead our players as we work towards that common goal."

TITANS BEING MOLDED IN MIKE VRABEL'S IMAGE

BY TERRY MCCORMICK TITAN INSIDER AUGUST 31, 2020

One of the underplayed reasons the Tennessee Titans might have an edge in this football season being played through a pandemic and being clouded by social unrest is the man leading the charge for them.

In Mike Vrabel's very first game as the Titans head coach, he was forced to navigate the team through two lightning delays that caused the game to last about eight hours. The Titans didn't win that day in Miami, but it showed signs that a rookie head coach in his first game could handle stressful situations.

Through two-plus years now, Vrabel has weathered a quarterback change and his fair share of play calls and decisions — some that worked and some that didn't and were called into question.

Adapting to change

Now as he prepares the Titans for a season that had no off-season and now is being further complicated by sports becoming intertwined with politics and social issues, it appears that Vrabel might just be the right man to navigate those choppy waters.

His coaches and players certainly seem to think so. Consider how he had their back and regrouped last Thursday when players decided not to practice and he turned the day into one of discussing issues that face both the players and the nation.

"Each day that we come in here we try not to be on a script. We have a schedule, and sometimes we reserve the right to change it just like we did today, and you go in a different direction," Vrabel said Thursday of the cancelled workout. That decision did not seem to surprise anyone associated with the Titans that knows Vrabel as a man.

"He's extremely smart. I've been around a lot of coaches over my career and Mike is very thoughtful. He doesn't do anything or make any decisions without thinking about it," defensive line coach Terrell Williams said. "That's the thing I appreciate about him, compared to some of the other guys I've worked with in the past. He's extremely thoughtful. He cares about our players. He cares about all of us and our families. I don't think there's anybody more equipped to handle this unique situation that we're in right now."

Williams recounted a personal matter he went through this summer where Vrabel had his back.

"He's thoughtful. I went through a situation this summer, a personal situation, and he cares about me like he's part of my family, and I think that's what everybody needs right now in these different times," Williams said.

Tough love

That said, don't get the impression that Vrabel is a touchy-feely guy in any way. He cares about his players and coaches, but also fits that neatly within the framework of what helps the team win - always.

"As far as handling our football team, I think he's perfect for this football team. His coaching style is he's direct," Williams said. "If he has something to say to you as a coach or to you as a player, he isn't going to dance around. He's going to tell you what he needs to say and keep rolling on."

Quarterbacks coach Pat O'Hara said Vrabel's passion for both people and football permeates throughout the Titans' locker room.

"I think he's passionate about people, and he's passionate about this football team. There's nothing more important to him than this team other than his family. He's a tremendous leader, one of the best I've been around," O'Hara said. "Players respect him because he's done it. He holds everyone accountable. He encourages players to hold their teammates accountable. He's all about the team. He kind of reflects the outcomes that he wants to get. He wants guys to play hard - that love football. He played hard and he loves football. Guys that play here kind of share that same philosophy."

For the boys

For Vrabel, he said it is about sacrificing yourself for the team and making the team part of your family.

"I think one great theme of being a great teammate is that you care more about the people next to you than you do yourself, because you always are going to have to, somehow, put someone else's wellbeing before your own," Vrabel said.

Part of the Vrabel way is centered on what is best for the team, and knowing that the team comes first.

"I love Coach Vrabel. Me and him are very close. Some of the things he preaches, some of his core values, things he talks about at practice – just the values we have in football. He treats his players like brothers, he treats his staff – it's just a family feel," safety Kenny Vaccaro said. "He preaches to us all the time, 'There's no white, black, purple, green.' We're all in this together. I just wish everybody could experience the locker room. (Mike) Vrabel, he's a reflection of our leadership and our team. When you think of the Tennessee Titans, you think of Mike Vrabel and everything he believes in."

Veteran coach Jim Haslett, who once coached Vrabel as a player and now works for him, has been impressed since coming aboard this year.

"He's a guy that loves football. He's very knowledgeable in all aspects of the game. He loves coaching. He loves being around the players,"

Haslett said. "He'll coach everybody and anybody. You can tell he loves football, and that's the kind of players he wants – guys that love football and want to be around and work hard."

Whether it is counseling players through difficult times or grabbing the blocking pad to help an outside linebacker with his pass rush technique, Vrabel's approach is to be involved.

"From my perspective, Mike Vrabel is a hands-on head coach who is very detail oriented and is involved in all three aspects of the game. He wants to impress the same competitiveness on every single play, every single drive, every single game that he had when he played and put that into our team and make it the blueprint," safety coach Scott Booker said.

And that blueprint starts with the pipeline between Vrabel and his players.

"For Mike, it's about the players," O'Hara said. "He believes that the players come first."

TITANS' VRABEL
DETERMINED TO KEEP
SUICIDE-PREVENTION
MESSAGE GOING:
'PEOPLE ARE THERE FOR
YOU'

BY MIKE JONES USA TODAY SEPTEMBER 30, 2020

Mike Vrabel couldn't let the call for help go unanswered. Not this one.

Like countless others, the request for assistance reached the inbox of the Tennessee Titans head coach. But this message from the Jason Foundation -- a Tennessee-based mission dedicated to preventing youth suicide -- grabbed Vrabel, and the coach concluded that he had to act.

Since 2000, the Titans had donated proceeds from their specialized license plate program to the Jason Foundation and nine other Nashville-area charities. But when broached about lending his voice to the cause, Vrabel eagerly obliged, determined to help fight the "Silent Epidemic."

Throughout September (which is Suicide Prevention and Awareness Month), he lent time and resources to the Jason Foundation. He also has done a series of public service announcements as part of the organization's educational programs geared toward equipping young people, educators and parents with tools and resources to help identify and assist at-risk youth.

Tennessee Titans head coach Mike Vrabel wants to keep the message of suicide prevention going all year round.

But as September draws to a close, Vrabel doesn't want the message to fade into obscurity. Although the Suicide Prevention and Awareness Month campaigns may end, the coach intends to remain vocal about preventing suicide.

"It's something that's critically important, not only to the suicide prevention, but the mental health and well-being of our adolescents,"

Vrabel told USA TODAY Sports in an interview last Friday. "I've got a 20-year-old son and an 18-year-old son, and obviously, the environment they are growing up in is different than the environment that I grew up in with the social media and the make-believe that's portrayed on those avenues.

"So, I really want to spread awareness and try to help prevent what is the second-leading cause of death in people 10 to 24 years old."

The mission is important to Vrabel, not only because he's the father to young men but also because of two painful experiences within his football family.

In 2012, Hall of Fame linebacker and New England Patriots teammate Junior Seau took his own life.

Vrabel still remembers the day he learned of Seau's death. Then an assistant coach at Ohio State, Vrabel was on a recruiting trip in Indianapolis.

Vrabel recalled, "It was a pretty traumatic experience for all of us. ... He was a great teammate and I was lucky to have spent time with him."

Then, in the June 2019, one of the Titans' equipment assistants, George Cheng, died by suicide, shaking members of the organization.

When the Titans players returned to the area for training camp roughly a month later, Vrabel, who attended the 28year-old Cheng's funeral, began talking with his players about the importance of communication and accountability as tools to help prevent suicide. A year later, the partnership the Jason Foundation with strengthened has Vrabel's resolve and message to his players, the team's fans and his sons.

"The one thing that the Jason Foundation has tried to educate parents and teachers about: what the warning signs could be. If you're not sure, you have to make sure. Or, you're telling someone else,

'I'm not sure about so-and-so.' It's not unlike a player that may have had on the field with a head injury. You tell someone, 'Hey, I'm not sure, but he's not seeming like himself.""

As Vrabel points out, simple checkins with loved ones can wind up making a difference. So, whether with his children, former teammates or Titans players, he makes a point of keeping those lines of communication open, while also maintaining transparency.

"It's about providing a safe space for them to talk," Vrabel said, discussing talks with his sons. "I think it's important to share my own personal feelings and fears. Again, I've learned through my communication and therapy that when you're in the river, one side is anxiety and one side is depression and you're trying to steer clear of those. You're trying to steer clear of worrying about the past and trying not to worry about what could happen wrong in the future. You're trying to focus on the present."

understands The coach mental anguish that isolation and loneliness can create. And that's part of the reason immediately after his playing days, he got into coaching, believing that maintaining an active would help guard He depression. against encourages healthy habits, but more than anything, he hopes to convey the message that it's always okay and important to reach out to others for help.

"Suicide is not the answer to a bad day or a bad week, and if you feel hopeless or sad, there's someone willing to help you, to listen, to talk to you," Vrabel urges. "Whether it's a coach, a teacher, your parents or an aunt, uncle or a friend, you have to understand that there are always people that will be there for you no matter how bad you feel."

FROM QUALITY CONTROL TO OC IN THE NFL, ARTHUR SMITH WORKS HIS WAY UP

BY DON WADE DAILY MEMPHIAN FEBRUARY 10, 2019

Almost two decades earlier, Arthur Smith had been a football-crazy teenager hanging around the one-year wonder that was the Memphis Mad Dogs, a Canadian Football League team owned by his father, Frederick W. Smith, and coached by Pepper Rodgers.

Now it was Oct. 19, 2014, and the Tennessee Titans were playing in Washington at FedEx Field. Arthur Smith was on the Titans' sideline as assistant tight ends coach. His father, the founder, chairman and chief executive of FedEx, had come to the game with Rodgers, a former Redskins executive, and still a great friend who back in their Mad Dogs days used to play tennis with Fred at his East Memphis home.

"I went down on the field with Fred and I was as proud of Arthur as I would be one of my own," said Rodgers, now 87. "His dad wields a lot of power, but none of it has had anything to do with Arthur's football career. Arthur has worked and earned his way."

Most recently, Arthur Smith has worked his way into the title of Titans offensive coordinator. He succeeds Matt LaFleur, who left to become head coach of the Green Bay Packers. Smith, 36, will be the fifth play-caller in as many seasons for quarterback Marcus Mariota.

Smith's climb with the Titans started in 2011 when he was a defensive quality control coach. It was a rung-by-rung ascent. The next season he worked in offensive quality control and then in 2013 he coached the offensive line and was also a tight ends assistant coach. He focused just on coaching tight ends in 2014-15 and was officially promoted to the lead post for that

position group for the 2016-18 seasons.

Smith, in an interview with The Daily Memphian, called the quality control positions "entry level jobs in the NFL," adding, "when you're a grad assistant in college, it's almost like you're a gopher. My number one job was to break down film and run scout team. And then as time goes on, you get more responsibilities."

He comes to the OC position having never been a play-caller. Which might be cause for some nervousness among the Titans fan base. But if Smith has any fear, doubt, uncertainty — whatever you want to say — it doesn't show.

"You've got to start somewhere," he said.

Loving the game, learning from the game

After graduating Yale University in 1966, Fred Smith served as an officer in the U.S. Marine Corps until 1970. The mindset never entirely left him.

Arthur says his dad was always a huge football fan, adding, "He didn't make us play, but he believed the discipline and life lessons in football made you tougher."

Just 36 years old, Arthur Smith will be one of the youngest OCs in the NFL. Titans head coach Mike Vrabel believes promoting Smith will help the Titans maintain an offensive cohesiveness. (Courtesy of Tennessee Titans)

In 1995, the lone year of the Memphis Mad Dogs' existence, Arthur was around the team a lot, around Rodgers enough that today he still calls him a "big influence."

Steve Ehrhart, who was general manager of the Mad Dogs and now serves as executive director of the AutoZone Liberty Bowl, remembers seeing Arthur working with younger brother Cannon, who would go on to play quarterback and safety at the University of Memphis.

"Arthur just has this wonderful way of guiding and leading," Ehrhart said. "I can remember thinking, 'He's going to be a coach."

Rodgers called young Arthur a "football aficionado" and older brother Richard Smith, who is an executive with FedEx, said the signs of Arthur's future success were evident early.

"He's got a tremendous work ethic. He has since he was a little kid," Richard said. "He's going to be another really bright, talented young coach moving up into those NFL play-calling ranks, which we saw most recently with Sean McVay of the Rams (who is 33). My brother's 36, so he enters that group of young play-callers.

"He's innovative, he's smart, he's strategic, he's hard-working, he's a player's coach. I'm thrilled, and not just because he's my brother."

Titans believe he's right fit at right time

Arthur Smith jumped into coaching after playing offensive line at North Carolina. One year as a grad assistant for the Tar Heels, then two years working defensive quality control for the Redskins, a stint at Ole Miss as defensive intern and administrative assistant, and on to the Titans in 2011.

Hired by head coach Mike Munchak, Smith stayed on under Ken Whisenhunt, and again when Whisenhunt was fired and then tight-ends coach Mike Mularkey was promoted to head coach. Mike Vrabel just finished his first season as head coach and it was his call to entrust the offense to Smith.

The modern NFL is first and foremost a quarterback's league, so the new OC had to be someone Vrabel believed would click with Mariota. Smith and the Titans' young QB, a player some believe still has real star potential, already have a good relationship.

"It's what's best for Marcus and for a lot of guys," Vrabel told reporters covering last month's Senior Bowl. "The foundation (of the offense) is going to be the same. There's going to be some things that we want to do differently."

Vrabel envisions a smooth transition in part because terminology won't change. But there is work to do. The Titans went 9-7 last season, just missing the playoffs, and ranked 25th in total offense – 7th in rushing and 29th in passing.

Running back Derrick Henry ran for 1,059 yards and 12 touchdowns and he recently gave his personal thumbs-up to the Smith promotion.

"He has that physical mindset, which I love," Henry said.

Smith, likewise, sees Henry as a 6-foot-3, 247-pound asset.

"He's a home run hitter," Smith said. "Derrick Henry's going to be a big part of the offense."

Opportunity earned, not guaranteed

So, Arthur Smith is getting his big chance. Call plays in the NFL at a time when nothing is off the table. If you can imagine it, you can try it, and maybe score with it.

For most of the season, the Rams and Kansas City Chiefs, fueled by league MVP quarterback Patrick Mahomes, made the numbers on stadium scoreboards dance. But as the season wore on, balance was somewhat restored.

"Kansas City and Los Angeles played wide open," Smith said. "Early in the season, it felt like you were watching the Big 12. But as season gets later, you get a couple of injuries, and people dive so deep into film, they get an idea what you're doing."

The New England Patriots dived deep enough to beat the Rams 13-3 in the Super Bowl.

ARTHUR SMITH

"You've got two weeks and arguably the greatest coach in Bill Beichick," said Smith.

He may be a rookie play-caller, but Smith is under no illusions. A flashy offense that does not contribute to the bottom line might create some buzz, but won't do anything for the greater mission or the longevity of the offensive coordinator.

"If you can look aesthetically pleasing, people like that in the short-term," he said. "But at the end of the day, we have to win games, and it will always come down to that."

To be sure, the NFL is not in the habit of handing out favors.

It's something that Pepper Rodgers, who coached at Kansas, UCLA and Georgia Tech, and in the USFL with the Memphis Showboats before his time with the Mad Dogs and as a Redskins executive, knows well.

"They don't give you stuff in coaching because your dad is a special man," Rodgers said. "It doesn't work that way.

"Arthur's gotten everything on his own and he wouldn't want it any other way. Neither would Fred."

'I JUST WANT TO BE JUDGED BY THE JOB I DO': TITANS OC ARTHUR SMITH OPENS UP ABOUT HIS FEDEX FAMILY, ROAD TO THE NEW ROLE

BY TRAVIS HANEY THE ATHLETIC JUNE 10, 2019

After just a few minutes of chatting, Arthur Smith wants to make something clear: The new Tennessee Titans offensive coordinator does not want a story written about him.

He wants to be helpful to reporters in doing their jobs — and he understands the coordinator role comes with added responsibilities — but, no, this is not something he'd choose to do of his own volition.

"I hope you guys (media) never take offense to it," Smith said last month, sitting at a conference table inside his office at Saint Thomas Sports Park. "Some of these coaches, there's a story about them every day or a rumor about them going here or doing this. I cringe when I see some of that. I don't think it comes off well for some people.

"Like, I just want to do a really good job and be judged by the job that I do."

Smith started with the Titans in 2011 as a defensive quality control assistant — an intern position, essentially. He survived three coaching changes to eventually find himself a year ago on Mike Vrabel's staff. Vrabel retained him as the team's tight ends coach.

When Matt LaFleur left the offensive coordinator position in early January to become Green Bay's head coach, Vrabel felt confident in promoting Smith to the play-calling role.

Smith, 37, has expressed interest in one day becoming an NFL head coach. But that doesn't mean he's comfortable with the corresponding spotlight that even a coordinator receives.

"Some of these guys, it's comical," Smith said. "They're so worried about their brand or whatever. They're so worried about trying to be a head coach that they're bad at the job they're hired to do. I could give a crap about that."

And that, in essence, defines the center of Smith's ethos. It's one he says he's adopted from his father, FedEx founder and CEO Fred Smith.

On a recent podcast with Titans left tackle Taylor Lewan, Arthur Smith said his dad — whose net worth was estimated in 2017 at \$5.4 billion — has worn the same style of plain, gray suit for decades. He said Fred Smith drives a Ford Explorer.

That's the same relatively modest vehicle that tight end Delanie Walker believes Arthur Smith drives. Smith has worked with Walker and Tennessee's tight ends in some capacity since 2013 — which was also the year Walker arrived.

"I was thrown off a little bit," Walker said of the first time he heard about the link between his coach and FedEx. "I was shocked that he was working as an assistant coach. I was like, 'Yo, you're lying. Have you seen that dude?' He drives a Ford Explorer — an old one, too.

"He doesn't talk about that. He doesn't seem concerned about that. He says, 'Oh, that ain't my money. That's my pop's money.' To see what he's done and the hard work he's put in, you can't even tell. You wouldn't have any idea."

Added Titans GM Jon Robinson: "That's Arthur. He could probably very easily be sipping a mai tai in Maui right now. But he loves ball. He coaches his tail off. I'm proud he's on this staff, really proud he's on this staff."

Fairly regularly, Walker will retweet an account called "Billionaire Mindset" that shares a

somewhat canned, straight-talk version of entrepreneurial wisdom.

Billionaire Mindset

@IntThings

Truth is debit card

Pay first enjoy later.

Lie is a credit card

Enjoy first and pay later #Deep

Well, his longtime position coach and now coordinator, in fact, has a "billionaire mindset." Or at least he's been privy to it. It's an irony that makes Walker laugh when he's asked about it.

"That's real talk right there," Walker said, continuing to laugh.

But you learn, at least in Smith's case, that deflecting from the family's fame and money is how he has gotten where he is. That's the true "billionaire mindset" for the Smith family.

He'd rather be an anonymous Smith. He'd rather work.

Hal Hunter was Smith's offensive line coach the majority of his time at the University of North Carolina.

"Of all the guys I've coached, he is in the top five in terms of competitiveness and toughness," said Hunter, now the offensive line coach for the New York Giants. "And that includes guys I've coached in the NFL, All-Pro-level players. He practiced and played at such a high tempo. He played nasty. When he got on the field, it was a totally different level from him."

After a year as a grad assistant at UNC and then a couple of seasons with the Redskins, Smith came with Washington assistant Jerry Gray to Nashville. Dave McGinnis was Tennessee's defensive line coach when Smith joined the staff in 2011.

"He's the most egoless dude I've ever been around. In this business? That doesn't happen," said

McGinnis, now the Titans Radio Network analyst. "There was no job that was too menial or time-consuming that he wouldn't take on. Everything that he was ever asked to do, when I was here with him — he was to the nuts-and-bolts good. To the nth degree, he would do it."

Smith's father and family probably would have offered similar sentiments and anecdotes, but they proved reluctant to talk for the story because they didn't want the focus to be taken away from Arthur's accomplishments.

Months of requests through FedEx to speak with Fred Smith, or even just have questions answered via email, went unfulfilled. Each time, the FedEx PR team was polite and prompt with its replies. There were continued promises to help. It became clear, however, that the head man didn't want to distract from his son's story, even though Arthur is this way because of Fred and the rest of the Smiths.

Humility runs in the family, it seems.

"I've never been impressed with myself. That's just the way I was raised," Arthur Smith told me just after his introductory news conference in January. "There's a lot of preconceived notions about a lot of people. I guess I'm thankful to my parents that they instilled some good lessons in me."

In a 45-minute conversation in May, Smith provided a great deal of insight into his path to football and this new role with the Titans.

(Some of the responses have been edited for brevity and clarity.)

I'm sure that this has happened quite a bit in your life, especially as an adult and working around an NFL team, but is it a compliment to you when people say, 'Oh, I would have never known ...' when it comes to your family and the FedEx business?

Yeah, I take it as a compliment. It's just how we were raised. We didn't

know any differently. I remember one time I agreed to do one of these stories. Maybe it was the Durham paper or Raleigh paper. The guy wrote the story "just one of the guys." I mean, what did he think? That I was going to get dropped off wearing an ascot?

That's just how we were raised. My mom's from a big Catholic family. My dad's essentially an only child and he was an old Marine. He didn't want us growing up to be any of that. Whatever visions people have, they stereotype you. That's why I've always been affected by that. I don't put labels on people, either. For me, it's never "you're from here or you did this, so you must be this kind of guy." I've always been very anti that.

I think that's always helped me here (with the Titans) because I don't judge guys who come in from different walks of life. You prove who you are first instead of saying, "Oh, I know exactly who that guy is." Some people look at a résumé and think, "Oh, I know exactly what that guy is like." You could be so far from it.

But, yeah, I take it as a compliment now. I didn't know any different, you know? It's more of a credit to my parents than it is me.

What was it like to be part of such a big family? (Smith is one of 10 children; he's the fourth-youngest of the 10). Does that apply at all to a life in coaching?

Awesome. I feel like I know tons of people in Memphis because we were always the house where, for better or worse, everybody would come over. My mom would always get everybody food or entertain everyone. It was like a clubhouse. I was always around a ton of people. It was like living in chaos. It was awesome. Maybe that's why this job, it doesn't bother me when there's a lot of things going on.

You've landed in coaching. I know your sister works in Hollywood. Were you all encouraged to take whatever path you wanted and not necessarily enter into business — or the family business?

He always encouraged us to go after your goals and find something you love to do. Maybe then you wouldn't have to feel like it's work.

Is it fair to say you've been driven by the idea of carving your own path, independent of your dad or your family's success?

That's why I like this profession. Hopefully, you ultimately get judged on what you do. You're keeping score. That's probably why I've always been attracted to athletics. It doesn't matter where you're from because you're going to keep score.

Some people have it harder than others; don't get me wrong. Maybe you're from a small town or you played eight-man or seven-man football, and it was hard to get recruited. At the end of the day, when that game starts, it doesn't matter where you're from. They're going to keep score and you're going to be judged. I want that.

It definitely has motivated me quite a bit. I don't want to say it's proving people wrong, but you're proving yourself through the competition of it. "Here I am. Let's go. You give me your best shot, and I'll give you mine."

How did you start on a path toward sports and coaching?

Well, I fell into sports because it was probably something that gave me an identity. I started playing (football) when I was 9. We didn't have it at the school; I was at a small Catholic school in Memphis. I wound up playing out in the county league. The county league in Memphis — it's still going on, the Shelby Youth Sports.

You want to talk about an eclectic group. It was every walk of life in Memphis, playing in this county league. Looking back on it, there were some real beauties of coaches there. Out in the country, you've got everything. I made some awesome

friends playing football. I became obsessed with it. When you're little, you try to find something you're good at. That's what I found. I just kind of stuck with it from there.

I believe you had a couple of brothers who played football? And your dad played, too, right? So it had kind of been thematic for the family?

Absolutely. He didn't have a dad growing up. His dad passed when he was 4, so he didn't have a dad. My grandmother remarried, but his high school coach had a huge impact on him. He thought it was a great game. He didn't push us toward it, but he definitely encouraged us if we wanted to play. It had such an impact on him.

When I spoke to Hal Hunter, your college offensive line coach, he talked about you dealing with a serious foot injury at UNC. He said you were almost forced to quit football. What happened?

I was determined I wasn't going to let it stop me. Going into my redshirt freshman year, I'd had a good camp. I was all fired up. Because of injuries, I wound up starting Week 1, and we got our butts kicked by Miami of Ohio. It was Ben Roethlisberger. We took a lot of heat for that (loss), because no one knew who he was at the time.

We came back the next week and played Syracuse. I get to make the start. I'm so geeked up that I jump offside on the first play of the game. It was a national TV game, an ESPN game, in the Carrier Dome. I mean, I was so geeked up. I remember some of the older guys in warmups telling me to calm down.

I may have given up a quarterback hit early, too. I finally settled down. We were rotating in, and I just didn't play very well. Come back, and I got pneumonia the next day. I don't know how. I missed a couple of practices. I came back too early and then something happened with my foot in practice. They tape me up, do an X-ray and say it's a mid-foot sprain. They tape it up.

During warmups — and I can't remember who we were playing, maybe Georgia Tech — Hal looks at me. I couldn't stop on my foot. I'd been practicing and was trying to play. He said, "You don't look right. I can't put you in the game." I had no power in my foot.

That doesn't sound like a sprained foot.

I went an got an MRI, finally, and realized I had a stress fracture in my foot. In hindsight, I should have had the surgery done right there. I didn't. I was a young guy and thought it'd just be 6-8 weeks and a boot. But it didn't heal. I came back from winter workouts. It didn't feel right. Did another MRI. The stress fracture had grown. They do the surgery there at (UNC). ... It was a pretty big surgery, but it just didn't feel right when I came back.

I'm sure that was frustrating. Were you close to quitting football at that point?

I mean, I'm sure they kicked around whether I was going to have to take a medical hardship.

The doctors felt like I was done at Carolina, but I finally went down to Robert Anderson in Charlotte. I'd gone to all these other doctors. Then Anderson comes in there, all calm, and says, "Oh, we'll fix you. You'll be fine." I thought, "OK, well, this is the first guy who's said that."

He just told me the screws were pressing down and causing inflammation. He fixes it. Six weeks later, I'm good to go. Never had a problem with it since.

Are there still screws in your foot?

Oh, yeah. I got it checked out two years ago. It's never bothered me since

Sounds like battling through that ate up a lot of your time at UNC?

It was my sophomore year, and then I missed all of 2003. It was a long process to come back. By the time I

did come back, they'd recruited a class and this and that. You go back to the bottom of the depth chart. They were probably skeptical, that I wouldn't be back.

That probably changed my perspective more than anything; it changed my perspective on the entire game. It had all been taken away from me, and I felt like I had a new chance at this thing. All that stuck in my mind was that Syracuse game. It kept eating at me and eating at me. I played like shit. I thought, 'Man, if I never play again, that would be an awful way to go out.' That motivated me for all those years, to come back.

Thankfully, Hal and those coaches didn't give up on me; a lot of coaches would have. They would have been like, "Hey, see you later" and take your scholarship and send you on down the road. You see that a ton in college football.

Was it gratifying to come back and go out the way that you did?

Very. Absolutely. I give Hal Hunter and John Bunting — I'm glad they stuck with me. I came back in that '04 season. I broke my hand and was just like, "No, you've got to tape this up." If it wasn't a wheel, I was going to play. I just kept going and kept going and worked my way back in there.

(Smith started a few games his final season with the Tar Heels. Hunter on Smith's return: "He was so respected by the locker room. They knew what he'd done, the effort he'd made to get healthy and play. I honestly think they were more excited to see him play than anything about themselves. They were so happy he got to play.")

Hunter told me that he remembered the Monday after your last game, he walked in his office and your dad was sitting there. He said he wanted to thank him for how he coached you, not treating you any differently.

He told me that story, too. I'm not sure. My dad always tried to stay

away from any of the athletics, just because he didn't want to be the overbearing sports dad or whatever. He didn't want to do that.

Did you immediately want to get into coaching after graduation?

I was finishing up at the University of North Carolina. I wasn't really sure what I wanted to do. I almost took an internship in Hong Kong. I called a place there, trying to figure it out.

I knew I wasn't going to play in the pros. I'd talked to my head coach, John Bunting, about coaching. We'd had those conversations. He called me in February (2006) and said, "What are you doing?" I told him I had this job lined up, these interviews lined up, blah, blah, blah. He told me they had a spot in one of the GA roles. They'd had someone leave.

I took that job and I was so fired up. I was like, "Holy hell, here I am." I was getting a chance to do it. And then it was a miserable year. I think we got fired with like four games to go.

(Smith said he was working with the offensive line for coordinator Frank Cignetti, who now, coincidentally, is LaFleur's quarterbacks coach in Green Bay.)

I think UNC had won a bidding war with Ole Miss for Frank Cignetti, who was at Fresno. So, Frank comes across the country and he implements a new offense. This was his West Coast version. He was good buddies with Mike McCarthy. We ended up going through spring ball. They'd run a bunch of two-back stuff at Fresno, lead and power or bob or whatever they were calling it at the time.

He decided we were going to go full Alex Gibbs, because that's what they were doing in Green Bay. We changed after spring ball, to all this outside zone stuff. It was an ugly transition. We weren't very good. We lost the opener and it just didn't go well. We got blown out on Thursday night against Virginia and

fired with like four games to go. It was just miserable, behind the scenes.

So that was your introduction to coaching, huh?

Yeah, I was like, "If this is coaching, this sucks." (Cignetti) was an early-morning guy and the head coach was a late-night guy. You're just trying to find your way. After that, I was like, "If this is coaching, I don't wanna do this." It was just bad.

Did you think that about just college coaching? Or any coaching?

Oh, any coaching. I thought, "If this is what the profession is, this is terrible."

It definitely can be. What did you do next?

So, I was able to go to Washington as a scouting intern, doing all the scouting stuff. I loved it. I thought it was the best job in the world. You go pick up guys from the airport. You go to the combine. You're a runner, doing the (draft) board and all that stuff. I thought it was awesome.

I went in there on Memorial Day (2007), and (Washington coach) Joe Gibbs says he wants to go talk to me. I'm thinking, "All right, he's going to give me the 'nice job with the draft,' blah, blah. I was leaving to go to Charlotte for the weekend and he tells me that he had to make a change on the defensive staff.

He said, "You know how to break games down?" I told him I did. "All right, we'll teach you the defensive stuff. Our linebackers coach, Kirk Olivadotti, he's done the job a long time. He'll help you out breaking the games down and running the scout team."

(Olivadotti is also on LaFleur's Green Bay staff now.)

I swear to you, I wanted to say no so bad. But I was looking at Joe Gibbs and just said, "Yes, sir." I walked out of there and thought, "What did I just commit myself to?" Hard guy to say no to.

The whole summer, I was sweating bullets. I was breaking games down and trying to learn all that stuff. That staff was awesome. (Defensive coordinator) Gregg Williams was awesome to work for. Jerry Gray was on that staff ... Greg Blache, Steve Jackson, Kirk Olivadotti.

It was just such a different experience, a 180 from that experience in North Carolina. I thought then, "If this is what coaching is, then this is what I want to do."

What were the other kinds of jobs you considered before the UNC GA job?

I had kicked around ideas, just like anyone when you're done with college. I thought it'd be cool to go to Hong Kong. It was going to be an internship in the financial sector. I said, "All right, do I want to get into investment banking?" I thought that'd be pretty cool. I used a connection there.

The more I thought about it, it wasn't really what I wanted to do. I had that conversation with John Bunting, it was about February; it'd been about two months (since the season). I came back kind of quick.

But I'd kicked around a thousand ideas. I can't sit here and tell you I wanted to be this or that. I obviously ended up being a coach.

You mentioned to me after your introductory presser that you'd wanted to be a coach since you were a kid, since you were like 9 or 10. So that was always there for you, in your mind?

It was always there. I just thought since I'd just finished playing that maybe I'd do something different for a different life experience. I knew at some point I wanted to get back into coaching; it just happened quicker than I expected.

So you then almost gave up on coaching after the UNC experience?

Oh, yeah. I just thought scouting might have been better. I thought it may have a little bit more stability than coaching.

Yeah, right. On that subject, you started on Mike Munchak's Titans staff, then Ken Whisenhunt's, then Mike Mularkey's and now Vrabel's. What's the secret to hanging on through coaching changes?

I mean, a lot of it's luck. It's the jobs you're in. If you're a quarterback coach or a coordinator, usually those guys don't get held over. If you're (quality control guy) or an assistant (position coach), you've got a much better shot.

Last year, when Vrabes took over, I'd been in the tight end role. I felt like I had a shot. Certain spots, you almost know those guys don't have a shot. Before that, I'd been in the OC role. Sometimes, (a new head coach) might have a guy. But sometimes if you're under contract, honestly, in the big picture, it's as simple as, "This guy's pretty competent, does a good job, keeps his head down. Do we really want to fire this guy and pay him his money and bring someone else in for 'this' amount of dollars?" I'm not sure that's what happened, but that helps guys a lot, too.

Still, it's unique to be able to climb to the OC role in the same organization and despite those changes.

I've been really fortunate. It's wild how it's worked out, when you step back and take a look at it. When I took this job in 2011, you always kind of look at it, like, "OK, awesome. Get a shot to be back in the NFL. Nashville's great," all that stuff. In your mind, though, you don't think you're going to be here that long. You hope you do a good job and someone gets a job somewhere and can move up, or whatever your goals are.

Stuff kept happening. Some of it was out of my control, when you have a transition. The difference from college, you can't leave if

you're under contract unless they fire you or give you permission. That's worked in my favor, too.

That worked in my favor during the Whiz transition. I wasn't sure what was going to happen. He kind of put us in limbo. We had a conversation, me and a guy named John Gannon, who's now the secondary coach in Indy. Both of us were in those spots. We'd shared an office and he told us, 'Hey, we may keep you. You've got a chance.'

He didn't fire us that first day. We come back from Senior Bowl. John's contract was up and he had a chance to go to Minnesota. So he weighed both. He kind of wanted to stay, but it was a better deal and so he was able to go to Minnesota. I was under contract. Whiz was like, 'Hey, we're going to hold on to you.' But I couldn't have gone if I wanted to. So it's just worked out in my favor.

The word we've heard often with this staff, and particularly with the decision to promote you, is continuity. What do you think the value of that is, especially this time of the year in the spring and summer months? An outside hire would be installing a new offense right now.

It wasn't just blowing smoke. When we come in here and go through the installs, they're very familiar with how we call formations. What mattered to me was what the players knew. Most of these guys knew this, so (this spring) when we came in here we could focus on how to get better running these individual things.

We didn't go through all this stuff where you decide what you're calling a route, like a hook or a curl. For us, it was, "Here's what we're calling it; it's what we called it last year." It's sped up their improvement cycle. The whole four weeks isn't guys breaking the huddle and wondering the language.

Is there continuity value, too, in knowing this specific franchise? (Smith estimates he's one of 10 to

12 football employees who have been with the Titans since 2011.)

Since I've been here, I've seen a lot of change in the franchise. But there's a lot of familiarity. In talking to Matt (LaFleur), that was a tough job for Matt to take. I only say that because, when you're putting in a brand-new offense and you don't know the building; you're trying to move your family; you're trying to learn everybody's name in the building.

And every building is run differently between the personnel and the coaches. That's 32 different ways, the power dynamics from one building to the next. Then you're trying to get a feel for what these guys can do. At least I've been here. I've been with Delanie going on seven years ... Marcus (Mariota), since he's gotten here. It just makes the transition a lot easier. This job would be a lot harder if I had to move to a new city and I didn't know the team. There's no doubt about that.

I imagine a lot of this time (in early spring, before OTAs and minicamp) is spent envisioning what you want this offense to look like and be. Do you feel like there's a higher ceiling than what we saw a year ago, when the offense was ranked in the 20s in most categories?

We have high standards, but if you start worrying too much about stats and the rankings — it's like listening to criticism. Some criticism you need. You need constructive criticism. But if you start playing to always appease everybody or you're playing for (statistical) rankings, that may not be the best way to play team football.

Last year was unusual. We had a lot of random things happen, going back to the Miami game. To Matt's credit, we go and win those next two games — we knew we were going to sacrifice some numbers. We went into those games knowing there was only one way we could win those. Obviously, we called the fake punt against Houston. We made a couple

of plays on that fourth-quarter drive and made it as ugly as possible. We called 43 runs.

Are you a numbers guy, generally?

There's some good analytics out there. Don't get me wrong. The way the NFL's covered and loud, minority voices grow on Twitter, and you see, "Well, he went runrun." Well, that was the plan. That's what we had to do those two weeks.

We couldn't throw the football, for different reasons. Blaine (Gabbert) gets knocked out of the Jacksonville game, Marcus comes in there and he can't throw the ball down the field. So you're going to have to call the run. It wasn't because we disregarded some obvious tendencies. Yeah, pretty much everybody in the stadium knew we were going to run most of the time in Jacksonville.

(The Titans won 9-6 in Week 3 to get to 2-1 despite a rash of injuries.)

That game was ugly as hell. It wasn't aesthetically pleasing to the fans, but we did what we had to do, which ultimately set us up at the end of the year. The ones you want to have back are like the Buffalo game, where we turned it over a couple of times on the road. Missed some huge opportunities in that game. That game, to me, is, for sure, we deserve all the criticism in the world for that one.

To defend Matt a little bit, those two games (Houston and Jacksonville) can skew some of the end-of-year statistics. As the year went on, we had a run on injuries — we had tight end after tight end having to play. I don't think we — rarely did we ever go into the game with the same starting lineup at O-line. Blaine came in a decent number of times to finish games, started a couple. So, it was a very interesting year.

I say that in defense to Matt. You're right. I've seen some of the stuff; we were ranked in the high 20s. Now we've got this personnel and we should be a lot better.

ARTHUR SMITH

The whole focus, what it boils down to, is whether we can get better as an offense. We'll see where those numbers are by the end of the year, but ultimately what matters is whether we can win enough games to win the division and get in the playoffs.

I remember Vrabel saying that you all had a conversation when he got here and you expressed your career goals to him. What do you remember about that meeting?

I remember it very well. I was down in Mobile at the Senior Bowl. (Special teams coach) Craig Aukerman and I drove down there to go interview with him. He asked me that question. I just answered him as honestly as possible.

He said, "What are your goals?" I told him I hoped to one day be a head coach. But I told him, "To get there, I've got to be a really good tight end coach and a really good offensive coach and play-caller." But long-term, being a head coach, that would be the goal.

Having said that, and I still feel the same way, I've got to do a damn good job at this job. I could give a crap about all the other stuff that comes along with it.

TITANS TES COACH TODD DOWNING HELPING FIGHT FOR EQUALITY AS HIS TIGHT ENDS FIGHT FOR TOUCHDOWNS

BY JIM WYATT TENNESSEE TITANS SEPTEMBER 22, 2020

NASHVILLE – Titans tight ends coach Todd Downing spends his time making his players better to help the team.

With their success, he wants to help make the world a better place in the process.

Downing, who joined the Titans in 2019 after 18 years of previous NFL coaching experience, started an initiative to raise money for 'The 100 Black Men of Middle Tennessee, Inc.', a non-profit organization providing resources to further the academic and social development of black male students in Nashville and surrounding Middle Tennessee.

With each touchdown by a Titans tight end this season, his family is donating \$1,000 to help with the pursuit of equality.

The campaign is off to a good start.

"That really came out of some of the great conversations that I've been fortunate enough to have with my players in the tight end room, which have been steered by coach (Mike) Vrabel and (OC Arthur) Smith, just creating an environment where we can have an open dialogue and talk with one another," Downing said on Tuesday. "It was important to us to do something together, to show unity, to be able celebrate our onthe-field performance incorporating a cause that we knew would help with some of the issues that our society has going on today."

Downing credits his wife, Julie, for doing a lot of research to find a nonprofit organization that met the criteria on a checklist important to his players.

TODD DOWNING

"The 100" strives to help black males in areas such as literacy, academic achievement, self-esteem and positive lifestyle choices.

Downing's mission is to "nurture and enhance the growth, development and opportunities" for young black males by pledging a donation for every touchdown by a Titans tight end this season.

"Our family wanted to kick it off by saying: 'We stand with you, and we support you'," Downing said. "If those issue are important to you, they are important to us. A bunch of people have jumped behind it and it is off and running at a pretty good clip."

It's running at a pretty good clip, alright.

In two games, Titans tight ends have already score four touchdowns, led by three from tight end Jonnu Smith, with two coming in the team's win over the Jaguars. Tight end MyCole Pruitt also scored a touchdown in the opener at Denver. Tight end Anthony Firkser hasn't scored yet, but he has six catches for 50 yards in two games.

"I think I may have to revisit my son's college fund at this point," Downing said with a smile. "But we are appreciative to have everybody join in... I hope (the tight ends) score 100 touchdowns.

"We are excited to be a part of it, and I think it is a great initiative and we are fortunate to be in a place where we can support what is important to my players."

KHARI BLASINGAME

BLASINGAME EAGER FOR OPPORTUNITY TO 'PLAY ON SUNDAY'

BY DAVID BOCLAIR SI.COM NOVEMBER 21, 2019

NASHVILLE – Khari Blasingame knows the difference.

The newest member of the Tennessee Titans, claimed off Minnesota's practice squad last week, has been in an NFL training camp. He has played in preseason games. He even has been in an NFL locker room and involved in daily meetings and practices during the regular season.

The undrafted rookie running back out of Vanderbilt has not, however, played in a regular season game. That could change Sunday when the Titans host the Jacksonville Jaguars in the first game following their bye.

"That's big," Blasingame said.
"Preseason is different than regular season. There's a lot more on the regular season. And that's everybody's dream to play on Sunday. So. I'm really excited."

When the 6-foot, 233-pounder spent time with position coach Tony Dews last week, he did more than just familiarize himself with the playbook. He said they looked ahead to the game against the Jaguars and what Blasingame might be able to do to help.

"We got some stuff in — some gameplan stuff," Blasingame said. "I'm really just trying to learn as fast as I can to see where I can get in.

As the Titans' third running back, he is an option at tailback or at fullback and offers the potential to contribute on special teams. David Fluellen, Rod Smith and Dalyn Dawkins all have filled that role at times this season. Dawkins is the only one who has touched the ball (he has two carries for two yards) and Smith is the only one of the three who has recorded a special teams tackle (he has one).

Fluellen is now on injured reserve and Smith was waived last week, a day before Tennessee signed Blasingame. Dawkins is on the practice squad.

"It's a guy that we scouted and looked at coming out of Vanderbilt," coach Mike Vrabel said. Things didn't work out the first time around (after) the draft, so we continued to monitor him, look, and try to see where he could help us. So, excited to get him some work.

"He'll play fullback. He'll play tailback. He'll play on special teams. We'll kind of see what role he carves out for himself."

The Vikings had one of the NFL's best rushing offenses led by Dalvin Cook, one of three NFL running backs who already have topped 1,000 yards rushing. He signed with them following the draft and spent the entire offseason and preseason with them. They added him to their practice squad at the start of the regular season and there he had stayed until the Titans called and offered the opportunity to be on the active roster.

With Tennessee, he joins a team that is 15 in the league in rushing offense and has two established veterans in Derrick Henry, the primary ball carrier, and Dion Lewis, a change-of-pace back who figures prominently in the passing game.

"Of course, I want to contribute on special teams. That'll be huge," Blasingame said. "And then on the offense, just finding a role, finding a lane where they need me. Fullback, tailback – whatever I can do – pass protection. I'd love to get in and do some things to help the team.

"... Minnesota, they invested a lot and helped develop me. I really had a good relationship with those coaches up there. At the end of the day, it's a great opportunity back down in Nashville with a good team fighting for a playoff spot. So, I had to come and try to get active.

BREON BORDERS

AFTER GETTING CUT BY SEVEN NFL TEAMS, BREON BORDERS MAKING IMPACT FOR TITANS | ESTES

BY GENTRY ESTES THE TENNESSEAN NOVEMBER 24, 2020

Titans cornerback Breon Borders doesn't mind sharing his story.

What he went through growing up, he's actually grateful for it now. It helps explain how he got to where he is, and how he broke a depressing cycle in his family and hometown. It's a story of tough lessons met by a tougher mentality.

A short memory, staying confident and positive, not feeling sorry for himself — these things have been useful for an undrafted NFL fringe player who's been cut by seven teams in about three years.

"I feel like I'm ready for anything that comes in my life," he said.

And Borders is hopeful that his eighth team is the charm. Because in his fourth NFL season, he's finally getting a real shot.

He went from joining the Titans' practice squad in Week 3 to the COVID-19 list to, not long after that, his largest role as a pro. With Adoree' Jackson injured and Johnathan Joseph released, the 25-year-old Borders has started at cornerback opposite Malcolm Butler the past three games.

"Hopefully, this will be the team for him right here," said Yvonne Bennett, Borders' grandmother.

The Titans have needed Borders. They've heaved him into the fire, too, quickly promoting him ahead of some more experienced defensive backs.

On a team that keeps demonstrating resiliency, Borders has fit in.

"I wish Breon could verbalize to young men today that think they want to play pro football what he's had to go through from team to team, but there's a reason he keeps turning up," said David Cutcliffe, Borders' head coach at Duke University.

"... He went through a lot of tough times growing up. God is good is what I think when I hear about Breon doing so well."

'She was my world'

Borders is from Statesville, North Carolina, a town of fewer than 30,000 about a 45-minute drive north of Charlotte.

Former NFL linebacker Vinson Smith was from Statesville, but Borders grew up idolizing wide receiver Randy Moss. From a young age, Borders would point to pictures and tell his family that's what he was going to do one day.

Those aspirations didn't change over the years, even as much around Borders did.

"My immediate family went to prison for drugs when I was 7," he said. "That kind of devastated me. ... It was like a drug chain. My family was just real heavy into drugs. When one person went down, everybody went down."

From birth until almost 7, Borders was raised by Bennett. Her daughter — Borders' mother — was young. He wasn't around his father much, he said.

Three short paragraphs in the Charlotte Observer in 2002 described the event that upended Borders' childhood. A cocaine conspiracy case in Statesville, the Observer reported, resulted in prison sentences for four family members, Bennett included.

"She was my world," Borders said of his grandmother. "She was my everything. When she left, I feel like she left kind of suddenly. It didn't really hit me the first or second day. But the third day, I had to go live with my aunt. It was hard, but she instilled my core values in me that I

still hold on to today. And, I'm grateful for that."

Borders credits Sandra Reid, his great aunt and Bennett's sister, for keeping him on the right track. Bennett returned when he was 14, and Borders went back to live with her. During that stretch, Borders was separated from his brother — who lived in another home — and most of his family.

"Even though it's a messed-up situation, I feel like that situation prepared me for life," Borders said. "For seven years, I didn't see my mom, dad, my grandma, my brother. From 7 to 14, it was a huge lesson that I had to overcome. When I did, I felt like I could get past anything."

Reid had kids of her own, and she was disciplined. She told him he'd better be on the porch when the streetlights came on.

When Borders' grades slipped in middle school, Reid benched him for a football season, she said.

"I know that he missed his grandma," Reid said. "I know that, because we talked about that. And he did. But still, he was OK, because we were all a part of his life."

Years later, he did so well in the classroom that he ended up being able to attend Duke. Clearly, football skills didn't suffer, either.

"The actual work isn't easy," he said, "but to make the decision to work and do what I need to do, I mean, it was easy. I'm trying to honor the sacrifice that my grandma made for me."

Borders' NFL success is a growing source of pride in Statesville. It has long been a source of pride for Bennett and Reid, on and off the field.

"Even without the football," Bennett said, "just the fact he went to Duke."

Rising to the occasion

As a freshman in 2013, Borders played in all 14 games for Cutcliffe's Blue Devils.

In the ACC Championship Game that season against eventual national champ Florida State, Borders intercepted Jameis Winston twice.

"He just could rise to the occasion," Cutcliffe said, "and I believe that's what he's continued to do in his professional career. If you give him a shot — a legitimate shot — he's going to rise to the occasion. And he's always got a smile on his face. He's great in a locker room. He's just good people."

Borders started every game for the next two seasons. As a junior, he played the most snaps on Duke's team and led the Blue Devils in interceptions for the third year in a row.

His senior season was going ever better until he was sidelined late in the year by a staph infection. He ended up losing about 30 pounds, "and I'm already not the biggest guy," said Borders, who is listed by the Titans as 6-foot, 189 pounds.

That ordeal likely impacted his draft stock. The Raiders signed Borders in 2017 after he wasn't selected. He ended up making their practice squad, beginning an NFL odyssey from Raiders to Bills to Texans to Jaguars to the Washington Football Team to Steelers to Dolphins and now the Titans.

"Every time one team lets him go," Bennett said, "it just really breaks my heart because I know he loves football so much. He'll say, 'Well, another team will pick me up. Don't worry about it."

"I'm trying to look at it in a positive way," Borders said. "I'm visiting all these different cities, meeting all these different people, learning from all these different coaches. Of course, I want to be grounded somewhere, but I'm grateful to continually get picked up. I'm doing something right if I'm getting picked up over and over again."

BREON BORDERS

Though Borders was signed to the Titans' practice squad in Week 3, he said he didn't actually get into the team's building until about four weeks later. He had to quarantine for COVID-19 initially because of contact tracing. Then as the team fought an outbreak, he learned he'd caught COVID-19 himself.

"I had a slight headache for maybe a day or two, but it wasn't bad at all," said Borders. The worst part might have been having to spend weeks quarantining in a hotel in a new city, all the while logging into virtual meetings and trying to learn the Titans' defense.

When the time came to play, though, he was ready.

"He's come in here and he's learned the defense," Titans secondary coach Anthony Midget said. "He's met extra with us to pick up the scheme. Every opportunity he's gotten, he's taken advantage of it. That's why he's out there playing for us now."

Back home, Titans fans are being created quickly. Among them are Borders' two young children — 3-year-old son Breon Jr. and 1-year-old daughter Ashley — who are still in Statesville.

"They're young," he said, "but I have to figure out how to teach them those same lessons and values that I was taught, but not with the same experiences."

He misses them, and he's hoping that if his time on the Titans becomes more permanent that they can move to Nashville.

If that happens, Borders' story will become more well-known — and an inspiration to those who run across it

"I'm unbelievably proud," Cutcliffe said. "He is proof (of) what we all need to think about right now when we want to complain about 2020. ... The more I learned about what he had to overcome in his youth I just became a fan. It is a valuable lesson

that through difficult times the opportunity to grow is there."

UNHERALDED ROOKIE LINEMAN AARON BREWER STEPS UP FOR TITANS IN FIRST NFL START

BY JIM WYATT TENNESSEE TITANS NOVEMBER 23, 2020

BALTIMORE – Titans rookie Aaron Brewer had prepared as a starter all week, but as the hours ticked down to Sunday's game against the Ravens, he got emotional.

Brewer, an undrafted rookie from Texas State, was about to make his first NFL start.

"There were actually a lot of emotions (before the game)," Brewer said. "(I thought) of how far I'd come, and where I came from, and just how many people don't make it. After everything I'd been through, I went out there with my guys, and being able to fill that spot for Rodger Saffold and come out with the dub, it was amazing. A whole bunch of emotions came."

With Saffold ruled out, and center Ben Jones questionable for the game with a knee injury, the Titans knew they'd have to do some shuffling. Jones ended up starting, and Brewer ended up starting at left guard. The Titans had to make even more adjustments in-game, as David Quessenberry ended up replacing Ty Sambrailo at left tackle after he was injured during the game. Jamil Douglas had to step in at center when Jones left briefly.

Brewer played all 70 snaps at left guard on a day when the Titans ran for 173 yards, including 133 by running back Derrick Henry. Quarterback Ryan Tannehill was sacked twice in the contest.

"You know, I can tell you without watching the film that he competed his tail off," Titans coach Mike Vrabel said of Brewer, who played sparingly in five games earlier in the season, working on special teams. "He competed because I know that,

AARON BREWER

that is why he was in there. I thought he earned the right to be out there. We wanted to take a look at him. Jamil [Douglas] is a guy that we have a lot of confidence in. We just didn't know where Ben [Jones] was going to be in his efforts. There are so many guys that are battling through, that I would hate to start sitting here and naming them by name. There are a lot of guys who are playing far less than 100%. I am so proud to coach them and watch them compete. But [Aaron] Brewer, I thought he earned the right. He loves football, he competes. He is tough, and I knew he was going to fight in there for me."

Rated as a two-star recruit by Rivals coming out of Skyline (Texas) High School, the 6-foot-1-inch, 274-pound Brewer appeared in 48 games with 47 consecutive starts over four seasons (2016-19) at Texas State.

He was pumped to celebrate on the field as Henry raced into the end zone for his 29-yard touchdown run in the team's 30-24 overtime win.

"That got me excited, all riled up," Brewer said with a smile. "I am happy as hell for him, and glad the o-line could open things up, with the o-line, receivers, tight ends and running backs, everybody jut opened it up for him to get it done."

A.J. BROWN

TITANS WR A.J. BROWN ON HIS NEW HOME IN TENNESSEE, AND HIS NFL ASPIRATIONS

THE ROOKIE RECEIVER
FROM OLE MISS,
SELECTED IN THE
SECOND-ROUND OF THE
NFL DRAFT, IS ADJUSTING
WELL IN HIS FIRST
SEASON

(AS TOLD TO BY JIM WYATT TITANS ONLINE) NOVEMBER 18, 2019

NASHVILLE – My new home in Tennessee really does feel like home.

Even before I was drafted by the Titans, I came to town on a pre-draft visit. I talked to coaches and other people with the team, and I got a good feel from them right out of the gate. From the start, I felt like this could be the place for me, even though I didn't know a whole lot about the Titans. I knew about Steve McNair since he's from Mississippi, but for the most part I didn't know a whole bunch about the team before then. Still, it just felt right.

So when the Titans ended up picking me, I was really happy because my new home was not far from where I grew up in Starkville, Mississippi, and where I played college ball at Ole Miss. And I knew from the start it was a blessing because my family would get to come watch me play.

Making things even better? My older sister, Reva, lives in Nashville, so that was huge for me. She's 28, several years older than me, so it was nice to have her here to help me get settled in. Really, that was huge for me. When you go to a new place, you want to be around your family and she would cook me home-cooked meals, and she just made me feel like I wasn't alone.

I was 21-years-old when I got drafted and going off to live on your

own is an adjustment, different from college. Having my sister here helped, but I think me just being the way I am helped too. I am a homebody. Most 21-year-olds when they get drafted are probably in the streets, running around. But that's not who I am, and it will never be who I am. My dad, Arthur, he doesn't have to worry about me getting in trouble.

A.J. Brown with his father, Arthur, and sister, Reva (center photo) who lived in Nashville prior to the Titans selecting Brown in the 2nd Round of the 2019 NFL Draft.

A.J. Brown with his father, Arthur, and sister, Reva (center photo) who lived in Nashville prior to the Titans selecting Brown in the 2nd Round of the 2019 NFL Draft.

Iam all about football. I love the game, and I want to be great. I'm always working at it. When I take a break from the game, I like to watch movies, play video games. I am really good at shooting pool, so that's what I do when I have free time. It takes me away from the world and helps me get away. Sometimes I play some music and I shoot pool for hours.

But really, football is my life. I get really bored in the offseason. I mean really bored. Because you can work out all day, and work out a million times, but there is nothing like being in season and playing ball and doing what you love.

I was so excited to get started with the Titans. When I got drafted, I wanted to show what I was made of. I had a lot of expectations coming in, and I wanted to establish myself in training camp. Unfortunately, I couldn't because I suffered an injury, so I had to sit down and wait, and be patient. I knew when I came back I'd have to put myself in a position to be ready, so I got the mental part of the game down, and I leaned on my teammates.

My veteran teammates, they helped me out a lot. I wouldn't be where I am today without those guys. They helped me out with the plays and everything, kind of like big brothers.

When I finally got healthy and more comfortable, I started to feel like myself and I started playing ball and it was good to make some plays and good to start helping the team.

Ten games into my first NFL season, I think it's gone OK as far as my expectations go. Of course, there are some plays I would like to have back, but I feel like I've gotten better and the second half of the season I want to take it to another level.

A.J. Brown celebrates one of two TDs with teammates during the Titans-Falcons Week 4 game in Atlanta.

Along the way I feel like I've also grown up a lot, too, and I've seen the NFL is a serious business. All of us as players, we support one another and are in this together and we want to win. I've already seen players come and go, and I've seen changes.

Take quarterback Marcus Mariota, for instance. I've only been around him six months and I've grown to respect that guy so much. When we played the Broncos in Denver back in October and he was replaced in the lineup, I admit that was very hard for me. I got really emotional during the game, in fact, I think that's why I got a pass interference penalty called on me, because I was so frustrated. I ended up throwing the guy from the Broncos to the ground and I got a penalty. I admit, I was crying during the play. And after the game, I was still emotional because me spending time with Marcus and really getting to know him, he became a brother to me. To see something like that happen to a great person, it was tough to deal with. I always tell him he's such a pro in the way he handles himself. and I want to be like that myself.

But I understand why decisions have to be made, and as a team and as a player you have to do your job and focus on yourself and how you can do better. I have so much respect for Ryan Tannehill, too, and how he

plays the game and he's done great. And I am going to do everything I can to be the best player I can be to help him, and to help the team.

I know I'm still just a rookie, and I know right now I am laying the groundwork for my career and I want to keep getting better and better. This is just the beginning.

I want my teammates to see me work, and I want them to know how important football is to me. I feel like I can be the best receiver in this league, I really do, and that's what I am striving for – to be the very best. And I really believe I can get there.

I mentioned my home earlier, and I know being where I am today, I have a great opportunity in the NFL. I mentioned my dad earlier, too, and he's the one who instilled in me to work hard at a young age. He's retired now, but he worked for the electric company and I remember his work ethic. He was a good athlete growing up. His sport was baseball, and he was really good at it. And he always pushed me to be the best I can be. I still remember him telling me at a very young age: If you are not trying to be the best, then you need to find something else to do. So I have to give my dad credit for giving me that competitive edge an pushing me, and now it is up to me.

I want to be successful in Tennessee. I want to prove the Titans made a smart move by picking me. I am trying to retire here. I know it is going to take a lot of work to reach my goals and to have the success I want to have, but without a doubt I am willing to work to make it happen. I am just getting started.

TITANS ROOKIE A.J. BROWN HAS ADMIRER IN FELLOW MISSISSIPPIAN JERRY RICE

BY TURRON DAVENPORT ESPN.COM DECEMBER 8, 2019

(Editor's note: This story originally published on May 13, 2019.)

NASHVILLE, Tenn. -- When Mississippi native A.J. Brown flew to the Bay Area before the draft, he didn't just meet with San Francisco 49ers brass -- he got to meet a Hall of Famer who grew up not far from Brown's hometown of Starkville.

Jerry Rice, the wide receiver who redefined the position as a perennial MVP candidate in the 1980s and '90s, is from Crawford, Mississippi. That's just a 30-minute drive from Starkville, where Brown -- the wide receiver the Tennessee Titans selected at No. 51 in the second round -- was a high school star.

Rookie WR A.J. Brown took advantage of a predraft trip to the Bay Area to meet Hall of Famer Jerry Rice. Courtesy of A.J. Brown

Brown often mentions current pro receivers such as Julio Jones as players he modeled his game after, but he has no hesitation pointing out that Rice is the greatest of all time.

"I watched Jerry Rice. I go on YouTube and watch his routes. Even though he played back then, he still offers things that I can put in my toolbox," Brown said after the Titans' second rookie minicamp practice. "We're from the same area, Oktibbeha County. We connected. That's the GOAT. My people got in touch with him, and he was down from there."

Rice took Brown on the infamous horse trail at Edgewood Park and Natural Preserve in Redwood City. The trail is known as one of Rice's primary training grounds.

"When I got drafted by San Francisco, I thought about

Mississippi," Rice said during the run via a video on NFL.com. "I said if I have success in the NFL, that will open the door for so many other guys. Look at your opportunity right now. You're getting ready to live your dream."

In the video, Rice emphasized the endurance benefits he reaped from running the hill, crediting it for his ability to excel in the fourth quarter and function at his best despite being tired during his career.

If getting to work out with the greatest wide receiver ever wasn't enough, Brown even got the opportunity to wear Rice's Hall of Fame ring and his three Super Bowl rings.

Rice is proud to see another wideout make it to the NFL from the 662 area code.

"He's from my hometown and represents it the way I did," Rice said of Brown. "This kid has an amazing work ethic. I am so glad I got to spend time with him and can't wait to watch him do work," Rice said on Instagram after running the hill with Brown.

BROWN REDEFINES WHAT'S POSSIBLE FOR TITANS ROOKIE RECEIVERS

BY DAVID BOCLAIR SI.COM DECEMBER 9, 2019

With one catch, A.J. Brown raised two standards for Tennessee Titans rookie wide receivers.

The second-round pick out of Ole Miss became the most productive first-year receiver of the Titans era (1999-present) in terms of yards and touchdowns when he went 91 yards for a score in the second quarter Sunday against the Oakland Raiders.

With that one play, he blew past Kenny Britt, who had 701 receiving yards in his rookie season, and broke a tie with Kendall Wright, Dorial Green-Beckham, Justin Hunter and Tyrone Calico, all of who had four touchdown catches in their first NFL campaigns. It was a play-action pass on first down, and Brown caught the ball right at midfield, broke one tackle, outran another defender to the end zone and gave the Titans their first lead en route to a 42-21 victory.

"It was a play we talked about this week and then made an adjustment late in the week," quarterback Ryan Tannehill said of what also was the longest completion of his career. "To go out and execute it and have A.J. not only catch it but to finish it off was huge."

With three games still to play this season, Brown has 39 catches for 779 yards and six touchdowns after he caught five passes for 153 yards and two touchdowns against the Raiders. It was his third 100-yard receiving effort of the season and his second in the last three weeks.

"A.J. has shown time and time again that he's dangerous with the ball in his hands," Tannehill said. "He's big, strong and physical. ... He's come up big for us several times this season and that doesn't need to stop anytime soon. I love seeing it."

A rundown of the top Tennessee Titans rookie wide receivers, based on receiving yards in their rookie seasons:

Player | Drafted

Year | Yards | Receptions | TDs

A.J. Brown | Second round

2019 | 779 | 39 | 6

Kenny Britt | First round

2009 | 701 | 42 | 3

Kendall Wright | First round

2012 | 626 | 64 | 4

Dorial Green-Beckham | Second round

2015 | 549 | 32 | 4

Tajaé Sharpe | Fifth round

2016 | 522 | 41 | 2

Corey Davis | First round

2017 | 375 | 34 | 0

Brandon Jones | Third round

2005 | 299 | 23 | 2

Roydell Williams | Fourth round

2005 | 299 | 21 | 2

Courtney Roby | Third round

2005 | 289 | 21 | 1

By halftime, which ended in a 21-21 tie, Brown had four receptions for 141 yards and two touchdowns. He added one in the second half.

The long touchdown catch, though, was all he need to separate him from his current teammates on this day. It was all he needed to lead the team in receiving yards for the third straight game and the sixth time this season. Nine other Titans players caught at least one pass at Oakland but none

finished with more than 47 receiving yards.

"He's got great play strength," coach Mike Vrabel said. "He plays strong through the catch. Ryan gave him a great ball he went up and got on the long one. ... There's going to be contested catches in this league. There's tight coverage. So, we'll just keep working."

"WHY NOT ME?": TITANS WR A.J. BROWN HAS FOUND WAYS TO MAKE HIMSELF EVEN BETTER IN 2020

BY JIM WYATT TENNESSEE TITANS AUGUST 10, 2020

NASHVILLE – A.J. Brown isn't about making preseason predictions.

The Titans receiver isn't about to sell himself short either.

When someone asks Brown if he can lead the NFL in receiving yards and touchdowns this fall, his answer is simple: "Why not me?"

"That's my approach with anything," Brown said. "Other guys do it, so, "Why not?"

Brown was a playmaker for the Titans in 2019, when he led all rookies with 1,051 receiving yards while also scoring eight touchdowns among his 52 catches.

Brown became the first rookie since Hall of Famer Randy Moss (1998) to have a minimum of 50 catches, 1,000 receiving yards and five touchdowns while averaging 17-plus yards per catch, plus four touchdown catches of 50-plus yards. He was the only NFL rookie since 1970 with 1,000-plus receiving yards and an average of 20-plus yards per reception, and he led the NFL with 605 receiving yards over his final six games of the regular season.

Brown said he's watched a lot of film on himself this offseason, and he's found ways to improve. He knows one challenge he'll face this year is everyone will be gunning for him.

"Julio Jones, Michael Thomas – everybody knows they're coming, but you still have to go out and play," Brown said of some of the NFL's best receivers. "That's my approach. Regardless of the film, whatever I did last year, nobody

cares about that. You still have to come out and play every week, and that is what I learned last year, week in and week out."

Brown has also worked this offseason to get into the best shape of his playing career.

While watching film this offseason, he noticed he looked fatigued in the fourth quarter of games during his rookie season, and thinks he perhaps gave some things away as a result because of poor technique and giving hints to DBs about his routes.

"(I have to) make sure my pad level is the same all the way through the whole route," Brown said. "Just not putting on your turn signal before you turn."

"I have to be able to go through the entire game and make my routes look the same," Brown added. "I have to be well-conditioned, and that's what we preach with the Titans. It's a key thing with Coach (Mike) Vrabel. ... Looking back at some film, I left some plays out there because I was a little tired. I want to be all-around complete."

Brown, who finished third in the NFL Offensive Rookie of the Year category a year ago, said he feels like a different player heading into training camp compared to last year, when he spent a good part of the offseason getting ready for the NFL Draft.

Earlier this offseason, Brown said part of his plan includes catching 1,000 footballs a day.

"I am definitely in a better place (physically), and I'm in a better shape mentally as well," Brown said. "Last year I was flying and going places, and I never could really sit still and put in the work.

"So I had time (this offseason) to get my feet up under me, and I really put in the work to get myself in the best shape possible coming into camp. It is only going to get tougher – we are going to Denver (in Week One), and the air is really thin up there." During a video conference call on Monday, Brown said he's also following the best advice anyone has ever given him as a pro.

It came from future Hall of Fame quarterback Tom Brady during Titans-Patriots joint practices a year ago in Nashville.

"He told me: Work on the things you know you need improvement on, so you won't have no weakness," Brown recalled. "Everybody works hard, but everybody knows what their weakness is. Work on your weakness so you have no weakness."

TEAMS ALREADY KNEW ABOUT A.J. BROWN'S AFTER-THE-CATCH ABILITY. NOW THEY'RE LEARNING ABOUT HIS VERTICAL THREAT

ERIK BACHARACH THE TENNESSEAN NOVEMBER 9, 2020

By now, A.J. Brown is known to his opponents as a menace after the catch. The Bears saw it in the first quarter of Sunday's game, when the Titans wide receiver caught a pass that went for a 38-yard gain and included 26 yards after Brown broke a tackle.

But teams also are actively learning about Brown's ability as a vertical threat. In the Titans' 24-17 win over Chicago on Sunday, the Bears learned the hard way.

In the second quarter, Brown raced down the left sideline on a go route with Chicago's Buster Skrine draped all over him. Still, Brown beat the over-the-top safety and did just enough to fend off Skrine at the end of the route to secure a contested deep ball.

Ten yards later, Brown was extending the ball over the end zone's plane for a touchdown that gave Tennessee a 10-0 lead. The catch went for a 40-yard gain.

"It's at least got to be on film that you can take a guy over the top, then they got to worry about something else," Brown said when asked how important it is to show that he has downhill running ability. "They got to worry about the catch and run ability, so a couple of things added to the arsenal is not a bad thing."

Giving defenders more to think about can only help, said Brown, whom the Titans selected out of Ole Miss in the second round of the 2019 draft.

The second-year wide receiver explained that Chicago defensive backs had jumped the route on each of the first two short passes intended for him, both of which fell incomplete.

"We had to let them know we will take them deep," Brown said. "We had to let them know so (Chicago defensive backs) could sort of back up a little bit and be a little more conservative."

So quarterback Ryan Tannehill dialed up on a deep ball for Brown on a third-and-9 on their second possession. Some miscommunication led to the ball sailing over Brown.

"We were just a little off for whatever reason," Tannehill said.

But with Bears defenders continuing to stick closely on Brown's case, he wouldn't be denied the second time Tannehill looked deep for him.

"He continues to take steps in the right direction," Tannehill said of his top target, "and we're just going to keep pushing him along that way."

Brown has earned an 86.6 grade from Pro Football Focus through the first nine weeks of the season, which is the top grade among second-year receivers. Philadelphia's Travis Fulgham and Seattle's D.K. Metcalf are right behind Brown.

And there's also this: Brown leads the NFL in 40-yard touchdowns over the past two seasons with seven. Kansas City's Mecole Hardman and Tyreek Hill are next on the list, each with six.

Brown had been doing most of his big-play damage with his after-the-catch ability. But with the tape of Sunday's deep ball, Brown is now giving teams more to think about as he emerges into one of the league's top receivers.

"My confidence is still growing," Brown said. "I like to tell myself I haven't done anything yet, never too high, never too low. I'm still working every day, always trying to improve something to my game. I'm not where I want to be, but I feel like I'm getting there."

A.J. BROWN STILL LEARNING FROM OLE MISS' CURRENT SUPERSTAR

BY JOHN GLENNON BROADWAY SPORTS MEDIA NOVEMBER 24, 2020

One of the NFL's best young talents, Titans wide receiver A.J. Brown was asked recently which players he watched on a regular basis.

He shared two names, the first of which came as no surprise: Atlanta's Julio Jones, who's topped 1,000 receiving yards seven times, making the Pro Bowl each of those seasons.

The second? A little more eyeopening, considering he doesn't even play in the NFL – not yet, anyway.

But Brown and Elijah Moore have been enamored with one another ever since Brown hosted Moore's recruiting visit to Ole Miss more than three years ago.

In fact, on the first day Moore arrived on campus as a freshman, Brown told him to put on his cleats, his practice gear and "teach me everything you know." Weeks later, Brown, who was a junior, moved Moore out of his dorm room and into the extra room of Brown's apartment, realizing "he really has the same mindset that I have."

Though Brown has spent the last two years playing in the NFL, he and Moore have stayed as close as brothers, talking every day. It shows the strength of their relationship, first and foremost. But the close connection is also a sign of the respect Brown has for Moore, who is in the process of torching college football this season. He leads the NCAA in receiving yards per game (159.3), has topped 200 receiving yards three times in seven games, and needs just 12 catches to pass single-season Brown's school record of 85 receptions.

Those kinds of numbers come as little surprise to Brown, who puts Moore in great company.

"I watch a lot of football highlights or whatever, but I only really study two people – Julio Jones and Elijah Moore," Brown said. "They're the only two people I watch and steal as much as I can from."

Said Moore: "To be honest, I don't really pay too much attention to a lot of other people either, but I definitely watch A.J. and (Seattle's D.K. Metcalf) for sure. So yeah, that means everything to me, for him to say that. A.J. is my big bro', man."

"We became really, really close"

It wasn't so long ago that Brown himself was tearing up the college football scene at Ole Miss, putting together a career that would include 189 receptions and nearly 3,000 receiving yards from 2016-18. He met Moore during the summer of 2017 when the four-star recruit paid a visit to Ole Miss. Something clicked right away between the two, as they recognized similar traits in one another — most notably a determination to succeed.

"It was like I was talking to the same person — like I was looking in a mirror and talking to myself, just how he moves, how he thinks, how he goes about his days, his goals and stuff like that," Brown said. "So we hit it off really, really quick."

Added Moore: "We kind of became really, really close. He's a great dude. I don't really connect with most people. But he kind of reminded me of my brother. He's a quiet dude, and people that are quiet, you kind of value their opinion because they only talk at certain times."

In June of 2018, the 5-9, 185-pound Moore arrived at Ole Miss for good, ready for his first season in the SEC. But first things first. Brown knew that Moore, a Ft. Lauderdale, Fla., native had been working out with a very popular trainer in South Florida. So upon Moore's arrival on

campus, Brown – always eager to improve – told the young wide receiver to put on the practice cleats and teach him everything he'd learned from the trainer.

"I had taught myself everything I knew at that time," Brown said. "I'd never been able to go to that trainer in Florida. So I told (Moore) 'Teach me everything you know. Right now. Everything you know.""

Recalled Moore: "It's funny because when I first came here, A.J. was killin' it at the time. You would think he would be one of those players that knows it all. So it really threw me for a loop when he said, 'I want to learn everything you know.' But he's that type of person. He's one guy that will never get comfortable."

"We believed in something nobody but us could see"

Brown was readying for his third and final season at Ole Miss at the time, so consumed in bettering his craft that he chose to live alone, wary of getting distracted by peers.

"At the time, I just felt like my mindset for my friends and stuff, it wasn't a match," Brown said. "I'd rather just be myself and just work hard, do what I do."

But as Brown continued to recognize the same kind of traits – single-mindedness, discipline – in Moore, the upperclassman asked the freshman to move into a spare room at his apartment. In no time at all, the two were motivating one another to get up for early training sessions, the hunger of one athlete matched by the other.

"I definitely told him, 'Move in,' because with two mindsets that think alike, we're going to cover some really strong stuff," Brown said. "So we were pushing each other, getting up early in the morning before (team workouts) even started. It was really insane, like we really believed in something that nobody but us could see."

"He took me under his wing and we ran with it"

The hard work paid off for both that year, as Brown set Ole Miss single-season records for receptions (85) and receiving yards (1,320) while tying a school record with six 100-yard receiving games. Moore was a freshman playing behind both Brown and Metcalf, but still totaled 36 catches for 398 yards and a pair of touchdowns, thanks in part to his mentor's help.

"He wasn't on too high of a pedestal to learn something from me or to teach me something," Moore said of Brown. "He just always lent an ear. He kind of took me under his wing and we just ran with it."

The big numbers have continued to flow for both receivers over the last two seasons as well.

A second-round draft pick of the Titans in 2019, Brown wound up finishing third in the NFL's Offensive Rookie of the Year last season after topping 1,000 receiving yards and snatching eight touchdown passes. With 36 catches and seven touchdowns in just eight games this year, he's on pace to top his rookie marks in both those categories.

But how does one describe what Moore is doing on the collegiate level this season?

He's caught at least 10 passes in six of the Rebels' seven games, topped 200 vards against Florida, Vanderbilt and South Carolina, and leads the nation with 1,054 receiving yards – the most ever for an SEC receiver through seven contests. Ole Miss coach Lane Kiffin recently compared the speedy, explosive slot receiver to former NFL great Steve Smith, who spent 16 seasons in the league and caught more than 1,000 passes. Moore's Kiffin believes explosiveness, stop-and-start ability and route running should make him a first-round draft pick.

"To be honest, I think Elijah could come up here right now and hold his

own in the NFL," Brown said. "We trained in the offseason with some NFL guys, and he was holding his own against (Titans) guys like (Malcolm Butler), players like that.

"So I'm still watching everything he does. We're always learning from each other, always trying to steal stuff from each other."

"It's more about life"

The information flow between Brown and Moore is rarely interrupted, as the two find a way to talk or text on a daily basis.

On some nights, Brown might offer football tips, advising Moore on route concepts and coverages, blocking angles or proper use of hands. More often than not, however, the chatter eventually shifts away from the football field.

"We'll talk ball for a few minutes, but then we'll put that all to the side," Brown said. "I tell him, 'Don't worry about football,' and he tells me the same. It's more about life, dealing with real-life problems and just trying to help each other out."

Moore enjoys it when the two speak about their faith, something he said Brown has helped make more of a priority for the little brother in the relationship.

"That's one of the main things he talks about," Moore said. "He's always uplifting and he's always positive. Something could be bad and he finds a way to still smile through it.

"That's one of the things I admire most about him as a big brother. I look up to him as one of my idols."

JAYON BROWN

PROUD "UNCLE": FORMER NFL GREAT WILLIE MCGINEST PROUD OF JAYON BROWN'S SUCCESS WITH TITANS

BY JIM WYATT TITANS ONLINE FEBRUARY 21, 2019

NASHVILLE – Willie McGinest is able to say he knew Titans linebacker Jayon Brown way back when.

And because of it, he smiles when talking about Brown's success.

"He has always had the mentality, and the work ethic, from youth football to high school, all the way up," McGinest said of Brown. "He's a guy who never gave up on himself. He always worked. He always walks around with a smile, but he will work his butt off. I'm really proud of Jayon."

McGinest, an analyst with NFL Network, played from 1994-2005 with the Patriots before playing three more seasons with the Browns (2006-08). McGinest played in two Pro Bowls while in New England, and won three Super Bowls with the Patriots, where he was teammates with Titans coach Mike Vrabel. He's in the New England Patriots Hall of Fame.

McGinest is also close with Brown, who just finished his second season with the Titans.

Brown said he wears No.55 because it's the number McGinest wore during his playing days.

Like McGinest, Brown is from Long Beach, California, and he went to Long Beach Poly High School. McGinest has been close friends with Brown's father, Jason, since they were youngsters.

"Willie has always been around my family growing up, so he's pretty much my uncle," Brown said. "He's helped me out throughout my career, and even today we'll go over

"He gives me tips when I need them, when I ask for them. Even when I don't ask for them, he'll give them to me," Brown continued, smiling. "He's a guy who has tried to help me throughout my career, and he's helped me a lot."

Jim Wyatt

J

@jwyattsports

.@WillieMcGinest raves about @Titans linebacker

@JayonBrown12.

Brown, a fifth round draft pick from UCLA in the 2017 NFL Draft, made a big leap for the Titans in 2018.

He was second on the team with 107 tackles, and he also racked up six sacks and 18 quarterback pressures. He was one of the team's most consistent players.

In the team's finale against the Colts, Brown was a one-man wrecking crew, returning an interception for a touchdown before forcing another fumble — and recovering it — a little later.

"He can be really good," McGinest said of Brown. "He is still learning the game. They ask him to do a lot – he's a cover guy, he can play the run, he can cover a tight end and a back if you need him to. He never has to come off the field, so he is still growing, and he is still learning. I think the sky is the limit."

Seeing Brown excel has been fun for McGinest to watch.

Watching how he's done it makes him even prouder.

McGinest and Brown both made their comments from Super Bowl LIII earlier this month.

"A lot of people always identify players just because of the football side of it," McGinest said. "But this kid has a great personality. He has a great outlook on life, he's happy, and he loves doing what he is doing. And he'll grind - he'll work. I think when you have special guys like that you know they are going to have a bright future, and I kind of knew that with him.

"He's just a great kid, on and off the field."

JAYON BROWN

LB JAYON BROWN MIGHT BE SMALL, BUT HE MORE THAN MEASURES UP FOR THE TITANS

BY JIM WYATT TITANS ONLINE MAY 3, 2019

NASHVILLE – Jayon Brown has made a name for himself in his first two seasons with the Titans, earning snaps and recognition along the way.

It's safe to say Brown is exceeding expectations for his work at linebacker, even if the first reaction he gets from most fans is about his size.

"When they do recognize me, the first thing I get is: 'I thought you were bigger'," Brown said with a smile while on the Titans Caravan this week. "They'll say: You're kind of a slim guy.' I'll be like, 'Yeah, I'm not the biggest. But I get the job done, though.' Hey, I just laugh. I've been hearing that my whole life. It's all good."

Brown, who's 6-foot, 226 pounds, has proven to be more than big enough in a league where small and speedy linebackers are becoming more and more common. In the NFL Draft, the Titans selected former West Virginia linebacker David Long, who's 5-11, 227 pounds.

When Titans coach Mike Vrabel was asked about Long's size, he brought up Brown, which is a good thing.

"The size of linebackers has really diminished over the past 10 years," Vrabel said. "Most recently it is what is playing in college football. The more that offenses become spread out, the more that college defenses recruit athletic, quick, smaller (linebackers). We are very comfortable with where we are with Jayon Brown and his development as a linebacker. I would say that David would probably fit similar to Jayon's size. As long as you give the guy, the player, enough tools in his tool box to play with his skillset and

then try to develop some other things around it, I think that is always something that we are trying to do."

Jim Wyatt

1

@jwyattsports

.@JayonBrown12 makes a new friend on the @Titans Caravan.

Brown has more than held his own with the Titans. In 2018, he was second on the team with 107 tackles, and he also racked up six sacks and 18 quarterback pressures.

He was one of the team's most consistent players.

In the team's finale against the Colts, Brown was a one-man wrecking crew, returning an interception for a touchdown before forcing another fumble — and recovering it — a little later.

Brown played 979 snaps in 2018, including 850 on defense (81.3 %), while also playing 129 more on special teams. He earned nearly a half-million additional dollars in addition to his regular salary as part of the NFL's performance-based pay program, which rewards players based on playing time and salary levels.

Brown didn't hate getting the bump in pay. He was also happy about his jump in play, although he's not too interested in talk about exceeding expectations already.

Heck, he's just two years into his career.

"I am just getting started," Brown said. "It has only been two years of film, so to be back in Nashville again and be able to go into my third year, some guys haven't made it this far. It is a blessing and I just want to keep improving my game and keep on contributing and help us win. But to be able to be on the field and contribute as much as I do as a lateround guy, it's nice I guess."

A fifth-round pick in the 2017 NFL Draft out of UCLA, Brown spent the early part of the offseason in

California training with NFL players like Kenny Clark, Caleb Benenoch, Malik Jackson, Malcolm Smith, David Bakhtiari, and Lance Kendricks, in addition to Titans teammate Matt Dickerson, his former teammate at UCLA.

One of his missions is to improve his stamina, so he'll be able to do even more.

"Just being able to just go hard and full speed every play when I am on the field," Brown said. "It just gives me the ability to make more plays and keep longer focus."

More than anything, Brown just wants to keep getting better.

He's already looking forward to Year 3.

"I just want to keep getting better and improving on my skills and each and every weekend I want to help the defense," he said. "I just want to keep doing me. Keep on doing what I do in this defense, and keep making plays and being a great teammate to my guys in the locker room.

"And hopefully we can keep winning games and this year get back in the playoffs."

NEW HAIRDO, BUT SAME MINDSET FOR TITANS LB JAYON BROWN: "I WANT TO BE THE BEST AT WHAT I DO"

BY JIM WYATT TENNESSEE TITANS AUGUST 12, 2020

NASHVILLE – Jayon Brown has a new hairdo, courtesy of a European vacation earlier this offseason.

But his mindset with the Titans is the same.

"I hold myself to high standards," said Brown, who dyed his hair blue during a stop in Amsterdam. "I want to be the best at what I do."

A fifth-round pick in the 2017 NFL Draft, Brown is coming off another productive season as inside linebacker with the Titans.

In 2019, Brown finished with 117 tackles, seven quarterback pressures, a sack, and an interception, along with four tackles for a loss. He also picked up a fumble and returned it 47 yards for a touchdown in a win at Oakland.

In 2018, Brown racked up 107 tackles with six sacks and an interception, which he returned for a touchdown against the Colts.

In three NFL seasons, Brown has 291 tackles with 8.5 sacks, 31 QB pressures, two interceptions, two forced fumbles and three fumble recoveries, along with 12 tackles for a loss.

Aside from his European vacation in the pre-COVID-19 days, Brown said he spent most of his offseason training in Nashville, "getting faster, stronger, and working on my conditioning."

"Every year when I enter a new year, I want to improve on everything I did good on, and things I didn't do so good on, every year I want to become a more complete player for myself," Brown said. "I want to improve on everything

JAYON BROWN

across the board that I can improve on "

Brown, who began training camp on the team's Physically Unable to Perform list, is back on the active roster and working with his teammates.

And he's excited to be back on the field, preparing for the 2020 season.

"Any time when you step on the field with these guys, and the coaches, it just brings a normal feeling in here, and I just forget about everything that is going on in the outside world," Brown said. "It is a blessing to be able to play this game with my teammates and with these coaches, and to have football back."

As for the new hairstyle, Brown described the color as "turquoise at this point."

"It (started) off darker blue, and fades into this after a few washes," Brown said with a smile during a video conference call on Wednesday. "We'll see how long this lasts, but this is what it is right now."

TITANS CB MALCOLM BUTLER WENT FROM LONG SHOT TO BIG SHOT

BY JIM WYATT TITANS ONLINE MARCH 19, 2018

NASHVILLE, Tenn. – Back in 2014, Titans cornerback Malcolm Butler didn't watch the first half of the NFL Draft.

He turned on the television the last day, but he didn't have high expectations. Not after flying under the radar at Division II West Alabama, and a less-than-stellar pro day performance.

"I was not expecting to get drafted," Butler said. "I thought there was a chance I could go last round, but I didn't really expect it."

After seeing a big wave of undrafted free agents signed by NFL clubs, Butler was still without a job. Then came a phone call from the New England Patriots, inviting him to town for a workout.

It was his shot. Most considered it a long shot.

"It was like 2-3 days after the draft and they brought in 40 guys," Butler recalled. "And I was one of the two out of 40 to make it.

"I went up there ran my 40 hard, and had a good time. I competed out there in 1-on-1s hard. I did a lot of great things the first day I was there, and that's what really put me ahead of a lot of guys and got the most attention."

Butler proved he was worth taking a chance on. The Patriots signed him as an undrafted free agent after he earned the respect of coach Bill Belichick and those around him.

"I kept excelling as the weeks went by, and as camp was going on. I was never going to give up, and I wanted to prove myself," Butler said. "I was making plays on the ball, picking off Tom Brady and picking off (Jimmy) Garoppolo, talking trash and

MALCOLM BUTLER

competing on and off the field, in the classroom.

"I just needed an opportunity, and if I got that I wasn't coming back home."

The rest, as they say, is history. Butler made the team, and he played in 11 games as a rookie.

In his rookie season, he sealed New England's 28-24 Super Bowl XLIX win over Seattle in the closing seconds when he intercepted quarterback Russell Wilson's pass intended for Ricardo Lockette in the end zone. Butler undercut a slant route, picked off the pass and then managed to get to the two-yard line. It was his first career interception.

Butler started 47 of 48 for the Patriots over the past three seasons. He's recorded eight interceptions in his NFL career. He played 98 percent of the defensive snaps in the regular season in 2017, when he recorded 60 tackles and two interceptions.

Now, he's ready to help the Titans, who signed him in the first week of free agency.

"It just seems like it all went so fast," Butler said. "It seems like I was just in New England on a tryout yesterday, and it all goes so fast. I've worked so hard for this. It's been a long journey, but anything that is worth having doesn't come easy. You are going to have ups and downs."

In Tennessee, the 5-foot-11, 190-pounder will join veteran cornerback Logan Ryan, his former teammate in New England, and promising second-year cornerback Adoree' Jackson in a secondary that also includes Pro Bowl safety Kevin Byard and veteran safety Johnathan Cyprien.

Butler said he's ready to do his part.

"As long as I am here I am expecting to show what I am getting paid," Butler said. "I am going to being everything I've got. I have that undrafted mentality. I'm real aggressive, and I can't wait to get out there. I'm just ready to play ball."

LOOK WHO'S BACK: TIME AWAY MADE TITANS CB MALCOLM BUTLER APPRECIATE THE GAME EVEN MORE

BY JIM WYATT TENNESSEE TITANS AUGUST 14, 2020

NASHVILLE – Forgive Malcolm Butler if he's a little extra psyched for the start of Titans camp.

Just understand he waited a little longer for this.

"I'm pretty sure all my teammates can tell just by when we went to walkthrough," Butler said with a smile on Friday. "I'm probably going a little fast, but I missed out on a whole half a season (last year) and I had to sit there and watch my team win. I'm all about winning, but I want to help win, too. I'm just excited to be back."

Butler broke his wrist in the team's November 3 game at Carolina in Week 9 and didn't play the rest of the year. He was placed on Injured Reserve on November 5 and spent the rest of the season rehabbing the injury -- and watching his teammates.

Butler traveled with the team for playoff contests, and the team's eventual trip to the AFC Championship Game in Kansas City, after wins at New England and Baltimore, inspired him even more.

And his time away made him appreciate the game even more.

"I used to be at practice like, 'Man, I'm ready for practice to be over with. It's hot out here. I'm sweating,' just the little things," Butler said. "But when I got hurt, I missed those little things. I miss not being perfect. I miss being out there making plays. So, you don't want to take anything for granted. You want to cherish each and everything. Go hard each and every play because you never know when it's your last play. It taught me a lot of things, be grateful

MALCOLM BUTLER

for the good and bad. Embrace the good in the bad."

Malcolm Butler: I'm Excited to be Back

Butler ended up playing in nine games in 2019, and he finished the season with 30 tackles, two interceptions and 10 passes defensed. It followed a year when he posted 56 stops and three interceptions in 2018, along with 13 passes defensed.

During an offseason when players were banned from Saint Thomas Sports Park because of the coronavirus, Butler went old school with workouts.

He spent most of his offseason in Nashville, working out in his garage and getting treatments so his body would be ready for the season.

"Yes, sir," Butler said. "Bread and butter, hard work, small gym, something like Rocky. I go to the field or the sand, work on my footwork, but as long as I stay in shape and just focus on my technique. I was ready. I knew that once we got back, the coaches are going to work us hard so their work plus my work will lead to good quality."

Butler, who spent his first four NFL seasons with the Patriots, is ready to do his part in 2020.

Now in his 7th season, that includes showing some of the team's younger players the way.

"First of all, I have to come in and do my job and be a leader," Butler said. "You got to do hard work before you can be a leader and try to lead someone else. I just tell Kris (Kristian Fulton) come in, be hungry. He's got to want it. It doesn't matter if you got drafted or not. I was on a football team with a guy drafted and I came in undrafted. They let him go and they kept me. I just tell him it all starts over when we get to the NFL. We're just working together as a group and try and get better each and every day.

"Whatever they ask me to do, I'm here to do it. Outside, inside, safety, whatever it takes to help the team win, I'm here to do it. Wherever they plug me in, I'm ready to work."

BUTLER'S TWO PICKS

MAKES THINGS EASY ON **OFFENSE**

BY MIKE HOGAN SPORTS ILLUSTRATED OCTOBER 14, 2020

Good defense usually leads to success on offense.

That was more than the case in the Tennessee Titans' 42-16 thrashing of the Buffalo Bills, tabbed by many as one of the NFL's best teams entering the matchup.

Veteran cornerback Malcolm Butler recorded his second career multiinterception game, and both of them led to touchdowns. In other words, complementary football pushed the Titans to 4-0 for the first time since 2008.

"It's all about complementary football," Butler said in his postgame press conference. "Get turnovers, try to take the ball to the red zone. (Ryan) Tannehill, A.J. Brown, Derrick Henry, they're going to score for us."

Both of Butler's interceptions put the Titans in prime position for points.

His first came on the game's inaugural possession. On a thirddown-and-four, Bills quarterback Josh Allen fired a strike to a wideopen Andre Roberts down the middle of the field. The ball deflected off Roberts's hands and into Butler's, who returned it 29 yards to the Buffalo 16-yard line.

From there, the Titans had it easy. Two plays later, Tannehill dropped a dime to Brown for a 16-yard touchdown that put the Titans up 7-

"You've got to put everything behind you once you go out there on that field," Butler said of his first interception and the Titans' fast start. "We always talk about complementary football and that's the only way we're going to be able to win. We've just got to go out

MALCOLM BUTLER

there and win and do your job the best way you can, be there for your teammates and just play ball, man."

The Bills drove 76 yards on 15 plays over six minutes to tie the game on the ensuing possession, but did not find the endzone again until the third quarter. While the Titans gave up their share of yards -- 370 of them -- they managed to hold Allen, who has more than proved his worth as a quarterback this season, to a seasonlow 263 yards passing completions on 41 attempts).

second Butler's interception effectively sealed the deal. With the Titans up 21-10 early in the third quarter, Allen and the Bills seemed to be putting a much-needed scoring drive together.

Allen delivered another rocket, but nobody besides Butler was there to catch it.

"I just looked back at my post safety and we were just disguising," Butler said. "I was on the same page with him and we made him think it was something that it wasn't. I just came off my man and got back in the seam.

"... I just knew we were in one coverage and I saw my safety disguise it. So, I said I'm going to make it look like I'm going to do the same thing he's doing. Make it look like whatever we're planning. That's what I did and that probably confused him, so yes, that's what happened."

Butler, who has 15 career interceptions over seven seasons (four with the New England Patriots, three with the Titans). returned the ball 68 yards while evading multiple tacklers and nearly going down to his knees.

The longest return of his NFL career had Butler thinking about his high school days. While Butler could hear coach Mike Vrabel telling him to "get down and take care of the ball," he explained that once he has the ball in his hands, he wants to make a play.

"I always wanted to play offense so once I get the ball, I'm trying to show my skills - my running skills and my vision whenever I get the chance," Butler said. "You know you don't have many opportunities to get the ball when you're playing defensive back. I was always told, 'Don't go down until you're tackled."

Three plays and a roughing the passer penalty later, Tannehill connected with tight end Jonnu Smith for a four-yard touchdown to put the Titans ahead 28-10.

"Like I said, last week -- I guess two weeks ago now -- we got in those positions a couple times and weren't able to finish in the end zone," Tannehill said. "I'm proud of our guys the way we were able to capitalize on those great opportunities given to us by the defense.

"Malcolm made a couple huge plays. I don't know how he kept his feet on the one. I'm screaming at him, 'Get down, get down!,' and he's getting spun around. Somehow, he keeps his feet and flips the whole field for us. Pretty incredible to watch and just a lot of fun."

The Titans had to gut out three finalminute victories before their dominant performance against the Bills.

The last time the Titans played a football game before Tuesday -- 16 days ago -- Butler said the defense had a bitter taste in its mouth after giving up 484 yards of total offense in a 31-30 victory over the Minnesota Vikings.

A big thanks to Butler, the Titans got a better taste this time around.

"We've just got to play complementary football and play as a unit and we'll be tough to beat, but we haven't done anything," he said. "Four games are not enough in this league. We've just got to continue working, grind hard and play together."

KEVIN BYARD IS STILL THE NFL'S BEST-KEPT SECRET

BY ANDY BENOIT SPORTS ILLUSTRATED MAY 28, 2019

NASHVILLE — Kevin Byard plays an often-overlooked position in an relatively small market and hails from a college program most casual football fans have never seen live. So it's fitting that the most famous moment of his career was when a prominent TV personality didn't know who he was.

A few months after Byard received his 2017 first-team All-Pro honor, he tweeted at NFL-legend-turned-TV-star Deion Sanders, questioning how Sanders could name Tyrann Mathieu the game's best safety and "not include the two first-team AP All Pro safeties" (the other 2017 All-Pro safety was Minnesota's Harrison Smith). Upon firing back, Sanders referred to Byard as "a fan," a past great failing to recognize one of football's current greats.

"[Byard is] probably the most complete safety I've played with," says fellow Titans safety Kenny Vaccaro, who quickly follows with an homage to a college teammate, "[future] Hall of Famer" Earl Thomas. "But Kevin Byard, as far as in the box, man coverage, ball skills back deep, he's probably the best I've played with."

Last season, Byard's numbers dipped from eight interceptions to four, 16 passes defensed to eight, and two fumble recoveries to none. He missed out on the 2018 All-Pro team. But the decline in numbers is further evidence that stats—especially for a safety—are finicky. Most football people, especially within the Titans building, believe Byard was better in 2018, and by a significant margin.

"He was," says Titans cornerback Logan Ryan. "You're not going to get eight interceptions every year ... Plus, when you go All-Pro, offenses then know who you are and they're going to try to find ways to factor you out. I talked to guys who played us this year, they said, 'We saw Byard back there [in centerfield], we were not throwing anything deep. We're going to go [to an empty formation] and throw quick game, you have too good a free safety."

Indianapolis Colts v Tennessee Titans

Taking Byard out of games is difficult because he's so much more than just a free safety. "Kevin, to me, is like a younger Eric Berry," Ryan says. "He's the best openfield tackler of our safeties, he covers man-to-man if we're facing the best tight ends. He has the most interceptions out of centerfield. And he's smart on a level that lets us communicate and change blitzes. And he is becoming a better blitzer. He was doing all that by Year 2 in his career."

Byard took it to another level in Year 3 when the Titans overhauled their defensive approach, replacing previous coordinator Dick LeBeau's system with a mix of new head coach Mike Vrabel's scheme from Houston and defensive coordinator Dean Pees's scheme from Baltimore—two of football's most complex schemes to begin with. Titans defensive backs are quick to point out that their secondary, in terms of coverages, disguises and especially blitzes, does more schematically than any in the league. There are two keys: 1) corners like Ryan, Malcom Butler (expensive free agents), and Adoree' Jackson (first-round pick) who can each play man or zone and, 2) versatile safeties like Vaccaro and especially Byard.

"I pride myself on being able to play deep, being able to come in the box and play good run defense, being able to blitz," Byard says. "And having the versatility to play the slot and cover tight ends—that's one thing you don't see a lot of safeties do consistently."

Byard laughs when asked if he sent his agent, David Mulugheta, a gift basket back in March. Mulugheta also represents former Giant Landon Collins, who signed a sixyear, \$84 million deal (\$44.5M guaranteed) in Washington, raising the high-water mark for guaranteed money in a safety's contract by a staggering 11.25 percent.

"Going into this offseason, I didn't know the safety market was going to jump up that high," Byard says. "So it's like, 'Ah man, that's super good'—especially for Landon, [new Raven] Earl Thomas, those boys deserve it. I was definitely excited."

His teammates leave no doubt as to whether they think Byard deserves it. "As far as being able to do everything, Kevin is the best safety in the league," Vaccaro reiterates, adding that Byard should be the highest-paid at his position. "And when you're paying Kevin, you're paying a leader, you're paying a good father, you're paying a great teammate."

Adds Ryan: "He's always thanking his teammates. He wants a new contract and that's going to probably have to wait, and I think he's handling that very well. He's here [in the offseason program], he's being a leader, he's even helping out potential replacements. His attitude is, 'Whatever man, at the end of the day I'm going to be a good teammate.' That's where we have a special group [in this secondary]. It's not built to last forever, obviously. Contract-wise, you can't keep paying everyone forever. But we're excited for this year, it's maybe our last run."

Indeed. Ryan himself is in the final year of his deal. And Malcolm Butler, one figures, could be on the outs in 2020 if he has another up and down season. (According to OverTheCap.com, the Titans can tear up his pricey contract for a \$7.6M cap savings in 2020.) As for Byard? "I'm taking it day by day," he says. "I understand it's a business. It can go either way. They can pay this offseason, they can play this year out and try to franchise me—I try to just keep my mind off

that stuff because I feel like it can almost drive you crazy."

Watching film with Byard, it's easy to understand how he has become such a versatile ball hawk. Besides strong playing speed and fluid change-of-direction prowess, he understands the game from a quarterback's perspective.

In Week 1 against the Dolphins, he made one of last season's most impressive pass breakups from centerfield, swatting away a deep shot to speed-receiver Jakeem Grant. "I wish I could have onehand picked it," he says with authentic ruefulness as the film rolls. "One thing I learned about playing [centerfield] is if the quarterback's shoulders open, say to the right, then that quarterback is not getting back to the left. If the quarterback is going to throw to the left, at the top of his drop, his shoulders would be more squared. So I could immediately feel this throw, and as soon as I saw the OB take that hitch step, I just turned and went. It helped that I was already anticipating it, knowing that at that time of the game the Dolphins needed a big play, and that [Jakeem] Grant runs nothing except stop routes and Go balls."

Watching his interception against Eli Manning in Week 15, he talked about the importance of a free defender in two-deep man coverage getting 22 yards from the line of scrimmage after the snap, which he says is the perfect landmark for defending any route. "Every third down in this game they kept throwing this 'sail' route concept, so I was already anticipating this one. As soon as I saw the receiver break out, I just took off because Eli Manning just kept throwing that ball. I don't know why he threw this one, he definitely didn't read it right."

On another snap, Byard perfectly disguised a blitz, creating a sack opportunity for someone else—something, teammates note, he does regularly. "One thing that I learned more from Dean Pees is understanding how offensive lines

block and make their calls," Byard says. "That's how we'd like to manipulate guys with our disguises." Ryan raved about this with Byard, citing it as the biggest reason Titans had more sacks by defensive backs (9) than any team last year. "Stats and Pro Football Focus equate to what you do individually, but they don't show what you sacrifice for your teammates," he says.

Byard's football IQ, you could say, launched his NFL Incredibly, he was not invited to the 2016 combine. A four-year starter at Middle Tennessee State (located just 30 minutes from Titans headquarters), he performed well at the Senior Bowl, the highlight being an interception against Jacoby Brissett in practice. But while fellow Senior Bowlers would talk about their combine invites, Byard was left out and baffled as to why. "I didn't understand why I wasn't getting an invite," he says. "Nobody really gave me an answer. My college numbers were off the charts. I broke pretty much every school record: 19 interceptions, four picksixes, 300-plus tackles, a bunch of different stats. Maybe because I was a small-school guy, but I was still accomplished at a D-I program."

Of course, Byard wasn't going completely unnoticed. In the early 2000s, Titans general manager Jon Robinson coached at Nicholls State where one of his players was Steve Ellis, Middle Tennessee's defensive coordinator while Byard was at MTSU. "Steve raved about Kevin," Robinson says. Steve would text Robinson updates on Byard every weeks, and eventually Robinson put on Byard's film. "He was a willing tackler and extremely productive on the ball. I think he had 19 interceptions in college. You don't just stumble into 19 picks, whether it's college, pro, high school, whatever."

Byard discovered a silver lining to his combine snub: More personal visits with teams. "I ended up taking, like, 12 visits. I was able to have some real personal time with those teams' GMs. I was able to sit down with DB coaches and watch film, talk ball."

Byard's agent, Mulugheta, told him he was being talked about as, at best, a fourth-round pick and, at worst, a seventh-rounder. "That's not that good," Byard remembers thinking. "But after my first week of visits, my agent was like, 'I don't know what you're doing on these visits man, but you're starting to climb up draft boards.""

That included the Titans'. And so days before the draft, their entire brass caravanned over to Middle Tennessee State. "It was three or four to a vehicle," Robinson recalls. "I drove and, I think, Dick LeBeau drove. We got there and Kevin was sitting in the film room waiting for us. He had everything lined up and was ready to roll."

They had no idea that Byard had to be coaxed into taking the meeting.

"I was taking my last visit, it was in Miami. On these visits they're wining and dining you," he says. "You're eating steak almost every night. So I'm not really in good shape. I get a call down there in Miami from my agent. He said, 'Listen, the Titans want to work you out.' This was like a week before the draft, I'd been on the road for two straight weeks. I said, 'I'm not doing any more workouts, I'm done.""

Other than sending a defensive assistant coach to Middle Tennessee State's pro day, the Titans had had no contact with Byard. But shortly after the call, Mulugheta phoned again telling his client he needed to do the workout because the Titans were sending all of their big wigs and pertinent defensive coaches.

The on-field portion lasted about 10 minutes; the rest of the session was spent in the film room and at the whiteboard. The Titans had Byard take them through MTSU's game against Alabama, Byard narrating all the calls and assignments. The Titans also installed portions of their own defense and tested Byard's comprehension. "He nailed every call, you could see that he was a

very cerebral player," Robinson says.

"I'll never forget," Byard says with a grin, "Dick LeBeau was like, 'This is the best meeting I've had with any DB [in that year's draft process]." Byard had wowed coaches in other meetings. They'd ask him to draw his favorite coverages and defensive plays and when he did, he'd include all 11 defenders, clear down to what specific alignments the defensive linemen were in. He didn't realize how unusual that was.

And so the Titans took Byard with the first pick in the third round after rejecting offers to trade down. After the pick, "I got a couple of calls from teams that were trying to trade up with us," Robinson remembers. "And they said, 'You just took the guy that we were going to take.""

Robinson's next decision on Byard will be even bigger. The franchise tag for a safety is projected to cost over \$13 million. A long-term deal could cost in the realm of \$50 million guaranteed. Fortunately for the Titans, Byard is content to play out the final year of his rookie deal, which pays just over \$2 million—greener pastures await. In the meantime, did he ever hear again from Deion Sanders?

"No, of course not," Byard says. "I wasn't really expecting to, though. He's a legend, he doesn't really have to respond. If anything, he probably feels like, 'Hey, I'm giving this kid clout by responding.' I just left it alone. He probably just made an honest mistake, he probably really didn't know [who I was]. We're a small-market team, we don't get a lot of prime-time TV games, so he might not know. But if you work at NFL Network you should probably know who the All-Pros are. But it's TV, man, people pick their favorites."

Byard continues: "If you look up Deion's stats, he was the Truth. That's why I kind of just looked at [his tweet] like, 'Man, he's OG, a legend, I'll leave it up to him.' I felt like it would have been manning-up if he had just reached out to me, but

KEVIN BYARD

he doesn't have to. I'm trying to get that gold jacket like he has—if I get that gold jacket, then I'll be able to say something to him."

KEVIN BYARD: SPORTS CAN HELP TEACH UNITY AND HARMONY

BY TERRY MCCORMICK TITANINSIDER.COM JUNE 10, 2020

Tennessee Titans safety Kevin Byard said that sports in general and the NFL in particular can be a great teacher for all people during the tumultuous times since the death of George Floyd in Minneapolis at the hands of a police officer.

Byard said that a football locker room is about coming together for a common goal, and that that can be something people in all walks of line and learn from and emulate as the nation works to improve race relations and heal from the divisiveness of the past.

"I think that's the beauty of sports right there. I've never met a guy from my locker room that I felt like hated me because of the color of my skin or anything like that. That's the beauty of the NFL. Right now, we have 90 guys on the team, or close to 90. We all come from different walks of life," Byard said in Zoom conference call on Wednesday. "Everybody comes from a different part of the country, some people come from different parts of the world. I just feel like the beauty of it is the simple fact that we can all come together no matter our differences, things like that, to try to accomplish a common goal and work together within that. Honestly, I feel like the country can take a great lesson from sports and the unity of guys, and people coming from all different shades and colors and different things like that, and not really caring about it.

"When one guy scores a touchdown, the whole team is celebrating, it doesn't matter what he looks like. I think that's the beauty of sports and that's kind of why I feel like especially the game of football is such a game of life and it teaches you so much, and I've appreciated all the lessons that I've learned just by playing ball, and all the people

I've met and all the times I've experienced."

Byard said he attended an all-black high school and realized when he got to college at Middle Tennessee that people come from all different backgrounds and experiences. He said he appreciates those who will never know what it is like growing up as a black person in America working to empathize with things he and African Americans have faced.

"Honestly, since I've been in the NFL, and not even just the NFL, I went to an all-black high school, so by me coming to Middle Tennessee and me coming to the NFL, working these different work environments with all types of different people, different races, I began to realize that everybody doesn't necessarily know or have the experience growing up as a black person in America," Byard said. "A lot of times you can't expect everybody to understand that. For me personally, for (Mike) Vrabel and a lot of guys around the world that would sit there and say, 'I haven't experienced the black experience,' or 'I don't know what it feels like for the kinds of struggles you've been through, but I'm trying to understand, I'm listening and I'm trying to show empathy.' Honestly, that's all I can really ask for from anybody. Everybody's experience is different. I've met people from all different races that were some of the best people I've ever met. Honestly, all the conversation that we've had as a team, that I've had with a bunch of different people, it's all about education. I would just say that for anybody that's trying to understand what black people are going through or trying to figure out what they can do in this situation is just have empathy. Have empathy as human beings to understand that everybody goes through struggles, not just black people, everybody goes through struggles. Just understand to be more empathetic and be more humane."

Quarterback Ryan Tannehill, who was also on a conference call, is one of those players that Byard said has

stepped up in the wake of the Floyd tragedy.

"It's kind of like enough is enough, right? It's something that my eyes have been opened to, the privilege I've lived with my whole life just because of the color of my skin. The situations my friends, teammates, guys that I love, that they've been put in throughout their life purely because of the color of their skin, things they have to deal with which no man, no people should have to deal with, hearing stories," Tannehill said. "I think when this first came around in 2016, I was on a team with Kenny Stills who was able to educate me about a lot of it. I'm really thankful for a lot of the conversations that we've had along the way. Just such an issue that affects millions of people that if you don't - I think the unfortunate thing about it is, if you're a white person you don't have to deal with it on a daily basis and you're not put in those situations.

"It's easy to just go about your life and not recognize it and not realize how big of a deal it is, how many people it affects on a daily basis. I think with this push, I think more and more people are having an awakening to the reality of the situation and how deep it really is, how many layers of injustice there are to it with the court system, and policing, and just on a day-to-day basis. Like I said, there's so many layers to it. I think that just this push was kind of like the straw that broke the camel's back, right? It's been happening for far too long and finally got to the point where enough is enough."

For Byard, he sees Tannehill beyond just that, saying he had respect for the type of person the quarterback is from their first meeting.

"I respect Ryan to the fullest. I've always respected him since I first met him. That's one thing about me, I don't look at guys as race and all this stuff. Ryan and his family, his wife, has treated my family with nothing but love and I respect him just for the man he is," Byard said.

"The fact that he's speaking and using his voice to uplift others, black, white, or different, whatever, it speaks volumes for his character. I will always treat him based upon that. I always try to treat everybody with love and try not to hate anybody. Ryan Tannehill, he's a great guy. I always feel comfortable around him and I feel like the entire team respects him in that way as well."

In terms of what he might do to raise awareness like others have done by kneeling for the anthem, Byard said he has not thought about it, but said that whatever gesture is done will likely be through the team and will show team unification.

"Honestly, I really haven't given any thought to it. I know a few years back when it was a question of teams kneeling, different things like that, I know us as a team, the Titans, we came together and we made a decision. I think we played Seattle that game and both teams decided not to come out. But it's something I haven't thought about at all," he said. "I honestly feel like the fact that the conversation is being shifted a little bit toward how we're going to protest and different things like that, it just shifts the conversation from what the issue (is) and the things we really need to focus on, which is the racial injustice and different things like that. No, honestly, I haven't given any thought to it. I'm sure that when the time comes, us as a team, we'll make a decision as a team."

FROM A PIPE DREAM TO REALITY: TITANS SAFETY KEVIN BYARD CALLS BUYING HIS MOM A HOUSE "ONE OF THE BIGGEST MILESTONES I'VE ACCOMPLISHED"

BY JIM WYATT TENNESSEE TITANS JUNE 18, 2020

NASHVILLE – Kevin Byard has played in a Pro Bowl, and he's been voted a team captain by his teammates.

The Titans safety, who has 17 interceptions over the past three seasons, is regarded one of the best in the game at his position.

But there's something else Byard is even more proud of – he bought his mother a house recently.

"That's probably one of the biggest milestones that I've accomplished in my playing career, for sure," Byard said. "To get drafted, and second to be able to buy my mom her forever home is something that means dearly to me, has meant something to me since I was younger.

"It's kind of been a pipe dream. Something that I never really – something I thought about doing, but I never really thought it was going to be possible. Just been a lot of hard work and dedication to be able to accomplish that goal."

Byard has credited his mother, Artina Stanley, for much of his success.

Following a divorce when Byard was in ninth grade, his mother moved with the children from Philadelphia to Atlanta. While the family dealt with financial struggles, Stanley worked long hours to make sure her children received what they needed. Byard has said he and his older brother "had to grow up really fast" as they helped their mother with taking care of the younger kids in the family.

In a social media post by Byard, he showed his mother in front of the house he purchased.

"When you come from where I come from, stuff like this is a pipe dream that only a few are able to accomplish," Byard wrote. "I hate that we couldn't be there but I'm more happy that everything worked itself out. I love you mom and enjoy your new forever home!

"

Byard, who played collegiately at MTSU, has made an effort to give back to the community.

Last May, Byard hosted 200-plus youngsters at the inaugural Kevin Byard Football Camp at Ensworth School. At the time, he said he planned to hold the camp - which was free - every year.

In September, Byard partnered with UnitedHealthcare to distribute new shoes and socks to over 300 students at Robert Churchwell Elementary School in Nashville. Byard tossed the football with kids, and spoke to them about the importance of making good grades.

Byard joined Titans teammates, coaches, and other members of the organization for tornado clean-up efforts in Nashville in March.

Kevin Byard Taking One Day at a Time as Season Approaches

Byard has taken part in the Titans Caravan, and other off-field events in the Nashville area.

On the field, Byard said he wants to keep improving while being even more of a leader.

"We're all in this together," Byard said. "We're all in this to win a Super Bowl. I know for a fact every single day that I come into that building I come into that building to put in the work, and I come into the building to work hard and try to accomplish that goal. I feel like we all should be trying to accomplish the same.

"I'm going to try to hold my guys accountable if I feel like somebody is slacking off, or if I'm slacking off

somebody should hold me accountable. I think that's just the relationship that we all need to have in the building, and not be too concerned with emotions and different things like that. It's all about the goal of trying to win a Super Bowl."

TITANS SAFETY KEVIN BYARD TO SERVE AS UNITED WAY OF GREATER NASHVILLE OFFICIAL SPOKESPERSON

BY JIM WYATT TENNESSEE TITANS JULY 1, 2020

NASHVILLE – Titans safety Kevin Byard has been selected as the official spokesperson for the United Way of Greater Nashville.

Byard plans to use the platform to influence others while making an impact in the community, starting with the virtual 2020 Stuff the Bus school supply drive.

"I'm honored and excited to team up with United Way of Greater Nashville," Byard said in a statement. "We both share a passion for impacting those in need in our community and striving to give everyone the resources needed to be successful. I'm looking forward to building our community and launching our work together with Stuff the Bus."

Byard, who played collegiately at MTSU, has made a great effort over the years to give back to the community.

Last May, Byard hosted 200-plus youngsters at the inaugural Kevin Byard Football Camp at Ensworth School. At the time, he said he planned to hold the camp - which was free - every year.

In September, Byard partnered with UnitedHealthcare to distribute new shoes and socks to over 300 students at Robert Churchwell Elementary School in Nashville. Byard tossed the football with kids, and spoke to them about the importance of making good grades.

In 2019, Byard also teamed up with Academy Sports to provide new shoes and coats for the children of The Boys and Girls club in Smyrna, Tenn.

Byard joined Titans teammates, coaches, and other members of the organization for tornado clean-up efforts in Nashville in March.

Byard began The Byard Family Legacy Fund in 2019 because he wanted to make a difference in the lives of his neighbors. Byard has said the purpose of his foundation is to provide the community with hope.

"We're incredibly lucky to have Kevin on our side," said Brian Hassett, United Way of Greater Nashville's president and CEO. "United Way has partnered with the Tennessee Titans for more than 20 years. Our partnership is so strong because of our shared interest in increasing public awareness about the issues facing our community, and how we can work together to better serve our neighbors."

Here's how individuals, groups and workplaces can contribute now through July 10:

- -- Run a drive. Visit roonga.com/uwgnstuffthebus2020 to set up a team for a workplace or group. Create a team profile, set a goal for your supply drive and share a personalized team link with colleagues and friends to start collecting.
- -- Support students by purchasing supply kits or individual items directly from an online store. The items will be delivered to local elementary school students in need.
- --Individuals can make a credit card donation in any amount which will be used to buy more supplies.

To learn more about Stuff the Bus, visit unitedwaygreaternashville.org/stuff thebus.

To learn more about The Byard Family Legacy Fund, visit byardfamilylegacy.org.

TITANS SAFETY KEVIN BYARD NAMED NFLPA COMMUNITY MVP

BY JIM WYATT TENNESSEE TITANS SEPTEMBER 11, 2020

NASHVILLE – Titans safety Kevin Byard has been named the NFLPA Community MVP for the week leading up to NFL Kickoff Weekend.

The NFLPA recognized Byard after he hosted two back-to-school events that benefited more than 100 disadvantaged families in the metropolitan Nashville area.

In partnership with United Healthcare, Stuff the Bus, United Way and Academy Sports, Byard packed and distributed more than 300 distance learning kits to those in need. The kits included school supplies, essential hygiene items, backpacks, gift cards and sporting goods.

"It's an honor and a blessing to be highlighted as NFLPA Community MVP," Byard said. "I'm grateful to give back to my city and ensure I'm truly making a difference to those in need."

Earlier this offseason, Byard was also selected as the official spokesperson for the United Way of Greater Nashville.

Byard said he wanted to lend a helping hand to families who have lost jobs and may not have resources available transition to a new style of living and learning. According to the NFLPA release, Byard divided his efforts into two portions earlier this summer – one in person, where he went from door-to-door delivering the back-to-school kits while wearing a mask; and the other virtually, where he reminded the youth to stay strong, focus on their education and that hope is on the horizon.

Byard, who played collegiately at MTSU, has made a great effort over the years to give back to the community.

Last May, Byard hosted 200-plus youngsters at the inaugural Kevin Byard Football Camp at Ensworth School. At the time, he said he planned to hold the camp - which was free - every year.

Last September, Byard partnered with UnitedHealthcare to distribute new shoes and socks to over 300 students at Robert Churchwell Elementary School in Nashville. Byard tossed the football with kids, and spoke to them about the importance of making good grades.

In 2019, Byard also teamed up with Academy Sports to provide new shoes and coats for the children of The Boys and Girls club in Smyrna, Tenn.

Byard joined Titans teammates, coaches, and other members of the organization for tornado clean-up efforts in Nashville in March.

Byard began The Byard Family Legacy Fund in 2019 because he wanted to make a difference in the lives of his neighbors. Byard has said the purpose of his foundation is to provide the community with hope.

Byard also volunteered on Giving Tuesday with local high school football teams to create care packages for the homeless and taking the lead as an instrument for change during the recent social justice protests.

Through his Byard Family Legacy Fund, which he launched in 2019, the fifth-year NFL veteran has held free annual football camps for 200-plus students, hosted Thanksgiving food distributions and provided new shoes, socks and coats for local youth. In just the past year, Byard has impacted more than 5,000

individuals in need in the greater Nashville community.

In honor of Byard being named this week's Community MVP, the NFLPA will make a \$10,000 contribution to his foundation or charity of choice. The NFLPA will also work with Byard to set up a virtual visit to a school or hospital in his community as a way of honoring and inspiring those who are impacted by the ongoing pandemic. Finally, our supporting partner Pledge It has set up a crowdfunding campaign to support the Byard Family Legacy Fund. Supporters can make a flat donation at the website: following pledgeit.org/kevin-byard.

Byard is eligible for this year's Alan Page Community Award, which is the highest honor that the NFLPA can bestow upon a player.

The NFLPA Community MVP program recognizes NFL players who are making a positive impact in their team cities and hometowns. Each week during the regular season, the NFLPA will celebrate one NFL player who has demonstrated a commitment to giving back to his community. Please visit our website to learn more about the program.

To learn more about The Byard Family Legacy Fund, visit byardfamilylegacy.org.

SUPER DAD: TITANS
SAFETY KEVIN BYARD
EXPLAINS HOW HE
DELIVERED HIS OWN SON
AT FAMILY'S HOME

BY JIM WYATT TENNESSEE TITANS SEPTEMBER 16, 2020

NASHVILLE – Kevin Byard has made some clutch plays during the course of his playing career.

In the season opener at Denver, in fact, his forced fumble led to an early Titans touchdown.

But the 27-year-old made the play of his life last month when he delivered his own son, Kevin Leon Byard IV.

Yes, it's true. And on Wednesday, Byard went into great detail about how it happened while on a video conference call with reporters.

"It's one of those deals where we just couldn't make it to the hospital," Byard started off. "Obviously we weren't planning on having the baby at the house."

Byard said his wife, Clarke, started having mild contractions on the evening of August 23. Around 10:30 p.m., Byard's wife woke up and things escalated quickly. Then, she started having more severe contractions while on the bathroom floor. The child was due on August 24th.

"I kind of got up, I wasn't really panicking, but I scrambling to get some clothes on, helping her try to get dressed," Byard recalled. "Her mom was downstairs, so I called her up."

Byard then got the car ready, as Clarke Byard started moving around. Byard called the doula and said, "meet us at the hospital." But with things changing, it became, "meet us at the house."

With the doula on the speakerphone, the Byards provided updates. With the doula being 30 minutes away from the Byard's home, she provided instructions. The first: "Let's try and get her in the bathtub."

But by this time, Byard said his son's "head was already poking out." At this point, Byard said his wife was on her hands and knees.

"The (doula) said, "Tell her to start pushing, the baby is coming," Byard recalled. "His face was pointing upward, so I could see his face was real purple. I was nervous about that, so the doula told me to support his head."

About 10 or 15 minutes later, there was serious action.

"Once he got his head out, his shoulders and everything just kind of slipped out," Byard said. "And I kind of caught him in my arms. He waited about five seconds, he coughed about two or three times, and started crying."

Byard's wife remained on the floor, and an ambulance was called.

"We ended up getting the placenta out, cut the umbilical cord, and we headed to the hospital," Byard said. "All of this happened from 10:30 to 11:05. It was like a 30-minute period. Things kind of went fast."

Byard and his wife also have a oneyear-old daughter, Eliana.

A former MTSU star and team captain who has recorded 17 interceptions in his NFL career, Byard knows he has a moment he'll never forget.

"That was probably the most memorable thing me and my wife have ever been through in our relationship other than getting married," Byard said. "That's a story I am going to tell my son for the rest of our days."

BYARD NAMED TITANS' WALTER PAYTON MAN OF THE YEAR

FORMER BLUE RAIDER RECOGNIZED FOR SOCIAL ACTIVISM, COMMUNITY WORK

BY MICHAEL GALLAGHER NASHVILLE POST OCTOBER 30, 2020

Middle Tennessee sports fans have long known what kind of player and person Tennessee Titans safety Kevin Byard is.

On Thursday, Titans head coach Mike Vrabel was as close to giddy as local reporters have probably ever seen him when the third-year coach announced Byard as the Titans 2020 Walter Payton Man of the Year.

"I wanted to tell everybody how happy I was to tell the team about Kevin Byard being the Walter Payton recipient for the Titans," he said. "That is a special honor. That's something that I know that our guys hold in high regard just to the service that they do and the care for others, so just excited to be able to tell the team that and then honor Kevin (Byard) in front of the team. So, I wanted to share that with you guys as well."

Byard is one of 32 finalists for the Walter Payton NFL Man of the Year award, which is given annually to recognize an NFL player for "commitment to philanthropy and community impact."

Byard was recognized by the NFL Players Association back in September as the first Community MVP of the season after he hosted a pair of events where he helped pack and distribute over 300 kits to distribute that included backpacks of school supplies and other various items for distance learning kids.

Additionally, the 27-year-old All Pro has been one of the Titans' biggest catalysts for speaking out on racism, social justice and police

brutality this year. Byard was also one of many Titans players out on the streets in March helping the city of Nashville with its tornado relief efforts.

"This honor is no shock to anyone around Middle Tennessee," said Rick Stockstill, Byard's former MTSU head coach. "Kevin is a great man, a great husband, and a great player who always works hard in the community helping others. There's not a better leader or teammate than Kevin Byard. We love him dearly and wish him nothing but success."

Byard helped deliver his son back in August at his home in Nashville and also recently bought his mother a house back in May, stating it was "a pipe dream that only few are able to accomplish."

As the Titans nomination, Byard will receive up to \$50,000 donated to a charity of his choice by the NFL Foundation and Nationwide. Should he win the NFL award, he will receive \$250,000 donated to a charity of his choice. The winner will be announced during the Super Bowl in February 2021.

No member of the Titans has ever won the award and quarterback Warren Moon is the only player in franchise history to ever win, doing so in 1989. Baltimore Ravens defensive end Calais Campbell won the award last year when he was with the Jacksonville Jaguars.

"I think that's the total package that we're striving for, that all of us are striving for, to have some balance in our families, in our personal life, in our professional life, and then also what we're able to do to impact other people around the community and I know that's something that Kevin has done a lot of," Vrabel added.

LB WILL COMPTON HAPPY TO BE BACK WITH THE TITANS, AND HE FEELS THE LOVE FROM FAN BASE

BY JIM WYATT TENNESSEE TITANS SEPTEMBER 1, 2020

NASHVILLE – Titans linebacker Will Compton is one of the boys in Tennessee once again, and he's fired up about it.

He's also been pleasantly surprised at the celebration he's seen from the team's fan base on social media.

"I only played here one year, and it's not like I was some superstar," Compton said on a video conference call on Tuesday morning. "And then when I went to Oakland (last year), it was like I was some hometown kid leaving to go somewhere. So yeah, it's definitely surprising, but it definitely makes you feel loved."

The Titans re-signed Compton, who played in 12 games for the Titans in 2018, last week.

A seven-year NFL veteran, Compton played with the Raiders in 2019.

Titans coach Mike Vrabel said during a video conference call on Tuesday Compton has a great personality, so he fit back in locker room quickly because the guys like him.

Compton, who'd been working out in Nashville hoping to get a call, recalled the text he got from Vrabel prior to working out for the team. Compton said all the episodes of his popular "Bussin' With the Boys" podcast with teammate Taylor Lewan were recorded earlier in the offseason, which allows him to focus on football.

"When Vrabes texted, I think it was a Sunday morning, if I was in shape," Compton said, "I was like, Oh, s**t, this is about to happen. I immediately got excited."

WILL COMPTON

Will Compton: I'm Excited to be Back with the Titans

In 12 games for the Titans in 2018, Compton was credited with 11 tackles and a pass defensed that season, along with a team-high 11 stops on special teams.

Titans outside linebacker coach Shane Bowen said he's been pleasantly surprised by what he's seen from Compton in practices so far

"I have been pleased with Will," Bowen said. "I think he is moving around pretty good, playing better than I expected him to, to be honest – don't tell him that. He has been good. He has always been a smart player; he was a smart player before. He hasn't had any issues in terms of learning – Has (ILBs Coach Jim Haslett) has thrown him into the fire, and he has done well. I have been pleased with Will up to this point."

"I'll take any compliment I can get," a smiling Compton said when told of Bowen's assessment. "I feel great moving around right now, and it's just about getting acclimated to being back in the defense and getting all the verbiage down and back into the swing of things. But I feel healthy and I feel good."

Compton spent his first five NFL seasons with the Redskins, where he played in 57 games over five seasons (2013-2017). With the Raiders last season, Compton was credited 38 tackles while appearing in nine games.

In his NFL career, Compton has 78 games of NFL experience, including 39 starts. Compton has 339 career tackles, three interceptions, and a sack.

Compton hopes to make his second stint with the Titans special. He was optimistic about being signed for 2020 even when he wasn't on a roster at the start of camp, and is glad things worked out in Tennessee.

"You initially think your chapter and stuff is over," Compton said of his days in Tennessee. "I was always prepared (and thinking) I'll probably have to be in a different city this year, so it has all worked out and I am excited to be here."

JACK CRAWFORD IS

ACCLIMATING TO THE TITANS. THE TITANS ARE **ACCLIMATING TO HIS** BRITISH ACCENT.

BY ERIK BACHARACH THE TENNESSEAN AUGUST 24, 2020

Jack Crawford's accent is caught in a weird middleground. When he goes back to his native London, "everyone says I sound American," Crawford said. But when he's meeting new Titans teammates in Nashville, they quickly determine through his accent that he's not from around here.

"Sometimes people will catch on to some words I say, and they'll be like, 'What? 'What'd you say?' and they won't understand what I'm saying, and I'll have to kind of almost adjust my accent so they understand what I'm saying better," said Crawford, whom the Titans signed in April. "It's always been an issue for me."

But it's more of a minor issue as Crawford acclimates to a new team during an unprecedented offseason that already has thrown a significant challenge at the 6-foot-5, 274-pound defensive lineman.

On Aug. 7, the Titans placed Crawford on the COVID-19/Reserve list, which is for players who test positive or who have been around someone who has tested positive. Almost two weeks later, on Aug. 20, the team removed him from the list.

But that was a long time to be away from his new team.

"I don't think I'm caught up yet," the 31-year-old Crawford said Sunday. "I think that it's tough because I came into a new system with a new playbook, new culture, everything. To have to go into a quarantine after just arriving here, I felt like I was falling further behind than I already

"I felt like the past couple of days have been good for me in terms of

JACK CRAWFORD

just trying to catch up, and trying to go into putting in extra time whether it (is) studying the playbook or walking through certain plays."

More:5 observations from Titans training camp: Khari Blasingame getting carries

Crawford, who played the past three seasons for the Falcons, provides a veteran presence for a relatively young defensive line group that is led by second-year tackle Jeffery Simmons. Crawford has 16 career sacks over his eight seasons in the NFL, including six in 2018. He's made 26 starts in the NFL.

"He's a veteran player," Titans coach Mike Vrabel said of Crawford, "and what has stood out to me has been the effort that he's been able to show since he's gotten back off that COVID/Reserve list."

He certainly has a strong argument for being the most interesting Titans defensive lineman.

For example, Crawford used to be classmates with Daniel Radcliffe. the actor who played Harry Potter.

"He was always absent," Crawford said of Radcliffe, "so he wasn't really there that much."

Crawford moved to the United States when he was 16 to play basketball. His junior year of high school marked his first time playing football.

"I grew up playing rugby a little bit," Crawford said, "so I felt like the contact wasn't a problem for me. I just had to learn the rules, to be honest."

He's really big into mixed martial arts, though his training on that front has been halted amid the pandemic.

"That's my favorite sport," Crawford said of MMA. "A lot of my close friends are in the sport. I love training in that area. I think it relates to defensive line and offensive line so closely. I think that everybody who plays in the trenches can benefit from it."

And, of course, he's got an accent that is wholly unique at Saint Thomas Sports Park, although Crawford insists it's not as thick as it once was.

"When I came to the (United States) my accent was a lot stronger, and then over time it kind of faded a little bit," Crawford said. "My accent got caught in (the) middle. I go to London, I'm American. I come over here, people say I sound funny. It's stuck in a weird place. I'm just trying to hold onto what little bit of accent I got left."

COREY DAVIS

HEADING INTO A CONTRACT YEAR, TITANS' COREY DAVIS AIMS TO 'DO NUMBERS'

BY TURRON DAVENPORT ESPN SEPTEMBER 5, 2020

NASHVILLE, Tenn. -- The Tennessee Titans were down by three points with 5 seconds left on the clock in overtime when Corey Davis stepped up.

In that 2018 Week 4 game against the Philadelphia Eagles, quarterback Marcus Mariota lined up in shotgun, looked to his left and saw the matchup that he wanted, then lofted the ball into the end zone. Davis jumped and outmuscled Eagles rookie Avonte Maddox for the game-winning touchdown.

The fans at Nissan Stadium went wild. This was what they were expecting from Davis, the No. 5 pick in the 2017 draft. It capped a career day for Davis, who finished with nine receptions for 161 yards.

Three seasons ago, Davis was viewed as an integral part of the Titans becoming an explosive passing offense. Now, he's entering a critical year that could potentially be his last in Tennessee after the team declined to pick up his fifthyear option. Davis made it clear that he is looking for a big season in 2020.

"I'm trying to do numbers this year," Davis said. "Definitely a lot more hungry."

Statistically, Davis hasn't posted the numbers that match his draft status. But the Titans staff know the talent is there.

"You look at his size, his play strength, his toughness. He's willing to play in high-traffic areas," Titans wide receivers coach Rob Moore said. "You can do a lot of different things with Corey because of his size and ability to run. He brings a lot of attributes to the table."

Davis' best season was 2018 -- the only year when he played all 16 games -- when he had 65 catches for 891 yards and four touchdowns. The top example of Davis' playmaking ability came during Week 9 of that season against the New England Patriots, when Davis posted seven receptions for 125 yards and a touchdown despite being guarded primarily by one of the NFL's best cover corners, Stephon Gilmore.

Corey Davis could be playing his last season with the Titans after they declined to pick up his fifth-year option.

So, what gives -- why hasn't Davis produced more? The biggest area where Davis needs to improve is consistency, which manifests itself in a variety of ways. There's a lot that goes into it, and coaches are always preaching about it.

Coach Mike Vrabel takes time to work on specific things with each player. Here's how he described what he worked on with Davis recently during what he called a "ball disruption period" in practice:

We try to coach and teach the fundamentals of the game, going out and attacking the football. When you do that, you bring it in. Those DBs are practicing trying to disrupt it and punch it out. The focal point was making sure that when we catch the ball out in front of our body, but also being strong to the tuck, so it's not over until we've secured it, just continuing to understand the details.

When the question is how Davis can become a more consistent player, the answer is frequently "details."

"The route running, specifically at the end of the game. That's something that we've tried to work on," Davis said. "Just being great when you're tired and try to fight through that fatigue. There were certain plays where I let fatigue get the best of me."

Added Vrabel: "I think for Corey [Davis] and a lot of players and even coaches, it's understanding the detail

of the play that's going to change each snap based on what the other team does and their coverage. Is it man? Is it zone? How do we want to convert routes and continue to understand how the quarterback is thinking in those situations?"

The Titans scored 16.3 points per game (ranked 28th) in the six games Mariota started last season. In the other 10, under Ryan Tannehill, the Titans scored 30.4 PPG (ranked third). However, Davis scored only one touchdown on a pass from Tannehill in that 10-game stretch.

Tannehill admittedly didn't connect with Davis enough last season. He plans to do so more in 2020.

"I definitely think my chemistry will grow with Corey this year. I think that he's such a talented guy and has so much to bring to the table," Tannehill said.

The mental part of the game is equally important. Davis is adopting a different outlook in training camp this year.

He doesn't want to "beat himself up over the last play." Davis acknowledged that he was too hard on himself at times, struggling to let a bad play stay in the past. Carrying a bad rep over to the next play is never good, but for a player who averaged only 5.7 targets per regular-season game over a three-year career, it's particularly bad.

The emergence of 2019 rookie A.J. Brown (52 receptions, 1,051 yards, 8 TDs) likely cut into Davis' targets. But Davis' approach is to make the most of whatever targets come his way.

"A.J. is going to get a lot of attention with the year he had last year, so whenever my number is called, I've got to go make it happen," Davis said.

After having offseason surgery to repair a turf-toe injury that limited him last year, Davis is looking forward to staying healthy and being more productive than ever. Being vocal about wanting to "do

COREY DAVIS

numbers" is a change from the typical "take it as it goes" approach that Davis used to point to when asked about his production. There is plenty on the line for him.

"I'm not really focusing on the contracts, nothing," Davis said. "I'm just going to go out there and play football and handle my business, and everything will take care of itself."

TITANS, ARTHUR SMITH

HAVE FIGURED OUT HOW BEST TO USE COREY DAVIS AND ARE GETTING RESULTS

BY PAUL KUHARSKY PAULKUHARSKY.COM DECEMBER 9, 2020

NASHVILLE, Tenn. – As the Titans dig out from their disastrous' 41-35 loss to the Browns, Corey Davis is the talk of the team after his excellent performance in the loss.

He pulled in 11 of 12 targets for 182 yards and a touchdown, many of them contested catches where he outmuscled challengers to win passes from Ryan Tannehill.

Much has changed for Davis in his fourth season, the final year of the contract he signed as the fifth pick in the 2017 draft.

The nagging injuries have settled down and he's been a consistent presence at practice, something Mike Vrabel pointed to as a major ingredient in his building confidence.

Tannehill is hitting him in stride whereas the less accurate Marcus Mariota more often made him stutter in his route or reach for passes. A.J. Brown is in his second season as the No. 1 guy, which has eased both the expectations and the coverage on Davis.

But perhaps chief among the factors working to help Davis reach a career-high 15.1-yard average per reception is how Arthur Smith consistently designs and calls plays that get Davis the ball in advantageous positions.

"It's a big tell of a coordinator, is he able to run his system and also accent the attributes that the guys have within that system? Tannehill said. "It's fun to see him be able to do that on a weekly basis."

Said Mike Vrabel: "We have an offense that is able to move guys around, put them in positions, catch

COREY DAVIS

and run, I think that's their strength. Ryan's put the ball in tight windows in the play-action pass game. I think offensively, the entire staff has continued to game-plan and try to find ways to get our guys the football, whether it's Derrick (Henry), or Corey, A.J. (Brown), (Anthony) Firkser on third down, Jonnu (Smith), catch and run plays.

"You're trying to do things that the players are comfortable with and hopefully we can continue to do that this week in Jacksonville."

Tannehill raved about the confidence he's seeing from Davis, a guy who's acknowledged in the past his bad body language was something he needed to work on. It's not something we're seeing now, as he's posted over 100 yards in a third of the Titans' games.

"It's the speed he's playing with, he's attacking every route with a purpose," Tannehill said. "There is not a lot of indecision on how he's going to run his route when he's going to get the ball, when he turns his head, how he set guys up.

"He's running every route with a purpose, kind of understands what we expect from him, what I am looking for on certain routes and he's going out and executing them. So you see it in his play speed, no doubt about it."

That play speed and confidence in conjunction with Tannehill's accuracy and the better routes Davis said he's running all mean Davis is doing a far better job catching balls thrown his way.

He's currently got the ninth-best catch percentage among qualified wide receivers at 75.71 percent. That number has steadily risen over his career, from 52.31 in 2017, to 58.01 in 2018 to 62.34 in 2019.

He's also running a high percentage of routes that he's best at. Smith is sending him on crossers.

Greg Cosell of NFL Films pointed out on The Midday 180 that as a big, lanky receiver who's not a burner but has good build-up speed, Davis excels when he gets the ball on the move and the Titans are doing that exceptionally well.

"Art's real smart," Davis said. "He knows what he's doing for sure."

NATE DAVIS

TITANS GUARD NATE DAVIS STRONGER, MORE CONFIDENT, HEADING INTO YEAR TWO

BY JIM WYATT TENNESSEE TITANS AUGUST 20, 2020

NASHVILLE – Nate Davis won't lie

In his first NFL training camp a year ago, the Titans offensive guard had his share of struggles while adjusting to the next level. He missed time with an injury, and when the regular season started, he then found himself among the team's inactives for the first three games as he worked his way back.

On Thursday, Davis admitted there were times when he felt like he was just "hanging on." It wasn't until the back half of the season until he settled down and started feeling comfortable, he said.

"Last year, it was more like, just hanging on," Davis said with a smile on Thursday. "There were a lot of things going on, head spinning, and just trying to get the plays down and all that stuff."

Davis found himself, and the Titans realized they'd found themselves a good one in the third-round pick from the 2019 NFL Draft.

Davis played in his first NFL game in Week 4 in Atlanta before taking over as the team's starter at right guard in Week 5 against the Bills. Davis ended up starting the final 12 games of the regular season, and all three of the team's playoff contests.

He was part of an offensive line that paved the way for running back Derrick Henry's 1,540-yard season, while also protecting quarterback Ryan Tannehill during a year when he led the NFL in passer rating, and the team to victories.

Looking back, Davis feels like a different person in this year's camp. He's confident, and comfortable, as he heads into Year 2.

"My confidence has definitely shot up, that's for sure," Davis said. "That was probably the biggest thing from last year, just understanding that I belong. Really, the sky is the limit for me.

"This year, it is just focusing on the little things. I have the plays down for the most part, it is just playing faster and understanding what our offense is and doing everything I can to help this team."

Davis, who played collegiately at Charlotte, said he's also a lot sturdier. Getting stronger was one of his top priorities in his second year and he spent the offseason in Nashville and back in Charlotte working to improve his game.

While he's still in the 310-pound range, the 6-foot-3 guard said his core strength has improved where he can anchor down and keep the pocket clean in practices, and game days.

"I feel like I got bounced around a little bit last year, so I just wanted to bulk up a little bit and hone in on the little details with our technique and stuff like that," Davis said. "I feel stronger on the field, and everything is starting to slow down.

"So far, I feel good. Just learning some of the details and getting comfortable with the guys. I feel a lot quicker on the field, that's for sure."

JOINING TITANS WORTH THE WAIT FOR SPECIAL In Tennes keep plays

JOINING TITANS WORTH THE WAIT FOR SPECIAL TEAMS ACE NICK DZUBNAR

BY JIM WYATT TENNESSEE TITANS AUGUST 16, 2020

NASHVILLE – When linebacker Nick Dzubnar signed with the Titans back in March, he could hardly wait to join his new team, and continue his NFL career.

He ended up waiting a long time, because the coronavirus pandemic wrecked Dzubnar's plans — and everyone else's, for that matter.

"Everything this year has been so interesting," said Dzubnar, a special teams ace with the Chargers who was signed by the Titans in free agency. "I had five good years with the Chargers, but I was so excited to sign with the Titans. Then it's like, all the excitement, and then you're stuck hanging out, meeting guys on Zoom for the offseason.

"The first two weeks being here, finally actually seeing guys' faces, getting to know these guys on a more personal level and just starting to vibe with the team. ... You can already tell it's obviously a great organization and a good group of guys. It's been pretty easy for me to fit in and it's pretty good."

The 6-foot-1, 240-pound Dzubnar, who has played in 65 career games since entering the NFL in 2015, reported to training camp at the end of July and he's been working with his new teammates during the last few weeks.

Dzubnar played in all 16 games during the 2015, 2016 and 2019 seasons. In 2019, Dzubnar recorded 12 special teams tackles for the Chargers. He ranked first or second in special teams tackles in four of his five years with the Chargers. He had a team-best 21 special teams stops in 2017.

In Tennessee, Dzubnar plans to keep playing like a wild man on special teams.

NICK DZUBNAR

"I feel like that's why the Tennessee Titans brought me here," he said. "I can't tell you if there's a certain trick, all I know is to go 100 miles an hour with my hair on fire -- 100% effort, nonstop, nonstop, nonstop until I get to the ball carrier or whatever it is, whoever is returning. I think it's more of a mindset and attitude that I had, growing up, playing sports.

"That's helped me excel especially in special teams, because special teams to me is a dogfight every single one. Whether it's punt, punt return, kickoff, kickoff return, it's just a straight fight. If it's a one-on-one battle, it's you against the other guy. I don't like to lose. I look forward to good competition with other good special teams guys, and like I said, it's a battle. It's a fight. I like to think that I can come out on top."

Dzubnar played collegiately at Cal Poly – San Luis Obispo, where he earned All-America honors as a linebacker and was the secondleading tackler in school history with 414 stops, four sacks, seven forced fumbles and five interceptions.

With the Titans, he'll add depth at linebacker while playing under veteran inside linebackers coach Jim Haslett.

Dzubnar is also excited about being reunited with Titans special teams coach Craig Aukerman, his special teams coach for two seasons with the Chargers.

"Just from being here you can tell everyone is always excited -- it's a great organization," Dzubnar said. "The tempo is very fast, but there's a lot of excitement. Auk brings a lot of really good energy. It's go, go, go, go go, which obviously fuels everyone else and that's the way we should play. So, energy is really high, but it's great. It's exciting. Everyone's excited to be out here playing football because we've been off for so long. There's really good

energy. A lot of guys are working hard. We're trying to make everyone better. So far we're doing really well

"... Auk is great. I have so much respect for him, and what he does, and the way he does it. I'm really happy to be reunited with Auk and I think it's going to be good pairing for us."

Chances are, on Sundays this fall, you'll see Dzubnar sprinting down the field like a heat-seeking missile on special teams.

He'll be decked out in No.49.

If you say his name, well ...

"I've heard it said every single way," he said with a smile. "Announcers used to just call my name like, 'Oh, number 41 or number 48, Nick,' and then they'd stop at the last name. The correct way is (duh-ZOOB-nar). A lot of people think there's a silent 'D' or a silent 'Z.' Anyone that says something with a 'Z' I look back at that, because I don't hold anyone accountable for trying to get it right the first time."

OAK HILL TO THE NFL: ROOKIE DARRYNTON EVANS IS A BIG TALENT FROM A SMALL TOWN

BY JOHN GLENNON THE ATHLETIC MAY 13, 2020

Editor's note: This is the third in a six-part series on the Tennessee Titans' 2020 NFL Draft picks. John Glennon's story on Isaiah Wilson and Joe Rexrode's story on Kristian Fulton were published earlier this week.

Situated between Daytona and Cocoa Beach on Florida's Atlantic Coast, Darrynton Evans' hometown of Oak Hill doesn't carry quite the marquee name of the Sunshine State's hot spots.

It's so under-the-radar, in fact, that the town is one of very few on Florida's east coast without its own exit on Interstate 95.

You really want to get to Oak Hill? Take the exit to one of its big neighbors — Edgewater or Titusville — and start working your way through the back roads. But don't blink. Oak Hill's population stood at 1,792 as of the last census, and if you're not careful, you'll blow through town before you know it.

"It's, umm, really small," Evans said. "We have one blinking light, one Dollar General store, one gas station and then a flea market."

Those who know football, however, are becoming increasingly familiar with the little town, which — just in case you were wondering — also marks the end of Florida's 156-mile "River of Lakes Heritage Corridor." Evans will be one of two NFL players from Oak Hill in 2020, joining safety D'Cota Dixon, who spent last season, his first in the league, on injured reserve with the Buccaneers.

Evans and Dixon attended New Smyrna High School, which has also recently produced Raheem

DARRYNTON EVANS

Mostert, who led the NFC champion 49ers in rushing last season, and linebacker Cole Holcomb, who piled up 105 tackles as a Washington Redskins rookie.

Mostert, who played for five teams in his first two seasons in the league, has found a home in San Francisco. He was among the first to reach out to Evans on social media during the draft, tweeting three simple words: "We built different!" It was a message that celebrated the New Smyrna talent pipeline, and — perhaps — served to acknowledge that Evans may turn out to be the best of the bunch.

"You guys in Tennessee got a great pick in Darrynton, and you're in for a real treat," said Mostert, who ran for 220 yards and four touchdowns in last season's NFC Championship Game victory.

"He's got that same underdog mentality as I do, always having that chip on his shoulder and wanting to go out and prove himself when people doubt him. He's really something special, and I can't wait to see him take off."

'We had our fingers crossed'

Justin Watts knows the way to Oak Hill.

As the recruiting coordinator at Appalachian State, Watts is tasked with discovering those hidden gems who have managed to elude the Power 5 conferences for one reason or another.

Watts first met Evans at New Smyrna High in 2015. He expected to find a back who was a little too small to excite the bigger programs. He was pleasantly surprised when he first spotted Evans in the weight room.

"At our level, you kind of expect to see a slighter-built athlete, but Darrynton was built a lot better and was a lot more powerful looking than I expected," Watts said. "Then you start watching a little film of him, and you see what speed he had and how explosive he was."

What Watts also saw were intangibles such as effort and determination, a possible byproduct of a little-brother syndrome. Evans and Eugene Mostert, Raheem's younger brother, competed for years with their big brothers despite an age difference of about half a decade.

"(Darrynton) was definitely one of those kids that wanted to play with the big boys," Mostert recalled. "He felt like he was too advanced to play with the smaller kids, and he wanted to get better by playing with us. I was the same way growing up. I wanted to prove myself against the big dogs. That's the mindset you had to have down there."

Watts was confident he'd found a talent in Evans. But he had to sweat out the next several months, hoping Evans wouldn't attract too much attention and earn an offer from a Power 5 school. The palms of the Appalachian State coaching staff grew especially sweaty when Evans turned in a strong performance at the University of North Carolina's camp. But the Tar Heels were looking for backs with more size than Evans, who weighed about only 170 pounds at the time.

"The way he competed at that (North Carolina) camp with the so-called bigger names and bigger stars, we thought he outshined all of them," Appalachian State head coach Shawn Clark said. "We thought he was the best one in camp that day. So we had our fingers crossed hoping North Carolina wouldn't offer. When they didn't, we went full speed ahead."

Conquering the Cube

Appalachian State's coaches were at first uncertain where to use Evans, who had experience as a running back and wide receiver. At the time, the Mountaineers were loaded in the backfield with Marcus Cox, the school's all-time leading rusher, and future NFL player Jalin Moore.

But Clark, who was then the team's offensive coordinator, knew he had

DARRYNTON EVANS

to find some way to get Evans involved. That much was clear when Evans was running conditioning sprints after practice—and finishing 5 to 10 yards ahead of nearly everyone else.

"I still remember on day one of fall camp when (Evans) was a freshman. I saw him take a little bubble screen and go about 80 yards for a touchdown," Clark said. "I mentioned to (former Appalachian State head coach) Scott Satterfield, 'I don't care where he plays, just get the ball to him, especially at running back. Because he can make an offensive line look very good."

It wasn't just Evans' skills as an athlete, however, that impressed the coaching staff in the early going. An honor roll student in high school, Evans threw himself into the mental side of the game as well. He didn't just play the game — he studied it.

"He wasn't the usual kind of freshman, coming in and trying to find his way through," Clark said. "He was picking the brains of coaches. I was coaching the offensive line, and we'd sit down and talk about protection schemes, the run game, where you want the ball to hit."

That sounds like the inquisitive nature of a youngster who made quick work of the Rubik's Cube in high school. True story: Inspired by a member of the swim team who solved it, Evans and five of his New Smyrna teammates bought their own cubes and set up a competition — with a tasty reward for the victor.

"We decided whoever could solve it the fastest gets a meal from every other person," Evans said. "So I ended up getting it done about two or 2 1/2 days later. I had free meals for a week, basically. It was nice."

'Lit up like a Christmas tree'

Most of Evans' contributions as a freshman came on special teams—he returned 25 kicks, one for a touchdown—and he redshirted the following season because of an injury. By 2018, Evans was

shredding Sun Belt defenses, averaging 6.6 yards per carry on the way to a conference-best 1,187 rushing yards.

It was just before the 2019 season, Evans' final year at Appalachian State, that he found himself floored by a family concern. His mother, Evelyn, was diagnosed in July with stage 1 endometrial cancer, a form of the disease that begins in the uterus. The same jovial and enthusiastic mom, who'd been in the stands for nearly every game of his career, would be forced to undergo surgery to remove the cancer.

"It hit me hard," Evans said. "But at the same time, my mom and the rest of the family were so positive about it. She just gave it to God and that helped me. Really, she wasn't too concerned about herself. She was more concerned about not being there for my games."

On Oct. 31, Evelyn, only months removed from successful surgery, was back cheering for her youngest son. The retired Florida Department of Corrections probation officer, along with her husband, Darry, made the 600-mile trek up from Oak Hill, supporting Darrynton on a snowy Halloween night in Boone, N.C.

"He just lit up like a Christmas tree," Clark said of Evans, "and it was a beautiful thing to watch."

By season's end, Evans had piled up 1,480 rushing yards and 18 touchdowns on the ground, adding five touchdown catches on just 21 receptions. One of the more impressive stats the 5-foot-10, 203-pound Evans compiled: Over the course of his final two seasons, he totaled 11 runs of 50 yards or more.

Where did Evans develop the kind of speed that enabled him to run a 4.4 40-yard dash at the NFL Scouting Combine? In little Oak Hill, of course, playing with the big boys.

"I was always playing with those older guys from Pop Warner

through high school, and I had to find some kind of advantage to help me keep pace and play with everyone," Evans said. "I had to find my niche and what I could do, where I could get on the field and produce. So speed has been there. I would say I just did it in college on a bigger stage."

'Those guys couldn't cover him'

So now Evans must prepare himself for the NFL, the biggest stage of all.

And, thanks to the Appalachian State staff, he got a head start last fall. Every year, the Mountaineer coaches study one NFL offense and incorporate some of its principles into their own playbook. It just so happened that App State chose the Titans prior to the 2019 season.

"I don't think there will be much teaching because he understands it," Clark said. "I think that should make it an easy transition for him."

While hulking Derrick Henry is still expected to get the bulk of the Titans' carries this season, the team's hope is that Evans can provide a change-up — a blazer who can fly past defenses that get accustomed to Henry's power. In addition, Evans is likely to have plenty of opportunities as a third-down receiver. Sure, he only caught 21 passes in the Mountaineers' ground-based attack last year, but Evans does show promise as a pass catcher.

"We could have him in the backfield, shift to empty and put him on a linebacker," Clark said. "It didn't matter whether it was Penn State, Tennessee, North Carolina, South Carolina or Coastal Carolina. It was the same result. Those guys couldn't cover him in space.

"He's just a guy that does a great job understanding what you're trying to get done on offense, whether it's the run or pass protections. He saved us many times on protections because he just knew where the hot guy was coming from. He took a hit off the quarterback. It was just very impressive to watch him do that."

DARRYNTON EVANS

We'll let Mostert, Evans' fellow New Smyrna alum, offer up a final juicy NFL scouting report.

"He brings a lot of unique ability in the passing game," Mostert said. "He's more like Alvin Kamara coming out of the backfield, able to catch and also take jet sweeps and do all that type of stuff. He's not just one-dimensional. He can definitely do multiple things."

High praise and high expectations? Correct on both counts.

But who knows? If Evans can live up to those kinds of standards, he might just earn Oak Hill an exit all its own one day.

RASHAAN EVANS

TITANS LB RASHAAN EVANS READY TO DO EVEN MORE IN 2020

BY JIM WYATT TENNESSEE TITANS JUNE 17, 2020

NASHVILLE – Rashaan Evans played like a man possessed in 2019.

The Titans linebacker led the team in tackles with 139, posting double-digit tackles in half of the team's contest. He recorded sacks, made tackles in the backfield, scored a touchdown, and in the team's playoff win at New England, was a force at the goal-line in a critical series of plays.

So, what did he do when the season ended?

Well, he acted like a man obsessed.

"I haven't stopped training since the (AFC Championship Game)," Evans said. "I took maybe a week off to kind of heal up, but ever since then I've been rolling. To be honest with you, I'm ready to play. I'm ready to go.

"Just the simple fact of just as a team we got so close to the Super Bowl game. By me having that first experience being in the NFL and having that opportunity to get to that last game, I think it definitely gave me even a bigger motivation because I know how to get there now."

Rashaan Evans: I am Ready to Play, Ready to Go

Evans, the team's first-round pick in the 2018 NFL Draft out of Alabama, in 2019 doubled his tackle numbers from his rookie season, when he tallied 63.

Playing alongside fellow inside linebacker Jayon Brown, Evans was a difference maker all season. His fumble recovery and return for touchdown in the team's regular season win over the Chiefs was his most memorable play of the year, but his two stops in the goal-line stand at Foxborough also provided more signs about what's ahead. Evans had 12 tackles in the win at New England.

Evans said he learned a lot about himself in his second year in the NFL, and it has him even more excited about his third NFL season.

"Being able to fight through anything, whether it's injuries, whether it's anything that may be trying to cause me to not be at the best of my game," Evans said. "Just my perseverance and being able to just adapt. Any situation that you get put in in the NFL is something that you can't train for, it's something that just happens out of the blue, but being able to adapt, being able to do it on the run, I think that's the main thing that I've been really proud of myself for. Then, just really as far as me, just continue to keep doing what I've been doing. Being a leader, doing all of the things as far as being in the locker room and encouraging younger guys to be the best players they can possibly be, continue to level up in that aspect, continue to do more and more while I'm there just to impact and help out as many people as I can and that I come across."

New Titans inside linebackers coach Jim Haslett can hardly wait to coach Evans on the field, and help him grow. Up until this point, they've only been allowed to work in the virtual offseason program.

"Rashaan was an outside linebacker at Alabama who's moved inside, so obviously he's got pass rush ability," Haslett said. "He can cover a lot of ground, he's strong, he's got power in his play and he plays hard. He plays like his hair is on fire."

Evans said he wants to be even more of a leader in 2020.

And he wants to go to the Super Bowl after coming so close last season.

He knows taking his game to another level would help the cause.

"I just feel like for any player including myself, just having your own personal goals I feel like it just helps the team collectively because if every person is striving for their own individual goals, it just makes everybody else good," Evans said. "For me personally ... (striving to be) All-Pro, Pro Bowl, being the leading tackler, all those other things are definitely something I definitely strive for, to just be the best at the things that I do.

"I feel like with the leadership thing, I think that's something that's natural. It has to be earned. It's something that you don't obtain overnight. For me, right now I'm still pursuing the journey of trying to be a guy that guys can count on. Be a guy that when a play needs to be made, they're looking for me or if they're looking for some type of person, at least be vocal in a situation like that. Not only just on the field, but off the field as well. I know I keep myself to a high standard as far as those things because I know just from the things that I do off the field, I feel like it should definitely match on the field as well. Just with the leadership thing, I think as I'm getting older, maturing, learning more and more about this organization and about this city. I think when you get those types of understanding it comes with greater responsibility for yourself to pass some of the same things you experienced and the knowledge you obtained to guys that are coming in. I think that's where that leadership role comes in and plays a big part."

RASHAAN EVANS

FORMER ALABAMA LINEBACKER DONATES GEAR TO LOACHAPOKA HIGH SCHOOL

BY HAILEY SUTTON WSFA 12 NEWS AUGUST 16, 2020

LOACHAPOKA, Ala. (WSFA) - "When you go to sleep at night, if your dreams are not big enough to where you just want to jump out of your bed in the middle of the night, they're not big enough."

That was the message shared with the Loachapoka football team Friday morning as they gathered outside for a "special surprise. Thanks to Tennessee Titans linebacker Rashaan Evans, the program feels like they are a little bit closer to achieving those dreams.

"Today was a great day," said Loachapoka head coach Frederick Newton. "To see my kids smile the way they did, especially during this pandemic and what's going on, it just brings my heart up."

The Indians were gifted two different pairs of cleats to wear during games this season, along with gloves and other important equipment.

Evans and his foundation, the Razor Foundation, donated more than \$40,000 worth of equipment to the players, a gift that some of them have never received.

"Nobody has every given us nothing like this before, so it feels good to get something for the community," said senior linebacker and running back Brandon Bedgood. "Me and my teammates - some of us have never had stuff like this, so it feels good to get this stuff."

For them to come out and do that for us when they didn't have to, it was just great to see that," added Newton. "If you saw those kids over there looking at the shoes and everything, like I told someone earlier, it's like Christmas in August."

Rashaan was unable to be at the high school because of coronavirus restrictions, but even 280 miles away, he was still overwhelmed at the impact his donation made.

"It means everything. That's the biggest thing about doing what I do and the things that I live by, is trying to inspire as many people as I come across, and change as many lives as I can," said Rashaan. "I can only being in that situation where some of these guys have nothing. They have no shirt on their own backs, so to be able to have the opportunity to give shoes and some of the other gear, it definitely was a good thing for me to do."

His father, Alan, who helps out with the Razor Foundation echoed those sentiments; and is proud that his son is finding ways to make an impact in local communities.

"Him having the opportunity to play in the NFL, and make the kind of money he makes, and then to be able to give back some of what he has earned, it makes me feel good as a father because he could be doing a lot of other things with his money," said Alan. "He could be buying a Ferrari, or he could be doing something else with it, but he decided he wanted to give a portion of the proceeds of his earnings back to the community."

"I think it was a beautiful thing from some of the pictures I've seen, which really made me feel good because at the end of the day, you play football, you get all these accolades and achievements, but the number one thing is what have you done at the end of the day for other people, and I feel like this opportunity is one that was given to me, especially to do it for some kids and a community who needed it," added Rashaan.

No matter how uncertain the 2020 football season is, the Evans family hopes their donation will inspire more players to have their dreams keep them up at night.

"It motivates me a lot because we play the same position, so I feel like if he can do it, I can do it, too if I put in the same work," said Bedgood.

"To see [The Evans family], hopefully when I go in and speak to [the team] about what this meant to us, and get their opinion on what this meant to them, this hopefully will open up dreaming to them also," said Newton. "So they can be the next Rashaan Evans."

The Razor Foundation also donated gear to the Loachapoka boys and girls basketball teams last November.

ANTHONY FIRSKER

A TRUSTWORTHY TARGET: TITANS TE ANTHONY FIRKSER HEADS INTO 2020 WITH ADDED CONFIDENCE AFTER BIG POSTSEASON

BY JIM WYATT TENNESSEE TITANS AUGUST 25, 2020

NASHVILLE – Holding a tenuous 14-13 lead over the defending Super Bowl champions in last year's AFC Wild Card playoff game against the Patriots, the Titans faced a critical 3rd and 8 from their own 15-yard line

Just over two minutes remained, and the Titans desperately needed a play. Punting the ball back to future Hall of Fame quarterback Tom Brady was the last thing anyone on the Tennessee sideline wanted to do.

Someone needed to step up big for the Titans, and that someone ended up being ... tight end Anthony Firkser.

Titans quarterback Ryan Tannehill found Firkser open on the sideline for an 11-yard completion and a first down. The play enabled the Titans to run the clock down to just 25 seconds before punting it away. Then, the Titans sealed the win with a pick-six, and their playoff run was just beginning.

For Firkser, who caught a 12-yard touchdown pass in the first quarter of that contest, it was a moment to treasure.

Because family and friends from Boston and New Jersey gathered in the stands at Gillette Stadium in Foxborough that night — a group of roughly 30 people — it was even more special.

"It was a cool experience," Firkser said.

It was also a big step in Firkser building even more confidence with Tannehill, his coaches and teammates. Firkser caught two touchdowns in the postseason a year ago, including a 22-yard touchdown in the team's AFC Championship Game loss to the Chiefs. In three postseason games, Firkser had three catches for 45 yards and the two scores.

"That play (vs the Patriots), and all the postseason stuff helped build my confidence heading into (this) year," Firkser said. "But there are still things I need to keep improving on, and we need to keep building that trust in the passing game. And I need to keep building as an all-around tight end and being involved in first and second down more. I am excited to get started and see where this offense goes. I plan to keep working so I can do whatever is needed to help the team win."

Tannehill, who also connected with Firkser for a nine-yard touchdown catch against the Chiefs in the regular season, said he believes in the tight end.

"I have a ton of confidence in Firk, just seeing what he did last year," Tannehill said. "I saw some tape from the year before. The progress he was able to make last year with big plays in big games, I know I have a ton of confidence any time he's on the field. He's definitely a weapon for us and I'm excited that we can incorporate him this year."

Firkser, a Harvard graduate who initially entered the NFL as an undrafted free agent with the Jets in 2017, has paid his dues in the NFL. His stint with the Jets was a short one, and he then joined the Chiefs. But that experience didn't last long either.

Firkser spent time in meetings as a fullback, and he spent time on practice squads.

He joined the Titans in May of 2018 following a rookie minicamp tryout, and after being waived, he spent time on the team's practice squad. Firkser ended up joining Tennessee's roster in 2018, and it was his first real chance.

Firkser played in 12 games with the Titans in 2018, and he caught 19

passes for 225 yards and a score. In 2019, Firkser played in 15 games during the regular season, making one start. He caught 14 passes for 204 yards, with a touchdown.

Heading into 2020, Firkser is ready for what's ahead.

"Being in the system for two years already and going on a third, I feel comfortable understanding the offense," he said. "I am just trying to keep learning even more details and watching old film that we have just to keep learning and improving. There's adjustments that we've been making that (offensive coordinator) Arthur (Smith) is putting in, and different schemes we're running concepts, so just making sure we're on point with all those. And just trying to help younger guys that are around and get them up to speed as quickly as possible."

Firkser spent most of his offseason in Nashville, working with quarterback Logan Woodside and other teammates in town.

He watched a lot of film, and he tried to identify ways he needed to improve.

Looking back at his path to the NFL, and to the Titans, Firkser is glad to be in the position he's in.

A high school basketball star who had offers from Monmouth College and New Hampshire, with interest from Dartmouth and Yale for his ability as a hoopster, Firkser is looking to make more of an impact moving forward.

He's in a tight ends group with veterans Jonnu Smith and MyCole Pruitt, and others.

"I am excited that we have guys like Jonnu and MyCole back," Firkser said. "It was tough to see Delanie (Walker) go – he was a great role model and a great person to have in the locker room and on the team. We are going to miss him a lot. But with Jonnu and MyCole back, we have a good group.

ANTHONY FIRSKER

"As for myself, I am just focused on being the best player I can be to help the team. Every rep, there is something that you can do better. Always having a growth mindset is something Arthur stresses, so we are never satisfied as an offense. Every rep there is something I can improve on for sure. I have been trying to improve and get better every year, and that's my focus heading into this year, too."

REXRODE: KRISTIAN

FULTON REPRESENTS THE TITANS' BIGGEST **GAMBLE OF 2020**

BY JOE REXRODE THE ATHLETIC MAY 12, 2020

Editor's note: This is the second in a six-part series on the Tennessee Titans' 2020 NFL Draft picks. Click here for John Glennon's story on first-round pick Isaiah Wilson. John's story on third-round pick Darrynton Evans will run on Wednesday.

The Fulton family was gathered in a meeting room in a plush high-rise on 26th Street in New York City, listening to a pitch from representatives of Roc Nation Sports, when the door to the room opened and a familiar face appeared.

"'Oh shit," Keith Fulton recalls now of his reaction at the time. "Excuse my language, but that's exactly what it was at the time. 'Oh shit.' My mom gave me a look."

Soon enough, all eyes and ears were attuned to Jay-Z — hip-hop legend, billionaire and founder of Roc Nation — who happened to be in the building on that January day and popped in to chat with Keith, potential client Kristian and their parents. Does Jay-Z happening to be in the building and popping in to chat sound like something that might be a regular thing around the Roc Nation offices when a potential client is visiting? Yes. Yes it does. Still, the conversation went beyond surface pleasantries and sales pitch.

"We chopped it up. He gave us some knowledge, some great knowledge," said Keith, Kristian's older brother by two years and his former teammate at LSU. "He was talking about Kristian's brand and how we have to be able to push his brand, get his name out there in the world. And he was stressing ownership, how big it is for African-Americans in this country to have ownership of their situation, to have that power and

KRISTIAN FULTON

understand you have that power. He was preaching. I started typing some of it up on my phone as he was talking."

The idea of taking advantage of the opportunity at hand was especially appealing to the brothers because they have talked about the same thing often. Keith, a former LSU walk-on running back graduated in 2019, has started a talent management company. Kristian is his partner and first client. They have sought the advice of several prior draftees of an NFL full of LSU Tigers. And if they needed to be reminded anymore that football is fleeting, they can just look at the jersey number Kristian will wear with the Titans.

No. 26 used to belong to the guy who was arguably the team's best defensive player in 2019. All Logan Ryan did was collect a team-leading 113 tackles, 18 passes defended and four forced fumbles, to go with 4 ½ sacks and the game-cementing pick six in the playoffs at New England, to go with one of the most mature, intelligent and commanding voices in the locker room. But he was all of 28 years old. He got exposed a few times when he had to move outside and match up with serious speed. And he made \$10 million.

So he's out, still looking for a team. Ryan declined comment but said recently on the podcast of Jason and Devin McCourty that the Titans never tried to retain him, even when he said he'd be willing to sign for one season at the same salary.

Fulton is in, the No. 61 overall pick in the second round, representative of both the circle of pro football life - go younger and cheaper where you can, especially if you are paying a quarterback, says NFL roster law — and of the Titans' biggest gamble. Ryan and Jurrell Casey were pillars of this defense, and the Titans traded Casey as a salary dump and let Ryan walk in the same offseason that saw defensive coordinator Dean Pees retire and defensive backs coach Kerry Coombs take over as DC at Ohio State. The Titans are cheaper, and

weaker, on defense after coming up one good half of football short of a Super Bowl because they ran out of stops against Patrick Mahomes and the Chiefs.

They are cheaper no more, and potentially stronger, if they can sign free agent Jadeveon Clowney. That would be a gamble paying off. Until his situation is resolved, assessing this team is difficult. But whether Clowney is in a Titans uniform or not, there will be pressure on Fulton to be ready right away to start and compensate in his own way for the loss of the previous No. 26.

"Those guys have already let me know about the high standard in the DB room that they have, and I've let them know that whatever they need from me, they're gonna get it," Fulton said of a group that will be led by Pro Bowl safety Kevin Byard and still includes Malcolm Butler, Adoree' Jackson and Kenny Vaccaro.

"I've spoken to the coaches about how they feel about him. They definitely feel highly about what he can do and what he can bring to the defense," Byard said of Fulton. "So I feel good about that. As far as him replacing Logan and different things like that, listen, Logan was a great player for us for three years. Last year, he had one of the best years a DB has probably had in a long time. So, to say to replace him, I wouldn't necessarily say we're replacing him because I don't think you can necessarily replace that production. If you look at his stats from last year, I think it's a stretch for anybody to replace that production. But, with what I think (Fulton) can bring as a player, be able to cover inside and outside, having him, Adoree' and Malcolm, it's pretty much pick your matchup. I think that will be good for all of us as a team. I think any time you can have versatile guys that can do both which I feel like Logan was as well, but I feel like I don't think it's going to be a major drop-off."

The upgrade is in speed, and there's no question the Titans need more of that to contend with the Chiefs, not

to mention the Ravens, Colts, Texans and whoever else may emerge in an imagined postseason push. The 5-foot-11, 197-pound Fulton ran a 4.46 in the 40 at the NFL Scouting Combine, but for a better gauge of what he brings, check out video of LSU's 2019 win at Alabama and the coverage he provided on Jerry Jeudy and Henry Ruggs III. Or check out Pro Football Focus, which ranked him the No. 2 cornerback in the draft and put him down for 11 targets, three catches, 39 yards and no touchdowns allowed with three pass break-ups in his matchups with Jeudy, Ruggs and Clemson star Tee Higgins. It probably helps that Fulton saw Justin Jefferson and Ja'Marr Chase — a teammate at Archbishop Rummel High just outside New Orleans — in practice with No. 1 overall pick Joe Burrow throwing to them.

"The best of the best, every day," said Fulton, one of a record-tying 14 LSU players to go in the draft last month.

That sounds like a value at No. 61. GM Jon Robinson said the Titans were "fortunate" they were able to stick at 61 and get a guy some projected as a first-round pick. The Titans also added a less-expensive veteran presence, 36-year-old Johnathan Joseph, whose long-term friendship with Clowney is notable. Drafting a corner was going to be a priority either way, and the addition of Fulton is only a risk if you believe a costly mistake he made in college speaks to a character issue.

The Titans did their homework, as all teams do, and don't buy that. Fulton's high school coach, Nick Monica, said: "There's nothing bad you can really say about the kid. Great kid, great student, very humble about himself. He never carried himself like a big-time recruit. You never would have known he was a five-star recruit. I can't say enough good things about him."

To hear Keith and Kristian Fulton tell it, the attempt to pass a drug test with someone else's urine ended up

KRISTIAN FULTON

being a catalyst for growth. Kristian said he was worried about testing positive for marijuana, though it was a test for performance-enhancing drugs. It happened in February 2017, after a freshman season at LSU that was limited to three games because of a finger fracture. The NCAA suspended Kristian for two years.

"I don't think I'd be the person I am today if that didn't happen," Kristian said.

"Just think about it, you're the No. 1 recruit in Louisiana, you have a great career at your dream school just starting and boom, you're suspended two years," Keith said. "I feel like a lot of 18-year-old kids don't get through that. That took something away from him that he didn't realize was so important to him until then. You could just see his maturity level shooting through the roof. It taught him a lot about accountability. I think that's the best thing that ever happened to him. That and being picked in the second round — it all puts a chip on his shoulder."

The suspension was eventually reduced by a year, allowing Kristian to return to the field in 2018, or he may have ended up at a junior college or even in the Canadian Football League.

"Some teams might have dropped me for this, but I know this didn't hurt me personally," Kristian said. "It made me grow a lot. Accountability, being a leader, being a smarter player. I had a lot of time on my hands to study the game when I wasn't playing it."

It helped that Keith was with him at the time, serving as a sounding board and giver of frank advice, a relationship that goes back to Kristian following Keith around their New Orleans neighborhood. It will continue in the future. They have grieved together after losing grandfather Louis Fulton Jr., who passed away last month from COVID-19 complications. They got to visit with him shortly before that, a blessing amid the craziness of

going through the draft process together.

One of the memorable moments was that conversation with Jay-Z, who addressed the one question Kristian knew he would get from every team that interviewed him.

"The most helpful thing he told me was to just tell the truth," Kristian said of Jay-Z. "Don't try too hard to impress anyone. These teams are gonna research everything about you and know everything. So just be truthful, be yourself, and the right fit will come to you."

The Titans ended up being the team, perhaps later in the draft than if Fulton had never had an issue. And Chafie Fields of Wasserman Media Group ended up being the agent. That's no negative reflection an Jay-Z and his agency, Keith said. It was just a matter of finding a place "with a family-oriented feel, with people who have a vision for after football and will be there for it."

Kristian Fulton knows how fleeting it can be, and how important it is to take ownership of your situation.

"At the end of the day," he said, "we made a business decision."

5 THINGS TO KNOW ABOUT NEW TENNESSEE TITANS KICKER STEPHEN GOSTKOWSKI

BY PRINCE ROBINSON THE TENNESSEAN SEPTEMBER 3, 2020

The Tennessee Titans agreed to terms with 14-year veteran kicker Stephen Gostkowski, the team announced Thursday.

The 36-year-old will reunite with former New England Patriots teammate, and Titans coach, Mike Vrabel.

Gostkowski worked out for the Titans earlier this week. He recently bought a home in the Nashville area.

Here are five things about Gostkowski:

He's a Madison Central grad

In 2002, Gostkowski graduated from Madison Central High School in Madison, Mississippi.

He won four varsity letters each in football and soccer, and three in baseball. He was an all-state honoree in all three sports.

Gostkowski holds the school record for longest field goal, a 55-yard kick.

Former University of Memphis great Stephen Gostkowski attends the Tigers' game against University of Connecticut in East Hartford, Conn., Friday, October 6, 2017.

Memphis roots

Gostkowski received a scholarship to play baseball for Memphis and was a walk-on for the football team. He majored in exercise and sports science.

He finished his college career with a total of 369 points, a school record, and 13th overall in FBS history by converting 70 of 92 field goals and 159 of 165 extra points.

STEPHEN GOSTKOWSKI

Gostkowski was selected by the Patriots as a fourth-round pick (118th overall) in the 2006 NFL Draft.

Stellar pro career

Gostkowski holds the NFL record for consecutive extra points made with 479. For his career, he's 374-428 (87.4%) on field goal attempts, and he's scored 1,775 points.

His longest field goal was 62 yards, and he's accounted for 523 touchbacks for his career. He is only the second player in NFL history to score 500 points in his first four seasons in the league, and the first to score 1,000 points in his first eight seasons.

He has three Super Bowl rings, all with the Patriots. He is a four-time Pro Bowl selection, two-time first-team All-Pro and one time second-team All-Pro selection.

Gostkowski is a member of the NFL 2010s All-Decade team.

New England Patriots kicker Stephen Gostkowski, right, greets fans following the football teams arrival at Gillette Stadium, Monday, Feb. 4, 2019, in Foxborough, Mass., after defeating the Los Angeles Rams Sunday in NFL Super Bowl 53, in Atlanta, Ga. (AP Photo/Steven Senne)

Consistent pedigree

There are only three players who have played in more playoff games than Gostkowski: Tom Brady, Adam Vinatieri and Jerry Rice.

Gostkowski has played in 204 career games in the NFL and has played in all 16 regular-season games 10 times. He's played in 28 playoff games, as well.

A couple hiccups

Gostkowski missed a couple gamealtering kicks in the postseason. He most notably missed an extra-point attempt in the AFC title game loss against the Denver Broncos in January 2016.

He also missed a field goal and an extra point in the Patriots' Super Bowl loss to Philadelphia in February 2018. The Eagles won 41-33.

STEPHEN GOSTKOWSKI

WHERE WOULD THE TITANS BE IF THEY CUT STEPHEN GOSTKOWSKI? NOT 3-0, FOR SURE

BY KYLE TUCKER THE ATHLETIC SEPTEMBER 28, 2020

It seems absurd now to suggest it was even possible, and maybe the franchise never actually considered a move that many fans would've surely supported at the time, but can you imagine if the Tennessee Titans had cut kicker Stephen Gostkowski after his Week 1 debacle in Denver?

Well, yes, of course you can imagine. Just rewind the tape to last season, when the Titans trotted out four kickers who combined to make only 8 of 18 field goals. But none of those guys was a three-time Super Bowl champion or a four-time Pro Bowl pick or the fifth-most accurate field-goal kicker in NFL history, like Gostkowski. Had he been almost anyone else, instead of the typically clutch 15-year veteran who played with Tennessee coach Mike Vrabel in New England, Gostkowski probably would've been toast after missing three field goals and an extra point in his Titans

"Didn't give it much thought," Vrabel said of cutting his old friend.

In an alternate reality where they had, the Titans might be 1-2 right now. Instead. incredibly, Gostkowski has kicked this team across the finish line for the third consecutive week and Tennessee is 3-0 for the first time in a dozen years. His winner from 25 yards in Denver was technically redemption, but no one was especially relieved by that chip shot. His winner from 49 yards last week against Jacksonville was more encouraging, but he also doinked another extrapoint attempt. On Sunday in Minnesota, when Gostkowski drilled the last of his six field goals in as many tries, a no-doubter from 55 yards for the lead with 1:48 to go, he was finally, fully redeemed.

The Titans, improbable 31-30 winners over the Vikings, made eight total field goals in 2019, it bears repeating. Gostkowski has now made nine straight since his early meltdown in the mountains, including some boomers: 49, 51, 51, 54 and 55 yards the last two weeks. He's gone from the worst game of his life to looking like the best and most clutch kicker in the NFL again, all in the span of 13 days. This is exactly why Tennessee signed him late in camp, just not exactly how anyone figured it would unfold.

So, what the heck happened?

"Having one week of practice might not be enough to get comfortable" as it turns out, Gostkowski conceded Sunday. What, the last-minute addition of a 36-year-old kicker coming off hip surgery makes for precarious preparation? "Obviously, I was rusty that first game, didn't feel great. Obviously played one of the worst games I've ever played. But the worst thing you can do is try to just change everything. You need to stick with what gets you there."

That includes socks. Or no socks, in his case. When Gostkowski ripped off the shoe and sock on his kicking foot and laced back up sockless in the middle of his nightmare game at Denver, it looked like a potential mental breakdown in progress. It was quite the opposite. He has not worn socks on game day since.

"I practiced all summer without them, and I don't know why I decided to put them on," Gostkowski said. "It's a little bit like baseball: If you do something and you're in a slump, you try something else and get on a roll."

He's rolling all right, and because of it, so is Tennessee. On a day when the Titans had 444 yards but managed only two touchdowns in nine possessions that reached Minnesota's 41-yard line or closer, they needed a guy who missed four kicks on opening night to be powerful and perfect.

"Steve had a day today. Appreciative of that," the always verbose Vrabel said. "Just doing his job. That's all we ask him to do."

Ho-hum, just another day at the office nailing 6 of 6 field-goal attempts in a white-knuckle comeback attempt on the road. But that's actually the secret — other than the socks — to Gostkowski's success. It's all about reducing those high-pressure situations to the intersection of mundane procedure and muscle memory. With no fans so far, that includes Gostkowski picking a spot high up in the stands that looks dead-center between the pipes and trying to kick it there.

"I just try to follow through my leg and my whole body down that path," he said. "You start seeing a few go in and they're going right where you're aiming, it's easy to walk out there with your head held high and go stroke another one. Don't let the situation get too big for you. You're still just going out there and making a kick."

Gostkowski has a love-hate relationship with his chosen trade, he said, and he definitely hated it after Denver. He said he was embarrassed, disappointed in himself. He was a reluctant hero, even after making the kick that delivered victory. It was relief that night, not pride. But then it was back to practice and the comfort of routine.

Most kickers get cut when they miss four tries in a single game, but Gostkowski isn't most kickers. He has a wisdom and a wealth of experience that Vrabel and the Titans trusted to — pun intended — kick in.

"It's just trying to find the fine line between not getting too high or too low," Gostkowski said. "I'll beat myself up for a few days, and then I'll move on. I just say, 'Screw it, I don't care anymore.' It's not going to do me or the team any good to just cower and just wilt away to nothing. So you just prove to yourself and prove to your teammates that you deserve to be there."

Mission accomplished on that front.

STEPHEN GOSTKOWSKI

"He's mentally strong. Kickers have to be in this league," quarterback Ryan Tannehill said. "We never lost confidence in him. I know every time he steps on the field, I have a lot of confidence he's going to make the kick."

Gostkowski doesn't know if he was close to getting canned after Week 1. He doesn't seem to care. He's enjoyed a long and successful career, and if today were his last in the NFL, he claims he'd be at peace with it. Not that he's in a hurry to leave.

"It's a lot more fun to be an asset than a liability," he said after Sunday's victory. "It's nice not to be up here in an embarrassed state. I had my back up against the wall. It's emotions and feelings I've never had before. To just keep my head down and grind and have some good results the last two weeks definitely means a lot."

Where would the Titans be without him? They surely shudder at the thought. These have not been three aesthetically pleasing wins to open the season, but they are wins nevertheless — and 3-0 teams have gone on to make the playoffs about 75 percent of the time since 1980. In the AFC South, Tennessee leads by three Houston games, Jacksonville by two and Indianapolis by one. This is a team, and a kicker, who've stared down a slew of mistakes and risen above them.

"If you can find a way to win, the feeling is so much better the next day than finding a way to lose," Gostkowski said. "And then if you're in that situation again, whether it's a tight game or you have to make a comeback or make a big play at the end of the game, now you're like, 'I've been here before. I know this feeling. I have confidence in this situation.' It's a snowball effect."

And that, folks, is why you don't cut this kicker, even after a four-miss day. He's been there a bunch, and he delivered again Sunday.

DERRICK HENRY ON TITANS LEGEND EDDIE GEORGE: "HE IS LIKE A BROTHER TO ME"

BY JIM WYATT TITANS ONLINE SEPTEMBER 13, 2019

NASHVILLE – Time flies when you're with Titans legend Eddie George.

Current Titans running back Derrick Henry found that out over the summer on a cross-country flight from Los Angeles to Nashville after the Heisman Trophy winners shot a commercial together.

"Eddie, he is a friend, really more like a big brother to me," Henry said of George. "That flight from L.A. to Nashville, it was like a 3 ½ hour plane ride. I am not a long plane ride type of guy, but it was great. I enjoyed it. It was great because me and Eddie were in first class and we talked the whole flight, for 3 ½ or 4 hours.

"We talked about everything, and I was able to find out so much more about him. I can talk to Eddie about anything. He really is like a brother to me."

George, who ran for 10,009 yards while playing from 1996-2003 with the Titans, will have his No.27 retired at halftime of Sunday's game against the Indianapolis Colts at Nissan Stadium.

Henry, of course, will be busy. The fourth-year running back from Alabama has turned into a real workhorse for the Titans, like George was during his playing days with the team.

Henry said George has never been too busy for him.

In fact, George texted Henry after his big game on Sunday against the Browns, when he scored two touchdowns, including one on a 75yard touchdown catch.

DERRICK HENRY

Henry said George has always been supportive. Last season, if you remember, Henry credited George for lighting a fire under him with a midseason pep talk, which jumpstarted his season. Henry finished last season with 1,059 yards and 12 touchdowns.

"When we talk, he is always positive," Henry said of George. "He is always giving me knowledge. He takes time to do those things. I definitely appreciate it, because he has a lot of things going on. It is always cool for me."

Henry said he grew up an Eddie George fan in Yulee, Florida.

Not long after he got to Tennessee, he asked the team's video staff for some of George's game film.

"I try to watch him," Henry said. "But I've been watching Eddie since I was a kid. He was big and physical, and he used that to his advantage. He could catch the ball, and he was fast. He was just a nasty player in all aspects of his game. Not many come around like that. The Hall of Fame is just waiting for him to get there."

On Thursday, George was listed among the 122 modern-era nominees for the Pro Football Hall of Fame's 2020 class.

In addition to George's No.27, the Titans will also retire Steve McNair's No. 9 jersey on Sunday.

"9 and 27," Henry said. "Those are two legends right there. It's well-deserved."

LESSONS TAUGHT BY HIS GRANDMOTHER STILL PUSH DERRICK HENRY TODAY

BY TURRON DAVENPORT ESPN.COM JANUARY 3, 2020

NASHVILLE, Tenn. -- In his fourth season, Derrick Henry put it all together. The NFL's leading rusher is physically gifted -- at 6-foot-3, 247 pounds, he's bigger than most running backs, yet he has the speed to break a long run -- but that isn't what sets the Tennessee Titans' star apart.

Conditioning, stamina, work ethic - that's why Henry continues to run strong late in games and deep into the season. His 997 second-half rushing yards are the fourth-most in the past 30 seasons, according to the Elias Sports Bureau. Slowing him down will certainly be a priority for the New England Patriots on Saturday (8:15 p.m. ET, CBS).

"It's never going to be perfect, but you're shooting for it," said Henry, who finished the regular season with 1,540 rushing yards. "You're just trying to be the best at what you do. That's just how I always think. Man, you can have all of the talent in the world, but the hard work overrules that. When you work hard, it's definitely going to show. That's why with any athlete, we have struggles, and we have adversity, but as long as you work hard and keep your head down, you will always prevail."

That drive isn't necessarily something Henry was born with. He was taught by his family at a young age.

Derrick Henry's second-half surge

Derrick Henry's 997 second-half rush yards are the fourth-most in the past 30 seasons.

YEAR PLAYER YARDS

1998 Jamal Anderson 1,133

| 1997 | Barry Sanders | 1,097 |
|------|-----------------|-------|
| 2009 | Chris Johnson | 1,004 |
| 2019 | Derrick Henry | 997 |
| 2012 | Adrian Peterson | 984 |

Source: Elias

"There's always going to be adversity in life," Henry said. "I saw it growing up."

Henry looks back on his life and sees that his family never gave up when times were hard. That's where his intense work ethic comes from. He flashed a smile when he mentioned his relationship with his grandmother, Gladys Henry, who helped raise him along with his grandfather. She gave him his nickname, "Shocka," because his parents had him when they were young. Henry's dad was the youngest of 14 children.

Growing up, Henry did everything with his grandmother.

"We had a special relationship," Henry said. "I couldn't do anything without her, and she couldn't do anything without me."

His grandfather died in 2000, and then it was up to his grandmother to make ends meet. Her drive to provide was an example for Henry as he worked his way through the football ranks.

"She had to continue to work and provide for us as a family," Henry said. "Watching her get up when she didn't want to, she worked at the Holiday Inn cleaning the hotels, so we had food on our table, clothes on our back and a roof over our head. That's what I will always remember. It's what she instilled in me. Always work hard. Always keep God first. Prayer is powerful. That's what I believe in, and it's what I will one day teach my kids."

Derrick Henry led the NFL in rushing during the regular season, with 1,540 rushing yards. Zach Bolinger/Icon Sportswire

Titans running backs coach Tony Dews said Henry is his own worst critic. Dews said the fourth-year back came to him in the offseason with areas in which he wanted to improve. Dews studied tape of running backs to find ways Henry could improve.

"Derrick is really conscientious about everything," Dews said. "He wants to be the absolute best at everything. He and Dion [Lewis] are very competitive with each other. Dion has done a really solid job over the past couple of years in pass protection, so they share things, and obviously, Derrick doesn't want to be outdone by Dion, so it becomes a competitive thing.

"The biggest thing about Derrick is when he watches himself and sees something he doesn't like, he wants to correct it. I would say that is what motivates him -- watching himself as much as anybody else."

Henry has gotten better as a receiving option out of the backfield. His 18 receptions for 206 yards and two touchdowns during the regular season were close to his receiving numbers from the previous two seasons combined (25 receptions, 235 yards, one TD).

✓ @TDavenport NFL

Derrick Henry reflected the everyone must improve their game mantra. Feels he has to improve on each and everything. #Titans Tennessee's passing game, fueled by

quarterback Ryan Tannehill and rookie wideout A.J. Brown, has been a big part of the Titans' success. But Henry's 549 yards and six touchdowns in December have been arguably as important. His coaches and teammates have the utmost respect for the work Henry puts in during the week.

"The one thing that I tried to figure out a few years ago was that I don't think I have to motivate him," coach Mike Vrabel said.

Added center Ben Jones: "Seeing him in person and how hard he works, he's grinding every day. He

wants to be the best guy on the field, and you want to block for a guy like him. He's just a physical specimen out there. He's a monster."

Opposing coaches have noticed, too. Despite the sore hamstring, Henry gained 103 yards on 18 carries and scored two touchdowns last month in a pivotal victory over the Oakland Raiders.

"This man will not get tired," Raiders coach Jon Gruden said via conference call. "He won't do it. I'd like to see the GPS numbers on this guy. I mean, he can run fast for a long time. He can run hard for a long time. There's no tag-team wrestling. He doesn't have to reach over and get another back to get him out of there. He can go and go hard. He's a great back with incredible stamina. The more you give it to him, the longer the game goes, the better he plays. He reminds me of Eddie George that way."

It's not just self-reflection and hard work that get Henry hyped before he takes the field. Music plays a role, too. He listens to a song by Meek Mill called "King" before every game, something that has become a tradition for him. The title of the song fits Henry, who goes by the name "KingHenry_2" on Twitter and "last_king_2" on Instagram.

The name of the song also fits the king's ransom Henry is likely to receive after his contract expires after this season.

"I ain't worried about that," Henry said to a reporter in May about money. "Next question. No concern for me. This is football. I fell in love with it before the money. I love this game."

AS DERRICK HENRY RUNS PAST AND THROUGH OPPONENTS, IT BEGS THE QUESTION: ARE WE SEEING THE MAKINGS OF AN ALL-TIME GREAT?

BY JOHN GLENNON THE ATHLETIC JANUARY 15, 2020

When the Titans lined up on thirdand-1 at their own 28 midway through the third quarter last Saturday, Baltimore's M&T Bank Stadium rocked in anticipation.

The Ravens, trailing just 14-6 at the time, stood one big stop away from seizing momentum in the divisional playoff games.

That's when Titans running back Derrick Henry took a hand-off, flattened 260-pound linebacker Matthew Judon two yards behind the line of scrimmage, swerved past cornerback Brandon Carr and roared 66 yards down the field, finally getting hauled down at the 6-yard line. The crowd fell silent. The Titans scored a touchdown three plays later. The Ravens never threatened again.

Henry's run, his biggest on a night when he carried 30 times for 195 yards, was the latest example of dominance for a back whose exploits are fast becoming the stuff of legend.

Seriously.

When Henry finished off the 2018 season with a four-game run of 87 carries for 585 yards and seven touchdowns, it was impressive. Very impressive. But what he has done during the 2019 season, especially over the last couple of months, is sheer madness.

According to the NFL Network, Henry's total of 1,273 rushing yards in the past eight games is the best for any back in an eight-game span in the history of the league.

Which gives rise to at least one question: Are we watching

something truly unique unfold before us in the 6-3, 247-pound Henry, who is both powerful enough to lead the NFL in yards after contact this season and fast enough to have scored the most touchdowns of 65-plus yards (seven) over the past three years?

Sure, Henry's career is just four seasons old, and — incredible as it seems now — he started just three games in his first two years. But he just became the first player in the Super Bowl era to top 180 yards in three straight games, and — even more impressive — his career yards-per-carry average of 4.8 now leads all active NFL running backs. Is it possible we could be witnessing the early to middle stages of one of the league's all-time greats?

"I definitely believe that," says NFL on CBS analyst Trent Green, a quarterback for 15 years in the league. "Those numbers you're talking about, those are historic-type numbers. When you think about the history of the league, you're talking about guys like Jim Brown or Walter Payton or Barry Sanders or Thurman Thomas, Emmitt Smith, guys like that. That's some pretty impressive stuff."

This is Earl Campbell-esque

It's Henry's combination of power, size and speed that makes him such a rarity, so fascinating to watch.

His speed is perhaps the most surprising element, since he looks more like an outside linebacker than he does a running back. But when Ravens cornerback Marcus Peters tackled Henry just short of the goal line on his 66-yard jaunt last Saturday, it marked one of the few times we've seen Henry get caught from behind on a longer run. Henry leads the league in 60-plus yard runs (6) over the past four seasons, ranks second in 50-plus yard runs (8) and is tied for second in 40-plus yard runs (8).

* BREAKAWAY BIG BACK

Player Team Size + 60 runs + 60 TDs

Derrick Henry Titans 6-3, 247

Saquon Barkley Giants 6-0, 233 5 4

Leonard Fournette Jaguars 6-0, 228 5 2

Isaiah Crowell Raiders 5-11, 225 4 3

* Since 2016 including regular season and postseason

Those aren't traditional "big-back" numbers.

"I played with Eric Dickerson, and he had world-class speed, but that's what (Henry) has, too," says the NFL Network's Brian Baldinger, who spent 11 years in the league as an offensive lineman. "It's not like the explosive speed of some backs. It's a slow build. But by the time he gets 10 yards down the field, and he starts opening up that stride ... that's when he basically separates himself. That's basically how he won the rushing title, based off a lot of long runs that chewed up a lot of long yardage."

As for the power, one can measure it in a couple of ways: Numerically, Henry led the league in yards after contact, posting 1,268 of his 1,540 yards (more than 80 percent) after first contact, per Pro Football Focus. Visually, just rewatch his 66-yard run against the Ravens, when Henry hammers Judon to the ground with a shoulder before taking off toward the end zone. That was his 14th attempt of the game, on a night he'd wind up carrying the ball 30 times for 195 yards.

"Derrick's durability — his ability to eat carries, then come back the next week and eat carries, then come back the next week and eat carries, I mean, this is Earl Campbell-esque," says Charles Davis, football analyst for FOX NFL and the NFL Network. "This is what Earl did his entire career until his body just couldn't take it anymore."

Then there's the Henry wild card: the stiff arm. It was on full display

against the Ravens when he spun Baltimore safety Earl Thomas — the same Earl Thomas who questioned the Patriots' desire to tackle Henry the previous week — around with a pair of lefthanders on a key 27-yard pick-up. But it was even more memorable last season, when Henry delivered a handful of righthanders en route to a legendary 99-yard touchdown run against Jacksonville.

"Physically, he's just literally different than everybody else," Baldinger says. "You can't get to his body. With that stiff-arm and the way he runs ... guys are trying to get to his body, but when he puts his arm out, you physically can't get to his legs or mid-section."

Added Green: "With his size, he's so much bigger than the average defensive back. It's like the big kid and little kid on the playground. He puts his hands out and you can't get to him."

Who's Henry like?

So who are the best NFL stars — of today or yesteryear — when it comes to evaluating Henry's talent?

A couple of names came to mind for Davis. In terms of power, Davis recalled Kansas City's former hulk of a running back, 6-1 and 253-pound Christian Okoye (1987-92), known as "the Nigerian nightmare" in reference to his native country. But Henry's all-round talent also pointed to Campbell, the 5-11, 232-pound battering ram and former Houston Oilers' star. He's in the Pro Football Hall of Fame after piling up more than 9,400 rushing yards in just eight seasons.

"This run (Henry's) on right now, he's Earl Campbell with a little less speed," Davis says. "Earl Campbell could flat-out go, but everything else, you're seeing very similar things, like people deciding whether they really want to tackle this guy or not. That was Earl. I think Earl could get to the perimeter and turn upfield and lead you a little better than Derrick Henry. But we're kind of quibbling a little on that one."

Baldinger again referenced his former Indianapolis teammate, the 6-3, 220-pound Dickerson, as a comparison in at least one category. On his way to the Pro Football Hall of Fame, Dickerson racked up nearly 3,000 carries — posting more than 300 attempts in five seasons. Henry carried 303 times during the regular season this year, and has since added 64 carries in two playoff contests.

"(Dickerson) could give you 30 carries a game and not look tired, just the way Derrick does," Baldinger says. "From that standpoint, there are very few backs that have the physical make-up that can take the pounding, deliver the pounding, have all those carries and never get worn down.

"Emmitt Smith was another one of those backs. But we just don't see backs that can deliver that punishment and handle the punishment for a long time now."

* POWER AND PRODUCTION

| Player | Team Yards | Attempt YPC | S |
|----------|------------------|-------------------|-------|
| Derrick | Henry 3,833 | Titans 4.8 | 804 |
| Adrian 1 | | Redskin 14,216 | |
| Ezekiel | Elliott 1,169 | , | |
| Mark In | gram 7,025 | Ravens 4.6 | 1,523 |
| LeSean | McCoy 11,071 | Chiefs 4.5 | 2,447 |

* Leader in yards per carry among active RBs with at least 750 carries

But both Baldinger and Green tossed out one name for comparison — Eddie George — that's very familiar to Titans fans. The 6-3, 235-pound George hammered and thumped his way to 10,441 yards in nine seasons (1996-2004), eight with the Oilers/Titans.

"I remember watching Eddie at Ohio State and seeing the power and speed, and thinking there's no way (George) could continue that style of running in the NFL," Green says. "But he did. You remember those classic battles between he and the Ravens' defense. Those were some of the most physical football games I can remember watching. But he also had the ability to take it the distance."

The numbers show Henry is more of a breakaway threat, though, as George only posted four career runs of 40-or-more yards, just one after his rookie season.

"Eddie had a great career and he was a great runner," Baldinger says. "That's a good comp, but Eddie didn't have the speed, the breakaway speed, that Derrick does. Derrick's ahead of Eddie there."

So who comes to mind for you when it comes to Henry's mix of power, speed and production? Some other names that should perhaps be in consideration — players who combined power and speed in their game — include Adrian Peterson, Marshawn Lynch, Bo Jackson, Jerome Bettis, Jamal Lewis and Corey Dillon.

Then again, perhaps Henry is well on his way to carving out his own name and identity. On Saturday, he'll be shooting for his fourth career playoff game with 150 or more rushing yards, which would tie Terrell Davis for the most in the NFL's Super Bowl era.

Not bad for a second-round pick who had a total of four 100-yard games in his first three seasons in the NFL.

"I'll be interested in seeing how it all comes down for him as we go down the road," Davis says. "But boy, it's fun to watch since I don't have to tackle him."

DERRICK HENRY'S MASSIVE SUCCESS HAS COME THANKS TO GROWTH AND HUMILITY

BY LUKE WORSHAM ATOZSPORTS.COM JANUARY 17, 2020

Derrick Henry is an invaluable asset to the Tennessee Titans. He's been the primary driving force behind the team's impressive run to the AFC Championship.

His success is all the more impressive when you take a second to remember that Henry's NFL career hasn't always been blue skies and rainbows.

It was just last September when Henry evaluated his performance to start the 2018 season by saying, "It's been trash play, and it's unacceptable as far as me and my position." January of 2018 saw Henry criticize himself for being "soft" in his first career start.

The Titans' behemoth running back has come a long way over the last few seasons—trekking a journey of growth that required selflessness and plenty of looks in the mirror.

BEGINNING AS A BACKUP

It was on the heels of a trade for Pro Bowl RB DeMarco Murray that the Titans drafted Henry in the second round of the 2016 NFL Draft. The Alabama product took a backseat to Murray, who led the AFC in rushing during Henry's rookie season.

Henry did get plenty of opportunities, despite Murray being firmly entrenched ahead of him on the depth chart. The Titans ran the ball a lot that year, so Henry saw 110 carries, and he racked up over 500 yards from scrimmage.

The future looked bright for Henry, especially since Murray was nearing the age of 30—often a death sentence for a running back's career.

YEAR-TWO WOES

DERRICK HENRY

However, in 2017, it was Henry who declined.

Murray struggled with injuries throughout the season, which gave Henry a good amount of opportunities. He was not able to take advantage.

In nine games out of the eighteen the Titans played in the 2017 season, Henry's yards-per-carry average was fewer than 3.25. In six of those games, his average was fewer than 2.5.

Henry made his first-career start in Week 17 and posted a major dud, carrying the ball 28 times in the game and posting a mere 51 rushing yards. That gave him a pitiful average of 1.82 yards per carry.

It was after that game that Henry made the aforementioned comment about being "soft."

"I didn't run like myself," he added.
"I wasn't really happy."

Henry rebounded the next week in the Titans' playoff win over the Chiefs, showing glimpses of his abilities in an impressive performance.

Just one week later, though, against the Patriots, "soft" Henry was back. In that game, he carried the ball 12 times for just 28 yards, a 2.33 YPC average.

BLOWING HIS OPPORTUNITY

The following offseason, Murray retired, paving the way for Henry to be the Titans starter.

When the team signed veteran RB Dion Lewis to a pricey contract in free agency, it was clear that his role would be as a compliment, not as competition, to Henry.

In his new role as the Titans' undisputed bell-cow, Henry continued to struggle.

Instead of plowing forward with the football, he often was too patient. If there wasn't a clearly visible hole between the tackles, he would resort to bouncing the play outside, often

leading to him being pushed out of bounds by a cornerback.

He looked almost as if he is trying to defend himself against being tackled, rather than trying to be the aggressor that he now has the reputation of being.

Henry surpassed 3.2 yards per carry just once in the Titans' first seven games of the 2018 season. As he continued to struggle, he saw fewer opportunities.

Lewis' role increased, and the Titans even resorted to getting career-reserve player David Fluellen involved.

Simply put: Henry's third season was going about as poorly as could have been imagined.

"It's been trash play, and it's unacceptable as far as me and my position," Henry told the Titans' official website at the end of September.

"The position I play, I have to be more physical, and I have to make more explosive runs. I have to help this offense in a big way that I've always talked about that I want to do."

GETTING IT FIXED

That's when Henry had his famedtelephone conversation with legendary Titans running back and Heisman-winner Eddie George, who gave Henry some hard truths.

"He shot me straight," Henry said, via ESPN. "It was what I needed to hear. He told me I needed to be more physical and finish runs, make the defense pay. He told me I could play better, and I wasn't playing to my potential. It gave me a different outlook."

Just a few weeks later, Henry posted one of the greatest single-game performances by a running back in NFL history. That's far from hyperbole.

The once replacement-level back carried the ball 17 times for 238

yards and four touchdowns, including his now-iconic 99-yarder.

"I had a front-row seat to it, it was pretty awesome," QB Marcus Mariota said after the game. "It's hard to put it into words. I think he is more than deserving of it, he was kind of due for one of those. Some of those runs were pretty incredible."

Since then, Henry has been one of the NFL's premier backs. He's become a living, breathing tour de force for the Titans offense.

"He's able to, I would say, run multiple schemes, whether it be gap schemes, zone schemes, wide zone," Vrabel said. "That's something I feel like he's improved at."

"He's learned to run behind his pads," George said. "The game has slowed down for him."

WHERE HENRY IS NOW

Henry once struggled to be more efficient than his backups. Now, he's putting up ridiculous stat totals and, along with help from QB Ryan Tannehill, he has carried the Titans to the AFC Championship.

He's run for over 180 yards in backto-back playoff games, he ran for more yards against a Bill Belichickcoached Patriots team than anyone ever has in the postseason and his 1,273 rushing yards over his last eight games are the most in a stretch of that length in NFL history.

To get from where Henry was to where he is now, it took more than just a phone call on with George. It took character.

Luckily for the Titans, Henry has plenty of that. He is extraordinarily selfless, self-critical, and he always puts his teammates first.

If he shows excitement because of his individual success, it's only because of the fact that it helps the team as a whole.

DERRICK HENRY

Those same attitudes applied during Henry's struggles.

"I look at it as adversity. Everybody has adversity in their life, and I've had plenty of adversity within this sport. I just had to look at myself in the mirror and, you know, be a man about it and just overcome it."

By any estimation, Henry did indeed handle his adversity like a man. As a result, he's the man that no NFL defense wants to see as the postseason concludes.

TRAINING DERRICK
HENRY: AN INSIDE LOOK
AT THE RUSHING
CHAMPION'S INTENSE
WORK-OUT REGIMEN

BY JOHN GLENNON BROADWAY SPORTS MEDIA AUGUST 19, 2020

Only a few moments after the Titans trudged off the field following their season-ending playoff loss to Kansas City, Melvin Sanders' cellphone began buzzing.

The Dallas-based professional trainer looked at it first in disbelief, then realized he probably shouldn't be so shocked after all.

On the other end of the line was Titans running back Derrick Henry, who was FaceTiming Sanders from the locker room in Arrowhead Stadium. Henry's message to Sanders, delivered with the sights and sounds of frustrated Titans teammates in the background, was succinct and simple:

"He just said, 'It's time to get back to work," Sanders said. "I said, 'Dude, you just finished the season. Let your body recover first.' But he didn't want to hear any of that. I'm just like, 'You know what? This kid's different."

Said Henry by way of explanation: "After that game, I was definitely motivated, so I was just ready to get back at it. That's what I like about Melvin. Anytime I hit him, he's ready to work. That's the type of mindset he has – me and him both."

"He's just a freak, really ... To be that good and still work that hard, it goes without saying, is unreal."

Melvin Sanders on Derrick Henry

The post-playoff loss phone call was but another example of a strong player-trainer bond that started to form more than three years ago, a relationship that's since proven very beneficial to both Henry – and by extension – the Titans.

But Sanders' offseason training skills — combined with Henry's insatiable appetite for work — have helped to craft a truly spectacular physical specimen. Want some visual evidence? Check out some of the eye-opening Internet clips featuring Henry's work with Sanders, a former NBA player who's now the Founder/Director of SandersFit Performance Center in Dallas.

In one, Henry, the NFL's leading rusher last season, alternates between lifting almost 500 pounds on a trap bar and making dynamic box leaps to the top of a 42-inch platform. In another, a shirtless Henry is charging up a Dallas hill repeatedly, beginning the ascent with quick-footwork drills and then turning to catch a medicine ball a few steps later. Did we mention Henry can bench-press close to 400 pounds? And that he squats more than 500 pounds?

"He's just a freak, really," Sanders said. "But honestly, I think it's a mental-first thing with him. He's got such a strong mental capacity to be pushed. Physically, his legs are super strong, obviously. His upper body is strong. I can't pick one thing where I'd say, 'Hey, he needs to work on this.' I give him a hard time and tell him he's slow, but he's fast as hell. I just have to give him a hard time about something because he does everything so well in the weight room."

Henry is every bit as complimentary toward Sanders, who trains a number of professional athletes including Cowboys Dallas quarterback Dak Prescott and running back Ezekiel Elliott. The Titans running back met Sanders prior to his second season in Tennessee, during an offseason trip to Dallas. Henry's girlfriend had friends who recommended Sanders' facility, and after just one workout there, Henry said "the rest was history," as he's been going there ever since during the offseason.

Henry appreciates the fact that Sanders, a fellow pro, understands

what he's looking for in terms of a long, durable and productive career. The 26 year-old Henry also likes the way the 39 year-old Sanders motivates him, refusing to let complacency set in despite the Pro Bowlers's physical feats on the football field.

"Melvin is like a big brother," Henry said. "I love him because he always pushes me. There's never a limit with him. It's always above and beyond, always working. Even on days where I might be like, 'Man, I don't want to go today,' he pushes me

"And he works out hard as well. So you've got to try to outwork him and what he's doing. I just love the intensity he brings every day, him pushing me and everybody in that gym."

In truth, of course, Henry doesn't need much in the way of pushing. Sanders calls Henry a one-percenter, which he defines as "a person that brings it every day, challenges himself to get better without anyone having to push him." The relentless pursuit of perfection and the desire to be the greatest, Sanders said, is the best way to describe Henry's offseason mindset.

"I've got to do these for my stiffarms, when I push people off me."

-Derrick Henry

If anything, Sanders has to be careful not to let Henry overwork himself during the offseason, especially after seasons like 2019, when the fourth-year running back led the NFL with 303 regular-season rushing attempts. Henry took his share of lumps and bumps, gaining 1,268 of his 1,539 yards after contact, per Pro Football Focus.

So for the first few weeks, Sanders concentrates on flexibility and mobility work, which involves all types of stretching – dynamic, active and static. Light strength training – higher reps and lower weight – comes in the next phase, followed at last by heavier weights,

when Henry starts doing things like sled pushes and dead lifts. He eventually tapers his workout back down as training camp nears.

Running the hills? That's just an added bit of fun.

"You don't see many guys out there running those hills, but Derrick loves it," Sanders said. "To be that good and still work that hard, it goes without saying, is unreal. But the uphill work is just something that builds more speed and more power.

"A lot of times you hear guys talk about guys talk about running downhill, right? Derrick seems like he's constantly uphill because he's constantly pushing people off. So we work a lot of that kind of thing in there, keeping it fun and letting him know, 'Hey, we do pay attention to what you do on the field.""

Henry visits his workout facility five or six times per week, said Sanders, compared to three or four times per week for many of the other elite athletes. Vacations? Henry doesn't take many, preferring to stick with Sanders and the strict workout schedule.

"I think me just working with (Sanders) and him wanting me to get better (is why I'm such a regular)," Henry said. "It's me seeing him want me to get better and be the best that I can be. It really motivates me and I just love being motivated, love staying in shape, love working out. When I'm not, it bothers me, and I think he's the same way.

"That's just a mindset me and him have. Don't take too many off days if you don't have to. Just keep working and getting better."

Sanders said he gets a chuckle out of the way Henry finishes up a lot of the offseason workouts.

No how matter how intense the exercises, no matter how much weight has been lifted, Henry often manages to find enough strength to power through a few sets of shoulder shrugs at the end. Why add

DERRICK HENRY

more to the plate, Sanders asked Henry?

"He told me, 'I've got to do these for my stiff-arms, when I push people off me," Sanders said. "I was like, 'Well, I can't argue that. You go do as many shoulder shrugs as you want."

'THEY DON'T HAVE A CHANCE': WHY DERRICK HENRY'S STIFF-ARM IS SO EFFECTIVE FOR TITANS

BY TURRON DAVENPORT ESPN SEPTEMBER 18, 2020

NASHVILLE, Tenn. -- Derrick Henry takes a bully approach to running the ball. When he's on the field, he's like Deebo from the movie "Friday" -- terrorizing anyone who crosses his path.

"My aiming point is the head because I want to be disrespectful," the Tennessee Titans running back said. "I want to throw them to the ground. If you get them good on the head and push them down, they don't have a chance."

Most of Henry's explosive runs include one common denominator: the stiff-arm. Henry's rare blend of size (6-foot-3, 247 pounds), speed and strength make life difficult for opposing defenses.

"He's like a defensive end playing running back," former Titans running back Chris Johnson said. "He's so big and his arms are so long, it's hard to get into his body and get a good tackle on him. I don't think a lot of people understand how hard it is to tackle a guy that has a good stiff-arm."

Derrick Henry stiff-armed A.J. Bouye and other Jaguars on his historic 99-yard run.

Using the stiff-arm came naturally to Henry because of his long arms. It was one of the ways Henry first started breaking tackles when he played Pop Warner football.

The stiff-arm remained in Henry's toolbox as he worked his way up the ranks through Yulee High School, then to the University of Alabama, where he won the Heisman Trophy -- which fittingly includes a statue of former pro running back Ed Smith using a stiff-arm.

DERRICK HENRY

Henry had decent numbers during his first two NFL seasons, but he became a bona fide punisher during the 2018 season after a meeting with former Titans great Eddie George, who implored him to "impose his will" on defenders.

"When I talked to Eddie, it was mind over matter. It's either going to be you or me and it ain't going to be me," Henry said of his conversation with George.

Henry responded by rushing for 625 yards in December 2018, two months after talking to George. His record-tying 99-yard run in Week 14 against the Jacksonville Jaguars featured at least four stiff-arms and a close call with teammate Corey Davis, who was trying to get a downfield block on the play.

"He was about to stiff-arm me! Derrick was in attack mode," Davis said.

The franchise-record 238 rushing yards Henry gained against the Jaguars put him on the map as one of the hardest players to bring down. Now Henry's stiff-arm is known across the NFL, with defensive players strategizing how to overcome it.

"Definitely one of the best, if not the best, in the league," Denver Broncos safety Justin Simmons said of Henry. "He's such a big guy so when you get out into open space, he's athletic enough to just kind of leap over you or use his long arms. He's able to extend his arm before you can even make contact with his body. It's tough.

The Titans use a helmet on a stick during individual periods in practice to help Henry practice his stiff-arm while Vrabel tries to punch the ball

"The best way to defend it is to get multiple guys to the football, trying to eliminate as many one-on-ones as you can, try and meet him in the hole before he kind of gets a head of steam and can break out to the second level." Indianapolis Colts linebacker Darius Leonard has to face Henry twice a year, so he's no stranger to the 2019 NFL rushing king's stiffarm.

"You gotta prep yourself mentally and physically to say how you're going to attack him and get him down," Leonard said. "You have to be smart. You know he has a nasty stiff-arm. If he has an angle to the sideline, I know he's gonna hit me with a stiff-arm so I get ready to try to break the stiff-arm down then squeeze, wrap and roll."

Of all the stiff-arms Henry has dished out, his favorite came in Tennessee's 28-12 divisional playoff win over the Baltimore Ravens last season, when Henry stonewalled safety Earl Thomas twice on a 27-yard run. The Titans like to utilize stretch plays to get Henry into the alley where he can use his long arms to ward off linebackers and defensive backs as he squares his numbers up and gets downhill.

It's a sound strategy, but it doesn't work every time. When asked who's the toughest player to stiff-arm, Henry mentioned a former division rival-turned-teammate.

"I tried to do it on [Jadeveon] Clowney once. He's long and he's lengthy, so that didn't really work on him," Henry said.

Titans coach Mike Vrabel was watching clips of a Titans game against the Dallas Cowboys and noticed defensive players started to go low on Henry to avoid his stiffarm. Vrabel decided it was time to add a new wrinkle to practice, a helmet on a stick.

"It was something that I had seen on TV," Vrabel said of the helmet on a stick used in drills. "I said, 'Hey we should probably get a couple of these.' It's similar to maybe a defensive player being cut blocked by an offensive player, that if you don't take your eyes and your hands down to the target, they're going to get into your legs, so you really have to focus on that helmet area. That's

where we saw people attacking Derrick [Henry] and try to tackle him that way."

This year, they are working on another addition in which Henry fakes a stiff-arm to get the defender off balance, then he recoils and strikes him to the ground.

Added Henry, "I love using a stiffarm, so they brought that [helmet on a stick] in to help me practice throughout the week. This is what it's all about, getting better at the things that I'm good at."

DERRICK HENRY'S THROWBACK NATURE MAKES HIM UNIQUELY GREAT | ESTES

BY GENTRY ESTES THE TENNESSEAN OCTOBER 18, 2020

Derrick Henry is a generational talent who happened to be born into the wrong generation.

He could have given Jim Brown a run. He'd have been perfectly suited for the 1980s and those big, impossibly fast running backs like Eric Dickerson, Herschel Walker and Bo Jackson.

Such comparisons are lofty, yet they're looking more appropriate each week.

What we're witnessing from Henry is so rare as to suggest greatness, the kind that gets immortalized on NFL highlights and turns pretty good teams into great ones. Sunday's thrilling 42-36 overtime win over the Texans at Nissan Stadium – after which Titans coach Mike Vrabel appropriately said Henry took over the game and put the team on his back – was just another example of what was already on minds:

"To be honest," receiver A.J. Brown said, "Derrick is very special."

Whether Henry is the NFL's best running back or not is debatable. What is not is that there's no one like him.

Henry isn't the future of football, though. He is its past. It's like he just stepped out of a time machine, determined to prove those great NFL backs of yesteryear would be just as impactful now.

He's a throwback in every sense of the word, hard-working, physically dominant on the field and refreshingly humble off it.

After 212 rushing yards and so much on-field heroism Sunday – especially the 94-yard touchdown just as the game was slipping away

DERRICK HENRY

Henry walked into a press conference and explained that play as follows: "We scored," going on to stress that it was great blocking that made it happen.

"I'm praising my teammates," Henry said. "Those guys are incredible. Other guys make plays. Wasn't me. I just had to go out there and do my job."

Henry repeatedly praised backup Jeremy McNichols: "He don't show up in the stats that much, but he does a great job for us." Henry was asked about quarterback Ryan Tannehill as an MVP candidate and lit up: "M-V-P! Let's start the campaign right now."

Not every superstar in the NFL is a prima donna, but there are enough of them to make you admire the way King Henry always tries to sound and how hard he has worked to get to this point in his career.

Teammates have to love that about him. They marvel at Henry's ability, yes, but "when you get over here and meet the guy, get to know him, I think I became one of his biggest fans," said recently signed linebacker Jadeveon Clowney.

Only in an era like this one, which undervalues running backs and overthinks itself into third-down specialists, could someone like Henry – Heisman Trophy in hand – ever have fallen into the second round of the 2016 draft. Just think: Linebacker Kamalei Correa, whom the Titans barely used and just traded to the Jaguars to swap a seventh-round pick for a sixth-round pick, was drafted three picks ahead of Henry.

Only in the current football climate could the Titans, after drafting Henry, need years to figure out what they had. They spent millions of dollars and many snaps on Dion Lewis before finally realizing good things usually happen when you keep giving the football to No. 22 and stay committed to it. Once that sunk in for good, a middling team nearly reached the Super Bowl – and has started this season 5-0.

Only in present times, though, could conventional football wisdom still disagree with Henry receiving a pricey, long-term contract this past offseason. The Titans were reluctant. They'd used the franchise tag. Henry probably would have played under it, too, had he not agreed to a hometown discount, so to speak, and a team-friendly deal.

Henry's willingness to do that, I believe, can be tied to something he said Sunday when asked about his humility and reluctance to brag about himself.

"Because it can be here today and gone tomorrow," Henry said. "I'm tremendously blessed. God has blessed me tremendously, me and my family, so I'm appreciative every day I get to wake up and live my dream. A lot of guys don't get an opportunity like this."

This season, Tannehill cost the Titans about \$22.5 million against the salary cap. The price tag for Clowney and Vic Beasley collectively was about the same as Tannehill, and those two passrushers don't yet have a Titans sack between them.

So that \$6 million for Henry – it'll increase the next three years – looks like quite a bargain, huh?

It might end up being the best money the team has ever spent.

WALK OFF KING: TITANS RB DERRICK HENRY DELIVERS ONCE AGAIN WITH GAME-WINNING TD

BY JIM WYATT TENNESSEE TITANS NOVEMBER 22, 2020

BALTIMORE – Leading up to Sunday's game against the Ravens, Titans head coach Mike Vrabel compared the pack of teams jockeying for AFC playoff spots to a horse race.

As is usually the case, Vrabel said a lot of teams are bunched up, and now it's time to find out which teams are going to break away from the pack.

Enter Titans running back Derrick Henry, who broke free from the pack to score on a 29-yard touchdown run in Tennessee's 30-24 overtime win over the Ravens.

"I think that is a great analogy," Vrabel said after the game, when asked about Henry's run, and his own analogy from earlier in the week. "You could just kind of tell, as that game went into the fourth quarter, I think we were wearing on them offensively. ... You could just tell [the Ravens] body language on the sideline and also on the field, I felt like we were going to be able to break through. I didn't know it was going to look like that. Bottled up on the front side and everybody stayed on their guy and finished, and Derrick was able to cut back."

Henry ran for 133 yards on 28 carries on Sunday, and he now has 1,079 yards on the season.

Henry took over the game late, just as receiver A.J. Brown predicted. It also reminded everyone of the way Henry took over last year's playoff game win at Baltimore.

"I had told Derrick going into overtime we needed a 99-yard [run]," Brown said with a smile. "I told him go and get the game over with. We knew it was coming. We knew it was coming. He just needed

an opportunity. Like I told him, 'Go win the game right now, already.' I told him actually, 'You're taking too long.'"

So, what did Henry do in the process on Sunday?

-He notched his 19th career 100-yard rushing game (including regular season and playoffs) and his sixth 100-yard rushing game of 2020.

-He notched his second "walk-off" overtime touchdown run of the season, counting the team's win vs the Texans earlier in the year, and only the third in franchise history. The franchise's only other gamewinning overtime touchdown run came on Vince Young's 39-yard run at Houston in 2006.

-He went over the 1,000-yard mark for the third consecutive season, becoming the fourth player in franchise history to accomplish the feat, along with Earl Campbell (1978–1981), Eddie George (1996–2000) and Chris Johnson (2008–2013).

-He improved his career total to 50 touchdowns (rushing and receiving), becoming the fifth player in franchise history to score at least 50 career touchdowns of any kind. The only other franchise players to do so are George (74), Campbell (73), Johnson (58) and Charlie Hennigan (51).

"We were just focused on putting everything together, play our style of football, play how we want to play in all three phases," Henry said after the game. "And no matter how the game is going, find a way to win, and I think that's what we did.

"I try to do anything I can with the ball in my hands," Henry added. "I was able to get in the end zone ... The guys did a great job blocking, and it wouldn't have happened without the o-line, and receivers, tight ends, everyone blocking. I just had to go out there and do my job to help my team win, and I'm glad we got a W today against a great team."

TITANS SAFETY AMANI HOOKER AIMS TO PLAY FASTER IN HIS SECOND NFL SEASON

BY JIM WYATT TENNESSEE TITANS AUGUST 26, 2020

NASHVILLE – Life comes at you fast in the NFL, and that's something Titans safety Amani Hooker found out as a rookie last year.

Heading into his second season, Hooker wants to be faster.

In fact, he made it one of his goals this offseason after watching film from his rookie season.

"For me, I just felt like I could be faster, so I lost some weight," Hooker said on a video conference call on Tuesday. "I'm feeling good right now, being able to make some plays. Not just doing my job, now it's try to make some plays while I'm out there. So, definitely getting faster and just being able to, like I said, just make plays."

A fourth-round pick out of Iowa in the 2019 NFL Draft, Hooker played in all 19 of the team's games last season – 16 during the regular season, and three in the postseason.

Hooker totaled 16 tackles in the games combined (13 during the regular season and three in the postseason), and he also contributed on special teams.

With a season under his belt, Hooker said he feels more prepared to take on what's asked of him this fall.

"It's a big difference for me," Hooker said. "I feel more comfortable (this year in camp). I feel closer with the guys having been here a year. Then just from my experience last year, we went to the AFC Championship game and that's just an experience in itself. Being around these guys, being around veterans, hearing how they act, hearing how they communicate on the field, and how I can just bring

AMANI HOOKER

that same mentality this year coming into the second season."

Hooker, who said he lost roughly seven to 10 pounds, said he feels better from a movement standpoint in practices.

Learning from veteran safeties Kevin Byard and Kenny Vaccaro has helped Hooker, who was a playmaker at Iowa, where he totaled 125 tackles, six interceptions, a sack and 3.5 tackles for a loss in his three-year career.

With the Titans, he said he's prepared to play wherever the team needs him. In 2020, Hooker could have a bigger role in situational packages on defense, in addition to his work on special teams.

"For me, I don't like to put myself in a box so I like to be able to do multiple things," Hooker said. "I don't just want to be able to be one-dimensional. I always pride myself on being able to do multiple things, whether that was rushing, or whether that was just covering, or just playing different positions. So, for myself, hopefully I could be able to do multiple things that help out the team."

ADAM HUMPHRIES

SLOT MACHINE: HOW NEW TITAN ADAM HUMPHRIES WENT FROM OVERLOOKED RECRUIT TO ONE OF THE NFL'S MOST COVETED WRS

BY TRAVIS HANEY THE ATHLETIC JUNE 3, 2019

As Adam Humphries plunged this past winter into the deep end of the NFL free agency pool, his agents threw him a life preserver.

The value of a slot receiver had risen significantly, his reps at MGC Sports told him. Humphries, who had proven himself in four seasons with Tampa Bay, could be looking at upward of \$10 million a year on the open market.

The Clemson product went undrafted in 2015 and improbably made the Buccaneers' roster after a rookie mini-camp tryout. His odds of sticking were so minuscule that Tampa had included his return flight as part of the initial invite.

A few years later, and he was looking at the possibility of an eight-figure check? For one season?

"I thought, 'Dude, that's ridiculous," Humphries told The Athletic in May. "I never thought there was a chance I could make that much. It was kind of mind-blowing, to go from making minimum wage in the NFL to this."

It wasn't just about the money; it was the statement behind it. The South Carolina native had spent his entire football career laboring for visibility and opportunity. In a reversal, being an NFL team's priority in free agency would show just how badly he was wanted.

There would be a fight for a player who'd spent his life in the sport undersized and overlooked.

Fending off the Patriots, Saints and others, the Titans on March 14 signed the 25-year-old Humphries to a four-year, \$36 million deal.

"It's a testament to him and how he's worked," Tennessee GM Jon Robinson said.

It's not a future that he could have ever imagined when he was at Dorman High, just outside Spartanburg, S.C.

Well, no one could have.

"He just wasn't a guy you'd look at and say, 'OK, this guy will be a millionaire in the NFL," longtime Dorman coach David Gutshall said. "Nobody would have bought that."

For one thing, Humphries only occasionally played receiver; he was the team's best defensive back. And he was perhaps best known at Dorman for his role as the star point guard on the basketball team.

The way he had it figured, he'd most likely follow his father's path. Bill Humphries was a standout basketball player at USC Upstate (then USC Spartanburg).

"I was planning on trying to get a scholarship for basketball. Get a scholarship. Go to school. Get a degree. Maybe coach. Get a normal job," Adam Humphries said. "I never really had aspirations to play football at the highest level, because I didn't really think that was even possible."

In fact, he nearly quit football after his sophomore season in high school to focus on hoops. Coaches and friends talked him into continuing to play both.

"I realized, 'Why not try to make the most of football right now? I'm not going to get to play it the rest of my life," Humphries said. "I could go play pickup basketball the rest of my life and get competitive juices from that."

Now entering his fifth NFL season, and his first in Nashville, Humphries' rec league basketball career is still on hold.

Dave Gutshall was reduced to begging.

Colleges from all over the country were coming to see uber receiver prospect Charone Peake at Dorman. When they'd stop by, Gutshall, the school's head coach since 1993, would tell them about Humphries.

Humphries appeared strong and athletic. He was versatile, too, capable of playing four or five different positions.

But he was 5 foot 10. He failed recruiters' eye test.

"When you tell somebody you've got a skill kid, that's not what they're looking for," Gutshall said inside his office, across from Dorman's palatial weight room. "I guess they've got this person in their mind, like it's got to be Dez Bryant or Calvin Johnson or something like that. All of a sudden, there's Adam Humphries.

"I used to tell Adam that his biggest problem was that he was a little white boy."

The seeming lack of interest didn't stop Gutshall's efforts to shine a light on Humphries.

"It was killing me, because I knew he belonged and could play at that level," Gutshall said. "I've never worked any harder with one of my players to get a scholarship than I did Adam. I mean every time someone would talk to me, I was pushing him, telling people about him.

"I felt like he was going to get left behind."

One time, a Penn State assistant coach was watching Humphries during a basketball practice. Humphries was knocking down 3 after 3.

"The Penn State coach turned to me and said, 'Oh, well, we've got all kinds of kids like this in Pennsylvania," Gutshall said.

As the Penn State coach left, Humphries threw down a couple of thunderous dunks. Despite his height, or lack thereof, he can dunk flat-flooted.

"I called him over and said, 'Adam, when there's a college scout here looking at you, don't be shooting 3's. They need to see what kind of athlete you are," Gutshall said.

Asked about that, Humphries laughed and said he didn't really want to go to Penn State. Too far away, he said.

One school far closer, Clemson, had always been aware of Humphries — because Gutshall never missed a chance to sell him on Dabo Swinney and his staff.

Clemson receivers coach Jeff Scott said he'd recruited Humphries' teammate, Peake, since the ninth grade, often traveling the hour-plus to see a Dorman basketball or football game. Each time Scott was there, he heard about the "other kid" he should be recruiting.

"Their coaches were adamant that Adam could play at our level," Scott said. "I mean, we get that a lot on the recruiting trail. Every coach has a kid that they like and maybe they don't translate to the college level based on their size and speed. We definitely take those comments, but we have to see it for ourselves."

What schools mostly saw was Humphries excelling on defense.

There was the time Dorman took a 7-on-7 team to Nashville. Playing against a talented team from Arkansas, Gutshall was standing near a Vanderbilt coach as the scrimmage wound down.

"We're up by four with three seconds left to go in the game," Gutshall remembered. "(The Vandy coach) walks over to me and and points and says, 'They're going to go to that receiver over there. They're going to just throw the jump ball to him.' I looked out there at corner to see who was covering him. It was Adam.

"I kind of looked at him and said, 'Well, they picked the wrong

ADAM HUMPHRIES

corner.' And Adam intercepted it. I'm sure they looked out there and their guy was 6-4 and they said, 'Well, that's the one to go after.' Nobody understood what an athlete he was."

Humphries had a similar, acrobatic interception to seal the 2009 state title against Byrnes High, a team that included future South Carolina star Marcus Lattimore at running back

"We were playing against a team that, if they beat us, might have not only won the state championship but the national championship," Gutshall said. "They threw at the wrong guy. Humphries, he looked like he was at least 11 feet in the air—at least."

There was also the time Humphries was selected for the Shrine Bowl, the annual postseason exhibition between high school stars from North Carolina and South Carolina. The South Carolina staff told Gutshall they planned to play Humphries at safety.

Gutshall asked why they wouldn't play him at corner.

"Well, he's not as athletic as we want our corners to be in this game," the coach told Gutshall. "We need our corners to be a little more athletic."

Gutshall attended a practice the following week. Humphries was lined up at corner.

"They looked at me and said, 'He's the best damn corner we've got," Gutshall said with a laugh.

Adam Humphries at Dorman High School (Courtesy of the Spartanburg Herald-Journal)

Eventually, Gutshall had to figure out a way to show colleges what Humphries could do offensively.

He estimates that 40 schools came to Dorman's spring game prior to Humphries' senior year. Most of them were there to see Peake. "I told Charone, 'Every one of these colleges in this stadium has offered you. Adam has no offers. Understand that tonight's going to be the Adam Humphries Show," Gutshall remembered.

Scott, the Clemson assistant, thinks Humphries touched the ball on the first 11 plays of the spring game. He was sensational, electric as he broke tackles and made moves in the open field. Humphries was essentially putting together a live highlight tape for all of those college recruiters.

After one of those early, gamebreaking plays, Gutshall turned around from the sideline and made eye contact with Scott.

"You seen enough or do I need to keep giving it to him?" Gutshall asked Scott.

Scott laughed.

"No, Coach," he said. "I'm good."

Scott fished the phone from his pocket and called Swinney. The scholarship offer — the only one Humphries would ever receive from an FBS-level school — came later that day.

Humphries committed to Clemson a few weeks later. Peake, the reason Clemson ever saw Humphries, also committed to be a Tiger.

The decision still didn't create a sense of certainty about Humphries' future, however.

Later that year, Scott and Swinney were visiting Dorman for a basketball game. Bill Humphries, Adam's dad, pulled Scott aside.

"Coach Scott, I need to ask you a question,' Scott remembered. "Do you truly believe that Adam can play football at Clemson?"

"'Absolutely, I do," Scott told Humphries' dad. "'We wouldn't have offered him if we didn't think he could."

Humphries first turned Swinney's head at a basketball game, months

before the scholarship offer was extended.

"When I saw him play basketball, I thought, 'This guy's got something to him," Swinney said. "He's just a winner. He's just one of those guys. He's going to be the best. He's the guy who, on the playground, somebody's picking him first — because they know they'll win with him on their team."

Clemson saw Humphries as a possible replacement for slot receiver Tyler Grisham, who went on to play a couple of seasons in the NFL. He's now back at Clemson as an offensive assistant coach.

Between Grisham, Humphries and the most recent slot standout, new Oakland Raider Hunter Renfrow, the Tigers have started a New England-esque trend on the college level of unearthing unheralded talent at the position.

Perhaps by no coincidence, Swinney was a walk-on receiver at Alabama.

"I think Dabo feels for those guys," Gutshall said. "He knows that they can play. He's willing to take a chance on them."

Furthering the point, Scott said Clemson is one of the only schools he knows that doesn't do any testing at its summer camps for high school prospects.

"It's not all about how fast you run, how big you are," Scott said. "Within our program, the best players are going to play. We're not going to get caught up in all the measurables."

Humphries arrived as the lowestrated recruit in the 2011 class. Some assistant coaches in the room even wondered why the Tigers were taking this smallish 2-star instead of a stud from elsewhere. Scott and Swinney asked for some faith.

The presumption was that Humphries would redshirt, especially considering the receiver room included future NFL players

ADAM HUMPHRIES

Grisham, Sammy Watkins and Martavis Bryant.

But Scott saw enough from Humphries in that initial preseason camp to call him into his office before the season began. He told him that he would play as a true freshman.

Humphries was shocked.

"Do you really think I'm ready to play?" Humphries asked Scott.

"Absolutely," Scott said. "Not only are you going to play but you're going to help us this year."

Humphries caught just 15 passes his first year, but he played in all 14 of the team's games. The coaches saw his potential — not just for his time at Clemson, but beyond the college game.

After the season, he was riding in a golf cart with Chad Morris, Clemson's offensive coordinator at the time.

Morris told Humphries that he'd play 10 years in the NFL.

Humphries laughed.

"I thought, 'There's no way. I had like 12 catches last year. I'm just happy to be on the field at Clemson,"" Humphries said.

Morris repeated it. He said he'd have every bit the pro career that the team's star receiver, Watkins, would.

"I would just tell him, 'Man, you're going to play longer than all of them. Just trust me," said Morris, now the head coach at Arkansas.

Playing with that talented receiver group, one that eventually also included DeAndre Hopkins, served as a confidence-builder for Humphries.

"I think just being around them, that's what helped me the most," he said. "I was learning from the best dudes to do it. We were close and we helped each other grow and worked together. It gave me the confidence and the swagger to know that I could perform at that level and contribute."

Clemson's wide receivers from 2012. Six of them have gone on to play in the NFL. In the top row, No. 19 is Charone Peake (Jets), No. 18 is Jaron Brown (Seahawks), No. 2 is Sammy Watkins (Chiefs), No. 1 is Martavis Bryant (Raiders) and No. 6 is DeAndre Hopkins (Texans). Humphries is No. 16 in the bottom row. (Mark Cramer)

At the time, Humphries set the record for number of games played by a Clemson receiver (52). He caught 112 passes his final three seasons, also returning punts.

"He was dependable," Hopkins said last fall. "You had Sammy and myself, but he was one of those guys who got slept on in the slot, and he made a lot of plays for us. He was consistent. He'd go back to catch a punt and might return it for a touchdown.

"It was about hard work, and he was a good route runner, studied hard. He knew every position, so if somebody went down, he could play that spot. It was hard to keep him off the field."

During Humphries' sophomore year, the Clemson staff even tried him at cornerback, just in case the team needed an emergency defensive back.

He had two tackles in 11 snaps at corner in a game at Wake Forest.

"You think about all the receivers we had there," Morris said, "but there was no job too big or too small for Adam Humphries."

Despite proving himself capable and versatile in helping Clemson ascend to the power it is now, Humphries' phone didn't ring during the 2015 draft. He did not get an undrafted rookie deal, either.

If his football career was to continue, it would come down to a rookie tryout. He had two invites:

One was in Detroit, the other in

Tampa. They coincided, so had was forced to choose one.

His agents felt as if the situation with the Bucs might be a bit more suited for Humphries, so he flew to Tampa. And, yes, the invite did come with the return flight home already booked.

"They were expecting to send me home," Humphries said. "I was like, 'Well, OK, that's cool.' That just kind of added to a little chip on the shoulder. It's fun proving people wrong."

During the two-day tryout, a Bucs staffer came over and encouraged Humphries. It was Jon Robinson, then an assistant GM in Tampa.

"In my mind, I didn't think I was doing very good at all," Humphries said. "I didn't know the plays. I guess I ran a couple of good routes, had some good one-on-ones."

Following the rookie mini-camp, Tampa's front office huddled. GM Jason Licht told the scouting staff to pick two of the tryout players for an extended look.

Humphries was one of them.

He went on to catch nine passes for 139 yards and a touchdown in the team's preseason games, hauling in a touchdown in the final one, to earn a roster spot. He played in Tampa's opener against the Titans, his debut coinciding with the first games for both Jameis Winston and Marcus Mariota.

He had two receptions against Tennessee, but was then held without the catch the following three weeks. The Bucs actually cut him at that point. He cleared waivers and was assigned to the practice squad.

Three weeks later, though, Humphries was promoted back to the active roster. After 25 catches in the final 10 games for Tampa, he never looked back.

ADAM HUMPHRIES

With an evolving rapport with Winston, Humphries saw his production increase each of his four seasons with the Bucs.

ADAM HUMPHRIES IN THE **NFL**

| YEAR | Targets | Rec | Yards |
|------|---------|------|-------|
| | YPC | YPG | TD |
| 2015 | 40 | 27 | 260 |
| | 9.6 | 20.0 | 1 |
| 2016 | 83 | 55 | 622 |
| | 11.3 | 41.5 | 2 |
| 2017 | 83 | 61 | 631 |
| | 10.3 | 39.4 | 1 |
| 2018 | 105 | 76 | 816 |
| | 10.7 | 51.0 | 5 |

"He's where he is because he became a master of the details," Scott said. "It's his commitment to doing the little things."

He showed toughness, too. Last season, Humphries had 423 yards after the catch — 11th-most among NFL receivers.

"As his position coach, I could turn my back when he was in the game," Scott said. "I could focus on coaching someone else and not watch the play because I knew he was going to do it exactly right. There's been very few of those guys in that category. He graded out at like 97 percent on a consistent basis. That's really who Adam was, and still is."

Flourishing last season also allowed Humphries leverage in free agency. Teams were lining up to add his services.

He'd always liked Nashville and he recognized the Titans' need for a proven slot receiver. That made Tennessee an instant contender for

Robinson was perhaps what separated the Titans most. After all, he was part of a front office that believed in Humphries when no one else did.

"The thing about free agency is the uncertainty of where you're going," Humphries said. "That can add to the pressure of your decisions. 'They're going to do this with you. They're going to use you like this. You're going to lead the NFL in third-down receptions.'

"You hear all that from teams, but you don't know the guys. You've never met them. You don't know anything about them. So, knowing Jon and knowing that he knew exactly what I was capable of doing, being with me for a full season in Tampa, knowing how I approached every day of practice and game days, there was some comfort there.

"I knew I wasn't going to a place where someone had watched my highlight tape and they think I can do whatever. (Robinson) knows everything about how I prepare and what I do and all that. That was definitely an extra, added level of comfort in making the decision."

The Titans had one final test, though.

Humphries had agreed to come to Nashville when New England called. The Patriots - coming off their sixth Super Bowl win since 2001 — were making a push to add another slot receiver, a valued position in their storied run.

Gutshall had long joked around Dorman High that Humphries would be the NFL's leading receiver if Tom Brady were throwing to him. But it wasn't a joke any longer; it was a real possibility.

"Obviously, he's the G.O.A.T. That's that simple," Humphries said of Brady. "But there's so much that factors into a decision. It was a fouryear deal. Who knows how many (years) he's got left? There's a lot that goes into it.

"Obviously the chance to play with him would have been awesome, but a lot of things factor into that decision. Ultimately, I thought this was coming here to a team that was on the rise and with young talent on the offense and a really good

defense. They'd had a taste of the playoffs. I felt like my need at the slot position was great. I felt like I could really contribute and start something new here."

Still, Humphries admits it was a tricky day or two. He wanted to remain true to his commitment to Robinson. But, well, the Patriots are the Patriots. They'd made stars of once-overlooked slot guys such as Wes Welker (undrafted) and Julian Edelman (seventh-round pick).

"There were a ton of pros and not a lot of cons," Humphries said. "You have to look at both situations and a quality of life and where you're living, state taxes. A lot of things go into it when you're talking with your agents and families and stuff about it. At the end of the day, my heart wanted to be in Tennessee. I was happy to finally have that all over with and have a team I could commit to and try my best for them.

"I felt like my talents would be used best here. And New England was the same way. That would have worked, too, but at the end of the day, it was a good decision to come here."

His family being able to drive to home games in Tennessee was also a factor. It's a little more than five hours from Spartanburg to Nashville. The Humphries crew wasn't exactly going to be able to make weekend road trips to Massachusetts.

In the end, the decision was sort of like making — and sticking to — a commitment to a college.

"A little bit. You make a verbal commitment," Humphries said. "Everyone's excited for you. Parents are buying shirts online and all that. I already had my mind made up to come here. I felt like I had to honor my word.

"I didn't feel like I had to, I guess, but as a man, you want to honor what you believed in originally and stick to it. I'm glad I did."

ADAM HUMPHRIES

It would only be natural if Humphries experienced self-doubt — or self-pity, at least — as he encountered roadblocks in trying to continue his football career in college and then the NFL.

Instead, he maintained an air of positivity amid what even he describes as "shitty situations."

"I always thought if I just had one more play, that meant I had a chance to make something happen," he said. "I thought maybe another school would come in and offer. Even as a tryout guy, I thought 'I've got two days to make the most of it.' I wasn't really worried at all. I had an opportunity, so I thought I might as well not hold back and make the most of it."

When no one expects anything from you, he said it has a way of actually minimizing pressure.

"The way I calculate it in my mind is there's nothing to lose," Humphries said. "I'm blessed to have a family that loves me and cares about me and friends who are the same way.

"I mean, if nothing worked out for me, I'd be fine. I'd go back home and be surrounded by people who support me. I could definitely make the most of it doing something else. ... I was going to do my best and that was all I could ask for."

For now, his football career continues to trend upward. The salary just made a huge jump, sure. But so did expectations.

"It's not a big deal," Humphries said. "I know where I came from, how I got here. Not going to change anything now."

Swinney said Humphries will always be one of his favorite recruiting stories — and the story's just getting better.

"So he goes from the little guy at Dorman High School that no one wanted to making, what, \$9 or \$10 million a year? Yeah, I'd say that's a pretty good story," Swinney said.

"It's kind of cool to see him earn his way to this place. That's what he's done. So many guys get somewhere based on potential. He's where he is based on performance."

WR ADAM HUMPHRIES SEES PLENTY OF REASONS FOR OPTIMISM AS HE BEGINS SECOND SEASON WITH TITANS

BY JIM WYATT TENNESSEE TITANS AUGUST 6, 2020

NASHVILLE – Plenty has changed since receiver Adam Humphries signed with the Titans last March.

Humphries, if you remember, picked the Titans over the Patriots in free agency. When he joined the Titans, Marcus Mariota was the team's quarterback, and Tom Brady was in New England.

Today, Ryan Tannehill is the quarterback of the future for the Titans. After stepping in for Mariota in Week 6, he guided the Titans into the AFC Championship, and earned himself a lucrative new contract in March. Mariota, meanwhile, is now in Las Vegas, and in a wild game of musical chairs, Brady is in Tampa Bay – Humphries' old team.

"Crazy, huh?," Humphries said.

The 5-foot-11, 195-pound Humphries is glad to be in Tennessee.

He's coming off a season that left him encouraged because of the chemistry he began building with Tannehill and the offense in 2019, in his first year with the team. An ankle injury halted his progress last fall, but it didn't sour his memory.

"Obviously coming into a new team, you're not sure what your role is going to be and how you are going to play a part in the team's success," Humphries said. "But slowly I started to feel comfortable in the offense, with the way (OC) Arthur (Smith) was calling plays, and what they expected of me day in and day out. And the consistency at quarterback with Tannehill, too — the communication with him was great.

ADAM HUMPHRIES

"I am excited to continue to build on that communication and that relationship with him over the next few seasons. I am optimistic coming out of the season. Obviously, we had great team success, and personally I felt more comfortable in the offense as the season progressed."

After playing his first four NFL seasons with the Buccaneers, Humphries caught 37 passes for 374 yards and two touchdowns with the Titans in 2019.

Humphries had his best game of the season in Week 3, when he caught six passes for 93 yards against the Jaguars.

He made one of the biggest catches of the season -a 23-yard touchdown reception - in the closing moments of a come-from behind win over the Chiefs in Week 10.

The 5-foot-11, 195-pound Humphries put a string of games together in the middle of the season when he caught at least four passes in five games, but the ankle injury caused him to miss a six-game stretch, including two playoff games. Humphries returned for the AFC title game in Kansas City.

"It was unfortunate to have that (injury), but everything happens for a reason," Humphries said. "And now I am excited to build that relationship with Tannehill, and we have a great group of receivers, too."

Humphries, who reported to training camp at the end of last month, spent part of his offseason in Nashville, where he worked some with quarterback Logan Woodside and others. He also spent a good chunk of his time back in South Carolina, where he worked with his trainer on his speed, agility and strength training.

In his off time, he found golf courses. Humphries, who touts an 8.3 handicap, has a pretty nice game. He still agonizes over a near hole-in-one during a charity golf

tournament in Charleston, S.C., a few years back.

"I was five inches away from the cup," Humphries said, "and the prize was \$50,000. Now that would have been a fun story."

A fun story this fall for Humphries would be to build on last season -- and make an even bigger impact this fall

Humphries, who played collegiately at Clemson, bought his own place in Nashville after sharing an apartment with two teammates all four years in Tampa. He's comfortable in the city, and on the team.

"It was a cool season to grow personally, and as a player," Humphries said. "I am exited to be a Nashville resident."

He's fired up about Tannehill being in town with him.

"I was super excited when we signed Ryan back, because I know the value of working with the same quarterback year after year," Humphries said. "Just building that camaraderie, that relationship, that trust with your quarterback and knowing if he needs an outlet he has a guy in me who can be that guy, or just a tight coverage throw, he'll trust me to make the play or A.J. (Brown) to make the play. You build that over time.

"So, bringing Ryan back, I was excited. He's been impressive in meetings and how quickly he has picked up on our offense. He has a really good grasp of it, so we can just continue to add things as we continue to go. I am excited to have him as our QB."

Overall, Humphries said he has high expectations for the Titans and the offense, especially at the receiver position, where he shares a room with Brown, Corey Davis, Kalif Raymond and others.

The group will be on the field for training camp practices next week.

Humphries is fired up about it.

ADAM HUMPHRIES

"I love our guys," Humphries said.
"It's a competitive group from top to bottom, which is what you want. We all push each other, and we all expect greatness out of each other.
A.J., obviously he had a great rookie season and we expect him to build on that and he has that hunger and he knows what it takes to be successful. And Corey is a guy who can do everything and has all the talent in the world.

"Those two guys, and all the guys in the room are just incredible competitors and fun guys to be around in the locker room. Overall, I am so excited about this season and what's ahead."

MUST-SEE TV: TITANS CB ADOREE' JACKSON HAS DESIGNS THAT GO BEYOND THE NFL

BY MIKE JONES USA TODAY SEPTEMBER 20, 2019

NASHVILLE — Perched atop the back of his white leather couch, Adoree' Jackson trains his gaze on his iPad. The Tennessee Titans' cornerback appears oblivious to all that swirls about him.

A small crew has transformed the living room of his condominium into a studio. Cameras, spotlights, lighting balance screens and audio recording equipment litter the area.

They're preparing to shoot a scene for the sizzle reel that Jackson and his business partner James Moore will pitch to HGTV for a television show that features the home redecoration projects of young professional athletes.

"OK, I think we're ready now," Moore says upon receiving the thumbs up from the crew.

But Jackson's focus remains on his iPad for another minute or two. Eventually, he hits pause on the game film of the Indianapolis Colts, who the Titans will face just two days later.

He then makes an effortless transition to the present.

Multitasking is nothing new for Jackson. He's always managed to juggle — whether it was football, basketball and track in high school while maintaining A's and B's, or playing on defense, offense and special teams and running track at Southern California while pursuing a major in mass communications and a minor in real estate.

Now the former first-round pick continues his balancing act in the NFL.

With two seasons of playing experience and steady

improvements as a cornerback and a return man under his belt, and two offseasons' worth of internships at Warner Bros. to deepen his understanding of the TV industry, Jackson eyes a significant leap in both realms.

He wants to join the ranks of the NFL's elite defensive backs while helping the Titans reach the playoffs in Year 2 under Mike Vrabel. Jackson also aims to begin making his mark in the entertainment industry.

"Success isn't owned. It's rented, and the rent is due every day," Jackson told USA TODAY Sports, using a mantra passed along by Titans defensive backs coach Kerry Coombs. "That's true. No matter how successful you are, nobody is going to give it to you. They're not going to lay down. You've got to go take it."

Quiet determination

Nothing about Jackson is overstated — not his personality or style, his on-field persona or even his social media presence.

Those close to him describe him as quiet and laid back, smooth and humble.

From a young age, he has carried himself with a quiet determination.

When he was 3 and his mother, Vianca, brought home a VHS copy of "Space Jam," Jackson fell in love with basketball. He played it exclusively until he was 12. Then, realizing his son wasn't going to be very tall, Chris Jackson signed him up for football. The first time he ever touched the ball, Jackson scored on a long touchdown run.

"He scored and heard the way that crowd reacted, and he ain't put the ball down since," his father chuckled.

Jackson showed some potential at Belleville East High in Illinois, but following his freshman year, his family moved to Gardena, California, where over the next three years, Jackson continued to surprise both fans and foes, including former rival-turnedteammate JuJu Smith-Schuster.

"In high school, we were running track, and obviously, I was the anchor for my team, and Adoree' was the anchor for his team," the Steelers' wide receiver recounted in a telephone interview. "I had the lead and was winning by, like, 50 yards, and next thing you know, this guy comes up, catches me, smokes me, beats me really bad, and I'm like, 'Yo, who is this guy?' Found out it was Adoree' Jackson, who was going to USC. We both went there, and every day, it was like, 'Wow, he is really the guy."

After helping USC win the Rose Bowl in the 2016 season, Smith-Schuster and Jackson entered the NFL draft together. Jackson was selected 18th overall by the Titans while Smith-Schuster went 62nd to Pittsburgh. In the offseasons, they return to California and team up for charity and youth outreaches.

Man with a plan

The Jacksons never wanted their son to be just an athlete.

Vianca was a phlebotomist for the health departments in Illinois and California, and Chris, as a senior mason, built bridges and highways across the Mississippi River.

One of 14 children, Chris knew all about sacrifice and hard work. He preached the same to his son daily, as did Vianca.

"I've been talking to him about college and what he was going to do with his life since he was in the third grade," Vianca said. "He would say 'Play sports, Ma.' Middle school, 'Play sports, Ma.' Then high school, I said, 'Now, you can play sports. But you need A, B, C, D, E, F, G—the whole alphabet to fall back on—because what if, God forbid, you get hurt? You need something that's going to take you to another level.' He said, 'Yes, Ma."

Jackson settled on a major in mass communications due to his love of sports. The real estate minor stemmed from an idea conceived as a child.

"Growing up, I stayed in a duplex, so I had a landlord," Jackson said. "I never knew what they did for work. but I knew we paid them money, so I wanted to be in a position where I could have some land. And so that's when I talked about getting my mom a house with some land next to it, so if they wanted to do something with it, and sell it or rent it out, they could do whatever they wanted because they had that land on the other side of it and have two spots. So, as a kid, thinking, 'Man, how can I make money like that?' and learning the development of stuff, what's going to bang, what's not, and that's why I went to USC, because I knew it would connect me. ... I knew I could meet a lot of good people and that would open doors."

Connections at USC led to Jackson's relationship with Moore, who co-founded Kor Media Entertainment, a Los Angeles-based entertainment agency. The Warner Bros. internship also stemmed from Trojans ties.

"I think he had the plan the minute he knew he was coming out to Cali," Moore said of Jackson. "He knew he was going to make that jump to the league, but as far as USC, he went there because of the relationships, and that move has paid off today. He's very methodical and everything is thought out."

Explaining his mind-set, Jackson said, "It's about hustle, going and getting it. My dad taught me about the world. He didn't sugarcoat it. It was explaining the real world and what's out there and helped me understand that nothing's going to be handed to me. I've got to go get it. Being athletic was cool, but being a people person took me a long way, so it's just having those two different mentalities and going about my business."

Pulling back the curtain

For his first home as a pro athlete. Jackson didn't want a big house. For himself and his high school sweetheart, Veronica Parada, he settled on a two-bedroom, 2,000square-foot luxury condo, which is housed on the fourth story of a renovated factory in the heart of Germantown, not far from Titans headquarters. The place has both a modern and rustic feel with exposed brick and marble, wood floors, floor-to-ceiling windows and a 1,000-square-foot wrap-around balcony.

The decor remains incomplete, but already there are signs of his creative and artistic mind. He's proud of the white leather couch, inspired by the one that Tony Montana owned in "Scarface." He's also fond of the white, shag carpet, which he had to have because he loved Frank Lucas' in "American Gangster."

But otherwise, the place needs some more special touches. Why not pull back the curtain and take his fans along for the journey, he and Moore figured.

It's not quite "MTV Cribs," as most of the athletes Jackson's series will feature are on their first contracts and have to practice a degree of frugality. But the show's design team will still help them find ways to outfit the homes in luxury while adhering to a budget, Moore says.

Jackson said the goal is "for athletes being able to express themselves. People just see us as athletes with our helmets on, but to see them more as a person and what they like, getting their first home and decorating and designing it, getting something for their parents ... just having that aspect for people to dive in deeper to them as a person."

After longing for close interactions with his sports idols growing up, Jackson is always looking for ways to connect with fans. That's why he communicates with them on social media platforms and obliges autograph requests. He paid for and spoke at the funeral of Jaylon McKenzie, an eighth-grade football

player from St. Louis who was killed by a stray bullet, in May.

"Watching him, and working with him, seeing how he carries himself," Moore said, "it gives me hope that there are some guys still out there that are going to carry on and do some things that are great for the next generation. That's what drives him. Anything that he does, he's thinking about who it impacts and who it can help."

Making them proud

It's 9:30 a.m. on game day when Jackson's white, 2018 Mercedes-Benz S-Class pulls into the players lot at Nissan Stadium. He starts scanning for his father's truck and soon spots it. The black GMC Sierra Denali 2500 is backed up to the far right corner of the lot, a giant black smoker on wheels hitched to the back of it. Smoke curls out of the double stacks that extend from the top of the converted oil tank.

Chris has been grilling, smoking meat and making his own barbecue sauces and rubs since 1984. He has smoked feasts for his son following every home game dating back to Adoree's Pop Warner days.

Now, Chris makes the four-hour drive from his home in Belleville to Nashville, smoker in tow, to tailgate with fans and feed his son and other Titans players after games.

Upon seeing his mother in the passenger seat, Jackson goes over for a hug and a kiss. She hands him a container full of homemade brownies and a birthday card because Sept. 18 is just days away. Chris takes a break from the smoker to hand his son a jar of sauce and canned pickles.

The pork chops, ribs, chicken wings, jerk chicken legs, turkey wings and turkey ribs already smell amazing, but they won't be done until after the game.

Jackson brags on his dad's cooking, then heads into the stadium where he will turn his attention to his most important business venture while

fueled by his greatest source of motivation.

"When I moved from East Illinois to California, my whole mind-set was I didn't want to let my family down. I had that fear. I wanted to always do well and excel," Jackson said. "I think that's how I was able to balance everything. I think I knew if my mom saw something bad about me in the news, it's only going to make her sad and hurt her. But if she sees something good about me, then it'll make them proud. So wanting to see my parents proud of me always motivated me and that fear of making them sad about something I wasn't going to be always drove me."

ADOREE' JACKSON EMBRACES POSSIBILITY OF NEW ROLE FOR TITANS

BY TURRON DAVENPORT ESPN.COM JUNE 4, 2020

NASHVILLE, Tenn. -- Entering his fourth season, Tennessee Titans defensive back Adoree' Jackson could assume a different role in the secondary, which will likely involve extensive snaps as the nickel. New defensive backs coach Anthony Midget said the coaching staff expects great things from Jackson, who was drafted No. 18 overall in 2017.

Jackson used to return punts, but his special-teams snaps fell to just 12 in 2019 while logging 537 snaps in 11 regular-season games on defense -primarily at left cornerback. He doesn't know if he will be asked to be the primary nickelback when the Titans eventually report for training camp, but he embraces the chance to expand his game. He is preparing additional set for the of responsibilities that would come with that role by asking questions during virtual meetings.

Where Adoree' Jackson Played In 2019

SNAPS PCT OF SNAPS

| CB wide left | 405 | 75% |
|---------------|-----|-----|
| CB wide right | 45 | 9% |
| CB slot left | 38 | 7% |
| CB slot right | 16 | 3% |
| All others<< | 33 | 6% |

>>Combination of safety & LB positions

"Being able to go in these virtual meetings and listen in and see the picture, and the virtual classroom and things that we do is good to help get a better understanding and knowledge of the role and position just in case I'm needed," Jackson

said via a virtual news conference last week.

"If I'm going to be playing more inside at nickel, and the difference is it's more about being more aware of your surroundings for what the safeties may have, or the linebackers and everything, because you all play on one accord. When you're playing corner you pretty much have to worry about yourself in those aspects, and playing the nickel is a lot of different assignments and alignments and techniques that come into play."

Jackson's speed and versatility make him a prime candidate to match up against the NFL's top receivers. Teams move their top pass-catchers around within the formation, including in the slot, to create favorable situations.

"I think a lot of times teams are looking at matchups and they're putting their No. 1 guy in the slot for a big percentage of the game," safety Kenny Vaccaro said. "Somebody like Michael Thomas will go to the slot sometimes. Davante Adams, you'll see him in the slot. You see guys try to take advantage of that matchup."

Throughout the 2020 season, Jackson might be asked to travel with a variety of receivers, including Adams, T.Y. Hilton from the Indianapolis Colts, Buffalo Bills WR Stefon Diggs, and Odell Beckham Jr. of the Cleveland Browns. At 5-foot-11, 185 pounds, Jackson has a low base, allowing him to change direction with ease to stay with crafty route runners. His leaping ability and ball skills make him able to defend against bigger wide receivers.

Titans GM Jon Robinson complimented Jackson's ability to "match quickness and ability to mirror," which is critical when working in the slot against quicker receivers who can employ their shiftiness to get open.

Gone are the days where only shorter, quicker receivers played in the slot. While players such as Julian Edelman are still impactful, offensive coordinators have started to put bigger, more physical receivers inside to create a size advantage over smaller cornerbacks who traditionally play there.

"There's always going to be changes in the game. You might see a smaller, faster guy outside, and a bigger guy inside with what they might like matchup-wise," Jackson said. "It depends on what team you're playing. You go against Atlanta, you might see Julio [Jones] in the slot. You go against Kansas City, you see Tyreek [Hill], he may be outside or he may be inside. So, it just all has to do with what the coaches are looking for and what they use their guys for."

There's more to playing nickel than just coverage. Logan Ryan, the Titans' primary nickel corner last season, was asked to help out in run support, blitz the quarterback and more.

"That nickel guy has to be able to cover, he has to be able to blitz, he has to be able to fit in the run game, he has to be smart and he has to be able to do multiple things," Midget said. "So, it's not just a guy that you put in the slot just to cover a guy. He has to be a guy that can go in there and mix it up versus the run and the pass, and handle everything we'll give to that position mentally."

The Titans showed their confidence in Jackson by picking up his fifth-year option for the 2021 season, which included a \$10.2 million price tag. Jackson didn't make an interception last season, but he played well down the stretch, including five passes defended in Tennessee's two playoff wins.

Despite not having OTAs due to the COVID-19 epidemic, Jackson vowed to find a way to get better every day. The expectations and potential for a player with Jackson's talent are extremely high, but his teammates believe he's up for the challenge.

"I know Adoree'. I know he's motivated," Vaccaro said. "He loves

football, he cares. I love playing with him, I love playing next to him. He's a really smart player. I know he's smart enough to do it. I know the nickel position takes a lot of football IQ, a lot of intelligence, and I know he has that. It's on the coaches, whether they want to do that with him."

CHRIS JACKSON

REXRODE: TITANS ROOKIE CHRIS JACKSON HAD TO BE TOUGHER THAN ANY KID SHOULD

BY JOE REXRODE THE ATHLETIC MAY 16, 2020

Editor's note: This is the sixth in a six-part series on the Tennessee Titans' 2020 NFL Draft picks. Stories on Isaiah Wilson, Kristian Fulton, Darrynton Evans, Larrell Murchison and Cole McDonald were published earlier this week.

Time stretches and contracts, a trait clearer to all in a global pandemic, and it can blur memories — altering, eliminating and even exaggerating details of a moment.

Some remain vivid. Ira Reynolds says he can still see the play that made him realize he had something special in the Tennessee Titans' most recent draft pick. Chris Jackson was a freshman at FAMU Developmental Research School in Tallahassee, Fla., and a small one at that, maybe 100 pounds. But he was fast and hungry and persistent — "it was yap yap like a little dog at your ankles until you finally say, 'OK fine," Reynolds said — and the coach got him on the field in a varsity game to serve as a decoy on a play that was supposed to go to the running back on a wheel route.

Reynolds can see Jackson carrying out his downfield route. He can see his quarterback, for some reason, lofting a pass to Jackson. He can see the linebacker and safety converging on Jackson and combining on the type of hit that might convince a 100-pound ninth-grader to try debate team.

"Out cold," Reynolds said of Jackson, lying on the field after the hit. "But he didn't drop the ball. And then when he came to, he was begging to go back out there."

This set the stage for Jackson to become a standout receiver and safety at FAMU-DRS, a leader with enough confidence to tell the waitstaff at a restaurant during a team dinner that it was Reynolds' birthday so they would sing to him (they did, but it wasn't). He would go on to graduate early and choose Marshall over suitors such as Kent State and Troy, though Ivy League schools also inquired because of his near-perfect academic record. He had no interest from hometown Florida State and that ilk. Jackson started four years at cornerback for the Thundering Herd, setting the school record for pass break-ups (45) and getting his 5-foot-10, 193pound self drafted in the seventh round by the Titans. Plenty of guys from Florida State and that ilk did not go in any round. And now Jackson is a 22-year-old pro with a criminal iustice degree corner/safety versatility that Titans coach Mike Vrabel said made drafting him an "easy" choice.

Jackson has a chance to make an NFL team, just eight years after that first, stinging taste of varsity football. Which came just two years after the completion — the legal completion anyway — of a tragic journey no one should have to experience and no one would want to remember.

That's what Jackson was asked to do in a Tallahassee courtroom at 12 years old. He was asked to recount the details of the murder of his mother, as her killer sat a few feet away from him.

"I got probably three minutes in," Jackson said. "And then I just broke down and couldn't do it anymore."

He can do it now. He has done it many times since. It became a motivational staple inside the Marshall program. The story of Chris Jackson is also the story of figuring out what to take and what to leave behind from the life and death of Tanesha Overstreet.

Reynolds coached Dwayne Jackson at FAMU-DRS, too. He was a similar kind of player. Aggressive, smart, fast and undersized. Dwayne was set to play for Florida A&M in college. A blown knee, which meant a lot more in the early 1990s than it

does today, ended that. Dwayne moved to Minneapolis for a job and met Tanesha, who grew up in Chicago but moved with her family as a teenager and graduated early from Minneapolis North Community High. They welcomed Chris to the world on April 13, 1998, moved to Chicago to be near her family, then to Tallahassee to be near his. Soon, much of her family joined them.

"Everybody thinks their family is the loudest but no — my family was the loudest," said Jessica Overstreet, Tanesha's younger sister. "And Tanesha was the leader of the family. She was so giving. She had three younger siblings living with her in their house, and my mom, and she loved it. I was like, 'Don't you want some privacy?' Nope. She was happiest around her family."

Tanesha never got to college as she had planned, but she pushed Jessica to keep going after high school graduation.

"She said, 'The sky's the limit, now you've got to go to college," said Jessica, who graduated from Florida A&M and is now a school social worker in Fort Lauderdale, Fla. "I'll never forget that. It was like she was living through our accomplishments. She called me her pumpkin."

Chris remembers his mother as a combination of tough and fun. She was the one who first put him in football. Sitting around at home wasn't an option. Doing the dishes and other chores was expected, as was eating healthy. Chris hated eggs, so Tanesha bargained with him: Eat your eggs every day and you get a dollar. Pretty soon he had enough for a dirt bike.

"Work for everything you get, that was a big thing with my mom," Chris said. "And tell the truth. I always told her the truth."

Dwayne took Chris fishing often on the Ochlockonee River, and that remains a passion for Chris, who wants to be a game warden when football ends. But Dwayne's

CHRIS JACKSON

presence was spotty. Chris said he was "in and out of jail" during his childhood for "drug-related offenses." After the Titans drafted Chris, Dwayne called him from jail. They talk almost every day, Chris said, and Dwayne is supposed to be out in June. As a kid, Chris had another father figure in Terrell Thomas, Tanesha's long-term boyfriend after she and Dwayne broke up. Tanesha and Terrell had a daughter on the way in the summer of 2008.

Tanesha, Chris and Jessica went to a routine baby check-up on Aug. 14, 2008, but doctors told Tanesha she would need an emergency cesarean section because there wasn't enough fluid around the baby. She was not due for a couple of more months. She ended up delivering vaginally, and 2-pound Taylor Thomas ended up fully healthy and crying with a strong voice upon arrival. She still needed time in the Neonatal Intensive Care Unit.

Two days later, Tanesha came home against doctor's orders. Taylor remained in the hospital. Early in the morning of Aug. 17, 2008, Chris was asleep in the back bedroom of their house along with Terrell's 16year-old son, Breon, and his 12year-old cousin Richard Footman. Terrell was not in the house. The children were awakened by yelling. They heard Tanesha sobbing and begging for her life, telling a male intruder that she had just given birth to a child. They heard him demanding her to give him whatever she had. They backed away from the cracked bedroom door pretended to be sleeping as the intruder came down the hall and closed the door.

They heard the explosion of a 12-gauge shotgun. They heard the water in the kitchen sink turn on as the 35-year-old intruder, William Yawn, washed his hands. They heard a door open and close. They ran out to Tanesha, bleeding on the ground and fighting for breath. Breon called 911. Chris grabbed Tanesha's hand.

"I think she was trying to tell him that she loved him," Footman testified two years later in Yawn's trial, according to WCTV-TV. "But she kind of like couldn't get it all out."

Jessica Overstreet didn't really grieve her sister until a couple of years ago, she said. She has a family of her own, a job she loves working with at-risk kids at Fort Lauderdale's Rock Island Elementary School. And for years the focus was on getting Chris through the trauma.

"Can you imagine a 10-year-old boy at a funeral walking up to a casket and trying to wake his mother up?" Jessica said. "Like she was sleeping. It was a lot. You talk about strength and resilience, he had to have so much of it."

Chris' maternal grandmother, Renee Jones-Johnson, was originally supposed to take him in, but her anguish was too intense in the wake of her daughter's death. He moved in with his paternal grandmother, Delores Madison, and that's where he continues to live until he gets the all-clear to move to Nashville.

"When you find a kid who supersedes challenges like that, who goes through that and comes out a tremendous student, a tremendous kid, you've got the right dude," said Chuck Heater, who recruited Chris at the time as the defensive coordinator at Marshall. "And the bottom line is, his grandmother is just a sensational person."

She did not do it alone.

"I spent months and months doing nothing, just crying every day," Chris said. "I went a whole year without going to school. But my grandmothers, Auntie Jessica, Auntie Caprice, it was like they all jelled together to become my mom."

Jessica would take Chris and Taylor each weekend, so the siblings could have time with each other as well. Running water was a trigger for Chris then, causing him to "have an emotional breakdown or get really angry," he said. He could not get the sound of the water Yawn left running in his house out of his head. When he needed to shower at Jessica's house, she would sit on the toilet and talk him through it.

She would tell stories of Tanesha, too. By the time Taylor was old enough to understand, Chris was stronger, back in school, playing football and basketball, singing in the church choir.

"My sister's kind of like my favorite person in the world," Chris said of Taylor, who is coming up on her 12th birthday. "She didn't get to experience my mother, but we tell her stories, show her pictures. And then growing up not living together, I couldn't see her all the time like a normal family would. So I've spoiled her whenever I could to make up for it."

And he has reached the point where he can remember what he loved about his mother and talk about her death without reliving the trauma. He told the story at Marshall more than once during team-building exercises, and he became the example coaches would use when trying to motivate others. Not that this is as simple as another "athlete overcomes adversity" story. Not that this has been easy or free of setbacks.

Chris had a significant one when he had to testify more than two years after the murder at the trial of Yawn, an admitted drug addict who said he broke into the house that night looking for cocaine. Jessica spoke on behalf of the family on the day of Yawn's sentencing. Chris was not in the courtroom that day to hear him receive three life sentences in prison.

"I honestly don't even remember what I thought about that at the time," Chris said. "I kind of just don't think about him."

BEN JONES

TITANS, FORMER BIBB COUNTY PLAYER HOLDING FREE FOOTBALL CAMP

BY EDWIN STANTON TUSCALOOSA NEWS MAY 30, 2019

Ben Jones knows what it's like to have support.

The Tennessee Titans center had an entire community come to his aid when he was a kid growing up in Centreville.

When Jones was 10 years old, his dad died in a helicopter crash. His mom was always a big part of his life, but losing his dad at such a young age was tough. Fortunately, Jones had a support system of extended family and friends in the community to help him.

"Where I am today, I wouldn't be here if it wasn't for my hometown and my whole community," Jones said.

It's a big reason that Jones is heavily involved in charity work. On June 7 at Bibb County High School, Jones and a few of his NFL and college football friends will conduct a free football camp for kids 8-14. The camp is supported through a grant from the NFL Foundation.

"I'm trying to give back to my hometown an opportunity for kids who don't usually get a chance to attend football camp and be around guys who played in college," Jones said. "I'm also bringing some guys from the Titans with me."

Jones has been a part of several other charitable deeds during his time in Nashville., including the Ben Jones Celebrity Clay Shoot, which benefitted programs that deal with at-risk kids.

"We have a fund in Nashville and we've given around 400 thousand over past three years combined," Jones said. "It helps with afterschool programs, mentor programs, sending kids to camps, grief counseling. We want to give them the next step in life that not everyone is able to help them with. So if we can help them in any way that's been our mission."

Jones plans on bringing Titans teammates Ryan Succop (kicker), David Quessenberry (OL), Beau Brinkley (LS) and a few more. Also, Jones' former Bibb County teammate and former NFL player Zac Stacy will attend, as will former Alabama football player Brad Smelley.

Jones grew up just a short drive from Tuscaloosa, but chose the University of Georgia over Alabama. He was a four-year starter with the Bulldogs and was drafted in the fourth round by the Houston Texans in 2012, where he played left guard before moving to center in 2015. He was traded to the Titans in 2016 and has started every game.

The Titans missed the playoffs last season but Jones has reason to be confident for the 2019 season.

"Last year we had a new head coach (Mike Vrabel) and we were trying to learn a new offense and a new defense and we actually had a pretty good year," Jones said. "Now we are trying to take the next step and go from good to great.

"Every game comes down to a couple of plays and we are trying to find those details so that we know the ins and outs of the offense and defense. So when it comes down to those couple of plays we are able to execute and make the playoffs. That's the mission – just get in. Anything can happen after that."

A big piece of the Titans' offense is running back Derrick Henry, the 2015 Heisman Trophy winner from the University of Alabama. The former Crimson Tide back had a career night during a game last season against the Jacksonville Jaguars, rushing for 238 yards with four touchdowns, including an NFL record-tying 99-yard run.

"Derrick is one of my closest friends. We talk just about every day, even during the offseason," Jones said. "He's the first guy to come in and say 'Roll Dawgs' every day because he was committed to Georgia for a while. But he bleeds crimson through and through. We have that relationship that we want each other to do well. When it comes down to that last game of the year we just say anything that week.

"He's a heck of a guy, tough player, good team guy. If you have a guy like that you can really lay it on. It wears a defense out and as an offensive line we really love blocking for a guy like that."

It was the Crimson Tide that handed Jones' alma mater two of the most devastating losses in the program's history – last year's SEC title game and the 2017 national championship game. Fortunately for Jones, he didn't have to witness the defeat in Atlanta.

"Last year, I missed the game because of meetings," Jones said. "I went into meetings and we were up like 20-7, and I got out and we had lost the game, so I was like, 'Oh my goodness.'

"I'm happy they turned it around and hopefully they can take the next step."

For more on Jones' camp or to register, go to www.thejonesmission.org.

BEN JONES

BEN JONES NAMED TITANS WALTER PAYTON MAN OF THE YEAR NOMINEE

BY JIM WYATT TITANS ONLINE DECEMBER 12, 2019

NASHVILLE – When Titans center Ben Jones entered the NFL with the Texans back in 2012, he worked to establish himself on the football field with veteran players around him.

Jones was also paying attention to his teammates off the field. And he saw how involved many of them were in the Houston community, from Matt Schaub to Owen Daniels to Chris Myers.

"I wanted to be able to raise a family like them," Jones said, "and I wanted to do something to help others with the platform that we have – those guys really opened my eyes."

After spending his first four NFL seasons with the Texans, Jones arrived in Tennessee in 2016, and he got to work. And in 2017, Jones and his wife, Alex, established The Jones Mission to provide at-risk youth with opportunities they might otherwise not have through grants, additional resources and educational opportunities.

In the past three years, Jones has made a big difference – and his work hasn't gone unnoticed.

Jones is the 2019 Titans recipient of the Walter Payton Man of the Year award.

Jones is now a finalist for the league-wide 2019 Walter Payton NFL Man of the Year Award that will be awarded during the upcoming Super Bowl week. This prestigious NFL award has been in existence since 1970 and it honors players who demonstrate outstanding balance in their lives between civic and professional responsibilities. In 1999, the NFL renamed the award after the late

Walter Payton as a tribute to his greatness, both on and off the field.

"It is something that is definitely appreciated," Jones said of the award. "But the reason you give back is to help people out and to see the impact you can make on kids, and to see the joy you bring them when you take them to games, bring them to practices, and you are able to help their facilities. It means a lot. I get so much joy by seeing how happy they are and how much they benefit from all the guys on our team that are caring and supporting our foundation."

During each of the past three offseasons, Jones and his wife have hosted the annual Ben Jones Celebrity Clay Shoot, a skeet shooting tournament, to raise money for local youth-serving non-profit organizations. The three events combined have raised more than \$400,000 benefitting The Jones Mission Fund.

Through The Jones Mission Fund, Jones said they've been able to serve more kids each year in after-school programs. As a result of the 2019 clay shoot, The Jones Mission was able to donate \$40,000 to Endure Athletics and \$45,000 to Preston Taylor Ministries. With their grant, Preston Taylor Ministries was able to open a new location for after school programs.

"We've done counselors for homeless kids who are in afterschool programs," Jones said. "We've done things with the church to bring kids and their mentor to a Titans game. If it's from an afterschool program, if it's sending them to camps, if it's bringing them to football games, if it's getting them the skill they need outside, a tutor.

"The more time they are able to be around positive role models and getting to have an experience and knowing they can get out of where they are. I want to give kids something to look forward to. I just want to give kids a chance. We're just trying to give a kid that needs a little extra help a shot."

Here's a deeper look at Jones, and his work in the community:

- Ben's childhood adversity his father was killed in a helicopter crash just a few months after his 10th birthday planted the seeds of a strong and still-growing passion for helping kids in need, and he strives daily to be a role model and show children experiencing hardship that anything is possible through hard work, determination, and prayer.
- · Renovations to the Nashville Ronald McDonald House kitchen and dining room were completed this summer, courtesy of a \$88,000 grant from the 2017 clay shoot. The 2017 event also allowed Ben and Alex to expand and remodel the computer lab at Youth Encouragement Services. The computer lab was also unveiled over the summer.
- In 2018, the event raised \$33,000 for Endure Athletics, \$22,000 for Backfield in Motion and \$33,000 for Alive Hospice.
- Every year, Ben sponsors a trip to a Titans game for the seniors on the football team at his high school (Bibb County HS) in Centreville, Alabama. The experience includes round-trip transportation from his hometown, tickets, a private tailgate, swag bags plus a meet-andgreet with Ben and tour of the Titans practice facility after the game.
- Ben also hosts a "Friday Night Lights" free youth football camp in Centreville every June for kids ages 8 through 14.
- The Jones Mission is also very active during the holidays as Ben sponsors Christmas shopping events for families in his hometown in Alabama and locally in Nashville.
- In addition to his work with his own Foundation, Ben is also actively involved in team-organized community events and programs, appearing on behalf of the team at local schools, hospitals, fundraising events, 5K races and more.

BEN JONES

###

Jones credited all the sponsors, and everyone who has supported his events over the years.

And he gave thanks to his wife, Alex.

"She backs it all up," Jones said.
"She is the busy bee behind everything, checking every box and making sure it flows right. It wouldn't get done if it wasn't for her."

All 32 nominees will receive a donation of up to \$50,000 in their name to their charity of choice. The winner of the Walter Payton NFL Man of the Year award will receive a \$250,000 donation to the charity of their choice. All donations are courtesy of the NFL Foundation and Nationwide.

As a nominee, Jones will wear a Walter Payton NFL Man of the Year helmet decal through the end of the season in recognition of his accomplishments on and off the field.

Jones said because the Titans organization, and locker room, has such a giving culture, it makes the award special for everyone. Titans defensive lineman Jurrell Casey's was the team's Walter Payton Man of the Year recipient in 2016 and 2018. Titans linebacker Wesley Woodyard was the team's recipient in 2017.

"We have multiple guys that are coming to my event, going to other events. It is a family, and you want to support each other," Jones said. "Logan (Ryan) is always there, Jurrell is always there, Delanie (Walker) is always there. So many guys are always there to support me, and we support each other.

"All those guys are just as worthy as me, and they have foundations and are doing everything they can, putting in the extra hours to help the community as well. So many guys are just as worthy. Really, all of us just want to do our part to help and make a difference in the lives of others."

Q FACTOR: TITANS D-LINEMAN DAQUAN JONES BUILT FOR MORE SUCCESS IN 2020

BY JIM WYATT TENNESSEE TITANS AUGUST 10, 2020

NASHVILLE – DaQuan Jones has seen plenty of change during his NFL career.

A fourth-round pick in the 2014 NFL Draft, the big defensive lineman has played under three head coaches and three defensive coordinators in Tennessee, and he's seen a lot of Titans teammates come and go inside the locker room. Jones has played on teams that finished 2-14 and 3-13, and he's played on four straight 9-7 teams, in five playoff games, and in an AFC Championship Game.

He's the longest tenured Titan on defense.

Through it all, Jones has put his head down, and worked. He's been one of the team's most under-the-radar players, while also being among the most dependable.

So, it's no surprise Jones thrived during an NFL offseason rocked by the coronavirus. With facilities across the NFL closed to players, Jones took it upon himself to get ready for the 2020 season.

The result:

"I think I had one of my better offseasons this year," Jones said on Friday. "I feel very ready, just did a lot of different type of training, cross-fit training. I feel ready to go."

When the 2019 season ended, Jones couldn't have predicted how this offseason would play out.

Instead of working with the team's strength and conditioning coach and staff, he began using his wife's trainer, Kevin Andres of K Squared Fitness, when he'd come by the house to work with his wife. Katie Andres, a certified nutrition coach

DaQUAN JONES

and health/ fitness guru, also came by to work with Jones and his wife, Alexis.

The 6-foot-4, 322-pounder changed his training approach as a result, adding a lot of high-intensity cardio with his work lifting weights.

"I decided to one day take part and I kind of fell in love with it," Jones said. "(Kevin) does a lot of HIIT training and cross-fit type stuff and ... it really helped transform my body going into the season. Big shout out to Kevin for doing that for me."

In 2020, Jones wants to keep doing his part to help the Titans on defense.

In 2019, Jones started all 16 games for the fourth time in his career, and for the second consecutive season. He achieved career highs with 21 quarterback pressures and three passes defensed while also posting 50 tackles, and one tackle for a loss. According to Pro Football Focus, Jones also played in 799 snaps without being called for a penalty.

"(I want to be) dependable and making sure I can be accounted for by my teammates," he said.

In 2018, Jones started 16 games and racked up 39 tackles with 14 quarterback pressures and a careerhigh four tackles for a loss. His 2017 season was cut short because of a bicep injury, which ended his streak of 45 consecutive starts. Jones had a career-high 3.5 sacks before the Dec. 4 injury.

On a defensive line that featured five-time Pro Bowler Jurrell Casey, oftentimes Jones was shorted praise for his efforts, even though coaches and teammates sure appreciated his contributions. In 2018, Jones was rewarded with a contract extension that's now set to expire after the 2020 season.

With the addition of first-round pick Jeffery Simmons in last year's draft, Jones has already found himself among those answering questions about the potential of the 19th overall pick. It's all good with Jones, because the two are good friends. In fact, Simmons joined Jones for some of those in-house workouts this offseason.

Jones said he wants to help Simmons achieve greatness.

"I mean, I thought we all got a glimpse of that last year when he came in and wrecked shop," Jones said of Simmons. "I'm just excited for him to come out there fully healthy and do what he does best, be a big, dominant player.

"With Big Jeff, (I) like just helping him in any way I can. ... So just taking on more of a leadership role and helping the young guys learn."

Jones, of course, plans to wreak some havoc himself, alongside his teammates.

He said he's also happy to be on a contender, knowing he was a part of the culture change in Tennessee. He made it clear he'd like to stick around for years to come.

"I just come to work every day, put my head down and plow away," he said. "Really, that's all I do. It's crazy to think that I'm the only guy here from even when we went 2-14. It's a blessing at the end of the day, but I'm a guy that comes in with my head down to work. I'm just thankful.

"It's way different (than my early year here). I mean, the vibe in here is crazy. I know how it feels to go through a 2-14 season. It's not fun, at all. I mean, the joy is not in it. ... So for me to ... be on a team like this is a blessing."

JOSHUA KALU

MANIC MONDAY: FUN-LOVING DEFENSIVE BACK JOSHUA KALU A POPULAR GUY AFTER FIELD GOAL BLOCK SAVES TITANS

BY JIM WYATT TITANS ONLINE NOVEMBER 11, 2019

NASHVILLE – Joshua Kalu has done some pretty special things in his life, but what happened on Sunday was a game-changer in more ways than one.

Kalu's blocked field goal on the final play of the game preserved the Titans' 35-32 victory over the Chiefs, and it caused his phone to blow up, too.

"Everybody is still texting me, calling me," a smiling Kalu said on Monday. "This is probably the biggest reaction that I have gotten for anything in life — birthdays, graduation, you name it. I guess the game went nationwide so people and friends from New York to California to Miami have reached out. I have some people I know from London who have hit me up, congratulating me. It is an amazing feeling.

"My Instagram followers went up, the Twitter followers and messages are booming," Kalu said. "I am just glad we got the win and I'm glad I was able to do my part."

Just another Manic Monday, right?

Kalu, in his second season with the Titans after signing as an undrafted free agent last May, sprinted off the edge from the left side to get his left hand on a 52-yard field goal try by Chiefs kicker Harrison Butker, a play that ended the game, and sparked a wild celebration.

Kalu ran around after blocking the kick, before eventually being swarmed by teammates, and head coach Mike Vrabel.

From the hundreds of people who've contacted him since

Sunday's game, Kalu said the one that might've meant the most came from his Pop Warner coach back home in Texas. Kalu's relationship with his first football coaches dates back to when he was in fifth grade.

Titans teammates said they're genuinely happy for Kalu, a defensive back who is popular in the locker room.

"He is happy every day," teammate Logan Ryan said of Kalu, a colorful dresser with a colorful personality. "He has a good spirit about him. Kalu, he's the class clown of the group. He keeps it light. I think me and (Kevin Byard) can be pretty serious a lot of times and demanding as leaders in the DB room, but I think you need a Josh Kalu, a class clown to keep it light. That's who he is every day --he is always smiling, making jokes. He knows when to work, but he keeps it light all the time."

Kalu, who played collegiately at Nebraska, played five games for the Titans in 2018, and he'd suited up just once this season before Sunday's game. Kalu spent the first half of the season on Injured Reserve. He's played primarily on special teams in the NFL, but he played in the defense on at least one play on Sunday.

Byard agreed Kalu is a jokester, but he also pointed to his work ethic. Kalu is also known for being heavily involved in the community back home in Texas, and also in Lincoln, Nebraska. Kalu was named to the Brook Berringer Citizenship Team and the Tom Osborne Citizenship Team as a sophomore, junior and senior while at Nebraska, where he played in 48 games and tallied 215 tackles, two sacks and seven interceptions in his collegiate career.

When Kalu joined the Titans last May, Byard said it didn't take him long to make his presence felt with his jokes and light-hearted disposition. In fact, they had to check the young buck.

"It's funny, when Kalu got here last year he was always making jokes and we kind of had to remind him, 'Hey, you're a rookie! You're a rookie!'," Byard said with a smile. "He actually tried to break down the group one day in training camp last year and I kind of shot him down, "Hey, you're a rookie. You don't get that.' But he walks around with that confidence, and that attitude that he wants to be great, and wants to do great things."

Joshua Kalu's (@BluesKalus) blocked field goal today for @Titans made No.8 on @SportsCenter's top 10 list.

Kalu chuckles when he hears the comments from his teammates. It's not unexpected.

After making the biggest play of his NFL career, Kalu said he'll continue working while also keeping it light.

When he got home after the game Sunday night he didn't spend the evening Googling himself or checking his mentions on social media. He still hasn't seen himself on SportsCenter's Top 10 list.

"I hopped on Call of Duty for a little bit," Kalu said. "I did watch that play over and over again, though. The biggest thing for me was watching everybody else's reaction around me, from coaches to players to fans to everybody. I was happy to make the play and happy it caused so many people to get excited."

JOSHUA KALU

TITANS DB JOSHUA KALU WORKING TO PROVIDE MEALS TO NURSES DURING CORONAVIRUS PANDEMIC

BY JIM WYATT TENNESSEE TITANS MAY 9, 2020

NASHVILLE – As a player in the National Football League, Titans defensive back Joshua Kalu knows his job comes with risks.

But Kalu signed up for it, and he loves it.

The same can be said for his two sisters – nurses who are currently working on the front lines of the COVID-19 pandemic.

And today, Kalu is doing his part to show them how much he appreciates them, along with all the nurses who are working long hours during the global health crisis.

"When you're a nurse, you know what risks come with it, too — whether that's getting infected with any type of disease, or just seeing and dealing with people you know might pass away," Kalu said. "They signed up for it, and I am proud of them because when the going got tough, they stepped up to the plate and are not backing down. They are dealing with chaos and stress on a daily basis."

JOSHUA KALU



@BluesKalus

COVID-19 has impacted all of us directly or indirectly. My sisters (both nurses on the frontline) have shared their firsthand experiences with working extended hours and managing chaos on a daily basis. As a leader, I wanted to do my part to keep our healthcare workers going.

Kalu, who initially joined the Titans as an undrafted free agent in 2018, has played in 16 games over the past two seasons. He made one of the

biggest plays of the 2019 regular season with a blocked field goal against the Chiefs on the final play of the game, which secured the win.

Earlier this offseason, Kalu traveled with a contingent of former and current NFL players with the group American Football Without Barriers to Budapest, Hungary, where he helped spread the word about American football, and his love for the game.

In recent weeks, in his hometown of Houston, Kalu has stepped up during the coronavirus pandemic for nurses. One of Kalu's sisters in a nurse at a hospital in Houston, the other at a hospital in the Bronx in New York. Kalu's mother is also a nurse

Kalu has worked to provide meals to nurses at hospitals in Houston, using local restaurants. It started with roughly 30 meals delivered to the COVID-19 unit at from Mezza Grille, and then grew to 40 meals from Lotus Seafood. He's part of a group that is also helping nurses at other hospitals in the area.

On Mother's Day weekend, Kalu will join with others, including long-time friend Ogbonnia Okoronkwo, a linebacker with the Rams, to deliver 250 meals from the Turkey Leg Hut in Houston.

Kalu and others, including his trainer Justin Allen, are all working for the cause. And he's encouraging others to help the group. (Here's a link where donations are being accepted to contribute to the cause, through Allen's Foundation: CLICK HERE.)

"It's Mother's Day, and it's also Nurses Appreciation Week, so it's perfect," Kalu said. "This isn't about me -- I just hope people see my video or hear about this they'll want to contribute to it or donate any way to help. It's all about giving back because these nurses are doing amazing work to help people. I want to let them know they are appreciated.

"Our nurses are fighting long hours, and they're fighting for us. That's my inspiration. I want to help the real heroes who are fighting for us. I'm just trying to do my part."

KELLY CATCHES A PIECE OF PLAYOFF HISTORY

BY DAVID BOCLAIR SI.COM JANUARY 20, 2020

Dennis Kelly set an NFL record Sunday when he caught his second pass of the season.

The reserve tackle gave the Tennessee Titans a 17-7 lead over the Kansas City Chiefs when he caught a 1-yard touchdown pass from Ryan Tannehill with 6:39 to play in the first half.

That made him – at 321 pounds – the heaviest man to score a touchdown in a playoff game.

That moment was as good as it got for the Titans. Kansas City scored the next 28 points, and Tennessee's improbable run through the postseason ended one game short of the Super Bowl with a 35-24 defeat.

Kelly, who is 6-foot-7, was one of two Tennessee offensive linemen to catch a touchdown pass during the regular season. He scored on a 1yard reception at Jacksonville on Nov. 24. David Quessenberry did the same Sept. 15 against Indianapolis.

The touchdown pass Tannehill's fourth of the postseason. Only one was to a wide receiver (Kalif Raymond). The other two went to tight ends, Jonnu Smith and Anthony Firkser, who added a fourth-quarter score against the Chiefs and became the only Tennessee player with multiple touchdown catches in the postseason.

Acquired in a trade with Philadelphia in 2016, Kelly routinely has lined up as an extra tight end over the past four seasons and even has been credited with seven starts in that role. He has done so under three different head coaches (Ken Whisenhunt, Mike Mularkey and Mike Vrabel) but never had a pass thrown in his direction before this season.

DENNIS KELLY

His brother, Tim Kelly, is the offensive coordinator for the Houston Texans. So, he presumably has a little more offensive insight than most offensive linemen.

Kelly was one of 10 different Titans to catch a pass in the AFC Championship and one of 12 with at least one reception in the playoffs.

DENNIS THE MENACE: GIANT TACKLE DENNIS KELLY ENFORCING HEALTH AND SAFETY PROTOCOLS WITH TITANS

BY JIM WYATT TENNESSEE TITANS AUGUST 4, 2020

NASHVILLE – The Titans are taking every precaution necessary to stay safe while playing football during a pandemic.

Players and team personnel have been tested daily for COVID-19. Meetings are being held in the team's spacious indoor practice facility so players and coaches can spread out more, there's a limit to the number of players in the weight room and other areas at the same time, and the cafeteria is now graband-go style.

If somebody slacks off with social distancing or mask wearing, well, the Titans have a 6-foot-8, 321-pounder ready to enforce the rules.

Dennis Kelly, aka "The Undertaker" gave teammate Taylor Lewan the "What in the name of Dr. Fauci?" look the other day for not wearing his mask properly.

"I think Dennis would be an unbelievable dictator in any country, as the way he's been handling the mask thing," Lewan said with a smile on Monday. "And so, although it's been very annoying, he's doing a good job, and I hate even saying that out loud. Dennis is a really good friend of mine, so I hate doing the boy compliments, but Dennis and I actually got into it today about me and my mask was below my nose so he made sure and told me the protocols of what to do. And so, he's been doing a good job. He's definitely not worried about being annoying in that sense, which is good."

No one is upset with Kelly, the team's NFLPA player rep, for his enforcement.

DENNIS KELLY

As an organization, the Titans have proven to be on the same page with COVID-19 safety protocols at the start of training camp.

"Dennis is definitely doing his thing, making sure that we stay safe, keeping the health of the team first, keeping the health of everyone in this organization first," tight end Jonnu Smith said. "He's definitely been patrolling on his thing. We just got to kind of follow Dennis' lead when it comes to safety protocols."

"He's really been anal about it," safety Kevin Byard said of Kelly. "We're all getting used to these new rules, and protocols, and wearing a mask, and stuff like that. I think it's good. I think it's good for Jon (Robinson) the coaches. everybody's trying to make sure that everybody's wearing masks. At the end of the day, the safest teams and the healthiest team this year is going to be the one that's going to be playing in January and February. We can only control what we can control. Different sports whether it's basketball, NHL, baseball, they all have different ways of going about things, but as far as us as a team, we're trying to do our best."

BRETT KERN

WHEN YOU HAVE BRETT KERN — A PRO BOWL PUNTER AND A PRETTY GOOD ATHLETE — YOU TAKE SOME CHANCES

BY JOHN GLENNON THE ATHLETIC DECEMBER 17, 2019

The play call itself? Debatable.

When the Titans — in punt formation near the end of the first half Sunday — sent Amani Hooker in motion toward the right sideline, it appeared to all but wave a flag in the face of the Texans, alerting them that a fake might be in the works.

What special-teams unit, after all, would simply ignore the fact that two players were flanked wide to the right instead of the usual single gunner?

"(The Texans) definitely thought something was up," Titans gunner Dane Cruikshank said. "That's why they backed off their coverage."

So go ahead and critique the design if you choose, but let's show a little appreciation here for punter Brett Kern, whose 47-yard spiral downfield still nearly turned the fake into a success, his pass tipped away from Cruikshank at the last second by Texans defensive back Lonnie Johnson.

"I mean, it's really a perfect throw," exclaimed CBS Sports analyst Tony Romo, who knows a thing or two about slinging the football.

It's been an out-of-the-ordinary season for the 33-year-old Kern, a 12-year veteran who may be headed to his third consecutive Pro Bowl after finishing first among punters in fan voting. He's punting to his usual strong standards, fifth in the NFL in average (47.5 yards per attempt) and tied for third in net average (43.6 yards per attempt).

Kern's arms and legs, however, have been even more entertaining than his foot.

Heading into Monday night's game, Kern was the only punter in the NFL this season who had both run once and thrown at least two passes, plays that have resulted — at various times — in Kern's near decapitation as well as in game-changing moments.

Who says punters live a life of leisure?

"Hey, whatever works," Kern said Monday. "If there are certain looks or certain ways we can help the field position, help with trying to get first downs here or there, and take advantage of something the puntreturn team does, then I'm all for it."

Just why is it that Kern, who'd never thrown a single regular-season pass before this year, has been assigned a few more opportunities this season?

Maybe it's as simple as a former NFL player — Titans coach Mike Vrabel — wanting to see his specialists sweat a little harder during practices that aren't exactly exhausting.

"They've got a lot of time on their hands," a half-serious Vrabel said. "They kick for about 10 minutes, then they snap and hold, then they probably throw passes and do some stuff."

Kern won't argue with that. When he punted collegiately at Toledo, Kern had enough spare time on his hands during practice that he took up holding for the team's kicker. It turned out to be a pretty smart decision on Kern's part, as he's doubled as the Titans' holder since arriving in Nashville.

So these days, Kern uses some of his extra moments to craft fakes, working alongside special-teams coach Craig Aukerman and assistant Matt Edwards.

"We just try to find out what's realistic and what's not, what's a throw I could make and feel comfortable making it," Kern said. "You just toss around the ideas of what would work and what

wouldn't, and then you go from there."

Still, Vrabel wouldn't be handing out extra responsibility — running and passing the football — in key situations to Kern unless he trusted his decision-making and athleticism. Considering Kern's background includes long-jumping, high-hurdling, playing basketball (he has some nasty dunks on tape) and owning a one-handicap in golf, it's a pretty safe bet he's not going to trip over his own two feet while attempting a fake.

"I guess you never really know about the term 'athletic,' what it means to be an athlete," Kern said. "That's always a debate in our locker room, as far as what it is to really be an athlete.

"Shooting hoops out here definitely helps me. Playing golf helps. Being able to throw the football a little bit helps, too."

When it works as planned, everyone looks like a genius.

That was the case earlier this season against the Los Angeles Chargers, when Kern connected on a perfect 11-yard strike to Kevin Byard, producing a first down on fourth-and-8. That completion led to the Titans' first score of the game and a 3-0 lead.

But all the extra practice hours and all the surprising athleticism in the world don't always result in success. No one knows that more than Kern, who's been part of two special-teams failures this season.

The first oops was especially memorable to everyone, with the possible exception of Kern, who still may be fuzzy about the fake field-goal attempt against Tampa Bay. Kern took the deep snap from center on that play, then stood up and headed around left end in search of a first down. But Buccaneers linebacker Devin White read the play perfectly and delivered a frightening, flattening hit on Kern.

BRETT KERN

"I heard (the hit) and I thought, 'Oh my God,'" Taylor Lewan said following that contest. "I thought he was dead."

Kern managed to survive quite well, thank you, to the point he was back at it last Sunday, throwing long to Cruikshank with the Titans facing fourth-and-10 at Houston's 37-yard line.

Should Vrabel have simply stuck with the offense in that situation, especially considering Ryan Tannehill's success at converting third-and-long plays since becoming the starter? One could certainly make an argument that going a more traditional route would have offered a better chance at success than having a punter throw a Hail Mary.

Still, hats off to Kern for making an on-the-money toss halfway down the field.

It was simply the latest lively moment in a season that's offered Kern more than his usual share.

Who knows when the Titans will once again call on his arm — or legs — to complement that rocket of a right foot?

BRETT KERN

TITANS PUNTER BRETT KERN'S STOCK KEEPS GOING UP AS HE HEADS INTO 13TH NFL SEASON

BY JIM WYATT TENNESSEE TITANS SEPTEMBER 2, 2020

NASHVILLE – Titans punter Brett Kern is a numbers guy, and a family guy.

When a season ends, Kern looks back at every punt he charted. If there's a certain direction from a certain hashmark he needs to improve on, he works on it leading up to the next season.

With net averages and gross averages listed next to his name, and yard lines to aim for, it's understandable.

It also explains why he's a threetime Pro Bowler.

This offseason, when he had to punt his normal offseason routine because of the coronavirus pandemic, Kern crunched some other numbers while spending a lot of extra time with his family.

Kern and his wife, Tiffany, became full-time teachers to their three children at home.

Kern taught his 10-year-old son Bryce about the stock market, of course.

"He is getting there," Kern said. "I am not sure if he understands what drives the stock market, but as far as the numbers are concerned, and how you can gain and lose in the market, and what that does to your portfolio, he understands that. I also taught him how to balance a checkbook, some of the stuff he'll need when he gets older. I would say (during the extra time at home) I definitely learned a lot more about my kids, as far as how they learn and what they respond to and what they don't."

But it's back to football now.

Kern, named first-team All-Pro by the Associated Press in 2019 in addition to being named to his third straight Pro Bowl, is set to begin his 13th NFL season – his 12th with the Titans.

In 2019, Kern led the NFL with 37 kicks placed inside the 20-yard line, and he led the AFC with a 47.1 gross average. Kern registered 39 punts of 50 or more yards in 2019, and he tied an NFL record with eight punts placed inside the 20 in a game at Denver.

Kern, of course, aims to keep getting better.

"I'm a perfectionist," he said. "I'm probably my toughest critic. I'm really hard on myself, so when I go back and look at film it's not very hard for me to find stuff that I know I need to get better at. I obviously watch the film, I'll look at last year, even the year before, maybe go three years back and just look at different games in the same stadium, really just try to dissect. I don't want to create a pattern where if I'm in a certain situation, I know I'm going to hit a certain punt. So, try to mix it up a little bit and then like I said, obviously working on punts that I felt like I maybe wasn't as consistent as I should be, and work on those. Going into year 13, I have past offseasons that I've learned from -- what's worked, what hasn't worked. There's always something I can get better at.

"And, of course, Coach (Mike) Vrabel and (special teams) coach (Craig) Aukerman hold me to a higher standard to try and get inside the 10s, so just working on placement, hitting target points on those kinds of punts. Consistency is always my main goal, any time I go out there and kick I set different goals for myself, just to be as consistent as possible."

Kern has been a dependable pro since joining the Titans during the 2009 season, after being waived by the Broncos, where he spent the 2008 season and the early portion of 2009.

Kern is the franchise's all-time career leader in both gross punting average (45.9) and net punting average (40.8), and he ranks second in team annals in career punts (839), behind only Craig Hentrich (861).

Kern owns the top eight net punting seasons in franchise history, and nine of the team's top 11 net punting seasons.

As Kern prepares for the start of the 2020 season – and another trip to Denver, where his career started – he's excited about what's ahead.

And he's thankful for what he's accomplished so far.

"Early on in your career it is almost like you're trying to survive at times, and now my thought process is just to have fun and do everything I can to help our team win," Kern said.

"Obviously I am on the back half of my career, so I'm also just trying to enjoy the relationships that I make, the guys that I am around in the locker room, the camaraderie, because I know that won't always be there. So, building relationships, new friends, making and experiencing everything the NFL has to offer and understanding how it has blessed my family immensely. I just want to keep plugging along, take it game by game, and try to do my job the best that I can each game."

TITANS ACQUIRE CHARGERS CB DESMOND KING VIA TRADE

BY JIM WYATT TENNESSEE TITANS NOVEMBER 2, 2020

NASHVILLE -- The Titans have traded for Chargers defensive back Desmond King.

King (5-10, 201) earned AP All-Pro honors at cornerback and second-team All-Pro as a punt returner in 2018 for the Chargers. In his four season as a pro, King has tallied 213 tackles, four interceptions, two forced fumbles, four fumble recoveries and 7.5 sacks in 53 games played (23 starts) for the Chargers. During his All-Pro season (2018), he totaled 60 tackles, three interceptions, one forced fumble, two fumble recoveries and an 13.8-yard average as a punt returner.

King was a fifth-round pick out of Iowa in 2017.

The Titans sent the Chargers a sixth-round pick in the 2021 NFL Draft.

Also on Monday, the Titans waived defensive lineman Isaiah Mack.

"(GM) Jon (Robinson) and I talked, and he's a player he and I felt like could help us, has played DB, has been disruptive, has been an effective blitzer, and has done some things," Vrabel said of King. "We'll see where he's at when he gets here. He's going to be away from the building for a while, going through protocols. We won't know much until much later in the week. Everything that we've heard is he's a player that loves football, is competitive, and he's played a number of different spots."

In a video conference call on Monday, Vrabel acknowledged King has played the majority of his career in the slot, "and by all accounts, that's where he would start out."

Vrabel said there's a chance King could be available for Sunday's

DESMOND KING II

game vs the Bears, but he indicated some testing and travel protocols are on the horizon. Vrabel said he believes Saturday is the earliest King could be with the Titans.

"I would assume he will be involved in Zoom meetings for most of the week," Vrabel said.

As a college player at Iowa (2013-16), he was a four-year starter and earned the Jim Thorpe Award, which is given to the nation's best defensive back. He also earned Iowa's award for MVP on defense and the special teams award. For his college career, King recorded 14 interceptions, including eight in his and iunior season. three interceptions returned touchdown. He also posted a career punt return average of 11.2 yards.

DESMOND KING II

TITANS IMPRESSED THAT NEW ACQUISITION DESMOND KING HAS BEEN SUCH A QUICK STUDY

BY PAUL SKRBINA THE TENNESSEAN NOVEMBER 18, 2020

Desmond King spent most of the first week with his new employer working via Zoom.

The practice has become commonplace for many people in the workplace because of the COVID-19 pandemic. But for King, an All-Pro free safety in 2018, not actually being at practice after he was acquired by the Titans on Nov. 2 from the Chargers presented a challenge.

King met with co-workers digitally by day and studied his new playbook by night from a hotel room as he followed COVID protocols.

"When I was in the hotel, me and this chair became best friends and that's where I've been sitting at literally for the past week," King said after the trade. "I just put my head in the playbook. I knew I had a short week of getting this down and not letting it be a distraction. I used that as motivation to know that I have to get it down to go out there and play and have my teammates trust me when I'm out there."

He showed his work almost immediately when he recovered a fumble and galloped 63 yards for his first career defensive touchdown during a 24-17 victory against the Bears in his first game with the Titans, after zero practices.

His progress since has left his peers and coaches impressed.

"Credit to Des," secondary coach Anthony Midget said Tuesday. "We kind of put a lot on him early and he handled it. Certain situations you're protecting him from, but the more he's been here the more we've added to his plate."

King has been eager to show off his appetite. He was acquired to help bolster a struggling secondary that has been without injured Adoree Jackson. His arrival came in wake of a slew of departures as the Titans attempted to address many issues.

He started again during last week's loss to the Colts, contributing five tackles. He has been on the field for 102 snaps in his first two games, or nearly 70% of the time.

He'll likely play a lot of snaps again Sunday (Noon, CBS) when the Titans (6-3) face the Ravens (6-3).

But not before he spends a lot more time studying. Only now he can do it in person with his still-new teammates, without the hotel chair.

"He's been meeting extra, the vets have been helping him out," Midget said. "He's done a great job ... putting his head down and taking the coaching and learning. ... I've been pleased with the guys the way they've helped him out and pleased with him the way he's picked up the system."

HAROLD LANDRY'S SECRET WEAPON IN BREAKOUT SEASON FOR TITANS? CONFIDENCE

BY TURRON DAVENPORT ESPN.COM DECEMBER 6, 2019

NASHVILLE, Tenn. -- Entering his second NFL season, Harold Landry had a goal: Be disruptive, making as many plays and turnovers as he could.

Through 12 games, the Tennessee Titans outside linebacker has done just that, leading the team with nine sacks to go with an interception and a forced fumble.

Landry is delivering for a team desperately in need of an impact player off the edge. The secret sauce for Landry's success might simply be a heightened level of confidence.

"This year, I am just cutting it loose and going out there playing as fast as I can," Landry said. "I am much more relaxed, flying off the ball, and it's much more reactionary."

Defensive coordinator Dean Pees sees the confidence growing in Landry, too.

"Half the battle in any football player is once the guy is playing with confidence, they start playing faster. ... They feel much more comfortable, and they're not thinking as much," Pees said. "They are just playing. That's exactly where [Landry] is. The more he gets sacks and things like that, the more confident he becomes."

With one more sack, Landry will be the first Titans player to reach double digits since Brian Orakpo had 10.5 in 2016. Landry has had at least one sack in eight games this season and has registered a sack in five consecutive games, the second-longest streak this season, according to ESPN Stats & Information.

Landry's pass-rushing production isn't showing up just in sacks. His 18 quarterback pressures on third down

HAROLD LANDRY III

are the second-most in the NFL. Only the Los Angeles Chargers' Joey Bosa (21) has more. One of Landry's pressures against the Colts forced Jacoby Brissett to make a careless throw that was intercepted by safety Kevin Byard. That set up Ryan Succop's game-tying 31-yard field goal.

How did Landry get so confident? The 6-foot-2, 252-pounder worked on adding pass-rushing moves during the offseason. He spent time watching film of pass-rushers such as Dee Ford, Khalil Mack and Von Miller and put hours in at the weight room with teammate DaQuan Jones so he could add more muscle. The greater strength, combined with the new pass-rush moves, have led to Landry's growing belief that he can whip the man across from him.

Outside linebackers coach Shane Bowen credited Landry for learning to tweak his attack during the game as he experiences how offensive linemen are trying to block him. Bowen is up in the booth during game day, but they discuss adjustments throughout the game. The different moves and techniques that Bowen, defensive assistant Ryan Crow and head coach Mike Vrabel are teaching Landry in practice are starting to surface on game day.

"The biggest thing with him is his confidence going into the game right now," Bowen said. "I think any time you're dealing with a young guy, it takes time for that stuff to carry over. When the lights come on, you start looking around, and your focus might go away from some of that stuff. He's locking in ... everything is slowing down for him now, so he can focus on doing those little things that we talk about when we're on the practice field."

Landry is taking it to a new level this year by studying what is working against opposing offensive linemen and replicating it throughout the game. He stopped short of calling it a pass-rushing plan, but he said he caters his attack to different linemen.

"When I am preparing for a game and see a guy that's a low-puncher, that's good for a chop," Landry said during training camp. "When I see a high puncher, that's good for a dip so I can get under him. I want to go into a game and be able to use more than one move that I know will work. It might not be the best time to go to a dip and corner on him. I might have to stab him or do something else. Building my overall repertoire of moves helps me go against the tackles or tight ends."

Another area of emphasis was playing better in space. Landry had been more of a "see ball, get ball" player at Boston College, but now he's asked to do more. He said he's getting more comfortable dropping back into coverage, reading plays and doing more of the things that Dean Pees requires players to do in his defense.

Oakland Raiders coach Jon Gruden says Landry is a player who stands out as his team prepares to face the Titans. Although Gruden called Landry a great edge rusher, the concern is not just because of the sacks.

"You have to be careful with him. He can hurt you off the edge. He does a lot. He drops into coverage, has great range. We will know where 58 is," Gruden said of Landry via conference call.

Landry has enjoyed success this season, but he's ready to keep ascending.

"I love making plays and getting hype with the other guys," he said. "That's when it's the most fun: when we are all out there making plays and feeding off each other's energy. It's awesome.

"I feel like there's another level that I can take. I am just trying to finish these last games strong and get into the playoffs, then take it from there."

TITANS OLB HAROLD LANDRY PLANS TO BE A CONSISTENT FORCE IN 2020

BY JIM WYATT TENNESSEE TITANS AUGUST 3, 2020

NASHVILLE – Harold Landry isn't making excuses for his quieter ending to the 2019 season.

The Titans outside linebacker, who led the team in sacks last fall, said he would like to be a consistent force sacking quarterbacks from beginning to the end in 2020, however.

And he has a plan to make it happen.

"I feel tremendous, and I'm ready to go," Landry said. "I feel great, and I am ready to take that next step.

"My goal when I came into the league was to be a better player every single year. I feel like I took a step from year one to year two and now it is time to take a step from year two to year three. I think I'm ready to do that. I have put in a lot of work, and I am excited for this season."

During a video conference call with reporters on Monday, Landry also said he's working to master several pass-rush moves instead of focusing on adding a bunch of new ones.

"I am not necessarily looking to have, like 1,000 moves in my repertoire," Landry said. "I am just looking to have two or three and being able to make those the best rush (moves) possible.

"And another thing is being versatile – being able to rush not just on the edge, but wherever they want me to rush from, depending on the call. That's what I feel like I need to do to take the next step."

Harold Landry Sacks Jameis Winston, Recovers Fumble

Earlier this offseason, Titans outside linebacker coach Shane Bowen took

HAROLD LANDRY III

the blame for Landry's sack totals slowing down at the end of 2019 – he thinks he played too many snaps.

According to Pro Football Reference, Landry played in 85.84 percent of the team's defensive snaps in 2019 – a total of 952 snaps. He played another 25 snaps on special teams.

"He played a lot of plays for us and he did, probably, too much -- that's on me," Bowen said of Landry. "I've got to do a better job of not putting so much on him in terms of play count."

It's all good, said Landry, a secondround pick in the 2018 NFL Draft out of Boston College who led the Titans with nine sacks in 2019, and he added another in the postseason. He finished second on the team with 28 quarterback pressures.

Landry recorded all nine of his regular sacks in the first 12 games, and he went the final four games of December without one. Despite not tallying a sack in the final four games of the regular season, Landry was still around the quarterback – he was credited with eight quarterback pressures in the final four games combined.

Titans OLB Harold Landry Bursts Outside to Sack Bills QB Josh Allen

In the postseason, Landry added a sack of Ravens quarterback Lamar Jackson, and he was credited with eight quarterback pressures in the three postseason games combined despite playing in 98 percent of the team's snaps. Landry played in a whopping 95 of the team's 97 defensive snaps in the team's playoff win at Baltimore.

Landry said he felt like his preparation was the same throughout the season, "but I just had like a cold spurt. You hate to see it, but it happens."

"I hold myself to a high standard, so I feel like whenever he wants me out there, I should be able to perform at a high level," Landry said. "So that's on me. I just need to be able to

perform at my best, full-go, every single play and I think it has more to do with me than (Bowen), but I appreciate him having my back."

Landry said he built a home gym during a house renovation this offseason and spent most of his offseason working in Tennessee.

Landry played in all 19 games, including three postseason contests, in 2019. He finished the year with 89 tackles, and 36 pressures in addition to his sacks, while also tallying five tackles for a loss, a forced fumble and a fumble recovery.

In 2019, Landry became the team's first player with a four-game sack streak since 2016, when outside linebackers Brian Orakpo (five games) and Derrick Morgan (four) each accomplished the feat. Landry ended up with a five-game sack streak.

"I want to be a player, that when I go out on the field, all of my boys I am out there with, they can count on me," Landry said. "I want to make impactful plays, and just cut it loose and be relentless every single snap."

DAVID LONG JR.

PACKING A PUNCH: TITANS LB DAVID LONG JR. HEADS INTO SECOND SEASON WITH ADDED CONFIDENCE

BY JIM WYATT TENNESSEE TITANS AUGUST 16, 2020

NASHVILLE – David Long Jr. paid his dues during his rookie season with the Titans, doing the dirty work on special teams while waiting for his turn to take on a bigger role on defense.

When the opportunity came, Long, the son of a former professional heavyweight boxer, came out swinging.

Long started at inside linebacker in the team's playoff win at Baltimore, and he played well. It helped cap off a year Long finished in fine fashion.

Looking back, Long said the experience gave him added confidence heading into Year 2 in Tennessee. Long played 54 total snaps against Baltimore.

"It helped it a lot," Long said after Sunday's practice. "I just know as much time I got to be out there, to see how the game goes and as far as how I play with my teammates and communication, as long as I was in there and feeling it, I felt like as the season went on, it got better. At the end, I feel like with opportunities presented, I made the best of those. Coming into year two, I just know what to work on and with a new (inside linebackers) coach, Jim (Haslett), that's my guy. I've been learning a lot from him to take my game to the next level."

A sixth-round pick of the Titans in the 2019 NFL Draft out of West Virginia, Long tallied eight tackles, including two tackles for a loss, in 14 games during the regular season in 2019.

While filling in for an injured Jayon Brown against the Ravens, Long racked up eight stops, including five solos. In the team's three playoff games, Long had 16 stops and two tackles for a loss, which came in the AFC Championship Game at Kansas City.

Long will provide depth and competition behind starting inside linebackers Rashaan Evans and Brown in 2020, and he'll also have a chance to work in certain packages on the defense, along a role on special teams.

Evans, for one, has been impressed by Long, a 5-foot-11, 227-pounder who amassed 252 tackles, 14 sacks and 40 tackles for a loss at West Virginia. Long's father, David Long Sr., by the way, went 12-5-2 as a heavyweight boxer and he once fought future world champ Deontay Wilder.

"I think David Long is one of those guys, you tell him to do something and he's going to do exactly that," Evans said. "I just remember him taking that even bigger step in his game in those playoff games. I saw him really grow in a matter of a game. How he came from the regular season to the playoffs when Jayon got hurt, I saw him take a totally different step in his game. Just for me, seeing that, I know that he can be as good as he wants to be.

"What I've learned, too, in the NFL you don't have to be the biggest and strongest guv in the NFL to be able to be successful. If you understand the game, if you know where things are going, if you know when things are going to happen, you can be up there with those elites. He's a guy that's very intellectual to be able to understand some of the things that we're throwing at him during the season, because it was a lot of stuff, definitely a lot of stuff. For him to be able to do that on a big stage the way he did it, for me, I'm proud, I never had that situation where I was a rookie where you go into the playoffs and it's a totally different type of atmosphere. It's a totally different level of intensity. He held his own for a fact."

Haslett, a veteran coach who is in his first year with the Titans, has already been impressed by his pupil "I think David is a good football player," Haslett said. "He did a good job when he played, he's very instinctive, he's got short-area quickness. There's some things that he can get better at. I think we can improve everybody in certain areas."

Long spent most the offseason in Nashville, working on his game, his conditioning, and his diet.

He's eating fewer carbs, and after working with some of his teammates, he believes he's much better prepared mentally and physically at the start of his second NFL camp.

When he watched tape, he found areas he wanted to improve, from being better in coverage to just developing a better understanding of the defense.

"I feel like a lot of the stuff I was doing out there (last year) was just kind of second nature, see ball, get ball," he said. "But as far as now, I just want to put a lot of stuff together and just be way better than I was last year."

Long plans to keep watching teammates Evans and Brown.

And when he gets opportunities again in 2020, he wants to take advantage of them once again.

Along the way, Long said the inside backers are also looking out for one another.

"Of course, Rashaan and JB (Jayon Brown) are a lot more vocal," Long said. "I try to get (help others) in there, but I'm still learning myself. I feel like (Rashaan and Jayon) have done a nice job of getting rookies adjusted. Nick (Dzubnar) comes here, he's been in the game a long time, so he can get his one, two here and there, so I feel like everybody's doing a great job just coaching up each other. Not only worried about ourselves, but also making sure the guy next to us is getting better every day, too."

TITANS ROOKIE 'BIG MURCH' FOUND HIS NFL RECIPE IN THE FAMILY RESTAURANT

BY JOE REXRODE THE ATHLETIC MAY 14, 2020

Editor's note: This is the fourth in a six-part series on the Tennessee Titans' 2020 NFL Draft picks. Stories on Isaiah Wilson, Kristian Fulton and Darrynton Evans were published earlier this week.

Farrell and Larrell could have been Milton and Hilton. Milton and Glenda Murchison were having twin boys, bringing them to a final tally of five children, and the one thing Glenda knew was that she wanted their names to rhyme.

The firstborn would be Milton Jr. That was a lock.

"I would have been tickled to death if Farrell was named Milton Jr.," Milton said of the child born 15 minutes earlier than his brother on April 24, 1997, in Elizabethtown, N.C. "I just wasn't too fond of the Hilton part."

Really, imagine the Tennessee Titans drafting a guy named Hilton. "Hilton Murchison" sounds more like an insurance adjuster than a defensive lineman. Luckily, a neighbor came through with a suggestion. Farrell and Larrell it would be. They arrived. Twenty-three years and one day later, tension turned to elation in the Murchison household when a call came to Larrell's phone.

"Big Murch!" Titans GM Jon Robinson said to Larrell, a 6-foot-3, 297-pound defensive tackle whose tremendous senior season at NC State helped convince Robinson to draft him in the fifth round.

That was part of it, anyway. The Titans have been consistently solid on the field in four years with Robinson at the helm, with consistently solid people. There's a connection. Talent rules in the NFL.

LARRELL MURCHISON

Everyone talks about character. Some manage to find it and supply their locker rooms with it. The locker room in Nashville needs replenishing with Logan Ryan, Jurrell Casey, Delanie Walker, Wesley Woodyard and Jack Conklin moving on.

As Robinson and coach Mike Vrabel talked about Larrell's football attributes — length, power, hips and so on — little things that break ties between prospects snuck out. Robinson mentioned a "great conversation" on FaceTime with Larrell and that "Big T," also known as defensive line coach Terrell Williams, had "spent a lot of time with him."

There's only so much two people can talk about when it comes to gaps, stunts and twists.

"The longer the process went out," Vrabel said, "the more we all started to like Larrell and his willingness to learn our defense and build a relationship."

Here is Larrell's football profile: Seven sacks and 12 tackles for loss as a senior, 29 reps on the bench, a 5.05 in the 40, a 79 and 3/8-inch wingspan and a week full of impressive drilling before the Senior Bowl.

Here is Larrell's character profile: Lumber, macaroni, cancer, junior college, recruiting promises broken and team captain status as an NC State senior — a rarity for juco transfers.

"He's a country boy, one of those guys who doesn't need a whole lot and appreciates everything he gets," NC State director of strength and conditioning Dantonio "Thunder" Barnette said of Larrell. "His parents just did a phenomenal job of raising him the right way, and he's a guy who gives you an opportunity to say to your team, 'Hey, guys, if you put the work in, look what can happen for you."

It goes back to the room Larrell was sitting in at his parents' house in Elizabethtown (population: 3,800)

when he got the call from Robinson. The entire Murchison family is close, but the four who have reunited as housemates during the COVID-19 pandemic share the achievement of Glenda's Just Desserts and Lunch Counter as well. Glenda's dream of a soul food restaurant, with a rotating menu featuring porked chops and chicken, seafood on Fridays and desserts made fresh and selling out every day, came true when the twins were in eighth grade.

She was a hospital administrator before jumping into the restaurant full time. Milton has been a saw filer at a lumber mill for 31 years, and he has supplemented that with a lawncare business for the past 15 years. Helping Glenda get the restaurant going became job No. 3, and Farrell and Larrell were put to work. That included Saturday mornings after starring the night before for East Bladen High. They'd sweep, clean and cook — the things they had clearance to cook, at least.

"My go-to favorite thing on the menu is her mac and cheese — that's No. 1," Farrell said. "The cheese, there's some secret formula she's got, some Krabby Patty formula. She won't even teach it to me."

Said Glenda: "I'd tell him and then I'd have to kill him."

The twins have their secrets, too. As twins tend to do, they developed a language only they can understand. They claim to have used it to set up a surprise party for Glenda once, though she insists she was on to them. They made up their own words, like "thrax" for "extreme swagger." As in, per Farrell: "Odell Beckham Jr., he's got that thrax."

They are fraternal twins, not identical, and a difference in personality was apparent early as well.

"Larrell has always been quiet," Glenda said. "Farrell, the opposite. I used to call him 'Mouth Almighty' and 'Tongue Everlasting.' There's no such thing as a stranger to him. I

LARRELL MURCHISON

told him, 'With that mouth, you need to go to college and become a lawyer.' Larrell, he'd come into a room and say hello and wouldn't say another word if you didn't talk to him. But he's become more of a conversationalist."

(Interviews with the Murchisons confirm this verbosity profile — Farrell came in at 1,168 words, Milton at 928, Glenda at 907 and Larrell at 698).

Football became and continues to be an expression outlet for Larrell.

"I love it because, shoot, it's opened so many doors for me to meet people," Larrell said. "I can be aggressive; everything in the outside world can be put aside because I'm playing football and I can be locked in. And football allows me to bring people together. Even in my hometown, people who wouldn't normally talk to each other talk all the time because of football."

In the early days, true to their personalities, Farrell was much better than Larrell. He was bigger, too. Farrell was "Big Murch" and Larrell was "Little Murch" back then.

Here's a re-creation of a conversation that took place more than once in the early 21st century around the Murchison home:

Larrell: "Mama, everybody keeps picking Farrell before they pick me."

Glenda: "Just wait until you get to high school; you'll pass him."

Farrell: "Don't say that."

Glenda (quietly to Farrell): "I'm just saying that to make him feel better."

But it was true. Larrell came back from a Junior ROTC camp before the twins were juniors and had spurted past Farrell. He played at about 6-foot-2, 250 pounds that season, a defensive end and crushing fullback who cleared the way for a 6-foot-0, 215-pound

Farrell to roll up big yardage on the ground. They were resolved to play college ball together at nearby Winston-Salem State, but Larrell's standardized test score didn't make the cut. So Farrell decided to go with him to Louisburg College, two hours north, to play junior college ball and grow together into major-college prospects.

Farrell was the team's offensive player of the year as a freshman, rushing for 691 yards in eight games. Larrell made big gains in two years, to the point that Texas, Ole Miss and Georgia flew in him and his family for visits after a junior college All-America season in 2016. He thought he was signing with Georgia. But then the scholarship disappeared. He had quietly loved what NC State was offering him all along. And NC State was interested in both of the twins. But the scholarship for Farrell didn't materialize. He had a chance for a full ride at his original choice, WSSU, and he took it. In the fall of 2017, for the first time in the twins' lives, they were separated.

The Rams put Farrell right to work, and he rushed for 542 yards. The Wolfpack put Larrell in the lab. He needed a redshirt season to excel at the Power 5 level. And this program, which would see four defensive linemen selected in the 2018 NFL Draft — including No. 5 overall pick Bradley Chubb — knows something about developing them. Murchison packed on about 30 pounds to get into the 290s and focused on working inside.

"I'll stand on a table and tell you this is one of the hardest-working kids we've had in our program," Barnette said of Larrell. "As a player, he reminds me of (L.A. Chargers defensive tackle) Justin Jones a lot. He got so good at using his hands, it almost looks like he's doing karate out there. That's the player he reminds me of, but he has that Bradley Chubb work ethic."

Larrell was ready to make a difference on the field as the 2018 season approached. And then football's importance receded.

Farrell had gone to the doctor twice for a lump in his testicles and was first told it was a pulled muscle and then epididymitis. Glenda was with him after a third visit in July 2018 that included an ultrasound, and she broke down when they were told Farrell had Stage 2 testicular cancer.

The good news was it was discovered relatively early and has a high recovery rate. The scary news was this type of cancer can spread quickly. After surgery, Farrell would need extensive chemotherapy at Duke Cancer Center, five days a week until the end of October. Farrell's fight for survival would coincide with Larrell's major-college football arrival.

"I kind of underestimated how hard it would be," Farrell said of the loss of appetite and sense of smell, the exhaustion, the spinning room when he tried to sleep and the nausea that resulted in an extended vomiting episode when he finally came home for good from treatment.

"Farrell doesn't have bad moments, you know?" Milton said. "But he wouldn't eat. He and his mother fought about it every day, and one day she got the belt out and said, 'I'm gonna whip you if you don't eat."

"It was draining," Larrell said. "I called him every day, but a lot of times he just didn't have the energy to talk. And then he'd get his energy back by the end of a weekend and have to go back in for another treatment."

Larrell's performance on the field helped. He was a breakout performer for NC State, named defensive lineman of the year and most improved player. Glenda remembers the real-time improvement in Farrell's spirits as he sat up in his bed and watched Larrell wreck Virginia with three sacks in a Wolfpack win. It was similar to Larrell's reaction in the stands the following fall as Farrell - cancer gone, scans clean, weight back on and football pads too rushed for 109 yards against UNC Pembroke.

LARRELL MURCHISON

"It was a great year," Farrell said of the final college season for both. "We'd basically try to outdo each other. I'd tell him how many sacks I need in this game, and he'd tell me how many yards he needs. And just to see how he played and the opportunity he has now — honestly, Larrell is living proof of trusting the process. He did everything by the book, and look at him. Honest to God, he's my hero."

Funny, Larrell said the same thing about Farrell. They shared top billing as grand marshals of the Elizabethtown Christmas parade. And now they're getting one more extended, unexpected dose of living under the same roof during the COVID-19 pandemic. Glenda is home, too, having closed the restaurant until it is safe to open it again. She decided not to keep it open for takeout purposes, though she's had many requests to make cakes and sell them out of her home.

"I'm busy enough cooking for these two — eating me out of house and home," she said.

Farrell is still holding out hope for some kind of NFL tryout after rushing for 635 yards as a senior. If not, he's thinking about breaking into coaching and might have an opportunity at Louisburg. He's also thought about extending the family restaurant empire someday and opening a barbecue place. "Little Murch" has the edge on "Big Murch" there. Farrell recently tried again to get Glenda to give up the mac and cheese recipe.

"I'll just make you some," she said. "How about that?"

TE MYCOLE PRUITT PROVIDES VALUABLE VERSATILITY FOR THE TITANS

BY JIM WYATT TENNESSEE TITANS SEPTEMBER 4, 2020

NASHVILLE – When former Titans tight end Delanie Walker went down with a gruesome ankle injury in the season opener at Miami in 2018, the impact was felt all the way in Houston.

Walker's injury resulted in an address change for another tight end, MyCole Pruitt. Because the day after Walker's season-ending injury, the Titans signed Pruitt off of Houston's practice squad.

And ever since, Pruitt has made the most of the opportunity in Tennessee.

Pruitt, who is headed into his fifth NFL season, has carved out a nice role for himself with the Titans. After signing a contract extension with the Titans this offseason, Pruitt is expected to provide versatility for the team again during the 2020 season alongside fellow tight ends Jonnu Smith and Anthony Firkser.

"I feel like this is a great fit for me, ever since the first day I came in it was a family atmosphere. I felt welcome, I felt like I could carve out a role and I have done that," Pruitt said. "I want to just get better at that as we go into this year.

"In the NFL it is all about finding the right situation, and I feel like I found that here. There's a lot of things that were able to line up for me, and when I came here, I had to find that niche and carve that niche and get better at that. I pride myself in being versatile and being able to do many different things, and whatever I am called upon to do I am going to execute that to the best of my ability."

A 6-foot-2, 245-pounder, Pruitt played in all 19 games, with 11 starts, for the Titans in 2019,

MyCOLE PRUITT

including the team's three playoff contests. During the regular season, Pruitt caught just six passes for 90 yards and a touchdown, but he was a big contributor in the running game as a blocker.

Proof of that can be found in a photo taken the day running back Derrick Henry clinched the NFL's single-season rushing mark for the 2019 season in Houston, Pruitt's old stomping grounds.

"MyCole has a level of versatility, he's one of those players that we talk about that plays more than one position," Titans coach Mike Vrabel said of Pruitt. "He plays on the line as a tight end, he plays off, we've had him in the backfield, he helps us on special teams, and so, to be able to do that, that fills a lot of jobs and he's got a good understanding of what we're asking him to do on offense and on first and second-down offense."

Drafted in the fifth-round of the 2015 NFL Draft by the Vikings, Pruitt played in 16 games in Minnesota during his rookie season. In 2016, after being waived by Minnesota late in the season and signed back to the team's practice squad, the Bears came calling, and signed him to their 53-man roster.

Pruitt was waived by the Bears at the start of the 2017 season, and he then joined the Bills for a short stint. Then it was on to Houston, and eventually Tennessee.

Pruitt, who has 27 catches for 294 yards and two touchdowns during his career, said it meant a lot to him to be re-signed by the Titans this offseason.

"It just shows that hard work doesn't go unnoticed around here," he said. "Coach Vrabel always says: 'We're going to treat you how you treat your team', and I felt like that extension shows that is a fact, and that's something we do around here, and that's something we believe in around here."

Now Pruitt is ready to go out and do what's asked of him in 2020.

He's excited about the team, and the group of tight ends around him, led by tight ends coach Todd Downing.

"We try to teach our mentality out there (on the practice field every day): We believe that we should be the best run-blocking group out there, as well as the best passcatching tight end group out there. We pride ourselves in our versatility and being able to do it all on the field," Pruitt said.

"(As a group), we are very versatile, and we can get things done."

CANCER SURVIVOR DAVID QUESSENBERRY MAKES TOUCHDOWN CATCH FOR TITANS

BY JIM WYATT TITANS ONLINE SEPTEMBER 15, 2019

NASHVILLE – Titans tackle David Quessenberry beat cancer.

So, getting open and catching an NFL touchdown pass on Sunday was a piece of cake.

"It was a simple route --- any of the offensive linemen on this team could have caught that ball," Quessenberry said after his memorable play. "I just happened to be the guy who had his number called on that play and was able to come down with it. All I was thinking was, 'Don't drop it."

Quessenberry didn't drop it – he caught a one-yard touchdown pass thrown by quarterback Marcus Mariota in the team's 19-17 loss to the Colts on Sunday.

What made the play so unique: Quessenberry is a 6-foot-5, 310-pound offensive tackle who hadn't caught a pass since high school. He was lined up in the team's jumbo package on the play, making him a tight end, and eligible to catch it.

What made it so special: Quessenberry was diagnosed with non-Hodgkin's lymphoma in June 2014 while with the Texans. His cancer went into remission after he completed radiation treatment in February 2015, and he completed his full treatment in April 2017, and returned to practice with the Texans.

Quessenberry joined the Titans last year, and he made the team's 53-man roster this season.

"I have been through a lot, and it has been a long journey to get here," Quessenberry said. "Even with all of that, to go out there and score a touchdown, it is crazy. That was amazing. It was epic."

DAVID QUESSENBERRY

After making the catch, Quessenberry was swarmed by teammates.

Quarterback Marcus Mariota jumped into his arms as he held the ball above his head.

"The ups and the downs and the rollercoaster that he has been a part of," Mariota said of Quessenberry. "It was a pretty cool moment for him, and hopefully something he'll remember and cherish for the rest of his life."

Titans coach Mike Vrabel was disappointed with the loss.

But he was happy for Quessenberry. Vrabel was defensive coordinator with the Texans when Quessenberry was in Houston.

"We'd like to have it help us win the game," Vrabel said. "Dave is a valued member of this football team who can play multiple positions. He cares about the team. Every single day he's into it on the sideline during the game. He executed the play and we were able to find him."

After the game, Quessenberry said the Titans worked on the play in practice several times.

But in practice, Mariota never threw him the ball.

On Sunday, he found himself open – and he caught it.

"I guess he just trusted me," Quessenberry said with a smile. "But I don't think I am switching positions any time soon. I enjoy being an o-lineman too much. But if my number gets called and they need me to play jumbo tight end, I am happy to do it."

QUESSENBERRY HITS CAREER PEAK WITH FIRST NFL START

BY MIKE HOGAN SPORTS ILLUSTRATED NOVEMBER 29, 2020

He found out while watching film at some point last week. The first family member he broke the news to was his wife because she, he said, has been around for all of his "hard days."

Presumably not long after the Tennessee Titans placed offensive tackle Ty Sambrailo on injured reserve, David Quessenberry knew that he would have a chance to do something he hadn't done at any point of his NFL career: start a game.

Even after he helped the Titans dominate the Colts 45-26, it was hard for the veteran offensive lineman to aptly describe the experience.

"It's hard to put into words. It really is. It's very special for me. It's something I have been working for for a long time," he said. "It's been a huge mountain to climb ... a lot of peaks and valleys along the way. Just going out there and being able to help my team win and play football with these guys is really cool."

Quessenberry helped the Titans rush for 229 yards and four touchdowns in the victory on Sunday. Derrick Henry accounted for 178 yards and three touchdowns. Quarterback Ryan Tannehill was sacked once and had plenty of time to throw all day in his 221-yard, one-touchdown effort.

All of this comes one week after Quessenberry played 18 offensive snaps in replacement of Sambrailo in an overtime victory against the Baltimore Ravens. Quessenberry has now appeared in seven games this season.

"You know, when you're not a starter, you might be on practice

DAVID QUESSENBERRY

squad, wherever you may be in this league – it's a crazy league," he said. "I just held onto the belief that given the opportunity, I could step in and execute my job, do my assignment and, you know, help this team win and that opportunity came today. I am just proud to be able to go out there and do my job."

Quessenberry is not your typical underdog story. His journey to this moment has included plenty of hardship and grit and a bout with cancer

The challenges started before college. With no scholarship offers out of high school Quessenberry walked on at San Jose State University. He redshirted his freshman year in 2008 and then went on to play in 50 games with 38 starts for the Spartans. He earned an athletic scholarship in 2010 and was a team captain as a senior (2012). The Houston Texans drafted him in the sixth round of the 2013 NFL Draft.

And that's when life threw him a pair of more devastating curveballs.

Quessenberry missed all of his rookie season after suffering a season-ending foot injury in September 2013. It only got more challenging when he felt fatigue and developed a dry, persistent cough in summer 2014. A biopsy revealed that Quessenberry had non-Hodgkin's lymphoma, a form of cancer that originates in the lymphatic system, the body's disease-fighting network. The Texans placed him on the non-football illness and he missed the next three seasons.

After completing his cancer treatment, Quessenberry returned to the Texans roster in the fall of 2017. He spent the better part of that season on Houston's practice squad, but made his NFL debut in Week 15 against Pittsburgh and appeared in the Teaxans' Week 16 game against the Colts.

The Titans added Quessenberry to the practice squad in September 2018, shortly after the Texans released him. He spent the entire season on the practice squad and stayed on it until the beginning of the 2019 season. He went on to appear in four games.

Among the highlights, in a 19-17 loss to the Colts in Week 2 of last season, the 6-foot-5, 310-pounder caught a one-yard touchdown pass from Marcus Mariota. While that was special, his most recent milestone against the Colts was even more so.

"The touchdown was great, man," he said. "The touchdown really was, but give me a great team win any day of the week. Just a beautiful rushing attack led to a dominant win. I'll take that, take that every day of the week."

And in a time of thanksgiving, Quessenberry couldn't be more grateful for Titans coach Mike Vrabel giving him an opportunity he has longed for.

"I'm grateful for the type of man he [Vrabel] is, for his belief in me, giving me the nod this week. He's a really, really special coach and I'm just proud to be able to play for him and play with these guys and it really does mean a lot to me," he said. "It's been a long time coming and finally got the opportunity, the nod and I want to make him proud and my teammates proud. I knew that I could do it if he gave me that opportunity and it felt good."

KALIF RAYMOND

TENNESSEE TITANS:
KALIF RAYMOND'S
JOURNEY TO THE NFL
CENTERED ON
UNCERTAINTY,
THRIFTINESS AND
OVERCOMING THE ODDS

BY LUKE WORSHAM ATOZSPORTS.COM DECEMBER 5, 2019

NASHVILLE, Tenn. — To call Tennessee Titans receiver Kalif Raymond's journey to the NFL "off-schedule" would be somewhat inaccurate. A truer claim would be that, in his journey, there wasn't much of a schedule at all.

"It was hard," Raymond recalled of his long, winding path to the NFL. "You were kind of going in there thinking, 'I'm just going to do whatever I can to get a shot.' There were no steps, there was no process."

Over the last month, Raymond has become a key contributor for the Titans. He is now their primary kickoff returner, and his 40-yard receiving touchdown in the fourth quarter on Sunday iced a crucial win for the Titans against the Colts.

The path to Raymond getting where he is now was filled with plenty of uncertainty, a bit of thriftiness, loads of diligence and constantly overcoming the odds.

PREP DAYS IN ATLANTA

For high school, Raymond attended the academically rigorous Greater Atlanta Christian School where he caught just 30 passes for 511 yards over his career.

Following a serious injury toward the end of his senior year, it seemed to Raymond and his family—he and his seven siblings remain very close to this day—that collegiate athletics would not be a legitimate possibility.

But Raymond did something that, probably, very few players currently in the NFL did to get a college scholarship offer. Raymond began sending cold emails to various schools that had football programs but were mostly known for academics.

"It was a long process," he said. "I broke my ankle my senior year of high school right before the end of the season. I had to send out emails to a bunch of schools for me to get an opportunity."

Only three schools responded to Raymond's emails with interest in the tiny speedster: Georgetown University, Lehigh University and College of the Holy Cross. Raymond settled on the latter.

TO HOLY CROSS

At Holy Cross, Kalif Raymond was a dual-sport athlete, playing football and running track. In football, he established a reputation as a do-it-all player, returning punts and kickoffs in addition to playing receiver.

When Raymond's college career came to an end, his future was unclear. He was not invited to the NFL Scouting Combine, and Holy Cross had never put on a Pro Day to showcase its graduating players to pro scouts.

Still, Raymond knew he wanted to play in the NFL.

"I think I just told myself, 'look, I know I want to play in the NFL," Raymond said. "I don't know how it's going to happen, I don't know how to make it happen, but if I get a shot, be as prepared as possible."

To make himself "as prepared as possible," Raymond started by securing a spot at another school's Pro Day. He was allowed to participate in drills at Harvard University, which is roughly an hour's drive east from Holy Cross.

"THERE WASN'T ANYONE TO CALL."

But when that opportunity was lined up for Raymond, another obstacle arose. He got confused about the time at which the drills were set to begin, leading to him nearly being late. The biggest factor behind that gaffe was Raymond's, and Holy Cross's, general lack of knowledge on the pre-draft process.

There was no real roadmap for Raymond to follow.

"There wasn't anyone to call at Holy Cross and ask, 'hey, what's this going to be like?" Raymond said. "I got the times wrong so I ended up getting there just before it started, and I was third in all the lineups. Everything was just so new at the time."

Raymond was relatively successful at Harvard's Pro Day, running an impressive 4.34-second 40-yard dash. He failed, however, to catch the eyes of any of the NFL scouts who were in attendance.

BUMPY START IN THE PROS

As a result, Raymond was not selected in the 2016 NFL Draft. When the draft ended, only two teams were interested in Raymond, at all, as an undrafted free agent: Arizona and Denver.

Thanks to an impressive phone call with then-special teams coordinator Joe DeCamillis, Raymond chose the Broncos.

"We had a lengthy conversation," Raymond said. "He was very truthful, very honest with me. Hearing his voice, hearing him talk to me, I knew that was where I wanted to go."

Raymond's career in the NFL began exactly how one would expect the career of an undrafted and mostly unsought after Holy Cross-alumnus to start: being cut several times.

The Broncos waived Raymond as a part of their final cuts during the last week of the 2016 preseason. He then spent most of the season on Denver's practice squad before being called up to the team's active roster for a few games in December.

After being waived again by the Broncos during final cuts in 2017, Raymond found a temporary home with the Jets, who waived him from their active roster and, subsequently, their practice squad by the end of September.

Since that 2016 phone call with DeCamillis, Raymond has been waived a total of nine times by four different teams.

The Titans are one of them. After Raymond initially made their 53-man roster after 2019 Training Camp, the Titans waived him after just one game and added him to the practice squad.

CARVING OUT A ROLE WITH THE TITANS

It was on the Titans' practice squad, as a member of the scout team, that Raymond began to carve out a role for himself, a first for him in the NFL.

Often in early-season practices, Raymond switched out his number 14 for the jersey number of a receiver the Titans' secondary was getting set to face. In Week One, he played the role of the Browns' Odell Beckham, Jr. Week Two saw Raymond portraying T.Y. Hilton of the Colts.

It was a job that Raymond enjoyed and one that he took seriously.

"It's a good feeling if you go out there and give the defense a good look as that player, and then they go and shut him down during the week," Raymond said. "It means I did my job."

Members of the Titans' secondary, one of the NFL's most productive units in 2019, knew they were seeing something special in their early-season practice matchups against Raymond.

"When I went out there, I would tell him to go 100%, even if it was a walkthrough," corner Adoree' Jackson said.

KALIF RAYMOND

"Give me some releases, give me something.' I appreciated that level of competition from him. He was out there going hard as he battled us."

"From a veteran guy, he has my utmost respect because I see how he works day in and day out," corner Logan Ryan said.

"I want him to do well. He's tough to cover, let me tell you that. I think people are starting to see that."

BACK TO THE ACTIVE ROSTER

Raymond's role with the Titans switched, again, just one day ahead of the team's Week Eight matchup with Tampa Bay when the Titans elevated him from the practice squad to the active roster.

Darius Jennings, the Titans' kickoff returner for the first seven games of 2019, was struggling to make things happen in the return game. So, the team waived him and gave Raymond a shot.

To no one's surprise, he took full advantage of the opportunity.

Since returning to the active roster, Raymond has produced numerous chunk gains on kickoff returns, becoming an integral part of an extremely effective Titans specialteams unit.

"He's taken full responsibility for that kick returning job, and he's done a great job gaining yards and making the right calls," said safety Dane Cruikshank, another key special teams player for the Titans.

Raymond's biggest contribution to the Titans since coming back to the active roster, however, came in the fourth quarter of the team's Week 13 win over the Colts.

The Titans offense faced a thirdand-6 with a 24-17 lead and 3:11 left in the game. Instead of opting to run the ball with star tailback Derrick Henry to keep the clock moving, the team put its trust into Raymond's hands. QB Ryan Tannehill faked a give outside to Henry, stepped up into the pocket and fired a shot downfield for Raymond, who tracked the ball over his shoulder and dove into the end zone for a game-clinching, 40-yard touchdown.

It was the first receiving touchdown of Raymond's four-year NFL career.

WHAT'S NEXT FOR KALIF RAYMOND?

Raymond's football career continues to defy odds and convention. The 5-8 receiver from a Catholic college with just over 3,000 students has managed to solidify a key role on an NFL team with more-than-realistic hopes of winning its division.

The only rhyme or reason behind Raymond getting to the point he's currently at has been a refusal to give up or quit.

"It doesn't matter where you went to college, it doesn't matter how you got here, it matters what you do when you're here," said head coach Mike Vrabel, who called Raymond's game-winner against the Colts offensive coordinator Arthur Smith's "best call" of the season.

"Kalif has taken advantage of every opportunity. When he comes in, he's prepared. He studies. He has a great attitude, he's tough. I'm happy for him."

In the midst of his recent success, Kalif Raymond's focus, as it always has, remains on the present.

"One of the mental things I've learned is, 'if you look too far into the future, you lose today.' I try to take advantage of every day, every minute, every hour. That way, if I do well during the day, I won't have to worry about my future."

KALIF RAYMOND

FORMER HOLY CROSS WR KALIF RAYMOND'S MINDFULNESS HELPING HIM EXCEL WITH TITANS

BY JENNIFER TOLAND THE TELEGRAM SEPTEMBER 3, 2020

Tennessee Titans wide receiver Kalif Raymond begins every day the same way he ends it — with 10-20 minutes of meditation.

"Discipline and consistency are part of being professional," Raymond, the former Holy Cross star, said during a phone interview earlier this week. "The goal is for me to (meditate) every day. If there's something I want to work on or being able to let go or staying present, or maybe there's something deep down in my mind that I want to work through, I kind of have a particular intent every time I meditate."

26-year-old Raymond As the upcoming prepares for the feels he has season, he progressed greatly, both physically and mentally, since entering the NFL as undrafted free agent with the Denver Broncos in 2016.

"There are different parts of the game you can always improve on," Raymond said. "As you go from year to year, if there isn't something you're learning from the year before, I don't think you're doing a great job looking at yourself and seeing where you can get better. That's the name of the game — being able to continuously improve your always game. There is something to work on."

After being promoted from the Titans' practice squad to the active roster last Oct. Raymond made nine catches for 170 yards in eight games, and scored his first career touchdown in a win over the Indianapolis Не Colts. also averaged 22.4 yards on 18 kickoff returns. Raymond, who graduated from Holy Cross in 2016, ranks fifth all

time at HC in all-purpose yards and second in kick return yards.

The 5-foot-8, 182-pound speedster emerged as a dependable deep threat for Titans quarterback Ryan Tannehill last season. That first career TD was a 40-yard grab.

In the Titans' upset win over the Baltimore Ravens in the AFC divisional round, Raymond hauled in a 45-yard TD reception and became the first HC graduate to score a touchdown in an NFL playoff game since Bill Osmanski of the Chicago Bears in the 1940 NFL Championship Game.

In this year's training camp, Raymond has worked on becoming a more well-rounded receiver, running more short and intermediate routes, while also continuing to field kickoffs and punts.

"He had some big plays for us last year down the field," Titans coach Mike Vrabel said earlier in camp. "Ryan has confidence in him. I think he's improved his route running. He's not the biggest guy, so he's going to have to run really good routes against press coverage or bigger-type players that may want to get their hands on him or create some contact. I think he understands that, and he's worked really hard."

Raymond is projected as the Titans' No. 4 receiver, but the humble and hardworking Georgia native, who shuttled on and off the practice squads and active rosters of four teams the last four years, is taking nothing for granted.

"I don't feel at liberty to think that way and I don't want to," Raymond said, "because I think at that point you kind of become content, you become stagnant. I'm always pushing. We have guys in the receiver room that you get to see grind and every day we're constantly pushing each other."

Raymond made his NFL debut for the Broncos late in the 2016 season and appeared in four games as a kickoff and punt returner. Denver waived Raymond the next September, and he had stints with the Jets and Giants. He spent a short time on the Titans' practice squad in 2018 before being released and joining the Giants' practice squad for just two days.

On Dec. 24, 2018, Raymond returned to the Titans' practice squad and later signed a reserve/future contract with the team. He began the 2019 season on Tennessee's practice squad and was elevated to the active roster in October.

"Just learning to be a professional," Raymond said, "that's what the whole journey has been about. Learning ways to constantly improve from one practice to the next, from one game to the next. Also, finding the best way to be prepared. That's one of the things that helped me a lot, just being prepared for those moments, for those catches, for those opportunities. That's what gave me my best shot to go and succeed."

Raymond said the mental side of the game is the biggest difference between his rookie year and now. "By far," he said.

"I didn't know how much of an effect it had on you," he added. "You go home, you lift, you train, you run, but being able to work on my composure, my stress level, reading, meditating, staying off my phone, it helps me create a lot of mental and emotional stability. I think that makes a huge difference going into games, not adding extra stress and weight and stuff like that."

Raymond said his former Broncos teammate, wide receiver Bennie Fowler, introduced him to meditation.

"He was the first person I talked to about it," Raymond said. "He was very instrumental. He gave me insight and also a lot of understanding and tools and resources to be able to go forward with that. I'm definitely very appreciative of Bennie for that."

KALIF RAYMOND

Raymond spent the offseason at home in Atlanta with his family, and took some time to let his mind and body heal before beginning at-home workouts. NFL OTAs and minicamps were canceled this year due to the COVID-19 pandemic.

With many protocols in place, Raymond said camp is a little different, "but once you finally get to practice you just go out there and play football."

Raymond played for former coach Tom Gilmore at Holy Cross, but he remains in close contact with the program through current coach Bob Chesney.

"Coach Chesney texts me a lot," Raymond said, "sends me a lot of uplifting messages. He does a very good job of contacting former players."

Gaining comfort in the offense, making some big plays and helping the Titans come within one game of last year's Super Bowl gave Raymond some confidence heading into this season.

"Definitely it has," he said. "When it comes down to constantly improving, you always shift to what you're working toward, but it gives me a lot of confidence knowing the team trusts me and that's what makes me feel the strongest. When I'm at my best, it's knowing that I'm with the team and those guys trust me because I'm going to do everything I can for them. So it's definitely a confidence booster."

The Titans, who signed former Patriots kicker Stephen Gostkowski on Thursday, open the season Sept. 14 at Denver and with high expectations for 2020.

"We have a great group of guys inside the locker room," Raymond said, "high-character guys who all want to fight for each other and I think that's what pushes teams far."

TITANS HOPING FOR EVEN MORE FLASH FROM OLB DERICK ROBERSON IN YEAR TWO

BY JIM WYATT TENNESSEE TITANS JUNE 10, 2020

NASHVILLE – Derick Roberson got a taste of the NFL during his rookie season in 2019, and the Titans got a further peek into his potential.

Despite playing in just three regular season games – and 29 defensive snaps – the undrafted rookie edge rusher got himself noticed.

In the team's Week 16 contest against the Saints, Roberson twice sacked quarterback Drew Brees. In doing so, he became the first Titans rookie with two or more sacks in a game since linebacker Avery Williamson accomplished the feat as a rookie against the Pittsburgh Steelers in 2014.

Roberson, who spent 10 weeks on the practice squad earlier in the year and three more weeks as an inactive on Sundays, followed that up with a sack the following week at Houston.

His final stat line: three sacks in three regular season games. Not bad, huh?

Now the Titans hope they can get even more out of Sam Houston State product moving forward.

"Roby from the gate flashed some ability to rush the passer," Titans outside linebackers coach Shane Bowen said. "I think the main thing with him right now ... (is) consistency, and ultimately just development. Being a first-, second-down player, the run game, some of that type of stuff, taking the next step there has been what's held him back a little bit in terms of that playtime, but he definitely has value on third down in passing situations."

Derick Roberson Sneaks Up on Drew Brees for Huge Third-Down Sack The Titans added veteran Vic Beasley at the position this offseason, while re-signing Kamalei Correa. The team returns its top pass rusher from a year ago in Harold Landry, who led the team with nine sacks. Outside backers D'Andre Walker, Reggie Gilbert will be joined in the competition by Josh Smith and Jordan Williams in training camp.

Roberson, who played in all three of the team's postseason contests, hopes to earn more playing time and opportunities in 2020.

Plenty hinges on his development this offseason, but so far, Bowen has liked what he's seen from afar. Bowen regrets not having the opportunity to work with Roberson more. The Titans continue to work in Zoom meetings instead of on the field in OTAs and minicamps.

Roberson appeared in 32 games with 20 starts over three seasons at Sam Houston State, where he totaled 123 tackles, 23 sacks, eight passes defensed, one interception and seven forced fumbles.

"I think the first, second down stuff in terms of scheme, understanding, and the technique – which he's come a long way," Bowen said. "He really has, and he's bought in, and he's dialed in this offseason.

"That's kind of one of the more disappointing things about not having this offseason, like Year 1 to Year 2, like you saw with Harold and some of these guys, that offseason is huge for development," Bowen said. "That's where we're going to have to strive to hopefully get caught back up. Hopefully these guys are doing what they say they're doing in terms of working out and all the drills, and all that type of stuff. That's going to be a challenge for us and that's something that we're going to have to continue to stress, probably more so even going into the season than what we normally do in terms of time allotment just because of this, not being able to do it this offseason."

TITANS VETERAN LINEMAN RODGER SAFFOLD HUNGRY FOR SUPER BOWL RING AFTER TWO CLOSE CALLS

BY JIM WYATT TENNESSEE TITANS MAY 29, 2020

NASHVILLE – Rodger Saffold had options when he became a free agent after the 2018 season.

The veteran offensive lineman had just played in a Super Bowl with the Los Angeles Rams, and part of his mission was to find a good match with a contender.

He ended up signing with the Titans, and he still remembers the reaction from some.

"People thought I was crazy for coming to the Titans," he said, before adding: "But look at us now."

Heading into his 11th NFL season, Saffold is as hungry as ever.

After his Rams lost in Super Bowl LIII to the Patriots, during his first season in Tennessee Saffold was part of playoff wins at New England and Baltimore before experiencing an AFC Championship loss at Kansas City. As a result, the Titans finished one win short of making it to the Super Bowl in Miami.

Saffold started all 19 games at left guard in 2019, including the three playoff contests.

He has a Super Bowl-or-bust mindset heading into 2020.

"My passion for that is through the roof," Saffold said during a Zoom call on Thursday. "After going to the Super Bowl and then realizing that we were one game from getting into the (Super Bowl) with the Titans, I was really driven. My entire focus was driven to getting back to the Super Bowl. Total complete confidence in myself and my teammates, and basically what can I do to get us there again. This time

RODGER SAFFOLD III

we know having a slow start won't help us at all.

"We really had to gut-wrench through the season to get everything back the right way. For us now, I think that now that we know our capabilities, having that fast start is always in the back of our minds. But we're not putting any pressure on us. We know that hard work is what got us there. For me, I constantly – even the day after our loss in the Super Bowl, all I thought about was getting back. People thought I was crazy for coming to the Titans, but look at us now. I have nothing but confidence in my team and I can't wait to get back in that position again."

Rodger Saffold Looking Forward to Getting Back to Work with Teammates

Saffold struggled at the start in 2019.

In fact, following a Week 5 loss to the Bills, he stood at his locker and beat himself up after allowing multiple sacks in multiple games early last season. He blamed poor technique, and a new scheme, for his issues in Tennessee after playing his first nine NFL seasons with the Rams.

"I feel like I am letting my team down at this point," Saffold said at the time. "I am not used to having this type of frustration. ... I am not going to blame anybody on my team – my players, my coaches. I am just going to have to find a way to get connected with this team and be able to get in rhythm with the team.

"At the end of the day, even though we all make mistakes, we always talk about how you have to be critical of yourself and that is one thing that I definitely take to heart. The only thing that I can do is come in here and try to be the same guy without being too down."

Saffold ending up settling down, and settling in.

He was part of an offensive line that paved the way for running back Derrick Henry to lead the NFL in rushing with 1,509 yards, and while the group allowed too many sacks of quarterbacks Marcus Mariota and Ryan Tannehill, it showed improvement in the second half of the season, and during the playoffs.

Tannehill made it to the Pro Bowl as he led the NFL in passer rating.

And Saffold found his footing.

"There was definitely an adjustment last season just with everything being new," Saffold said. "I think that just having that perseverance to just keep working through it and then start meshing with the offensive line, it allowed us a lot of success toward the end of the year. I really like the mentality, the direction that we're kind of going into next year. I think that we should expect to be on the same plane. Just continue from last season, but always challenging ourselves to be better than before.

"As far as for myself, (I now have a better understanding of the) kind of the concepts that the coaches are looking for. Kind of the way that they want us to handle certain types of protections, the techniques. We started to figure that out better and better as the season went on and now it's kind of second nature. The fact that they can tell me something and I can regurgitate that back to them the way that they see it is really helpful. Kind of understanding plays and understanding technique. Now I have a better grasp of that, so it's going to help me in the future, especially in the future."

HOW TITANS' RODGER SAFFOLD BECAME AN ESPORTS OWNER AND WHAT'S NEXT

BY TURRON DAVENPORT ESPN AUGUST 17, 2020

NASHVILLE, Tenn. -- It all started with trips to Blockbuster to rent video games.

That's how Tennessee Titans offensive lineman Rodger Saffold III and his business partner, Kahreem Horsley, were first exposed to the world of online gaming.

Saffold and Horsley have known each other for around 15 years. Gears of War was one game they played together early on.

Horsley became a pro in 2008 playing Call of Duty 4: Modern Warfare. He joined a series of small online leagues and played in weekly League Gaming 2K Major tournaments. He was building a following, so he and Saffold started streaming games on Twitch, an online platform for gamers. As their audience grew, Horsley and Saffold started thinking of founding a team of their own. Fast-forward to 2014 and Saffold, who was the No. 33 overall pick of the 2010 draft by the Rams, became one of the first active professional athletes to own an esports team.

Rodger Saffold, left, founded his own esports team with business partner Kahreem Horsley in 2014. Courtesy of Kahreem Horsley

"You start to get into conversations with people [about esports ownership] and they look at you like, 'What the hell are you talking about?" Saffold said. "At the end of the day, they still look at video games as a child's game. You have to tell them, 'No, this is a very profitable business.' This is a business that you want to get in as early as you can because the price keeps going up. You see all of these people and realize it's really a huge

RODGER SAFFOLD III

deal. These franchises keep getting more and more expensive over time."

Now Saffold and Horsley have even bigger plans for their esports future after announcing last week they're expanding to include a team for VALORANT, a first-person shooter game released in June.

Building a team

Competing in tournaments opened Horsley's eyes to how more money was being earned on the competitive scene. Global esports revenue exceeded \$1 billion in 2019, according to a report from Forbes.

Saffold and Horsley looked into starting a gaming organization that housed competitive esports gamers, with a goal of eventually selling merchandise. It wasn't expensive -- all they had to pay for initially was setting up a limited liability company (LLC) and traveling to tournaments. They came up with the name Rise Nation, which was recently shortened to Rise.

Rise's ascension started during its rookie year. Horsley lost a tournament but turned his attention to the players who beat him --Jonathan "Pac Man" Tucker, Jamal "Whea7s" Lee, Daniel "Loony" Loza and Damod "F3ars" Abney.

Back then it wasn't common for players to be under contract as they are now. Horsley reached out to them via Twitter and had contracts drawn up. Six months later, that team competed for the 2014 Call of Duty Championship.

It placed seventh and won \$35,000.

Making a name for themselves

Rise began competing in the Call of Duty World League. In 2018, its last year in the league, it finished first in three open events in Atlanta, Seattle and Anaheim, California. It won six major championships in Call of Duty.

And it has been able to expand into other games such as Gears of War

and Street Fighter, where in its first year Rise won a \$250,000 prize for winning the Capcom Cup. The key was adding a player from the Dominican Republic -- Saul "MenaRD" Mena -- whom, Horsley said, no one had ever heard of.

Tennessee Titans lineman Rodger Saffold, center, saw his Rise team soar to success during the Call of Duty World League season in 2018. MLG

Rise has 32 total employees, including 15 pro gamers. Before bringing a player aboard, it does a background check and scours a prospective player's social media for signs of trouble.

"It's a regular process like you would do at any other place," Horsley said.

Being on the scene as a respected gamer helps Horsley find new talent.

"You have to play yourself up through the ranks and get that respect level," Horsley said. "Once you get to a certain point of competition, guys will contact you to get scrimmages because you only practice with those that you respect. They respect me so it's very easy to navigate these scenes."

Added Saffold, "We are very beloved in this space. A lot of people have respect for us and enjoy playing with us."

Expanding to new games

That respect helped Rise form its new VALORANT team.

"Rise was a huge name in Call of Duty, winning major titles. And winning Capcom Cup for Street Fighter 5 was a giant milestone, cementing their name as an organization," VALORANT team leader Todd "Anger" Williams said.

"Adam 'Spirit' Wills, who is on the current VALORANT roster, competed in Overwatch for them and instantly gave us the blessing

when we were scouting who to play for."

Although Rise doesn't compete on the Madden platform, Saffold has become somewhat of an esports ambassador to his NFL teammates. A lot of them play Call of Duty, FIFA, Madden and more, but until speaking with Saffold, they don't realize how much money can be made from the games.

"Every time I talk to them they are like, 'Really?' Now guys are like, 'Hey, can I invest?' I have talked to several people on the Rams and Titans about it and they're surprised now," Saffold said.

Running back Marshawn Lynch and former defensive end Michael Strahan are some of the high-profile investors in NRG Esports. Rams owner Stan Kroenke and Patriots owner Robert Kraft both own teams in the Overwatch League.

Having been in the NFL for 10 years, Saffold is familiar with the results-driven aspects of the game. He strives to keep his esports players motivated to play the games the way they need to play to win.

"I'm all about the process and I'm all about the work," Saffold said. "As long as I've got players that grind continually on the game, making sure they have some experience, making sure that they're practicing, playing the game instead of playing a bunch of other games, I'm usually in a good mood."

Unlike many other industries, online gaming has seen an upswing during the COVID-19 pandemic, with more people staying at home and looking for things to do.

"It's definitely helped my business," Saffold said in May. "One of the biggest expenses that you have as an esports owner is having your players travel to different cities. With there not being any travel and most things being online, it's really cut down the cost of a lot of expenses going to and from events. Expenses are going down, viewership is going up. You get more eyes on marketing, those

RODGER SAFFOLD III

types of situations. You'll definitely see yourself in the green after this."

Rise recently underwent a rebranding process for the first time since it hit the scene in 2014. It redesigned its jerseys and hosted a \$50,000 charity Call of Duty: Warzone event in June, with proceeds going to the Equal Justice Initiative. They also have aspirations toward potential participation in the Call of Duty League.

Ideally, Saffold would like to merge his Rise fans and Titans fans.

"I want this to go hand in hand. I want the gamers to support the Titans and the Titans fans to support my off-the-field hobbies."

TITANS GUARD RODGER

SAFFOLD TREASURES LESSONS, SUPPORT AND LOVE FROM HIS LATE **FATHER**

BY JIM WYATT TENNESSEE TITANS **SEPTEMBER 9, 2020**

NASHVILLE - As a youngster growing up in Ohio, Titans guard Rodger Saffold III knew from an early age he wanted to play football.

His father, Rodger Saffold II, showed him the way with love and support.

"My dad played football, so we had a football home." Saffold said of his father, who played at the University of Iowa in the mid-1970s. "I used to watch high school, college, and professional football games at a very young age. I decided I wanted to play football when I was nine, and my dad helped me figure out what I was going to do."

Rodger Saffold II helped his son pick his position, and he steered him toward his dreams.

Saffold said his father drove him to workouts, and supported him every step of the way, through his playing days at Bedford High (Ohio), and into his collegiate days at Indiana University, where he became a dominant performer, and a team captain. Saffold said his father used to send him tapes of players to watch when he was in college, and it helped him turn into an NFLcaliber talent. Saffold was drafted in the second round of the 2010 NFL Draft by the Rams.

"He was always there, very supportive," Saffold said of his father. "During games in high school he would give (me) a thumbs up and thumbs down after drives (when I came off the field) to see how well I did. Thankfully, it was always a thumbs up."

Along the way, Rodger Saffold II also learned how to be a man, thanks to his father's steady guidance.

RODGER SAFFOLD III

"He basically taught me about having the values of good character, and a leadership role and all those things and to match that with being in love with the hard work and the grind and that has carried me through this whole time," Saffold said. "I have been playing over 20 years now and he was a big part of that."

Rodger Saffold III, an 11-year NFL veteran who is set to begin his second season with the Titans, lost his father at the end of August. Funeral services for Rodger Saffold II were on Wednesday, September

Saffold left the Titans briefly to support his family, but he returned to be with his teammates, who have done their best to keep his mind off the loss of his dear father. Practices, and a game plan for the opener, have allowed him the opportunity to turn his attention away from his sorrow.

When Rodger Saffold II discussed his father during a video conference call last week, he bragged about the man who was "a huge support system for me all my life." The two talked before every single game, and after every game.

On Monday, before the Titans face the Broncos in the season opener, Rodger Saffold won't be able to pick up the phone in the hours leading up to kickoff to talk to his father, something he's done since he first started playing football 20 years ago.

But he knows his father will be with him in spirit.

"I am still going to talk to him," Saffold said. "One of my rituals is going to be praying (before games), so I am still going to be talking to my father through that form. And I am just going to continue to play how I know how to play.

"This has raised a lot of motivation for me, just wanting to get out and do what I can for myself and my family. So, motivation is not going to be a problem for me this year. So I just think taking all of (the heartbreak) and putting it in the right direction and being productive for this team is what's going to be best for me and for my family."

AS JEFFERY SIMMONS' ASSESS AND MARVEL AT

IMPACT ON THE FIELD **GROWS, DOCTORS** HIS ACL RECOVERY

BY JOHN GLENNON THE ATHLETIC **OCTOBER 31, 2019**

It's been seven years since Adrian Peterson returned from a torn anterior cruciate ligament, but the running back's comeback is still considered something of a medical marvel.

Peterson was playing NFL games less than nine months after suffering his severe knee injury, a timetable many consider miraculous when it comes to recovering from ACL surgery. He not only stepped back into Minnesota's opening lineup in 2012, but went on to win the league's MVP after rushing for more than 2,000 yards.

It's with Peterson's return as a backdrop that the comeback of Titans rookie defensive tackle Jeffery Simmons is looking more and more impressive.

The 6-4, 305-pound Simmons played his first NFL game two weekends ago, a mere eight months after undergoing ACL surgery in February. He's been wreaking havoc on opponents' offensive lines since, totaling a combined 10 tackles, four quarterback pressures, one sack and one tackle for loss.

So just how does Simmons' ACL recovery compare with that of Peterson?

In the opinion of one former NFL team physician, Dr. David Chao, Simmons' speedy return is more mind-boggling than that of the future Pro Football Hall of Fame running back.

"Everyone makes the Adrian Peterson, nine-month return the gold standard," said Chao, a practicing orthopedic surgeon who also serves as a medical analyst for

JEFFERY SIMMONS

Sirius XM ProFootballDoc.com.

"But I would say (Simmons) is more impressive for several reasons. No. 1, it's less time, only eight months. No. 2. Peterson was returning to the same level of competition he'd played in, but Simmons is jumping a level of competition.

"Third, as a defensive player, it's harder because you're reacting on the playing field, rather than dictating. And fourth, as a guy playing on the line, he's not just running in free space but engaging other players."

An extraordinary athlete

Timetables vary from person to person when it comes to returning from surgery to the ACL, which is one of the key ligaments that help stabilize the knee, connecting the thighbone (femur) to the shinbone (tibia).

Chao said the most impressive ACL recovery he's witnessed was by one of his own patients, former U.S. women's soccer player Shannon MacMillan. Just four months and a week after undergoing ACL surgery, MacMillan played in the 2003 women's World Cup.

Doctor Michael Pagnani, physician at Nashville Knee & Shoulder, said that in his practice, an average patient heals in about six months. But he notes there's a significant difference between healing and returning to play a professional sport at top strength.

The Mayo Clinic estimates eight to 12 months or more before athletes can return to their sports following ACL surgery.

"If your goal is to be back as close to your pre-performance level as possible, it probably takes a year," said Pagnani, a previous team physician for the Dolphins and Nashville Predators. "And in a sport where one percent might be the difference between an All-Pro and a practice squad player, that can be a big difference in terms of when they return."

Pagnani says Simmons' ability to return to the playing field at eight months is "a good recovery. I don't know if it's unheard of."

But perhaps what's more impressive to Pagnani is Simmons' level of play, as the big man has made a significant impact in his first two games. Simmons was in the trenches, for example, against the Chargers in the closing seconds, when the Titans stopped running back Melvin Gordon twice from the one-vard line.

"Playing at that level so soon after your ACL, and playing that well against that competition, is definitely remarkable," Pagnani said. "He might just be an extraordinarily great rehabber and an extraordinary athlete to be able to come back and play at that level. I'd say you've got give it a few more weeks, to see if fatigue and more reps affect him. But it sure looks promising so far."

Let's attack this rehab

Simmons suffered the torn ACL in the midst of a lateral-drill exercise, while working out in Boca Raton, Fla., two months before the 2019 NFL Draft.

Having never suffered a knee injury, Simmons had no idea how severe the problem was. But after getting diagnosed, Simmons' first fear, naturally, was how far his draft stock would fall. Predicted by many to be a top-10 overall selection, the former Mississippi State star wondered whether teams would now shy away from him.

Simmons underwent surgery about a week later, with Mississippi State's team orthopedist, Dr. Rusty Linton, repairing the knee. That led straight to one of the more challenging stretches in ACL recovery, the first few weeks following the procedure.

"The operation hurts, so the first couple of weeks are just hard to get going," Pagnani said. "Most people are taking pain medicine for a couple of weeks, and they're wondering, 'Am I ever going to get through this?""

The goal for most patients is to get their range of motion back in the knee in six weeks. If there's stiffness — or if the patient can't completely straighten the knee — the rehab can become that much more difficult.

"But if they can get their range of motion back by six weeks," Pagnani said, "then it's really just a grind after that."

Grinding through rehabilitation wasn't a problem for Simmons, chosen 19th overall by the Titans in April. He attacked his recovery the same way Simmons dominated opposing offensive lines in college, racking up 163 tackles — 32.5 for loss — in three seasons at Mississippi State.

"Every day I woke up, and every day I walked into the building to do my rehab, it was just like, 'You've got to be better than what you did yesterday. Do more than what you did yesterday. Try to go a little harder," Simmons said. "I just wanted to keep getting better. That was my mindset. Every day I woke up thinking: 'Let's attack this rehab."

Jeffery Simmons (Christopher Hanewinckel / USA Today)

God sprinkled extra dust on Jeff

When Simmons talked to Nashville media in June, four months after the surgery, he still didn't even know when he'd be ready to jog again. But his work in the weight room, where Simmons was doing all he could to re-build muscle strength around the injured knee, was catching the eye of teammates.

"Every day, he was in here for multiple hours just rehabbing," Titans defensive lineman DaQuan Jones said. "And then I remember him after rehab, going in there for hours with (Titans strength coach

JEFFERY SIMMONS

Frank Piraino) one-on-one, and doing even more."

By July, as the Titans readied for training camp, Simmons took another big step in the right direction, as he was able to run in a straight line for the first time since suffering the injury. In time, Simmons' rapid progress allowed him to start simulating football moves, even those that required him to move from side to side — testing the strength of the knee.

"When you're coming off an ACL injury, the biggest thing is you've got to work on your lateral movement," Simmons said. "That's why I think they did a great job making sure they hit on every angle, every football drill they knew I was going to be put in (while) playing defensive line."

Many NFL analysts had figured Simmons wouldn't play at all in his rookie year, or that if he did, it wouldn't be until November or December. But only a few weeks into the season, Simmons began working out with Titans coach Mike Vrabel in one-on-one sessions, the two men looking like grown bears wrestling as they pushed one another around the practice field.

How could Simmons already have come so far so fast?

"God sprinkled a little extra dust on Jeff — that's just how it goes," Vrabel said. "Genetics plays a large part into your makeup, your size, how you recover from injury, your durability. So, we kind of figured that going (into the draft), it was probably going to be a little shorter than a little longer. If you were betting, you'd probably bet the under (on his recovery time)."

In early October, less than eight months after the ACL surgery, Simmons received full medical clearance to play once more. Vrabel and the team's training staff put the decision to return in the hands of Simmons, who thought long and hard about it prior to the Titans' Week 7 game against the Chargers.

Simmons said he prayed on the matter first, then sought the advice of an uncle who's always been close and reliable.

"I told him I felt healthy and ready to roll," Simmons said. "He was like, 'Are you sure?' And I'm like, 'Yeah, I'm ready to go.' So we just went from there."

Going to get even better

In watching Simmons play his first two games, Chao marveled at what he was able to do, but also noticed — not surprisingly — that the injury was still impacting him.

"He's a strong guy, so I didn't see him getting pushed off the line," Chao said. "But it was more in the open field and in his quicker movements, the change of directions and the ability to really stick that leg in the ground. Then there was one time I noticed he didn't have the same deceleration, in terms of change of direction. It's relatively subtle."

Chao, like Pagnani, said Simmons won't be at 100 percent until next season, noting that recovery from an ACL tear — like most injuries — is "like a slow sunrise rather a light switch ... It creeps along, especially in the later stages."

But in its own way, that's great news for Simmons and Titans fans.

If Simmons was good enough to be Pro Football Focus' top-ranked Titans defender in his first game back, and fit enough to play 34 snaps in just his second game, think ahead to what Simmons' second season might be like.

"He's exceeded expectations in (returning this early)," Chao said. "He seemed effective. What this means is that an 85 percent Jeffery Simmons is pretty darn good. They have a bargain on their hands.

"It doesn't mean he's Superman yet. There were plays I saw in his first game back when I said, 'Oh, he's still favoring that a little bit.' But

I'm not saying the Titans are doing the wrong thing by playing him.

"I'm just saying, 'Good news, Titans fans. He's going to get even better than this."

A NEAR-CONSTANT ON THE FIELD, TITANS' JEFFERY SIMMONS HAS TURNED INTO A MENACE IN THE TRENCHES

BY JOHN GLENNON BROADWAY SPORTS MEDIA OCTOBER 23, 2020

Opponents probably feel like they're seeing entirely too much of Jeffery Simmons these days.

The Titans? They can't get enough.

Through the first five games of his second season, the 6-4, 305-pound Simmons is putting on a clinic in the trenches, even if it hasn't been enough to single-handedly solve all the problems of the Titans' shaky defense.

Just how dominant has Simmons been in the hand-to-hand combat zone? A couple of numbers offer a pretty good illustration:

ESPN uses a figure called run-sop win rate to track how well defensive linemen are faring against their beefy offensive counterparts. Simmons is not only the topranked defensive tackle in that category, but his 58 percent win rate ranks a full 10 percent ahead of the runner-up, Miami's Christian Wilkins (48 percent).

Pro Football Focus lists Simmons with eight run stops – tackles that constitute a "failure" for the offense – which is tops in the NFL among defensive tackles who've played four games or fewer. Simmons has also piled up 14 quarterback pressures, according to the analytics website, which is once again the most among defensive tackles who've played four games or less.

"I mean, it's evident when you turn on the tape, '98' stands out right now," said Shane Bowen, the Titans' defensive play-caller. "You definitely notice him on film, and hopefully that can continue for us, because we need him to do that." If it feels like Simmons is everywhere all the time, one reason is simply because he's playing so much more than he did during his rookie season in 2019.

When Simmons made his NFL debut last season, the Titans' 6-4, 305-pound defensive tackle did so with a big splash, racking up a sack, quarterback hit and two tackles for loss in Tennessee's seasonchanging victory over the Los Angeles Chargers in Week 7. Only two weeks later, Simmons played 49 snaps against Carolina, taking part in nearly 70 percent of the Titans' defensive snaps that contest. represented a remarkable turnaround for Simmons, who'd undergone surgery to repair a torn ACL just nine months earlier.

But that Carolina game also proved the high-water mark for Simmons' defensive participation in 2019, as the Titans started to ratchet his time downward. He averaged about 30 snaps per game over his last six contests — regular season and playoffs—in 2019, more in line with what might be expected of a rookie returning so quickly from a significant injury.

But this season? Good luck getting the big guy to stand on the sideline. Simmons has played more than 75 percent of the team's defensive snaps in each of his four contests, registering a season-high 63 snaps last Sunday against Houston – just days after coming off the team's COVID-19 reserve list. His 228 snaps are tops in the NFL for defensive tackles who've played four or fewer games.

"He never wants to come out. He's going so hard, he can't even realize he's tired," Titans defensive line coach Terrell Williams said. "So my job is to give him a breather and he's not going to fight me back on it. He understands that we're trying to do what's best for the team."

Added Simmons: "I felt good (against Houston) – everyone knows about COVID, it takes away your conditioning that you've been working on all season. It was kind of

hard as the game went along for me, but I'm not making any excuses. Just keep fighting. We are built on mental toughness and I just had to fight through a lot of tiredness."

Simply being on the field, however, doesn't begin to explain why Simmons has been so effective this season.

Another reason? His mental preparation for games. A case in point came last Sunday, with the Texans trying to succeed on a late two-point conversion, one that would have given Houston a nine-point lead with less than two minutes left in the contest.

Elusive Texans quarterback Deshaun Watson appeared to be on the verge of completing a short pass to wide-open receiver Randall Cobb in the end zone. But Simmons managed to lift his 300 pounds into the air, deflecting Watson's pass and giving the Titans a chance to make a game-tying touchdown drive.

Simmons had thought back to a similar situation last season, when he jumped in the air to deflect a Watson pass that wound up in the arms of teammate Jayon Brown for an interception.

"I know it's a quick pass, and from last year, I know he's going to throw the ball low," Simmons said. "(Watson's) release is low and he tries to get the ball out quick. I know that if we get our hands up we can bat a ball and that's what I did. I saw him take his non-throwing hand off the ball and I knew it would be low. I got my hand up and batted the ball."

Williams said when players like Simmons make it a point to study opponents' technique on film, it allows them to play even faster in the games.

"The good players in this league and the young players in this league understand you just can't go out and do it physically," Williams said. "Mentally, studying tape and looking at your opponents, looking

at tendencies, looking at body language, all these different things matter when you're trying to win a football game. Jeff understands that concept."

Added Titans coach Mike Vrabel: "(It) was probably a game-saving play for us. I think it would've been over had that ball gotten through."

The 23 year-old Simmons also uses tape to study some of the league's other quality interior defensive Philadelphia's linemen, like Fletcher Cox and Tampa Bay's Ndamukong Suh, in order to better his repertoire. A student of the game, Simmons even takes a peek back at the best defensive linemen over the years. He spoke just the other day about former University of Tennessee great - and Pro Football Hall of Famer - Reggie White, who earned notoriety with his "hump move," which involved White lowering his right shoulder, driving his arm into a blocker's chest and then throwing him aside.

"Everybody knows Reggie White for the hump," Simmons said. "Playing defensive line, you don't just sit and watch yourself all day. You want to see how can you better your game by adding something like that that can help."

Expect Simmons to produce another ironman performance on Sunday, when the undefeated Steelers roll into Nissan Stadium. Sure, the big man has played at least 60 snaps in each of his last three games. But it sounds as if there's still a more than ample supply of energy, passion and motivation remaining.

"When I step on the field, I'm going to give it my all no matter what," Simmons said. "If it's tiredness, limping, cramping, no matter what, I'm not making any excuses.

"You never know when that play is going to come that you can make and change the game. My mindset is to attack every game and play with passion. That's gotten me this far and I'm not going to change anything. Just head down, full steam ahead."

VRABEL IMPRESSED WITH 'FUTURE CAPTAIN' JEFFERY SIMMONS

DT IS SECOND-HIGHEST GRADED SECOND-YEAR PLAYER BY PRO FOOTBALL FOCUS

BY MICHAEL GALLAGHER NASHVILLE POST OCTOBER 29, 2020

When the Tennessee Titans drafted defensive tackle Jeffery Simmons 19th overall in the 2019 draft, the 6-foot-4 behemoth had lofty expectations of becoming a staple in the middle of the defense for the next decade.

Now, in his second year and first as a full-time starter, the Titans and head coach Mike Vrabel are already talking about the tremendous impact Simmons has made just six games in as well as his potential to become a team captain.

"We're all excited that he is going to become one of those guys that will be with us for a long time and eventually be a captain," Vrabel said. "The impact that he makes on people around him, he's a special person and so we just love having him in the building and we love coaching him. His maturity level in his second year is great."

"Even at Mississippi State, I was never a captain, but I was always a leader on the team," Simmons said. "The thing about me, I don't have to be known or be in the spotlight to lead. I take pride in pushing my guys, especially the ones playing my position, and holding myself to the highest standard. I've got pretty high standards for myself and feel like if I can meet them...I can transfer that to everyone else."

Although he missed a game while on the reserve/COVID-19 list, Simmons is seventh on the Titans in tackles (21), leads the team in sacks (2) and is third in tackles for loss (2.5). He also has eight quarterback hits and has emerged as a disruptive force along the Titans' defensive line — producing better numbers than Jurrell Casey through the same number of games last season.

"He's got really good awareness; he's taken the coaching," Vrabel said. "We all want to impact the quarterback and get sacks and quarterback hits, Jeff has realized when he's not going to get there or maybe they stop him our double team him, he gets in the throwing lane."

Simmons also has two passes defensed and a fumble recovery this season, showing that he is a highly coachable player who impacts the game by doing the small things.

Perhaps his biggest play of the season came in a 42-36 overtime win over the Houston Texans in Week 6. After Houston scored to go up 36-29, the Texans attempted a 2-point conversion to try and close out a win.

Knowing he wasn't going to break through the Texans' offensive line, Simmons backed off just a tad and got his hands up to bat away a DeShaun Watson pass. That play proved to be game-changing as Tennessee eventually tied it up and won in overtime.

"I just take the coaching and put it into my game. It's been coming up great for us," Simmons stated. "That's just my mindset — get penetration and if you can't then get your hands up and eventually, you're going to tip one and it's going to be a big play."

According to Pro Football Focus, Simmons in the second-highest graded second-year defender in the NFL with a grade of 86.1. Through just five games in 2020, he's already playing at the level of a top-five defensive tackle and quickly emerging as the best player on Tennessee's defense. It won't be a surprise to anyone if he is indeed named a team captain in 2021.

JONNU SMITH

MY STORY: TITANS TE JONNU SMITH ON FAITH, PERSEVERANCE, AND LIVING HIS DREAM

THE THIRD-YEAR PRO HAS DEALT WITH PLENTY OF ADVERSITY IN HIS LIFE, BUT IT'S ALL MADE HIM THE MAN HE IS TODAY AS TOLD TO

BY JIM WYATT TITANS ONLINE NOVEMBER 15, 2019

As the Titans Bye Week begins, many of the team's digital and social channels will be taken over all week with content influenced and made by the players.

NASHVILLE – Life in the NFL isn't easy. As a player, you have to fight through adversity, and you have to work hard to be successful. And you have to keep grinding through all the ups and downs.

But life itself isn't easy.

The way I get through it all is by relying on my faith. It's the foundation of everything I do, and I am so thankful for the way I was raised because I lean on the things I learned as a kid today as a grown man. I've dealt with some tough times in my life, but it's all made me stronger.

I give credit to the household I grew up in. My entire family was raised on faith, and it's the way I am going to raise my children. As I get older, I learn even more things on my own, and try to become as close to Christ as I can because I've learned that's how you get through the tough times.

It started with my mother, Karen Smith.

My father was a Jehovah's Witness, and he was a man of faith. But he passed when I was just four years old in a tow truck accident. It was hard on my family, but my mom was strong, and she became my rock at an early age. My mom was a

Christian, and when my father passed our faith had to take over and keep us going. That's just how I grew up, and from the time I was young I had to lean on my faith. I'm one of six kids. I still remember us praying as a family at night. I look back now and I know as a kid, going to church isn't always No.1 on your list because when you're young, you'd rather be doing other things, like hanging out with your friends, or just do things kids do. But my mom made us going to church, and she made us pray together as a family. When you are younger you don't appreciate that probably as much, but as you get older you can understand why that's important and I'm so thankful for the path those days put me on. I realize now just how much love that spread in my family and how much peace and joy it gave me during tough times. And it is faith that gets you through things that sometimes aren't easy.

Jonnu Smith (wearing an Eddie George Titans jersey as a child in a photo above) credits his mother, Karen, for his successes. Jonnu's father passed away as a result of a tow truck accident when he was four years old and his mother raised all six children by herself.

Jonnu Smith (wearing an Eddie George Titans jersey as a child in a photo above) credits his mother, Karen, for his successes. Jonnu's father passed away as a result of a tow truck accident when he was four years old and his mother raised all six children by herself.

One of those times came when I was in high school. I love my mom, and she loves me. But after my freshman year in high school, my mom sent me away to live with her sister. It couldn't have been easy, but she knew that's what was best for me.

I grew up in Philadelphia, but things were tough. The neighborhood I grew up in wasn't the best. It was inner-city Philadelphia, and there were some bad influences. I was surrounded by a lot of violence, and negativity. It was a harsh environment to grow up in. We weren't financially fortunate, and

she was afraid I would get lured into some things that could mess up my life and send me down the wrong path.

"My mother is my rock. It was tough, but we always got what we needed—not necessarily what we wanted all the time—but what we needed. She was so strong all the time."

- Jonnu Smith

So, my mom wanted a better future for me, and she wanted me to have a chance to follow my dreams. I was the youngest of six, and I was the last boy. She sent me to Ocala, Florida, and it was one of the best decisions she ever made as a mother. I was 14, and it was a big change. But I got through it because of my faith, and because I knew it was a great opportunity for me to not only have a better life, but to play the game of football, a game that I knew I loved even back then. You see, I couldn't play football when I was in Philly. My mom wanted me to focus on education, so the school I went to there didn't even have a football team. When she talked about sending me away, I knew I'd get a chance to play football in Ocala, and that got me excited. I knew I'd have a chance there. Playing football in Florida? Are you kidding me? I knew even then that was the hotbed for high school football. Florida, Texas and California, those are the schools that produce the most pros in the world and even then, I knew what I wanted to do, and this was my chance to pursue my dream. So even though I would be uprooted, I was able to find the positives from it and I think that's because of the way my mom raised me.

I still think a lot about my childhood. Growing up, you don't really realize how harsh it is, because you think as a young kid, 'This is life, and this is how it is supposed to be.' But when you go to a different place, a place like Ocala, Florida, a small suburban town after being in Philadelphia, it is a culture shock.

JONNU SMITH

I think about what would have happened to me if I'd stayed back home and not moved. I still think one way or the other I would have made it, I really do. Like I said, I am a man of faith, and I am a man of God and I truly believe that everything is ordained for a purpose. I still think I would have made it, it just would have been a different path.

But I can't help but think about what my life would have been like had I stayed in Philly. I know what is back there, and I know what my friends deal with every day that I grew up with. My best friend, Willie 'Quasim' Jefferson, was killed on the streets of Philadelphia in October 2016, maybe a block away from the house he grew up in. We were friends from the time we were five years old, and we stayed in touch. He would come and see me when I was in college at Florida International, and he'd stay for months at a time with me because Philadelphia was so bad. The last time he went back, he was killed. I still remember getting a call after we'd played a game and I was told my best friend, my lifelong friend, was just killed. That hurt me, and it was tough to get through. I think about Willie all the time. And when I think about my life and my path and my opportunities, it makes me realize even more I was more fortunate. And it also makes me keep my buddies back home in my prayers. I try to encourage them and lead them in the right direction because I understand what they are going through. You just have to lean on your faith to get you through everything.

I lean on my faith all the time. As a football player, it helped get me started in the NFL when I first got to Tennessee. And I leaned on it on December 6, 2018, and the months that followed. Everyone remembers that day – it's the day when running back Derrick Henry ran for 238 yards and four touchdowns against the Jaguars. He had that 99-yard touchdown run that will go down in team and NFL history. It was a great day, and a great moment, but it was a different day for me. When I think

about the 99-yard run, it was bittersweet. I heard the crowd going wild, but I was on the ground, holding my knee as I was on the ground. Some people might not remember, but I suffered a serious knee injury on that play and had to be helped off the field. As everyone was celebrating, coach Mike Vrabel came over to me when I was on the ground and told me: 'Jonnu, we just took that thing 99 yards for you.' I was happy, but I also knew what was ahead because my knee was messed up. I had suffered an ACL injury before, so I knew the recovery is a long process. I just started praying, and I started getting mentally prepared for what I knew I'd be faced with. I ended up having surgery a few weeks later, and the road to recovery was a long one. I just had to keep the faith and be positive to get through it. And the way I see it is if I had to pick a play to go down, I would pick a play like that. You just have to keep the faith, and I knew whatever circumstances I would be faced with, I would have to deal with them. It wasn't easy, but I had to stay positive through it all, and I am back now and it's great to be back.

And now more than ever, I don't take anything for granted.

I'm not sure people have noticed, but before every game I take a knee, say a prayer and I point up to the sky. I actually pray before every play, for many reasons. I realize each play could be your last play, so I always want to thank God for the opportunity to give me another snap and thank him for letting me play at this level and for blessing me in so many ways. I don't take any play for granted, and I give God thanks.

When I look back at my path, and where I came from, I know I am fortunate to be here, playing in the NFL, playing a game I love. Everyone grew up in different circumstances and I always like to say my story could be a fairy tale to some people because I understand people have gone through far more treacherous things than I have. But my story could also be a horror story to some people, because that is just

the world that we live in. I just appreciate the journey that I took because I believe it made me the man I am today. I am grateful to be where I am today.

In my mind, I am living my dream, and I thank God every day for it. I truly don't take anything for granted and I am trying to get everything I can out of it. I know I can't play this game forever – I know I can't live forever – but I am going to cherish every second of it all.

JONNU SMITH

TITANS' RYAN
TANNEHILL, JONNU
SMITH WORKING
TOGETHER IN FLORIDA
WILL BE 'GREAT
ADVANTAGE'

BY ERIK BACHARACH THE TENNESSEAN MAY 20, 2020

A completely virtual NFL offseason to this point has meant no organized team activities, no in-person chemistry building, no opportunity to connect on the field.

Well, at least for most.

But for a few, like Titans quarterback Ryan Tannehill and tight end Jonnu Smith, the coronavirus-related tweaks to the NFL schedule have created a different kind of opportunity. While players are spread out across the country, Tannehill and Smith are both in South Florida.

"I'm down here, Jonnu is down here, so I go throw with Jonnu a couple days a week," Tannehill said last month.

The two are working out together at a local park. Since beginning their sessions together about two months ago, Smith said last week the duo had not missed a week.

So while others are relying on virtual team meetings and individual workouts, Tannehill and Smith are getting in some valuable one-on-one time.

"I'm sure it will give us a great advantage," Smith said. "Just learning my speed, learning his speed. Feeling the football come out of his hands and just catching the football, knowing the spin on that thing. I'm only learning him more and he's only learning me more, so I'm sure it will be a great advantage."

Titans coach Mike Vrabel said he's "sure guys are getting together, but I'm not monitoring and I'm not tracking it" during a voluntary phase

of the offseason. Still, he's encouraged that Tannehill and Smith are building their rapport.

"I'm sure Ryan is enjoying building a relationship with Jonnu outside of the meetings," Vrabel said. "Again, at the end of the day, quarterbacks, they want to know guys are going to be in the right spots. ... Hopefully they're able to work on some of those things, and Ryan and Jonnu can stay in shape and motivated like the rest of our football team."

The Titans cut Delanie Walker earlier this offseason, shifting Smith to the top of the depth chart. He'll lead a group that also includes Anthony Firkser and MyCole Pruitt.

"I'm tight end 1 now," he said.

With that comes some added responsibility.

"Yeah, but it's no extra pressure on me or anything," Smith said. "We've got a lot of great guys in that room and I'm sure the thing about it is we can all look to each other. ... I'm not going to put any extra pressure on myself just because I am the No. 1 guy, but that does require a leadership role and I'm definitely ready to take on that role."

Smith, drafted in the third round in 2017, had 35 catches for 439 yards and three touchdowns last season while playing in all 16 games, including 14 starts.

The goal, Smith said, is to build on that in 2020, and it begins at a park in South Florida.

"Ryan is making me better, I'm making him better, and we're just building that chemistry," Smith said. "We're getting all the work in that we can, just pretty much everything that I do on Sundays. I'm just trying to perfect that. ... We've been able to maximize the most of our opportunity. I love doing it and I love working with him."

JONNU SMITH

TE JONNU SMITH SELECTED AS TITANS' 2019 ED BLOCK COURAGE AWARD RECIPIENT

BY JIM WYATT TENNESSEE TITANS JUNE 4, 2020

NASHVILLE – As Titans fans everywhere celebrated running back Derrick Henry's 99-yard touchdown run against the Jaguars back on December 6, 2018, tight end Jonnu Smith had a different perspective on the play.

Smith went to the ground after making a pair of key blocks on the historic run. He had to be helped off the field after suffering a torn ACL.

"It was a great day, and a great moment," Smith said of the play, "but it was a different day for me. I was happy (Derrick scored), but I also knew what was ahead because my knee was messed up."

Smith kept the faith. And after a lengthy rehabilitation process following surgery, he was able to return in time for the start of the 2019 season.

Smith had the best season of his three-year NFL career in 2019, when he caught 35 passes for 439 yards and three touchdowns. Smith made an acrobatic touchdown catch in the team's playoff win at Baltimore.

Smith's road back, and his performance that ensued, led his teammates to vote him as the Titans' Ed Block Courage Award recipient.

The Ed Block Courage Award is given to a player on each of the NFL's 32 teams who represents a commitment to sportsmanship, courage, professionalism, and are considered to be role models in their community.

Named in memory of Ed Block, a humanitarian and athletic trainer for the Baltimore Colts, the award is administered by the Ed Block Courage Award Foundation. Titans coach Mike Vrabel has raved about Smith many times in the past.

"Jonnu is one of my favorite players on this team," Vrabel said during the 2019 season. "I don't have 'favorites', but he is one of my favorite players on this team. I just love him to death. I love the way he works. I love his attitude."

In an interview last month, Smith said he's excited about what's next.

Smith has been working out in a one-on-one setting with quarterback Ryan Tannehill, and he'll head into the season as the team's No.1 tight end.

"As a professional, you just want to continue to improve, and continue to build off any momentum that you had (from the previous season) just to get better," Smith said. "I am focused on getting better and better and improving and improving. Because if you are not in it to maximize your abilities, then I feel like you are in the wrong business.

"So, I am just trying to improve and get better and work on my craft, and I am having fun doing it. ... I am trying to be the best player I can be to help this team win as many games and win championships. For me, I'm tight end 1 now, and I'm just going to take advantage of the opportunity I have in front of me and continue to be a workhorse and do what is expected of me."

REXRODE: RYAN
TANNEHILL SHOWS
HIMSELF TO BE AN NFL
LEADER IN MORE THAN
OB RATING

BY JOE REXRODE THE ATHLETIC JUNE 11, 2020

Ryan Tannehill talks and two notions cross the mind, first that there can't be many quarterbacks in the NFL talking about racism in America like this, and second that Tannehill must be elevating himself as a leader in the Tennessee Titans locker room.

Oh, and a third: Where's this guy when we ask about football?

They're all artificial and miss the point, of course. We don't need to rank NFL quarterback social commentary, though it is nice to hear declarations stronger than "I stand with my teammates" in this time. Leadership is a day-to-day thing that Tannehill demonstrated deftly last season — even with Marcus Mariota still in the room and yes, reactions from some of his teammates indicate his voice is appreciated. But this dwarfs that. And Tannehill has earned the right to an eyeroll-free press corps every time he utters "control what we can control" or "it's about improving every day in practice" during the 2020 season because of the way he has stepped up to the 2020 story.

This is the white, professional quarterback in Nashville, Tennessee, and he has the ability to reach a lot of people and the conviction to try even though he knows he'll lose some.

"I think the unfortunate thing about it is, if you're a white person you don't have to deal with (racism) on a daily basis and you're not put in those situations," Tannehill said in a Zoom call Wednesday with reporters, the first scheduled interviews with Titans players since the May 25 death of George Floyd at the hands of a Minneapolis Police officer inspired worldwide protests.

"It's easy to just go about your life and not recognize it and not realize how big of a deal it is, how many people it affects on a daily basis. I think with this push, I think more and more people are having an awakening to the reality of the situation and how deep it really is, how many layers of injustice there are to it with the court system, and policing, and just on a day-to-day basis. Like I said, there's so many layers to it. I think that just this push was kind of like the straw that broke the camel's back, right? It's been happening for far too long and finally got to the point where enough is enough."

And as for those who don't like what he has to say: "If there's people that want to push back and go the other direction, that's on them. I'm going to fight for what I believe is right and whatever else happens, happens."

And as for Roger Goodell's improved response to the powerful "Black Lives Matter" video involving several NFL stars and some NFL employees: "I don't know. We'll see where it really goes once this fall starts and things are a little bit different. I hope to think that things are different this time, that guys are going to be heard, that the movement is going to be continued and supported and helped out, but only time will tell."

And as for the league's history on this matter: "Just going back to (2016), the league tried to shut it down because it's trying to protect itself. I think it's to the point where, this time there's so much support that they couldn't do anything from it. The fact that they weren't proactive is disappointing, that they didn't jump on board initially is disappointing, just because, like I said, it's a universal thing that so many guys are affected by. Seems to be there's so much momentum going that millions of people want change and want it now. A little disappointing that it took that, but I guess better late than never, and hopefully that it can continue when games kick off."

OK, so Tannehill's still polite in ripping the league. But how many guys with his job are doing that at all? These aren't "let's stick together while I dodge discomfort as much as possible" responses. These are things Tannehill would not have said a few years ago. He admitted that Wednesday, too.

"I feel like if I would have known now what I knew back then, I probably would have been more vocal and supportive back then," he said. "Do I feel great about that, that I didn't jump fully on board and support initially? No. Do I wish I would have known more and been more supportive back in 2016? Yes, 100 percent, but we all make mistakes. We all have to live and learn and experience to grow, and I feel like I've done a lot of growing over the past four or five years."

So let's go back there, to 2016. Colin Kaepernick is in San Francisco, creating a movement and the backlash that will push him out of the NFL by kneeling during the national anthem to protest social injustice and police brutality. Tannehill is in Miami, throwing to Kenny Stills. Talking to him, too. These are conversations that someone like, say ... let's pick a random NFL quarterback ... Drew Brees may have benefited from having.

Stills, now with the Texans, has been living this, outspoken about it, though he's the son of a retired Marine who asked him not to protest. He told The Undefeated of kneeling in 2016 and through the Donald Trump-inflamed responses and beyond: "I decided if the league has an issue with us speaking up for our people, it's not a brand I want to be a part of. I had conversations with my agents that said I should wait (to protest). I said if I can't express myself, then I'm OK with not playing."

Here's what should happen before games in 2020: Players who feel compelled to protest should do so, and people should respect it, and the NFL should back off and live with angry fans and consider the possibility of new ones, and the discussion around all of it from media and others should not overshadow the issues that inspired the protests. The only thing we can count on is that Stills will kneel. He's also likely to continue serving extensively in the community, going on police ride-alongs and educating white teammates who seek him. Tannehill said Stills told him of an incident in which Stills and his father were pulled over by police and had "everything stripped out of the car for no reason" and strewn along the road.

"I can't imagine being put in that situation and having to deal with that," Tannehill said. "You hear stories like that and then (Stills) gave me a bunch of resources, books that were written, "(The) New Jim Crow," systematic oppression, systematic injustices. Then I just started digging more and more into it as time went on. You go from kind of being naïve to the situation because of the privilege, and my eyes kind of got opened to it. It was really kind of a shock for me. ... A protest has to be able to get attention, spark conversation and inspire change. I had to get past the fact that it wasn't about the flag, it wasn't about the anthem, it wasn't about our country. It was about the injustice and raising awareness and getting people's attention."

He got there. Maybe he can help get others there. It's good to see more white athletes stepping out on this. It's also worth pointing out, not that it should be necessary, that black athletes don't all relish participation at the same level.

The Titans made Kevin Byard and Rashaan Evans available Wednesday as well, and Byard said he supports the protests; doesn't want the message hijacked by more obsession with kneeling; looks forward to a conversation some day with his daughter and hopes "whether it's police brutality or just growing up being black in America, that conversation is a lot better than what it is right now."

RYAN TANNEHILL

Byard also said he's "not trying to run for office, just playing football" when asked about Goodell's response and future decisions, and when he was asked about Tannehill's willingness to speak out, he said: "I've always respected him since I first met him. That's one thing about me, I don't look at guys as race and all that stuff. ... The fact that he's speaking and using his voice to uplift others, black, white or different, whatever, it speaks volumes for his character."

Byard talked about empathy and education, too, and the melting pot "beauty of sports." At the core of this conversation, there's right and there's wrong, but everyone doesn't have to have the same tone or say the exact same things. Tannehill and Byard shared realness Wednesday, and that's as important as anything when you're trying to lead 50 people or maybe a whole bunch more than that.

AT LAST, RYAN TANNEHILL CAN APPRECIATE HOW MUCH THE TIDES HAVE TURNED

BY DAN POMPEI THE ATHLETIC JULY 28, 2020

This is where Ryan Tannehill is now: somewhere near the Gulf Stream in the Atlantic on his boat, Going Deep.

He escapes here, where it's easy to forget what should be forgotten. When he walks into his home, he will be carrying a cooler full of mahi-mahis on ice, and not a worry or care.

This is where Ryan Tannehill is now: throwing a football in the back of his South Florida house with his daughter, Stella, who will be 2 in September. She wants her father all the time, and yells "daddy" anytime she sees a football. And now he's with his son, Steel, 4, explaining why he couldn't take him spearfishing because it's too dangerous. Steel is upset because he wants to be with his dad whenever he can.

"Our kids adore him," says his wife, Lauren, whose girl-next-door sweetness made her one of the bright lights of HBO's "Hard Knocks" during her husband's rookie season.

This is where Ryan Tannehill is now: back at his Nashville home unpacking and preparing for an NFL season. After Tannehill was traded to the Titans in 2019, he and his wife bought a house here after being taken by the city's trendy food, Music City culture, southern hospitality and gentle seasonal changes.

Years ago, before Lauren ever set foot in Tennessee, she told her husband she knew one day they would live in Nashville. But even she didn't envision what would happen in 2019.

RYAN TANNEHILL

Tannehill came off the bench to lead his team to a storybook season. He played in his first Pro Bowl and walked away from NFL Honors with the Comeback Player of the Year award.

Then the Titans chose to re-sign Tannehill instead of pursuing Tom Brady, even though Brady once was a teammate of Titans head coach Mike Vrabel.

Tannehill's contract calls for him to be paid \$37.5 million in 2020, which would make him the fourth highest-paid player in the NFL.

This is where Ryan Tannehill is now: king of his world.

But it wasn't always like this.

On April 26, 2012, the Dolphins chose Tannehill with the eighth pick of the draft. That's when it started to get difficult for Tannehill in Miami.

Expectations for the eighth pick in the draft are high. Expectations are higher for a quarterback than any other player. And they are higher still when it's Miami.

"When you're in Miami, every firstround draft pick gets compared to one guy," said Adam Gase, Tannehill's head coach from 2016-18. "And guess what? Dan Marino ain't walking out there."

Tannehill was the first quarterback the Dolphins selected in the first round since the great Marino 29 years earlier. Through his time there, Tannehill did some impressive things in Miami, like throwing for 4,208 yards in 2015. Only one quarterback in Dolphins history threw for more. The great Marino, however, did it four times, and that was before passing records started falling like autumn leaves.

As the passage of time would have it, the great Marino became a symbol of a better time, a boulevard and a bronze statue.

The great Marino's shadow followed Tannehill everywhere except on his boat. "On the outside,

they could have had high expectations that would have been hard to meet," Tannehill says. "You're aware. People say things to you. But I didn't think about it much."

In his first three seasons, the Dolphins didn't make the playoffs. Tannehill was signed to a contract extension going into his fourth year, which ended with a 6-10 record and the firing of head coach Joe Philbin.

For Tannehill, the change to Gase was invigorating. But the Dolphins lost three of their first four in 2016, and in their next game, a loss to the Titans, Dolphins fans turned on him, furiously booing in the hopes of a change to Matt Moore.

Gase kept believing in his quarterback, and Tannehill subsequently picked it up. The Dolphins won six straight and nine of their last 12 to make the playoffs for the first time in eight years.

The booing, however, left a mark. "It broke my heart," says Lauren, who was sitting in the stands at Hard Rock Stadium that day.

"It toughened me to a point to realize that you can't get confidence from other people," Tannehill says. "Whether they think it's good or bad, don't put too much into what people are saying about you. It definitely hardened me."

In the third quarter of a December game in 2016, Cardinals defensive end Calais Campbell hit Tannehill's plant leg as he threw to DeVante Parker. Tannehill's left knee bent inward, a way in which a knee is not intended to bend.

The ACL was partially torn and Tannehill missed the rest of the season, but no doctor he saw thought surgery was necessary. Through the offseason, Tannehill tested the knee by playing basketball and tennis, and with change-of-direction drills. He never felt instability.

In training camp, he had full confidence in the knee. Ten days in,

Tannehill scrambled to his right. When he cut to avoid a defender, he felt a click, and his knee gave out. "As soon as it happened, I knew exactly what it was," he says.

There would be no avoiding surgery for the ACL tear.

He would miss the season, which was unfathomable to him because he had not missed so much as a game since he had an ankle sprain as a college freshman.

"I had some dark times," Tannehill says of that season. "The hardest thing was not being one of the guys, so to speak. ... I was around the building, in meetings, but I didn't feel I was fully in. I wasn't sweating with those guys on the practice field. I wasn't in the huddle. There is a unity, a relationship that's built when you are sacrificing together, going through the adversity together. That's one of the things I love about the game, the relationships you get to build. Being removed from that was the hardest thing about 2017."

Tannehill came back strong the following season. In the fifth game of the year, he was pressured to his left while trying to set up a deep throw to Jakeem Grant on an outside move. He flipped his hips and threw as hard as he could. After he released the ball, a defender grabbed his arm. He kept playing. The next week, he wasn't even listed on the injury report.

But five days later, something changed. "He practiced at the beginning of the week and was throwing fine," Gase says. "All of a sudden, he couldn't throw the ball on Friday. That was the first we knew anything about it. He had no velocity. It was strange."

Ryan Tannehill and his wife, Lauren, daughter, Stella, and son, Steel, on their boat, Going Deep. (Courtesy of Ryan Tannehill)

It eventually was diagnosed as a torn capsule in his shoulder — not a common football injury. Doctors

couldn't say how much time he would have to miss.

When he tried to practice after missing three games, he couldn't throw more than 10 yards. "It was scary for me," he says. "I didn't know how much longer it would be. I finally got to a point where I was training my throwing motion again. I started playing (after missing one more game). I definitely wasn't 100 percent. But it was enough to play."

The injuries didn't change the way Tannehill played. But they changed the way he thought.

"I was able to see things from a removed perspective for the first time," he says. "It was an outside viewpoint, seeing the ins and outs of what was going on, how certain guys handle things that happen throughout the year. I felt I grew in that aspect, being able to know and relate to guys, from watching as a third party on the wall."

After the 2018 season, it became apparent Tannehill would not return for a seventh year with the Dolphins. A trade was coming.

All he needed was a team that needed a starting quarterback. There were a few of them. Then the Broncos traded for Joe Flacco, the Redskins dealt for Case Keenum and the Jaguars agreed with free agent Nick Foles.

Tannehill watched and wondered, trying not to worry. "I didn't have any control," he says. "I could have driven myself crazy trying to figure it out. But I had to believe God's plan was the right one."

On March 15, Tannehill's phone rang. His caller ID showed it was Dolphins general manager Chris Grier. Tannehill had been traded to the Titans to be the backup for Marcus Mariota — not what he was hoping for.

"Going there as the backup was hard," he says. "It was something I don't think you're ever really prepared for. It sucked honestly. It sucked losing the position you worked really hard to get."

In the spring practices on the fields at Saint Thomas Sports Park, Mariota went first, was given the most reps, and threw to the best receivers.

Then Tannehill fed on the scraps.

In meetings, Tannehill wasn't quite sure how much to say or when to speak. It wasn't his meeting room, as it had been all those years in Miami.

"He and I talked a couple times in the spring," Titans offensive coordinator Arthur Smith says. "There were a couple of things he wanted to say (in front of teammates), but he felt it wasn't his place. He admitted to me it was different for him, but he wasn't combative about it."

He never experienced anything like it. When he was beaten out by Jerrod Johnson as a freshman at Texas A&M, he volunteered to move to wide receiver. He excelled at the position before getting his first start at quarterback in the seventh game of his junior year. One way or another, he had always been a starter.

He was conflicted, understandably. It takes balls to be a good starting quarterback. It takes grace to be an understudy.

Tannehill couldn't even be sure if it was the bridge to becoming a starter again or the beginning of how it was going to be from here on out.

In training camp, Tannehill had the typical struggles learning an offense that most of his teammates already were comfortable with. By the end of camp, though, he was performing with a degree of confidence and decisiveness.

Then the season started, and he was relegated mostly to running the scout team for the Titans' defense. Practicing like that was difficult, but not as difficult as game day,

standing on the sideline with neither adrenaline nor purpose.

"I had to bite my tongue and adjust to a different role," Tannehill says. "I tried to stay true to who I am and what I believe in, working extremely hard, caring about the people around me, building relationships with the guys around me and preparing to take advantage of an opportunity if I was going to get one."

Tannehill couldn't control his opportunity. But he could control his attitude and his interactions with teammates.

When Tannehill was a younger player, some teammates didn't always want to follow where he was trying to lead. Wide receiver Jarvis Landry admitted he didn't click with Tannehill when they played together on the Dolphins. Others weren't convinced he had what it took.

He bonded easily with wide receiver Kenny Stills, and in 2016, Tannehill asked Stills why he felt so strongly about kneeling during the national anthem. That led to many conversations between them about social justice. Tannehill read some of Stills' book recommendations. He also started talking to other teammates about it.

"I probably was naive to it before, or didn't think about it, didn't understand it," Tannehill says. "My eyes were opened up to things that were going on for a long, long time. Once your eyes are opened up to it, you see things playing out, and it changes your viewpoint."

In spring 2019, Tannehill accompanied Stills on a social justice road tour. They traveled around Tennessee in an RV, meeting with organizations and learning about their work, the history of repression and the criminal reform system.

After the killing of George Floyd, Tannehill spoke out on social media. He also appeared in a team video that called for action against racism, quoting Martin Luther King Jr., Barak Obama and Eldridge Cleaver.

Tannehill didn't do any of that because he wanted better relationships with teammates, but better relationships were a byproduct. "Do some relationships probably deepen, and are you having more in-depth conversations with teammates?" he says. "Yeah. But it's about doing the right thing."

Nothing speaks louder in an NFL locker room than toughness. Tannehill hangs in the pocket like he's wearing a blindfold. He never used a knee brace after his ACL injury. And when he's carrying the football, he goes at defenders like a bighorn ram.

On a third-and-10 against the Chiefs in November, Tannehill took the snap in the shotgun. His receivers were covered, and he took off. When he got near the first down marker, cornerback Rashad Fenton was waiting for him. Tannehill put his shoulder into Fenton and dragged him 6 yards for a 12-yard gain.

"He's got great leadership skills because he walks it," Smith says. "He's a tough dude. He'll put it on the line. The guys respect that."

There is a time to try to bowl somebody over and there is a time to stand down. Smith praises Tannehill for being supportive of Mariota when Mariota was the starter. "That thing could have gone south," Smith says. "I've been around rooms where that can become toxic, one guy thinks he's playing better than the other one. He handled it well."

Tannehill hit the town with running back Derrick Henry, carpooled with center Ben Jones and partnered with tight end Jonnu Smith for offseason workouts.

Over time, he learned to treat teammates differently based on who they are. "Is he a tough love kind of guy?" Tannehill says. "Is he a guy you have to pull to the side and have a quiet conversation with? Is he a guy you want to get on in front of the whole team? I feel my ability to read those situations and learn about people has grown. I've been through a lot now, a lot of ups and downs. I have a lot of experience good and bad that allows me to see things from several perspectives and understand what guys could possibly be going through."

Through his own struggles, Tannehill became more sensitive to the struggles of others.

After Mariota performed ineffectively in the first six games of the season, Tannehill was given a chance.

Before the first play of his first start in Tennessee, he pulled Jonnu Smith to the side and told him that if the defensive coverage aligned like he expected, Smith would get the ball on his back shoulder. The Chargers played as he suspected, and Tannehill hit Smith on a crossing route for a 24-yard gain.

But according to Arthur Smith, Tannehill started driving the team without "jerking the wheel." He methodically integrated himself into a system that had already been established. Arthur Smith, meanwhile, molded the offense to use more concepts Tannehill was comfortable with.

Every Friday afternoon after the Titans finished practicing for the week, Tannehill met with Arthur Smith in his office for two to three hours, going over every play and every possibility in the game plan. They looked at contingencies and considered last-minute adjustments.

The point was to make sure Tannehill was thinking like his coach, and it wasn't long before there was an invisible string between them.

The Tannehills visited Universal Studios with Derrick Henry and his girlfriend, Adrianna Rivas, during Pro Bowl week in January. (Courtesy of Ryan Tannehill) Tannehill impelled the Titans to seven victories in their last 10 regular-season games and led wins over the Patriots and Ravens in the playoffs. His 117.5 passer rating and 9.6 average yards per attempt were the best in the NFL. His 70.3 completion percentage was the highest of his career.

It wasn't that he was doing anything different from previous seasons. His footwork, his release, his method of reading — all the same. And the reality is he had stretches earlier in his career when he played as efficiently as he did in 2019. But he never played so well for so long.

The quarterback-friendly system helped. The play-action game was a killer because Henry was the best running back, because Tannehill could throw long and because his receivers were reliable and dangerous with the ball in their hands. Rookie wide receiver A.J. Brown led the NFL with an average after-the-catch gain of 8.8 yards.

Everything came together the way he kept hoping it would in each of the previous six seasons. "I watched him work super hard and not get much back from his labor (in past years)," says Lauren, who married Tannehill in January 2012. "It wasn't like he did anything different. But it was like a dream. I kept telling him, 'Pinch me.' We'd win a playoff game, and I'd pick him up at the airport at 2 in the morning or whenever, and we'd be on the way home, and I'd start crying I was so happy for him."

Tears had to be a part of this — tears of discouragement, tears of redemption.

Tannehill couldn't have gotten to where he is without feeling those deep boos vibrating in his sternum, without failing to become the next great Marino.

He couldn't have had the perspective to become a better leader without feeling like an outsider on his own team.

RYAN TANNEHILL

He couldn't have grown the way he has without being given up on by the team that drafted him, and then being embraced by a different group of teammates.

"Am I thankful for the lessons learned and growth that happened because of the hard times?" Tannehill says. "Yes. It's not an allbad thing. ... Every experience, good or bad, is a learning experience. You aren't able to control a lot of situations you end up in. But how you handle it, how you push through adversity, how you grow, learn, improve, those things are under your control."

Spoken like the 32-year old he is.

Of course, everything is different now. Whereas little was expected in 2019, much is expected in 2020.

The doubters remain, but believers are signing his paychecks. And what else could matter?

"There is always pressure to perform," he says. "I don't feel like it's specific to the contract. The NFL is based on what have you done for me lately, so you need to perform every year, get better every game."

Those hours on Going Deep, with nothing but blue around him, helped put it all in perspective.

"I don't want to say he has more love for the game now, because he's always loved it," Lauren says. "But maybe more appreciation. I think he has more appreciation for things."

This is where Ryan Tannehill is now: appreciative of where he is, and appreciative of where he's been.

RYAN TANNEHILL KICKS OFF YEAR 2 AS UNQUESTIONED LEADER OF THE TITANS

BY TURRON DAVENPORT ESPN SEPTEMBER 14, 2020

NASHVILLE, Tenn. -- When quarterback Ryan Tannehill faces the Denver Broncos on Monday night (10:10 ET, ESPN), he'll return to the scene where his career got a second chance.

A six-year starter for the Miami Dolphins, Tannehill came to the Tennessee Titans in 2019 as a backup. But after starting quarterback Marcus Mariota threw his second interception early in the third quarter of a Week 6 game in Denver, coach Mike Vrabel turned to Tannehill to give him a chance.

Although the Titans didn't win that game, Tannehill never let go of the starting job.

"Ryan was an elite QB in this league not longer than a year ago," former Titans tight end Delanie Walker said last October. "He can take over a team. He can make plays."

With Tannehill at quarterback in 2019, the Titans scored 20 or more points in every game for the rest of the regular season. Their red zone percentage catapulted from 53.3% (19th) to tops in the NFL at 77.3% over that stretch. The Titans rode Tannehill's hot hand -- and some punishing running from Derrick Henry -- all the way to the AFC Championship Game.

After leading the Titans on a deep playoff run, teammates' belief in Ryan Tannehill grew.

Becoming the starting quarterback didn't mean Tannehill was just handed the leadership role. That had to be earned over time. Going into his second season in Tennessee, Tannehill has grown into the role of unquestioned leader of the offense.

"Ryan worked his way in there and played well," Vrabel said. "And then as that comfort level began to grow, he really expanded his leadership and then took off in the offseason. I'd say it's better now than what it was last year. They respond to him."

Learn first, lead later

Tannehill entered the NFL as the No. 8 overall selection by the Dolphins in the 2012 draft. He won the starting job as a rookie and started 88 games for Miami over six seasons. But after signing a six-year, \$96 million contract extension in 2015, Tannehill missed 24 games over the next three seasons with knee and shoulder injuries.

The Dolphins ran out of patience and traded Tannehill along with a 2019 sixth-round pick in exchange for Tennessee's 2019 seventh-round pick and a 2020 fourth-round pick. They even picked up \$5 million of Tannehill's guaranteed \$7 million -- in essence, paying a king's ransom for Tannehill to leave.

The unfamiliar territory of being the backup was an adjustment.

"When you're the starter, there's certain things you're able to do as far as leading," Tannehill said during minicamp last year. "Taking a step back in a leadership role has been probably the toughest role for me."

Tannehill laid low and bit his tongue at times in an effort to "know his role." He observed his teammates so he could uncover the best way to lead them if he got the chance.

"I kind of got to take a backseat, and watch interactions, watch how the guys work, and now have a better idea how to lead them," Tannehill said before starting his first game for the Titans.

Making Tannehill the starter in Week 7 last year was Vrabel's attempt to "get a little spark" for an offense that scored a total of seven points in the two previous games.

Ryan Tannehill celebrated the Titans' come-from-behind win over the Chiefs during the 2019 regular season.

The galvanizing moment for Tannehill came in Week 10 when he approached the huddle with the Titans down by five points at their 39-yard line with 1:21 left to play.

"Let's go win it!" Tannehill said before scrambling for 18 yards to start the drive.

"When we stepped into the huddle, Ryan gave us a call," tight end Anthony Firkser said. "... Ryan was being a great leader keeping everyone poised."

A pinpoint pass to Adam Humphries resulted in a 23-yard touchdown that put the Titans ahead for good. Tannehill ran over a Kansas City Chiefs defensive back to complete the 2-point conversion in the win.

Tannehill showed his leadership through toughness in Week 14 when one of his passes got tipped at the line of scrimmage and intercepted by Raiders defensive lineman Maurice Hurst. Some quarterbacks take cover after an interception to avoid a big hit. Tannehill fought off a block by Raiders defender Dion Jordan and delivered a hard hit on Hurst, a 6-foot-2, 295-pounder, to prevent him from scoring a touchdown.

"He's physically tough. The way he played, he was able to solidify himself as more of a voice," quarterbacks coach Pat O'Hara said of how Tannehill became a leader on the Titans. "The leadership has been excellent. His approach every day is the same guy every day. When you're the same guy every day with how you approach things, not just on the field, you build trust that way."

Leaning on experience to help teammates

The coronavirus pandemic made the usual offseason workouts a challenge, but Tannehill arranged to conduct throwing sessions with

tight end Jonnu Smith while they were in South Florida. Tannehill also put together throwing sessions with wide receivers when he got to Nashville before camp started. The workouts offered an opportunity to get on the same page.

Tannehill played receiver for two seasons at Texas A&M before switching to quarterback his junior year. He finished with 55 receptions for 844 yards and five touchdowns as a redshirt freshman.

It's safe to say he knows a thing or two about route running.

"You learn throughout your career - some routes, they're going to have more freedom to put their own flavor on it and find a way to get open, and then some routes are more timing routes," Tannehill said. "We've got to be precise. It's just a matter of communicating with those guys and knowing when they have some freedom to put their own flavor on it, get open."

Often after a play, Tannehill will go to the receiver and discuss being more decisive or getting depth on a route.

"He's always talking to receivers, whether it's in meetings or right after the play," Firkser said.

A.J. Brown jokingly said if the receivers aren't where Tannehill wants them to be, he's not throwing them the ball. Tannehill has been a steadying presence for Brown entering his second NFL season.

"He's definitely a leader on the field. He demands what he wants," Brown said during training camp. "You got to be in his right spot and he's going to deliver a good ball. I would also definitely say it's the influence off the field. How he talks to me off the field, in the locker room. Telling me to be a pro because there's a lot of guys looking at me. He's a great leader."

Humphries recalled a time after practice during camp when Tannehill actually demonstrated how a route needed to be run against a particular coverage. The trust that receivers have in Tannehill allows them to welcome his input.

"He does a great job communicating what he wants in the details of our routes," Humphries said. "As soon as the play is over, he wants to talk about it. Knowing how to approach us and talk is awesome.

"He played the receiver position so he knows the techniques at the top of the route that can create separation. He can relate to us. Having him with that knowledge, being a former receiver, it makes it a lot easier to communicate with him and be on the same page."

New season, new respect

The Titans signed Tannehill to a new four-year, \$118 million deal in March. It capped a remarkable turnaround for a player who was essentially paid to go away by the Dolphins just a year before.

In a powerful example of how strongly the players felt about him, Tannehill was one of the players chosen to talk to the media when the Titans decided not to practice on Aug. 27 because they wanted to draw attention to systemic racism and social injustice.

He was also named one of the team captains by his teammates earlier this week. Now the ninth-year veteran gets the chance to reward his teammates' faith in the same place where his ascent began on Monday night.

"We're going to push each other and try to get our best out of each other," Tannehill said. "I try to hold guys accountable, try to push our guys, push the offense. ... It all works together, and it's my job as a quarterback, as a leader, to push these guys and try to get our best."

RYAN TANNEHILL FOR MVP? ANOTHER COMEBACK, ANOTHER WIN AND A BIGTIME ENDORSEMENT

BY KYLE TUCKER THE ATHLETIC OCTOBER 19, 2020

NASHVILLE — Somebody's got to say it, right? The M-word? Isn't it time, even if it feels odd to do this on the day Derrick Henry had 264 yards from scrimmage and ran for the winning touchdown Because overtime? Titans quarterback Ryan Tannehill was masterful Sunday, totally poised under pressure again, completed eight passes in 106 seconds to force OT against the Houston Texans. He threw for 364 yards and four scores, and if he ever blinked during a 42-36 shootout with Deshaun Watson, nobody noticed.

OK, so who's going to say it? Might sound crazy coming from anybody else, so we'll let King Henry himself crown Tannehill.

"MVP! MVP!" Henry yelped about his QB. "Let's start the campaign right now. We ain't going to get too high, but MVP, I think he should be in that conversation, definitely."

Nobody is saying Tannehill should be the favorite, because Patrick Mahomes, Russell Wilson, Lamar Jackson and Aaron Rodgers will have something to say about that. But after those four? If you're making a list, a top five? Who else, unless it's Henry, even belongs in the early conversation?

Start with the raw data: Tannehill has completed 69.9 percent of his passes, totaled 14 touchdowns and thrown just two interceptions for the 5-0 Titans. In 15 regular-season starts since he seized the job last fall, he's thrown for 3,966 yards, totaled 40 touchdowns and thrown just seven interceptions. Tennessee is 12-3 in the regular season with him under center. That sure is flirting with MVP-level production, no?

"I don't think you're crazy," said wide receiver A.J. Brown, who caught the score-tying touchdown from Tannehill with four seconds left Sunday. But, "the only thing he cares about is wins. He doesn't care about stats and all that. All he wants to do is win."

Lucky for Tannehill, then, he's really good at influencing such outcomes. Here's where we really dig into that MVP worthiness.

The 32-year-old quarterback whose career was reborn last season after he left the Miami Dolphins — he won NFL Comeback Player of the Year and earned his first Pro Bowl invitation — has directed scoretying or game-winning (or both) drives in four of Tennessee's five wins. Down 14-13 with 3:05 to go at Denver on opening night, he marched the Titans from their own 10-yard line into position for a 25yard winning field goal. In Week 2, he threw four touchdowns with no picks in a shootout with Jacksonville's Gardner Minshew, then in a tie game with 3:29 left, guided the offense into range for a 49-yard winning field goal.

Week 3 at Minnesota, down 30-28 and starting at his own 19 with 3:42 remaining, Tannehill calmly moved Tennessee to the edge of Stephen Gostkowski's range for a 55-yard winning kick. Oddly enough, Tuesday night's stunning rout of Buffalo was the only "breather," but it came with a depleted roster and very little preparation after a COVID-19 outbreak. So all Tannehill did, throwing to Brown and three undrafted replacement receivers, was produce another four touchdowns without an interception.

"He's the general," Brown said. "He tells us what he wants and he demands what he wants and he delivers a good ball."

That last part, about the good ball, is what so many coaches and teammates mention with Tannehill. He just gives it to guys right where they want it and right when they need it. Be that a bullet while he

stands in the pocket, surrounded by a swarm of pass rushers, knowing he's about to be walloped, or a nice-and-easy soft toss to let a bunch of super-talented teammates do their thing. That's what he did with Brown on the tying TD, and it's what he did with Henry on a gentle lob to the 247-pound freight train in the flat during overtime. Henry rumbled and then raced, 53 yards by the time the ground stopped shaking, to set up the winning score.

"He just keeps delivering," outside linebacker Jadeveon Clowney said of Tannehill. "I think he'll make every pass on the field if you give him time in the pocket. He's a leader. He's always in the building early and staying late. You can see that. That comes from wanting to be one of the best quarterbacks in the league, I think (and) he's surprising me. I was just telling the boys, 'Man, he keeps getting better and better every week.' It's fun to watch."

On outcome-deciding drives at the end of regulation and overtime this season, Tannehill is 21-of-28 for 213 yards passing, guiding the Titans into position for one tying and four winning scores. Mike Vrabel sees "just a control and a calmness" in his QB, the coach said. "You have to have done it with some consistency to be able to build that kind of confidence." The fact Tennessee keeps getting itself into those pinches, largely because its defense can't seem to stop anybody, is a worry for another day. At least this team knows there is always hope if it's close at the end. Rather, something better than hope: belief.

"It's not a situation you want to be in every week," Tannehill said, "but we found ourselves in that situation multiple times throughout the season and there is a ton of confidence and belief in each other that we're going to march the thing down and play our game and finish with a win. Today, for the fourth time, we were able to do that."

Tannehill and the Titans were unflappable even after they blew a near-perfect 14-0 start and 21-10

halftime lead. Even after starting left tackle Taylor Lewan left with an injury and J.J. Watt blew by his replacement for a blindside stripsack on Tannehill to set up a Texans touchdown. Even after Tannehill made his one bad throw of the day, a deep shot that was just a tad too deep and got picked off, setting up Houston's go-ahead touchdown drive in the fourth quarter. When the Titans got it back at their own 24-yard line with 1:50 to go, Tannehill told his teammates, "This situation is not new for us; let's just go do

what we do."

He completed eight consecutive passes to six different guys for 76 yards, hurried up to the line as the final seconds of regulation ticked down and — with Tennessee out of timeouts — when almost everyone expected a spike to kill the clock, lofted a perfect spiral to the leaping, twisting, toe-tapping Brown. Two of the biggest throws on that drive were to tight end Anthony Firkser, who caught eight balls for 113 yards on a day Jonnu Smith hobbled off early and never returned. Tannehill just works with whatever you give him.

"He's been running our offense with precision," safety Kevin Byard said. "Glad to have him as our franchise quarterback."

It's little wonder why the Titans had faith when, after winning the overtime coin toss, Tannehill called game.

"Let's go win it," he said in the huddle. "And that's what we did."

Ho-hum. Shrug. No big deal, because it just always goes that way with this guy at quarterback. Does that not sound a lot like an MVP? Of course, it helps to have another MVP candidate in the backfield with him — and to have a brilliant young offensive coordinator, 38year-old wizard Arthur Smith, calling perfectly timed plays. The system certainly helps, Tannehill does so much damage off play-action because of the respect Henry commands. He never did anything like this in Miami, after all.

RYAN TANNEHILL

But if this keeps up, especially next week against Ben Roethlisberger and the also-undefeated Pittsburgh Steelers, Tannehill is going to find himself seriously in the discussion. Because how many players have truly been more valuable to a franchise than Tannehill since he took over and the Titans took off last season?

"I'm just trying to win games," he said Sunday when asked about the MVP race, just as Brown predicted he would. "Those things will take care of themselves. For me, it's just about going out, performing with my team, leading my team to wins, and playing good football. Like I said, those other things will take care of themselves."

NO SECRET, NO FLUKE

BY RYAN TANNEHILL THE PLAYERS' TRIBUNE OCTOBER 23, 2020

"Let's go win it."

That's all I said to the guys before we took the field in overtime against the Texans last Sunday. I didn't need to say anything else. The whole second half had been an emotional roller coaster, and honestly, it was draining. But looking around at the guys in the huddle, I could see that everyone knew what we had to do. We had an opportunity to end it, and we had a common belief and confidence in each other that we could march down the field and finish with a win.

And that's what we did.

I've always said that there's nothing that this team can't handle. That game — and this whole season, really — has been a perfect example of that. It's been a year full of adversity. COVID. Quarantine. Limited practice. Zoom meetings. Games rescheduled. If you would have told me after last season that these would be the kinds of challenges we'd face in 2020, I would have said you were crazy.

But here we are.

And through it all, we're 5–0.

None of the wins have come easy. But if this team has proved anything, it's that we thrive in those types of situations. That's one of the things I love about this group. Adversity doesn't faze us. It excites us. We don't make excuses, and we welcome every challenge.

That's especially true for me. I mean, I wouldn't be where I am now if I hadn't faced so much adversity throughout my career. It brought me here. It made me.

Since coming to Tennessee, I've had a lot of people asking me what I've been doing differently. They assume that I made some big adjustment to my game, like there's

no way that the guy who used to play for the Dolphins could possibly be the same quarterback they're seeing now. I must be a different player. So what had I changed?

The truth is: I didn't do anything different. I didn't change anything.

But that doesn't mean that nothing's changed.

Look, I don't care what your job is. Nobody likes to get demoted. And that's what happened when the Dolphins traded me to Tennessee. I had been the starter in Miami my entire career, and after the 2018 season, when they fired the head coach, I knew I was done there. Nobody explicitly told me that, but it didn't take much for me to read between the lines. I didn't know if I would be cut or traded. I just knew I wouldn't be back.

The toughest part was probably that everything was out of my control. I remember looking around the league and thinking that there were a few teams in the market for a starting quarterback, which I still believed I could be.

Then free agency started, and one by one those spots got filled. And I was just kind of sitting there, helplessly, waiting for something to happen.

When I got word that I had been traded to Tennessee, I knew it was to be a backup. And that was a tough pill to swallow. I remember having some difficult and very real conversations with my wife, Lauren. We never talked like I was done with football, but we did consider the possibility that maybe, moving forward, this was my future — being a backup. That would likely mean moving from team to team, changing cities, moving our family every couple of years ... who knows?

That was a real fear. I mean, how many times do you see a starter go to another team as a backup and then work his way back into a starting role?

I don't know the answer.

All I know is, it's rare.

Lauren likes to make fun of me for being eternally optimistic. She says that I live in an alternate reality where life is always good and everything's going to turn out great. And she's right. I'm the kind of person who likes to look on the bright side of things.

That's the mindset I brought with me to Tennessee.

It was a one-year deal. So even though I knew I was going to be the backup, I was still optimistic that an opportunity would come for me to be a starter again the following year — maybe in Tennessee, maybe somewhere else. I didn't know.

I just had faith.

But it didn't take long for me to realize that I was going to like it in Tennessee.

From the first time I walked into the building, I loved the vibe of the place, the tone that had been set. And that starts with Coach Vrabel. He's a straightforward guy. He's going to say what's on his mind. No sugarcoating. He lets his players know exactly what's expected of them. And if you can't get the job done, he'll find someone else who will.

I love that mentality.

And as I got to know my teammates, it became pretty clear that they had bought into Coach's philosophy. I saw that this was a group of men who love the game, love each other and want to win.

I also saw that they loved their quarterback, Marcus Mariota. I grew to love him, too.

And that leads me to probably one of the biggest adjustments I had to make in Tennessee.

Not being the starter.

I remember my first game in a Titans uniform. It was Week 1 last

season, on the road in Cleveland. I was in the locker room before the game, and while I was getting dressed, I saw that the guys around me all had their headphones on, getting into whatever zone they needed to get into to perform on the field.

But not me.

I was just ... getting dressed. I wasn't preparing to start. I wasn't preparing to lead.

I was preparing to stand on the sideline.

And be ready.

Just in case.

That was kind of a low moment for me. As football players, we live to compete on Sundays. When I wasn't being asked to do that anymore, it was humbling. And all I could really do was swallow my pride and do whatever I could to get better so I would be ready when an opportunity presented itself. I didn't have any other choice.

In Week 6, I got that chance. I took over for Marcus against Denver, and a few days later, I was named the starter for Week 7. And I'll be honest ... it was a little awkward at first. I had seen how much these guys loved Marcus, and now he was sliding into that support role that I had played for him the first few weeks. It was the kind of situation that — if you don't have the right guys, the right leadership and the right culture — can tear a team apart.

But I think it actually brought us closer together.

Because I knew how much the guys loved Marcus, I didn't come off the bench guns blazing like I was taking over the team. I just took it game by game. I listened to my receivers and we talked about what we were seeing on the field and what we expected from each other. We grew together as an offense and, over time, I earned their respect.

And through it all, we were able to string together a few wins and earn a playoff berth.

When the playoffs came around, a lot of people asked me about the fact that I had never played in a playoff game before. Was I feeling the pressure? Was I worried about my lack of playoff experience? Was I nervous?

What those people didn't realize was that I had basically been playing the equivalent of playoff games all season.

For my job.

When I took over as the starter in Week 7, nobody told me I would remain the starter. Nobody said it was my job to lose. We just took it week by week. So I went into every game knowing that if I didn't play well, Marcus was right there, ready to go. One bad game and it could all be over for me. One loss and I could be out.

And when you've gotten accustomed to basically playing for your football life every week, the pressure of a playoff game doesn't faze you.

Also, I had Derrick Henry to hand the ball off to, and he was heating up down the stretch in a way that I had never seen before.

Derrick is a special player. He has the size and physicality to get the tough yards between the tackles, but if you get him in the open field he also has the speed to take it to the house. And he's the kind of player who wears defenses down. I mean, if he gets to his fourth or fifth step clean, that's 250 pounds coming downhill at you. You might feel good about tackling that in the first quarter. But in the fourth quarter, when you're tired and beaten down ... he's just getting going. So it's like he gets stronger as the game goes on.

He showed that in the playoffs last season.

He made my job easy.

Obviously, we came up short against Kansas City in the AFC championship game, which was tough because we knew we had put everything we had into it. And while we were proud of what we had accomplished, we also knew we had a lot of work to do, and we couldn't wait to get back to it this season.

We know that some people look at what this team did last year as a fluke. And that's fine. The only thing that matters is what the people inside our building think. Last season was a year of growth. But looking back on it now, I think it prepared us perfectly to handle the adversity and uncertainty we've faced this season.

Especially in these last two games.

I mean, the first three games were tight. We had to grit out some tough wins. But when I think about that Bills game ... we had a crazy couple of weeks going into that one.

First, there was finding out that people within our organization had tested positive for COVID. So obviously, the first thing on our minds was those people and their families, wishing them fast and full recoveries. Then there was the uncertainty around our schedule. One minute we're practicing, the next, we're not. It's Zoom meetings and virtual walk-throughs. One game gets rescheduled, another postponed. Next thing you know we're playing on a Tuesday night.

And I'm not criticizing anyone or anything. We were under a lot of heat, too. This is literally a situation that nobody has ever had to deal with before, and we were the first team to really experience it and have it adversely affect us. And I think we'll all get better at handling these types of situations as we move forward, learning as we go.

But the fact that we were able to go out as a team and shake all that off and get a big win against a really tough Bills team — I think that's a testament to this team and our entire organization. I think we took that

adversity, used it to motivate ourselves, and more than anything, after not knowing if or when we'd be able to play again ... I think we went out there against the Bills and just had fun.

A perfect example is the touchdown run I had at the end of the first half.

Look, we don't have many plays that are designed runs for me. And Art Smith, our OC, doesn't take too kindly to me lobbying for them. But sometimes, when the opportunity to scramble comes up, you just gotta take it. So that's what I did.

It wasn't a very smooth landing on that celebration leap into the end zone, I know. I wish I could have that one back for a do-over.

But that play — and having my teammates embracing me after, and having fans back in the stands and having my wife and kids there — it all kind of came together to exemplify the kind of confidence we're playing with and the fun we're having.

That, and Derrick Henry's stiff-arm.

That was probably one of the meanest stiff-arms I've ever seen. I think when it happened I may have screamed, "Holy crap!"

But that's kind of how this team is. I think we always play with a little chip on our shoulder. But when you take that attitude and that mindset, and you turn us loose to just go out, execute and have fun....

I don't think there's anything this team can't do.

This team, this organization — it's a family. There's no other group of guys I'd rather go to battle with. And I know that whatever adversity comes next, no matter the circumstances, we'll be up for the challenge.

I know we've got a big one this week against Pittsburgh. That's a well-rounded team that rightfully commands a lot of respect. To beat

them, we've got to be at our absolute best

But that's what we're always striving for. Every day we're just looking to take the next step and reach a level we weren't able to last season. That's what I'm most excited about now: pushing myself and the rest of these guys to do more than what we thought we were capable of.

I guess that's really what changed when I came to Tennessee. I just took the next step in a never-ending growth process. I'm more driven because I've been humbled by my adversity in Miami. I'm a better leader today because of everything I've been through in my career. I'm a better quarterback because of the coaches and players around me. I'm a better husband because Lauren and I grew closer during these crazy couple of years that saw us not only change cities, but also welcome our second child. I'm a better father because now, when I come home from work, I just try to enjoy the madness of life with little kids. My days are filled with football and family, and I absolutely love it.

So there's no one thing that's different. There was no one moment when it all clicked. There's no secret. There's just me, my family, this team and this city, all overcoming adversity and growing together to hopefully accomplish something great.

I think that with this 5–0 start, we're on our way toward that. And whatever adversity comes our way next, I know we'll be ready.

#TITANUP

AFTER 16 STARTS WITH TITANS, HOW DOES RYAN TANNEHILL COMPARE WITH NFL'S BEST?

BY TURRON DAVENPORT ESPN OCTOBER 29, 2020

NASHVILLE, Tenn. -- If you were to make a list of elite NFL quarterbacks, Tennessee Titans signal-caller Ryan Tannehill might not be included.

Tannehill, 32, started his first game for the Titans in Week 7 last season. taking over for Marcus Mariota. Tannehill's magical 2019 season featured a 70.3 completion percentage and a 9.6-yard average per attempt -- both career highs. He joined San Francisco 49ers quarterback Joe Montana (1989) and Sammy Baugh (1945) of the New York Giants as the only passers in NFL history to complete at least 70% of their passes and average at least nine yards per attempt in a single season, according to ESPN Stats & Information.

Tennessee started last season with a 2-4 record but experienced a resurgence after Tannehill took over, leading the Titans all the way to the AFC Championship Game, where they lost to the eventual Super Bowl champion Chiefs. Despite some speculation the Titans would try to woo Tom Brady, Titans GM Jon Robinson was convinced Tannehill should remain their starting quarterback and signed him to a four-year, \$118 million contract in March.

But entering this season, there were still doubts on whether Tannehill could sustain that level of play beyond a 10-game stretch.

The Titans are 5-1, and Tannehill has now started a full season's worth of games with the Titans. The numbers show Tannehill has arguably earned a place among the top quarterbacks in the league.

Coordinator Arthur Smith's offense has allowed Tannehill to showcase

his playmaking ability a lot more than when he was with the Miami Dolphins.

Where Ryan Tannehill ranks

Where does Tannehill stand versus other quarterbacks over the past 16 regular-season games? (Minimum of 10 games played)

"The things that he's being asked to do in this offense are different than what he was being asked to do in Miami," Pittsburgh Steelers coach Mike Tomlin said before facing Tannehill and the Titans in Week 7.

"The way we run our offense helps everybody. It all works together," Tannehill said. "I am thankful to be a part of this scheme. I love working with Arthur [Smith]. He does a great job preparing us and changing things up, keeping defenses trying to adjust."

12.5 Tannehill averaged interceptions per season when he was with the Dolphins. He has thrown eight interceptions in 16 starts for Tennessee. In 16 starts for the Titans dating to Week 7 last season, Tannehill ranks among the top five quarterbacks in QBR, completion percentage and touchdowns-to-interceptions ratio. Tannehill's 8.85 yards-per-attempt average over that time span is more than any other quarterback.

ESPN analyst and former NFL quarterback Dan Orlovsky believes Tannehill should be considered among the top five quarterbacks in the league.

"His performance and production are," Orlovsky said. "The four main areas you ask are third downs, red zone, the fourth quarter and either execute the scheme flawlessly or go above. He executes at such a flawless level."

It's safe to say Tannehill is effectively executing the Titans' scheme. Tennessee had averaged 16.3 points per game over the first six games in 2019 before Tannehill became the starter. Since he took over in Week 7 last season, The

Titans have averaged 29.5 points per game.

Some of the credit for that will rightfully be directed to running back Derrick Henry. If we include playoff games when looking at the last 16 games Henry and Tannehill played together, Tannehill has 36 touchdown passes and Henry has 2,005 rushing yards. According to the Elias Sports Bureau, Tannehill and Henry are the only teammates in NFL history with at least 30 touchdown passes and 2,000 rushing yards in a 16-game span.

"MVP, MVP," Henry said of Tannehill. "Let's start the campaign right now. We ain't going to get too high, but MVP, I think he should be that conversation, definitely."

Tannehill has become one of the most efficient quarterbacks, especially in the red zone, where he has thrown 27 touchdown passes in 16 games ranks second only to Russell Wilson's 29. In the last 16 games, Tannehill's red zone completion percentage of 77 is tops among all quarterbacks.

But it goes beyond just the personal numbers. As a team, Tennessee has scored touchdowns on 46 of their 55 trips to the red zone in the last 16 games with Tannehill. Their 83.6 red zone touchdown scoring percentage is easily the best in the NFL over that stretch.

The Titans believe they are never out of a game with Tannehill under center. Since taking over last season, Tannehill has led Tennessee to seven game-winning drives in the fourth quarter, which is the most in the league.

"We always had confidence in him," receiver A.J. Brown said of Tannehill. "He tells us what he wants and he demands what he wants so he can deliver a good ball. MVP stuff. I think he's playing really well right now. Like I said with him, the only thing he cares about is wins. He doesn't care about stats and all that. All he wants to do is win."

TITANS SAFETY KENNY VACCARO BECAME A FAN FAVORITE IN NASHVILLE

BY ERIK BACHARACH THE TENNESSEAN MARCH 22, 2019

In the sewers of the Twitterverse, haters and criticizers and doubters run rampant. Anonymity has a way of bringing out the ugliest in people, and Kenny Vaccaro is well aware of it

But that's precisely why Vaccaro was a bit taken aback these past few months, after the Titans' 2018 season ended and the issue of resigning the Titans safety was a popular discussion topic among Titans fans. On Twitter, Vaccaro's own supporters-versus-haters ratio was off the charts... in a good way.

"Usually you're going to get at least a couple trolls in there like, 'You suck.' But there wasn't," Vaccaro said on March 14, three days after the team re-signed him to a fouryear deal worth \$26 million (with \$11.5 million guaranteed). "Titans fans were great. I couldn't find too many trolls."

So Vaccaro's Twitter feed became a running testament to the phenomenon. He'd retweet all the positive sentiments thrown at him by fans. He also said he was prepared to do the same for any negative jabs taken at him – he just couldn't find any.

"It really wasn't a campaign," Vaccaro said, "like, 'Sign me, sign me, sign me, sign me.' I was really like, this is me just retweeting everything I'm getting. There was just no negativity in the tweets."

It was a marvel on a social medium that serves as a home for trolls. But really, it was no wonder Vaccaro emerged as a fan favorite, and no wonder he had throngs of fans clamoring for his re-signing.

There was the crushing hit Vaccaro laid on James White for a loss of three yards on the New England

KENNY VACCARO

Patriots' opening play from scrimmage on Nov. 11, a tone-setter of sorts in the Titans' 34-10 pummeling of the Super Bowl champs.

Ty Wurth @WurthDraft Sheesh Kenny Vaccaro

There was the time when Giants tight end Rhett Ellison laid an impact block on Vaccaro on Dec. 16, causing the safety to lose his helmet but failing to stop him from helping gang tackle running back Saquon Barkley in the Titans' first shutout in 18 years.

Brian Baldinger

J

@BaldyNFL

.@titans defense "Siempre" starts with stuffing the run and when @KennyVaccaro4 loses his "bucket" it doesn't deter him from the mission. #BaldysBreakdowns

There were a ton of those types of instances scattered throughout the 2018 season, when Vaccaro's physicality played a key part in a big defensive play. They added up, and by the time 2019 hit, fans wanted No. 24 back.

The feeling was mutual.

"I wanted to be back, I'll say that," Vaccaro said with a smile during his press conference last week. "It was always an easy decision for me."

Vaccaro first was brought to Nashville on a one-year deal in August. After Johnathan Cyprien went down with an ACL tear in training camp, Titans general manager Jon Robinson brought in Vaccaro as a replacement.

A season later, it's easy to call the move a success.

"I appreciate it. I'm thankful for the opportunity," Vaccaro said. "I want to give a shout out to Cyp, too. He text me yesterday. I'm going to get emotional. Him getting hurt ... He's just a good dude."

Vaccaro stumbled through that unprompted shout out to Cyprien. He clearly wanted to say more, but emotions prevented him from doing so until he was asked again about the player he replaced.

"Him kind of welcoming me with opening arms, being the stand-up class act he is, it's tough," Vaccaro said. "Because he kind of knew. The writing was on the wall after the season, but (at) the same time he's just a great dude. I appreciate the way he handled the situation. (With) a lot of people there's going to be jealousy. There's going to be praying for somebody's downfall almost. But I never felt that (from him). I just appreciate him."

Yet another instance of Vaccaro giving Titans fans a reason to have his back.

"I saw the clip where he kind of got a little choked up yesterday and thought that was really cool," Robinson said. "Kind of speaks to his passion for football and the camaraderie in that room. Kenny's a real passionate football player. We were fortunate that he was available last August when Cyp went down. He did a great job coming in and acclimating himself to our football program and earned it."

TITANS SAFETY KENNY VACCARO WANTS TO MAKE IMPACT ON AND OFF THE FIELD

BY JIM WYATT TENNESSEE TITANS AUGUST 28, 2020

NASHVILLE – On the football field, Titans safety Kenny Vaccaro lets his pads – and helmet – do the talking.

Off the field, he wants to spend his time talking about something more important than a game.

Vaccaro, in his eight NFL season, started off his video conference call with reporters on Friday by saying he doesn't want to talk about football with media this season.

Instead, Vaccaro wants to use his voice to discuss social injustice, systemic oppression, racism and police brutality following the recent events in our country, from the recent shooting of Jacob Blake by police in Kenosha, Wisconsin to George Floyd's murder by a Minneapolis policeman back in May.

"With all due respect, I'm really not going to talk football when I come into these meetings in light of recent events that have been happening around the country. I just think for me and my platform, my duty is to speak on the things that are happening and that's just my stance. I'm just not going to talk football this year," Vaccaro said.

"I just think football is not the most important thing right now – it is family, it is your brothers in the locker room, it is the systematic oppression, the racial injustices going on. It is bigger than ball."

Kenny Vaccaro: The Next Step is Taking Action

On Thursday, the Titans canceled practice and the team spent the day discussing matters as a team. Vaccaro said he wants to join others on the team in making a positive

KENNY VACCARO

change in the Nashville community, and across the country.

In emotional pleas on Thursday, Titans safety Kevin Byard and quarterback Ryan Tannehill stood with their teammates to address the subjects of social injustice, racism and police brutality, while vowing to stand together as a team.

"For me, the next step is taking action, getting in the communities and being a shining light, an example," Vaccaro said. "The leaders of the team got together, and we talked about different things we can do, maybe on our off days to show action, to show that we really want change and we are not just talking about it.

"Canceling a practice, we didn't do that because we didn't want to ball out. We did that because we felt it was right to talk about all the different emotions everybody was going through as a team, make sure that we respected everybody and let everybody know that we are a family, and our football team needs to be a shining light to the outside world, and how it needs to be done, how people need to be treated.

Titans Players Stand in Unity on Social Injustice Issues

"I don't think sitting out a practice is going to stop police from killing Black men," Vaccaro continued. "I think sitting out of practice allowed us to get together and talk about a plan with our team and put that plan to action and not just skip practice and go home and just miss a day because of things that happened. We spent hours upon hours talking about different ideas and things we can do."

Titans head coach Mike Vrabel on Thursday mentioned the team's plan to "Zoom With a Titan," a way the organization can teach children. Vrabel said he wants to recreate the atmosphere in schools so it's like it is in the building at Saint Thomas Sports Park, one that consists of love, hard work, compassion, equality and accountability.

Vaccaro said he's looking forward to that endeavor, and he's also looking forward to finding other ways the team can make a difference outside of football.

Vaccaro, the father of two young sons, said it's important to influence the youth to make it a better place. Vaccaro said he teared up in a team meeting on Thursday when discussing difficult topics as it relates to social injustices, and his kids

TITANS TOP PICK: 'I AM GEORGE FLOYD'

BY DAVID BOCLAIR SI.COM JUNE 2. 2020

At 6-foot-7, 340 pounds, Isaiah Wilson is someone who stands out in a crowd.

In a thoughtful and poignant social media post Sunday, however, the 21-year-old Tennessee Titans first-round draft pick, expressed the feeling that he is as anonymous as another African American when viewed through the lens of racism.

joined many Wilson professional athletes in the U.S. and across the world with a public reaction to the death of George Floyd last week in Minneapolis and the protests – peaceful and violent – that have taken place across the country in recent days. Floyd died while in police custody, and videos recorded by bystanders showed one of the arresting officers knelt on the back of his neck for nine minutes Floyd complained of while difficulty breathing.

"My heart hurts because I am George Floyd," Wilson wrote. "When I take off the uniform and I'm no longer on the field I am George Floyd. My family is George Floyd. My friends are George Floyd. If you don't understand the sentiment practice empathy and think about if your family/friends didn't survive a police encounter for drinking a beer too young. (I'm) not political. (I'm) for humans. A balanced equilibrium where we are all the same. Please be safe during this trying time."

Isaiah "Panda" Wilson



@_LayZay_

View image on Twitter

Wilson was raised in Brooklyn, N.Y. and spent the past three years at the University of Georgia. The Titans selected him with the 29th

ISAIAH WILSON

pick in the 2020 NFL Draft with the idea that he will be their starting right tackle for years, possibly as soon as this fall.

"I want to become most polished player that I possibly can," he said on draft day. "I think I have a lot of physical gifts and I've put a lot of things on tape, and if I refine those things and polish those things, I can be a great player for this organization. That's my goal."

Based on his latest comments, he has a chance to be a team spokesman as well.

LOGAN WOODSIDE

BATTLING IS IN LOGAN WOODSIDE'S BLOOD; THE TITANS BACKUP QB WON'T GO AWAY

BY KYLE TUCKER THE ATHLETIC AUGUST 27, 2020

NASHVILLE — Pat O'Hara laughed like a guy who has had both a nagging dermatological irritation and worked with Logan Woodside for parts of the last three seasons. The Tennessee Titans' quarterbacks coach let out a cackle that suggested the analogy was spot-on when he heard how Woodside's high school coach described the 25-year-old OB.

"He's like a bad rash," said Chris Tracy, who coached Woodside at Franklin County (Ky.) High. "He just won't go away."

Both Tracy and O'Hara mean that as a genuine compliment about a guy without a single regular-season NFL snap to his credit who is still somehow heading into his third consecutive September with the Titans. It's always kind of been this way with Woodside and football. At every level, he's been the second (or third) choice initially, the guy who was supposed to just give it up, but refused to accept that.

"It's made him really mentally tough, which is a trait you have to have when you play quarterback in the NFL," O'Hara said. "There's a lot of different things that come at you and it's a critical position that is criticized. He's really battled and earned everything he's gotten over the years, and all of those things make him who he is now, which is a tough, competitive guy who works extremely hard and now he's put himself in position to compete to be our backup."

Woodside's bio doesn't really read like that of an underdog. He threw for 5,511 yards, ran for 845 yards and totaled 86 touchdowns in two seasons at Franklin County. He was Mid-American

Conference Offensive Player of the Year in

2017, became Toledo's career record-holder for passing yards (10,514), touchdowns (93) and quarterback efficiency rating. He was an NFL Draft pick in 2018, starting AAF quarterback in 2019 and the Titans' clear No. 2 QB entering camp this summer.

But look closer. His first high school coach moved him to running back, so he transferred into Tracy's program — and still had to fight off a returning senior starter to win his first quarterback competition. After struggling to get Power 5 schools to notice the 6-foot-1 QB, he was finally in line to be the man at Toledo before Phillip transferred in from mighty Alabama and beat him out in preseason twice. The euphoria of being selected in the seventh round by the Cincinnati Bengals, a franchise 80 miles from where he grew up in Frankfort, Ky., vanished when he was arrested for DUI, struggled on the field and was cut in the preseason.

He wasn't even the first quarterback the San Antonio Commanders selected in the AAF draft. Or the second. He was the third choice at his position for a start-up minor league franchise. But it could've been worse. For about a month between the Bengals Commanders gigs, he worked at an L.A. Fitness in Cincinnati, allegedly selling memberships but mostly trying not to be recognized by anyone and "figuring out how to get myself back playing football somewhere, anywhere," Woodside said. "I realized that working a regular job was not something I wanted to do for the rest of my life. I was about as miserable as you could be. I had such an unbelievable opportunity, and I didn't take full advantage of it. That's something I look back on now as a big mistake, but one that I've really learned and grown from."

For once in his football-playing life, Woodside had allowed himself to believe he'd arrived once he got drafted. Tracy said his former pupil was back home that summer bragging about which flashy car and other extravagant things he planned to buy with his NFL riches. For just a moment, he let go of the scratchand-claw mentality that had gotten him there, and it almost cost him a shot at professional football.

"I prayed for him quite a bit during that time — and I told him that," Tracy said. "You're a 21-year-old kid and people are telling you how good you are and you just got drafted and you're dreaming about all the ways you're going to spend all that money. And I can't tell him, 'No, you're not. That's not how it's going to work.' Because I'm just another dumb old guy if I say that. But he wasn't focused. He was worried about the other stuff too much. It makes you realize, because Logan has a great family and great network of support, how hard it must be for kids who don't have that behind them when people start throwing money at them and telling them how great they are. I saw Logan after the Bengals cut him and told him my prayer for him: That he get his mind right so his ability can take over and he can show everybody what he can do."

The AAF afforded a refocused Woodside exactly that opportunity. He beat out the other two QBs, including former North Carolina star Marquise Williams, completed 58 percent of his passes 1,385 yards, with 10 touchdowns/2-point conversions and eight interceptions in eight games before the league folded. He approached that season like an extended NFL preseason, a chance to put something on film and prove he can run an offense against other pros if asked. He got a chance to back that up in actual NFL games last fall, when the Titans, who'd signed him to their practice squad briefly in 2018, brought him to

Woodside rose to the occasion again, completing 60.5 percent of his passes for 539 yards, four touchdowns and no picks in four exhibitions. With both Ryan Tannehill and Marcus Mariota on the roster, though, he was relegated to the practice squad. There, after

suffering a season-ending injury, is actually where Woodside impressed his coaches and teammates most. He stuck around the facility, stayed in meetings, refused to disconnect from the offense and tried to learn all he could while rehabilitating his throwing arm. Offensive coordinator Arthur Smith noted that Woodside is "consumed by" preparation.

"He's very inquisitive. Last year, he asked a lot of great questions and I feel like he grew a lot, even though he wasn't out there practicing with us," said Tannehill, a freshly minted \$100 million man, fresh off an AFC title game appearance and secure in his starting job. "I felt like he really got a lot out of last year and so far he's carrying that into 2020. He loves the game, he loves preparing, he loves everything about it. I love playing with guys like that, who enjoy the grind, the daily grind, the preparation, the hard work."

That's all the stuff that saw Woodside enter camp this year as the obvious favorite to be Tannehill's backup. He and rookie seventh-round pick Cole McDonald were the only other quarterbacks on the roster after Mariota moved on to the Raiders. And while Woodside didn't necessarily look sharp in early practices, he looked easily sharper than the new guy. But then Tennessee sent the new guy packing last week and brought in veteran Trevor Siemian, who owns 25 career starts and ran a similar offense to the Titans' while in Denver. Just like that, making his first 53-man roster became a much taller order for Woodside.

He did not blink, of course, because this is exactly how it's always been.

"We've challenged him in a lot of ways and he's always responded well," O'Hara said. "It doesn't faze Logan. That's not his makeup. I'm not concerned about when you bring another guy in how he's going to react. I don't think it affected him at all."

In fact, Woodside has been the sharper of the two in their first week

LOGAN WOODSIDE

of competition. Siemian is still acclimating to his new team, to be fair, but Woodside's throws have been more accurate and more on time — especially on Monday when most of the veterans got a day off from practice and coaches took a long look at their second and third strings. Siemian threw one ugly interception and should've had another, while Woodside slung several strikes and had no catastrophic errors. He looks like a guy who has complete grasp of the offense now and can command the huddle.

"Doesn't surprise me one bit," Toledo coach Jason Candle said. "The competitive spirit of that young man has always been at the forefront, very obvious to anyone who has ever interacted with him. We had to tell that guy twice here that he wouldn't be the starting quarterback. A lot of people would bail on you in that situation, transfer and leave. We told him there were still a couple things he needed to work on to achieve the career he wanted, and he could've pouted about that, but instead he took the coaching and made use of his time to steadily improve. By the time he left, he might've been the best ever to play here."

Woodside first lost his job to Ely, the former Crimson Tide QB, before the 2014 season. When Ely tore his ACL in Week 2, Woodside stepped right in and led the Rockets to eight wins as a sophomore. The next summer, though, he lost the job again to Ely and decided to take a redshirt season. During that year "off," he did something that stuck with his coach.

"If the starter gets hurt, you have to play because you give us the best chance to play. But if he doesn't, you're redshirting. So it's a tough spot. You really need to know the offense, so you really need to be working with the first- and second-team offense in practice," Candle said. "But he wanted to go compete and work with the scout team so that he could get our defense better for games. He thought that was how he could help us the most. We agreed

to let him do that if he agreed to come in on his own time and prepare for the game plan to run our offense if we needed him. So really, he might've done more work than anyone on our team that year. He found a way to lead us even when he wasn't in the main spotlight."

And now here he is again, the guy who just won't go away. Another new challenger to this dream that absolutely has an expiration date.

He figures he was down to his last chance before shining in the 2019 preseason. Titans coach Mike Vrabel said "these guys all know you're only going to get so many shots in this league and you've got to take advantage of it before it passes you up." Woodside realizes that even a bad rash eventually disappears. Until then, he hopes to just keep scratching where Tennessee itches.

"I never wanted anything to be easy for me, and it definitely hasn't been," Woodside said. "I think I've gained their trust, that I'm somebody who can come in the building every day on time and ready to work, just buying into what they've set (as the culture) for this franchise, and when called upon, go out and execute. One thing I've learned in this league is if you're not coming in each and every day ready, then you're going to be gone."

It says everything you need to know about Woodside, then, that he's still here.



ABRIDGED HISTORY

Updated through December 14, 2020

The non-abridged history is available in the 2020 Titans Media Guide

2019 SEASON (9-7 REGULAR SEASON, 2-1 PLAYOFFS) · 2ND PLACE AFC SOUTH

| DATE | OPPONENT | SCORE | W/L | ATT |
|---------|-----------------|-------|-----|--------|
| Sep. 8 | at Cleveland | 43-13 | W | 67,431 |
| Sep. 15 | INDIANAPOLIS | 17-19 | L | 62,849 |
| Sep. 19 | at Jacksonville | 7-20 | L | 58,613 |
| Sep. 29 | at Atlanta | 24-10 | W | 72,108 |
| Oct. 6 | BUFFALO | 7-14 | L | 66,910 |
| Oct. 13 | at Denver | 0-16 | L | 75,815 |
| Oct. 20 | L.A. CHARGERS | 23-20 | W | 62,431 |
| Oct. 27 | TAMPA BAY | 27-23 | W | 62,073 |
| Nov. 3 | at Carolina | 20-30 | L | 72,540 |
| Nov. 10 | KANSAS CITY | 35-32 | W | 68,864 |
| Nov. 24 | JACKSONVILLE | 42-20 | W | 60,926 |
| Dec. 1 | at Indianapolis | 31-17 | W | 60,361 |
| Dec. 8 | at Oakland | 42-21 | W | 52,760 |
| Dec. 15 | HOUSTON | 21-24 | L | 65,265 |
| Dec. 22 | NEW ORLEANS | 28-38 | L | 66,756 |
| Dec. 29 | at Houston | 35-14 | W | 71,794 |
| Jan. 4 | at New England | 20-13 | W | 65,878 |
| Jan. 11 | at Baltimore | 28-12 | W | 71,254 |
| Jan. 19 | at Kansas City | 24-35 | L | 73,656 |
| | | TITAN | S | OPP |

| | TITANS | OPP |
|--------------------|---------|----------|
| Total First Downs | 317 | 335 |
| Rushing | 104 | 95 |
| Passing | 177 | 213 |
| Penalty | 36 | 27 |
| 3rd Down: Made/Att | 70/185 | 74/204 |
| 3rd Down Pct. | 37.8 | 36.3 |
| 4th Down: Made/Att | 4/14 | 10/25 |
| 4th Down Pct. | 28.6 | 40.0 |
| Possession Avg. | 28:31 | 31:29 |
| Total Net Yards | 5,805 | 5,752 |
| Avg. Per Game | 362.8 | 359.5 |
| Total Plays | 949 | 1056 |
| Avg. Per Play | 6.1 | 5.4 |
| Net Yards Rushing | 2,223 | 1,672 |
| Avg. Per Game | 138.9 | 104.5 |
| Total Rushes | 445 | 415 |
| Net Yards Passing | 3,582 | 4,080 |
| Avg. Per Game | 223.9 | 255.0 |
| Sacked/Yards Lost | 56/374 | 43/276 |
| Gross Yards | 3956 | 4356 |
| Att./Completions | 448/297 | 598/386 |
| Completion Pct. | 66.3 | 64.5 |
| Had Intercepted | 8 | 14 |
| Punts/Average | 78/47.1 | 71/46.5 |
| Net Punting Avg. | 78/43.1 | 71/42.7 |
| Penalties/Yards | 99/932 | 125/1025 |
| Fumbles/Ball Lost | 21/9 | 16/9 |
| Touchdowns | 54 | 39 |
| Rushing | 21 | 14 |
| Passing | 29 | 25 |
| Returns | 4 | 0 |
| PV PERIODS 4 | | OT DTC |

| BY PERIODS | | 1 | 2 | | • | | от | PTS |
|--------------|----|----|----|----|-------|-------|----|-----|
| Team | | 69 | 77 | 11 | 0 14 | 6 | 0 | 402 |
| Opponents | | 74 | 99 | 8 | 7 7 | 1 | 0 | 331 |
| | | | | | | | | |
| SCORING | TD | RU | PA | RT | PAT | FG | S | TP |
| Henry | 18 | 16 | 2 | 0 | | | 0 | 108 |
| A. Brown | 9 | 1 | 8 | 0 | | | 0 | 54 |
| Succop | 0 | 0 | 0 | 0 | 24/25 | 1/6 | 0 | 27 |
| Tannehill | 4 | 4 | 0 | 0 | | | 0 | 26 |
| Santos | 0 | 0 | 0 | 0 | 12/12 | 4/9 | 0 | 24 |
| Sharpe | 4 | 0 | 4 | 0 | | | 0 | 24 |
| Jon. Smith | 3 | 0 | 3 | 0 | | | 0 | 18 |
| Parkey | 0 | 0 | 0 | 0 | 5/6 | 3/3 | 0 | 14 |
| C. Davis | 2 | 0 | 2 | 0 | | | 0 | 12 |
| Humphries | 2 | 0 | 2 | 0 | | | 0 | 12 |
| De. Walker | 2 | 0 | 2 | 0 | | | 0 | 12 |
| Joseph | 0 | 0 | 0 | 0 | 9/9 | 0/0 | 0 | 9 |
| J. Brown | 1 | 0 | 0 | 1 | | | 0 | 6 |
| Butler | 1 | 0 | 0 | 1 | | | 0 | 6 |
| Evans | 1 | 0 | 0 | 1 | | | 0 | 6 |
| Firkser | 1 | 0 | 1 | 0 | | | 0 | 6 |
| Kelly | 1 | 0 | 1 | 0 | | | 0 | 6 |
| D. Lewis | 1 | 0 | 1 | 0 | | | 0 | 6 |
| Pruitt | 1 | 0 | 1 | 0 | | | 0 | 6 |
| Quessenberry | 1 | 0 | 1 | 0 | | | 0 | 6 |
| Raymond | 1 | 0 | 1 | 0 | | | 0 | 6 |
| T. Smith | 1 | 0 | 0 | 1 | | | 0 | 6 |
| Wake | 0 | 0 | 0 | 0 | | | 1 | 2 |
| Team | 54 | 21 | 29 | 4 | 50/52 | 8/18 | 1 | 402 |
| Opponents | 39 | 14 | 25 | 0 | 30/35 | 21/27 | | 331 |

2-Pt Conversions: Tannehill TM 1-2 OPP 2-4

FUM/Lost: Tannehill 6/3, Henry 5/3, Mariota 3/0, A. Brown 1/0, C. Davis 1/0, Humphries 1/0, Jackson 1/1, D. Lewis 1/1, Raymond 1/1, De. Walker 1/0

| | | | | | Urban (4-2-2), Dickerson (2-2-0), Kalu (2-2-0), Bates (1-1-0), Ivie (1-0-1) | | | | | |
|-----------|-----|-----|-------|-------|---|----|-----|-----|--------|--------|
| PASSING | Att | Cmp | Pct | Yards | Yds/Att | TD | Int | Lg | Sk/Yds | Rating |
| Tannehill | 286 | 201 | 2,742 | 70.3 | 9.59 | 22 | 6 | 91t | 31/212 | 117.5 |
| Mariota | 160 | 95 | 1,203 | 59.4 | 7.52 | 7 | 2 | 75t | 25/162 | 92.3 |
| Kern | 2 | 1 | 11 | 50.0 | 5.50 | 0 | 0 | 11 | 0/0 | 66.7 |
| Team | 448 | 297 | 3,956 | 66.3 | 8.83 | 29 | 8 | 91t | 56/374 | 108.3 |
| Onnonento | Ene | 206 | 4 2EC | CA E | 7 20 | 25 | 1.1 | 624 | 12/276 | 00.4 |

| RUSHING | | | No | Yds | Avg | Lg | | TD |
|--|-----------------|---|--|--|---|---|-----------------|--|
| Henry | | | 303 | 1,540 | 5.1 | 74t | | 16 |
| D. Lewis | | | 54 | 209 | 3.9 | 17 | | 0 |
| Tannehill | | | 43 | 185 | 4.3 | 25 | | 4 |
| Mariota | | | 24 | 129 | 5.4 | 15 | | 0 |
| Jon. Smith | | | 4 | 78 | 19.5 | 57 | | 0 |
| A. Brown | | | 3 | 60 | 20.0 | 49t | | 1 |
| Dawkins | | | 11 | 26 | 2.4 | 14 | | 0 |
| Humphries | | | 1 | 1 | 1.0 | 1 | | 0 |
| Kern | | | 1 | 0 | 0.0 | 0 | | 0 |
| Raymond | | | 1 | -5 | -5.0 | -5 | | 0 |
| Team | | | 445 | 2,223 | 5.0 | 74t | | 21 |
| Opponents | | | 415 | 1,672 | 4.0 | 69 | | 14 |
| RECEIVING | | | No | Yds | Avg | Lg | | TD |
| A. Brown | | | 52 | 1,051 | 20.2 | 91t | | 8 |
| C. Davis | | | 43 | 601 | 14.0 | 38 | | 2 |
| Humphries | | | 37 | 374 | 10.1 | 30 | | 2 |
| Jon. Smith | | | 35 | 439 | 12.5 | 57 | | 3 |
| | | | 25 | 329 | 13.2 | 47 | | 4 |
| Sharpe | | | | | | | | |
| D. Lewis | | | 25 | 164 | 6.6 | 24 | | 1 |
| De. Walker | | | 21 | 215 | 10.2 | 29 | | 2 |
| Henry | | | 18 | 206 | 11.4 | 75t | | 2 |
| Firkser | | | 14 | 204 | 14.6 | 39 | | 1 |
| Raymond | | | 9 | 170 | 18.9 | 52 | | 1 |
| Pruitt | | | 6 | 90 | 15.0 | 42 | | 1 |
| Blasingame | | | 4 | 54 | 13.5 | 24 | | 0 |
| Jennings | | | 2 | 17 | 8.5 | 11 | | 0 |
| Hollister | | | 2 | 13 | 6.5 | 11 | | 0 |
| R. Davis | | | 1 | 16 | 16.0 | 16 | | 0 |
| | | | | | | | | |
| Byard | | | 1 | 11 | 11.0 | 11 | | 0 |
| Kelly | | | 1 | 1 | 1.0 | 1t | | 1 |
| Quessenberry | | | 1 | 1 | 1.0 | 1t | | 1_ |
| Team | | | 297 | 3,956 | 13.3 | 91t | | 29 |
| Opponents | | | 386 | 4,356 | 11.3 | 63t | | 25 |
| INTERCEPTIONS | | | No | Yds | Avg | Lg | | TD |
| Byard | 3 | | 5 | 79 | 15.8 | 28 | | 0 |
| , | | | 4 | 16 | 4.0 | 16 | | 0 |
| Ryan | | | 4 | 16 | 4.0 | 16 | | U |
| | | | | | | | | |
| Butler | | | 2 | 61 | 30.5 | 38t | | 1 |
| Vaccaro | | | 1 | 2 | 2.0 | 2 | | 0 |
| | | | - | | | | | |
| Vaccaro | | | 1 | 2 | 2.0 | 2 | | 0 |
| Vaccaro J. Brown Landry Team | | | 1 1 1 14 | 2 0 0 | 2.0 0.0 0.0 11.3 | 2 0 0 38t | | 0 0 0 |
| Vaccaro J. Brown Landry | | | 1 1 1 | 2 0 0 | 2.0 0.0 0.0 | 2 0 0 | | 0 0 0 |
| Vaccaro J. Brown Landry Team Opponents PUNTING | No | Yds | 1 1 1 14 8 | 2 0 0 158 204 | 2.0 0.0 0.0 11.3 | 2 0 0 38t 86 | Lg | 0 0 0 1 0 |
| Vaccaro J. Brown Landry Team Opponents PUNTING Kern | 78 | 3,672 | 1 1 1 14 8 Avg | 2 0 0 158 204 Net | 2.0 0.0 0.0 11.3 25.5 TB | 2 0 0 38t 86 | 70 | 0 0 0 1 0 |
| Vaccaro J. Brown Landry Team Opponents PUNTING Kern Team | 78 78 | 3,672 3,672 | 1 1 1 14 8 Avg 47.1 47.1 | 2 0 0 158 204 Net 43.1 43.1 | 2.0 0.0 0.0 11.3 25.5 TB 2 | 2 0 0 38t 86 In 37 | 70 70 | 0 0 0 1 0 |
| Vaccaro J. Brown Landry Team Opponents PUNTING Kern | 78 | 3,672 | 1 1 1 14 8 Avg | 2 0 0 158 204 Net | 2.0 0.0 0.0 11.3 25.5 TB | 2 0 0 38t 86 | 70 | 0 0 0 1 0 |
| Vaccaro J. Brown Landry Team Opponents PUNTING Kern Team Opponents | 78 78 71 | 3,672 3,672 | 1 1 1 14 8 Avg 47.1 47.1 | 2 0 0 158 204 Net 43.1 43.1 | 2.0 0.0 0.0 11.3 25.5 TB 2 | 2 0 0 38t 86 In 37 37 32 | 70 70 | 0 0 0 1 0 |
| Vaccaro J. Brown Landry Team Opponents PUNTING Kern Team Opponents PUNT RETURNS | 78 78 71 | 3,672 3,672 3,300 | 1 1 1 14 8 8 47.1 47.1 46.5 | 2 0 0 158 204 Net 43.1 43.1 42.7 | 2.0 0.0 0.0 11.3 25.5 TB 2 2 5 | 2 0 0 38t 86 In 37 | 70 70 | 0 0 0 1 0 B 0 0 |
| Vaccaro J. Brown Landry Team Opponents PUNTING Kern Team Opponents | 78 78 71 | 3,672 3,672 3,300 No 12 4 | 1 1 1 14 8 Avg 47.1 46.5 FC | 2 0 0 158 204 Net 43.1 43.1 42.7 | 2.0 0.0 0.0 11.3 25.5 TB 2 | 2 0 38t 86 In 37 37 32 | 70 70 | 0 0 0 1 0 B 0 0 |
| Vaccaro J. Brown Landry Team Opponents PUNTING Kern Team Opponents PUNT RETURNS Humphries Raymond Jackson | 78 78 71 | 3,672 3,672 3,300 No 12 4 3 | 1 1 1 14 8 47.1 47.1 46.5 FC | 2 0 0 158 204 Net 43.1 43.1 42.7 Yds 78 45 26 | 2.0 0.0 0.0 11.3 25.5 TB 2 2 5 Avg 6.5 11.3 8.7 | 2 0 0 38t 86 In 37 37 32 Lg 21 14 | 70 70 | 0 0 0 1 0 0 0 0 0 TD 0 |
| Vaccaro J. Brown Landry Team Opponents PUNTING Kern Team Opponents PUNT RETURNS Humphries Raymond Jackson R. Davis | 78 78 71 | 3,672 3,672 3,300 No 12 4 3 2 | 1 1 1 14 8 47.1 47.1 46.5 FC | 2 0 0 158 204 Net 43.1 43.1 42.7 Yds 78 45 26 9 | 2.0 0.0 0.0 11.3 25.5 TB 2 2 5 Avg 6.5 11.3 8.7 4.5 | 2 0 0 38t 86 In 37 37 32 Lg 21 14 17 10 | 70 70 | 0 0 0 1 0 8 0 0 0 0 |
| Vaccaro J. Brown Landry Team Opponents PUNTING Kern Team Opponents PUNT RETURNS Humphries Raymond Jackson R. Davis Sims | 78 78 71 | 3,672 3,672 3,300 No 12 4 3 2 1 | 1 1 1 14 8 47.1 47.1 46.5 FC | 2 0 0 158 204 Net 43.1 43.1 42.7 Yds 78 45 26 9 11 | 2.0 0.0 0.0 11.3 25.5 TB 2 5 4vg 6.5 11.3 8.7 4.5 11.0 | 2 0 0 38t 86 In 37 37 32 21 14 17 10 11 | 70 70 | 0 0 0 1 0 0 0 0 0 0 |
| Vaccaro J. Brown Landry Team Opponents PUNTING Kern Team Opponents PUNT RETURNS Humphries Raymond Jackson R. Davis Sims Team Team | 78 78 71 | 3,672 3,672 3,300 No 12 4 3 2 1 | 1 1 1 1 14 8 47.1 47.1 46.5 FC 19 7 1 3 0 | 2 0 0 158 204 Net 43.1 43.1 42.7 Yds 78 45 26 9 11 169 | 2.0 0.0 0.0 11.3 25.5 TB 2 5 6.5 11.3 8.7 4.5 11.0 | 2 0 0 38t 86 In 37 37 32 21 14 17 10 11 21 | 70 70 | 0 0 0 1 0 0 0 0 0 0 0 0 0 0 |
| Vaccaro J. Brown Landry Team Opponents PUNTING Kern Team Opponents PUNT RETURNS Humphries Raymond Jackson R. Davis Sims | 78 78 71 | 3,672 3,672 3,300 No 12 4 3 2 1 | 1 1 1 14 8 47.1 47.1 46.5 FC | 2 0 0 158 204 Net 43.1 43.1 42.7 Yds 78 45 26 9 11 | 2.0 0.0 0.0 11.3 25.5 TB 2 5 4vg 6.5 11.3 8.7 4.5 11.0 | 2 0 0 38t 86 In 37 37 32 21 14 17 10 11 | 70 70 | 0 0 0 1 0 0 0 0 0 0 |
| Vaccaro J. Brown Landry Team Opponents PUNTING Kern Team Opponents PUNT RETURNS Humphries Raymond Jackson R. Davis Sims Team Opponents | 78 78 71 | 3,672 3,672 3,300 No 12 4 3 2 1 | 1 1 1 1 14 8 47.1 47.1 46.5 FC 19 7 1 3 0 | 2 0 0 158 204 Net 43.1 43.1 42.7 Yds 78 45 26 9 11 169 | 2.0 0.0 0.0 11.3 25.5 TB 2 2 5 Mvg 6.5 11.3 8.7 4.5 11.0 7.7 9.0 | 2 0 0 38t 86 In 37 37 32 21 14 17 10 11 21 | 70 70 | 0 0 0 1 0 0 0 0 0 0 0 0 0 0 0 0 0 0 0 0 |
| Vaccaro J. Brown Landry Team Opponents PUNTING Kern Team Opponents PUNT RETURNS Humphries Raymond Jackson R. Davis Sims Team Team | 78 78 71 | 3,672 3,672 3,300 No 12 4 3 2 1 | 1 1 1 1 1 1 1 1 1 1 1 1 1 1 1 1 1 1 1 | 2 0 0 158 204 43.1 43.1 42.7 Yds 78 45 26 9 11 169 269 | 2.0 0.0 0.0 11.3 25.5 TB 2 5 6.5 11.3 8.7 4.5 11.0 | 2 0 0 38t 86 In 37 37 32 21 14 17 10 11 21 42 | 70 70 | 0 0 0 1 0 0 0 0 0 0 0 0 0 0 |
| Vaccaro J. Brown Landry Team Opponents PUNTING Kern Team Opponents PUNT RETURNS Humphries Raymond Jackson R. Davis Sims Team Opponents KICKOFF RETUI Raymond Jannings | 78 78 71 | 3,672 3,672 3,300 No 12 4 3 2 1 | 1 1 1 1 1 1 1 1 1 1 1 1 1 1 1 1 1 1 1 | 2 0 0 158 204 Net 43.1 43.1 42.7 Yds 78 45 26 9 11 169 269 Yds | 2.0 0.0 0.0 11.3 25.5 TB 2 2 5 6.5 11.3 8.7 4.5 11.0 7.7 9.0 | 2 0 0 38t 86 In 37 37 32 21 14 17 10 11 21 42 Lg 45 26 | 70 70 | 0 0 0 1 0 0 0 0 0 0 0 0 0 0 0 0 0 0 0 0 |
| Vaccaro J. Brown Landry Team Opponents PUNTING Kern Team Opponents PUNT RETURNS Humphries Raymond Jackson R. Davis Sims Team Opponents KICKOFF RETUIR Raymond | 78 78 71 | 3,672 3,672 3,300 No 12 4 3 2 1 | 1 1 1 1 14 8 47.1 46.5 FC 19 7 7 1 3 0 30 19 | 2 0 0 158 204 Net 43.1 43.1 42.7 Yds 78 45 26 9 11 169 269 Yds 403 | 2.0 0.0 0.0 11.3 25.5 TB 2 2 5 4.5 11.3 8.7 4.5 11.0 7.7 9.0 | 2 0 0 38t 86 In 37 37 32 21 14 17 10 11 11 21 42 | 70 70 | 0 0 0 1 0 0 8 0 0 0 0 0 0 0 0 0 0 0 0 0 |
| Vaccaro J. Brown Landry Team Opponents PUNTING Kern Team Opponents PUNT RETURNS Humphries Raymond Jackson R. Davis Sims Team Opponents KICKOFF RETUI Raymond Jannings | 78 78 71 | 3,672 3,672 3,300 No 12 4 3 2 1 | 1 1 1 1 1 1 1 1 1 1 1 1 1 1 1 1 1 1 1 | 2 0 0 158 204 Net 43.1 43.1 42.7 Yds 78 45 26 9 11 169 269 Yds | 2.0 0.0 0.0 11.3 25.5 TB 2 2 5 6.5 11.3 8.7 4.5 11.0 7.7 9.0 | 2 0 0 38t 86 In 37 37 32 21 14 17 10 11 21 42 Lg 45 26 | 70 70 | 0 0 0 1 0 0 0 0 0 0 0 0 0 0 0 0 0 0 0 0 |
| Vaccaro J. Brown Landry Team Opponents PUNTING Kern Team Opponents PUNT RETURNS Humphries Raymond Jackson R. Davis Sims Team Opponents KICKOFF RETUI Raymond Jackson Jennings Jackson Jon. Smith | 78 78 71 | 3,672 3,672 3,300 No 12 4 3 2 1 | 1 1 1 1 1 1 1 1 1 1 1 1 1 1 1 1 1 1 1 | 2 0 0 158 204 Net 43.1 43.1 42.7 Yds 78 45 26 9 11 169 269 Yds 403 196 23 | 2.0 0.0 0.0 11.3 25.5 TB 2 5 5 4.5 11.3 8.7 4.5 11.0 7.7 9.0 4.5 11.5 11.6 | 2 0 0 38t 86 In 37 37 32 21 14 17 10 11 21 42 45 26 23 | 70 70 | 0 0 0 1 0 0 0 0 0 0 0 0 0 0 0 0 0 0 0 0 |
| Vaccaro J. Brown Landry Team Opponents PUNTING Kern Team Opponents PUNT RETURNS Humphries Raymond Jackson R. Davis Sims Team Opponents KICKOFF RETUI Raymond Jennings Jackson | 78 78 71 | 3,672 3,672 3,300 No 12 4 3 2 1 | Avg 47.1.1 1 1 1 1 1 1 1 1 1 1 1 1 1 1 1 1 1 | 2 0 0 158 204 Net 43.1 43.1 42.7 Yds 45 26 9 11 169 269 Yds 403 196 23 16 | 2.0 0.0 0.0 11.3 25.5 TB 2 2 5 Mvg 6.5 11.3 8.7 4.5 11.0 7.7 9.0 4vg 22.4 21.8 11.5 | 2 0 0 38t 86 In 37 37 32 21 14 17 10 11 21 42 45 26 23 316 | 70 70 | 0 0 0 1 0 0 0 0 0 0 0 0 0 0 0 0 0 0 0 0 |
| Vaccaro J. Brown Landry Team Opponents PUNTING Kern Team Opponents PUNT RETURNS Humphries Raymond Jackson R. Davis Sims Team Opponents KICKOFF RETUI Raymond Jankings Jackson Jon. Smith Team Opponents | 78 78 71 | 3,672 3,672 3,300 No 12 4 3 2 1 | Avg 47.1.1 | 2 0 0 158 204 43.1.1 42.7 Yds 78 45 26 9 11 169 269 269 27 403 196 638 877 | 2.0 0.0 0.0 11.3 25.5 5 2 2 5 5 4.5 11.3 8.7 4.5 9.0 22.4 21.8 11.5 16.0 21.3 23.7 | 2 0 0 0 38t 86 86 | 70 70 64 | 0 0 0 1 0 0 0 0 0 0 0 0 0 0 0 0 0 0 0 0 |
| Vaccaro J. Brown Landry Team Opponents PUNTING Kern Team Opponents PUNT RETURNS Humphries Raymond Jackson R. Davis Sims Team Opponents KICKOFF RETUIR Raymond Jennings Jackson Jon. Smith Team Opponents FIELD GOALS | 78 78 71 | 3,672 3,672 3,300 No 12 4 3 2 1 | Avg 47.1.14 8 Avg 47.1.14 46.5 FC 19 7 1 3 0 0 30 19 18 9 2 1 30 37 1-19 | 2 0 0 158 204 43.1.1 43.1.1 43.1.1 43.1.1 169 269 27 403 196 23 16 638 877 | 2.0 0.0 0.0 11.3 25.5 TB 2 2 5 5 11.3 8.7 7.7 4.5 11.0 7.7 7.7 9.0 22.4 21.8 11.5 11.5 11.5 11.5 23.7 | 2 0 0 0 0 38t 86 86 | 70 70 64 | 0 0 0 1 0 0 0 0 0 0 0 0 0 0 0 0 0 0 0 0 |
| Vaccaro J. Brown Landry Team Opponents PUNTING Kern Team Opponents PUNT RETURNS Humphries Raymond Jackson R. Davis Sims Team Opponents KICKOFF RETUI Raymond Jennings Jackson Jon. Smith Team Opponents FIELD GOALS Santos | 78 78 71 | 3,672 3,672 3,300 No 12 4 3 2 1 | Avg 47.1 14 8 Avg 47.1 14 8 8 Avg 47.1 14 46.5 FC 19 7 1 3 3 0 19 No 18 9 2 1 30 37 7 1-19 000 | 2 0 0 158 204 43.1.1 43.1.1 42.7 78 45 26 9 11 169 269 Yds 403 196 638 877 20-29 0/0 | 2.0 0.0 0.0 11.3 25.5 TB 2 2 5 5 4.5 11.0 2 2.7 7.7 9.0 22.4 21.8 11.5 16.0 21.3 23.7 7.7 | 2 0 0 0 38t 86 86 In 37 37 37 32 Lg 21 144 17 10 11 12 1 42 Lg 45 26 33 16 45 47 40-49 2/3 | 70 70 64 | 0 0 0 1 0 0 0 0 0 0 0 0 0 0 0 0 0 0 0 0 |
| Vaccaro J. Brown Landry Team Opponents PUNTING Kern Team Opponents PUNT RETURNS Humphries Raymond Jackson R. Davis Sims Team Opponents KICKOFF RETUI Raymond Jennings Jackson Jon. Smith Team Opponents FIELD GOALS Santos Saucop | 78 78 71 | 3,672 3,672 3,300 No 12 4 3 2 1 | Avg 47.1.14 8 Avg 47.1.14 46.5 FC 19 7 1 3 0 0 30 19 18 9 2 1 30 37 1-19 | 2 0 0 158 204 43.1.1 43.1.1 43.1.1 43.1.1 169 269 27 403 196 23 16 638 877 | 2.0 0.0 0.0 11.3 25.5 TB 2 2 5 5 11.3 8.7 7.7 4.5 11.0 7.7 7.7 9.0 22.4 21.8 11.5 11.5 11.5 11.5 23.7 | 2 0 0 0 0 38t 86 86 | 70 70 64 | 0 0 0 1 0 0 0 0 0 0 0 0 0 0 0 0 0 0 0 0 |
| Vaccaro J. Brown Landry Team Opponents PUNTING Kern Team Opponents PUNT RETURNS Humphries Raymond Jackson R. Davis Sims Team Opponents KICKOFF RETUI Raymond Jennings Jackson Jon. Smith Team Opponents FIELD GOALS Santos Succop Parkey | 78 78 71 | 3,672 3,672 3,300 No 12 4 3 2 1 | Avg 47:1.1 14 8 Avg 47:1.1 14 8 8 Avg 47:1.1 15 16 17 18 18 19 18 19 18 19 19 19 19 19 19 19 19 19 19 19 19 19 | 2 0 0 158 204 43.1.1 43.1 43.1 43.1 78 45 26 9 11 169 269 403 1196 23 16 638 877 20-29 0/0 | 2.0 0.0 0.0 11.3 25.5 TB 2 2 5 11.3 8.7 4.5 11.0 7.7 9.0 22.4 4.5 11.5 11.6 22.3 7.7 9.0 23.7 23.7 | 2 0 0 0 0 38t 86 86 86 1n 37 32 21 144 17 10 11 21 42 26 23 34 45 47 40-49 2/3 0/4 | 70 70 64 | 0 0 0 1 0 0 0 0 0 0 0 0 0 0 0 0 0 0 0 0 |
| Vaccaro J. Brown Landry Team Opponents PUNTING Kern Team Opponents PUNT RETURNS Humphries Raymond Jackson R. Davis Sims Team Opponents KICKOFF RETUI Raymond Jennings Jackson Jon. Smith Team Opponents FIELD GOALS Santos Saucop | 78 78 71 | 3,672 3,672 3,300 No 12 4 3 2 1 | Avg 47.1.14 8 Avg 47.1.14 8 Avg 47.1.1 14 46.5 FC 19 7 1 3 3 0 30 19 No 18 8 9 2 1 30 37 1-19 0/0 0/0 0/0 0/0 0/0 0/0 0/0 0/0 0/0 0/ | 2 0 0 158 204 43.1.1 43.1.1 43.1.1 43.1 169 269 269 269 27 403 16 23 16 638 877 20-29 0/0 0/0 0/0 0/0 0/0 0/0 0/0 0/0 0/0 0/ | 2.0 0.0 0.0 11.3 25.5 5 2 2 2 2 5 5 11.3 4.5 11.0 9.0 9.0 9.0 9.0 9.0 9.0 9.0 9.0 9.0 9 | 2 0 0 0 0 38t 86 86 | 70 70 64 | 0 0 0 1 0 0 0 0 0 0 0 0 0 0 0 0 0 0 0 0 |

TEAM/Santos: (37G,53G) (49G,45N) () (45G) (50N,36N, 33B, 53N) () () ()

OPP: () () (40G,48G) (32N,42G) () (31G,53G,48G) (29G, 50G) (22G,48G,24G) (35G,49N) (30G,41G,43G,39G,52B) (49G,50G) (55N,53B,28G,46B) () (29G) (47G) ()

SACKS
Landry 9, Casey 5, Correa 5, Ryan 4.5, Roberson 3, Evans 2.5, Wake 2.5, Finch 2, Simmons 2, Mack 1.5, J. Brown 1, Gilbert 1, D. Jones 1, Vaccaro 1, Woodyard 1, (group) 1, Titans 43, Opponents 56

TACKLES (Solo-Assists-Total)

Evans (139-84-55), Ryan (120-76-44), Brown (117-89-28), Vaccaro (104-62-42), Byard (91-57-34), Landry III (81-56-25), Casey (61-41-20), Jones (50-34-16), Woodyard (46-32-14), Jackson (40-36-4), Simmons (40-25-15), Correa (37-23-14), Sims (31-23-8), Butler (30-23-7), Johnson (29-16-13), Smith (24-19-5), Gilbert (24-15-9), Long Jr. (15-8-7), Brock Sr. (13-10-3), Finch (13-10-3), Hooker (13-8-5), Mack (11-6-5), Orr (9-7-2), Wake (5-3-2), Roberson (4-4-0),

USUAL STARTING LINEUP

| WR | Corey Davis (84) |
|----|-------------------------|
| TE | Jonnu Smith (81) |
| LT | Taylor Lewan (77) |
| LG | Rodger Saffold III (76) |
| С | Ben Jones (60) |
| RG | Nate Davis (64) |
| RT | Jack Conklin (78) |
| TE | MyCole Pruitt (85) |
| WR | A.J. Brown (11) |
| QB | Ryan Tannehill (17) |
| RB | Derrick Henry (22) |

DEFENSE

OFFENSE

DE Jeffery Simmons (98) NT DaQuan Jones (90) Jurrell Casey (99) DT Kamalei Correa (44)/Reggie Gilbert (93) OLB Rashaan Evans (54) Jayon Brown (55) Harold Landry III (58) II B OLB

Malcolm Butler (21)/Adoree' Jackson (25) SS Kenny Vaccaro (24)

FS Kevin Byard (31) СВ Logan Ryan (26)

SPECIALISTS

Cairo Santos (7)/Cody Parkey (3)/Ryan Succop (4)/

Greg Joseph (7) Brett Kern (6)
Adam Humphries (10) KR Kalif Raymond (14)

Pro Bowl All-Pro

GM: Jon Robinson; Head Coach: Mike Vrabel

Asst. Coaches: Dean Pees (def. coordinator), Arthur Smith (off. coordinator), Craig Aukerman (ST), Brian Bell (strength and conditioning assist.), Scott Booker (def. assist.), Shane Bowen (OLB), Keith Carter (OL), Kerry Coombs (secondary), Ryan Crow (def. assist.), Tony Dews (RB), Todd Downing (TE), Matt Edwards (assist. ST), Mondray Gee (strength and conditioning assist.), Chandler Henley (quality control), Tyrone McKenzie (ILB), Rob Moore (WR), Pat O'Hara (QB), Matt Pees (quality control), Frank Piraino (strength and conditioning), Luke Steckel (off. assist.), John Streicher (Assistant to Head Coach), Mike Sullivan (off. assist.), Terrell Williams (DL)

AMERICAN FOOTBALL CONFERENCE STANDINGS

| AFC EAST | w | | т | Pct |
|-------------------|-------|----|---|------|
| New England | 12 | 4 | 0 | .750 |
| * Buffalo | 10 | 6 | Ö | .625 |
| New York Jets | 7 | 9 | 0 | .438 |
| Miami | 5 | 11 | 0 | .313 |
| AFC NORTH | W | L | Т | Pct |
| Baltimore | 14 | 2 | 0 | .875 |
| Pittsburgh | 8 | 8 | 0 | .500 |
| Cleveland | 6 | 10 | 0 | .375 |
| Cincinnati | 2 | 14 | 0 | .125 |
| AFC SOUTH | W | L | Т | Pct |
| Houston | 10 | 6 | 0 | .625 |
| * Tennessee | 9 | 7 | 0 | .563 |
| Indianapolis | 7 | 9 | 0 | .438 |
| Jacksonville | 6 | 10 | 0 | .375 |
| AFC WEST | W | L | Т | Pct |
| Kansas City | 12 | 4 | 0 | .750 |
| Denver | 7 | 9 | 0 | .438 |
| Oakland | 7 | 9 | 0 | .438 |
| Los Angeles Charg | ers 5 | 11 | 0 | .313 |

NATIONAL FOOTBALL CONFERENCE STANDINGS

| NFC EAST | W | L | Т | Pct |
|------------------------|----|----|---|------|
| Philadelphia | 9 | 7 | 0 | .563 |
| Dallas | 8 | 8 | 0 | .500 |
| New York Giants | 4 | 12 | 0 | .250 |
| Washington | 3 | 13 | 0 | .188 |
| NFC NORTH | W | L | Т | Pct |
| Green Bay | 13 | 3 | 0 | .813 |
| * Minnesota | 10 | 6 | 0 | .625 |
| Chicago | 8 | 8 | 0 | .500 |
| Detroit | 3 | 12 | 1 | .219 |
| NFC SOUTH | W | L | Т | Pct |
| New Orleans | 13 | 3 | 0 | .813 |
| Atlanta | 7 | 9 | 0 | .438 |
| Tampa Bay | 7 | 9 | 0 | .438 |
| Carolina | 5 | 11 | 0 | .313 |
| NFC WEST | W | L | Т | Pct |
| San Francisco | 13 | 3 | 0 | .813 |
| * Seattle | 11 | 5 | 0 | .688 |
| Los Angeles Rams | 9 | 7 | 0 | .563 |
| Arizona | 5 | 10 | 1 | .344 |
| * Wild Card for Playof | fs | | | |

2018 SEASON (9-7 REGULAR SEASON, 0-0 PLAYOFFS) · 3RD PLACE AFC SOUTH

| DATE | OPPONENT | SCORE | W/L | ATT |
|---------|------------------|--------|-----|--------|
| Sep. 9 | at Miami | 20-27 | L | 65,184 |
| Sep. 16 | HOUSTON | 20-17 | W | 62,372 |
| Sep. 23 | at Jacksonville | 9-6 | W | 64,015 |
| Sep. 30 | PHILADELPHIA | 26-23* | W | 69,013 |
| Oct. 7 | at Buffalo | 12-13 | L | 68,202 |
| Oct. 14 | BALTIMORE | 0-21 | L | 64,441 |
| Oct. 21 | at L.A. Chargers | 19-20 | L | 84,301 |
| Nov. 5 | at Dallas | 28-14 | W | 90,466 |
| Nov. 11 | NEW ENGLAND | 34-10 | W | 69,363 |
| Nov. 18 | at Indianapolis | 10-38 | L | 57,401 |
| Nov. 26 | at Houston | 17-34 | L | 71,826 |
| Dec. 2 | N.Y. JETS | 26-22 | W | 60,904 |
| Dec. 6 | JACKSONVILLE | 30-9 | W | 60,344 |
| Dec. 16 | at N.Y. Giants | 17-0 | W | 74,538 |
| Dec. 22 | WASHINGTON | 25-16 | W | 60,746 |
| Dec. 30 | INDIANAPOLIS | 17-33 | L | 68,978 |

* Overtime

| | | TITANS | ; | | OPP |
|--------------------|---|---------|---|----|---------|
| Total First Downs | | 289 |) | | 298 |
| Rushing | | 106 | i | | 98 |
| Passing | | 156 | i | | 182 |
| Penalty | | 27 | , | | 18 |
| 3rd Down: Made/Att | | 82/205 | ; | | 75/205 |
| 3rd Down Pct. | | 40.0 |) | | 36.6 |
| 4th Down: Made/Att | | 7/12 | 2 | | 11/20 |
| 4th Down Pct. | | 58.3 | 3 | | 55.0 |
| Possession Avg. | | 29:28 | 3 | | 30:02 |
| Total Net Yards | | 4,998 | 3 | | 5,334 |
| Avg. Per Game | | 312.4 | ļ | | 333.4 |
| Total Plays | | 938 | | | 1001 |
| Avg. Per Play | | 5.3 | | | 5.3 |
| Net Yards Rushing | | 2,023 | | | 1,863 |
| Avg. Per Game | | 126.4 | | | 116.4 |
| Total Rushes | | 454 | | | 429 |
| Net Yards Passing | | 2,975 | | | 3,471 |
| Avg. Per Game | | 185.9 | | | 216.9 |
| Sacked/Yards Lost | | 47/280 | | | 39/248 |
| Gross Yards | | 3255 | | | 3719 |
| Att./Completions | | 437/293 | | 5 | 33/337 |
| Completion Pct. | | 67.0 | | | 63.2 |
| Had Intercepted | | 12 | | | 11 |
| Punts/Average | | 75/46.4 | | - | 71/46.1 |
| Net Punting Avg. | | 75/41.7 | | | 71/39.4 |
| Penalties/Yards | | 82/727 | | 1 | 20/984 |
| Fumbles/Ball Lost | | 18/6 | | | 14/6 |
| Touchdowns | | 34 | | | 32 |
| Rushing | | 15 | | | 9 |
| Passing | | 16 | | | 21 |
| Returns | | 3 | 5 | | 2 |
| BY PERIODS 1 | 2 | 3 | 4 | ОТ | PTS |

| BY PERIODS | | _1_ | | | 3 | 4 0 | | P15 |
|------------|----|-----|-----|----|-------|-------|---|-----|
| Team | | 76 | 58 | 6 | 9 10 | 1 (| 6 | 310 |
| Opponents | | 70 | 105 | 6 | 3 6 | 2 : | 3 | 303 |
| | | | | | | | | |
| SCORING | TD | RU | PA | RT | PAT | FG | S | TP |
| Succop | 0 | 0 | 0 | 0 | 28/31 | 26/30 | 0 | 106 |
| Henry | 12 | 12 | 0 | 0 | | | 0 | 72 |
| C. Davis | 4 | 0 | 4 | 0 | | | 0 | 24 |
| J. Smith | 3 | 0 | 3 | 0 | | | 0 | 18 |
| D. Lewis | 2 | 1 | 1 | 0 | | | 0 | 12 |
| Mariota | 2 | 2 | 0 | 0 | | | 0 | 12 |
| Sharpe | 2 | 0 | 2 | 0 | | | 0 | 12 |
| Stocker | 2 | 0 | 2 | 0 | | | 0 | 12 |
| Brown | 1 | 0 | 0 | 1 | | | 0 | 6 |
| Butler | 1 | 0 | 0 | 1 | | | 0 | 6 |
| Cruikshank | 1 | 0 | 1 | 0 | | | 0 | 6 |
| Firkser | 1 | 0 | 1 | 0 | | | 0 | 6 |
| Jennings | 1 | 0 | 0 | 1 | | | 0 | 6 |
| Pruitt LG | 1 | 0 | 1 | 0 | | | 0 | 6 |
| Pruitt TM | 1 | 0 | 1 | 0 | | | 0 | 6 |
| Taylor | 1 | 0 | 1 | 0 | | | 0 | 6 |
| Team | 34 | 15 | 16 | 3 | 28/31 | 26/30 | 0 | 310 |
| Opponents | 32 | 9 | 21 | 2 | 31/32 | 26/29 | 1 | 303 |
| | | | | | | | | |

2-Pt Conversions: TM 0-1, OPP 0-0

FUM/Lost: Mariota 9/2, Jackson 3/1, Batson 1/0, C. Davis 1/0, Henry 1/1, D. Lewis 1/1, J. Smith 1/0, Taylor 1/1

| RUSHING | No | Yds | Avg | Lg | TD |
|----------|-----|-------|-----|-----|----|
| Henry | 215 | 1,059 | 4.9 | 99t | 12 |
| D. Lewis | 155 | 517 | 3.3 | 36 | 1 |
| Mariota | 64 | 357 | 5.6 | 27 | 2 |
| Davis | 6 | 55 | 9.2 | 39 | 0 |
| | | | | | |

| RUSHING | | No | Yds | Avg | Lg | TD | 17-10 |
|----------|-----|-----|-------|-----|-------|-----|--------|
| Henry | | 215 | 1,059 | 4.9 | 99t | 12 | 6), L |
| D. Lewis | | 155 | 517 | 3.3 | 36 | 1 | (5-3-2 |
| Mariota | | 64 | 357 | 5.6 | 27 | 2 | |
| Davis | | 6 | 55 | 9.2 | 39 | 0 | |
| | | | | | | | |
| PASSING | Att | (| Cmp | Pct | Yards | Yds | s/Att |
| | | | | | | | |

| PASSING | Att | Cmp | Pct | Yards | Yds/Att | TD | Int | Lg | Sk/Yds | Rating |
|-----------|-----|-----|-------|-------|---------|----|-----|-----|--------|--------|
| Mariota | 331 | 228 | 68.9 | 2,528 | 7.64 | 11 | 8 | 61t | 42/243 | 92.3 |
| Gabbert | 101 | 61 | 60.4 | 626 | 6.20 | 4 | 4 | 35 | 5/37 | 74.9 |
| Henry | 3 | 2 | 66.7 | 14 | 4.67 | 0 | 0 | 8 | 0/0 | 77.1 |
| Byard | 1 | 1 | 100.0 | 66 | 66.00 | 1 | 0 | 66t | 0/0 | 158.3 |
| Jennings | 1 | 1 | 100.0 | 21 | 21.00 | 0 | 0 | 21 | 0/0 | 118.8 |
| Team | 437 | 293 | 67.0 | 3,255 | 7.45 | 16 | 12 | 66t | 47/280 | 89.8 |
| Opponents | 533 | 337 | 63.2 | 3,719 | 6.98 | 21 | 11 | 75t | 39/248 | 88.4 |

| (3-1 KEUL | , , , , | Z DEA | 5011, | | LERI | (149) | - 514 |
|------------|---------|-------|-------|-------|------|-------|-------|
| Fluellen | | | 4 | 16 | 4.0 | 13 | 0 |
| Sharpe | | | 1 | 16 | 16.0 | 16 | 0 |
| Jennings | | | 1 | 2 | 2.0 | 2 | 0 |
| Batson | | | 1 | 1 | 1.0 | 1 | 0 |
| Gabbert | | | 6 | 0 | 0.0 | 1 | 0 |
| Stocker | | | 1 | 0 | 0.0 | 0 | 0 |
| Team | | | | 2,023 | 4.5 | 99t | 15 |
| Opponents | | | | 1,863 | 4.3 | 97t | 9 |
| RECEIVING | | | No | Yds | Avg | Lq | TD |
| C. Davis | | | 65 | 891 | 13.7 | 51 | 4 |
| D. Lewis | | | 59 | 400 | 6.8 | 37 | 1 |
| Taylor | | | 37 | 466 | 12.6 | 55 | 1 |
| Sharpe | | | 26 | 316 | 12.2 | 28 | 2 |
| J. Smith | | | 20 | 258 | 12.9 | 61t | 3 |
| Firkser | | | 19 | 225 | 11.8 | 28 | 1 |
| Stocker | | | 15 | 165 | 11.0 | 31 | 2 |
| Henry | | | 15 | 99 | 6.6 | 21 | 0 |
| Jennings | | | 11 | 101 | 9.2 | 36 | 0 |
| Pruitt | | | 9 | 102 | 11.3 | 27 | 1 |
| Batson | | | 8 | 82 | 10.3 | 26 | 0 |
| Walker | | | 4 | 52 | 13.0 | 16 | 0 |
| Matthews | | | 3 | 11 | 3.7 | 4 | 0 |
| Cruikshank | | | 1 | 66 | 66.0 | 66t | 1 |
| Mariota | | | 1 | 21 | 21.0 | 21 | 0 |
| Team | | | 293 | 3,255 | 11.1 | 66t | 16 |
| Opponents | | | 337 | 3,719 | 11.0 | 75t | 21 |
| INTERCEPTI | ONS | | No | Yds | Avg | Lg | TD |
| Byard | | | 4 | 1 | 0.3 | 1 | 0 |
| Butler | | | 3 | 90 | 30.0 | 56t | 1 |
| Jackson | | | 2 | 7 | 3.5 | 7 | 0 |
| Brown | | | 1 | 22 | 22.0 | 22t | 1 |
| Vaccaro | | | 1 | 0 | 0.0 | 0 | 0 |
| Team | | | 11 | 120 | 10.9 | 56t | 2 |
| Opponents | | | 12 | 219 | 18.3 | 54 | 1 |
| PUNTING | No | Yds | Avg | | | | Lg B |
| Kern | 74 | 3483 | 47.1 | | | | 62 1 |
| Team | 75 | 3483 | 46.4 | | | | 62 1 |
| Opponents | 71 | 3275 | 46.1 | 39.4 | 12 | 27 | 68 0 |
| PUNT RETU | RNS | No | FC | Yds | Avg | Lg | TD |

| Team | 75 | 3483 | 46.4 | 41.7 | 3 | 39 | 62 | 1 |
|------------|-----|------|------|------|------|----|----|----|
| Opponents | 71 | 3275 | 46.1 | 39.4 | 12 | 27 | 68 | 0 |
| PUNT RETUR | RNS | No | FC | Yds | Avg | Lg | J | TD |
| Jackson | | 16 | 9 | 148 | 9.3 | 26 | 3 | 0 |
| Matthews | | 4 | 0 | 38 | 9.5 | 18 | 3 | 0 |
| Williams | | 4 | 1 | 47 | 11.8 | 38 | 3 | 0 |
| Batson | | 3 | 1 | 4 | 1.3 | 5 | 5 | 0 |
| Team | | 27 | 11 | 237 | 8.8 | 38 | 3 | 0 |
| Opponents | | 33 | 16 | 296 | 9.0 | 51 | l | 0 |

| KICKOFF RETURNS | No | Yds | Avg | Lg | TD |
|-----------------|------|-------|-------|-------|-----|
| Jennings | 22 | 698 | 31.7 | 94t | 1 |
| Cruikshank | 1 | 39 | 39.0 | 39 | 0 |
| Team | 23 | 737 | 32.0 | 94t | 1 |
| Opponents | 25 | 696 | 27.8 | 102t | 1 |
| FIELD GOALS | 1-19 | 20-29 | 30-39 | 40-49 | 50+ |

| Succep | 0/0 | 3/0 | 13/13 | 3/1 | 3/4 |
|-----------|-----|-----|-------|-----|-----|
| Team | 0/0 | 5/6 | 13/13 | 5/7 | 3/4 |
| Opponents | 0/0 | 6/6 | 8/9 | 8/8 | 4/6 |
| | | | | | |

TEAM/Succop: (47G,53G)(42G,31G)(39G,48N,36G,28G)(42G, 33G)(25G,54G,39G,50G)()(28G,33G,51N)(28N)(33G, 31G) (42G)(31G)(24G,33G)(33G)(48N,22G)(42G,33G) (38G) **OPP:** (27G,30G)(54N,34G)(46G,38G)(27G,30G,37G) (40G,46G)()(29G,28G)(38N)(52G,52N)(22G)(43G,47G) (54G,34G,43G,39G,39G)()()(50G,40G,46G)(53G,25G)

Casey 7, Brown 6, Landry 4.5, Woodyard 4.5, Ryan 4, Correa 3.5, Byard 2, Vaccaro 2, Finch 1.5, Orakpo 1.5, Butler 1, Johnson 1, D. Morgan 0.5 Titans 39, Opponents 47

TACKLES (Solo-Assists-Total)
Woodyard (124-85-39), Brown (107-76-31), Byard (96-64-32), Ryan (85-54-31), Casey (72-46-26), Vaccaro (70-45-25), Jackson (69-62-7), Evans (63-42-21), Butler (56-49-7), Landry (46-26-20), Orakpo (40-24-16), Jones (39-19-20), Morgan (37-25-12), Lewis (28-19-9), Correa (27-17-10), Johnson (25-16-9), Finch (22-16-6), Sims (21-15-Logan (16-8-8), Compton (11-7-4), Bates (6-3-3), Kilgo -2), Dickerson (3-2-1), Cruikshank (2-2-0), Wallace (1-0-1)

USUAL STARTING LINEUP

| Corey Davis (84) | | | | | |
|--------------------|--|--|--|--|--|
| Jonnu Smith (81) | | | | | |
| Taylor Lewan (77) | | | | | |
| Quinton Spain (67) | | | | | |
| Ben Jones (60) | | | | | |
| Josh Kline (64) | | | | | |
| Jack Conklin (78) | | | | | |
| Luke Stocker (88) | | | | | |
| Tajaé Sharpe (19) | | | | | |
| Marcus Mariota (8) | | | | | |
| Derrick Henry (22) | | | | | |
| | | | | | |

DEFENSE

OFFENSE

| DE | DaQuan Jones (90) |
|-----|--------------------------------------|
| NT | Austin Johnson (94) |
| DT | Jurrell Casey (99) |
| OLB | Derrick Morgan (91) |
| ILB | Wesley Woodyard (59) |
| ILB | Jayon Brown (55)/Rashaan Evans (54) |
| OLB | Brian Orakpo (98) |
| CB | Logan Ryan (26)/Adoree' Jackson (25) |
| SS | Kenny Vaccaro (24) |
| FS | Kevin Byard (31) |
| CB | Malcolm Butler (21) |

SPECIALISTS

| K | Ryan Succop (4) |
|----|----------------------|
| Р | Brett Kern (6) |
| PR | Adoree' Jackson (25 |
| KR | Darius Jennings (15) |

Pro Bowl All-Pro

GM: Jon Robinson; Head Coach: Mike Vrabel Asst. Coaches: Matt LaFleur (off. coordinator), Dean Pees (def. coordinator), Craig Aukerman (ST), Brian Bell (strength and conditioning assist.), Scott Booker (def. assist.), Shane Bowen (OLB), Keith Carter (OL), Kerry Coombs (second-ary), Ryan Crow (def. assist.), Tony Dews (RB), Matt Edwards (assist. ST), Chandler Henley (quality control), Tom Kanavy (strength and conditioning), Tyrone McKenzie (ILB), Rob Moore (WR), Pat O'Hara (QB), Matt Pees (quality control), Taylor Porter (strength and conditioning assist.), Arthur Smith (TE), Luke Steckel (off. assist.), Mike Sullivan (off. assist.), Terrell Williams (DL)

AMERICAN FOOTBALL CONFERENCE STANDINGS

| AFC EAST | VV | L | | PCt |
|------------------------|----|----|---|------|
| New England | 11 | 5 | 0 | .688 |
| Miami | 7 | 9 | 0 | .438 |
| Buffalo | 6 | 10 | 0 | .375 |
| New York Jets | 4 | 12 | 0 | .250 |
| AFC NORTH | W | L | Т | Pct |
| Baltimore | 10 | 6 | 0 | .625 |
| Pittsburgh | 9 | 6 | 1 | .594 |
| Cleveland | 7 | 8 | 1 | .469 |
| Cincinnati | 6 | 10 | 0 | .375 |
| AFC SOUTH | W | L | Т | Pct |
| Houston | 11 | 5 | 0 | .688 |
| * Indianapolis | 10 | 6 | 0 | .625 |
| Tennessee | 9 | 7 | 0 | .563 |
| Jacksonville | 5 | 11 | 0 | .313 |
| AFC WEST | W | L | Т | Pct |
| Kansas City | 12 | 4 | 0 | .750 |
| * Los Angeles Chargers | 12 | 4 | 0 | .750 |
| Denver | 6 | 10 | 0 | .375 |
| Oakland | 4 | 12 | 0 | .250 |
| | | | | |

NATIONAL FOOTBALL CONFERENCE STANDINGS

2017 SEASON (9-7 REGULAR SEASON, 1-1 PLAYOFFS) · 2ND PLACE AFC SOUTH

| DATE | OPPONENT | SCORE | W/L | ATT |
|---------|------------------|-------|-----|--------|
| Sep. 10 | OAKLAND | 16-26 | L | 69,089 |
| Sep. 17 | at Jacksonville | 37-16 | W | 61,709 |
| Sep. 24 | SEATTLE | 33-27 | W | 69,127 |
| Oct. 1 | at Houston | 14-57 | L | 71,804 |
| Oct. 8 | at Miami | 10-16 | L | 65,135 |
| Oct. 16 | INDIANAPOLIS | 36-22 | W | 63,888 |
| Oct. 22 | at Cleveland | 12-9* | W | 59,061 |
| Nov. 5 | BALTIMORE | 23-20 | W | 67,322 |
| Nov. 12 | CINCINNATI | 24-20 | W | 67,432 |
| Nov. 16 | at Pittsburgh | 17-40 | L | 60,703 |
| Nov. 26 | at Indianapolis | 20-16 | W | 62,207 |
| Dec. 3 | HOUSTON | 24-13 | W | 62,758 |
| Dec. 10 | at Arizona | 7-12 | L | 64,153 |
| Dec. 17 | at San Francisco | 23-25 | L | 70,133 |
| Dec. 24 | L.A. RAMS | 23-27 | L | 60,097 |
| Dec. 31 | JACKSONVILLE | 15-10 | W | 65,501 |
| Jan. 6 | at Kansas City | 22-21 | W | 73,319 |
| Jan. 13 | at New England | 14-35 | L | 65,878 |

* Overtime

BY PERIODS Team

| | TITANS | OPP |
|--------------------|---------|---------|
| Total First Downs | 290 | 323 |
| Rushing | 97 | 68 |
| Passing | 157 | 231 |
| Penalty | 36 | 24 |
| 3rd Down: Made/Att | 71/202 | 78/214 |
| 3rd Down Pct. | 35.1 | 36.4 |
| 4th Down: Made/Att | 5/10 | 10/16 |
| 4th Down Pct. | 50.0 | 62.5 |
| Possession Avg. | 29:51 | 30:09 |
| Total Net Yards | 5024 | 5248 |
| Avg. Per Game | 314.0 | 328.0 |
| Total Plays | 974 | 1046 |
| Avg. Per Play | 5.2 | 5.0 |
| Net Yards Rushing | 1833 | 1420 |
| Avg. Per Game | 114.6 | 88.8 |
| Total Rushes | 443 | 398 |
| Net Yards Passing | 3191 | 3828 |
| Avg. Per Game | 199.4 | 239.3 |
| Sacked/Yards Lost | 35/203 | 43/272 |
| Gross Yards | 3394 | 4100 |
| Att./Completions | 496/306 | 605/369 |
| Completion Pct. | 61.7 | 61.0 |
| Had Intercepted | 17 | 12 |
| Punts/Average | 75/49.7 | 75/48.2 |
| Net Punting Avg. | 75/44.6 | 75/42.8 |
| Penalties/Yards | 85/785 | 119/942 |
| Fumbles/Ball Lost | 10/8 | 23/9 |
| Touchdowns | 33 | 36 |
| Rushing | 18 | 5 |
| Passing | 14 | 27 |
| Returns | 1 | 4 |
| | | |

| Opponents | | 71 | 98 | 4 | 9 13 | 8 | 0 | 356 |
|-----------|----|----|----|----|-------|-------|---|-----|
| SCORING | TD | RU | PA | RT | PAT | FG | s | TP |
| Succop | 0 | 0 | 0 | 0 | 31/33 | 35/42 | 0 | 136 |
| Murray | 7 | 6 | 1 | 0 | | | 0 | 42 |
| Henry | 6 | 5 | 1 | 0 | | | 0 | 36 |
| Mariota | 5 | 5 | 0 | 0 | | | 0 | 30 |
| Matthews | 4 | 0 | 4 | 0 | | | 0 | 24 |
| Walker | 4 | 1 | 3 | 0 | | | 0 | 24 |
| J. Smith | 2 | 0 | 2 | 0 | | | 0 | 12 |
| Decker | 1 | 0 | 1 | 0 | | | 0 | 6 |
| Fowler | 1 | 1 | 0 | 0 | | | 0 | 6 |
| Supernaw | 1 | 0 | 1 | 0 | | | 0 | 6 |
| Taylor | 1 | 0 | 1 | 0 | | | 0 | 6 |
| Woodyard | 1 | 0 | 0 | 1 | | | 0 | 6 |
| Team | 33 | 18 | 14 | 1 | 31/33 | 35/42 | 0 | 334 |
| Opponents | 36 | 5 | 27 | 4 | 29/34 | 37/41 | 0 | 356 |

1 2 3 4 OT PTS 52 103 91 85 3 334

2-Pt Conversions: TM 0-0, OPP 0-2

FUM/Lost: Cassel 2/2, Walker 2/2, Mariota 2/1, Davis 1/1, Jackson 1/1, Murray 1/1, Henry 1/0

| RUSHING | No | Yds | Avg | Lg | TD |
|---------|-----|-----|------|-----|----|
| Henry | 176 | 744 | 4.2 | 75t | 5 |
| Murray | 184 | 659 | 3.6 | 75t | 6 |
| Mariota | 60 | 312 | 5.2 | 34t | 5 |
| Jackson | 5 | 55 | 11.0 | 20 | 0 |
| Taylor | 8 | 43 | 5.4 | 17 | 0 |

| (3-7 KEU) | ULAR | N)-1: | ווטפו | | PLANCE | | | 41 IU |
|------------|------|-------|-------|------|--------|-----|----|-------|
| Fluellen | | | 4 | 21 | 5.3 | 10 | | 0 |
| Fowler | | | 2 | 4 | 2.0 | 3t | | 1 |
| Weems | | | 1 | 0 | 0.0 | 0 | | 0 |
| Walker | | | 2 | -2 | -1.0 | 1t | | 1 |
| Matthews | | | 1 | -3 | -3.0 | -3 | | 0 |
| Team | | | | 1833 | 4.1 | 75t | | 18 |
| Opponents | | | | 1420 | 3.6 | 34 | | 5 |
| Opponents | | | 330 | 1720 | 3.0 | 34 | | , |
| RECEIVING | | | No | Yds | Avg | Lg | | TD |
| Walker | | | 74 | 807 | 10.9 | 42 | | 3 |
| Decker | | | 54 | 563 | 10.4 | 29 | | 1 |
| Matthews | | | 53 | 795 | 15.0 | 75t | | 4 |
| Murray | | | 39 | 266 | 6.8 | 18 | | 1 |
| Davis | | | 34 | 375 | 11.0 | 37 | | 0 |
| J. Smith | | | 18 | 157 | 8.7 | 32t | | 2 |
| Taylor | | | 16 | 231 | 14.4 | 53t | | 1 |
| Henry | | | 11 | 136 | 12.4 | 66t | | 1 |
| Supernaw | | | 4 | 39 | 9.8 | 20 | | 1 |
| Stocker | | | 1 | 12 | 12.0 | 12 | | 0 |
| Douglas | | | 1 | 8 | 8.0 | 8 | | 0 |
| Weems | | | 1 | 5 | 5.0 | 5 | | 0 |
| Team | | | | 3394 | 11.1 | 75t | | 14 |
| Opponents | | | 369 | 4100 | 11.1 | 80t | | 27 |
| INTERCEPTI | ONS | | No | Yds | Avg | Lg | | TD |
| Byard | | | 8 | 130 | 16.3 | 33 | | 0 |
| T. Smith | | | 1 | 14 | 14.0 | 14 | | 0 |
| Searcy | | | 1 | 8 | 8.0 | 8 | | 0 |
| Riley | | | 1 | 2 | 2.0 | 2 | | 0 |
| Sims | | | 1 | 0 | 0.0 | 0 | | 0 |
| Team | | | 12 | 154 | 12.8 | 33 | | 0 |
| Opponents | | | 17 | 262 | 15.4 | 41 | | 2 |
| PUNTING | No | Yds | Avg | Ne | t TB | In | Lg | В |
| Korn | 75 | 2720 | 40.7 | | | 20 | 74 | |

| <u>-y</u> | |
|-----------------|-----------|
| 74 | 0 |
| 74 | 0 |
| 64 | 0 |
| | |
| | |
| Lg | TD |
| Lg 46 | TD |
| | |
| 46 | 0 |
| | 74 |

| KICKOFF RETURNS | No | Yds | Avg | Lq | TD |
|-----------------|----|-----|------|----|----|
| Jackson | 25 | 578 | 23.1 | 57 | 0 |
| Weems | 2 | 18 | 9.0 | 18 | 0 |
| Decker | 1 | 22 | 22.0 | 22 | 0 |
| Team | 28 | 618 | 22.1 | 57 | 0 |
| Opponents | 32 | 750 | 23.4 | 60 | 0 |

| FIELD GOALS | 1-19 | 20-29 | 30-39 | 40-49 | 50+ |
|-------------|------|-------|-------|-------|-----|
| Succop | 0/0 | 10/10 | 7/7 | 16/20 | 2/5 |
| Team | 0/0 | 10/10 | 7/7 | 16/20 | 2/5 |
| Opponents | 0/0 | 9/10 | 7/8 | 14/16 | 7/7 |

TEAM/Succop: (23G,26G,52G,52N) (40G,41G,26G) (24G,37G,47G,35G) () (45G)(48G,32G,40G,48G,23G) (43G,23G,46G,53N,47G) (48G) (48N,44G) (48B,44G)(29G,45G) (40N,43G) (58N) (40G,31G,50G) (25G,37G,45N,27G) (25G,39G,38G) **OPP:** (20G,52G,52G,43G) (43G) () (50G,40G,33G)

(41G) (36G,25G,52G)(31G,47G,54G) (30G,49G) () (41G,28G,50G,26G) (26G,28G,42G)(23G,48N,27N,42G) (47G,23G,40N,32G,35G) (38G,48G,28G,50G,48G,45G) (36N)

SACKS

Morgan 7.5, Orakpo 7, Casey 6, Woodyard 5, Walden 4, D. Jones 3.5, Williamson 3, Brown 1.5, Klug 1.5, Cyprien 1, A. Johnson 1, King 1, (group) 1 Titans 43, Opponents 35

TACKLES (Solo-Assists-Total)
Woodyard (104-68-172), Williamson (70-55-125), Byard (64-23-87), Ryan (54-19-73), Casey (60-12-72), Jackson (58-9-67), Brown (42-25-67), Cyprien (46-19-65), Orakpo (39-21-60), Walden (29-15-44), Morgan (23-17-40), Jones (24-12-36), Sims (28-5-33), Johnson (20-12-32), Searcy (22-5-27), Williams (16-10-26), Klug (15-11-26), Riley (8-5-13), Smith (10-1-11), Dodd (7-4-11), McCain (7-4-11), King (3-1-4), Palmer (1-2-3)
Team Totals: 750-355-1,105

| PASSING | Att | Cmp | Pct | Yards | Yds/Att | TD | Int | Lg | Sk/Yds | Rating |
|-----------|-----|-----|------|-------|---------|----|-----|-----|--------|--------|
| Mariota | 453 | 281 | 62.0 | 3232 | 7.13 | 13 | 15 | 75t | 27/173 | 79.3 |
| Cassel | 42 | 25 | 59.5 | 162 | 3.86 | 1 | 2 | 17 | 8/30 | 55.9 |
| Decker | 1 | 0 | 0.0 | 0 | 0.00 | 0 | 0 | | 0/0 | 39.6 |
| Team | 496 | 306 | 61.7 | 3394 | 6.84 | 14 | 17 | 75t | 35/203 | 77.1 |
| Opponents | 605 | 369 | 61.0 | 4100 | 6.78 | 27 | 12 | 80t | 43/272 | 87.8 |

USUAL STARTING LINEUP

| OFFENS | SE . |
|--------|-----------------------|
| WR | Rishard Matthews (18) |
| TE | Delanie Walker (82) |
| LT | Taylor Lewan (77) |
| LG | Quinton Spain (67) |
| С | Ben Jones (60) |
| RG | Josh Kline (64) |
| RT | Jack Conklin (78) |
| TE | Jonnu Smith (81) |
| | |

WR Corey Davis (84)/Eric Decker (87) QB Marcus Mariota (8)

DeMarco Murray (29)

DEFENSE

DE DaQuan Jones (90) NT Sylvester Williams (96) Jurrell Casey (99) Derrick Morgan (91) DT OLB Wesley Woodyard (59) II B Avery Williamson (54) Brian Orakpo (98) OLB Logan Ryan (26) SS Johnathan Cyprien (37)/Da'Norris Searcy (21) FS CB Kevin Byard (31) Adoree' Jackson (25)

SPECIALISTS

Ryan Succop (4) Brett Kern (6) KR/PR Adoree' Jackson (25) Brynden Trawick (41)

Pro Bowl All-Pro

GM: Jon Robinson; Head Coach: Mike Mularkey

Asst. Coaches: Dick LeBeau (asst. HC/def. coord.), Terry Robiskie (off. coord.), Craig Aukerman (asst. ST), Brandon Blaney (def. asst.), Sylvester Croom (RB), Nick Eason (DL), Russ Grimm (OL), Steve Hoffman (ST), Frisman Jackson (WR), Steve Jackson (asst. secondary), Tom Kanavy (asst. strength and cond.), Jason Michael (QB), Taylor Porter (strength and cond. asst.), Arthur Smith (TE), Lou Spanos (LB), Luke Steckel (asst. WR), Mike Sullivan (asst. OL), Deshea Townsend (secondary), Steve Watterson (asst. HC/ strength and cond.), Keith Willis (asst. DL)

AMERICAN FOOTBALL CONFERENCE STANDINGS

| AFC EAST | W | L | Т | Pct |
|--------------------|-------|----|---|------|
| New England | 13 | 3 | 0 | .813 |
| * Buffalo | 9 | 7 | 0 | .563 |
| Miami | 6 | 10 | 0 | .375 |
| New York Jets | 5 | 11 | 0 | .313 |
| AFC NORTH | W | L | Т | Pct |
| Pittsburgh | 13 | 3 | 0 | .813 |
| Baltimore | 9 | 7 | 0 | .563 |
| Cincinnati | 7 | 9 | 0 | .438 |
| Cleveland | 0 | 16 | 0 | .000 |
| AFC SOUTH | W | L | Т | Pct |
| Jacksonville | 10 | 6 | 0 | .625 |
| * Tennessee | 9 | 7 | 0 | .563 |
| Indianapolis | 4 | 12 | 0 | .250 |
| Houston | 4 | 12 | 0 | .250 |
| AFC WEST | W | L | Т | Pct |
| Kansas City | 10 | 6 | 0 | .625 |
| Los Angeles Charge | ers 9 | 7 | 0 | .563 |
| Oakland | 6 | 10 | 0 | .375 |
| | | | | |

NATIONAL FOOTBALL CONFERENCE STANDINGS

| NFC EAST | W | L | Т | Pct |
|------------------------|----|----|---|------|
| Philadelphia | 13 | 3 | 0 | .813 |
| Dallas | 9 | 7 | 0 | .563 |
| Washington | 7 | 9 | 0 | .438 |
| New York Giants | 3 | 13 | 0 | .188 |
| NFC NORTH | W | L | Т | Pct |
| Minnesota | 13 | 3 | 0 | .813 |
| Detroit | 9 | 7 | 0 | .563 |
| Green Bay | 7 | 9 | 0 | .438 |
| Chicago | 5 | 11 | 0 | .313 |
| NFC SOUTH | W | L | Т | Pct |
| New Orleans | 11 | 5 | 0 | .688 |
| * Carolina | 11 | 5 | 0 | .688 |
| * Atlanta | 10 | 6 | 0 | .625 |
| Tampa Bay | 5 | 11 | 0 | .313 |
| NFC WEST | W | L | Т | Pct |
| Los Angeles Rams | 11 | 5 | 0 | .688 |
| Seattle | 9 | 7 | 0 | .563 |
| Arizona | 8 | 8 | 0 | .500 |
| San Francisco | 6 | 10 | 0 | .375 |
| * Wild Card for Playof | fs | | | |

2016 SEASON (9-7 REGULAR SEASON, O-O PLAYOFFS) · 2ND PLACE AFC SOUTH

| DATE | OPPONENT | SCORE | W/L | ATT |
|---------|-----------------|-------|-----|--------|
| Sep. 11 | MINNESOTA | 16-25 | L | 63,816 |
| Sep. 18 | at Detroit | 16-15 | W | 58,466 |
| Sep. 25 | OAKLAND | 10-17 | L | 62,370 |
| Oct. 2 | at Houston | 20-27 | L | 71,815 |
| Oct. 9 | at Miami | 30-17 | W | 64,425 |
| Oct. 16 | CLEVELAND | 28-26 | W | 60,897 |
| Oct. 23 | INDIANAPOLIS | 26-34 | L | 65,470 |
| Oct. 27 | JACKSONVILLE | 36-22 | W | 61,619 |
| Nov. 6 | at San Diego | 35-43 | L | 52,281 |
| Nov. 13 | GREEN BAY | 47-25 | W | 69,116 |
| Nov. 20 | at Indianapolis | 17-24 | L | 65,048 |
| Nov. 27 | at Chicago | 27-21 | W | 59,494 |
| Dec. 11 | DENVER | 13-10 | W | 68,780 |
| Dec. 18 | at Kansas City | 19-17 | W | 68,084 |
| Dec. 24 | at Jacksonville | 17-38 | L | 59,621 |
| Jan. 1 | HOUSTON | 24-17 | W | 65,205 |
| | | | | |

| | TITANS | OPP |
|--------------------|----------|----------|
| Total First Downs | 322 | 324 |
| Rushing | 115 | 70 |
| Passing | 175 | 227 |
| Penalty | 32 | 27 |
| 3rd Down: Made/Att | 100/217 | 77/210 |
| 3rd Down Pct. | 46.1 | 36.7 |
| 4th Down: Made/Att | 4/11 | 12/22 |
| 4th Down Pct. | 36.4 | 54.5 |
| Possession Avg. | 30:32 | 29:28 |
| Total Net Yards | 5728 | 5720 |
| Avg. Per Game | 358.0 | 357.5 |
| Total Plays | 1008 | 1031 |
| Avg. Per Play | 5.7 | 5.5 |
| Net Yards Rushing | 2187 | 1413 |
| Avg. Per Game | 136.7 | 88.3 |
| Total Rushes | 476 | 356 |
| Net Yards Passing | 3541 | 4307 |
| Avg. Per Game | 221.3 | 269.2 |
| Sacked/Yards Lost | 28/179 | 40/278 |
| Gross Yards | 3720 | 4585 |
| Att./Completions | 504/307 | 635/388 |
| Completion Pct. | 60.9 | 61.1 |
| Had Intercepted | 11 | 12 |
| Punts/Average | 77/44.2 | 72/46.7 |
| Net Punting Avg. | 77/38.6 | 72/40.9 |
| Penalties/Yards | 110/1012 | 137/1191 |
| Fumbles/Ball Lost | 17/7 | 12/6 |
| Touchdowns | 46 | 43 |
| Rushing | 16 | 10 |
| Passing | 29 | 25 |
| Returns | 1 | 8 |
| | | |

| BY PERIODS | | 1 | 2 | | | 4 01 | | PTS |
|-------------------|----|----------|-----------|----|-------------|-------|---|------------|
| Team Opponents | | 77 97 | 149 95 | | 9 9 5 11 | | - | 381 378 |
| | | | | | | | | |
| SCORING | TD | RU | PA | RT | PAT | FG | S | TP |
| Succop | 0 | 0 | 0 | 0 | 39/41 | 22/24 | 0 | 105 |
| Murray | 12 | 9 | 3 | 0 | | | 0 | 72 |
| Matthews | 9 | 0 | 9 | 0 | | | 0 | 54 |
| Walker | 7 | 0 | 7 | 0 | | | 0 | 42 |
| Henry | 5 | 5 | 0 | 0 | | | 0 | 30 |
| Wright | 3 | 0 | 3 | 0 | | | 0 | 18 |
| Fasano | 2 | 0 | 2 | 0 | | | 0 | 12 |
| An. Johnson | 2 | 0 | 2 | 0 | | | 0 | 12 |
| Mariota | 2 | 2 | 0 | 0 | | | 0 | 12 |
| Sharpe | 2 | 0 | 2 | 0 | | | 0 | 12 |
| D. Jones | 1 | 0 | 0 | 1 | | | 0 | 6 |
| Lewan | 1 | 0 | 1 | 0 | | | 0 | 6 |
| Team | 46 | 16 | 29 | 1 | 39/41 | 22/24 | 0 | 381 |
| Opponents | 43 | 10 | 25 | 8 | 35/40 | 27/32 | 1 | 378 |

2-Pt Conversions: TM 0-5, OPP 1-3

FUM/Lost: Mariota 9/5, Murray 3/1, Mariani 2/0, Cassel 1/0, Matthews 1/1, Walker 1/0

| RUSHING | No | Yds | Avg | Lg | TD |
|-----------|-----|------|------|-----|----|
| Murray | 293 | 1287 | 4.4 | 75t | 9 |
| Henry | 110 | 490 | 4.5 | 22 | 5 |
| Mariota | 60 | 349 | 5.8 | 41 | 2 |
| Andrews | 2 | 15 | 7.5 | 9 | 0 |
| Mariani | 1 | 15 | 15.0 | 15 | 0 |
| Wright | 1 | 15 | 15.0 | 15 | 0 |
| Walker | 2 | 11 | 5.5 | 8 | 0 |
| Cassel | 4 | 3 | 0.8 | 3 | 0 |
| Fowler | 1 | 3 | 3.0 | 3 | 0 |
| Sharpe | 1 | 1 | 1.0 | 1 | 0 |
| Blake | 1 | -2 | -2.0 | -2 | 0 |
| Team | 476 | 2187 | 4.6 | 75t | 16 |
| Opponents | 356 | 1413 | 4.0 | 68t | 10 |

| RECEIVING | No | Yds | Avg | Lg | TD |
|---------------|-----|------|------|-----|----|
| Matthews | 65 | 945 | 14.5 | 60 | 9 |
| Walker | 65 | 800 | 12.3 | 47 | 7 |
| Murray | 53 | 377 | 7.1 | 35 | 3 |
| Sharpe | 41 | 522 | 12.7 | 34t | 2 |
| Wright | 29 | 416 | 14.3 | 48t | 3 |
| Douglas | 15 | 210 | 14.0 | 35 | 0 |
| Henry | 13 | 137 | 10.5 | 29 | 0 |
| An. Johnson | 9 | 85 | 9.4 | 20 | 2 |
| Fasano | 8 | 83 | 10.4 | 17 | 2 |
| Supernaw | 4 | 62 | 15.5 | 30 | 0 |
| Amaro | 3 | 59 | 19.7 | 26 | 0 |
| Fowler | 1 | 14 | 14.0 | 14 | 0 |
| Lewan | 1 | 10 | 10.0 | 10t | 1 |
| Team | 307 | 3720 | 12.1 | 60 | 29 |
| Opponents | 388 | 4585 | 11.8 | 58 | 25 |
| INTERCEPTIONS | Na | Vala | A | 1 | TD |
| INTERCEPTIONS | No | Yds | Avg | Lg | TD |
| Cox | 3 | 3 | 1.0 | 3 | 0 |

| INTERCEPTIONS | No | Yds | Avg | Lg | TD |
|---------------|----|-----|------|-----|----|
| Cox | 3 | 3 | 1.0 | 3 | 0 |
| McCain | 2 | 33 | 16.5 | 33 | 0 |
| McCourty | 2 | 7 | 3.5 | 6 | 0 |
| Woodyard | 1 | 21 | 21.0 | 21 | 0 |
| Stafford | 1 | 4 | 4.0 | 4 | 0 |
| Searcy | 1 | 0 | 0.0 | 0 | 0 |
| Sims | 1 | 0 | 0.0 | 0 | 0 |
| Williamson | 1 | 0 | 0.0 | 0 | 0 |
| Team | 12 | 68 | 5.7 | 33 | 0 |
| Opponents | 11 | 203 | 18.5 | 77t | 3 |

| PUNTING | No | Yds | Avg | Net | TB | In | Lg | В |
|-----------|----|------|------|------|----|----|----|---|
| Kern | 77 | 3402 | 44.2 | 38.6 | 4 | 32 | 71 | 0 |
| Team | 77 | 3402 | 44.2 | 38.6 | 4 | 32 | 71 | 0 |
| Opponents | 72 | 3360 | 46.7 | 40.9 | 9 | 22 | 72 | 0 |

| PUNT RETURN | IS No | FC | Yds | Avg | Lg | TD |
|-------------------|-------|----|-----|------|-----|---------------|
| Mariani | 29 | 22 | 235 | 8.1 | 18 | 0 |
| Blake | 1 | 0 | 1 | 1.0 | 1 | 0 |
| Team | 30 | 22 | 236 | 7.9 | 18 | 0 |
| Opponents | 36 | 27 | 347 | 9.6 | 74t | 2 |
| KICKOFF RETU | JRNS | No | Yds | Avg | Lg | TD |
| Mariani | | 26 | 560 | 21.5 | 37 | $\overline{}$ |
| | | | 300 | 21.0 | 31 | 0 |
| Andrews | | 4 | 37 | 9.3 | 17 | 0 |
| Andrews Wright | | | | | | - |
| | | 4 | 37 | 9.3 | 17 | 0 |

| Орронения | | 702 | | ٠. | • |
|-------------|------|-------|-------|-------|-----|
| FIELD GOALS | 1-19 | 20-29 | 30-39 | 40-49 | 50+ |
| Succop | 1/1 | 4/4 | 6/6 | 8/8 | 3/5 |
| Team | 1/1 | 4/4 | 6/6 | 8/8 | 3/5 |
| Opponents | 0/0 | 7/7 | 9/10 | 6/9 | 5/6 |

TEAM/Succop: (28G) (51N,46G) (34G) (48G,26G) (40G) (58N) (48G,44G) (32G,22G,33G) () (51G,23G) (47G) (19G,31G) (53G,41G) (39G,53G) (42G) (35G)

(53G,416) (39G,33G) (42G) (33G) OPP: (37N,56N,50G,33G,45G,30G) (42G,27G) (52G) (53G,48N,45G) (24G) (45G,37G) (28G,33G) () (32G,23G, 36G) (29G,38G) (42N,49G) () (34G) (34G) (29G,48G,56G,50G) (45N,26G)

SACKS

Orakpo 10.5, Morgan 9, Casey 5, Spence 3, Williamson 2, Woodyard 2, D. Jones 1.5, Klug 1.5, Byard 1, Dodd 1, Stafford 1, Wallace 1, (team) 1, Au. Johnson 0.5

Titans 40, Opponents 28

TACKLES (Solo-Assists-Total)
Williamson (76-73-149), Woodyard (52-36-88), Spence (41-36-77), McCourty (56-8-64), Byard (42-21-63), Stafford (42-16-58), Orakpo (40-15-55), Searcy (39-12-51), Casey (38-13-51), Morgan (29-21-50), R. Johnson (33-15-48), McCain (37-7-44), Blake (32-5-37), Cox (33-3-36), Jones (18-11-29), Klug (14-11-25), Sims (17-1-18), Woods (11-6-17), Bass (8-8-16), Au. Johnson (13-2-15), Wallace (9-6-15), Blackson (7-7-14), Dodd (6-3-9), Palmer (2-0-2), An. Woods (2-0-2), Abdesmad (1-0-1), Reed (1-0-1), Team (1-0-1) Team Totals: 700-336-1.036

USUAL STARTING LINEUP OFFENSE

| WR | Rishard Matthews (18) |
|----|-----------------------|
| TE | Delanie Walker (82) |
| LT | Taylor Lewan (77) |
| LG | Quinton Spain (67) |
| С | Ben Jones (60) |
| RG | Josh Kline (64) |
| RT | Jack Conklin (78) |
| TE | Anthony Fasano (80) |
| WR | Tajaé Sharpe (19) |
| QB | Marcus Mariota (8) |
| RB | DeMarco Murray (29) |

DaQuan Jones (90)

DEFENSE

DE

NT Al Woods (96) Jurrell Casey (99) DT Derrick Morgan (91)/David Bass (51) OLB Wesley Woodyard (59)/Sean Spence (55) II B Avery Williamson (54) Brian Orakpo (98)

OLB Jason McCourty (30) SS FS Da'Norris Searcy (21)

Rashad Johnson (25)/Kevin Byard (31)/Daimion Stafford (24)

СВ Brice McCain (23)/Perrish Cox (20)

SPECIALISTS

Ryan Succop (4) Brett Kern (6) KR/PR Marc Mariani (87)

Pro Bowl All-Pro

GM: Jon Robinson; Head Coach: Mike Mularkey

Asst. Coaches: Dick LeBeau (asst. HC/def. coord.), Terry Robiskie (off. coord.), Bobby April (ST coord.*), Brandon Blaney (def. asst.), Bob Bratkowski (WR), Sylvester Croom (RB), Nick Eason (DL), Russ Grimm (OL), Steve Hoffman (ST asst.*), Steve Jackson (asst. secondary), Jason Michael (QB), Arthur Smith (TE), Lou Spanos (LB), Luke Steckel (off. asst.), Mike Sullivan (asst. OL), Deshea Townsend (secondary), Jason Tucker (asst. WR), Steve Watterson (asst. HC/strength and cond.), Keith Willis (asst. DL)

* April - special teams coordinator first four games; Hoffman - special teams assistant first four games, special teams coordinator final 12 games

AMERICAN FOOTBALL CONFERENCE STANDINGS

| AFC EAST | VV | L | | PCt |
|---------------|----|----|---|------|
| New England | 14 | 2 | 0 | .875 |
| * Miami | 10 | 6 | 0 | .625 |
| Buffalo | 7 | 9 | 0 | .438 |
| New York Jets | 5 | 11 | 0 | .313 |
| AFC NORTH | W | L | Т | Pct |
| Pittsburgh | 11 | 5 | 0 | .688 |
| Baltimore | 8 | 8 | 0 | .500 |
| Cincinnati | 6 | 9 | 1 | .406 |
| Cleveland | 1 | 15 | 0 | .063 |
| AFC SOUTH | W | L | Т | Pct |
| Houston | 9 | 7 | 0 | .563 |
| Tennessee | 9 | 7 | 0 | .563 |
| Indianapolis | 8 | 8 | 0 | .500 |
| Jacksonville | 3 | 13 | 0 | .188 |
| AFC WEST | W | L | Т | Pct |
| Kansas City | 12 | 4 | 0 | .750 |
| * Oakland | 12 | 4 | 0 | .750 |
| Denver | 9 | 7 | 0 | .563 |
| San Diego | 5 | 11 | 0 | .313 |
| | | | | |

NATIONAL FOOTBALL CONFERENCE STANDINGS

| NFC EAST Dallas New York Giants Washington Philadelphia NFC NORTH Green Bay Detroit Minnesota Chicago NFC SOUTH Atlanta Tampa Bay New Orleans Carolina NFC WEST Seattle Arizona | W 13 11 8 7 W 10 9 8 3 W 11 9 7 6 W 10 7 | L 3 5 7 9 L 6 7 8 13 L 5 7 9 10 L 5 8 | T 0 0 1 0 1 0 0 0 0 0 0 0 0 T 1 1 1 1 | Pct .813 .688 .531 .438 Pct .625 .563 .500 .188 Pct .688 .563 .438 .375 Pct .656 .469 |
|---|--|---------------------------------------|---------------------------------------|---|
| | | - | 1 1 0 0 | |
| | | | | |

| PASSING | Att | Cmp | Pct | Yards | Yds/Att | TD | Int | Lg | Sk/Yds | Rating |
|-----------|-----|-----|------|-------|---------|----|-----|-----|--------|--------|
| Mariota | 451 | 276 | 3426 | 61.2 | 7.60 | 26 | 9 | 60 | 23/156 | 95.6 |
| Cassel | 51 | 30 | 284 | 58.8 | 5.57 | 2 | 2 | 50 | 5/23 | 71.0 |
| Murray | 2 | 1 | 10 | 50.0 | 5.00 | 1 | 0 | 10t | 0/0 | 104.2 |
| Team | 504 | 307 | 3720 | 60.9 | 7.38 | 29 | 11 | 60 | 28/179 | 93.7 |
| Opponents | 635 | 388 | 4585 | 61.1 | 7.22 | 25 | 12 | 58 | 40/278 | 88.3 |
| | | | | | | | | | | |

2015 SEASON (3-13 REGULAR SEASON, O-O PLAYOFFS) · 4TH PLACE AFC SOUTH

| DATE | OPPONENT | SCORE | W/L | ATT |
|---------------|------------------|-------|--------|--------|
| Sep. 13 | at Tampa Bay | W | 42-14 | 63,945 |
| Sep. 20 | at Cleveland | L | 14-28 | 67,431 |
| Sep. 27 | INDIANAPOLIS | L | 33-35 | 65,920 |
| Oct. 11 | BUFFALO | L | 13-14 | 65,670 |
| Oct. 18 | MIAMI | L | 10-38 | 62,342 |
| Oct. 25 | ATLANTA | L | 7-10 | 63,329 |
| Nov. 1 | at Houston | L | 6-20 | 71,630 |
| Nov. 8 | at New Orleans | W | 34-28* | 73,075 |
| Nov. 15 | CAROLINA | L | 10-27 | 63,591 |
| Nov. 19 | at Jacksonville | L | 13-19 | 60,121 |
| Nov. 29 | OAKLAND | L | 21-24 | 58,075 |
| Dec. 6 | JACKSONVILLE | W | 42-39 | 57,355 |
| Dec. 13 | at New York Jets | L | 8-30 | 78,160 |
| Dec. 20 | at New England | L | 16-33 | 66,829 |
| Dec. 27 | HOUSTON | L | 6-34 | 62,153 |
| Jan. 3 | at Indianapolis | L | 24-30 | 65,733 |
| * Overtime | | | | |
| | | TITAN | NS | OPP |
| Total First D | owns | 2 | 98 | 317 |

| | | TITA | NS | | OPP |
|--------------------|---|-------|-----|----|---------|
| Total First Downs | | 2 | 298 | | 317 |
| Rushing | | | 66 | | 101 |
| Passing | | 1 | 95 | | 192 |
| Penalty | | | 37 | | 24 |
| 3rd Down: Made/Att | | 64/2 | 201 | | 92/216 |
| 3rd Down Pct. | | 3 | 1.8 | | 42.6 |
| 4th Down: Made/Att | | 7 | /15 | | 4/12 |
| 4th Down Pct. | | 4 | 6.7 | | 33.3 |
| Possession Avg. | | 29 | :25 | | 30:35 |
| Total Net Yards | | 49 | 88 | | 5475 |
| Avg. Per Game | | 31 | 1.8 | | 342.2 |
| Total Plays | | 9 | 976 | | 1003 |
| Avg. Per Play | | | 5.1 | | 5.5 |
| Net Yards Rushing | | 14 | 185 | | 1797 |
| Avg. Per Game | | 9 | 2.8 | | 112.3 |
| Total Rushes | | 3 | 371 | | 462 |
| Net Yards Passing | | 35 | 603 | | 3678 |
| Avg. Per Game | | 21 | 8.9 | | 229.9 |
| Sacked/Yards Lost | | 54/3 | 390 | | 39/271 |
| Gross Yards | | | 393 | | 3949 |
| Att./Completions | | 551/3 | 342 | 5 | 02/319 |
| Completion Pct. | | 6 | 2.1 | | 63.5 |
| Had Intercepted | | | 17 | | 11 |
| Punts/Average | | 88/4 | 7.4 | - | 74/48.2 |
| Net Punting Avg. | | 88/4 | 0.3 | | 74/43.0 |
| Penalties/Yards | | 93/7 | 779 | 1 | 12/982 |
| Fumbles/Ball Lost | | 25 | /16 | | 16/8 |
| Touchdowns | | | 37 | | 51 |
| Rushing | | | 10 | | 11 |
| Passing | | | 25 | | 34 |
| Returns | | | 2 | | 6 |
| BY PERIODS 1 | 2 | 3 | 4 | ОТ | PTS |

| BY PERIODS Team | | 1 67 | 2 71 | | 3 4 7 | 4 01 1 6 | | PTS 299 |
|--------------------|------|---------|----------------|----|----------|-------------|---|------------|
| Opponents | | 96 | 127 | 7 | 5 12 | 5 (|) | 423 |
| SCORING | TD | RU | PA | RT | PAT | FG | s | TP |
| Succop | 0 | 0 | 0 | 0 | 29/31 | 14/16 | 0 | 71 |
| Walker | 6 | 0 | 6 | 0 | | | 0 | 38 |
| Green-Beckha | ım 4 | 0 | 4 | 0 | | | 0 | 26 |
| Andrews | 3 | 3 | 0 | 0 | | | 0 | 18 |
| Mariota | 3 | 2 | 1 | 0 | | | 0 | 18 |
| Wright | 3 | 0 | 3 | 0 | | | 0 | 18 |
| McCluster | 2 | 1 | 1 | 0 | | | 0 | 14 |
| Douglas | 2 | 0 | 2 | 0 | | | 0 | 12 |
| Fasano | 2 | 0 | 2 | 0 | | | 0 | 12 |
| Fowler | 2 | 1 | 1 | 0 | | | 0 | 12 |
| Sankey | 2 | 1 | 1 | 0 | | | 0 | 12 |
| Stevens | 2 | 0 | 2 | 0 | | | 0 | 12 |
| Cobb | 1 | 1 | 0 | 0 | | | 0 | 6 |
| Hunter | 1 | 0 | 1 | 0 | | | 0 | 6 |
| McBride | 1 | 0 | 1 | 0 | | | 0 | 6 |
| Mettenberger | 1 | 1 | 0 | 0 | | | 0 | 6 |
| Sensabaugh | 1 | 0 | 0 | 1a | | | 0 | 6 |
| Woodyard | 1 | 0 | 0 | 1b | | | 0 | 6 |
| Team | 37 | 10 | 25 | 2 | 29/31 | 14/16 | 0 | 299 |
| Opponents | 51 | 11 | 34 | 6 | 48/50 | 23/27 | 0 | 423 |

2-Pt Conversions: Green-Beckham, McCluster, Walker, TM

FUM/Lost: Mariota 10/6, Mettenberger 4/2, Douglas 2/1, McCluster 2/2, Sankey 2/1, West(TM) 2/2, Andrews 1/1, Gallik 1/0, Supernaw 1/1

| RUSHING | No | Yds | Avg | Lg | TD |
|-----------|-----|-----|-----|-----|----|
| Andrews | 143 | 520 | 3.6 | 38 | 3 |
| Mariota | 34 | 252 | 7.4 | 87t | 2 |
| McCluster | 55 | 247 | 4.5 | 44 | 1 |
| Sankey | 47 | 193 | 4.1 | 16 | 1 |
| Cobb | 52 | 146 | 2.8 | 12 | 1 |
| | | | | | |

| PASSING | Att | Cmp | Pct | Yards | Yds/Att | TD | Int | Lg | Sk/Yds | Rating |
|--------------|-----|-----|-------|-------|---------|----|-----|-----|--------|--------|
| Mariota | 370 | 230 | 62.2 | 2818 | 7.62 | 19 | 10 | 61t | 38/258 | 91.5 |
| Mettenberger | 166 | 101 | 60.8 | 935 | 5.63 | 4 | 7 | 57t | 13/98 | 66.7 |
| Tanney | 14 | 10 | 71.4 | 99 | 7.07 | 1 | 0 | 29 | 3/34 | 114.9 |
| Andrews | 1 | 1 | 100.0 | 41 | 41.00 | 1 | 0 | 41t | 0/0 | 158.3 |
| Team | 551 | 342 | 62.1 | 3893 | 7.07 | 25 | 17 | 61t | 54/390 | 85.5 |
| Opponents | 502 | 319 | 63.5 | 3949 | 7.87 | 34 | 11 | 69t | 39/271 | 101.3 |

| 3-13 REGULAI | R SEA | SON, | 0-0 | PLAY | (OFFS) | • 4T |
|---------------|-------|----------|------------|---------------------|-----------------|-----------------------|
| West | | 16 | 51 | 3.2 | 12 | 0 |
| Walker | | 1 | 36 | 36.0 | 36 | Ō |
| Wright | | 5 | 17 | 3.4 | 13 | Ō |
| Fowler | | 7 | 13 | 1.9 | 3 | 1 |
| McBride | | 1 | 8 | 8.0 | 8 | 0 |
| Mettenberger | | 9 | 8 | 0.9 | 5t | 1 |
| Douglas | | 1 | -6 | -6.0 | -6 | 0 |
| Team | | 371 | 1485 | 4.0 | 87t | 10 |
| Opponents | | 462 | 1797 | 3.9 | 32 | 11 |
| RECEIVING | | No | Yds | Avg | Lg | TD |
| Walker | | 94 | 1088 | 11.6 | 61t | 6 |
| Douglas | | 36 | 411 | 11.4 | 51 | 2 |
| Wright | | 36 | 408 | 11.3 | 52t | 3 |
| Green-Beckham | | 32 | 549 | 17.2 | 47t | 4 |
| McCluster | | 31 | 260 | 8.4 | 35 | 1 |
| Fasano | | 26 | 289 | 11.1 | 33 | 2 |
| Hunter | | 22 | 264 | 12.0 | 29 | 1 |
| Andrews | | 21 | 174 | 8.3 | 23 | 0 |
| Sankey | | 14 | 139 | 9.9 | 30 | 1 |
| Stevens | | 12 | 121 | 10.1 | 27 | 2 |
| Fowler | | 5 | 44 | 8.8 | 19 | 1 |
| Coffman | | 4 | 42 | 10.5 | 16 | 0 |
| Supernaw | | 3 | 32 | 10.5 | 16 | 0 |
| Turzilli | | 2 | 32 25 | 12.5 | 18 | 0 |
| McBride | | 2 | 25 8 | 4.0 | 7 | 1 |
| Mariota | | 1 | 6 41 | 41.0 | 7 41t | 1 |
| | | | | | | |
| Cobb | | 1 342 | -2 3893 | -2.0 11.4 | -2 61t | <u>0</u> 25 |
| Team | | | 3949 | | 69t | |
| Opponents | | 319 | 3949 | 12.4 | 691 | 34 |
| INTERCEPTIONS | | No | Yds | Avg | Lg | TD |
| Brown | | 2 | 45 | 22.5 | 45 | 0 |
| Sensabaugh | | 2 | 42 | 21.0 | 26t | 1 |
| Griffin | | 1 | 29 | 29.0 | 29 | 0 |
| Cox | | 1 | 27 | 27.0 | 27 | 0 |
| Bass | | 1 | 8 | 8.0 | 8 | 0 |
| Mount | | 1 | 8 | 8.0 | 8 | 0 |
| Searcy | | 1 | 5 | 5.0 | 5 | 0 |
| Webb | | 1 | 0 | 0.0 | 0 | 0 |
| Williamson | | 1 | 0 | 0.0 | 0 | 0 |
| Team | | 11 | 164 | 14.9 | 45 | 1 |
| Opponents | | 17 | 263 | 15.5 | 69t | 3 |
| PUNTING No | Yds | Avg | Net | ТВ | In Lg | В |
| Kern 88 | 4175 | 47.4 | | 1 | 34 61 | 0 |
| Team 88 | 4175 | 47.4 | | 1 | 34 61 | 0 |
| Opponents 74 | 3568 | 48.2 | | 4 | 24 65 | 0 |
| PUNT RETURNS | No | FC | Yds | Avg | La | TD |
| McCluster | 24 | 15 | 217 | 9.0 | Lg 37 | 0 |
| Douglas | 11 | 2 | 73 | 6.6 | 18 | 0 |
| Cox | 3 | 0 | 17 | 5.7 | 9 | 0 |
| Team | 38 | 17 | 307 | 8.1 | 37 | 0 |
| Opponents | 47 | 23 | 605 | 12.9 | 78t | 1 |
| Opponents | 41 | 23 | 003 | 12.9 | 701 | ' |
| KICKOFF RETUR | NS | No | Yds | Avg | Lg | TD |
| McCluster | | 13 | 285 | 21.9 | 32 | 0 |
| McBride | | 10 | 190 | 19.0 | 31 | 0 |
| Sankey | | 9 | 192 | 21.3 | 34 | 0 |
| Andrews | | 1 | 13 | 13.0 | 13 | 0 |

| KICKOFF RETURNS | No | Yds | Avg | Lg | TD |
|-----------------|------|-------|-------|-------|-----|
| McCluster | 13 | 285 | 21.9 | 32 | 0 |
| McBride | 10 | 190 | 19.0 | 31 | 0 |
| Sankey | 9 | 192 | 21.3 | 34 | 0 |
| Andrews | 1 | 13 | 13.0 | 13 | 0 |
| Team | 33 | 680 | 20.6 | 34 | 0 |
| Opponents | 22 | 599 | 27.2 | 75 | 0 |
| FIELD GOALS | 1-19 | 20-29 | 30-39 | 40-49 | 50+ |
| Succop | 0/0 | 3/3 | 3/3 | 7/7 | 1/3 |
| Team | 0/0 | 3/3 | 3/3 | 7/7 | 1/3 |
| Opponents | 1/1 | 6/6 | 9/9 | 6/9 | 1/2 |

TEAM/Succop: () () (38G,21G) (21G,41G) (37G) () (35G,44G) (51G,29G,55N) (45G) (47G,49G,53N) () () () (49G) () (49G) **OPP:** () () () () (30G) (27G,47N) (38G,24G) (46B) (48G, 19G) (31G,32G,20G,36G) (24G) ()(53N,47G,27G,42G) (43G, 48N, 38G, 42G, 32G) (22G, 36G) (49G, 52G, 35G)

Casey 7, Orakpo 7, Woodyard 5, Morgan 4.5, Klug 4, Williamson 3.5, Blackson 2.5, Bass 1.5, Griffin 1, Stafford 1, Tavai 1, Brown 0.5, Searcy 0.5 Titans 39, Opponents 54

TACKLES (Solo-Assists-Total)

Williamson (79-58-137), Woodyard (70-40-110), Griffin (67-34-Williamson (79-58-137), Woodyard (70-40-110), Griffin (67-34-101), Brown (65-33-98), Casey (48-38-86), Jones (45-22-67), Orakpo (44-20-64), Sensabaugh (42-16-58), Searcy (41-13-54), Bass (23-19-42), Morgan (20-14-34), Cox (26-5-31), Woods (14-17-31), Klug (13-13-26), Webb (20-2-22), Stafford (16-4-20), Blackson (10-9-19), Hill (7-12-19), Wireh-Wilson (16-117), McCourty (10-6-16), Riggs (6-0-6), Huff (5-1-6), Pitoitua (2-2-4), Tavai (2-1-3), Martin (1-2-3), Johnson (1-1-2), Mount (0-1-1)

Team Totals: 692-382-1.074

USUAL STARTING LINEUP

| OFFE | ISE | |
|------|--------------------|--|
| WR | Harry Douglas (83) | |

Delanie Walker (82) ΤE LT

Taylor Lewan (77) Byron Bell (76)/Quinton Spain (60) LG Brian Schwenke (62)/Andy Gallik (69) ŘG

Chance Warmack (70) Jeremiah Poutasi (73)/Byron Bell (76)

RT Craig Stevens (88)/Anthony Fasano (80) ΤE

WR Kendall Wright (13) Marcus Mariota (8)

QB RB Antonio Andrews (26)

DEFENSE

DE

СВ

DaQuan Jones (90)

Al Woods (96)/Sammie Hill (94)

DT

Jurrell Casey (99)
Derrick Morgan (91)/David Bass (51) OLB Wesley Woodyard (59)

Avery Williamson (54) Brian Orakpo (98) Perrish Cox (29) ILB OLB SS Da'Norris Searcy (21) Michael Griffin (33) FS

Coty Sensabaugh (24)

SPECIALISTS

Ryan Succop (8) Brett Kern (6) KR/PR Dexter McCluster (22)

Pro Bowl All-Pro

GM: Ruston Webster: Head Coach: Ken Whisenhunt (first seven games), Mike Mularkey (final nine games)

Asst. Coaches: Dick LeBeau (asst. HC/def.), Ray Horton (def. coord.), Jason Michael (off. coord.), Steve Watterson (strength and cond.), Bob Bostad (OL), Steve Brown (asst. secondary), Louie Cioffi (secondary), Sylvester Croom (RB), Nick Eason (asst. DL), Steve Hoffman (ST asst.), Shawn Jefferson (WR), Nate Kaczor (ST), Cannon Matthews (qual. ctl. coord. - def.), John McNulty (QB), Mike Mularkey (TE*), Arthur Smith (asst. TE*), Giff Smith (DL), Lou Spanos (LB), Luke Steckel (off. asst.), Mike Sullivan (asst. OL), Jason Tucker (asst. WR)

* Mularkey - tight ends coach first seven games, head coach final nine games; Smith - assistant tight ends coach first seven games, tight ends coach final nine games

AMERICAN FOOTBALL CONFERENCE STANDINGS

| AFC EAST | W | L | Т | Pct |
|---------------|----|----|---|------|
| New England | 12 | 4 | 0 | .750 |
| New York Jets | 10 | 6 | 0 | .625 |
| Buffalo | 8 | 8 | 0 | .500 |
| Miami | 6 | 10 | 0 | .375 |
| AFC NORTH | W | L | Т | Pct |
| Cincinnati | 12 | 4 | 0 | .750 |
| * Pittsburgh | 10 | 6 | 0 | .625 |
| Baltimore | 5 | 11 | 0 | .313 |
| Cleveland | 3 | 13 | 0 | .188 |
| AFC SOUTH | W | L | Т | Pct |
| Houston | 9 | 7 | 0 | .563 |
| Indianapolis | 8 | 8 | 0 | .500 |
| Jacksonville | 5 | 11 | 0 | .313 |
| Tennessee | 3 | 13 | 0 | .188 |
| AFC WEST | W | L | Т | Pct |
| Denver | 12 | 4 | 0 | .750 |
| * Kansas City | 11 | 5 | 0 | .688 |
| Oakland | 7 | 9 | 0 | .438 |
| San Diego | 4 | 12 | Ω | 2508 |

NATIONAL FOOTBALL CONFERENCE STANDINGS

| NFC EAST | w | L | T | Pct |
|-----------------|----|----|---|-------|
| Washington | 9 | 7 | 0 | .563 |
| Philadelphia | 7 | 9 | 0 | .438 |
| New York Giants | 6 | 10 | 0 | .375 |
| Dallas | 4 | 12 | 0 | .250 |
| NFC NORTH | W | L | Т | Pct |
| Minnesota | 11 | 5 | 0 | .688 |
| * Green Bay | 10 | 6 | 0 | .625 |
| Detroit | 7 | 9 | 0 | .438 |
| Chicago | 6 | 10 | 0 | .375 |
| NFC SOUTH | W | L | Т | Pct |
| Carolina | 15 | 1 | 0 | .938 |
| Atlanta | 8 | 8 | 0 | .500 |
| New Orleans | 7 | 9 | 0 | .438 |
| Tampa Bay | 6 | 10 | 0 | .375 |
| NFC WEST | W | L | Т | Pct |
| Arizona | 13 | 3 | 0 | .813 |
| * Seattle | 10 | 6 | 0 | .625 |
| St. Louis | 7 | 9 | 0 | .438 |
| San Francisco | 5 | 11 | 0 | .3135 |
| | | | | |

* Wild Card for Playoffs

2014 SEASON (2-14 REGULAR SEASON, O-O PLAYOFFS) · 4TH PLACE AFC SOUTH

| | | _ | | | | | |
|------------------|-----------------|-------------|---------------|----------|-----------------|---------------|------|
| | OPPONENT | | SCORE | | W/L | | ATT |
| | at Kansas C | ity | 26-10 | | W | | ,569 |
| | DALLAS | | 10-26 | | Ļ | | ,143 |
| | at Cincinnat | | 7-33 | | L | | ,743 |
| | at Indianapo | | 17-41 | | L | | ,757 |
| | CLEVELAN | | 28-29 | | L | | ,143 |
| | JACKSONV | | 16-14 | | W | | ,143 |
| | at Washingt | on | 17-19 | | L | | ,227 |
| | HOUSTON | | 16-30 | | L | | ,143 |
| | at Baltimore | | 7-21 | | L | | ,914 |
| | PITTSBURG | | 24-27 | | L | | ,143 |
| | at Philadelp | hia | 24-43 | | L | | ,596 |
| | at Houston | | 21-45 | | L | | ,714 |
| | NEW YORK | | | | L | | ,143 |
| | NEW YORK | | 11-16 | | L | | ,143 |
| | at Jacksonv | | 13-21 | | L | | ,202 |
| Dec. 28 | INDIANAPO | DLIS | 10-27 | 7 | L | 69 | ,143 |
| | | | TIT | ANS | | | OPP |
| Total First Do | wns | | | 258 | | | 357 |
| Rushing | | | | 75 | | | 119 |
| Passing | | | | 159 | | | 211 |
| Penalty | | | | 24 | | | 27 |
| 3rd Down | : Made/Att | | 59. | /196 | | 94 | /227 |
| 3rd Down | Pct. | | | 30.1 | | | 41.4 |
| 4th Down | : Made/Att | | | 6/17 | | | 5/11 |
| 4th Down | Pct. | | | 35.3 | | | 45.5 |
| Possession A | Avg. | | 2 | 7:31 | | 3 | 2:29 |
| Total Net Yar | | | | 1859 | | | 5968 |
| Avg. Per | Game | | 3 | 373.0 | | | |
| Total Play | /S | | | 919 | | 1 | 1099 |
| Avg. Per | | | | 5.3 | | | 5.4 |
| Net Yards Ru | shing | | 1 | 447 | | 2 | 2195 |
| Avg. Per | Game | | | 90.4 | | 1 | 37.2 |
| Total Rus | hes | | | 356 | | | 515 |
| Net Yards Pa | ssing | | 3 | 3412 | | 3 | 3773 |
| Avg. Per | Game | | 2 | 13.3 | | 2 | 35.8 |
| Sacked/Y | ards Lost | | 50. | | 39 | /222 | |
| Gross Ya | rds | | 3 | | 3 | 3995 | |
| Att./Comp | oletions | | 513 | | 545/347 | | |
| Completion | on Pct. | | | | 63.7 | | |
| Had Inter | cepted | | | 16 | | | 12 |
| Punts/Average | je ['] | | 89/ | 46.3 | | 73/ | 46.0 |
| Net Punting / | Avg. | | 89/ | 40.8 | | 73/ | 41.2 |
| Penalties/Yar | ds | | | /961 | | 93 | /731 |
| Fumbles/Ball | Lost | | 2 | 3/10 | | | 7/4 |
| Touchdowns | | | | 28 | | | 48 |
| Rushing | | | | 6 | | | 17 |
| Passing | | | | 20 | | | 28 |
| Returns | | | | 2 | | | 3 |
| BY PERIODS | 1 | 2 | 3 | 4 | 01 | | PTS |
| Team | 40 | 94 | 73 | 47 | (| | 254 |
| Opponents | 105 | 110 | 97 | 126 | (|) | 438 |
| SCOPING | TD DI | DA D | T P4 | т | EC | | TP |
| SUCCEP | TD RU 0 | PA R | T PA 0 27/ | | FG 19/22 | <u>S</u> 0 | 84 |
| Succop Wright | 6 0 | | 0 211 | <u> </u> | 13122 | 0 | 36 |
| Walker | 4 0 | | 0 | | | 0 | 24 |
| Hunter | 3 0 | | 0 | | | 0 | 18 |
| Greene | 2 2 | | 0 | | | 0 | 12 |
| Sankey | 2 2 | | 0 | | | 0 | 12 |
| L. Washingtor | | | 0 | | | 0 | 12 |
| N. Washington | | | 0 | | | 0 | 12 |
| Battle | 1 1 | | 0 | | | Ö | 6 |
| | | - | | | | - | - |

| leam | | 40 | 94 | | 3 4 | | U | 254 |
|---------------|-----|-----|-----|----|-------|-------|---|-----|
| Opponents | | 105 | 110 | 9 | 7 12 | 6 | 0 | 438 |
| SCORING | TD | RU | PA | RT | PAT | FG | s | TP |
| Succop | 0 | 0 | 0 | 0 | 27/27 | 19/22 | 0 | 84 |
| Wright | 6 | 0 | 6 | 0 | | | 0 | 36 |
| Walker | 4 | 0 | 4 | 0 | | | 0 | 24 |
| Hunter | 3 | 0 | 3 | 0 | | | 0 | 18 |
| Greene | 2 | 2 | 0 | 0 | | | 0 | 12 |
| Sankey | 2 | 2 | 0 | 0 | | | 0 | 12 |
| L. Washington | 2 | 0 | 2 | 0 | | | 0 | 12 |
| N. Washington | 1 2 | 0 | 2 | 0 | | | 0 | 12 |
| Battle | 1 | 1 | 0 | 0 | | | 0 | 6 |
| Coffman | 1 | 0 | 1 | 0 | | | 0 | 6 |
| Hagan | 1 | 0 | 1 | 0 | | | 0 | 6 |
| Huff | 1 | 0 | 0 | 1b | | | 0 | 6 |
| Locker | 1 | 1 | 0 | 0 | | | 0 | 6 |
| McCluster | 1 | 0 | 1 | 0 | | | 0 | 6 |
| McCourty | 1 | 0 | 0 | 1a | | | 0 | 6 |
| Team | 28 | 6 | 20 | 2 | 27/27 | 19/22 | 1 | 254 |
| Opponents | 48 | 17 | 28 | 3 | 47/47 | 33/39 | 2 | 438 |

2-Pt Conversions: TM 0-1, OPP 0-1

FUM/Lost: Mettenberger 4/2, Locker 3/1, L. Washington 3/1, Whitehurst 3/0, Sankey 2/2, Spencer 2/0, Walker 2/0, Greene 1/1, McCluster 1/1, Schwenke 1/1, Wright 1/1

| RUSHING | No | Yds | Avg | Lg | TD |
|---------------|-----|-----|------|----|----|
| Sankey | 152 | 569 | 3.7 | 22 | 2 |
| Greene | 94 | 392 | 4.2 | 52 | 2 |
| Locker | 22 | 142 | 6.5 | 29 | 1 |
| McCluster | 40 | 131 | 3.3 | 16 | 0 |
| Whitehurst | 20 | 90 | 4.5 | 23 | 0 |
| L. Washington | 13 | 57 | 4.4 | 16 | 0 |
| Wright | 4 | 54 | 13.5 | 38 | 0 |
| Battle | 5 | 9 | 1.8 | 5 | 1 |
| Mettenberger | 5 | 4 | 0.8 | 8 | 0 |

| motton borgo. | | | 0.0 | • | 0 100 | | , | | | |
|---------------|-----|-----|------|-------|---------|----|-----|-----|--------|--------|
| PASSING | Att | Cmp | Pct | Yards | Yds/Att | TD | Int | Lg | Sk/Yds | Rating |
| Whitehurst | 185 | 105 | 56.8 | 1,236 | 7.17 | 7 | 2 | 75t | 18/103 | 87.4 |
| Mettenberger | 179 | 107 | 59.8 | 1,412 | 7.89 | 8 | 7 | 80t | 18/138 | 83.4 |
| Locker | 146 | 86 | 58.9 | 993 | 6.80 | 5 | 7 | 61t | 14/85 | 70.9 |
| Palmer | 3 | 1 | 33.3 | 7 | 2.33 | 0 | 0 | 7 | 0/0 | 42.4 |
| Team | 513 | 299 | 58.3 | 3,738 | 7.29 | 20 | 16 | 80t | 50/326 | 81.0 |
| Opponents | 545 | 347 | 63.7 | 3,995 | 7.33 | 28 | 12 | 80 | 39/222 | 93.6 |

| I I I ILLOOLAN . | 7111.77 | | FLA | | |
|------------------|----------|----------|-------|-------|-------------|
| Palmer | 1 | -1 | -1.0 | -1 | 0 |
| Team | 356 | 1447 | 4.1 | 52 | 6 |
| Opponents | 515 | 2195 | 4.3 | 62t | 17 |
| орроненко | 0.0 | 2.00 | 4.0 | 021 | |
| RECEIVING | No | Yds | Avg | Lg | TD |
| Walker | 63 | 890 | 14.1 | 68 | 4 |
| Wright | 57 | 715 | 12.5 | 48 | 6 |
| N. Washington | 40 | 647 | 16.2 | 80t | 2 |
| Hunter | 28 | 498 | 17.8 | 75t | 3 |
| McCluster | 26 | 197 | 7.6 | 25 | 1 |
| L. Washington | 22 | 159 | 7.2 | 25 | 2 |
| Hagan | 19 | 254 | 13.4 | 38t | 1 |
| Sankey | 18 | 133 | 7.4 | 18 | Ó |
| Coffman | 6 | 64 | 10.7 | 18 | 1 |
| Durham | 6 | 54 | 9.0 | 14 | 0 |
| Battle | 5 | 28 | 5.6 | 12 | 0 |
| Stevens | 2 | 26 | 13.0 | 20 | 0 |
| | 2 | 26 24 | 12.0 | 13 | 0 |
| Thompson | 2 | 24 11 | | | 0 |
| Andrews | 1 | | 5.5 | 6 | |
| Greene | | 13 | 13.0 | 13 | 0 |
| Klug | 1 | 9 | 9.0 | 9 | 0 |
| Schwenke | 1 | 6 | 6.0 | 6 | 0 |
| Whitehurst | 0 | 10 | | 10 | 0 |
| Team | 299 | 3738 | 12.5 | 80t | 20 |
| Opponents | 347 | 3995 | 11.5 | 80 | 28 |
| | | | | | |
| INTERCEPTIONS | No | Yds | Avg | Lg | TD |
| McCourty | 3 | 0 | 0.0 | 0 | 0 |
| Woodyard | 2 | 20 | 10.0 | 13 | 0 |
| Griffin | 2 | 12 | 6.0 | 12 | 0 |
| Wreh-Wilson | 1 | 34 | 34.0 | 34 | 0 |
| Stafford | 1 | 33 | 33.0 | 33 | 0 |
| Huff | 1 | 23 | 23.0 | 23t | 1 |
| Ghee | 1 | 0 | 0.0 | 0 | 0 |
| Wilson | 1 | 0 | 0.0 | 0 | 0 |
| Team | 12 | 122 | 10.2 | 34 | 1 |
| Opponents | 16 | 214 | 13.4 | 67 | 1 |
| | | | | | |
| PUNTING No | Yds Av | | TB | In Lg | |
| | 4118 46. | | 7 | 28 79 | |
| | 4118 46. | | 7 | 28 79 | |
| Opponents 73 | 3356 46. | 0 41.2 | 7 | 26 69 | 0 |
| | | | | | |
| PUNT RETURNS N | | Yds | Avg | Lg | TD |
| McCluster 2 | | 155 | 7.0 | 48 | 0 |
| | 7 4 | 47 | 6.7 | 10 | 0 |
| | 1 0 | 5 | 5.0 | 5 | 0 |
| Team 3 | | 207 | 6.9 | 48 | 0 |
| Opponents 4 | 3 25 | 350 | 8.1 | 30 | 0 |
| | | | | | |
| KICKOFF RETURNS | | Yds | Avg | Lg | TD |
| L. Washington | 31 | 738 | 23.8 | 52 | 0 |
| Sankey | 7 | 198 | 28.3 | 42 | 0 |
| Andrews | 5 | 110 | 22.0 | 27 | 0 |
| Battle | 2 | 43 | 21.5 | 22 | 0 |
| Klug | 2 | 32 | 16.0 | 20 | 0 |
| Martin | 1 | 0 | 0.0 | 0 | 0 |
| Team | 48 | 1121 | 23.4 | 52 | 0 |
| Opponents | 31 | 855 | 27.6 | 107t | 1 |
| - • | | | | | |
| FIELD GOALS | 1-19 | 20-29 | 30-39 | 40-49 | 50 + |
| Succop | 0/0 | 5/5 | 7/7 | 5/8 | 2/2 |
| Team | 0/0 | 5/5 | 7/7 | 5/8 | 2/2 |
| _ | | | | | |

Titans/Succop: (36G,31G,46G,47G) (47G) (40N,44N) (36G) () (25G,21G,42G) (36G) (35G) () (20G) (20G) () (42N) (40G 33G.51G) (50G.23G) (31G)

9/9 12/12

7/11

1/1

OPP: (35G,48N) (48G,44G,51G,48G) (29G) (31G,30G) (38G,42G) (55B)(31G,31G,27G,22G) (30G,29G,49G) () (49G,23G) (36G,26G,49N,35G,30G,50G) (37G,43B) (20G,19G,36G,52G,42G) (53N,51G) () (23G,46N,26G)

Opponents

Morgan 6.5, Casey 5, Griffin 3, Hill 3, Williamson 3, Woodyard 2.5, Klug 2, Phillips TM 2, Pitoitua 2, Wimbley 2, Groves 1, Huff 1, D. Jones 1, Pollard 1, Sensabaugh 1, Stafford 1, Wilson 1, Woods 1

Titans 39, Opponents 50

Woodyard (66-68-134), Griffin (83-32-115), Williamson (55-52-107), Casey (58-28-86), McCourty (77-8-85), Morgan (52-30-82), Wilson (49-16-65), Wreh-Wilson (47-10-57), Hill (30-17-47), Pitoitua (21-24-45), Sensabaugh (37-7-44), Wimbley (18-23-41), Stafford (24-9-33), Klug (21-10-31), Woods (14-17-31), Phillips (14-14-28), Martin (10-18-28), Pollard (22-4-26), Gooden (15-9-24), Groves (12-7-19), Huff (8-6-14), Jones (7-6-13), Harris (8-1-9), Moch (3-1-4), Ghee (3-0-3), Brown (1-0-1) Team Totals: 755-417-1.172

USUAL STARTING LINEUP

| OFFENS | SE . |
|--------|----------------------|
| WR | Nate Washington (85) |
| TE | Delanie Walker (82) |
| LT | Taylor Lewan (77) |
| LG | Andy Levitre (67) |
| С | Brian Schwenke (62) |
| RG | Chance Warmack (70) |

RT Michael Oher (72) Craig Stevens (88)/Brett Brackett (87) Kendall Wright (13) TE WR

Zach Mettenberger (7) RB Bishop Sankey (20)

DEFENSE

Ropati Pitoitua (92) Sammie Hill (94) Jurrell Casey (99) NT DT OLB Derrick Morgan (91) ILB Wesley Woodyard (59) ILB Avery Williamson (54) Kamerion Wimbley (95) OLB СВ Blidi Wreh-Wilson (25) George Wilson (21) SS FS Michael Griffin (33) Jason McCourty (30) СВ

SPECIALISTS

Ryan Succop (8) Brett Kern (6) KR/PR Leon Washington (26)

Pro Bowl All-Pro

GM: Ruston Webster; Head Coach: Ken Whisenhunt Asst. Coaches: Ray Horton (def. coord.), Jason Michael (off. coord.), Bob Bostad (off. line), Steve Brown (asst. secondary), Louie Cioffi (secondary), Sylvester Croom (RB), Nick Eason (asst. DL), Steve Hoffman (ST asst.), Shawn Jefferson (WR), Nate Kaczor (ST), Cannon Matthews (qual. ctl. coord. - def.), John McNulty (QB), Mike Mularkey (TE), Kevin Patullo (asst. WR), Arthur Smith (asst. TE), Giff Smith (DL), Lou Spanos (LB), Luke Steckel (off. asst.), Mike Sullivan (asst. OL), Steve Watterson (strength and cond.)

AMERICAN FOOTBALL CONFERENCE STANDINGS

| ALC ENSI | VV | | | FUL |
|----------------------------------|----|----|---|------|
| New England | 12 | 4 | 0 | .750 |
| Buffalo | 9 | 7 | 0 | .563 |
| Miami | 8 | 8 | 0 | .500 |
| New York Jets | 4 | 12 | 0 | .250 |
| AFC NORTH | W | L | Т | Pct |
| Pittsburgh | 11 | 5 | 0 | .688 |
| * Cincinnati | 10 | 5 | 1 | .656 |
| * Baltimore | 10 | 6 | 0 | .625 |
| Cleveland | 7 | 9 | 0 | .438 |
| AFC SOUTH | W | L | Т | Pct |
| Indianapolis | 11 | 5 | 0 | .688 |
| Houston | 9 | 7 | 0 | .563 |
| Jacksonville | 3 | 13 | 0 | .188 |
| Tennessee | 2 | 14 | 0 | .125 |
| AFC WEST | W | L | Т | Pct |
| Denver | 12 | 4 | 0 | .750 |
| Kansas City | 9 | 7 | 0 | .563 |
| San Diego | 9 | 7 | 0 | .563 |
| Oakland | 3 | 13 | 0 | .188 |

NATIONAL FOOTBALL CONFERENCE STANDINGS

| NFC EAST | w | L | т | Pct |
|-----------------|----|----|---|------|
| Dallas | 12 | 4 | 0 | .750 |
| Philadelphia | 10 | 6 | 0 | .625 |
| New York Giants | 6 | 10 | 0 | .375 |
| Washington | 4 | 12 | 0 | .250 |
| NFC NORTH | W | L | Т | Pct |
| Green Bay | 12 | 4 | 0 | .750 |
| * Detroit | 11 | 5 | 0 | .688 |
| Minnesota | 7 | 9 | 0 | .438 |
| Chicago | 5 | 11 | 0 | .313 |
| NFC SOUTH | W | L | Т | Pct |
| Carolina | 7 | 8 | 1 | .469 |
| New Orleans | 7 | 9 | 0 | .438 |
| Atlanta | 6 | 10 | 0 | .375 |
| Tampa Bay | 2 | 14 | 0 | .125 |
| NFC WEST | W | L | Т | Pct |
| Seattle | 12 | 4 | 0 | .750 |
| * Arizona | 11 | 5 | 0 | .688 |
| San Francisco | 8 | 8 | 0 | .500 |
| St. Louis | 6 | 10 | 0 | .375 |

2013 SEASON (7-9 REGULAR SEASON, 0-0 PLAYOFFS) · 2ND PLACE AFC SOUTH

| DATE | OPPONENT | SCORE | W/L | ATT |
|------------|-----------------|--------|-----|--------|
| Sep. 8 | at Pittsburgh | 16-9 | W | 61,585 |
| Sep. 15 | at Houston | 24-30* | L | 71,718 |
| Sep. 22 | SAN DIEGO | 20-17 | W | 69,143 |
| Sep. 29 | NEW YORK JETS | 38-13 | W | 69,143 |
| Oct. 6 | KANSAS CITY | 17-26 | L | 69,143 |
| Oct. 13 | at Seattle | 13-20 | L | 68,127 |
| Oct. 20 | SAN FRANCISCO | 17-31 | L | 69,143 |
| Nov. 3 | at St. Louis | 28-21 | W | 54,617 |
| Nov. 10 | JACKSONVILLE | 27-29 | L | 69,143 |
| Nov. 14 | INDIANAPOLIS | 27-30 | L | 69,143 |
| Nov. 24 | at Oakland | 23-19 | W | 46,001 |
| Dec. 1 | at Indianapolis | 14-22 | L | 65,502 |
| Dec. 8 | at Denver | 28-51 | L | 76,554 |
| Dec. 15 | ARIZONA | 34-37* | L | 69,143 |
| Dec. 22 | at Jacksonville | 20-16 | W | 60,559 |
| Dec. 29 | HOUSTON | 16-10 | W | 69,143 |
| * Overtime | | | | |

| | TITANS | OPP |
|--------------------|---------|---------|
| Total First Downs | 311 | 329 |
| Rushing | 103 | 108 |
| Passing | 172 | 191 |
| Penalty | 36 | 30 |
| 3rd Down: Made/Att | 94/227 | 69/201 |
| 3rd Down Pct. | 41.4 | 34.3 |
| 4th Down: Made/Att | 11/17 | 7/11 |
| 4th Down Pct. | 64.7 | 63.6 |
| Possession Avg. | 30:00 | 30:00 |
| Total Net Yards | 5390 | 5407 |
| Avg. Per Game | 336.9 | 337.9 |
| Total Plays | 1032 | 1027 |
| Avg. Per Play | 5.2 | 5.3 |
| Net Yards Rushing | 1894 | 1795 |
| Avg. Per Game | 118.4 | 112.2 |
| Total Rushes | 462 | 446 |
| Net Yards Passing | 3496 | 3612 |
| Avg. Per Game | 218.5 | 225.8 |
| Sacked/Yards Lost | 37/214 | 36/227 |
| Gross Yards | 3710 | 3839 |
| Att./Completions | 533/328 | 545/344 |
| Completion Pct. | 61.5 | 63.1 |
| Had Intercepted | 16 | 13 |
| Punts/Average | 79/42.9 | 76/45.0 |
| Net Punting Avg. | 79/39.7 | 76/40.0 |
| Penalties/Yards | 101/900 | 95/779 |
| Fumbles/Ball Lost | 27/9 | 24/12 |
| Touchdowns | 41 | 40 |
| Rushing | 16 | 21 |
| Passing | 22 | 15 |
| Returns | 3 | 4 |
| DV DEDIODS 1 2 | 2 4 | OT DTG |

| BY PERIODS | | 1 | 2 | | | 4 O | Т | PTS |
|---------------|-----|----|----|----|-------|-------|---|-----|
| Team | | 71 | 77 | 6 | 5 14 | 9 | 0 | 362 |
| Opponents | | 76 | 83 | 8 | 8 12 | 5 | 9 | 381 |
| | | | | | | | | |
| SCORING | TD | RU | PA | RT | PAT | FG | S | TP |
| Bironas | 0 | 0 | 0 | 0 | 41/41 | 25/29 | 0 | 116 |
| C. Johnson | 10 | 6 | 4 | 0 | | | 0 | 60 |
| Walker | 6 | 0 | 6 | 0 | | | 0 | 36 |
| Greene | 4 | 4 | 0 | 0 | | | 0 | 24 |
| Hunter | 4 | 0 | 4 | 0 | | | 0 | 24 |
| Fitzpatrick | 3 | 3 | 0 | 0 | | | 0 | 18 |
| N. Washington | 1 3 | 0 | 3 | 0 | | | 0 | 18 |
| Locker | 2 | 2 | 0 | 0 | | | 0 | 12 |
| Preston | 2 | 0 | 2 | 0 | | | 0 | 12 |
| Wright | 2 | 0 | 2 | 0 | | | 0 | 12 |
| Battle | 1 | 1 | 0 | 0 | | | 0 | 6 |
| Klug | 1 | 0 | 0 | 1b | | | 0 | 6 |
| McCourty | 1 | 0 | 0 | 1c | | | 0 | 6 |
| Thompson | 1 | 0 | 1 | 0 | | | 0 | 6 |
| Verner | 1 | 0 | 0 | 1a | | | 0 | 6 |
| Team | 41 | 16 | 22 | 3 | 41/41 | 25/29 | 0 | 362 |
| Opponents | 40 | 21 | 15 | 4 | 37/38 | 32/39 | 3 | 381 |

2-Pt Conversions: TM 0-0, OPP 1-1

FUM/Lost: Fitzpatrick 9/2, C. Johnson 3/2, Locker 3/1, Kern 2/0, Williams 2/1, Wright 2/0, Wylie(TM) 2/1, Bailey 1/1, Reynaud(TM) 1/1, Walker 1/0, L. Washington(LG) 1/0, L. Washington(TM) 1/0

| RUSHING | No | Yds | Avg | Lg | TD |
|-------------|-----|------|-----|-----|----|
| C. Johnson | 279 | 1077 | 3.9 | 30t | 6 |
| Greene | 77 | 295 | 3.8 | 29 | 4 |
| Fitzpatrick | 43 | 225 | 5.2 | 26 | 3 |
| Locker | 24 | 155 | 6.5 | 39 | 2 |
| Battle | 36 | 142 | 3.9 | 37 | 1 |
| Kern | 2 | 0 | 0.0 | 0 | 0 |

| PASSING | Att | Cmp | Pct | Yards | Yds/Att | TD | Int | Lg | Sk/Yds | Rating |
|-------------|-----|-----|------|-------|---------|----|-----|-----|--------|--------|
| Fitzpatrick | 350 | 217 | 62.0 | 2454 | 7.01 | 14 | 12 | 77t | 21/109 | 82.0 |
| Locker | 183 | 111 | 60.7 | 1256 | 6.86 | 8 | 4 | 66t | 16/105 | 86.7 |
| Team | 533 | 328 | 61.5 | 3710 | 6.96 | 22 | 16 | 77t | 37/214 | 83.6 |
| Opponents | 545 | 344 | 63.1 | 3839 | 7.04 | 15 | 13 | 55 | 36/227 | 83.3 |

| 1-2 KEUUT | 1:11 | DEA | JUIL, | ט־ט | FLA | $\mathbf{U}(\mathbf{A})$ | 41 |
|---------------|------|------|-------|------|------|--------------------------|-----|
| Reynaud | | | 1 | 0 | 0.0 | 0 | 0 |
| Team | | | 462 | 1894 | 4.1 | 39 | 16 |
| Opponents | | | 446 | 1795 | 4.0 | 60 | 21 |
| оррононю | | | | | | • | |
| RECEIVING | | | No | Yds | Avg | Lg | TD |
| Wright | | | 94 | 1079 | 11.5 | 45 | 2 |
| Walker | | | 60 | 571 | 9.5 | 33 | 6 |
| N. Washingtor | 1 | | 58 | 919 | 15.8 | 77t | 3 |
| C. Johnson | | | 42 | 345 | 8.2 | 66t | 4 |
| Hunter | | | 18 | 354 | 19.7 | 57 | 4 |
| Williams | | | 15 | 178 | 11.9 | 32 | 0 |
| Britt | | | 11 | 96 | 8.7 | 15 | 0 |
| Greene | | | 6 | 39 | 6.5 | 28 | 0 |
| Mooney | | | 6 | 32 | 5.3 | 22 | 0 |
| Preston | | | 5 | 37 | 7.4 | 10t | 2 |
| Battle | | | 4 | 36 | 9.0 | 24 | 0 |
| Thompson | | | 3 | 13 | 4.3 | 9t | 1 |
| Stevens | | | 2 | 5 | 2.5 | 6 | 0 |
| Shiancoe | | | 2 | 2 | 1.0 | 3 | 0 |
| Reynaud | | | 1 | 4 | 4.0 | 4 | 0 |
| Fitzpatrick | | | 1 | 0 | 0.0 | 0 | 0 |
| Team | | | 328 | 3710 | 11.3 | 77t | 22 |
| Opponents | | | 344 | 3839 | 11.2 | 55 | 15 |
| | | | | | | | |
| INTERCEPTION | ONS | | No | Yds | Avg | Lg | TD |
| Verner | | | 5 | 68 | 13.6 | 34 | 1 |
| Pollard | | | 3 | 36 | 12.0 | 32 | 0 |
| Ayers | | | 1 | 5 | 5.0 | 5 | 0 |
| Brown | | | 1 | 3 | 3.0 | 3 | 0 |
| McCarthy | | | 1 | 1 | 1.0 | 1 | 0 |
| Griffin | | | 1 | 0 | 0.0 | 0 | 0 |
| G. Wilson | | | 1 | 0 | 0.0 | 0 | 0 |
| Team | | | 13 | 113 | 8.7 | 34 | 1 |
| Opponents | | | 16 | 132 | 8.3 | 35 | 1 |
| PUNTING | No | Yds | Avg | Net | тв | In L | g B |
| Kern | 78 | 3386 | 43.4 | | | 32 6 | |
| Team | 79 | 3386 | 42.9 | | | 32 6 | |
| Opponents | 76 | 3422 | 45.0 | | | 28 6 | |
| | | | | | | | |
| PUNT RETUR | NS | No | FC | Yds | Avg | Lg | TD |
| Povpoud | | 1Ω | Ω | 125 | 7.5 | 25 | Λ |

| • • | | | | | | |
|---------------------|-----------------|----|-----|------|----|----|
| PUNT RETURNS | No | FC | Yds | Avg | Lg | TD |
| Reynaud | 18 | 8 | 135 | 7.5 | 35 | 0 |
| L. Washington | 6 | 9 | 78 | 13.0 | 33 | 0 |
| Williams | 4 | 3 | 12 | 3.0 | 8 | 0 |
| Wylie | 2 | 0 | 4 | 2.0 | 4 | 0 |
| Verner | 1 | 0 | 11 | 11.0 | 11 | 0 |
| Team | 31 | 20 | 240 | 7.7 | 35 | 0 |
| Opponents | 35 | 25 | 210 | 6.0 | 24 | 0 |
| KICKOFF RETUR | KICKOFF RETURNS | | Yds | Avg | Lg | TD |
| L. Washington LG | | 17 | 500 | 29.4 | 95 | 0 |
| L. Washington TM | | 16 | 481 | 30.1 | 95 | 0 |
| Reynaud | | 15 | 355 | 23.7 | 40 | 0 |
| Williams | | 5 | 123 | 24.6 | 37 | 0 |
| \Abdia | | _ | 0.4 | 40.0 | 22 | 0 |

| Battle | 1 | 26 | 26.0 | 26 | 0 |
|-------------|------|-------|-------|-------|-----|
| Verner | 1 | 17 | 17.0 | 17 | 0 |
| Team | 44 | 1096 | 24.9 | 95 | 0 |
| Opponents | 45 | 1099 | 24.4 | 46 | 0 |
| | | | | | |
| FIELD GOALS | 1-19 | 20-29 | 30-39 | 40-49 | 50+ |
| Bironas | 0/0 | 10/10 | 8/9 | 5/7 | 2/3 |
| | | | | | |
| Team | 0/0 | 10/10 | 8/9 | 5/7 | 2/3 |

0 0.0 0

0

Bironas/Titans: (26G,44G,27G) (48N,47G) (20G,43N,37G) (26G) (22G,32N) (38G,25G) (31G) () (39G,37G) (25G,38G) (33G,22G,23G) () () (45G,50N,24G) (45G,52G) (42G,55G,37G) OPP: () (50N,50N,46N) (44G,38B) (45G,47G) (29G,24G, 33G,48G) (31G,29G) (44G) (44N) (32G,44G) (48G,30G, 50G) (52G,48G,24G,32N,48N,42G) (47G,48G,45G,37G, 49G) (25G,64G,19G) (25G,47G,41G) (36G) (19G)

SACKS

Bailey

Casey 10.5, Morgan 6, Brown 4, Pitoitua 4, A. Johnson 3, Wimbley 3, Klug 2, Ayers 1, Fokou 1, Mi. Martin 1, Pollard 0.5

Titans 36, Opponents 37

TACKLES (Solo-Assists-Total)

Pollard (93-49-142), Brown (80-37-117), Griffin (71-35-106), Fokou (67-31-98), Pitoitua (42-49-91), Casey (49-41-90), McCourty (68-9-77), Verner (61-12-73), Ayers (44-12-56), Morgan (31-23-54), McCarthy (35-16-51), Hill (26-14-40), Sensabaugh (29-8-37), A. Johnson (19-16-35), Wilson (25-8-33), Klug (14-12-26), Wimbley (12-12-24), Martin (9-13-22), Edwards (6-4-10), Wreh-Wilson (6-3-9), Gooden (4-3-7), Campbell (3-1-4), Stafford (1-0-1) Team Totals: 795-408-1,203

USUAL STARTING LINEUP

| OFFERS |) <u>_</u> |
|--------|----------------------|
| WR | Nate Washington (85) |
| TE | Craig Stevens (88) |
| LT | Michael Roos (71) |
| LG | Andy Levitre (67) |
| С | Brian Schwenke (62) |
| RG | Chance Warmack (70) |
| RT | David Stewart (76) |
| TE | Delanie Walker (82) |

Kendall Wright (13) Jake Locker (10)/Ryan Fitzpatrick (4) RB

Chris Johnson (28)

DEFENSE

WR

| DELEIN | 3E |
|--------|-----------------------|
| LE | Derrick Morgan (91) |
| DT | Sammie Hill (94) |
| DT | Jurrell Casey (99) |
| RE | Ropati Pitoitua (92) |
| SLB | Akeem Ayers (56) |
| MLB | Moise Fokou (53) |
| WLB | Zach Brown (55) |
| LCB | Jason McCourty (30) |
| RCB | Alterraun Verner (20) |
| SS | Bernard Pollard (31) |
| FS | Michael Griffin (33) |

SPECIALISTS

AFC FACT

Rob Bironas (2) Brett Kern (6) KR/PR Leon Washington (26)

Pro Bowl All-Pro

GM: Ruston Webster; Head Coach: Mike Munchak Asst. Coaches: Jerry Gray (def. coord.), Dowell Loggains (off. coord.), Steve Watterson (asst. head coach/strength & cond.), Gregg Williams (senior asst./defense), Steve Brown (asst. secondary), Sylvester Croom (RB), Jonathan Gannon (def. asst./qual. ctl.), George Henshaw (TE), Steve Hoffman (ST asst.), Shawn Jefferson (WR), Nate Kaczor (ST), Bruce Matthews (OL), Brett Maxie (secondary), Keith Millard (def. asst./pass rush specialist), Chet Parlavecchio (LB), Dave Ragone (QB), Tracy Rocker (DL), Arthur Smith (OL/TE asst.)

AMERICAN FOOTBALL CONFERENCE STANDINGS

| AFC EAST | w | L | T | Pct |
|---------------|----|----|---|------|
| New England | 12 | 4 | 0 | .750 |
| New York Jets | 8 | 8 | 0 | .500 |
| Miami | 8 | 8 | 0 | .500 |
| Buffalo | 6 | 10 | 0 | .375 |
| AFC NORTH | W | L | Т | Pct |
| Cincinnati | 11 | 5 | 0 | .688 |
| Pittsburgh | 8 | 8 | 0 | .500 |
| Baltimore | 8 | 8 | 0 | .500 |
| Cleveland | 4 | 12 | 0 | .250 |
| AFC SOUTH | W | L | Т | Pct |
| Indianapolis | 11 | 5 | 0 | .688 |
| Tennessee | 7 | 9 | 0 | .438 |
| Jacksonville | 4 | 12 | 0 | .250 |
| Houston | 2 | 14 | 0 | .125 |
| AFC WEST | W | L | Т | Pct |
| Denver | 13 | 3 | 0 | .813 |
| * Kansas City | 11 | 5 | 0 | .688 |
| * San Diego | 9 | 7 | 0 | .563 |
| Oakland | 4 | 12 | 0 | .250 |

NATIONAL FOOTBALL CONFERENCE STANDINGS

| NFC EAST | w | L | Т | Pct |
|-----------------|----|----|---|------|
| Philadelphia | 10 | 6 | 0 | .625 |
| Dallas | 8 | 8 | 0 | .500 |
| New York Giants | 7 | 9 | 0 | .438 |
| Washington | 3 | 13 | 0 | .188 |
| NFC NORTH | W | L | Т | Pct |
| Green Bay | 8 | 7 | 1 | .531 |
| Chicago | 8 | 8 | 0 | .500 |
| Detroit | 7 | 9 | 0 | .438 |
| Minnesota | 5 | 10 | 1 | .344 |
| NFC SOUTH | W | L | Т | Pct |
| Carolina | 12 | 4 | 0 | .750 |
| * New Orleans | 11 | 5 | 0 | .688 |
| Atlanta | 4 | 12 | 0 | .250 |
| Tampa Bay | 4 | 12 | 0 | .250 |
| NFC WEST | W | L | Т | Pct |
| Seattle | 13 | 3 | 0 | .813 |
| * San Francisco | 12 | 4 | 0 | .750 |
| Arizona | 10 | 6 | 0 | .625 |
| St. Louis Rams | 7 | 9 | 0 | .438 |
| | | | | |

2012 SEASON (6-10 REGULAR SEASON, 0-0 PLAYOFFS) · 3RD PLACE AFC SOUTH

| DATE | OPPONENT | SCORE | W/L | ATT |
|------------|-----------------|--------|-----|--------|
| Sep. 9 | NEW ENGLAND | 13-34 | L | 69,143 |
| Sep. 16 | at San Diego | 10-38 | L | 60,804 |
| Sep. 23 | DETROIT | 44-41* | W | 69,143 |
| Sep. 30 | at Houston | 14-38 | L | 71,581 |
| Oct. 7 | at Minnesota | 7-30 | L | 57,652 |
| Oct. 11 | PITTSBURGH | 26-23 | W | 69,143 |
| Oct. 21 | at Buffalo | 35-34 | W | 68,836 |
| Oct. 28 | INDIANAPOLIS | 13-19* | L | 69,143 |
| Nov. 4 | CHICAGO | 20-51 | L | 69,143 |
| Nov. 11 | at Miami | 37-3 | W | 60,165 |
| Nov. 18 | BYE | | | |
| Nov. 25 | at Jacksonville | 19-24 | L | 63,323 |
| Dec. 2 | HOUSTON | 10-24 | L | 69,143 |
| Dec. 9 | at Indianapolis | 23-27 | L | 64,688 |
| Dec. 17 | NEW YORK JETS | 14-10 | W | 69,143 |
| Dec. 23 | at Green Bay | 7-55 | L | 70,508 |
| Dec. 30 | JACKSONVILLE | 38-20 | W | 69,143 |
| * Overtime | | | | |

| | TITANS | OPP |
|--------------------|---------|---------|
| Total First Downs | 260 | 358 |
| Rushing | 70 | 122 |
| Passing | 166 | 210 |
| Penalty | 24 | 26 |
| 3rd Down: Made/Att | 83/217 | 85/214 |
| 3rd Down Pct. | 38.2 | 39.7 |
| 4th Down: Made/Att | 5/15 | 6/14 |
| 4th Down Pct. | 33.3 | 42.9 |
| Possession Avg. | 27:18 | 32:42 |
| Total Net Yards | 5,010 | 5,999 |
| Avg. Per Game | 313.1 | 374.9 |
| Total Plays | 957 | 1,086 |
| Avg. Per Play | 5.2 | 5.5 |
| Net Yards Rushing | 1,687 | 2,035 |
| Avg. Per Game | 105.4 | 127.2 |
| Total Rushes | 378 | 483 |
| Net Yards Passing | 3,323 | 3,964 |
| Avg. Per Game | 207.7 | 247.8 |
| Sacked/Yards Lost | 39/254 | 39/241 |
| Gross Yards | 3,577 | 4,205 |
| Att./Completions | 540/318 | 564/374 |
| Completion Pct. | 58.9 | 66.3 |
| Had Intercepted | 16 | 19 |
| Punts/Average | 83/46.4 | 70/44.1 |
| Net Punting Avg. | 83/40.4 | 70/36.1 |
| Penalties/Yards | 106/847 | 86/717 |
| Fumbles/Ball Lost | 21/12 | 15/5 |
| Touchdowns | 36 | 55 |
| Rushing | 10 | 16 |
| Passing | 17 | 31 |
| Returns | 9 | 8 |

| BY PERIODS | | 1 | 2 | | | | T | PTS |
|--------------|----|-----|----|----|-------|-------|---|-----|
| Team | | 72 | 94 | | 6 9 | | 3 | 330 |
| Opponents | | 155 | 58 | 11 | 6 13 | 6 | 6 | 471 |
| | | | | | | | | |
| SCORING | TD | RU | PA | RT | PAT | FG | S | TP |
| Bironas | 0 | 0 | 0 | 0 | 35/35 | 25/31 | 0 | 110 |
| C. Johnson | 6 | 6 | 0 | 0 | | | 0 | 36 |
| Britt | 4 | 0 | 4 | 0 | | | 0 | 26 |
| Cook | 4 | 0 | 4 | 0 | | | 0 | 24 |
| Washington | 4 | 0 | 4 | 0 | | | 0 | 24 |
| Wright | 4 | 0 | 4 | 0 | | | 0 | 24 |
| Harper | 3 | 3 | 0 | 0 | | | 0 | 18 |
| Reynaud | 3 | 0 | 0 | 3b | | | 0 | 18 |
| Brown | 2 | 0 | 0 | 2f | | | 0 | 12 |
| Campbell | 1 | 0 | 0 | 1a | | | 0 | 6 |
| Locker | 1 | 1 | 0 | 0 | | | 0 | 6 |
| McCarthy | 1 | 0 | 0 | 1d | | | 0 | 6 |
| Stevens | 1 | 0 | 1 | 0 | | | 0 | 6 |
| Verner | 1 | 0 | 0 | 1c | | | 0 | 6 |
| Witherspoon | 1 | 0 | 0 | 1e | | | 0 | 6 |
| Team Defense | 0 | 0 | 0 | 0 | | | 1 | 2 |
| Team | 36 | 10 | 17 | 9 | 35/35 | 25/31 | 1 | 330 |
| Opponents | 55 | 16 | 31 | 8 | 52/52 | 29/31 | 0 | 471 |

2-Pt Conversions: Britt. TM 1-1, OPP 1-2

FUM/Lost: C. Johnson 5/4, Locker 4/4, Hasselbeck 3/1, Britt 2/1, Stevens 2/0, Brown 1/0, Cook 1/1, Reynaud 1/0, Washington 1/0, Wright 1/1

| RUSHING | No | Yds | Avg | Lg | TD |
|------------|-----|-------|-----|-----|----|
| C. Johnson | 276 | 1,243 | 4.5 | 94t | 6 |
| Locker | 41 | 291 | 7.1 | 32 | 1 |
| Hasselbeck | 13 | 38 | 2.9 | 16 | 0 |
| Reynaud | 16 | 33 | 2.1 | 11 | 0 |
| Harper | 19 | 30 | 1.6 | 13 | 3 |
| Mooney | 5 | 19 | 3.8 | 8 | 0 |
| | | | | | |

| , | | | | | | | , | | | |
|------------|-----|-----|-------|-------|---------|----|-----|-----|--------|--------|
| PASSING | Att | Cmp | Pct | Yards | Yds/Att | TD | Int | Lg | Sk/Yds | Rating |
| Locker | 314 | 177 | 2,176 | 56.4 | 6.93 | 10 | 11 | 71t | 25/151 | 74.0 |
| Hasselbeck | 221 | 138 | 1,367 | 62.4 | 6.19 | 7 | 5 | 37 | 14/103 | 81.0 |
| Smith | 5 | 3 | 34 | 60.0 | 6.80 | 0 | 0 | 17 | 0/0 | 80.4 |
| Team | 540 | 318 | 3,577 | 58.9 | 6.62 | 17 | 16 | 71t | 39/254 | 76.9 |
| Opponents | 564 | 374 | 4.205 | 66.3 | 7.46 | 31 | 19 | 82t | 39/241 | 92.7 |

| -IU KEUULAK S | EASU | 1, U-U | PLAY | (UFFS) | • 31 |
|---------------|------|--------|------|--------|------|
| Ringer | 2 | 14 | 7.0 | 9 | 0 |
| Babineaux | 1 | 10 | 10.0 | 10 | 0 |
| Q. Johnson | 4 | 5 | 1.3 | 3 | 0 |
| Wright | 1 | 4 | 4.0 | 4 | 0 |
| Team | 378 | 1,687 | 4.5 | 94t | 10 |
| Opponents | 483 | 2,035 | 4.2 | 46 | 16 |
| RECEIVING | No | Yds | Avg | Lg | TD |
| Wright | 64 | 626 | 9.8 | 38 | 4 |
| Washington | 46 | 746 | 16.2 | 71t | 4 |
| Britt | 45 | 589 | 13.1 | 46 | 4 |
| Cook | 44 | 523 | 11.9 | 61t | 4 |
| C. Johnson | 36 | 232 | 6.4 | 22 | 0 |
| Williams | 30 | 324 | 10.8 | 27 | 0 |
| Stevens | 23 | 275 | 12.0 | 46 | 1 |
| Thompson | 6 | 46 | 7.7 | 12 | 0 |
| Hawkins | 5 | 62 | 12.4 | 42 | 0 |
| Preston | 5 | 59 | 11.8 | 21 | 0 |
| Q. Johnson | 5 | 40 | 8.0 | 17 | 0 |
| Reynaud | 5 | 35 | 7.0 | 9 | 0 |
| Ringer | 3 | 12 | 4.0 | 6 | 0 |
| Harper | 1 | 8 | 8.0 | 8 | 0 |
| Team | 318 | 3,577 | 11.2 | 71t | 17 |
| Opponents | 374 | 4,205 | 11.2 | 82t | 31 |
| INTERCEPTIONS | No | Yds | Avg | Lg | TD |
| Griffin | 4 | 59 | 14.8 | 33 | 0 |
| McCourty | 4 | 29 | 7.3 | 28 | 0 |
| Brown | 3 | 156 | 52.0 | 79t | 2 |
| Verner | 2 | 11 | 5.5 | 11 | 0 |
| McCarthy | 1 | 49 | 49.0 | 49t | 1 |
| Witherspoon | 1 | 40 | 40.0 | 40t | 1 |
| Babineaux | 1 | 10 | 10.0 | 10 | 0 |

| Witherspoon | | | 1 | 40 | 40.0 | 40 | Ot | 1 |
|-------------------|-----------------|------------------|-----------|------------|------------|----------|----------|--------|
| Babineaux | | | 1 | 10 | 10.0 | 1 | 0 | 0 |
| Ayers | | | 1 | 2 | 2.0 | | 2 | 0 |
| R. Johnson | | | 1 | 2 | 2.0 | | 2 | 0 |
| Afalava | | | 1 | 0 | 0.0 | | 0 | 0 |
| Team | | | 19 | 358 | 18.8 | 79 |)t | 4 |
| | | | | | | | | |
| Opponents | | | 16 | 260 | 16.3 | 63 | Bt | 4 |
| Opponents PUNTING | No | Yds | 16 Avg | 260 Net | 16.3 TB | 63 In | Bt Lg | 4 B |
| | No 81 | Yds 3,855 | | | | | | - |
| PUNTING | | | Avg | Net | тв | In | Lg | В |

| PUNT RETURNS | No | FC | Yds | Avg | Lg | TD |
|---------------------|-----|--------------|------------------|--------------|-------------------|---------------|
| Reynaud | 31 | 17 | 410 | 13.2 | 81t | 2 |
| Campbell | 0 | 0 | 65 | | 65t | 1 |
| Team | 31 | 17 | 475 | 15.3 | 81t | 3 |
| Opponents | 39 | 15 | 405 | 10.4 | 58 | 0 |
| | | | | | | |
| | | | | | | |
| KICKOFF RETUR | NS | No | Yds | Avg | Lg | TD |
| KICKOFF RETUR | NS | No 53 | Yds 1,240 | Avg 23.4 | Lg 105t | TD |
| | INS | | | | | TD 1 0 |
| Reynaud | INS | | 1,240 | 23.4 | 105t | 1 |
| Reynaud Hawkins | INS | 53 7 | 1,240 205 | 23.4 29.3 | 105t 71 | 1 0 |

| Williams | 0 | 6 | | 6 | 0 |
|-------------|------|-------|-------|-------|-----|
| Team | 63 | 1,489 | 23.6 | 105t | 1 |
| Opponents | 33 | 860 | 26.1 | 89t | 1 |
| | | | | | |
| FIELD GOALS | 1-19 | 20-29 | 30-39 | 40-49 | 50+ |
| Bironas | 0/0 | 6/6 | 13/13 | 5/10 | 1/2 |
| Team | 0/0 | 6/6 | 13/13 | 5/10 | 1/2 |
| | | | | | |

Bironas/Titans: (28G,24G) (23G) (31G,38G,41N,48N,26G) () () (22G,38G,47G,40G) ()(39G,45N,30G) (39G) (37G,38G, 53G) (38G,42N,40G,39G,33G) (37G) (57N,40G,31G,25G) (46B) () (48G)

OPP: (25G,31G) (26G) (47G,53G,33G,26G) (33G) (42G, 36G,26G) (29G,28G,52G,54N) (31G,42G) (20G,37B,44G) (40G,25G,22G) (40G) (41G) (50G) (53G,40G) (22G) (26G,48G)

SACKS

Morgan 6.5, Ayers 6, Wimbley 6, Brown 5.5, Klug 3.5, Casey 3, Mi. Martin 3, Wynn 2, Marks 1.5, Griffin 1, Witherspoon 1

Titans 39, Opponents 39

TACKLES (Solo-Assists-Total)

Ayers (79-31-110), Griffin (72-31-103), McCourty (79-14-93), Brown (70-23-93), Babineaux (66-26-92), Casey (38-42-80), Verner (66-12-78), Morgan (35-31-66), Marks (31-32-63), Witherspoon (32-16-48), McCarthy (32-13-45), Mouton (33-9-42), Mike Martin (23-17-40), Shaw (30-8-38), Wimbley (18-20-38), Sensabaugh (23-4-27), Afalava (13-10-23), Robert Johnson (10-3-13), Diles (8-5-13), Klug (8-4-12), Wynn (6-6-12), Solomon (3-6-9), Campbell (6-0-6), Dawson (3-2-5), DaJohn Harris (1-4-5), Egboh (2-0-2) Team Totals: 787-369-1,156

USUAL STARTING LINEUP

| OFFER | 3E |
|-------|----------------------------|
| WR | Nate Washington (85) |
| TE | Jared Cook (89) |
| LT | Michael Roos (71) |
| LG | Steve Hutchinson (73) |
| С | Fernando Velasco (61) |
| RG | Leroy Harris (64)/Deuce Lu |

Leroy Harris (64)/Deuce Lutui (72) David Stewart (76) RT Craig Stevens (88) Kenny Britt (18) Jake Locker (10) WR QB

RB Chris Johnson (28)

DEFENSE

LE Derrick Morgan (91) DT Sen'Derrick Marks (94) DT Jurrell Casey (99) RE Kamerion Wimbley (95) HB

Akeem Ayers (56) Colin McCarthy (52)/Will Witherspoon (92) RLB

Zach Brown (55) LCB Jason McCourty (30) RCB Alterraun Verner (20) Jordan Babineaux (26) Michael Griffin (33) SS FS

SPECIALISTS

Rob Bironas (2) Brett Kern (6) KR/PR Darius Reynaud (25)

Pro Bowl All-Pro

GM: Ruston Webster; Head Coach: Mike Munchak

Asst. Coaches: Jerry Gray (def. coord.), Chris Palmer/ Dowell Loggains* (off. coord.), Steve Watterson (asst. head coach/strength & cond.), Steve Brown (asst. secondary), Frank Bush (LB), Jonathan Gannon (def. asst./qual. ctl.), Nate Kaczor (asst. off. line), Alan Lowry (ST), Bruce Mat-thews (OL), Brett Maxie (secondary), Keith Millard (def. asst./pass rush specialist), Chet Parlavecchio (ST asst.), Dave Ragone (WR), Tracy Rocker (DL), Jim Skipper (RB), Arthur Smith (off. asst./qual. ctl.), John Zernhelt (TE)

* Palmer was offensive coordinator for first 11 games; Loggains was quarterbacks coach/passing game for first 11 games and offensive coordinator for final five games.

AMERICAN FOOTBALL CONFERENCE STANDINGS AFC EAST

| , o =, | | _ | | |
|------------------------------------|----|----|---|------|
| New England | 12 | 4 | 0 | .750 |
| Miami | 7 | 9 | 0 | .438 |
| New York Jets | 6 | 10 | 0 | .375 |
| Buffalo | 6 | 10 | 0 | .375 |
| AFC NORTH | W | L | Т | Pct |
| Baltimore | 10 | 6 | 0 | .625 |
| * Cincinnati | 10 | 6 | 0 | .625 |
| Pittsburgh | 8 | 8 | 0 | .500 |
| Cleveland | 5 | 11 | 0 | .313 |
| AFC SOUTH | W | L | Т | Pct |
| Houston | 12 | 4 | 0 | .750 |
| * Indianapolis | 11 | 5 | 0 | .688 |
| Tennessee | 6 | 10 | 0 | .375 |
| Jacksonville | 2 | 14 | 0 | .125 |
| AFC WEST | W | L | Т | Pct |
| Denver | 13 | 3 | 0 | .813 |
| San Diego | 7 | 9 | 0 | .438 |
| Oakland | 4 | 12 | 0 | .250 |
| Kansas City | 2 | 14 | 0 | .125 |
| | | | | |

NATIONAL FOOTBALL CONFERENCE STANDINGS

| NFC EAST | W | L | Т | Pct |
|-----------------|----|----|---|------|
| Washington | 10 | 6 | 0 | .625 |
| New York Giants | 9 | 7 | 0 | .563 |
| Dallas | 8 | 8 | 0 | .500 |
| Philadelphia | 4 | 12 | 0 | .250 |
| NFC NORTH | W | L | Т | Pct |
| Green Bay | 11 | 5 | 0 | .688 |
| * Minnesota | 10 | 6 | 0 | .625 |
| Chicago | 10 | 6 | 0 | .625 |
| Detroit | 4 | 12 | 0 | .250 |
| NFC SOUTH | W | L | Т | Pct |
| Atlanta | 13 | 3 | 0 | .813 |
| Carolina | 7 | 9 | 0 | .438 |
| New Orleans | 7 | 9 | 0 | .438 |
| Tampa Bay | 7 | 9 | 0 | .438 |
| NFC WEST | W | L | Т | Pct |
| San Francisco | 11 | 4 | 1 | .719 |
| * Seattle | 11 | 5 | 0 | .688 |
| St. Louis | 7 | 8 | 1 | .469 |
| Arizona | 5 | 11 | Λ | 313 |

2011 SEASON (9-7 REGULAR SEASON, O-O PLAYOFFS) · 2ND PLACE AFC SOUTH

376

461

21

1438

2053

40

2.5

4.0

3.8

4.5

21.0

21

3t

4

48t

80t

0

8

10

Hall

Kern

Washington

Opponents

Mariani

Team

| DATE | OPPONENT | SCORE | W/L | ATT |
|------------|-----------------|-------|-----|--------|
| Sep. 11 | at Jacksonville | 14-16 | L | 61,619 |
| Sep. 18 | BALTIMORE | 26-13 | W | 69,143 |
| Sep. 25 | DENVER | 17-14 | W | 69,143 |
| Oct. 2 | at Cleveland | 31-13 | W | 66,240 |
| Oct. 9 | at Pittsburgh | 17-38 | L | 63,875 |
| Oct. 16 | BYE | | | |
| Oct. 23 | HOUSTON | 7-41 | L | 69,143 |
| Oct. 30 | INDIANAPOLIS | 27-10 | W | 69,143 |
| Nov. 6 | CINCINNATI | 17-24 | L | 69,143 |
| Nov. 13 | at Carolina | 30-3 | W | 72,409 |
| Nov. 20 | at Atlanta | 17-23 | L | 68,164 |
| Nov. 27 | TAMPA BAY | 23-17 | W | 69,143 |
| Dec. 4 | at Buffalo | 23-17 | W | 56,463 |
| Dec. 11 | NEW ORLEANS | 17-22 | L | 69,143 |
| Dec. 18 | at Indianapolis | 13-27 | L | 64,271 |
| Dec. 24 | JACKSONVILLE | 23-17 | W | 69,143 |
| Jan. 1 | at Houston | 23-22 | W | 71,512 |
| * Overtime | | | | |
| | | TITAN | s | OPP |

| | TITANS | OPP |
|--------------------|---------|---------|
| Total First Downs | 281 | 324 |
| Rushing | 71 | 111 |
| Passing | 185 | 187 |
| Penalty | 25 | 26 |
| 3rd Down: Made/Att | 80/218 | 96/236 |
| 3rd Down Pct. | 36.7 | 40.7 |
| 4th Down: Made/Att | 10/14 | 8/20 |
| 4th Down Pct. | 71.4 | 40.0 |
| Possession Avg. | 27:52 | 32:08 |
| Total Net Yards | 5361 | 5682 |
| Avg. Per Game | 335.1 | 355.1 |
| Total Plays | 984 | 1080 |
| Avg. Per Play | 5.4 | 5.3 |
| Net Yards Rushing | 1438 | 2053 |
| Avg. Per Game | 89.9 | 128.3 |
| Total Rushes | 376 | 461 |
| Net Yards Passing | 3923 | 3629 |
| Avg. Per Game | 245.2 | 226.8 |
| Sacked/Yards Lost | 24/190 | 28/180 |
| Gross Yards | 4113 | 3809 |
| Att./Completions | 584/353 | 591/369 |
| Completion Pct. | 60.4 | 62.4 |
| Had Intercepted | 14 | 11 |
| Punts/Average | 86/43.6 | 83/43.7 |
| Net Punting Avg. | 86/39.4 | 83/36.4 |
| Penalties/Yards | 104/960 | 99/812 |
| Fumbles/Ball Lost | 17/8 | 20/12 |
| Touchdowns | 34 | 34 |
| Rushing | 8 | 10 |
| Passing | 22 | 21 |
| Returns | 4 | 3 |

| BY PERIODS | | 1 | 2 | | 3 | 4 (| т | PTS |
|------------|----|----|-----|----|-------|-------|-----|-----|
| Team | | 57 | 110 | 6 | 7 9 | 1 | 0 | 325 |
| Opponents | | 64 | 79 | 7 | 4 10 | 0 | 0 | 317 |
| SCORING | TD | RU | PA | RT | PAT | FG | s | TP |
| Bironas | 0 | 0 | 0 | 0 | 34/34 | 29/32 | | 121 |
| | 8 | 1 | 7 | 0 | 34/34 | 25/32 | . 0 | 48 |
| Washington | | | | - | | | | |
| Williams | 5 | 0 | 5 | 0 | | | 0 | 30 |
| C. Johnson | 4 | 4 | 0 | 0 | | | 0 | 24 |
| Britt | 3 | 0 | 3 | 0 | | | 0 | 18 |
| Cook | 3 | 0 | 3 | 0 | | | 0 | 18 |
| Avery | 1 | 0 | 1 | 0 | | | 0 | 6 |
| Babineaux | 1 | 0 | 0 | 1a | | | 0 | 6 |
| Campbell | 1 | 0 | 0 | 1d | | | 0 | 6 |
| D. Graham | 1 | 0 | 1 | 0 | | | 0 | 6 |
| Harper | 1 | 1 | 0 | 0 | | | 0 | 6 |
| L. Hawkins | 1 | 0 | 1 | 0 | | | 0 | 6 |
| Locker | 1 | 1 | 0 | 0 | | | 0 | 6 |
| Mariani | 1 | 0 | 0 | 1c | | | 0 | 6 |
| McCourty | 1 | 0 | 0 | 1b | | | 0 | 6 |
| Ringer | 1 | 1 | 0 | 0 | | | 0 | 6 |
| Stevens | 1 | 0 | 1 | 0 | | | 0 | 6 |
| Team | 34 | 8 | 22 | 4 | 34/34 | 29/32 | 0 | 325 |
| Opponents | 34 | 10 | 21 | 3 | 32/32 | 27/28 | 0 | 317 |

2-Pt Conversions: Titans 0-0, Opponents 0-2

FUM/Lost: Hasselbeck 4/1, C. Johnson 3/1, Cook 2/2, Amato 1/0, Britt 1/1, Campbell 1/0, Hall 1/1, Harper 1/1, L. Hawkins 1/0, Mariani 1/0, Ringer 1/1

| RUSHING | No | Yds | Avg | Lg | TD |
|------------|-----|------|-----|-----|----|
| C. Johnson | 262 | 1047 | 4.0 | 48t | 4 |
| Ringer | 59 | 185 | 3.1 | 25 | 1 |
| Locker | 8 | 56 | 7.0 | 17 | 1 |
| Hasselbeck | 20 | 52 | 2.6 | 21 | 0 |
| Harper | 17 | 44 | 2.6 | 12 | 1 |

| RECEIVING | | | No | Yds | Avg | Lg | | TD |
|--------------|-----|------|------|-------|-------|-------|----|----------|
| Washington | | | 74 | 1023 | 13.8 | 57 | | 7 |
| C. Johnson | | | 57 | 418 | 7.3 | 34 | | 0 |
| Cook | | | 49 | 759 | 15.5 | 80t | | 3 |
| L. Hawkins | | | 47 | 470 | 10.0 | 32 | | 1 |
| Williams | | | 45 | 592 | 13.2 | 54 | | 5 |
| Ringer | | | 28 | 187 | 6.7 | 18 | | 0 |
| Britt | | | 17 | 289 | 17.0 | 80t | | 3 |
| Stevens | | | 9 | 166 | 18.4 | 58 | | 1 |
| Hall | | | 9 | 46 | 5.1 | 10 | | 0 |
| Mariani | | | 5 | 24 | 4.8 | 6 | | 0 |
| Harper | | | 4 | 32 | 8.0 | 21 | | 0 |
| Avery | | | 3 | 45 | 15.0 | 23 | | 1 |
| , | | | | | | | | - |
| Q. Johnson | | | 3 | 30 | 10.0 | 13 | | 0 |
| D. Graham | | | 2 | 25 | 12.5 | 21 | | 1 |
| Amano | | | 1 | 7 | 7.0 | 7 | | 0 |
| Team | | | 353 | 4113 | 11.7 | 80t | | 22 |
| Opponents | | | 369 | 3809 | 10.3 | 78t | | 21 |
| | | | | | | | | |
| INTERCEPTION | ONS | | No | Yds | Avg | Lg | | TD |
| McCourty | | | 2 | 52 | 26.0 | 30 | | 0 |
| Griffin | | | 2 | 0 | 0.0 | 0 | | 0 |
| Babineaux | | | 1 | 97 | 97.0 | 97t | | 1 |
| Finnegan | | | 1 | 8 | 8.0 | 8 | | 0 |
| Hope | | | 1 | 7 | 7.0 | 7 | | 0 |
| Witherspoon | | | 1 | 7 | 7.0 | 7 | | 0 |
| Ruud | | | 1 | 4 | 4.0 | 4 | | 0 |
| Verner | | | 1 | 4 | 4.0 | 4 | | 0 |
| McCarthy | | | 1 | 0 | 0.0 | 0 | | 0 |
| Team | | | 11 | 179 | 16.3 | 97t | | <u>_</u> |
| Opponents | | | 14 | 167 | 11.9 | 38t | | 3 |
| Opponents | | | | 107 | 11.3 | 301 | | , |
| PUNTING | No | Yds | Avg | ı Net | ТВ | In | Lg | В |
| Kern | 86 | 3747 | 43.6 | | | 31 | 64 | 0 |
| Team | 86 | 3747 | 43.6 | | | 31 | 64 | 0 |
| Opponents | 83 | 3628 | 43.7 | | _ | 22 | 65 | 2 |
| орроненко | 00 | 0020 | 40.1 | 00 | • | | 00 | - |
| PUNT RETUR | RNS | No | FC | Yds | Avg | Lg | | TD |
| Mariani | | 46 | 18 | 490 | 10.7 | 79t | | 1 |
| Campbell | | 1 | 0 | 0 | 0.0 | 0 | | 0 |
| Team | | 47 | 18 | 490 | 10.4 | 79t | | <u>_</u> |
| Opponents | | 36 | 23 | 221 | 6.1 | 30 | | Ö |
| Opponents | | 30 | 23 | 221 | 0.1 | 30 | | U |
| KICKOFF RE | THE | ue. | No | Yds | Avg | Lg | | TD |
| Mariani | ION | 10 | 32 | 748 | 23.4 | | | |
| | | | | | | 49 | | 0 |
| Campbell | | | 0 | 84 | | 84t | | |
| Team | | | 32 | 832 | 26.0 | 100t | | 1 |
| Opponents | | | 30 | 680 | 22.7 | 77 | | 0 |
| | _ | | | | | | | |
| FIELD GOAL | 5 | | 1-19 | 20-29 | 30-39 | 40-49 | | 50+ |

Bironas/Titans: (66N) (34N,25G,43G,39G,33G) (46G) (39G) (29G) () (51G,50G) (43G) (38G,36G,49G) (46G) (42N,31G, 52G, 38G) (48G,27G,44G) (43G) (53G,21G) (51G,51G,35G)

0/0

0/0

2/2 11/11

5/5

5/5

9/10

9/10

9/10

9/10

5/5

6/7

6/7

2/3

OPP: (48G,21G,45G) (41G,29G) () (48G,51G) (19G) (32G, 29G) (22G) (36G) (50N,29G) (19G,33G,24G) (43G) (27G) (25G,29G,22G) (47G,40G) (39G) (52G,37G,22G)

Bironas

Opponents

Klug 7, Ball 4, Jones 3, Casey 2.5, Morgan 2.5, Ayers 2, Witherspoon 2, Hayes 1.5, Finnegan 1, McCourty 1, S. Smith

Titans 28, Opponents 24

TACKLES (Solo-Assists-Total)

Babineaux (81-36-117), McCourty (85-22-107), Griffin (70-26-96), Finnegan (71-24-95), Ayers (66-22-88), McCarthy (61-15-76), Casey (41-33-74), Ruud (51-17-68), Witherspoon (51-11-62), Ball (29-26-55), Verner (29-21-50), Jones (24-24-48), Morgan (23-24-47), S. Smith (20-24-44), Marks (18-26-44), Hope (25-8-33), Klug (18-14-32), Hayes (14-15-29), Sheppard (7-9-16), McRath (11-3-14), Hawkins (9-2-11), A. Smith (4-0-4), Clayton (1-2-3), Shaw (2-0-2), Amato (0-0-0), Bailey (0-0-0), Campbell (0-0-0) Team Totals: 404-811-1,215

USUAL STARTING LINEUP

OFFENSE Nate Washington (85) WR Michael Roos (71) LT Leroy Harris (64) C RG Eugene Amano (54) Jake Scott (73)

RT David Stewart (76) ΤE Craig Stevens (88) WR Damian Williams (17) Ahmard Hall (45) FB QB Matt Hasselbeck (8) RB Chris Johnson (28)

DEFENSE

Derrick Morgan (90)/Dave Ball (98) Jurrell Casey (99) Sen'Derrick Marks (94) IT RT RE Jason Jones (91) LLB Akeem Ayers (56)

MLB Colin McCarthy (52)/Barrett Ruud (55) Will Witherspoon (92) RLB

Jason McCourty (30) LCB RCB Cortland Finnegan (31) SS Jordan Babineaux (26) Michael Griffin (33) FS

SPECIALISTS

Rob Bironas (2) Brett Kern (6) KR/PR Marc Mariani (83)

Pro Bowl

All-Pro

GM: Mike Reinfeldt; Head Coach: Mike Munchak Asst. Coaches: Jerry Gray (def. coord.), Chris Palmer (off. coord.), Steve Watterson (asst. head coach/strength Cond.), Fank Bush (LB), Curtis Fuller (asst. secondary)
Dowell Loggains (QB/passing game), Charles London (off.
asst./qual. ctl.), Alan Lowry (ST), Bruce Matthews (OL),
Dave McGinnis (senior asst.), Chet Parlavecchio (ST asst.), Dave Ragone (WR), Marcus Robertson (secondary), Tracy Rocker (DL), Jim Skipper (RB), Arthur Smith (def. asst./qual. ctl.), Art Valero (asst. OL), John Zernhelt (TE)

AMERICAN FOOTBALL CONFERENCE STANDINGS

| AFC EAST | w | L | т | Pct |
|--------------------------------|----|----|---|------|
| New England | 13 | 3 | 0 | .813 |
| New York Jets | 8 | 8 | 0 | .500 |
| Miami | 6 | 10 | 0 | .375 |
| Buffalo | 6 | 10 | 0 | .375 |
| AFC NORTH | W | L | Т | Pct |
| Baltimore | 12 | 4 | 0 | .750 |
| Pittsburgh | 12 | 4 | 0 | .750 |
| * Cincinnati | 9 | 7 | 0 | .563 |
| Cleveland | 4 | 12 | 0 | .250 |
| AFC SOUTH | W | L | Т | Pct |
| Houston | 10 | 6 | 0 | .625 |
| Tennessee | 9 | 7 | 0 | .563 |
| Jacksonville | 5 | 11 | 0 | .313 |
| Indianapolis | 2 | 14 | 0 | .125 |
| AFC WEST | W | L | Т | Pct |
| Denver | 8 | 8 | 0 | .500 |
| San Diego | 8 | 8 | 0 | .500 |
| Oakland | 8 | 8 | 0 | .500 |
| Kansas City | 7 | 9 | 0 | .438 |

NATIONAL FOOTBALL CONFERENCE STANDINGS

| NFC EAST | W | L | Т | Pct |
|-----------------|----|----|---|------|
| New York Giants | 9 | 7 | 0 | .563 |
| Philadelphia | 8 | 8 | 0 | .500 |
| Dallas | 8 | 8 | 0 | .500 |
| Washington | 5 | 11 | 0 | .313 |
| NFC NORTH | W | L | Т | Pct |
| Green Bay | 15 | 1 | 0 | .938 |
| * Detroit | 10 | 6 | 0 | .625 |
| Chicago | 8 | 8 | 0 | .500 |
| Minnesota | 3 | 13 | 0 | .188 |
| NFC SOUTH | W | L | Т | Pct |
| New Orleans | 13 | 3 | 0 | .813 |
| * Atlanta | 10 | 6 | 0 | .625 |
| Carolina | 6 | 10 | 0 | .375 |
| Tampa Bay | 4 | 12 | 0 | .250 |
| NFC WEST | W | L | Т | Pct |
| San Francisco | 13 | 3 | 0 | .813 |
| Arizona | 8 | 8 | 0 | .500 |
| Seattle | 7 | 9 | 0 | .438 |
| St. Louis | 2 | 14 | 0 | .125 |

| PASSING | Att | Cmp | Pct | Yards | Yds/Att | TD | Int | Lg | Sk/Yds | Rating |
|------------|-----|-----|------|-------|---------|----|-----|-----|--------|--------|
| Hasselbeck | 518 | 319 | 61.6 | 3571 | 6.89 | 18 | 14 | 80t | 19/153 | 82.4 |
| Locker | 66 | 34 | 51.5 | 542 | 8.21 | 4 | 0 | 54 | 5/37 | 99.4 |
| Team | 584 | 353 | 60.4 | 4113 | 7.04 | 22 | 14 | 80t | 24/190 | 84.4 |
| Opponents | 591 | 369 | 62.4 | 3809 | 6.45 | 21 | 11 | 78t | 28/180 | 85.1 |
| | | | | | | | | | | |

2010 SEASON (6-10 REGULAR SEASON, 0-0 PLAYOFFS) · 4TH PLACE AFC SOUTH

| DATE | OPPONENT | SCORE | W/L | ATT |
|------------|--------------------|--------|-----|--------|
| Sep. 12 | OAKLAND | 38-13 | W | 69,143 |
| Sep. 19 | PITTSBURGH | 11-19 | L | 69,143 |
| Sep. 26 | at New York Giants | 29-10 | W | 79,386 |
| Oct. 3 | DENVER | 20-26 | L | 69,143 |
| Oct. 10 | at Dallas | 34-27 | W | 90,616 |
| Oct. 18 | at Jacksonville | 30-3 | W | 63,625 |
| Oct. 24 | PHILADELPHIA | 37-19 | W | 69,143 |
| Oct. 31 | at San Diego | 25-33 | L | 59,260 |
| Nov. 7 | BYE | | | |
| Nov. 14 | at Miami | 17-29 | L | 65,585 |
| Nov. 21 | WASHINGTON | 16-19* | L | 69,143 |
| Nov. 28 | at Houston | 0-20 | L | 70,855 |
| Dec. 5 | JACKSONVILLE | 6-17 | L | 69,143 |
| Dec. 9 | INDIANAPOLIS | 28-30 | L | 69,143 |
| Dec. 19 | HOUSTON | 31-17 | W | 69,143 |
| Dec. 26 | at Kansas City | 14-34 | L | 65,606 |
| Jan. 2 | at Indianapolis | 20-23 | L | 67,188 |
| * Overtime | | | | |
| | | | _ | |

| | | TIT | ANS | | OPP |
|--------------------|---|------|------|----|---------|
| Total First Downs | | | 252 | | 356 |
| Rushing | | | 73 | | 107 |
| Passing | | | 155 | | 214 |
| Penalty | | | 24 | | 35 |
| 3rd Down: Made/Att | | 71 | /204 | 1 | 04/242 |
| 3rd Down Pct. | | | 34.8 | | 43.0 |
| 4th Down: Made/Att | | | 8/14 | | 9/22 |
| 4th Down Pct. | | | 57.1 | | 40.9 |
| Possession Avg. | | 2 | 5:54 | | 34:06 |
| Total Net Yards | | | 4834 | | 5883 |
| Avg. Per Game | | 3 | 02.1 | | 367.7 |
| Total Plays | | | 907 | | 1139 |
| Avg. Per Play | | | 5.3 | | 5.2 |
| Net Yards Rushing | | | 1727 | | 1851 |
| Avg. Per Game | | 1 | 07.9 | | 115.7 |
| Total Rushes | | | 406 | | 474 |
| Net Yards Passing | | ; | 3107 | | 4032 |
| Avg. Per Game | | 1 | 94.2 | | 252.0 |
| Sacked/Yards Lost | | 27 | /171 | | 40/272 |
| Gross Yards | | ; | 3278 | | 4304 |
| Att./Completions | | 474 | /273 | 6 | 25/410 |
| Completion Pct. | | | 57.6 | | 65.6 |
| Had Intercepted | | | 15 | | 17 |
| Punts/Average | | 77 | 42.9 | 6 | 61/42.9 |
| Net Punting Avg. | | 77 | 39.1 | 6 | 31/34.6 |
| Penalties/Yards | | 128/ | 1040 | 11 | 4/1039 |
| Fumbles/Ball Lost | | 2 | 2/14 | | 25/8 |
| Touchdowns | | | 40 | | 32 |
| Rushing | | | 13 | | 7 |
| Passing | | | 24 | | 23 |
| Returns | | | 3 | | 2 |
| BY PERIODS 1 | 2 | 3 | 4 | ОТ | PTS |

| Team | | 79 | 92 | 8 | 3 10 | 2 | 0 | 356 |
|------------|----|----|-----|----|-------|-------|---|-----|
| Opponents | | 65 | 130 | 6 | 5 7 | 6 | 3 | 339 |
| SCORING | TD | RU | PA | RT | PAT | FG | s | TP |
| Bironas | 0 | _ | 0 | | 38/38 | 24/26 | 0 | 110 |
| | - | 0 | - | 0 | 30/30 | 24/20 | | |
| C. Johnson | 12 | 11 | 1 | 0 | | | 0 | 72 |
| Britt | 9 | 0 | 9 | 0 | | | 0 | 56 |
| Washington | 6 | 0 | 6 | 0 | | | 0 | 36 |
| Moss LG | 5 | 0 | 5 | 0 | | | 0 | 30 |
| Scaife | 4 | 0 | 4 | 0 | | | 0 | 24 |
| Mariani | 2 | 0 | 0 | 2 | | | 0 | 12 |
| Ringer | 2 | 2 | 0 | 0 | | | 0 | 12 |
| Stevens | 2 | 0 | 2 | 0 | | | 0 | 12 |
| Cook | 1 | 0 | 1 | 0 | | | 0 | 6 |
| Finnegan | 1 | 0 | 0 | 1 | | | 0 | 6 |
| Gage | 1 | 0 | 1 | 0 | | | 0 | 6 |
| Schommer | 0 | 0 | 0 | 0 | | | 1 | 2 |
| Team | 40 | 13 | 24 | 3 | 38/38 | 24/26 | 2 | 356 |
| Opponents | 32 | 7 | 23 | 2 | 30/30 | 39/48 | 0 | 339 |

2-Pt Conversions: Britt. Titans 1-2, Opponents 0-2

278

156

474

625

PASSING K. Collins

Opponents

Young

Smith

Team

FUM/Lost: Young 6/4, K. Collins 5/3, C. Johnson 3/2, Mariani 3/2, Scaife 2/1, Amano 1/0, Amato 1/1, Britt 1/1

| RUSHING | No | Yds | Avg | Lg | TD |
|------------|-----|------|------|-----|----|
| C. Johnson | 316 | 1364 | 4.3 | 76t | 11 |
| Ringer | 51 | 239 | 4.7 | 54 | 2 |
| Young | 25 | 125 | 5.0 | 20 | 0 |
| Williams | 1 | 5 | 5.0 | 5 | 0 |
| K. Collins | 10 | 1 | 0.1 | 4 | 0 |
| Hall | 1 | 1 | 1.0 | 1 | 0 |
| Kern | 1 | 0 | 0.0 | 0 | 0 |
| Washington | 1 | -8 | -8.0 | -8 | 0 |
| Team | 406 | 1727 | 4.3 | 76t | 13 |
| Opponents | 474 | 1851 | 3.9 | 37 | 7 |

160

273

410

93

57.6

59.6

57.6

65.6

| RECEIVING | No | Yds | Avg | Lg | TD |
|---------------|-----|------|------|-----|----|
| C. Johnson | 44 | 245 | 5.6 | 25 | 1 |
| Britt | 42 | 775 | 18.5 | 80t | 9 |
| Washington | 42 | 687 | 16.4 | 71t | 6 |
| Scaife | 36 | 318 | 8.8 | 30 | 4 |
| Cook | 29 | 361 | 12.4 | 36 | 1 |
| Moss LG | 28 | 393 | 14.0 | 37t | 5 |
| Moss TM | 6 | 80 | 13.3 | 26 | 0 |
| Gage | 20 | 266 | 13.3 | 30 | 1 |
| Williams | 16 | 219 | 13.7 | 39 | 0 |
| Hall | 15 | 100 | 6.7 | 19 | 0 |
| Stevens | 11 | 122 | 11.1 | 28 | 2 |
| Ringer | 7 | 44 | 6.3 | 9 | 0 |
| L. Hawkins | 5 | 61 | 12.2 | 24 | 0 |
| Team | 273 | 3278 | 12.0 | 80t | 24 |
| Opponents | 410 | 4304 | 10.5 | 75t | 23 |
| INTERCEPTIONS | No | Yds | Avg | Lg | TD |
| Griffin | 4 | 50 | 12.5 | 28 | 0 |
| Verner | 3 | 41 | 13.7 | 19 | 0 |
| Finnegan | 2 | 41 | 20.5 | 41t | 1 |
| McCourty | 2 | 11 | 5.5 | 11 | Ω |

| INTERCEPTIONS | No | Yds | Avg | Lg | TD |
|---------------|----|-----|------|-----|----|
| Griffin | 4 | 50 | 12.5 | 28 | 0 |
| Verner | 3 | 41 | 13.7 | 19 | 0 |
| Finnegan | 2 | 41 | 20.5 | 41t | 1 |
| McCourty | 2 | 11 | 5.5 | 11 | 0 |
| Witherspoon | 2 | 11 | 5.5 | 9 | 0 |
| Hope | 1 | 32 | 32.0 | 32 | 0 |
| Tulloch | 1 | 18 | 18.0 | 18 | 0 |
| Fuller | 1 | 0 | 0.0 | 0 | 0 |
| Marks | 1 | -6 | -6.0 | -6 | 0 |
| Team | 17 | 198 | 11.6 | 41t | 1 |
| Opponents | 15 | 120 | 8.0 | 54t | 1 |
| | | | | | |

| PUNTING | No | Yds | Avg | Net | ТВ | In | Lg | В |
|-----------|----|------|------|------|----|----|----|---|
| Kern | 77 | 3302 | 42.9 | 39.1 | 4 | 24 | 68 | 0 |
| Team | 77 | 3302 | 42.9 | 39.1 | 4 | 24 | 68 | 0 |
| Opponents | 61 | 2618 | 42.9 | 34.6 | 9 | 15 | 68 | 1 |

Avg

FC Yds

| Mariani | 27 | 17 | 329 | 12.2 | 87t | 1_ |
|--------------|------|----|------|------|-----|----|
| Team | 27 | 17 | 329 | 12.2 | 87t | 1 |
| Opponents | 35 | 16 | 214 | 6.1 | 29 | 0 |
| KICKOFF RETU | JRNS | No | Yds | Avg | Lg | TD |
| Mariani | | 60 | 1530 | 25.5 | 98t | 1 |
| Hall | | 2 | 21 | 10.5 | 15 | 0 |
| Cook | | 1 | 3 | 3.0 | 3 | 0 |
| Gage | | 1 | 2 | 2.0 | 2 | 0 |
| Team | | 64 | 1556 | 24.3 | 98t | 1 |
| Opponents | | 56 | 1389 | 24.8 | 97t | 1 |
| | | | | | | |

| FIELD GOALS | 1-19 | 20-29 | 30-39 | 40-49 | 50+ |
|-------------|------|-------|-------|-------|-----|
| Bironas | 0/0 | 6/6 | 8/9 | 8/8 | 2/3 |
| Team | 0/0 | 6/6 | 8/9 | 8/8 | 2/3 |
| Opponents | 1/1 | 10/10 | 15/15 | 11/17 | 2/5 |

Bironas/Titans: (43G) (21G) (48G,22G) (35N,55G,46G) (52G, 40G) (26G,33G,36G)(41G,38G,33G) (21G) (40G) (25G, 32G,40G) () (37G,30G) () (30G) () (26G,42G,61N) **OPP:** (34G,30G,53N) (36G,34G,25G,27G) (53N,50G,44N) (36G,36G,35G,36G)(51G,44N,26G) (33G) (25G,46G,46G,28G) (34G,36G) (23G,26G,42G)(19G,51N,40G,42G,47N,48G) (35G,33G) (26G,49B,48N) (21G,28G,47G) (37G) (35G,47N,42G) (48G,44G,43G)

Yds/A 6.5

1823

1255

200

3278

4304

Babin 12.5, Ball 7, T. Brown 3.5, Jones 3.5, Ford 3, Witherspoon 3, Hayes 1.5, McRath 1.5, Morgan 1.5, Finnegan 1, Hope 1, Tulloch 1

Titans 40, Opponents 27

PUNT RETURNS No

TACKLES (Solo-Assists-Total)
Tulloch (121-48-169), Criffin (99-54-153), Hope (85-48-133),
Verner (76-27-103), Finnegan (76-24-100), Witherspoon (65-34-99), Babin (56-37-93), Ford (38-29-67), Jones (36-25-61), McRath (45-15-60), Ball (32-27-59), Haye (30-22-52), Marks (27-23-50), Hayes (27-22-49), McCourty (36-9-45), Brown (18-17-35), Fuller (22-10-32), Douglas (14-16-30), Shaw (7-4-11), Morgan (6-4-10), Sheppard (4-5-9), Winborn (4-4-8), Gordon (2-2-4), Mouton (3-0-3), Allred (2-1-3) Team Totals: 931-507-1,438

USUAL STARTING LINEUP

OFFENSE Nate Washington (85) WR Michael Roos (71) LT Leroy Harris (64) Eugene Amano (54) Jake Scott (73) RG RT David Stewart (76)

ΤE Craig Stevens (88)/Bo Scaife (80) WR Justin Gage (12)/Kenny Britt (18) Ahmard Hall (45) FB QB Vince Young (10)/Kerry Collins (5) RB Chris Johnson (28)

DEFENSE

Jason Babin (93) LE ΙT Jason Jones (91) RT Tony Brown (97) RE Dave Ball (98) LLB Gerald McRath (51) MLB Stephen Tulloch (55) Will Witherspoon (92) RLB Alterraun Verner (20) LCB Cortland Finnegan (31) RCB SS Chris Hope (24) Michael Griffin (33) FS

SPECIALISTS

Rob Bironas (2) Brett Kern (6) KR/PR Marc Mariani (83)

Pro Bowl All-Pro

TD

Lg

GM: Mike Reinfeldt; Head Coach: Jeff Fisher Asst. Coaches: Mike Heimerdinger (off. coord.), Chuck Cecil (def. coord.), Craig Johnson (asst. head coach/RB), Dave McGinnis (asst. head coach/LB), Steve Watterson (asst. head coach/strength & conditioning), Marty Galbraith (ST asst.), Fred Graves (WR), Tim Hauck (asst. secondary), Dowell Loggains (QB/passing game), Alan Lowry (ST), Mike Munchak (OL), Marcus Robertson (secondary), Rayna Stewart (def. asst./qual ctl.), Jim Washburn (DL), Richie Wessman (qual. control/off.), John Zernhelt (TE)

AMERICAN FOOTBALL CONFERENCE STANDINGS

| AFC EAST | w | L | Т | Pct |
|-----------------------------------|----|----|---|--------------|
| New England | 14 | 2 | 0 | .875 |
| New York Jets | 11 | 5 | 0 | .688 |
| Miami | 7 | 9 | 0 | .438 |
| Buffalo | 4 | 12 | 0 | .250 |
| AFC NORTH | W | L | Т | Pct |
| Pittsburgh | 12 | 4 | 0 | .750 |
| * Baltimore | 12 | 4 | 0 | .750 |
| Cleveland | 5 | 11 | 0 | .313 |
| Cincinnati | 4 | 12 | 0 | .250 |
| AFC SOUTH | W | L | Т | Pct |
| Indianapolis | 10 | 6 | 0 | .625 |
| Jacksonville | 8 | 8 | 0 | .500 |
| Houston | 6 | 10 | 0 | .375 |
| Tennessee | 6 | 10 | 0 | .375 |
| AFC WEST | W | L | Т | Pct |
| Kansas City | 10 | 6 | 0 | .625 |
| | 9 | 7 | 0 | .563 |
| San Diego | | | - | |
| San Diego Oakland | 8 | 8 | 0 | .500 .250 |

NATIONAL FOOTBALL CONFERENCE STANDINGS

| NFC EAST | W | L | Т | Pct |
|---------------------------------|----|----|---|------|
| Philadelphia | 10 | 6 | 0 | .625 |
| New York Giants | 10 | 6 | 0 | .625 |
| Dallas | 6 | 10 | 0 | .375 |
| Washington | 6 | 10 | 0 | .375 |
| NFC NORTH | W | L | Т | Pct |
| Chicago | 11 | 5 | 0 | .688 |
| * Green Bay | 10 | 6 | 0 | .625 |
| Detroit | 6 | 10 | 0 | .375 |
| Minnesota | 6 | 10 | 0 | .375 |
| NFC SOUTH | W | L | Т | Pct |
| Atlanta | 13 | 3 | 0 | .813 |
| New Orleans | 11 | 5 | 0 | .688 |
| Tampa Bay | 10 | 6 | 0 | .625 |
| Carolina | 2 | 14 | 0 | .125 |
| NFC WEST | W | L | Т | Pct |
| Seattle | 7 | 9 | 0 | .438 |
| St. Louis | 7 | 9 | 0 | .438 |
| San Francisco | 6 | 10 | 0 | .375 |
| Arizona | 5 | 11 | 0 | .313 |

| ds/Att | TD | Int | Lg | Sk/Yds | Rating |
|--------|----|-----|-----|--------|--------|
| 6.56 | 14 | 8 | 80t | 13/91 | 82.2 |
| 8.04 | 10 | 3 | 71t | 13/80 | 98.6 |
| 5.00 | 0 | 4 | 52 | 1/0 | 25.0 |
| 6.92 | 24 | 15 | 80t | 27/171 | 82.6 |
| 6.89 | 23 | 17 | 75t | 40/272 | 86.4 |

2009 SEASON (8-8 REGULAR SEASON, O-O PLAYOFFS) · 3RD PLACE AFC SOUTH

| DATE | OPPONENT | SCORE | W/L | ATT |
|------------|------------------|--------|-----|--------|
| Sep. 10 | at Pittsburgh | 10-13* | L | 65,110 |
| Sep. 20 | HOUSTON | 31-34 | L | 69,143 |
| Sep. 27 | at NY Jets | 17-24 | L | 75,863 |
| Oct. 4 | at Jacksonville | 17-37 | L | 49,014 |
| Oct. 11 | INDIANAPOLIS | 9-31 | L | 69,143 |
| Oct. 18 | at New England | 0-59 | L | 68,756 |
| Oct. 25 | BYE | | | |
| Nov. 1 | JACKSONVILLE | 30-13 | W | 69,143 |
| Nov. 8 | at San Francisco | 34-27 | W | 69,732 |
| Nov. 15 | BUFFALO | 41-17 | W | 69,143 |
| Nov. 23 | at Houston | 20-17 | W | 71,153 |
| Nov. 29 | ARIZONA | 20-17 | W | 69,143 |
| Dec. 6 | at Indianapolis | 17-27 | L | 66,321 |
| Dec. 13 | ST. LOUIS | 47-7 | W | 69,143 |
| Dec. 20 | MIAMI | 27-24* | W | 69,143 |
| Dec. 25 | SAN DIEGO | 17-42 | L | 69,143 |
| Jan. 3 | at Seattle | 17-13 | W | 67,002 |
| * Overtime | | | | |
| | | TITAN | S | OPP |

| | TITANS | OPP |
|--------------------|---------|---------|
| Total First Downs | 288 | 323 |
| Rushing | 115 | 89 |
| Passing | 154 | 210 |
| Penalty | 19 | 24 |
| 3rd Down: Made/Att | 89/214 | 89/218 |
| 3rd Down Pct. | 41.6 | 40.8 |
| 4th Down: Made/Att | 12/22 | 12/17 |
| 4th Down Pct. | 54.5 | 70.6 |
| Possession Avg. | 28:27 | 31:33 |
| Total Net Yards | 5623 | 5850 |
| Avg. Per Game | 351.4 | 365.6 |
| Total Plays | 990 | 1038 |
| Avg. Per Play | 5.7 | 5.6 |
| Net Yards Rushing | 2592 | 1711 |
| Avg. Per Game | 162.0 | 106.9 |
| Total Rushes | 499 | 402 |
| Net Yards Passing | 3031 | 4139 |
| Avg. Per Game | 189.4 | 258.7 |
| Sacked/Yards Lost | 15/73 | 32/224 |
| Gross Yards | 3104 | 4363 |
| Att./Completions | 476/271 | 604/404 |
| Completion Pct. | 56.9 | 66.9 |
| Had Intercepted | 15 | 20 |
| Punts/Average | 69/43.4 | 76/44.3 |
| Net Punting Avg. | 69/38.7 | 76/39.5 |
| Penalties/Yards | 98/821 | 94/724 |
| Fumbles/Ball Lost | 27/16 | 20/7 |
| Touchdowns | 39 | 48 |
| Rushing | 19 | 16 |
| Passing | 16 | 31 |
| Returns | 4 | 1 |

| | 1 | 2 | | 3 | 4 C | T | PTS |
|----|---|--|---|---|--|---|--|
| | 77 | 103 | 6 | 7 10 | 4 | 3 | 354 |
| | 82 | 169 | 7 | 7 7 | 1 | 3 | 402 |
| | | | | | | | |
| TD | RU | PA | RT | PAT | FG | S | TP |
| 0 | 0 | 0 | 0 | 37/37 | 27/32 | 0 | 118 |
| 16 | 14 | 2 | 0 | | | 0 | 98 |
| 6 | 0 | 6 | 0 | | | 0 | 36 |
| 3 | 0 | 3 | 0 | | | 0 | 18 |
| 3 | 0 | 3 | 0 | | | 0 | 18 |
| 2 | 0 | 0 | 2 | | | 0 | 12 |
| 2 | 2 | 0 | 0 | | | 0 | 12 |
| 2 | 2 | 0 | 0 | | | 0 | 12 |
| 1 | 1 | 0 | 0 | | | 0 | 6 |
| 1 | 0 | 1 | 0 | | | 0 | 6 |
| 1 | 0 | 0 | 1 | | | 0 | 6 |
| 1 | 0 | 0 | 1 | | | 0 | 6 |
| 1 | 0 | 1 | 0 | | | 0 | 6 |
| 39 | 19 | 16 | 4 | 37/37 | 27/32 | 0 | 354 |
| 48 | 16 | 31 | 1 | 46/47 | 22/27 | 0 | 402 |
| | 0 16 6 3 2 2 2 1 1 1 1 1 | 82 TD RU 0 0 0 16 14 6 0 3 0 2 0 2 2 2 2 1 1 1 0 0 1 0 0 1 0 0 39 19 | 77 103 82 169 TD RU PA 0 0 0 0 16 14 2 6 0 0 6 3 0 3 3 0 3 2 0 0 2 2 0 1 1 0 0 1 0 0 1 0 0 1 0 0 1 0 0 1 0 0 | 77 103 6 82 169 7 TD RU PA RT 0 0 0 0 0 16 14 2 0 6 0 6 0 3 0 3 0 2 0 0 0 2 2 0 0 2 2 0 0 1 1 0 0 1 1 0 0 1 1 0 0 1 1 0 0 1 1 0 0 1 1 0 0 1 1 0 0 1 39 19 16 4 | 77 103 67 10 82 169 77 7 TD RU PA RT PAT 0 0 0 0 0 37/37 16 14 2 0 6 0 6 0 3 0 3 0 3 0 3 0 2 0 0 2 2 0 0 0 2 2 2 0 0 1 1 0 0 1 1 0 0 1 1 0 0 1 1 0 0 1 1 0 0 1 | 77 103 67 104 82 169 77 71 TD RU PA RT PAT FG 0 0 0 0 0 37/37 27/32 16 14 2 0 6 6 0 6 0 0 3 0 3 0 3 0 2 0 0 0 2 2 2 0 0 0 2 2 2 0 0 0 1 1 0 0 1 0 1 0 0 1 1 0 0 0 1 1 0 0 0 1 1 0 0 0 1 1 0 0 1 0 39 19 16 4 37/37 27/32 | 77 103 67 104 3 82 169 77 71 3 TD RU PA RT PAT FG S 0 0 0 0 0 37/37 27/32 0 16 14 2 0 0 6 0 6 0 0 0 3 0 3 0 0 0 2 0 0 0 2 0 0 2 2 0 0 0 0 0 2 2 2 0 0 0 0 |

2-Pt Conversions: Johnson, Titans 1-2, Opponents 1-1

FUM/Lost: Young 8/2, Mouton 4/2, Collins 3/2, Johnson 3/3, Hall 2/2, Britt 1/1, Crumpler 1/1, Finnegan 1/0, Pearman 1/1, Scaife 1/1, Washington 1/0, White 1/1

| RUSHING | No | Yds | Avg | Lg | TD |
|------------|-----|------|-----|-----|----|
| Johnson | 358 | 2006 | 5.6 | 91t | 14 |
| Young | 55 | 281 | 5.1 | 44 | 2 |
| White | 64 | 222 | 3.5 | 11 | 2 |
| Ringer | 8 | 48 | 6.0 | 32 | 0 |
| Collins | 11 | 15 | 1.4 | 10t | 1 |
| Washington | 2 | 15 | 7.5 | 14 | 0 |
| Hall | 1 | 5 | 5.0 | 5 | 0 |
| Team | 499 | 2592 | 5.2 | 91t | 19 |
| Opponents | 402 | 1711 | 4.3 | 80t | 16 |

| Оррононо | _ | | 4.0 | 001 | | | | | | |
|-----------|-----|-----|------|-------|---------|----|-----|-----|--------|--------|
| PASSING | Att | Cmp | Pct | Yards | Yds/Att | TD | Int | Lg | Sk/Yds | Rating |
| Young | 259 | 152 | 58.7 | 1879 | 7.25 | 10 | 7 | 66t | 9/36 | 82.8 |
| Collins | 216 | 119 | 55.1 | 1225 | 5.67 | 6 | 8 | 69t | 6/37 | 65.5 |
| Johnson | 1 | 0 | 0.0 | 0 | 0.00 | 0 | 0 | | 0/0 | 39.6 |
| Team | 476 | 271 | 56.9 | 3104 | 6.52 | 16 | 15 | 69t | 15/73 | 74.8 |
| Opponents | 604 | 404 | 66.9 | 4363 | 7.22 | 31 | 20 | 72t | 32/224 | 91.2 |

| RECEIVING | No | Yds | Avg | Lg | TD |
|---------------|-----|------|------|-----|----|
| Johnson | 50 | 503 | 10.1 | 69t | 2 |
| Washington | 47 | 569 | 12.1 | 35 | 6 |
| Scaife | 45 | 440 | 9.8 | 27 | 1 |
| Britt | 42 | 701 | 16.7 | 57 | 3 |
| Gage | 28 | 383 | 13.7 | 49 | 3 |
| Crumpler | 27 | 222 | 8.2 | 27 | 1 |
| Hall | 12 | 79 | 6.6 | 15 | 0 |
| Cook | 9 | 74 | 8.2 | 17 | 0 |
| Hawkins | 7 | 110 | 15.7 | 32 | 0 |
| White | 3 | 14 | 4.7 | 7 | 0 |
| M. Jones | 1 | 9 | 9.0 | 9 | 0 |
| Team | 271 | 3104 | 11.5 | 69t | 16 |
| Opponents | 404 | 4363 | 10.8 | 72t | 31 |
| | | | | | |
| INTERCEPTIONS | No | Yds | Avg | Lg | TD |
| Finnegan | 5 | 194 | 38.8 | 80 | 1 |
| Hood | 3 | 91 | 30.3 | 43 | 1 |
| Fuller | 3 | 71 | 23.7 | 45t | 2 |
| Bulluck | 3 | 45 | 15.0 | 23 | 0 |
| Hope | 3 | 24 | 8.0 | 24 | 0 |
| | | | | | |

| INTERCEPTIONS | No | Yds | Avg | Lg | TD |
|---------------|----|-----|------|-----|----|
| Finnegan | 5 | 194 | 38.8 | 80 | 1 |
| Hood | 3 | 91 | 30.3 | 43 | 1 |
| Fuller | 3 | 71 | 23.7 | 45t | 2 |
| Bulluck | 3 | 45 | 15.0 | 23 | 0 |
| Hope | 3 | 24 | 8.0 | 24 | 0 |
| Harper | 1 | 4 | 4.0 | 4 | 0 |
| Griffin | 1 | 3 | 3.0 | 3 | 0 |
| McRath | 1 | 1 | 1.0 | 1 | 0 |
| Team | 20 | 433 | 21.7 | 80 | 4 |
| Opponents | 15 | 121 | 8.1 | 26 | 0 |
| | | | | | _ |

| PUNTING | NO | ras | Avg | Net | IB | ın | Lg | В |
|-----------|----|------|------|------|----|----|----|---|
| Kern LG | 64 | 2910 | 45.5 | 38.5 | 10 | 27 | 67 | 0 |
| Kern TM | 37 | 1665 | 45.0 | 41.4 | 4 | 18 | 67 | 0 |
| Hodges TM | 22 | 868 | 39.5 | 31.8 | 2 | 1 | 50 | 0 |
| Hentrich | 9 | 422 | 46.9 | 44.1 | 0 | 3 | 60 | 0 |
| Bironas | 1 | 40 | 40.0 | 40.0 | 0 | 0 | 40 | 0 |
| Team | 69 | 2995 | 43.4 | 38.7 | 6 | 22 | 67 | 0 |
| Opponents | 76 | 3364 | 44.3 | 39.5 | 7 | 32 | 64 | 0 |
| | | | | | | | | |

| PUNT RETURNS | No | FC | Yds | Avg | Lg | TD |
|--------------|----|----|-----|------|----|----|
| Pearman | 11 | 8 | 112 | 10.2 | 18 | 0 |
| Kaesviharn | 9 | 8 | 34 | 3.8 | 10 | 0 |
| Mouton | 6 | 3 | 37 | 6.2 | 15 | 0 |
| Finnegan | 4 | 1 | 14 | 3.5 | 11 | 0 |
| M. Jones | 3 | 2 | 23 | 7.7 | 15 | 0 |
| Team | 33 | 22 | 220 | 6.7 | 18 | 0 |
| Opponents | 29 | 17 | 208 | 7.2 | 37 | 0 |
| | | | | | | |
| | | | | | | |

| KICKOFF RETURNS | No | Yds | Avg | Lg | TD |
|-----------------|----|------|------|-----|----|
| Britt | 24 | 523 | 21.8 | 56 | 0 |
| M. Jones | 13 | 264 | 20.3 | 27 | 0 |
| Ringer | 9 | 181 | 20.1 | 25 | 0 |
| Pearman | 8 | 174 | 21.8 | 27 | 0 |
| Griffin | 6 | 143 | 23.8 | 31 | 0 |
| Crumpler | 3 | 20 | 6.7 | 15 | 0 |
| McCourty | 3 | 72 | 24.0 | 27 | 0 |
| Hall | 1 | 12 | 12.0 | 12 | 0 |
| Mouton | 1 | 14 | 14.0 | 14 | 0 |
| Stevens | 1 | 14 | 14.0 | 14 | 0 |
| Team | 69 | 1417 | 20.5 | 56 | 0 |
| Opponents | 71 | 1714 | 24.1 | 99t | 1 |

| FIELD GOALS | 1-19 | 20-29 | 30-39 | 40-49 | 50+ |
|-------------|------|-------|-------|-------|-----|
| Bironas | 0/0 | 8/8 | 4/6 | 10/12 | 5/6 |
| Team | 0/0 | 8/8 | 4/6 | 10/12 | 5/6 |
| Opponents | 0/0 | 9/9 | 8/9 | 4/6 | 1/3 |

Bironas/Titans: (37N,31B,45G) (40G) (38G) (29G) (49G,43G, 46G) () (48G,25G,45G) (21G,28G) (38G,60N,51G) (50G, 49N,53G) (52G,24G) (20G) (27G,34G,36G,50G) (24G,46G) (46G) (47N,47G)

Oppponents: (32G,33G) (38G,23G) (30G) (22G,50G,55N,33G) (23G) (39N,33G) () (40G,25G) (25G) (49N,26G,49N) (41G) (43G,52N,36G) () (23G,28G,45G) () (35G,20G)

Ford 5.5, T. Brown 5, Hayes 4, J. Jones 4, Vanden Bosch 3, Hope 2, Tulloch 2, Fuller 1, Griffin 1, Kearse 1, Marks 1, Thornton 1, (group) 1, Haye 0.5

Titans 32, Opponents 15

TACKLES (Solo-Assists-Total)

Tulloch (95-37-132), Bulluck (83-35-118), Griffin (62-46-108), Hope (70-25-95), Vanden Bosch (41-45-86), W. Hayes (51-31-82), Harper (69-8-77), Finnegan (57-19-76), Brown (36-25-61), Thornton (46-14-60), J. Haye (29-26-55), Vickerson (24-25-49), Ball (19-19-38), Ford (22-16-38), McRath (25-13-38), Fuller (25-(0-0-0), Nickey (0-0-0)

Team Totals: 847-454-1,301

USUAL STARTING LINEUP

Bo Scaife (80)/Alge Crumpler (83)

| OFFEN | SE |
|-------|----------------------|
| WR | Nate Washington (85) |
| LT | Michael Roos (71) |
| LG | Eugene Amano (54) |
| С | Kevin Mawae (68) |
| RG | Jake Scott (73) |
| RT | David Stewart (76) |

WR Justin Gage (12) Ahmard Hall (45) FB QB Vince Young (10) RB Chris Johnson (28)

DEFENSE

ΤE

William Hayes (95) IT Jovan Haye (75) RT Tony Brown (97) RE Kyle Vanden Bosch (93) LLB David Thornton (50) MLB Stephen Tulloch (55) Keith Bulluck (53) RLB LCB Nick Harper (20) RCB Cortland Finnegan (31) Chris Hope (24) Michael Griffin (33) SS FS

SPECIALISTS

Rob Bironas (2) Brett Kern (6)

Pro Bowl All-Pro

GM: Mike Reinfeldt; Head Coach: Jeff Fisher

Asst. Coaches: Mike Heimerdinger (off. coord.), Chuck Cecil (def. coord.), Dave McGinnis (asst. head coach/LB), Steve Watterson (asst. head coach/strength & conditioning), Earnest Byner (RB), Marty Galbraith (ST asst.), Fred Graves (WR), Tim Hauck (asst. secondary), Craig Johnson (QB), Dowell Loggains (off. qual. ctl.), Alan Lowry (ST), Mike Munchak (OL), Marcus Robertson (secondary), Rayna Stewart (def. asst./qual ctl.), Jim Washburn (DL), Richie Wessman (off. asst.), John Zernhelt (TE)

AMERICAN FOOTBALL CONFERENCE STANDINGS

| AFC EAST | w | L | т | Pct |
|--------------|----|----|---|------|
| New England | 10 | 6 | 0 | .625 |
| * N.Y. Jets | 9 | 7 | 0 | .563 |
| Miami | 7 | 9 | 0 | .438 |
| Buffalo | 6 | 10 | 0 | .375 |
| AFC NORTH | W | L | Т | Pct |
| Cincinnati | 10 | 6 | 0 | .625 |
| * Baltimore | 9 | 7 | 0 | .563 |
| Pittsburgh | 9 | 7 | 0 | .563 |
| Cleveland | 5 | 11 | 0 | .313 |
| AFC SOUTH | W | L | Т | Pct |
| Indianapolis | 14 | 2 | 0 | .875 |
| Houston | 9 | 7 | 0 | .563 |
| Tennessee | 8 | 8 | 0 | .500 |
| Jacksonville | 7 | 9 | 0 | .438 |
| AFC WEST | W | L | Т | Pct |
| San Diego | 13 | 3 | 0 | .813 |
| Denver | 8 | 8 | 0 | .500 |
| Oakland | 5 | 11 | 0 | .313 |
| Kansas City | 4 | 12 | 0 | .250 |

NATIONAL FOOTBALL CONFERENCE STANDINGS

| NFC EAST | W | L | Т | Pct |
|---|-------------------------------|-------------------------------|------------------------------|--|
| Dallas | 11 | 5 | 0 | .688 |
| * Philadelphia | 11 | 5 | 0 | .688 |
| N.Y. Giants | 8 | 8 | 0 | .500 |
| Washington | 4 | 12 | 0 | .250 |
| NFC NORTH | W | L | Т | Pct |
| Minnesota | 12 | 4 | 0 | .813 |
| * Green Bay | 11 | 5 | 0 | .688 |
| Chicago | 7 | 9 | 0 | .438 |
| Detroit | 2 | 14 | 0 | .125 |
| NFC SOUTH | W | L | Т | Pct |
| | | | | |
| New Orleans | 13 | 3 | 0 | .813 |
| New Orleans Atlanta | 13 9 | 3 7 | 0 0 | .813 .563 |
| | | - | - 7 | |
| Atlanta | 9 | 7 | 0 | .563 |
| Atlanta Carolina | 9 | 7 | 0 | .563 .500 |
| Atlanta Carolina Tampa Bay | 9 8 3 | 7 8 13 | 0 0 0 | .563 .500 .188 |
| Atlanta Carolina Tampa Bay NFC WEST | 9 8 3 W | 7 8 13 L | 0 0 0 T | .563 .500 .188 Pct |
| Atlanta Carolina Tampa Bay NFC WEST Arizona | 9 8 3 W 10 | 7 8 13 L 6 | 0 0 0 T 0 | .563 .500 .188 Pct .625 |

2008 SEASON (13-3 REGULAR SEASON, 0-1 PLAYOFFS) · IST PLACE AFC SOUTH

| DATE | OPPONENT | SCORE | W/L | ATT |
|------------|-----------------|--------|-----|--------|
| Sep. 7 | JACKSONVILLE | 17-10 | W | 69,143 |
| Sep. 14 | at Cincinnati | 24-7 | W | 65,540 |
| Sep. 21 | HOUSTON | 31-12 | W | 69,143 |
| Sep. 28 | MINNESOTA | 30-17 | W | 69,143 |
| Oct. 5 | at Baltimore | 13-10 | W | 71,131 |
| Oct 12 | BYE | | | |
| Oct. 19 | at Kansas City | 34-10 | W | 74,200 |
| Oct. 27 | INDIANAPOLIS | 31-21 | W | 69,143 |
| Nov. 2 | GREEN BAY | 19-16* | W | 69,143 |
| Nov. 9 | at Chicago | 21-14 | W | 62,124 |
| Nov. 16 | at Jacksonville | 24-14 | W | 65,258 |
| Nov. 23 | NY JETS | 13-34 | L | 69,143 |
| Nov. 27 | at Detroit | 47-10 | W | 60,112 |
| Dec. 7 | CLEVELAND | 28-9 | W | 69,143 |
| Dec. 14 | at Houston | 12-13 | L | 70,831 |
| Dec. 21 | PITTSBURGH | 31-14 | W | 69,143 |
| Dec. 28 | at Indianapolis | 0-23 | L | 66,721 |
| Jan. 10 | BALTIMORE | 10-13 | L | 69,143 |
| * Overtime | | | | |

| | TITANS | OPP |
|--------------------|---------|---------|
| Total First Downs | 268 | 276 |
| Rushing | 108 | 81 |
| Passing | 143 | 166 |
| Penalty | 17 | 29 |
| 3rd Down: Made/Att | 78/216 | 79/226 |
| 3rd Down Pct. | 36.1 | 35.0 |
| 4th Down: Made/Att | 5/11 | 8/18 |
| 4th Down Pct. | 45.5 | 44.4 |
| Possession Avg. | 29:09 | 30:51 |
| Total Net Yards | 5018 | 4698 |
| Avg. Per Game | 313.6 | 293.6 |
| Total Plays | 973 | 1022 |
| Avg. Per Play | 5.2 | 4.6 |
| Net Yards Rushing | 2199 | 1502 |
| Avg. Per Game | 137.4 | 93.9 |
| Total Rushes | 508 | 403 |
| Avg. Per Play | 4.3 | 3.7 |
| Net Yards Passing | 2819 | 3196 |
| Avg. Per Game | 176.2 | 199.8 |
| Sacked/Yards Lost | 12/83 | 44/262 |
| Gross Yards | 2902 | 3458 |
| Att./Comp. | 453/265 | 575/342 |
| Completion Pct. | 58.5 | 59.5 |
| Had Intercepted | 9 | 20 |
| Punts/Average | 87/42.8 | 87/42.3 |
| Net Punting Avg. | 36.5 | 36.2 |
| Penalties/Yards | 108/855 | 93/750 |
| Fumbles/Ball Lost | 18/8 | 28/11 |
| Touchdowns | 41 | 25 |
| Rushing | 24 | 12 |
| Passing | 13 | 12 |
| Returns | 4 | 1 |
| | | |

| Titans | | 63 | 119 | 6 | 7 123 | 3 | 3 | 375 |
|---------------------|----------|----------|----------|--------|----------------|----------------|---|------------|
| Opponents | | 49 | 87 | 3 | 4 64 | 1 | 0 | 234 |
| SCORING | TD | RU | PA | RT | PAT | FG | s | TP |
| Bironas | 0 | 0 | 0 | 0 | 40/40 | 29/33 | 0 | 127 |
| White | 15 | 15 | 0 | 0 | 0/0 | 0/0 | 0 | 90 |
| Johnson | 10 | 9 | 1 | 0 | 0/0 | 0/0 | 0 | 60 |
| Gage | 6 | 0 | 6 | 0 | 0/0 | 0/0 | 0 | 36 |
| Hall | 2 | 0 | 2 | 0 | 0/0 | 0/0 | 0 | 14 |
| Scaife | 2 | 0 | 2 | 0 | 0/0 | 0/0 | 0 | 12 |
| Griffin | 1 | 0 | 2 | 1 | 0/0 | 0/0 | 0 | 6 |
| Ball | 1 | 0 | 0 | 1 | 0/0 | 0/0 | 0 | 6 |
| Jones | 1 | 0 | 1 | 0 | 0/0 | 0/0 | 0 | 6 |
| Finnegan | 1 | 0 | 0 | 1 | 0/0 | 0/0 | 0 | 6 |
| Bulluck | 1 | 0 | 0 | 1 | 0/0 | 0/0 | 0 | 6 |
| Crumpler | 1 | 0 | 1 | 0 | 0/0 | 0/0 | 0 | 6 |
| Titans Opponents | 41 25 | 24 12 | 13 12 | 4 1 | 40/40 24/24 | 29/33 20/30 | 0 | 375 234 |

BY PERIODS

2-point conversions: Hall, Titans 1-1, Opponents 0-1

FUM/Lost: Collins 5/1, Carr 2/0, McCareins 2/2, Young 2/0, Crumpler 1/0, Hall 1/1, Hentrich 1/1, C. Johnson 1/1, Mawae 1/1, Scaife 1/0, White 1/1

| RUSHING | No | Yds | Avg | Lg | TD |
|-----------|-----|------|------|-----|----|
| Johnson | 251 | 1228 | 4.9 | 66t | 9 |
| White | 200 | 773 | 3.9 | 80t | 15 |
| Ganther | 9 | 61 | 6.8 | 22 | 0 |
| Collins | 25 | 49 | 2.0 | 17 | 0 |
| Jones | 2 | 35 | 17.5 | 28 | 0 |
| Young | 8 | 27 | 3.4 | 8 | 0 |
| Hall | 8 | 21 | 2.6 | 6 | 0 |
| McCareins | 2 | 8 | 4.0 | 4 | 0 |

| McCareins | | 2 | 8 4.0 | 4 | 0 | | | | | |
|-----------|-----|-----|-------|-------|---------|----|-----|-----|--------|--------|
| PASSING | Att | Cmp | Pct | Yards | Yds/Att | TD | Int | Lg | Sk/Yds | Rating |
| K.Collins | 415 | 242 | 58.3 | 2676 | 6.4 | 12 | 7 | 56t | 8/60 | 80.2 |
| V.Young | 36 | 22 | 61.1 | 219 | 6.1 | 1 | 2 | 54 | 3/13 | 64.5 |
| C.Simms | 2 | 1 | 50.0 | 7 | 3.5 | 0 | 0 | 7 | 1/10 | 78.8 |
| Titans | 453 | 265 | 58.5 | 2902 | 6.4 | 13 | 9 | 56t | 12/83 | 78.8 |
| Opponents | 575 | 342 | 59.5 | 3458 | 6.0 | 12 | 20 | 65 | 44/262 | 69.2 |

| | | 411 | | | |
|---------------|-------|--------|---|------|-------------|
| Henry | 1 | 3 | 3.0 | 3 | 0 |
| Hentrich | 2 | -6 | -3.0 | 0 | 0 |
| Titans | 508 | 2199 | 4.3 | 80t | 24 |
| Opponents | 403 | 1502 | 3.7 | 61t | 12 |
| - | | | • | | |
| RECEIVING | No | Yds | Avg | Lg | TD |
| Scaife | 58 | 561 | 9.7 | 44 | 2 |
| Johnson | 43 | 260 | 6.0 | 25 | 1 |
| Jones | 41 | 449 | 11.0 | 40 | 1 |
| Gage | 34 | 651 | 19.1 | 56t | 6 |
| McCareins | 30 | 412 | 13.7 | 37 | 0 |
| Crumpler | 24 | 257 | 10.7 | 28 | 1 |
| Hall | 13 | 138 | 10.6 | 54 | 2 |
| Hawkins | 7 | 68 | 9.7 | 19 | 0 |
| Ganther | 6 | 43 | 7.2 | 15 | 0 |
| White | 5 | 16 | 3.2 | 7 | 0 |
| Davis | 2 | 31 | 15.5 | 21 | 0 |
| Stevens | 1 | 9 | 9.0 | 9 | 0 |
| Williams | 1 | 7 | 7.0 | 7 | 0 |
| Titans | 265 | 2902 | 11.0 | 56t | 13 |
| Opponents | 342 | 3458 | 10.1 | 65 | 12 |
| | | | | | |
| INTERCEPTIONS | No | Yds | Avg | Lg | TD |
| Griffin | 7 | 172 | 24.6 | 83t | 1 |
| Finnegan | 5 | 100 | 20.0 | 99t | 1 |
| Hope | 4 | 53 | 13.3 | 39 | 0 |
| Harper | 2 | 11 | 5.5 | 15.0 | 0 |
| Ball | 1 | 15 | 15.0 | 15t | 1 |
| Carr | 1 | 0 | 0.0 | 0 | 0 |
| Titans | 20 | 351 | 17.6 | 99t | 3 |
| Opponents | 9 | 88 | 9.8 | 33 | 0 |
| PUNTING No | Yds A | vg Ne | t TB | In | Lg B |
| 1 01111110 | 140 / | 19 146 | | | <u>-9 D</u> |

| PUNT RETURN | S No | FC | Yds | Avg | Lg | TD |
|--------------|------|----|------|------|----|----|
| Carr | 32 | 20 | 323 | 10.1 | 44 | 0 |
| Davis | 2 | 1 | 6 | 3.0 | 9 | 0 |
| Titans | 34 | 21 | 329 | 9.7 | 44 | 0 |
| Opponents | 32 | 20 | 290 | 9.1 | 34 | 0 |
| KICKOFF RETU | JRNS | No | Yds | Avg | Lg | TD |
| Carr | | 35 | 984 | 28.1 | 52 | 0 |
| Hawkins | | 7 | 130 | 18.6 | 23 | 0 |
| Davis | | 4 | 119 | 29.8 | 33 | 0 |
| Griffin | | 2 | 32 | 16.0 | 28 | 0 |
| Hall | | 2 | 21 | 10.5 | 13 | 0 |
| Johnson | | 1 | 17 | 17.0 | 17 | 0 |
| Stevens | | 1 | 16 | 16.0 | 16 | 0 |
| Titans | | 52 | 1319 | 25.4 | 52 | 0 |

42.8 36.5 13

42.8 36.5 13 27

36.2 10

| FIELD GOALS | 1-19 | 20-29 | 30-39 | 40-49 | 50+ |
|-------------|------|-------|-------|-------|-----|
| Bironas | 0-0 | 6-6 | 7-7 | 15-19 | 1-1 |
| Titans | 0-0 | 6-6 | 7-7 | 15-19 | 1-1 |
| Opponents | 0-0 | 9-10 | 6-10 | 4-8 | 1-2 |

61 1524

25.0

Bironas/Titans: (47G) (34G) (44G) (20G, 32G, 49G) (35G, 26G) (49G, 46G) (34G, 44G, 43N, 48G) (31G, 25G, 22G, 47N, 41G) (49N) (32G) (43G, 49G) (49G, 41G, 45G, 43G) () (26G,

23G, 51G, 34G,) (42G) (48N) **Opponents:** (37N,27G) (37N) (44G, 24G) (42G, 48N) (38G, 45N) (39N, 50N, 26G) () (23G, 25G, 38G) (48B) () (20G, 30G) (53G) (47G, 41G, 44N, 39G) (32G, 26N, 24G) (33N) (28G, 21G, 38G)

SACKS

Hentrich

Opponents

Opponents

OT PTS

Titans

87 3725

87 3725

87 3676 42.3

Haynesworth 8.5, Ford 7, J. Jones 5, Ball 4.5, Vanden Bosch 4.5, Brown 4, Kearse 3.5, Vickerson 1.5, Finnegan 1, Griffin 1, Hayes 1, Hope 1, Tulloch 1, Bulluck 0.5

Titans 44, Opponents 12

TACKLES (Solo-Assists-Total)
Bulluck (83-37-120), Tulloch (62-36-98), Hope (71-22-93), Thornton (63-30-93), Griffin (49-32-81), Harper (70-10-80), Finnegan (61-18-79), Haynesworth (45-30-75), Brown (41-32-73), Ball (22-29-51), Jones (28-21-49), Kearse (35-13-48), Vanden Bosch (16-30-46), Ford (27-18-45), Fuller (35-8-43), Carr (24-9-33), Fowler (14-13-27), Vickerson (10-13-23), Hayes (13-8-21), King (9-1-10), Allred (7-1-8), Nickey (3-3-6), Keglar (3-2-5), Stamer (1-1-2), Amato (0-0-0), Gordon (0-0-0), Hill (0-0-0), Williams (0-0-0)
Team Totals: 792-417-1209

USUAL STARTING LINEUP

| OFFER |)E |
|-------|-----------------------|
| WR | Justin McCareins (19) |
| LT | Michael Roos (71) |
| LG | Eugene Amano (54) |
| С | Kevin Mawae (68) |
| RG | Jake Scott (73) |
| RT | David Stewart (76) |
| TE | Alge Crumpler (83) |
| WR | Justin Gage (12) |
| FB | Ahmard Hall (45) |
| QB | Kerry Collins (5) |
| RB | Chris Johnson (28) |
| | |

DEFENSE

| LE | Jevon Kearse (90) |
|-----|-------------------------|
| LT | Tony Brown (97) |
| RT | Albert Haynesworth (92) |
| RE | Kyle Vanden Bosch (93) |
| LLB | David Thornton (50) |
| MLB | Stephen Tulloch (55) |
| RLB | Keith Bulluck (53) |
| LCB | Nick Harper (20) |
| RCB | Cortland Finnegan (31) |
| SS | Chris Hope (24) |
| FS | Michael Griffin (33) |

SPECIALISTS

Rob Bironas (2) Craig Hentrich (15)

Pro Bowl All-Pro

0

0

0

59

GM: Mike Reinfeldt; Head Coach: Jeff Fisher Asst. Coaches: Mike Heimerdinger (off. coord.), Jim Schwartz (def. coord.), Dave McGinnis (asst. head coach/ LB), Bart Andrus (off. asst.), Matt Burke (def. asst./qual. ctl.), Earnest Byner (RB), Chuck Cecil (DB), Marty Galbraith (ST asst.), Fred Graves (WR), Craig Johnson (QB), Dowell Loggains (off. qual. ctl.), Alan Lowry (ST), Mike Munchak (OL), Marcus Robertson (asst. secondary), Jim Washburn (DL), Steve Watterson (asst. head coach/strength & conditioning), John Zernhelt (TE)

AMERICAN FOOTBALL CONFERENCE STANDINGS

| AFC EAST | W | L | T | Pct |
|---|--|------------------------------------|------------------------------|---|
| Miami | 11 | 5 | 0 | .688 |
| New England | 11 | 5 | 0 | .688 |
| N.Y. Jets | 9 | 7 | 0 | .563 |
| Buffalo | 7 | 9 | 0 | .438 |
| AFC NORTH | W | L | Т | Pct |
| Pittsburgh | 12 | 4 | 0 | .750 |
| * Baltimore | 11 | 5 | 0 | .688 |
| Cincinnati | 4 | 11 | 0 | .281 |
| Cleveland | 4 | 12 | 0 | .250 |
| | | | | |
| AFC SOUTH | W | L | Т | Pct |
| AFC SOUTH Tennessee | W 13 | L 3 | T 0 | Pct .813 |
| | | _ | | |
| Tennessee | 13 | 3 | 0 | .813 |
| Tennessee * Indianapolis | 13 12 | 3 4 | 0 0 | .813 .750 |
| Tennessee * Indianapolis Houston | 13 12 8 | 3 4 8 | 0 0 0 | . 813 .750 .500 |
| Tennessee * Indianapolis Houston Jacksonville | 13 12 8 5 | 3 4 8 | 0 0 0 | . 813 .750 .500 .313 |
| Tennessee * Indianapolis Houston Jacksonville AFC WEST San Diego Denver | 13 12 8 5 W 8 8 | 3 4 8 11 L | 0 0 0 T | .813 .750 .500 .313 Pct .500 |
| Tennessee * Indianapolis Houston Jacksonville AFC WEST San Diego | 13 12 8 5 W 8 | 3 4 8 11 L 8 | 0 0 0 T 0 | .813 .750 .500 .313 Pct .500 |

NATIONAL FOOTBALL CONFERENCE STANDINGS

| NFC EAST | W | L | Т | Pct |
|----------------|----|----|---|------|
| N.Y. Giants | 12 | 4 | 0 | .750 |
| * Philadelphia | 9 | 6 | 1 | .594 |
| Dallas | 9 | 7 | 0 | .563 |
| Washington | 8 | 8 | 0 | .500 |
| NFC NORTH | W | L | Т | Pct |
| Minnesota | 10 | 6 | 0 | .625 |
| Chicago | 9 | 7 | 0 | .563 |
| Green Bay | 6 | 10 | 0 | .375 |
| Detroit | 0 | 16 | 0 | .000 |
| NFC SOUTH | W | L | Т | Pct |
| Carolina | 12 | 4 | 0 | .750 |
| * Atlanta | 11 | 5 | 0 | .688 |
| Tampa Bay | 9 | 7 | 0 | .563 |
| New Orleans | 8 | 8 | 0 | .500 |
| NFC WEST | W | L | Т | Pct |
| Arizona | 9 | 7 | 0 | .563 |
| San Francisco | 7 | 9 | 0 | .438 |
| Seattle | 4 | 12 | 0 | .250 |
| St. Louis | 2 | 14 | 0 | .125 |

2007 SEASON (10-6 REGULAR SEASON, 0-1 PLAYOFFS) · 3RD PLACE AFC SOUTH

543 2109

369

55

55

46 421

32

21 20

19

12

9

6

5

288 3077

349

No

3

3

2

2

17

42.0 36.5

41.9 36.5 6 25 66 0

44.6

12

0

16 367

16

18 422

14 304

13 272

58 1404

0-0

0-0 10-12

0-0

39G), (26N), (45G, 50G), (20G), (36G), (51N), (37G)

Titans 40.0, Opponents 30.0

Bironas/Titans: (20G, 31G), (30G, 36G), (33G, 27N), (30G, 40G, 47N), (48G), (52G, 25G, 21G, 30G, 28G, 43G, 29G, 29G), (35G, 23G), (47G, 53G), (36G, 49G), (56G, 37G), (28G, 23G), (53N), (44G, 29N), (37G, 37G, 40G, 25G), (46G) (40G, 54G, 33G) Opponents: (22G), (22G, 39G, 20G, 36N), (), (32G, 53N, 28G, 48N, 50N), (23G, 43G), (), (50G, 43G, 54G), (40N), (), (21G,

Yds

121 40.3

31

6

42

70 2939

73 3060

81 3615 -8 -8.0

-8.5

3.9

4.0

13.6

13.1

9.2

10.7

11.8

5.7

6.7

11.5

6.7

8.8

9.4

7.6

6.5

6.0

10.7

9.8

12.6

9.0

8.0

14.0

0.0

6.8

TB

9.5

4.8

11.3

8.7

8.8

23.4

21.7

20.9

18.5

10.5

13.0

12-12

5-6

-15

42

62t

73

48

26

46

35t 15

16

27

11

18

13

13

69t

32 3

76t

45

17

11

14

0

23

39

13

19

39

80t

48

37

46

19

12

15

14

13

9-10

9-10

3-5

52

70 0

24

0

17

11

TD

4

0

0

0

0

0

0

0

0

21

TD

0

0

0

0

0

0

0

0

TD

0

0

0

0

1

TD

0

0

0

0

0

0

0

O

4-5

3-6

-15 -15.0

1478

750

719

342

248

114

128

138

60

53

47

38

13

3428

62 20.7

137

45 22.5

18

16

0 0.0

116

37.0

37.6 10 23

293

29

34

274

37

15 15.0

14 14.0

13

10-12

7-8

3 1.0

Hentrich

Titans

R.Williams

Opponents

RECEIVING

Gage R.Williams

Scaife

Moulds

Jones

White

Hall

Henry

Troupe Davis

Barclay

Bulluck

Harper

Griffin

Fuller

Hope

Lowry

Hill

LaBov

Titans

Opponents

PUNTING

Hentrich

Opponents **PUNT RETURNS**

Miller

Titans

Davis

Jones

Barclay

Griffin

Henry

Davis

Troupe

Lowry

Hartsock

Cramer

Titans Opponents

Bironas

Opponents

Titans

FIELD GOALS

Barclay

Finnegan Titans

Opponents

KICKOFF RETURNS

Thornton

Finnegan

Opponents

INTERCEPTIONS

Ealv

C.Brown

Hartstock

Bell

| DATE | OPPONENT | SCORE | W/L | ATT |
|------------|-----------------|--------|-----|--------|
| Sep. 9 | at Jacksonville | 13-10 | W | 65,437 |
| Sep. 16 | INDIANAPOLIS | 20-22 | L | 69,143 |
| Sep. 24 | at New Orleans | 31-14 | W | 70,002 |
| Sep. 30 | BYE | | | |
| Oct. 7 | ATLANTA | 20-13 | W | 69,143 |
| Oct. 14 | at Tampa Bay | 10-13 | L | 65,347 |
| Oct. 21 | at Houston | 38-36 | W | 70,734 |
| Oct. 28 | OAKLAND | 13-9 | W | 69,143 |
| Nov. 4 | CAROLINA | 20-7 | W | 69,143 |
| Nov. 11 | JACKSONVILLE | 13-28 | L | 69,143 |
| Nov. 19 | at Denver | 20-34 | L | 76,590 |
| Nov. 25 | at Cincinnati | 6-35 | L | 65,489 |
| Dec. 2 | HOUSTON | 28-20 | W | 69,143 |
| Dec. 9 | SAN DIEGO | 17-23* | L | 69,143 |
| Dec. 16 | at Kansas City | 26-17 | W | 74,976 |
| Dec. 23 | N.Y. JETS | 10-6 | W | 69,143 |
| Dec. 30 | at Indianapolis | 16-10 | W | 57,202 |
| Jan. 6 | at San Diego | 6-17 | L | 65,640 |
| * Overtime | | | | |

| | TITANS | OPP |
|--------------------|---------|---------|
| Total First Downs | 306 | 268 |
| Rushing | 118 | 80 |
| Passing | 171 | 165 |
| Penalty | 17 | 23 |
| 3rd Down: Made/Att | 89/217 | 97/230 |
| 3rd Down Pct. | 41.0 | 42.2 |
| 4th Down: Made/Att | 2/11 | 8/16 |
| 4th Down Pct. | 18.2 | 50.0 |
| Possession Avg. | 31:38 | 28:22 |
| Total Net Yards | 4987 | 4665 |
| Avg. Per Game | 311.7 | 291.6 |
| Total Plays | 1037 | 978 |
| Avg. Per Play | 4.8 | 4.8 |
| Net Yards Rushing | 2109 | 1478 |
| Avg. Per Game | 131.8 | 92.4 |
| Total Rushes | 543 | 369 |
| Avg. Per Play | 3.9 | 4.0 |
| Net Yards Passing | 2878 | 3187 |
| Avg. Per Game | 179.9 | 199.2 |
| Sacked/Yards Lost | 30/199 | 40/241 |
| Gross Yards | 3077 | 3428 |
| Att./Comp. | 464/288 | 569/349 |
| Completion Pct. | 62.1 | 61.3 |
| Had Intercepted | 17 | 22 |
| Punts/Average | 73/41.9 | 81/44.6 |
| Net Punting Avg. | 36.5 | 37.6 |
| Penalties/Yards | 101/773 | 90/745 |
| Fumbles/Ball Lost | 32/17 | 26/12 |
| Touchdowns | 28 | 35 |
| Rushing | 17 | 11 |
| Passing | 9 | 21 |
| Returns | 2 | 3 |

| BY PERIODS | | 1 | 2 | | • | | Т | PTS |
|------------|----|----|----|----|-------|-------|---|-----|
| Titans | | 59 | 64 | 98 | | | 0 | 301 |
| Opponents | | 65 | 78 | 64 | 4 84 | 1 | 6 | 297 |
| SCORING | TD | RU | PA | RT | PAT | FG | s | TP |
| Bironas | 0 | 0 | 0 | 0 | 28/28 | 35/39 | 0 | 133 |
| White | 7 | 7 | 0 | 0 | 0/0 | 0/0 | 0 | 42 |
| C.Brown | 5 | 5 | 0 | 0 | 0/0 | 0/0 | 0 | 30 |
| R.Williams | 4 | 0 | 4 | 0 | 0/0 | 0/0 | 0 | 24 |
| Young | 3 | 3 | 0 | 0 | 0/0 | 0/0 | 0 | 18 |
| Henry | 2 | 2 | 0 | 0 | 0/0 | 0/0 | 0 | 12 |
| Jones | 2 | 0 | 2 | 0 | 0/0 | 0/0 | 0 | 12 |
| Fuller | 2 | 0 | 0 | 2 | 0/0 | 0/0 | 0 | 12 |
| Gage | 2 | 0 | 2 | 0 | 0/0 | 0/0 | 0 | 12 |
| Scaife | 1 | 0 | 1 | 0 | 0/0 | 0/0 | 0 | 6 |
| Titans | 28 | 17 | 9 | 2 | 28/28 | 35/39 | 0 | 301 |
| Opponents | 35 | 11 | 21 | 3 | 31/33 | 18/25 | 0 | 297 |

2-Pt Conversions: Titans 0-0, Opponents 1-1

82

464

569

Young

Collins

Titans

Opponents

FUM/Lost: Young 10/3, Davis 6/3, White 5/5, Mawae 2/1, Scaife 2/2, Bell 1/1, C. Brown 1/1, Bulluck 1/0, Collins 1/1, Gage 1/0, Griffin 1/0, B. Jones 1/0, M. Williams (LG) 1/1

| RUSHING | | No | Yds | Avg | Lg | TD |
|---------|-----|-----|------|------|-------|----|
| White | | 303 | 1110 | 3.7 | 28 | 7 |
| C.Brown | | 102 | 462 | 4.5 | 42 | 5 |
| Young | | 93 | 395 | 4.2 | 21 | 3 |
| Henry | | 31 | 119 | 3.8 | 24t | 2 |
| Jones | | 2 | 37 | 18.5 | 19 | 0 |
| Davis | | 2 | 19 | 9.5 | 14 | 0 |
| Hall | | 1 | 8 | 8.0 | 8 | 0 |
| Barclay | | 1 | 3 | 3.0 | 3 | 0 |
| Troupe | | 1 | -1 | -1.0 | -1 | 0 |
| Collins | | 3 | -3 | -1.0 | -1 | 0 |
| PASSING | Att | c | mp | Pct | Yards | Υ |

50

268

349

62.3

61.0

62.1

61.3

531

3077

3428

| TACKLES (Solo-Assists-Total) |
|---|
| Thornton (97-43-140), Vanden Bosch (65-50-115), Bulluck |
| (75-34-109), Finnegan (84-25-109), T.Brown (46-37-83), Harper |
| (75-5-80), Fowler (42-31-73), Haynesworth (41-28-69), Hope |
| (39-21-60), Lowry (41-20-61), Griffin (34-15-49), Odom (24- |
| 20-44), Starks (21-18-39), Tulloch (28-8-36), Fuller (27-8-35), |
| LaBoy (15-5-20), Hill (13-1-14), Fisher (5-4-9), Veal (4-4-8), King |
| (5-2-7), Conover (2-2-4), Herndon (3-0-3), Vickerson (2-1-3), |
| (A) TD Int In Clayde Baden |
| |

Vanden Bosch 12.0, Odom 8.0, Haynesworth 6.0, LaBoy 6.0, T.Brown 4.0, Finnegan 1.0, Fuller 1.0, Nickey 1.0, Thornton 1.0

Yds/Att Rating 6.5 Λ 0 46 5/42 79.9 6.6 9 17 73 30/199 72.6 6.0 21 69t 40/241 74.5 Gardner (1-0-1), Nickey (1-0-1), Simon (0-1-1), Amato (0-0-0), Mahelona (0-0-0), Woods (0-0-0)

Team Totals: 790-383-1173

USUAL STARTING LINEUP

| OFFEN | SE |
|-------|-----------------------|
| WR | Roydell Williams (86) |
| LT | Michael Roos (71) |
| LG | Jacob Bell (60) |
| С | Kevin Mawae (68) |
| RG | Benji Olson (75) |
| RT | David Stewart (76) |
| TE | Bo Scaife (80) |
| WR | Justin Gage (12) |
| TE | Ben Hartsock (88) |
| QB | Vince Young (10) |
| | |

RB

| LE | Antwan Odom (98) |
|-----|-------------------------|
| LT | Tony Brown (97) |
| RT | Albert Haynesworth (92) |
| RE | Kyle Vanden Bosch (93) |
| LLB | David Thornton (50) |
| MLB | Ryan Fowler (52) |
| RLB | Keith Bulluck (53) |
| LCB | Nick Harper (20) |
| RCB | Cortland Finnegan (31) |
| SS | Chris Hope (24) |
| FS | Michael Griffin (33) |
| | |

LenDale White (25)

SPECIALISTS

| K | Rob Bironas (| 2) |
|---|----------------|------|
| P | Craig Hentrich | (15) |

Pro Bowl All-Pro

GM: Mike Reinfeldt: Head Coach: Jeff Fisher Asst. Coaches: Norm Chow (off. coord.), Jim Schwartz (def. coord.), Dave McGinnis (Asst. head coach/LB), Sherman Smith (Asst. head coach/RB), Matt Burke (def. asst.), Chuck

| Cecil (DB), Marty Galbraith (ST asst.), Fred Graves (WR), Craig Johnson (QB), Alan Lowry (ST), Mike Munchak (QL), Marcus Robertson (Asst. Secondary), Jim Washburn (DL), Steve Watterson (strength & rehab.), John Zernhelt (TE) | |
|--|--|
| | |
| AMERICAN FOOTBALL CONFERENCE STANDINGS | |

| AFC EAST | W | L | т | Pct |
|----------------|----|----|---|-------|
| New England | 16 | 0 | 0 | 1.000 |
| Buffalo | 7 | 9 | 0 | .438 |
| N.Y. Jets | 4 | 12 | 0 | .259 |
| Miami | 1 | 15 | 0 | .063 |
| AFC NORTH | W | L | Т | Pct |
| Pittsburgh | 10 | 6 | 0 | .625 |
| Cleveland | 10 | 6 | 0 | .625 |
| Cincinnati | 7 | 9 | 0 | .438 |
| Baltimore | 5 | 11 | 0 | .313 |
| AFC SOUTH | W | L | Т | Pct |
| Indianapolis | 13 | 3 | 0 | .813 |
| * Jacksonville | 11 | 5 | 0 | .688 |
| * Tennessee | 10 | 6 | 0 | .625 |
| Houston | 8 | 8 | 0 | .500 |
| AFC WEST | W | L | Т | Pct |
| San Diego | 11 | 5 | 0 | .688 |
| Denver | 7 | 9 | 0 | .438 |
| Kansas City | 4 | 12 | 0 | .250 |
| Oakland | 4 | 12 | 0 | .250 |
| NATIONAL FOOT | • | | | |

| NFC EAST | w | L | T | Pct |
|----------------------------------|----|----|---|------|
| Dallas | 13 | 3 | 0 | .667 |
| N.Y. Giants | 10 | 6 | 0 | .625 |
| * Washington | 9 | 7 | 0 | .563 |
| Philadelphia | 8 | 8 | 0 | .500 |
| NFC NORTH | W | L | Т | Pct |
| Green Bay | 13 | 3 | 0 | .813 |
| Minnesota | 8 | 8 | 0 | .500 |
| Detroit | 7 | 9 | 0 | .438 |
| Chicago | 7 | 9 | 0 | .438 |
| NFC SOUTH | W | L | Т | Pct |
| Tampa Bay | 9 | 7 | 0 | .563 |
| Carolina | 7 | 9 | 0 | .438 |
| New Orleans | 7 | 9 | 0 | .438 |
| Atlanta | 4 | 12 | 0 | .250 |
| NFC WEST | W | L | Т | Pct |
| Seattle | 10 | 6 | 0 | .625 |
| Arizona | 8 | 8 | 0 | .500 |
| San Francisco | 5 | 11 | 0 | .313 |
| St. Louis | 3 | 13 | 0 | .188 |
| | | | | |

^{*} Wild Card for Playoffs

NEC EAST

2006 SEASON (8-8 REGULAR SEASON, O-O PLAYOFFS) · 2ND PLACE AFC SOUTH

| DATE | OPPONENT | SCORE | W/L | ATT |
|------------|-----------------|--------|-----|--------|
| Sep. 10 | N.Y. JETS | 16-23 | L | 69,143 |
| Sep. 17 | at San Diego | 7-40 | L | 64,344 |
| Sep. 24 | at Miami | 10-13 | L | 72,733 |
| Oct. 1 | DALLAS | 14-45 | L | 69,143 |
| Oct. 8 | at Indianapolis | 13-14 | L | 57,021 |
| Oct. 15 | at Washington | 25-22 | W | 88,550 |
| Oct. 22 | BYE | | | |
| Oct. 29 | HOUSTON | 28-22 | W | 69,143 |
| Nov. 5 | at Jacksonville | 7-37 | L | 66,524 |
| Nov. 12 | BALTIMORE | 26-27 | L | 69,143 |
| Nov. 19 | at Philadelphia | 31-13 | W | 69,232 |
| Nov. 26 | N.Y. GIANTS | 24-21 | W | 69,143 |
| Dec. 3 | INDIANAPOLIS | 20-17 | W | 69,143 |
| Dec. 10 | at Houston | 26-20* | W | 70,760 |
| Dec. 17 | JACKSONVILLE | 24-17 | W | 69,143 |
| Dec. 24 | at Buffalo | 30-29 | W | 54,765 |
| Dec. 31 | NEW ENGLAND | 23-40 | L | 69,143 |
| * Overtime | | | | |
| | | | | |

| | TITANS | OPP |
|--------------------|---------|---------|
| Total First Downs | 261 | 329 |
| Rushing | 105 | 121 |
| Passing | 133 | 181 |
| Penalty | 23 | 27 |
| 3rd Down: Made/Att | 67/205 | 90/221 |
| 3rd Down Pct. | 32.7 | 40.7 |
| 4th Down: Made/Att | 7/17 | 10/17 |
| 4th Down Pct. | 41.2 | 58.8 |
| Possession Avg. | 27:17 | 32:43 |
| Total Net Yards | 4810 | 5915 |
| Avg. Per Game | 300.6 | 369.7 |
| Total Plays | 945 | 1062 |
| Avg. Per Play | 5.1 | 5.6 |
| Net Yards Rushing | 2214 | 2313 |
| Avg. Per Game | 138.4 | 144.6 |
| Total Rushes | 469 | 506 |
| Avg. Per Play | 4.7 | 4.6 |
| Net Yards Passing | 2596 | 3602 |
| Avg. Per Game | 162.3 | 225.1 |
| Sacked/Yards Lost | 29/152 | 26/148 |
| Gross Yards | 2748 | 3750 |
| Att./Comp. | 447/226 | 530/335 |
| Completion Pct. | 50.6 | 63.2 |
| Had Intercepted | 19 | 17 |
| Punts/Average | 88/42.7 | 68/42.5 |
| Net Punting Avg. | 37.3 | 34.4 |
| Penalties/Yards | 94/803 | 102/906 |
| Fumbles/Ball Lost | 29/7 | 19/11 |
| Touchdowns | 36 | 46 |
| Rushing | 15 | 20 |
| Passing | 13 | 24 |
| Returns | 8 | 2 |

| Opponents | | 84 | 116 | 8 | 5 115 | 5 | 0 | 400 |
|-----------|----|----|-----|----|-------|-------|---|-----|
| SCORING | TD | RU | PA | RT | PAT | FG | s | TP |
| Bironas | 0 | 0 | 0 | 0 | 32/32 | 22/28 | 0 | 98 |
| Henry | 7 | 7 | 0 | 0 | 0/0 | 0/0 | 0 | 44 |
| Young | 7 | 7 | 0 | 0 | 0/0 | 0/0 | 0 | 44 |
| A.Jones | 4 | 0 | 0 | 4 | 0/0 | 0/0 | 0 | 24 |
| B.Jones | 4 | 0 | 4 | 0 | 0/0 | 0/0 | 0 | 24 |
| Bennett | 3 | 0 | 3 | 0 | 0/0 | 0/0 | 0 | 20 |
| Scaife | 3 | 1 | 2 | 0 | 0/0 | 0/0 | 0 | 18 |
| Troupe | 2 | 0 | 2 | 0 | 0/0 | 0/0 | 0 | 12 |
| Wade | 2 | 0 | 2 | 0 | 0/0 | 0/0 | 0 | 12 |
| T.Brown | 1 | 0 | 0 | 1 | 0/0 | 0/0 | 0 | 6 |
| Bulluck | 1 | 0 | 0 | 1 | 0/0 | 0/0 | 0 | 6 |
| Hope | 1 | 0 | 0 | 1 | 0/0 | 0/0 | 0 | 6 |
| Finnegan | 1 | 0 | 0 | 1 | 0/0 | 0/0 | 0 | 6 |
| Titans | 36 | 15 | 13 | 8 | 32/32 | 22/28 | 2 | 324 |
| Opponents | 46 | 20 | 24 | 2 | 41/44 | 27/33 | 0 | 400 |

98

324

2-Pt Conversions: Bennett, Henry, Young, Titans 3-3, Opponents 1-2

BY PERIODS Titans

| RUSHING | No | Yds | A | 1 | TD |
|---------|-----|------|------|-----|----|
| | | | Avg | Lg | |
| Henry | 270 | 1211 | 4.5 | 70t | 7 |
| Young | 83 | 552 | 6.7 | 39t | 7 |
| White | 61 | 244 | 4.0 | 26 | 0 |
| C.Brown | 41 | 156 | 3.8 | 21 | 0 |
| Hall | 7 | 21 | 3.0 | 11 | 0 |
| Scaife | 1 | 13 | 13.0 | 13t | 1 |
| A.Jones | 2 | 8 | 4.0 | 7 | 0 |
| Roby | 1 | 3 | 3.0 | 3 | 0 |
| B.Jones | 1 | 3 | 3.0 | 3 | 0 |
| | | | | | |

| 0 0 11200 | 1-1-11 | -)- | | , | LER | 101157 | _ |
|--------------|--------|------|------|------|------|--------|----|
| Givens | | | 1 | 3 | 3.0 | 3 | 0 |
| Nickey | | | 1 | 0 | 0.0 | 0 | 0 |
| Titans | | | 469 | 2214 | 4.7 | 70t | 15 |
| Opponents | | | 506 | 2313 | 4.6 | 73 | 20 |
| | | | | | | | |
| RECEIVING | | | No | Yds | Avg | Lg | TD |
| Bennett | | | 46 | 737 | 16.0 | 39 | 3 |
| Wade | | | 33 | 461 | 14.0 | 25 | 2 |
| Scaife | | | 29 | 370 | 12.8 | 34 | 2 |
| B.Jones | | | 27 | 384 | 14.2 | 53 | 4 |
| Henry | | | 18 | 78 | 4.3 | 12 | 0 |
| Hall | | | 15 | 138 | 9.2 | 28 | 0 |
| White | | | 14 | 60 | 4.3 | 13 | 0 |
| Troupe | | | 13 | 150 | 11.5 | 32 | 2 |
| R.Williams | | | 8 | 121 | 15.1 | 20 | 0 |
| Givens | | | 8 | 104 | 13.0 | 27 | 0 |
| Hartsock | | | 6 | 68 | 11.3 | 23 | 0 |
| A.Jones | | | 2 | 31 | 15.5 | 17 | 0 |
| Roby | | | 2 | 28 | 14.0 | 21 | 0 |
| Cramer | | | 2 | 8 | 4.0 | 6 | 0 |
| C.Brown | | | 2 | 4 | 2.0 | 4 | 0 |
| Wallace | | | 1 | 6 | 6.0 | 6 | 0 |
| Titans | | | 226 | 2748 | 12.2 | 53 | 13 |
| Opponents | | | 335 | 3750 | 11.2 | 68t | 24 |
| | | | | | | | |
| INTERCEPTION | ONS | | No | Yds | Avg | Lg | TD |
| Hope | | | 5 | 105 | 21.0 | 61t | 1 |
| A.Jones | | | 4 | 130 | 32.5 | 83t | 1 |
| Thompson | | | 3 | 14 | 4.7 | 11 | 0 |
| Hill | | | 2 | 20 | 10.0 | 11 | 0 |
| Sirmon | | | 1 | 13 | 13.0 | 13 | 0 |
| Bulluck | | | 1 | 0 | 0.0 | 0 | 0 |
| Tulloch | | | 1 | 0 | 0.0 | 0 | 0 |
| Titans | | | 17 | 282 | 16.6 | 83t | 2 |
| Opponents | | | 19 | 250 | 13.2 | 55t | 2 |
| PUNTING | No | Yds | Avg | Net | ТВ | In Lg | В |
| Hentrich | 88 | 3760 | 42.7 | | 10 | 32 73 | 0 |
| Titans | 88 | 3760 | 42.7 | | 10 | 32 73 | 0 |
| Opponents | 68 | 2888 | 42.5 | | 4 | 18 61 | 1 |
| | | | | | | | |

| Opponents | 00 | 2000 | 72.0 | 34.4 | - | 10 0 | |
|------------|------|------|------|------|------|------|----|
| PUNT RETUR | NS I | No | FC | Yds | Avg | Lg | TD |
| A.Jones | | 34 | 3 | 440 | 12.9 | 90t | 3 |
| Wade | | 3 | 3 | 27 | 9.0 | 18 | 0 |
| Titans | | 37 | 6 | 467 | 12.6 | 90t | 3 |
| Opponents | | 33 | 24 | 278 | 8.4 | 39 | 0 |
| | | | | | | | |
| KICKOFF RE | TURN | S | No | Yds | Avg | Lg | TD |
| Wade | | | 50 | 1194 | 23.9 | 48 | 0 |
| A.Jones | | | 20 | 521 | 26.1 | 70 | 0 |
| Scaife | | | 4 | 64 | 16.0 | 18 | 0 |
| Cramer | | | 3 | 37 | 12.3 | 21 | 0 |
| White | | | 1 | 14 | 14.0 | 14 | 0 |
| Hartsock | | | 1 | 5 | 5.0 | 5 | 0 |
| Titans | | | 79 | 1835 | 23.2 | 70 | 0 |
| Opponents | | | 58 | 1263 | 21.8 | 52 | 0 |
| | | | | | | | |

| Bironas | 0-0 | 10-11 | 7-7 | 4-8 | 1-2 |
|----------------------------|--------|-----------|---------|-----------|------|
| Titans | 0-0 | 10-11 | 7-7 | 4-8 | 1-2 |
| Opponents | 1-1 | 10-11 | 6-10 | 10-10 | 0-1 |
| | | | | | |
| Bironas/Titans: () () (51) | N, 22G |) (33G, 3 | 9G) (22 | G, 47G) (| 32G, |
| Bironas/Titans: () () (511 | N, 22G |) (33G, 3 | 9G) (22 | G, 47G) (| 32G, |

1-19 20-29 30-39 40-49

50+

26G, 30G) () () (21G, 41N, 43B) (36G) (48N, 49G) (25G, 60G) (41G, 33G) (44N, 27G) (42G, 20G, 30G) (25G, 23N, 27G, 27G) Opponents: (18G, 34N, 30N) (28G, 31G, 35G, 44G) (40G, 30N, 39G) (26N, 43G) () () (27G) (47G, 21G, 39G) (27G, 40G) (42G, 38G) () (53N,20G) (49G, 46G) (43G) (21G, 36G, 45G, 21G, 24G) (28G, 26G, 33N)

FIELD GOALS

SACKS
Vanden Bosch 6.5, LaBoy 3.5, Starks 3.0, Bulluck 2.5, Haynesworth 2.0, Finnegan 2.0, T.Brown 1.5, Mahelona 1.0, A.Jones 1.0, Bockwoldt 1.0, Odom 0.5, Smith 0.5, Sirmon 0.5, Tulloch 0.5

Titans 26.0, Opponents 29.0

TACKLES (Solo-Assists-Total)
Bulluck (107-54-161), Hope (99-29-128), Thornton (93-29-122), Vanden Bosch (67-51-118), Sirmon (67-38-105), Thompson (58-19-77), Smith (43-33-76), P.Jones (54-13-67), Hill (41-18-59), Haynesworth (34-25-59), Finnegan (47-10-57), LaBoy (31-26-57), Starks (36-20-56), T. Brown (33-18-51), Tulloch (23-14-37), Conover (12-9-21), Mahelona (12-9-21), Fuller (11-4-15), Odom (9-6-15), Bockwoldt (4-3-7), Scott (2-3-5), Woolfolk (4-0-4), Savage (2-2-4), Amato (2-1-3), Reynolds (2-0-2), Lowry (0-1-1) Team Totals: 893-435-1328

| PASSING | Att | Cmp | Pct | Yards | Yds/Att | TD | Int | Lg | Sk/Yds | Rating |
|-----------|-----|-----|------|-------|---------|----|-----|-----|--------|--------|
| Young | 357 | 184 | 51.5 | 2199 | 6.2 | 12 | 13 | 53 | 25/129 | 66.7 |
| Collins | 90 | 42 | 46.7 | 549 | 6.1 | 1 | 6 | 36 | 4/23 | 42.3 |
| Titans | 447 | 226 | 50.6 | 2748 | 6.1 | 13 | 19 | 53 | 29/152 | 61.8 |
| Opponents | 530 | 335 | 63.2 | 3750 | 7.1 | 24 | 17 | 68t | 26/148 | 86.0 |

USUAL STARTING LINEUP

| OFFEN | ISE |
|-------|--------------------|
| WR | Brandon Jones (81) |
| LT | Michael Roos (71) |
| LG | Jacob Bell (60) |
| С | Kevin Mawae (68) |
| RG | Benji Olson (75) |
| RT | David Stewart (76) |
| | |

Bo Scaife (80) Drew Bennett (83) Ahmard Hall (45) WR FB QB Vince Young (10) RB Travis Henry (20)

DEFENSE

Kyle Vanden Bosch (93) IT Robaire Smith (98) Albert Havnesworth (92) RT RE Travis LaBoy (91) LLB David Thornton (50) MLB Peter Sirmon (59) Keith Bulluck (53) RLB LCB Reynaldo Hill (21) Pacman Jones (32) RCB Chris Hope (24) Lamont Thompson (28) SS FS

SPECIALISTS

Rob Bironas (2) Craig Hentrich (15)

Pro Bowl All-Pro

GM: Floyd Reese; Head Coach: Jeff Fisher Asst. Coaches: Norm Chow (off. coord.), Jim Schwartz (def. coord.), Dave McGinnis (Asst. head coach/LB), Sherman Smith (Asst. head coach/RB), Matt Burke (def. asst.), Chuck Cecil (S/nickel), Marty Galbraith (ST asst.), Craig Johnson (QB), Alan Lowry (ST), Mike Munchak (OL), Ray Sherman (WR), Jim Washburn (DL), Steve Watterson (strength & rehab.), Everett Withers (DB), John Zernhelt

AMERICAN FOOTBALL CONFERENCE STANDINGS

| AFC EAST | w | L | т | Pct |
|-----------------------------------|----|----|---|------|
| New England | 12 | 4 | 0 | .750 |
| * N.Y. Jets | 10 | 6 | 0 | .625 |
| Buffalo | 7 | 9 | 0 | .438 |
| Miami | 6 | 10 | 0 | .375 |
| AFC NORTH | W | L | Т | Pct |
| Baltimore | 13 | 3 | 0 | .812 |
| Cincinnati | 8 | 8 | 0 | .500 |
| Pittsburgh | 8 | 8 | 0 | .500 |
| Cleveland | 4 | 12 | 0 | .250 |
| AFC SOUTH | W | L | Т | Pct |
| Indianapolis | 12 | 4 | 0 | .750 |
| Tennessee | 8 | 8 | 0 | .500 |
| Jacksonville | 8 | 8 | 0 | .500 |
| Houston | 6 | 10 | 0 | .375 |
| AFC WEST | W | L | Т | Pct |
| San Diego | 14 | 2 | 0 | .875 |
| * Kansas City | 9 | 7 | 0 | .562 |
| Denver | 9 | 7 | 0 | .562 |
| Oakland | 2 | 14 | 0 | .125 |

NATIONAL FOOTBALL CONFERENCE STANDINGS

| NFC EAST | W | L | Т | Pct |
|---------------------------------|----|----|---|------|
| Philadelphia | 10 | 6 | 0 | .625 |
| * Dallas | 9 | 7 | 0 | .562 |
| N.Y. Giants | 8 | 8 | 0 | .500 |
| Washington | 5 | 11 | 0 | .312 |
| NFC NORTH | W | L | Т | Pct |
| Chicago | 13 | 3 | 0 | .812 |
| Green Bay | 8 | 8 | 0 | .500 |
| Minnesota | 6 | 10 | 0 | .375 |
| Detroit | 3 | 13 | 0 | .188 |
| NFC SOUTH | W | L | Т | Pct |
| New Orleans | 10 | 6 | 0 | .625 |
| Carolina | 8 | 8 | 0 | .500 |
| Atlanta | 7 | 9 | 0 | .438 |
| Tampa Bay | 4 | 12 | 0 | .250 |
| NFC WEST | W | L | Т | Pct |
| Seattle | 9 | 7 | 0 | .562 |
| St. Louis | 8 | 8 | 0 | .500 |
| San Francisco | 7 | 9 | 0 | .438 |
| Arizona | 5 | 11 | 0 | .312 |

* Wild Card for Playoffs

2005 SEASON (4-12 REGULAR SEASON, 0-0 PLAYOFFS) · 3RD PLACE AFC SOUTH

| DATE | OPPONENT | SCORE | W/L | ATT |
|------------|-----------------|-------|-----|--------|
| Sep. 11 | at Pittsburgh | 7-34 | L | 62,931 |
| Sep. 18 | BALTIMORE | 25-10 | W | 69,149 |
| Sep. 25 | at St. Louis | 27-31 | L | 65,835 |
| Oct. 2 | INDIANAPOLIS | 10-31 | L | 69,149 |
| Oct. 9 | at Houston | 34-20 | W | 70,430 |
| Oct. 16 | CINCINNATI | 23-31 | L | 69,149 |
| Oct. 23 | at Arizona | 10-20 | L | 39,482 |
| Oct. 30 | OAKLAND | 25-34 | L | 69,149 |
| Nov. 6 | at Cleveland | 14-20 | L | 72,594 |
| Nov. 13 | BYE | | | |
| Nov. 20 | JACKSONVILLE | 28-31 | L | 69,149 |
| Nov. 27 | SAN FRANCISCO | 33-22 | W | 69,149 |
| Dec. 4 | at Indianapolis | 3-35 | L | 57,228 |
| Dec. 11 | HOUSTON | 13-10 | W | 69,149 |
| Dec. 18 | SEATTLE | 24-28 | L | 69,149 |
| Dec. 24 | at Miami | 10-24 | L | 72,001 |
| Jan. 1 | at Jacksonville | 13-40 | L | 65,485 |
| * Overtime | | | | |
| | | | | |

| | TITANS | OPP |
|--------------------|----------|---------|
| Total First Downs | 279 | 294 |
| Rushing | 72 | 89 |
| Passing | 191 | 180 |
| Penalty | 16 | 25 |
| 3rd Down: Made/Att | 75/218 | 71/200 |
| 3rd Down Pct. | 34.4 | 35.5 |
| 4th Down: Made/Att | 9/31 | 7/11 |
| 4th Down Pct. | 29.0 | 63.6 |
| Possession Avg. | 31:13 | 28:47 |
| Total Net Yards | 5122 | 5110 |
| Avg. Per Game | 320.1 | 319.4 |
| Total Plays | 1022 | 960 |
| Avg. Per Play | 5.0 | 5.3 |
| Net Yards Rushing | 1525 | 1894 |
| Avg. Per Game | 95.3 | 118.4 |
| Total Rushes | 397 | 449 |
| Avg. Per Play | 3.8 | 4.2 |
| Net Yards Passing | 3597 | 3216 |
| Avg. Per Game | 224.8 | 201.0 |
| Sacked/Yards Lost | 31/200 | 41/246 |
| Gross Yards | 3797 | 3462 |
| Att./Comp. | 594/358 | 470/296 |
| Completion Pct. | 60.3 | 63.0 |
| Had Intercepted | 14 | 9 |
| Punts/Average | 78/43.2 | 85/44.1 |
| Net Punting Avg. | 78/37.8 | 85/37.5 |
| Penalties/Yards | 125/1002 | 95/718 |
| Fumbles/Ball Lost | 27/12 | 20/11 |
| Touchdowns | 33 | 51 |
| Rushing | 8 | 12 |
| Passing | 20 | 33 |
| Returns | 5 | 6 |

| BY PERIODS | | 1 | 2 | | 3 | 4 O | Т | PTS |
|-------------|----|----|-----|----|-------|-------|---|------------|
| Titans | | 50 | 88 | 8 | 3 7 | 8 | 0 | 299 |
| Opponents | | 79 | 132 | 10 | 8 10 | 2 | 0 | 421 |
| | | | | | | | | |
| SCORING | TD | RU | PA | RT | PAT | FG | S | TP |
| Bironas | 0 | 0 | 0 | 0 | 30/32 | 23/29 | 0 | 99 |
| Brown | 7 | 5 | 2 | 0 | | | 0 | 42 |
| Bennett | 4 | 0 | 4 | 0 | | | 0 | 24 |
| Troupe | 4 | 0 | 4 | 0 | | | 0 | 24 |
| B. Jones | 2 | 0 | 2 | 0 | | | 0 | 12 |
| Kinney | 2 | 0 | 2 | 0 | | | 0 | 12 |
| Odom | 2 | 0 | 0 | 2 | | | 0 | 12 |
| Payton | 2 | 2 | 0 | 0 | | | 0 | 12 |
| Scaife | 2 | 0 | 2 | 0 | | | 0 | 12 |
| R. Williams | 2 | 0 | 2 | 0 | | | 0 | 12 |
| Fleming | 1 | 0 | 1 | 0 | | | 0 | 6 |
| Hill | 1 | 0 | 0 | 1 | | | 0 | 6 |
| P. Jones | 1 | 0 | 0 | 1 | | | 0 | 6 |
| Kassell | 1 | 0 | 0 | 1 | | | 0 | 6 |
| McNair | 1 | 1 | 0 | 0 | | | 0 | 6 |
| Roby | 1 | 0 | 1 | 0 | | | 0 | 6 |
| Wade LG | 1 | 0 | 0 | 1 | | | 0 | 6 |
| Reynolds | 0 | 0 | 0 | 0 | | | 1 | 2 |
| Titans | 33 | 8 | 20 | 5 | 30/32 | 23/29 | 1 | 299 |
| Opponents | 51 | 12 | 33 | 6 | 48/49 | 21/27 | 0 | 421 |

2-Pt Conversions: Titans 0-1, Opponents 2-2

| No | Yds | Avg | Lg | TD |
|-----|----------------------------|---|---|---|
| 224 | 851 | 3.8 | 38t | 5 |
| 88 | 335 | 3.8 | 29 | 0 |
| 32 | 139 | 4.3 | 19 | 1 |
| 33 | 105 | 3.2 | 15 | 2 |
| 7 | 39 | 5.6 | 12 | 0 |
| 6 | 32 | 5.3 | 8 | 0 |
| | 224 88 32 33 7 | 224 851 88 335 32 139 33 105 7 39 | 224 851 3.8 88 335 3.8 32 139 4.3 33 105 3.2 7 39 5.6 | 224 851 3.8 38t 88 335 3.8 29 32 139 4.3 19 33 105 3.2 15 7 39 5.6 12 |

| PASSING | Att | Cmp | Pct | Yards | Yds/Att | TD | Int | Lg | Sk/Yds | Rating |
|-----------|-----|-----|------|-------|---------|----|-----|-----|--------|--------|
| McNair | 476 | 292 | 61.3 | 3161 | 6.64 | 16 | 11 | 57 | 20/134 | 82.4 |
| Volek | 88 | 50 | 56.8 | 474 | 5.39 | 4 | 2 | 55t | 9/45 | 77.6 |
| Mauck | 27 | 15 | 55.6 | 136 | 5.04 | 0 | 1 | 17 | 1/8 | 53.9 |
| Hentrich | 2 | 1 | 50.0 | 26 | 13.0 | 0 | 0 | 26 | 0/0 | 95.8 |
| Bennett | 1 | 0 | 0.0 | 0 | 0.0 | 0 | 0 | 0 | 0/0 | 39.6 |
| P. Jones | 0 | 0 | | 0 | | 0 | 0 | | 1/13 | |
| Titans | 594 | 358 | 60.3 | 3797 | 6.39 | 20 | 14 | 57 | 31/200 | 80.3 |
| Opponents | 470 | 296 | 63.0 | 3462 | 7.37 | 33 | 9 | 63t | 41/246 | 100.7 |

| Roby | 2 | 16 | 8.0 | 11 | 0 |
|-----------|-----|------|------|-----|----|
| Bennett | 1 | 3 | 3.0 | 3 | 0 |
| Volek | 1 | 3 | 3.0 | 3 | 0 |
| B. Jones | 1 | 1 | 1.0 | 1 | 0 |
| Wade LG | 1 | 1 | 1.0 | 1 | 0 |
| Wade TM | 1 | 1 | 1.0 | 1 | 0 |
| Hentrich | 1 | 0 | 0.0 | 0 | 0 |
| Titans | 397 | 1525 | 3.8 | 38t | 8 |
| Opponents | 449 | 1894 | 4.2 | 52 | 12 |
| RECEIVING | No | Yds | Avg | Lg | TD |
| Bennett | 58 | 738 | 12.7 | 55t | 4 |
| Kinney | 55 | 543 | 9.9 | 27 | 2 |
| Troupe | 55 | 530 | 9.6 | 35 | 4 |
| Scaife | 37 | 273 | 7.4 | 19 | 2 |
| Brown | 25 | 327 | 13.1 | 57 | 2 |
| B. Jones | 23 | 299 | 13.0 | 38t | 2 |
| Calico | 22 | 191 | 8.7 | 18 | 0 |

| INTERCEPTIONS | No | Yds | Avg | Lg | TD |
|---------------|-----|------|------|-----|----|
| Opponents | 296 | 3462 | 11.7 | 63t | 33 |
| Titans | 358 | 3797 | 10.6 | 57 | 20 |
| Roos | 1 | -7 | -7.0 | -7 | 0 |
| Small | 1 | 6 | 6.0 | 6 | 0 |
| Nickey | 1 | 26 | 26.0 | 26 | 0 |
| Guenther | 2 | 13 | 6.5 | 8 | 0 |
| Nash | 3 | 14 | 4.7 | 7 | 0 |
| Payton | 6 | 30 | 5.0 | 9 | 0 |
| Fleming | 10 | 69 | 6.9 | 18 | 1 |
| Henry | 13 | 117 | 9.0 | 42 | 0 |
| Wade TM | 4 | 40 | 10.0 | 15 | 0 |
| Wade LG | 14 | 120 | 8.6 | 17 | 0 |
| Roby | 21 | 289 | 13.8 | 32 | 1 |
| R. Williams | 21 | 299 | 14.2 | 50t | 2 |
| Calico | 22 | 191 | 8.7 | 18 | 0 |
| B. Jones | 23 | 299 | 13.0 | 38t | 2 |
| Brown | 25 | 327 | 13.1 | 57 | 2 |
| Scaife | 37 | 273 | 7.4 | 19 | 2 |
| Troupe | 55 | 530 | 9.6 | 35 | 4 |

| INTERCEPTIONS | No | Yds | Avg | Lg | TD |
|---------------|----|-----|------|-----|----|
| Hill | 3 | 88 | 29.3 | 52t | 1 |
| Bulluck | 2 | 16 | 8.0 | 16 | 0 |
| Kassell | 1 | 21 | 21.0 | 21t | 1 |
| Woolfolk | 1 | 3 | 3.0 | 3 | 0 |
| T. Williams | 1 | 1 | 1.0 | 1 | 0 |
| Thompson | 1 | 0 | 0.0 | 0 | 0 |
| Titans | 9 | 129 | 14.3 | 52t | 2 |
| Opponents | 14 | 293 | 20.9 | 85t | 4 |

| PUNTING | No | Yds | Avg | Net | ТВ | In | Lg | В |
|---------------------|----------|--------------|--------------|--------------|---------|----------|----------|--------|
| Hentrich | 78 | 3371 | 43.2 | 37.8 | 14 | 21 | 59 | 0 |
| Titans Opponents | 78 85 | 3371 3746 | 43.2 44.1 | 37.8 37.5 | 14 7 | 21 16 | 59 74 | 0 1 |

| PUNT RETURNS | No | FC | Yds | Avg | Lg | TD |
|---------------|-----|----|------|------|-----|----|
| Wade LG | 33 | 9 | 317 | 9.6 | 73t | 1 |
| P. Jones | 29 | 8 | 272 | 9.4 | 52t | 1 |
| Thurman TM | 9 | 5 | 31 | 3.4 | 11 | 0 |
| B. Jones | 5 | 0 | 75 | 15.0 | 32 | 0 |
| Thompson | 1 | 0 | 31 | 31.0 | 31 | 0 |
| Ta. Williams | 1 | 0 | 9 | 9.0 | 9 | 0 |
| Titans | 45 | 13 | 418 | 9.3 | 52t | 1 |
| Opponents | 32 | 20 | 144 | 4.5 | 15 | 0 |
| KICKOFF RETUI | RNS | No | Yds | Avg | Lg | TD |
| P. Jones | | 43 | 1127 | 26.2 | 85 | 0 |
| Roby | | 22 | 495 | 22.5 | 59 | 0 |
| Payton | | 2 | 24 | 12.0 | 24 | 0 |
| Thurman TM | | 2 | 42 | 21.0 | 25 | 0 |

| Fleming | 1 | 9 | 9.0 | 9 | 0 |
|------------------------|-----------------|--------------------|------------------|------------------|-----------------------|
| Titans | 70 | 1697 | 24.2 | 85 | 0 |
| Opponents | 57 | 1290 | 22.6 | 50 | 0 |
| | | | | | |
| FIELD GOALS | 1-19 | 20-29 | 30-39 | 40-49 | 50+ |
| FIELD GOALS Bironas | 1-19 0/0 | 20-29 10/10 | 30-39 6/7 | 40-49 5/7 | 50+ 2/5 |
| | | | | | |

Bironas/Titans: (47N) (39G, 29G, 47G) (41G, 39G) (34G, 38N) (52G, 58N, 49G) (24G, 29G, 47G) (53G) (39G, 24G) (50N) () (35G, 41G, 21G, 22G) (51N, 24G) (46N, 23G, 21G) (38G) (24G) ()

Opponents: (44G, 27G) (30G) (46G) (20G) (32G, 38G, 43G, 47G) (52N, 21G) (33G, 24G) (22G, 32G) (37G, 19G, 39N) (31G) (34N) () (30G, 37B, 31N) (36B) (25G) (46G, 38G)

Vanden Bosch 12.5, LaBoy 6.5, Bulluck 5, Long 3.5, Haynesworth 3, Starks 3, Sirmon 2.5, Odom 2, Schobel 1, Thompson 1, Clauss 0.5, Waddell 0.5 Titans 41, Opponents 31

TACKLES (Solo-Assists-Total)
Bulluck (106-44-150), Vanden Bosch (55-45-100), Sirmon (56-33-89), Kassell (56-33-89), Haynesworth (52-33-85), T. Williams

(65-18-83), Thompson (63-15-78), Starks (40-38-78), LaBoy (36-28-64), P. Jones (43-10-53), Woolfolk (42-10-52), Odom (28-22-50), Long (30-19-49), Hill (40-6-46), Clauss (13-17-30), Boiman (13-15-28), Waddell (13-4-17), Reynolds (9-5-14), Schobel (7-4-11), Beckham (9-1-10), Sandy (1-1-2), Spencer (1-0-1), Nickey (1-0-1), Gardner (0-0-0), Fuller (0-0-0) Team Totals: 779-401-1180

USUAL STARTING LINEUP

OFFENSE

Drew Bennett (83) WR Brad Hopkins (72) LG Zach Piller (69) Justin Hartwig (77) Benji Olson (75) С RG RT Michael Roos (71) Erron Kinney (88) TE WR Brandon Jones (81) Troy Fleming (44)/Ben Troupe (84) Steve McNair (9) FB/TE

QB

Chris Brown (29)

DEFENSE

LE

Kyle Vanden Bosch (93)

LT Randy Starks (90) RT Albert Haynesworth (92) RE Antwan Odom (98) LLB Peter Sirmon (59) MLB Brad Kassell (55) RLB Keith Bulluck (53) LCB Reynaldo Hill (21) RCB Pacman Jones (32) SS Tank Williams (25) FS Lamont Thompson (28)

SPECIALISTS

Rob Bironas (2) Craig Hentrich (15)

Pro Bowl

All-Pro

GM: Floyd Reese; Head Coach: Jeff Fisher Asst. Coaches: Norm Chow (off. coord.), Jim Schwartz (def. coord.), George Henshaw (asst. head coach/ off.), Dave McGinnis (LB), Chuck Cecil (S/nickel), Marty Galbraith (ST asst.), Ned James (off. asst.), Craig Johnson (QB), Alan Lowry (ST), Mike Munchak (OL), Ray Sherman (WR), Sherman Smith (RB), Jim Washburn (DL), Steve Watterson (strength and conditioning), Everett Withers (DB)

| AMERICAN FOOT | | ONFERE | NCE 51 | |
|----------------------------------|----|--------|--------|------|
| AFC EAST | W | L | T | Pct |
| New England | 10 | 6 | 0 | .625 |
| Miami | 9 | 7 | 0 | .562 |
| Buffalo | 5 | 11 | 0 | .312 |
| N.Y. Jets | 4 | 12 | 0 | .250 |
| AFC NORTH | W | L | Т | Pct |
| Cincinnati | 11 | 5 | 0 | .688 |
| * Pittsburgh | 11 | 5 | 0 | .688 |
| Baltimore | 6 | 10 | 0 | .375 |
| Cleveland | 6 | 10 | 0 | .375 |
| AFC SOUTH | W | L | Т | Pct |
| Indianapolis | 14 | 2 | 0 | .875 |
| Jacksonville | 12 | 4 | 0 | .750 |
| Tennessee | 4 | 12 | 0 | .250 |
| Houston | 2 | 14 | 0 | .125 |
| AFC WEST | W | L | Т | Pct |
| Denver | 13 | 3 | 0 | .812 |
| Kansas City | 10 | 6 | 0 | .625 |
| San Diego | 9 | 7 | 0 | .562 |
| Oakland | 4 | 12 | 0 | .250 |
| | | | | |

| NATIONAL FOOT | BALL | UNFERE | NCE 31 | ANDINGS |
|----------------------------------|------|--------|--------|---------|
| NFC EAST | W | L | Т | Pct |
| N.Y. Giants | 11 | 5 | 0 | .688 |
| * Washington | 10 | 6 | 0 | .625 |
| Dallas | 9 | 7 | 0 | .562 |
| Philadelphia | 6 | 10 | 0 | .375 |
| NFC NORTH | W | L | Т | Pct |
| Chicago | 11 | 5 | 0 | .688 |
| Minnesota | 9 | 7 | 0 | .562 |
| Detroit | 5 | 11 | 0 | .312 |
| Green Bay | 4 | 12 | 0 | .250 |
| NFC SOUTH | W | L | Т | Pct |
| Tampa Bay | 11 | 5 | 0 | .688 |
| * Carolina | 11 | 5 | 0 | .688 |
| Atlanta | 8 | 8 | 0 | .500 |
| New Orleans | 3 | 13 | 0 | .188 |
| NFC WEST | W | L | Т | Pct |
| Seattle | 13 | 3 | 0 | .812 |
| St. Louis | 6 | 10 | 0 | .375 |
| Arizona | 5 | 11 | 0 | .312 |
| San Francisco | 4 | 12 | 0 | .250 |
| | | | | |

* Wild Card for Playoffs

2004 SEASON (5-11 REGULAR SEASON, 0-0 PLAYOFFS) · 4TH PLACE AFC SOUTH

| 37 32 32 |
|----------------|
| 32 |
| |
| 32 |
| 22 |
| 06 |
| 20 |
| 32 |
| 80 |
| 32 |
| |
| 32 |
| 03 |
| 21 |
| 78 |
| 32 |
| 99 |
| 09 |
| 09 |
| |
| |

| | TITANS | OPP |
|--------------------|---------|---------|
| Total First Downs | 308 | 318 |
| Rushing | 85 | 99 |
| Passing | 200 | 189 |
| Penalty | 23 | 30 |
| 3rd Down: Made/Att | 74/217 | 62/186 |
| 3rd Down Pct. | 34.1 | 33.3 |
| 4th Down: Made/Att | 12/27 | 9/12 |
| 4th Down Pct. | 44.4 | 75.0 |
| Possession Avg. | 31:40 | 28:20 |
| Total Net Yards | 5487 | 5724 |
| Avg. Per Game | 342.9 | 357.8 |
| Total Plays | 1053 | 977 |
| Avg. Per Play | 5.2 | 5.9 |
| Net Yards Rushing | 1871 | 1917 |
| Avg. Per Game | 116.9 | 119.8 |
| Total Rushes | 420 | 421 |
| Avg. Per Play | 4.5 | 4.6 |
| Net Yards Passing | 3616 | 3807 |
| Avg. Per Game | 226.0 | 237.9 |
| Sacked/Yards Lost | 44/317 | 32/220 |
| Gross Yards | 3933 | 4027 |
| Att./Comp. | 589/356 | 524/333 |
| Completion Pct. | 60.4 | 63.5 |
| Had Intercepted | 19 | 18 |
| Punts/Average | 79/42.9 | 74/43.6 |
| Net Punting Avg. | 79/38.2 | 74/38.8 |
| Penalties/Yards | 110/923 | 95/774 |
| Fumbles/Ball Lost | 33/12 | 22/12 |
| Touchdowns | 41 | 52 |
| Rushing | 12 | 18 |
| Passing | 27 | 29 |
| Returns | 2 | 5 |
| | | |

| BY PERIODS | | 1 | 2 | | | 4 O | Т | PTS |
|------------|----|-----|-----|----|-------|-------|---|-----|
| Titans | | 106 | 111 | 4 | 9 7 | | 0 | 344 |
| Opponents | | 76 | 117 | 9 | 9 14 | 5 | 2 | 439 |
| COORING | | ъ., | | ВТ | PAT | | _ | |
| SCORING | TD | RU | PA | RT | | FG | S | TP |
| Anderson | 0 | 0 | 0 | 0 | 37/37 | 17/22 | 0 | 88 |
| Bennett | 11 | 0 | 11 | 0 | | | 0 | 66 |
| Mason | 7 | 0 | 7 | 0 | | | 0 | 42 |
| Brown | 6 | 6 | 0 | 0 | | | 0 | 36 |
| A. Smith | 4 | 4 | 0 | 0 | | | 0 | 24 |
| Kinney | 3 | 0 | 3 | 0 | | | 0 | 18 |
| Fleming | 2 | 0 | 2 | 0 | | | 0 | 12 |
| Meier | 2 | 0 | 2 | 0 | | | 0 | 12 |
| McNair | 1 | 1 | 0 | 0 | | | 0 | 8 |
| Berlin | 1 | 0 | 1 | 0 | | | 0 | 6 |
| Bulluck | 1 | 0 | 0 | 1 | | | 0 | 6 |
| Thompson | 1 | 0 | 0 | 1 | | | 0 | 6 |
| Troupe | 1 | 0 | 1 | 0 | | | 0 | 6 |
| Volek | 1 | 1 | 0 | 0 | | | 0 | 6 |
| Elling TM | 0 | 0 | 0 | 0 | 2/2 | 1/2 | 0 | 5 |
| Hentrich | 0 | 0 | 0 | 0 | 0/0 | 1/3 | 0 | 3 |
| Titans | 41 | 12 | 27 | 2 | 39/39 | 19/27 | 0 | 344 |
| Opponents | 52 | 18 | 29 | 5 | 50/50 | 23/28 | 3 | 439 |

2-Pt Conversions: McNair, Titans 1-2, Opponents 1-2

| RUSHING | No | Yds | Avg | Lg | TD |
|----------|-----|------|------|----|----|
| Brown | 220 | 1067 | 4.9 | 52 | 6 |
| A. Smith | 137 | 509 | 3.7 | 43 | 4 |
| McNair | 23 | 128 | 5.6 | 23 | 1 |
| Holcombe | 17 | 62 | 3.6 | 20 | 0 |
| Volek | 11 | 50 | 4.5 | 14 | 1 |
| Fleming | 7 | 40 | 5.7 | 13 | 0 |
| Bennett | 1 | 12 | 12.0 | 12 | 0 |
| Hentrich | 1 | 8 | 8.0 | 8 | 0 |

| Johnson | | | 2 | -2 | -1.0 | -1 | 0 |
|--|-----------------------------------|---|--|---|--|--|--|
| Mason | | | 1 | -3 | -3.0 | -3 | 0 |
| Titans | | | 420 | 1871 | 4.5 | 52 | 12 |
| Opponents | | | 421 | 1917 | 4.6 | 55 | 18 |
| RECEIVING | | | No | Yds | Avg | Lg | TD |
| Mason | | | 96 | 1168 | 12.2 | 37t | 7 |
| Bennett | | | 80 | 1247 | 15.6 | 48t | 11 |
| Troupe | | | 33 | 329 | 10.0 | 33 | 1 |
| Kinney | | | 25 | 193 | 7.7 | 21 | 3 |
| Meier | | | 25 | 127 | 5.1 | 29 | 2 |
| A. Smith | | | 22 | 169 | 7.7 | 31 | 0 |
| Berlin | | | 20 | 278 | 13.9 | 31 | 1 |
| Brown | | | 20 | 147 | 7.4 | 21 | Ö |
| Fleming | | | 19 | 164 | 8.6 | 37 | 2 |
| Holcombe | | | 11 | 60 | 5.5 | 9 | 0 |
| McAddley | | | 2 | 38 | 19.0 | 36 | 0 |
| Calico | | | 2 | 13 | 6.5 | 9 | 0 |
| Volek | | | 1 | 0 | 0.0 | 0 | 0 |
| Titans | | | 356 | 3933 | 11.0 | 48t | 27 |
| Opponents | | | 333 | 4027 | 12.1 | 62 | 29 |
| | | | | | | | |
| INTERCEPTION | ONS | | No | Yds | Avg | Lg | TD |
| Dyson | | | 6 | 135 | 22.5 | 44 | 0 |
| Thompson | | | 4 | 77 | 19.3 | 37t | 1 |
| Bulluck | | | 2 | 25 | 12.5 | 25 | 0 |
| Woolfolk | | | 1 | 25 | 25.0 | 25 | 0 |
| Tank Williams | | | 1 | 13 | 13.0 | 13 | 0 |
| McGarrahan | | | 1 | 11 | 11.0 | 11 | 0 |
| Rolle | | | 1 | 0 | 0.0 | 0 | 0 |
| Waddell | | | 1 | 0 | 0.0 | 0 | 0 |
| Gardner | | | 11 | -1 | -1.0 | -1 | 0 |
| Titans | | | 18 | 285 | 15.8 | 44 | 1 |
| Opponents | | | 19 | 306 | 161 | 51t | 2 |
| Opponents | | | 19 | 300 | 16.1 | 311 | 2 |
| PUNTING | No | Yds | Avg | Net | | | Lg B |
| | No 73 | Yds 3117 | | Net | тв | | |
| PUNTING | | | Avg | Net 38.0 40.2 | * TB 8 1 | In 20 1 | Lg B |
| PUNTING Hentrich | 73 | 3117 | 42.7 45.3 42.9 | Net 38.0 40.2 38.2 | * TB 8 1 9 | 20 1 21 | Lg B 64 0 58 0 64 0 |
| PUNTING Hentrich Elling TM | 73 6 | 3117 272 | 42.7 45.3 | Net 38.0 40.2 38.2 | ** TB 8 1 9 | In 20 1 | Lg B 64 0 58 0 |
| PUNTING Hentrich Elling TM Titans | 73 6 79 74 | 3117 272 3389 | 42.7 45.3 42.9 | Net 38.0 40.2 38.2 | 8 1 9 9 | 20 1 21 24 | Lg B 64 0 58 0 64 0 |
| PUNTING Hentrich Elling TM Titans Opponents | 73 6 79 74 | 3117 272 3389 3223 | 42.7 45.3 42.9 43.6 | Net 38.0 40.2 38.2 38.8 | * TB 8 1 9 | 20 1 21 | Lg B 64 0 58 0 64 0 66 0 |
| PUNTING Hentrich Elling TM Titans Opponents PUNT RETUR Mason | 73 6 79 74 | 3117 272 3389 3223 | 42.7 45.3 42.9 43.6 | Net 38.0 40.2 38.2 38.8 Yds | 8 1 9 9 Avg | In 20 1 21 24 | Lg B 64 0 58 0 64 0 66 0 |
| PUNTING Hentrich Elling TM Titans Opponents PUNT RETUR | 73 6 79 74 | 3117 272 3389 3223 No 24 | 42.7 45.3 42.9 43.6 FC | Net 7 38.0 8 40.2 9 38.2 9 38.8 93 | 8 1 9 9 Avg 3.9 | 20 1 21 24 Lg | Lg B 64 0 58 0 64 0 66 0 |
| PUNTING Hentrich Elling TM Titans Opponents PUNT RETUR Mason Waddell | 73 6 79 74 | 3117 272 3389 3223 No 24 9 | 42.7 45.3 42.9 43.6 FC | Net 7 38.0 8 40.2 9 38.2 93 54 | 8 1 9 9 Avg 3.9 6.0 | 20 1 21 24 Lg 13 18 | Lg B 64 0 58 0 64 0 66 0 |
| PUNTING Hentrich Elling TM Titans Opponents PUNT RETUR Mason Waddell Berlin | 73 6 79 74 | 3117 272 3389 3223 No 24 9 7 | 42.9 43.6 FC 12 3 | Net 7 38.0 8 40.2 9 38.2 93 54 26 | 8 1 9 9 9 Avg 3.9 6.0 3.7 | 20 1 21 24 Lg 13 18 13 | Lg B 64 0 58 0 64 0 66 0 |
| PUNTING Hentrich Elling TM Titans Opponents PUNT RETUR Mason Waddell Berlin Titans Opponents | 73 6 79 74 | 3117 272 3389 3223 No 24 9 7 40 31 | 42.7 45.3 42.9 43.6 FC 12 3 1 16 26 | Net 7 38.0 3 40.2 3 38.8 Yds 93 54 26 173 195 | 8 1 9 9 4 4 3 6 . 3 6 . 3 | 20 1 21 24 Lg 13 18 13 20 75t | Lg B 64 0 58 0 64 0 66 0 TD 0 0 |
| PUNTING Hentrich Elling TM Titans Opponents PUNT RETUR Mason Waddell Berlin Titans Opponents KICKOFF RE | 73 6 79 74 | 3117 272 3389 3223 No 24 9 7 40 31 | 42.7 45.3 42.9 43.6 FC 12 3 1 | Net 38.0 38.0 38.2 38.8 93 54 26 173 195 | 8 1 9 9 Avg 3.9 6.0 3.7 4.3 6.3 | 20 1 21 24 Lg 13 18 13 20 75t | Lg B 64 0 58 0 64 0 66 0 TD 0 0 0 |
| PUNTING Hentrich Elling TM Titans Opponents PUNT RETUF Mason Waddell Berlin Titans Opponents KICKOFF RE McAddley | 73 6 79 74 | 3117 272 3389 3223 No 24 9 7 40 31 | 42.7 45.3 42.9 43.6 12 3 1 16 26 No 38 | Net 38.0 38.0 38.2 38.8 93 54 26 173 195 Yds 849 | 8 1 9 9 Avg 3.9 6.0 3.7 4.3 6.3 Avg 22.3 | 20 1 21 24 Lg 13 18 13 20 75t Lg | Lg B 64 0 58 0 64 0 66 0 TD 0 0 0 1 |
| PUNTING Hentrich Elling TM Titans Opponents Mason Waddell Berlin Titans Opponents KICKOFF RE MAAddley Fleming | 73 6 79 74 | 3117 272 3389 3223 No 24 9 7 40 31 | 42.7 45.3 42.9 43.6 FC 12 3 1 16 26 No 38 18 | Net 38.0 38.0 38.2 38.8 Yds 93 54 26 173 195 Yds 849 316 | 8 1 9 9 Avg 3.9 6.0 3.7 4.3 6.3 Avg 22.3 17.6 | Lg 20 1 24 Lg 13 18 13 20 75t Lg 45 30 | Lg B 64 0 58 0 64 0 0 66 0 TD 0 0 0 1 TD |
| PUNTING Hentrich Elling TM Titans Opponents PUNT RETUR Mason Waddell Berlin Titans Opponents KICKOFF RE McAddley Fleming Waddell | 73 6 79 74 | 3117 272 3389 3223 No 24 9 7 40 31 | 42.7 45.3 42.9 43.6 12 3 1 16 26 No 38 18 17 | 7 38.0 3 40.2 3 38.2 3 38.8 93 54 26 173 195 Yds 849 316 342 | 8 1 9 9 Avg 3.9 6.0 3.7 4.3 6.3 Avg 22.3 17.6 20.1 | Lg 20 1 24 Lg 13 18 13 20 75t Lg 45 30 33 | Lg B 64 0 58 0 64 0 66 0 TD 0 0 0 1 TD |
| PUNTING Hentrich Elling TM Titans Opponents PUNT RETUR Mason Waddell Berlin Titans Opponents KICKOFF RE McAddley Fleming Waddell Holcombe | 73 6 79 74 | 3117 272 3389 3223 No 24 9 7 40 31 | ## Avg 42.7 ## 45.3 ## | Net 38.0 38.0 38.2 38.8 93 54 26 173 195 Yds 316 342 26 | 8 1 9 9 4vg 3.9 6.0 3.7 4.3 6.3 17.6 20.1 8.7 | In 20 1 21 24 Lg 13 18 13 20 75t Lg 45 30 33 14 | Lg B 64 0 58 0 64 0 66 0 TD 0 0 0 1 TD |
| PUNTING Hentrich Elling TM Titans Opponents Mason Waddell Berlin Titans Opponents KICKOFF RE McAddley Fleming Waddell Holcombe Bennett | 73 6 79 74 | 3117 272 3389 3223 No 24 9 7 40 31 | 42.5 42.5 43.6 12 3 1 16 26 No 38 18 17 3 | Net 38.0 38.2 38.8 38.8 38.8 38.8 38.8 38.8 34.2 36.3 38.8 34.2 36.3 34.2 36.3 36.2 36.3 36.2 36.3 36.2 36.3 3 | 8 1 9 9 4 4 3 6 . 3 6 . 3 17 . 6 . 3 17 . 8 . 0 1 8 . 7 - 8 . 0 1 | ln 20 1 21 24 13 18 13 20 75t Lg 45 30 33 14 -8 | Lg B 64 0 58 0 64 0 66 0 TD 0 0 0 1 TD 0 0 |
| PUNTING Hentrich Elling TM Titans Opponents PUNT RETUR Mason Waddell Berlin Titans Opponents KICKOFF RE McAddley Fleming Waddell Holcombe Bennett Kinney | 73 6 79 74 | 3117 272 3389 3223 No 24 9 7 40 31 | 42.5 42.5 43.6 12 3 1 16 26 No 38 18 17 3 1 | Net 38.0 38.2 38.8 Yds 38.8 Yds 93 54 26 173 195 Yds 849 316 342 26 -8 21 | 8 9 9 3.9 6.0 3.7 4.3 6.3 22.3 17.6 20.1 8.7 -8.0 21.0 | ln 20 1 21 24 Lg 13 3 18 13 20 75t Lg 45 30 33 14 4 8 21 | Lg B 64 0 58 0 64 0 66 0 TD 0 0 0 1 TD |
| PUNTING Hentrich Elling TM Titans Opponents PUNT RETUR Mason Waddell Berlin Titans Opponents KICKOFF RE McAddley Fleming Waddell Holcombe Bennett Kinney Schobel | 73 6 79 74 | 3117 272 3389 3223 No 24 9 7 40 31 | 42.7 45.3 42.9 43.6 FC 12 3 1 16 26 No 38 18 17 3 1 1 | Net 7 38.0 38.2 38.8 93 54 26 173 195 Yds 849 316 342 26 -8 21 12 | 8 1 9 9 6.0 3.7 4.3 6.3 22.3 17.6 20.1 8.7 -8.0 21.0 12.0 | Lg 20 13 18 13 20 75t Lg 45 30 33 144 -8 21 12 | Lg B 64 0 58 0 64 0 66 0 TD 0 0 0 1 TD 0 0 0 0 |
| PUNTING Hentrich Elling TM Titans Opponents PUNT RETUR Mason Waddell Berlin Titans Opponents KICKOFF RE McAddley Fleming Waddell Holcombe Bennett Kinney | 73 6 79 74 | 3117 272 3389 3223 No 24 9 7 40 31 | 42.5 42.5 43.6 12 3 1 16 26 No 38 18 17 3 1 | Net 38.0 38.2 38.8 Yds 38.8 Yds 93 54 26 173 195 Yds 849 316 342 26 -8 21 | 8 9 9 3.9 6.0 3.7 4.3 6.3 22.3 17.6 20.1 8.7 -8.0 21.0 | ln 20 1 21 24 Lg 13 3 18 13 20 75t Lg 45 30 33 14 4 8 21 | Lg B 64 0 58 0 64 0 66 0 TD 0 0 0 1 TD |
| PUNTING Hentrich Elling TM Titans Opponents PUNT RETUR Mason Waddell Berlin Titans Opponents KICKOFF RE McAddley Fleming Waddell Holcombe Bennett Kinney Schobel Titans Opponents | 73 6 79 74 RNS | 3117 272 3389 3223 No 24 9 7 40 31 | Avg. 42.9 42.7 43.6 42.9 43.6 16 26 No 38 18 17 3 3 1 1 1 7 9 | Net 7 38.0 3 40.2 38.8 93 54 26 173 195 Yds 849 316 342 26 -8 21 12 1558 1389 | 8 1 9 9 6.0 3.9 6.3 17.6 22.1 12.0 12.0 12.0 1 | Lg 20 1 3 18 13 20 75t Lg 45 30 33 31 14 4-8 21 12 24 5 35 | Lg B 64 0 58 0 64 0 66 0 TD 0 0 0 1 TD 0 0 0 0 0 0 0 0 0 0 0 0 0 0 0 0 0 0 |
| PUNTING Hentrich Elling TM Titans Opponents PUNT RETUR Mason Waddell Berlin Titans Opponents KICKOFF RE McAddley Fleming Waddell Holcombe Bennett Kinney Schobel Titans Opponents | 73 6 79 74 RNS | 3117 272 3389 3223 No 24 9 7 40 31 | Avg 42.7. 45.3. 43.6 FC 12 3 1 16 26 No 38 18 17 3 1 1 1 79 69 | Net 1 Net 2 | 8 1 9 9 4 8 6.0 3.7 4.3 6.3 17.6 8.7 -8.0 12.0 19.7 20.1 30-39 | In 20 1 21 24 | Lg B 64 0 58 0 64 0 66 0 TD 0 0 0 1 TD 0 0 0 0 0 0 0 0 0 0 0 0 0 0 0 0 0 0 |
| PUNTING Hentrich Elling TM Titans Opponents Mason Waddell Berlin Titans Opponents KICKOFF RE McAddley Fleming Waddell Holcombe Bennett Kinney Schobel Titans Opponents FIELD GOAL Anderson | 73 6 79 74 RNS | 3117 272 3389 3223 No 24 9 7 40 31 | Avg 42.7. 45.3. 42.9. 43.6 11 16 26 No 38 18 17 79 69 1-19 0/0 | Net 1 38.0 38.0 38.2 40.2.2 38.2 38.8 893 54 26 173 195 849 342 26 849 342 26 82 11 12 12 1558 1389 4/5 | TB 8 1 9 9 9 9 4.3 6.3 17.6 6.3 17.6 20.1 8.7 20.1 12.0 21.0 12.0 30-39 4/4 | In 20 1 21 24 24 25 25 26 26 27 27 27 27 27 27 | Lg |
| PUNTING Hentrich Elling TM Titans Opponents PUNT RETUR Mason Waddell Berlin Titans Opponents KICKOFF RE McAddley Fleming Waddell Holcombe Bennett Kinney Schobel Titans Opponents FIELD GOAL Anderson Hentrich | 73 6 79 74 RNS | 3117 272 3389 3223 No 24 9 7 40 31 | Avg. 42.7. 45.3 42.9 43.6 16 26 No 38 18 17 3 1 1 1 79 69 11-19 00/0 0/0 | Net | 7B 8 1 9 9 9 3.9 6.0 3.7 4.3 6.3 Avg 22.3 17.6 20.1 8.7 7-8.0 21.0 12.0 19.7 19.7 4/4 0/0 0/0 0/0 0/0 0/0 0/0 0/0 19.0 19.0 19.0 19.0 19.0 19.0 19.0 19. | In 20 1 21 24 24 25 26 27 27 27 27 27 27 27 | Lg B 64 0 58 0 64 0 66 0 TD 0 0 0 1 TD 0 0 0 0 0 0 0 0 0 0 0 0 0 0 0 0 0 0 |
| PUNTING Hentrich Elling TM Titans Opponents Mason Waddell Berlin Titans Opponents KICKOFF RE McAddley Fleming Waddell Holcombe Bennett Kinney Schobel Titans Opponents FIELD GOAL Anderson | 73 6 79 74 RNS | 3117 272 3389 3223 No 24 9 7 40 31 | Avg 42.7. 45.3. 42.9. 43.6 11 16 26 No 38 18 17 79 69 1-19 0/0 | Net 1 38.0 38.0 38.2 40.2.2 38.2 38.8 893 54 26 173 195 849 342 26 849 342 26 82 11 12 12 1558 1389 4/5 | TB 8 1 9 9 9 9 4.3 6.3 17.6 6.3 17.6 20.1 8.7 20.1 12.0 21.0 12.0 30-39 4/4 | Lg 20 1 21 24 24 13 30 33 31 44 40 49 9/12 | Lg B 64 0 58 0 64 0 66 0 TD 0 0 0 1 TD 0 0 0 0 0 0 0 0 0 0 0 0 0 0 0 0 0 0 |

Anderson: () (39G) (26G, 40G) (24G) (36G, 38G, 42B) (40G) (40G) (23G, 45G) (33G) (41G) () (45G, 43B) (50N, 27G) (41N) (44G, 43G) (40G, 27B)

0/0 12/12

5/7

3/3

Hentrich: ()()()()()()()()(58N, 52B)()()()()()(50G)() Team: (33N, 22G) (39G) (26G, 40G) (24G) (36G, 38G, 42B) (40G) (40G) (23G, 45G) (58N, 33G, 52B) (41G) () (45G, 43B) (50N, 27G) (41N) (44G, 43G, 50G) (40G, 27B)

Opponents: (46N) (28G) () (31G) (39G, 53G) (21G, 50G) (29G, 29G) (28G, 50G) (39N, 29G) (35G, 48G, 44N) (29G, 41B) (47G, 20G, 37G) () (42G) (22G, 34N, 22G, 30G) (26G, 26G)

Opponents

Carter 6.0, Bulluck 5.0, Long 5.0, Starks 4.5, LaBoy 3.5, Hall 2.5, Odom 2.0, Haynesworth 1.0, Williams 1.0, Schulters 1.0,

Titans 32.0, Opponents 44.0

TACKLES (Solo-Assists-Total)
Bulluck (108-63-171), Kassell (83-45-128), Carter (40-42-82),
Hall (42-30-72), Thompson (56-7-63), Haynesworth (39-23-62), Starks (28-25-53), Williams (42-10-52), Long (31-17-48), Odom (21-22-43), Dyson (34-6-40), Woolfolk (35-5-40), LaBoy (18-16-34), Nickey (28-6-34), Waddell (29-2-31), McGarrahan

| PASSING | Att | Cmp | Pct | Yards | Yds/Att | TD | Int | Lg | Sk/Yds | Rating |
|-----------|-----|-----|-------|-------|---------|----|-----|-----|--------|--------|
| Volek | 357 | 218 | 61.1 | 2486 | 6.96 | 18 | 10 | 48t | 30/216 | 87.1 |
| McNair | 215 | 129 | 60.0 | 1343 | 6.25 | 8 | 9 | 37t | 13/95 | 73.1 |
| Johnson | 12 | 6 | 50.0 | 68 | 5.67 | 0 | 0 | 33 | 1/6 | 67.4 |
| Hentrich | 4 | 2 | 50.0 | 10 | 2.50 | 0 | 0 | 6 | 0/0 | 56.3 |
| Bennett | 1 | 1 | 100.0 | 26 | 26.00 | 1 | 0 | 26t | 0/0 | 158.3 |
| Titans | 589 | 356 | 60.4 | 3933 | 6.68 | 27 | 19 | 48t | 44/317 | 82.1 |
| Opponents | 524 | 333 | 63.5 | 4027 | 7.69 | 29 | 18 | 62 | 32/220 | 91.2 |

(26-3-29), Rolle (24-2-26), Ena (15-10-25), Boiman (7-17-24), Clauss (9-8-17), Schobel (10-5-15), Calmus (11-4-15), Schulters (12-0-12), Gardner (9-1-10), Thomas (5-2-7), Reynolds (4-1-5), Beckham (5-0-5), Amato (3-1-4) Team Totals: 774-373-1,147

USUAL STARTING LINEUP

| OFFEN | SE . |
|-------|----------------------------------|
| WR | Derrick Mason (85) |
| LT | Brad Hopkins (72) |
| LG | Jacob Bell (60) |
| С | Justin Hartwig (77) |
| RG | Benji Olson (75) |
| RT | Fred Miller (71) |
| TE | Erron Kinney (88) |
| WR | Drew Bennett (83) |
| FB | Robert Holcombe (35) |
| QB | Steve McNair (9)/Billy Volek (7) |
| D.D. | OI : D (00) |

DEFENSE

RB

Antwan Odom (98) LE Kevin Carter (93) LT Albert Haynesworth (92) Carlos Hall (97) RT RE Rocky Boiman (50) Brad Kassell (55) Keith Bulluck (53) MLB RLB LCB Andre Dyson (22) RCB Samari Rolle (21) SS Tank Williams (25) FS Lamont Thompson (28)

Chris Brown (29)

SPECIALISTS

Gary Anderson (1) Craig Hentrich (15)

Pro Bowl All-Pro

GM: Floyd Reese; Head Coach: Jeff Fisher Asst. Coaches: Mike Heimerdinger (off. coord.), Jim Schwartz (def. coord.), George Henshaw (asst. head coach/off.), Dave McGinnis (LB), Chuck Cecil (S/Nickel), Ned James (off. asst.), Craig Johnson (QB), Alan Lowry (ST), Mike Munchak (OL), Sherman Smith (RB), Steve Walters (WR), Jim Washburn (DL), Steve Watterson (strength & rehab.), Everett Withers (DB)

.875

.625

562

.250

Pct

938

.562

.500

250

Pct

562

.438

.312

Pct

.812

.625

.438

.312

AMERICAN FOOTBALL CONFERENCE STANDINGS
AFC EAST W L T Pct New England 14 0 N.Y. Jets 10 Buffalo 9 0 Miami 12 0 AFC NORTH Pittsburgh 15 0 Baltimore 9 0 Cincinnati Cleveland 12 0 AFC SOUTH W Indianapolis .lacksonville 9 0 Houston 0 AFC WEST W San Diego 13 Denver 10 Kansas City 0 Oakland NATIONAL FOOTBALL CONFERENCE STANDINGS

| NFC EAST | W | L | Т | Pct |
|---|------------------------------------|-------------------------------|------------------------------|--|
| Philadelphia | 13 | 3 | 0 | .812 |
| N.Y. Giants | 6 | 10 | 0 | .375 |
| Dallas | 6 | 10 | 0 | .375 |
| Washington | 6 | 10 | 0 | .375 |
| NFC NORTH | W | L | Т | Pct |
| Green Bay | 10 | 6 | 0 | .625 |
| * Minnesota | 8 | 8 | 0 | .500 |
| Detroit | 6 | 10 | 0 | .375 |
| Chicago | 5 | 11 | 0 | .312 |
| | | | | |
| NFC SOUTH | W | L | Т | Pct |
| | W 11 | L 5 | T 0 | Pct .688 |
| NFC SOUTH | | L 5 8 | - | |
| NFC SOUTH Atlanta | 11 | | Ō | .688 |
| NFC SOUTH Atlanta New Orleans | 11 | 8 | 0 | .688 .500 |
| NFC SOUTH Atlanta New Orleans Carolina | 11 8 7 | 8 | 0 0 0 | .688 .500 .438 |
| NFC SOUTH Atlanta New Orleans Carolina Tampa Bay | 11 8 7 5 | 8 | 0 0 0 0 | .688 .500 .438 .312 |
| NFC SOUTH Atlanta New Orleans Carolina Tampa Bay NFC WEST | 11 8 7 5 W | 8 9 11 L | 0 0 0 0 T | .688 .500 .438 .312 Pct |
| NFC SOUTH Atlanta New Orleans Carolina Tampa Bay NFC WEST Seattle | 11 8 7 5 W 9 | 8 9 11 L 7 | 0 0 0 0 T | .688 .500 .438 .312 Pct .562 |

^{*} Wild Card for Playoffs

2003 SEASON (12-4 REGULAR SEASON, 1-1 PLAYOFFS) · 2ND PLACE AFC SOUTH

| DATE | OPPONENT | SCORE | W/L | ATT |
|------------|-----------------|-------|-----|--------|
| Sep. 7 | OAKLAND | 25-20 | W | 68,809 |
| Sep.14 | at Indianapolis | 7-33 | L | 59,999 |
| Sep. 21 | NEW ORLEANS | 27-12 | W | 68,809 |
| Sep. 28 | at Pittsburgh | 30-13 | W | 63,244 |
| Oct. 5 | at New England | 30-38 | L | 68,436 |
| Oct. 12 | HOUSTON | 38-17 | W | 68,809 |
| Oct. 19 | at Carolina | 37-17 | W | 72,851 |
| Oct. 26 | at Jacksonville | 30-17 | W | 55,918 |
| Nov. 2 | BYE | | | |
| Nov. 9 | MIAMI | 31-7 | W | 68.809 |
| Nov. 16 | JACKSONVILLE | 10-3 | W | 68,809 |
| Nov. 23 | at Atlanta | 38-31 | W | 70,891 |
| Dec.1 | at NY Jets | 17-24 | L | 77,710 |
| Dec. 7 | INDIANAPOLIS | 27-29 | L | 68,809 |
| Dec. 14 | BUFFALO | 28-26 | W | 68,809 |
| Dec. 21 | at Houston | 27-24 | W | 70,758 |
| Dec. 28 | TAMPA BAY | 33-13 | W | 68,809 |
| Jan. 3 | at Baltimore | 20-17 | W | 69,452 |
| Jan. 10 | at New England | 14-17 | L | 68,436 |
| * Overtime | - | | | |

| | TITANS | OPP |
|--------------------|---------|---------|
| Total First Downs | 310 | 275 |
| Rushing | 84 | 79 |
| Passing | 211 | 167 |
| Penalty | 15 | 29 |
| 3rd Down: Made/Att | 86/211 | 51/184 |
| 3rd Down Pct. | 40.8 | 27.7 |
| 4th Down: Made/Att | 6/14 | 11/18 |
| 4th Down Pct. | 42.9 | 61.1 |
| Possession Avg. | 32:52 | 27:08 |
| Total Net Yards | 5501 | 4901 |
| Avg. Per Game | 343.8 | 306.3 |
| Total Plays | 1013 | 926 |
| Avg. Per Play | 5.4 | 5.3 |
| Net Yards Rushing | 1623 | 1295 |
| Avg. Per Game | 101.4 | 80.9 |
| Total Rushes | 486 | 342 |
| Avg. Per Play | 3.3 | 3.8 |
| Net Yards Passing | 3878 | 3606 |
| Avg. Per Game | 242.4 | 225.4 |
| Sacked/Yards Lost | 25/153 | 38/223 |
| Gross Yards | 4031 | 3829 |
| Att./Comp. | 502/315 | 546/332 |
| Completion Pct. | 62.7 | 60.8 |
| Had Intercepted | 9 | 21 |
| Punts/Average | 71/43.9 | 78/42.2 |
| Net Punting Avg. | 71/37.8 | 78/35.9 |
| Penalties/Yards | 110/887 | 96/793 |
| Fumbles/Ball Lost | 24/12 | 21/13 |
| Touchdowns | 48 | 35 |
| Rushing | 11 | 10 |
| Passing | 30 | 20 |
| Returns | 7 | 5 |
| | | |

| BY PERIODS | | _ 1 | 2 | | 3 | <u> 4 </u> | T | PTS |
|------------|----|-----|-----|----|-------|--|---|-----|
| Titans | | 103 | 120 | 8 | 2 13 | 0 | 0 | 435 |
| Opponents | | 52 | 75 | 7 | 5 12 | 2 | 0 | 324 |
| •• | | | | | | | | |
| SCORING | TD | RU | PA | RT | PAT | FG | S | TP |
| Anderson | 0 | 0 | 0 | 0 | 42/42 | 27/31 | 0 | 123 |
| Mason | 8 | 0 | 8 | 0 | | | 0 | 48 |
| McCareins | 8 | 0 | 7 | 1 | | | 0 | 48 |
| George | 5 | 5 | 0 | 0 | | | 0 | 30 |
| Calico | 4 | 0 | 4 | 0 | | | 0 | 26 |
| McNair | 4 | 4 | 0 | 0 | | | 0 | 26 |
| Bennett | 4 | 0 | 4 | 0 | | | 0 | 24 |
| Kinney | 4 | 0 | 3 | 1 | | | 0 | 24 |
| Holcombe | 2 | 1 | 1 | 0 | | | 0 | 14 |
| Hentrich | 0 | 0 | 0 | 0 | 1/1 | 4/5 | 0 | 13 |
| Dyson | 2 | 0 | 0 | 2 | | | 0 | 12 |
| Wycheck | 2 | 0 | 2 | 0 | | | 0 | 12 |
| Boiman | 1 | 0 | 0 | 1 | | | 1 | 8 |
| Berlin | 1 | 0 | 1 | 0 | | | 0 | 6 |
| Bulluck | 1 | 0 | 0 | 1 | | | 0 | 6 |
| Rolle | 1 | 0 | 0 | 1 | | | 0 | 6 |
| Volek | 1 | 1 | 0 | 0 | | | 0 | 6 |
| Nedney | 0 | 0 | 0 | 0 | 0/1 | 1/1 | 0 | 3 |
| Titans | 48 | 11 | 30 | 7 | 43/44 | 32/37 | 1 | 435 |
| Opponents | 35 | 10 | 20 | 5 | 34/34 | 26/30 | 0 | 324 |

2-Pt Conversions: Calico, McNair, Holcombe, Titans 3-4, Opponents 0-1

| RUSHING | No | Yds | Avg | Lg | TD |
|----------|-----|------|-----|----|----|
| George | 312 | 1031 | 3.3 | 27 | 5 |
| Brown | 56 | 221 | 3.9 | 28 | 0 |
| Holcombe | 63 | 201 | 3.2 | 21 | 1 |
| McNair | 38 | 138 | 3.6 | 23 | 4 |

| 112-4 KEUL | LAI | 7 2E | H2UI | I, I ⁻ I | PLAY | (0112 |] • 21 |
|---------------|-------|---------|------|---------------------|------|-------|--------|
| MacCanada | | | | 40 | 40.0 | 40 | |
| McCareins | | | 1 | 13 | 13.0 | 13 | 0 |
| Mason | | | 3 | 11 | 3.7 | 7 | 0 |
| Calico | | | 1 | 5 | 5.0 | 5 | 0 |
| Volek | | | 11 | 4 | 0.4 | 5 | 1 |
| O'Donnell | | | 1 | -1 | -1.0 | -1 | 0 |
| Titans | | | 486 | 1623 | 3.3 | 28 | 11 |
| Opponents | | | 342 | 1295 | 3.8 | 42 | 10 |
| RECEIVING | | | No | Yds | Avg | Lg | TD |
| Mason | | | 95 | 1303 | 13.7 | 50t | 8 |
| McCareins | | | 47 | 813 | 17.3 | 73 | 7 |
| Kinney | | | 41 | 381 | 9.3 | 28 | 3 |
| Bennett | | | 32 | 504 | 15.8 | 48 | 4 |
| George | | | 22 | 163 | 7.4 | 22 | 0 |
| Holcombe | | | 19 | 121 | 6.4 | 11 | 1 |
| Calico | | | 18 | 297 | 16.5 | 45 | 4 |
| Wycheck | | | 17 | 165 | 9.7 | 25 | 2 |
| Meier | | | 13 | 159 | 12.2 | 27 | 0 |
| Brown | | | 8 | 61 | 7.6 | 11 | 0 |
| Berlin | | | 1 | 50 | 50.0 | 50t | 1 |
| McGarrahan | | | 1 | 10 | 10.0 | 10 | 0 |
| McNair | | | 11 | 4 | 4.0 | 4 | 0 |
| Titans | | | | 4031 | 12.8 | 73 | 30 |
| Opponents | | | 332 | 3829 | 11.5 | 86t | 20 |
| INTERCEPTIO | NS | | No | Yds | Avg | Lq | TD |
| Rolle | | | 6 | 141 | 23.5 | 52 | 0 |
| Dyson | | | 4 | 62 | 15.5 | 51t | 2 |
| Boiman | | | 2 | 70 | 35.0 | 60t | 1 |
| Calmus | | | 2 | 26 | 13.0 | 15 | 0 |
| Bulluck | | | 2 | 9 | 4.5 | 9 | 0 |
| Tank Williams | | | 2 | Ö | 0.0 | Õ | Ō |
| Woolfolk | | | 1 | 4 | 4.0 | 4 | 0 |
| Beckham | | | 1 | 0 | 0.0 | 0 | 0 |
| Kearse | | | 1 | Ö | 0.0 | Ö | Ō |
| Titans | | | 21 | 312 | 14.9 | 60t | 3 |
| Opponents | | | 9 | 264 | 29.3 | 95t | 3 |
| PUNTING | No | Yds | Avg | Net | ТВ | In L | g B |
| Hentrich | 71 | 3117 | 43.9 | 37.8 | 8 | | 8 0 |
| Titans | 71 | 3117 | 43.9 | | 8 | | 8 0 |
| Opponents | 78 | 3290 | 42.2 | 35.9 | 3 | | 5 0 |
| PUNT RETUR | NIC N | lo | FC | Yds | Avg | Lg | TD |
| McCareins | | 29 | 17 | 330 | 11.4 | 58t | 1 |
| Mason | 4 | 8 | 5 | 99 | 12.4 | 21 | 0 |
| Titans | | 。 37 | 22 | 429 | 11.6 | 58t | 1 |
| Opponents | | 30 | 13 | 276 | 9.2 | 59t | 1 |
| Opponents | • | ,,, | 13 | 210 | 3.2 | 331 | ' |
| KICKOFF RET | URN | S | No | Yds | Avg | Lg | TD |
| Schifino | | | 35 | 703 | 20.1 | 39 | 0 |

| McCareins | 29 | 17 | 330 | 11.4 | 58t | 1 |
|--------------|------|------|-------|-------|-------|-----|
| Mason | 8 | 5 | 99 | 12.4 | 21 | 0 |
| Titans | 37 | 22 | 429 | 11.6 | 58t | 1 |
| Opponents | 30 | 13 | 276 | 9.2 | 59t | 1 |
| | | | | | | |
| KICKOFF RETU | IRNS | No | Yds | Avg | Lg | TD |
| Schifino | | 35 | 703 | 20.1 | 39 | 0 |
| McCareins | | 13 | 256 | 19.7 | 25 | 0 |
| Mason | | 5 | 106 | 21.2 | 34 | 0 |
| Jackson | | 3 | 77 | 25.7 | 31 | 0 |
| Berlin | | 4 | 73 | 18.3 | 25 | 0 |
| Holcombe | | 4 | 38 | 9.5 | 20 | 0 |
| Kinney | | 3 | 37 | 12.3 | 17 | 0 |
| Meier | | 1 | 9 | 9.0 | 9 | 0 |
| Titans | | 68 | 1299 | 19.1 | 39 | 0 |
| Opponents | | 81 | 1521 | 18.8 | 71 | 0 |
| | | | | | | |
| FIELD GOALS | | 1-19 | 20-29 | 30-39 | 40-49 | 50+ |
| Anderson | | 0/0 | 5/5 | 12/12 | 10/14 | 0/0 |
| | | | | | | |

| Nedney | 0/0 | 0/0 | 0/0 | 0/0 | 1/1 |
|----------------------------|-----|-------|-------|-------|-----|
| Titans | 0/0 | 5/5 | 14/14 | 12/16 | 1/2 |
| Opponents | 0/0 | 11/11 | 6/9 | 8/9 | 1/1 |
| Anderson: () () (22G, 43 | | | | | |

0/0

0/0

2/2

2/2

0/1

(33G) (40G, 32G, 34G) (43G, 43G, 33G) (35G) (33G, 48N) (44N, 22G) (35G) (40G, 40G) (29G, 39G, 41N) (41G, 26G) (37G, 33G, 43G, 23G)

Hentrich: (49G, 34G, 33G) () () () (48G) () () () () () (52N) () () () ()

(40G) (27G) (21G, 35G, 36G, 23G, 26G) (27G, 32G) (49G) (27G, 33G)

Hentrich

Kearse 9.5, Carter 5.5, Smith 4.5, Thomas 4.0, Bulluck 3.0, Hall 3.0, Haynesworth 2.5, Boiman 1.5, Calmus 1.0, Long 1.0, McGarrahan 1.0, Schulters 1.0, Tank Williams 0.5, Titans 38.0, Opponents 25.0

TACKLES (Solo-Assists-Total)
Bulluck (110-61-171), Sirmon (76-65-141), Schulters (68-21-89),
Tank Williams (58-23-81), Carter (49-30-79), Smith (36-37-73), Kearse (40-27-67), Hall (42-24-66), Dyson (54-10-64), Calmus (34-27-61), Boiman (26-29-55), Haynesworth (25-24-49), Kassell

| PASSING | Att | Cmp | Pct | Yards | Yds/Att | TD | Int | Lg | Sk/Yds | Rating |
|-----------|-----|-----|-------|-------|---------|----|-----|-----|--------|--------|
| McNair | 400 | 250 | 62.5 | 3215 | 8.04 | 24 | 7 | 73 | 19/108 | 100.4 |
| Volek | 69 | 44 | 63.8 | 545 | 7.90 | 4 | 1 | 50t | 6/45 | 101.4 |
| O'Donnell | 27 | 18 | 66.7 | 232 | 8.59 | 2 | 1 | 34t | 0/0 | 102.7 |
| Hentrich | 5 | 2 | 40.0 | 25 | 5.00 | 0 | 0 | 15 | 0/0 | 56.3 |
| Bennett | 1 | 1 | 100.0 | 14 | 14.00 | 0 | 0 | 14 | 0/0 | 118.8 |
| Titans | 502 | 315 | 62.7 | 4031 | 8.03 | 30 | 9 | 73 | 25/153 | 100.3 |
| Opponents | 546 | 332 | 60.8 | 3829 | 7.01 | 20 | 21 | 86t | 38/223 | 78.2 |

(23-18-41), Rolle (23-6-29), McGarrahan (20-7-27), Thomas (16-11-27), Atkins (11-9-20), Woolfolk (15-4-19), Beckham (16-1-17), Thompson (5-2-7), Echols (3-1-4), Long (2-0-2), Wells (1-0-1),

Kramer (0-0-0), Nickey (0-0-0) Team Totals: 753-437-1,190

USUAL STARTING LINEUP

| OFFENSE | | | | | | | |
|---------|-----------------------|--|--|--|--|--|--|
| WR | Derrick Mason (85) | | | | | | |
| TE | Erron Kinney (88) | | | | | | |
| LT | Brad Hopkins (72) | | | | | | |
| LG | Zach Piller (69) | | | | | | |
| С | Justin Hartwig (77) | | | | | | |
| RG | Benji Olson (75) | | | | | | |
| RT | Fred Miller (71) | | | | | | |
| TE | Frank Wycheck (89) | | | | | | |
| WR | Drew Bennett (83) | | | | | | |
| WR | Justin McCareins (86) | | | | | | |
| QB | Steve McNair (9) | | | | | | |

DEFENSE

| LE | Kevin Carter (93) |
|-----|-------------------------|
| LT | Robaire Smith (98) |
| RT | Albert Haynesworth (92) |
| RE | Jevon Kearse (90) |
| LLB | Peter Sirmon (59) |
| MLB | Rocky Calmus (54) |
| RLB | Keith Bulluck (53) |
| LCB | Andre Dyson (22) |
| RCB | Samari Rolle (21) |
| SS | Tank Williams (25) |
| FS | Lance Schulters (31) |

Eddie George (27)

SPECIALISTS

Gary Anderson (1) Craig Hentrich (15)

NFL Co-MVP: Steve McNair Pro Bowl All-Pro

GM: Floyd Reese; Head Coach: Jeff Fisher Asst. Coaches: Mike Heimerdinger (off. coord.), Jim Schwartz (def. coord.), George Henshaw (asst. head coach/ off.), Gunther Cunningham (asst. head coach defense/LB), Chuck Cecil (def. asst.), Ned James (off. asst.), Craig Johnson (QB), Alan Lowry (ST), Mike Munchak (OL), Sherman Smith (RB), Steve Walters (WR), Jim Washburn (DL), Steve Watterson (strength & rehab.), Everett Withers (DB)

AMERICAN FOOTBALL CONFERENCE STANDINGS

| AMERICAN FOOT | | | | |
|--|--|--|---|---|
| AFC EAST | W | L | Т | Pct |
| New England | 14 | 2 | 0 | .875 |
| Miami | 10 | 6 | 0 | .625 |
| Buffalo | 6 | 10 | 0 | .375 |
| N.Y. Jets | 6 | 10 | 0 | .375 |
| AFC NORTH | W | L | Т | Pct |
| Baltimore | 10 | 6 | 0 | .625 |
| Cincinnati | 8 | 8 | 0 | .500 |
| Pittsburgh | 6 | 10 | 0 | .375 |
| Cleveland | 5 | 11 | 0 | .312 |
| AFC SOUTH | W | L | Т | Pct |
| Indianapolis | 12 | 4 | 0 | .750 |
| * Tennessee | 12 | 4 | 0 | .750 |
| Jacksonville | 5 | 11 | 0 | .312 |
| Houston | 5 | 11 | 0 | .312 |
| AFC WEST | W | L | Т | Pct |
| Kansas City | 13 | 3 | 0 | .812 |
| * Denver | 10 | 6 | 0 | .625 |
| Oakland | 4 | 12 | 0 | .250 |
| San Diego | 4 | 12 | 0 | .250 |
| | | | | |
| | | | | |
| NATIONAL FOOT | BALL C | ONFERE | NCE ST | ANDINGS |
| NATIONAL FOOT NFC EAST | BALL C | ONFERE L | NCE STA | ANDINGS Pct |
| NFC EAST | | | | |
| | W | L | Т | Pct |
| NFC EAST Philadelphia | W 12 | L 4 | T 0 | Pct .750 |
| NFC EAST Philadelphia * Dallas Washington N.Y. Giants | W 12 10 | L 4 6 | T 0 0 | Pct .750 .625 |
| NFC EAST Philadelphia Dallas Washington | W 12 10 5 | L 4 6 11 | T 0 0 0 | Pct .750 .625 .312 |
| NFC EAST Philadelphia * Dallas Washington N.Y. Giants | W 12 10 5 4 | L 4 6 11 | T 0 0 0 | Pct .750 .625 .312 .250 |
| NFC EAST Philadelphia * Dallas Washington N.Y. Giants NFC NORTH | W 12 10 5 4 | L 4 6 11 12 L | T 0 0 0 0 T | Pct .750 .625 .312 .250 Pct |
| NFC EAST Philadelphia Dallas Washington N.Y. Giants NFC NORTH Green Bay | W 12 10 5 4 W 10 | L 4 6 11 12 L 6 | T 0 0 0 0 T 0 | Pct .750 .625 .312 .250 Pct .625 |
| NFC EAST Philadelphia Dallas Vashington N.Y. Giants NFC NORTH Green Bay Minnesota | W 12 10 5 4 W 10 9 | L 4 6 11 12 L 6 7 | T 0 0 0 0 T 0 | Pct .750 .625 .312 .250 Pct .625 .562 |
| NFC EAST Philadelphia Dallas Washington N.Y. Giants NFC NORTH Green Bay Minnesota Chicago | W 12 10 5 4 W 10 9 7 | L 4 6 11 12 L 6 7 | T 0 0 0 0 T 0 0 | Pct .750 .625 .312 .250 Pct .625 .562 .438 |
| NFC EAST Philadelphia Dallas Washington N.Y. Giants NFC NORTH Green Bay Minnesota Chicago Detroit | 12 10 5 4 W 10 9 7 | L 4 6 11 12 L 6 7 9 | T 0 0 0 0 T 0 0 | Pct .750 .625 .312 .250 Pct .625 .562 .438 |
| NFC EAST Philadelphia Dallas Vashington N.Y. Giants NFC NORTH Green Bay Minnesota Chicago Detroit NFC SOUTH | 12 10 5 4 W 10 9 7 5 | L 4 6 11 12 L 6 7 9 11 L | T 0 0 0 T 0 0 T | Pct .750 .625 .312 .250 Pct .625 .562 .438 .312 Pct |
| NFC EAST Philadelphia Dallas Vashington N.Y. Giants NFC NORTH Green Bay Minnesota Chicago Detroit NFC SOUTH Carolina | W 12 10 5 4 W 10 9 7 5 W | L 4 6 11 12 L 6 7 9 11 L | T 0 0 0 0 T 0 0 0 T | Pct .750 .625 .312 .250 Pct .625 .562 .438 .312 Pct .688 |
| NFC EAST Philadelphia Dallas Washington N.Y. Giants NFC NORTH Green Bay Minnesota Chicago Detroit NFC SOUTH Carolina New Orleans | W 12 10 5 4 W 10 9 7 5 W 11 8 | L 4 6 11 12 L 6 7 9 11 L 5 | T 0 0 0 T 0 0 T 0 0 0 | Pct .750 .625 .312 .250 Pct .625 .562 .438 .312 Pct .688 .500 |
| NFC EAST Philadelphia Dallas Vashington N.Y. Giants NFC NORTH Green Bay Minnesota Chicago Detroit NFC SOUTH Carolina Vew Orleans Tampa Bay | W 12 10 5 4 W 10 9 7 5 W 11 8 7 | L 4 6 11 12 L 6 7 9 11 L 5 8 | T 0 0 0 0 T 0 0 0 T 0 0 0 0 0 0 0 0 0 0 | Pct .750 .625 .312 .250 Pct .625 .562 .438 .312 Pct .688 .500 .438 |
| NFC EAST Philadelphia Dallas Vashington N.Y. Giants NFC NORTH Green Bay Minnesota Chicago Detroit NFC SOUTH Carolina New Orleans Tampa Bay Atlanta | W 12 10 5 4 W 10 9 7 5 W 11 8 7 5 | L 4 6 11 12 L 6 7 9 11 L 5 8 9 | T 0 0 0 0 T 0 0 0 0 0 0 0 0 0 0 0 0 0 0 | Pct .750 .625 .312 .250 Pct .625 .562 .438 .312 Pct .688 .500 .438 .312 |
| NFC EAST Philadelphia Dallas Washington N.Y. Giants NFC NORTH Green Bay Minnesota Chicago Detroit NFC SOUTH Carolina New Orleans Tampa Bay Atlanta NFC WEST | W 12 10 5 4 W 10 9 7 5 W 11 8 7 5 W | L 4 6 11 12 L 6 7 9 11 L 5 8 9 11 L | T 0 0 0 0 T 0 0 0 T 0 0 T T | Pct .750 .625 .312 .250 .Pct .625 .562 .438 .312 .Pct .688 .500 .438 .3112 .Pct .688 .500 .438 .3112 .Pct |
| NFC EAST Philadelphia Dallas Washington N.Y. Giants NFC NORTH Green Bay Minnesota Chicago Detroit NFC SOUTH Carolina New Orleans Tampa Bay Atlanta NFC WEST St. Louis | W 12 10 5 4 W 10 9 7 5 W 11 8 7 5 W 12 | L 4 6 11 12 L 6 7 9 11 L 5 8 9 11 L | T 0 0 0 0 T 0 0 0 T 0 0 T 0 0 0 T 0 0 0 T 0 0 0 T 0 0 0 T 0 0 T 0 T 0 T 0 T 0 T 0 T 0 T 0 T 0 T T 0 T T 0 T T 0 T T 0 T T 0 T T 0 T | Pct .750 .625 .312 .250 Pct .625 .312 .250 Pct .625 .312 Pct .688 .500 .438 .312 Pct .750 |
| NFC EAST Philadelphia Dallas Pallas Washington N.Y. Giants NFC NORTH Green Bay Minnesota Chicago Detroit NFC SOUTH Carolina New Orleans Tampa Bay Atlanta NFC WEST St. Louis Seattle | W 12 10 5 4 W 10 9 7 5 W 11 8 7 5 W 12 10 | L 4 6 11 12 L 6 7 9 11 L 5 8 9 11 L 4 6 | T 0 0 0 0 T 0 0 0 0 T 0 0 0 0 T 0 0 0 0 | Pct .750 .625 .312 .250 Pct .625 .562 .438 .312 Pct .688 .500 .438 .312 Pct .750 |

* Wild Card for Playoffs

2002 SEASON (II-5 REGULAR SEASON, I-I PLAYOFFS) • IST PLACE AFC SOUTH

-3 -1.0

0.0

Comella O'Donnell

K. Dyson

| DATE | OPPONENT | SCORE | W/L | ATT |
|------------|-----------------|--------|-----|--------|
| Sep. 8 | PHILADELPHIA | 27-24 | W | 68,804 |
| Sep. 15 | at Dallas | 13-21 | L | 62,527 |
| Sep. 22 | CLEVELAND | 28-31* | L | 68,804 |
| Sep. 29 | at Oakland | 25-52 | L | 58,719 |
| Oct. 6 | WASHINGTON | 14-31 | L | 68,804 |
| Oct. 13 | JACKSONVILLE | 23-14 | W | 68,804 |
| Oct. 20 | BYE | | | |
| Oct. 27 | at Cincinnati | 30-24 | W | 52,822 |
| Nov. 3 | at Indianapolis | 23-15 | W | 56,752 |
| Nov. 10 | HOUSTON | 17-10 | W | 68,804 |
| Nov. 17 | PITTSBURGH | 31-23 | W | 68,804 |
| Nov. 24 | at Baltimore | 12-13 | L | 69,365 |
| Dec. 1 | at N.Y. Giants | 32-29* | W | 78,640 |
| Dec. 8 | INDIANAPOLIS | 27-17 | W | 68,804 |
| Dec. 16 | NEW ENGLAND | 24-7 | W | 68,809 |
| Dec. 22 | at Jacksonville | 28-10 | W | 51,033 |
| Dec. 29 | at Houston | 13-3 | W | 70,694 |
| Jan. 11 | PITTSBURGH | 34-31* | W | 68,809 |
| Jan. 19 | at Oakland | 24-41 | L | 62,544 |
| * Overtime | | | | |

| | TITANS | OPP |
|--------------------|---------|---------|
| Total First Downs | 312 | 297 |
| Rushing | 112 | 75 |
| Passing | 182 | 197 |
| Penalty | 18 | 25 |
| 3rd Down: Made/Att | 94/216 | 76/202 |
| 3rd Down Pct. | 43.5 | 37.6 |
| 4th Down: Made/Att | 9/16 | 9/18 |
| 4th Down Pct. | 56.3 | 50.0 |
| Possession Avg. | 32:47 | 27:13 |
| Total Net Yards | 5272 | 4964 |
| Avg. Per Game | 329.5 | 310.3 |
| Total Plays | 1032 | 974 |
| Avg. Per Play | 5.1 | 5.1 |
| Net Yards Rushing | 1952 | 1424 |
| Avg. Per Game | 122.0 | 89.0 |
| Total Rushes | 511 | 372 |
| Avg. Per Play | 3.8 | 3.8 |
| Net Yards Passing | 3320 | 3540 |
| Avg. Per Game | 207.5 | 221.3 |
| Sacked/Yards Lost | 21/121 | 40/213 |
| Gross Yards | 3441 | 3753 |
| Att./Comp. | 500/306 | 562/339 |
| Completion Pct. | 61.2 | 60.3 |
| Had Intercepted | 15 | 18 |
| Punts/Average | 66/41.3 | 77/41.6 |
| Net Punting Avg. | 66/33.9 | 77/36.2 |
| Penalties/Yards | 112/891 | 99/853 |
| Fumbles/Ball Lost | 20/10 | 22/11 |
| Touchdowns | 42 | 40 |
| Rushing | 16 | 7 |
| Passing | 22 | 27 |
| Returns | 4 | 6 |

| Titans | | 76 | 127 | 6 | 7 9 | 4 | 3 | 367 |
|------------------------------|----|----|-----|----|-------|-------|---|-----|
| Opponents | | 72 | 71 | 6 | 8 11 | 0 | 3 | 324 |
| SCORING | TD | RU | PA | RT | PAT | FG | s | TP |
| | | | | | | | | |
| Nedney | 0 | 0 | 0 | 0 | 36/36 | 25/31 | 0 | 111 |
| George | 14 | 12 | 2 | 0 | | | 0 | 86 |
| Mason | 5 | 0 | 5 | 0 | | | 0 | 30 |
| K. Dyson | 4 | 0 | 4 | 0 | | | 0 | 24 |
| Simon | 4 | 1 | 3 | 0 | | | 0 | 24 |
| McNair | 3 | 3 | 0 | 0 | | | 0 | 20 |
| Bennett | 2 | 0 | 2 | 0 | | | 0 | 12 |
| McCareins | 2 | 0 | 2 | 0 | | | 0 | 12 |
| Wycheck | 2 | 0 | 2 | 0 | | | 0 | 12 |
| Bulluck | 1 | 0 | 0 | 1 | | | 0 | 6 |
| Coady | 1 | 0 | 0 | 1 | | | 0 | 6 |
| A. Dyson | 1 | 0 | 0 | 1 | | | 0 | 6 |
| Green | 1 | 0 | 1 | 0 | | | 0 | 6 |
| Meier | 1 | 0 | 1 | 0 | | | 0 | 6 |
| Sirmon | 1 | 0 | 0 | 1 | | | 0 | 6 |
| Titans | 42 | 16 | 22 | 4 | 36/36 | 25/31 | 0 | 367 |
| Opponents | 40 | 7 | 27 | 6 | 36/36 | 14/21 | 0 | 324 |

BY PERIODS

PASSING

O'Donnell

Wycheck

Hentrich

Opponents

Titans

McNair

2-Pt Conversions: George, McNair, Titans 2-6, Opponents 3-4

| RUSHING | No | Yds | Avg | Lg | TD |
|-----------|-----|------|-----|----|----|
| George | 343 | 1165 | 3.4 | 35 | 12 |
| McNair | 82 | 440 | 5.4 | 26 | 3 |
| Holcombe | 47 | 242 | 5.1 | 39 | 0 |
| Green | 21 | 71 | 3.4 | 12 | 0 |
| McCareins | 2 | 18 | 9.0 | 16 | 0 |
| Simon | 9 | 18 | 2.0 | 13 | 1 |
| Hentrich | 1 | 5 | 5.0 | 5 | 0 |

301

306

339

3

61.2

60.0

50.0

100.0

61.2

60.3

3387

3441

3753

24

13

6.88

4.80

6.50

17.0

6.88

6.68

492

500

562

5

| K. Dyson | | | | -4 | -2.0 | |) | |
|-------------------|-----|------|------|------|------|----|-----|----|
| Titans | | | 511 | 1952 | 3.8 | 39 | 9 | 16 |
| Opponents | | | 372 | 1424 | 3.8 | 42 | 2 | 7 |
| • • | | | | | | | | |
| RECEIVING | | | No | Yds | Avg | Lo | a | TD |
| Mason | | | 79 | 1012 | 12.8 | 40 | | 5 |
| K. Dyson | | | 41 | 460 | 11.2 | 40 |) | 4 |
| Wycheck | | | 40 | 346 | 8.7 | 19 | 9 | 2 |
| George | | | 36 | 255 | 7.1 | 14 | t | 2 |
| Bennett | | | 33 | 478 | 14.5 | 53 | 3 | 2 |
| McCareins | | | 19 | 301 | 15.8 | 5 | 5 | 2 |
| Simon | | | 16 | 167 | 10.4 | 42 | t t | 3 |
| Kinney | | | 13 | 173 | 13.3 | 3 | 1 | 0 |
| Holcombe | | | 10 | 91 | 9.1 | 18 | 3 | 0 |
| Comella | | | 10 | 70 | 7.0 | 17 | 7 | 0 |
| Green | | | 7 | 57 | 8.1 | 2 | 1 | 1 |
| Meier | | | 1 | 17 | 17.0 | 17 | 't | 1 |
| Berlin | | | 1 | 14 | 14.0 | 14 | 4 | 0 |
| Titans | | | 306 | 3441 | 11.2 | 5 | 5 | 22 |
| Opponents | | | | 3753 | 11.1 | 7 | | 27 |
| | | | | | | | | |
| INTERCEPTI | ONS | | No | Yds | Avg | Lo | a | TD |
| Schulters | | | 6 | 56 | 9.3 | 2 | 3 | 0 |
| Sirmon | | | 3 | 88 | 29.3 | 32 | t t | 1 |
| A. Dyson | | | 3 | 27 | 9.0 | 16 | it | 1 |
| Rolle | | | 2 | 0 | 0.0 | (|) | 0 |
| Coady | | | 1 | 24 | 24.0 | 24 | t | 1 |
| Bulluck | | | 1 | 5 | 5.0 | | 5 | 0 |
| Williams | | | 1 | 0 | 0.0 | (|) | 0 |
| Mitchell | | | 1 | -2 | -2.0 | -2 | 2 | 0 |
| Titans | | | 18 | 198 | 11.0 | 32 | t | 3 |
| Opponents | | | 15 | 179 | 11.9 | 82 | t | 2 |
| • • • | | | | | | | | |
| PUNTING | No | Yds | Avg | Net | TB | In | Lg | В |
| Hentrich | 65 | 2725 | 41.9 | 33.9 | 5 | 28 | 56 | 1 |
| Titans | 66 | 2725 | 41.3 | 33.9 | 5 | 28 | 56 | 1 |
| Opponents | 77 | 3202 | 41.6 | 36.2 | 10 | 22 | 61 | 1 |
| • • • | | | | | | | | |
| PUNT RETUR | RNS | No | FC | Yds | Avg | Lo | a | TD |
| Simon | | 13 | 6 | 113 | 8.7 | 30 | | 0 |
| Mason | | 9 | 12 | 60 | 6.7 | 2 | 1 | 0 |
| McCareins | | 6 | 4 | 44 | 7.3 | 16 | 6 | 0 |
| Titans | | 28 | 22 | 217 | 7.8 | 30 | 0 | 0 |
| Opponents | | 28 | 19 | 390 | 13.9 | 83 | t | 3 |

| KICKOFF RETURNS | No | Yds | Avg | Lg | TD |
|-----------------|------|-------|-------|-------|-----|
| Simon | 20 | 371 | 18.6 | 29 | 0 |
| Berlin | 13 | 260 | 20.0 | 32 | 0 |
| McCareins | 13 | 300 | 23.1 | 48 | 0 |
| Kinney | 3 | 41 | 13.7 | 25 | 0 |
| Green | 1 | 10 | 10.0 | 10 | 0 |
| Titans | 50 | 982 | 19.6 | 48 | 0 |
| Opponents | 74 | 1482 | 20.0 | 54 | 0 |
| FIELD GOALS | 1-19 | 20-29 | 30-39 | 40-49 | 50+ |
| Nedney | 0/0 | 9/9 | 10/12 | 5/8 | 1/2 |
| Titans | 0/0 | 9/9 | 10/12 | 5/8 | 1/2 |

Nedney: (33G, 47G) (37G, 53G) () () () (40G, 26G, 33G, 32N) (33G, 28G, 46G) (28G, 34G, 39G) (49N, 24G) (39N, 43G) (32G, 37G, 40G, 21G) (54N, 38G) (35G, 29G) (45N, 28G) (46N) (28G,

1/2

3/3

5/7

4/6

1/3

Opponents: (3OG) () (52N, 33G) (28G) (31G) () (44G) (46N) (51G) (31N, 37N) (26G, 43G) (38G, 36G, 19G) (44G, 44N) () (24G) (50N, 19N, 42G)

Opponents

ОТ 4

> Carter 10.0, C. Hall 8.0, Ford 3.5, Smith 2.5, Kearse 2.0, Schulters 2.0, Sirmon 2.0, Thornton 2.0, Williams 2.0, Bulluck 1.0, A. Dyson 1.0, Godfrey 1.0, Haynesworth 1.0, J. Thomas 1.0 Titans 40.0, Opponents 21.0

TACKLES (Solo-Assists-Total)

Bulluck (116-64-180), Sirmon (83-47-130), Schulters (75-19-94), Smith (41-32-73), Carter (42-29-71), Hall (43-27-70), Williams (55-14-69), A. Dyson (54-7-61), Haynesworth (31-24-55), Mitchell (40-11-51), Ford (24-21-45), Rolle (37-7-44), Godfrey (27-17-44), Thornton (21-23-44), Chamberlin (14-13-27), Echols (13-6-19), Thomas (11-5-16), Calmus (9-4-13), Aldridge (8-5-13), Coady (10-2-12), Kearse (6-5-11), Morris (7-2-9), Boiman (1-5-6), Beckham (1-0-1), Kassell (0-1-1) Team Totals: 769-390-1159

55

0

13

55

75

22

0

0

22

27

15

15

18

0

USUAL STARTING LINEUP

OFFENSE

0

WR Derrick Mason (85) Erron Kinney (88)/Greg Comella (33) TE/FB

Brad Hopkins (72) LG Zach Piller (69) Gennaro DiNapoli (64) C RG Benji Olson (75) RT Fred Miller (71) TF Frank Wycheck (89) WR Kevin Dyson (87) Steve McNair (9)

DEFENSE

RB

Kevin Carter (93) IT John Thornton (78) Henry Ford (92) RT RE Carlos Hall (97) LLB Peter Sirmon (59) MLB Randall Godfrey (56) Keith Bulluck (53) RLB Andre Dyson (22) LCB RCB Samari Rolle (21) SS Tank Williams (25)

Lance Schulters (31)

Eddie George (27)

SPECIALISTS

Joe Nedney (6) Craig Hentrich (15)

Pro Bowl All-Pro

AFC EAST

FS

GM: Floyd Reese; Head Coach: Jeff Fisher Asst. Coaches: Mike Heimerdinger (off. coord.), Jim Schwartz (def. coord.), George Henshaw (asst. head coach/off.), Gunther Cunningham (asst. head coach defense/LB), Chuck Cecil (def. asst.), Ned James (off. asst.) Craig Johnson (QB), Alan Lowry (ST), Mike Munchak (OL), Sherman Smith (RB), Steve Walters (WR), Jim Washburn (DL), Steve Watterson (strength & rehab.), Everett Withers

AMERICAN FOOTBALL CONFERENCE STANDINGS

Pct

| AI O LAOI | ••• | _ | | |
|------------------------------------|-----|----|---|------|
| N.Y. Jets | 9 | 7 | 0 | .562 |
| New England | 9 | 7 | 0 | .562 |
| Miami | 9 | 7 | 0 | .562 |
| Buffalo | 8 | 8 | 0 | .500 |
| AFC NORTH | W | L | Т | Pct |
| Pittsburgh | 10 | 5 | 1 | .656 |
| * Cleveland | 9 | 7 | 0 | .562 |
| Baltimore | 7 | 9 | 0 | .438 |
| Cincinnati | 2 | 14 | 0 | .125 |
| AFC SOUTH | W | L | Т | Pct |
| Tennessee | 11 | 5 | 0 | .688 |
| * Indianapolis | 10 | 6 | 0 | .625 |
| Jacksonville | 6 | 10 | 0 | .375 |
| Houston | 4 | 12 | 0 | .250 |
| AFC WEST | W | L | Т | Pct |
| Oakland | 11 | 5 | 0 | .688 |
| Denver | 9 | 7 | 0 | .562 |
| San Diego | 8 | 8 | 0 | .500 |
| Kansas City | 8 | 8 | 0 | .500 |

NATIONAL FOOTBALL CONFERENCE STANDINGS

| NFC EAST | W | L | Т | Pct |
|---------------------------------|----|----|---|------|
| Philadelphia | 12 | 4 | 0 | .750 |
| N.Y. Giants | 10 | 6 | 0 | .625 |
| Washington | 7 | 9 | 0 | .438 |
| Dallas | 5 | 11 | 0 | .312 |
| NFC NORTH | W | L | Т | Pct |
| Green Bay | 12 | 4 | 0 | .750 |
| Minnesota | 6 | 10 | 0 | .375 |
| Chicago | 4 | 12 | 0 | .250 |
| Detroit | 3 | 13 | 0 | .188 |
| NFC SOUTH | W | L | Т | Pct |
| Tampa Bay | 12 | 4 | 0 | .750 |
| * Atlanta | 9 | 6 | 1 | .594 |
| New Orleans | 9 | 7 | 0 | .562 |
| Carolina | 7 | 9 | 0 | .438 |
| NFC WEST | W | L | Т | Pct |
| San Francisco | 10 | 6 | 0 | .625 |
| St. Louis | 7 | 9 | 0 | .438 |
| Seattle | 7 | 9 | 0 | .438 |
| Arizona | 5 | 11 | Λ | 312 |

Wild Card for Playoffs

| 72.1 | |
|-------|---|
| 70.8 | |
| 118.8 | _ |
| 83.9 | |
| 82.8 | |

Rating

84 0

Sk/Yds

21/121

21/121

40/213

0/0

0/0

0/0

2001 SEASON (7-9 REGULAR SEASON, 0-0 PLAYOFFS) · 3RD PLACE AFC CENTRAL (TIED)

| OPPONENT | SCORE | W/L | ATT |
|-----------------|---|--|--------|
| MIAMI | 23-31 | L | 68,798 |
| at Jacksonville | 6-13 | L | 65,994 |
| BYE | | | |
| at Baltimore | 7-26 | L | 69,494 |
| TAMPA BAY | 31-28* | W | 68,798 |
| at Detroit | 27-24 | W | 76,940 |
| at Pittsburgh | 7-34 | L | 63,763 |
| JACKSONVILLE | 28-24 | W | 68,798 |
| BALTIMORE | 10-16 | L | 68,798 |
| at Cincinnati | 20-7 | W | 63,865 |
| PITTSBURGH | 24-34 | L | 68,801 |
| at Cleveland | 31-15 | W | 72,818 |
| at Minnesota | 24-42 | L | 64,271 |
| GREEN BAY | 26-20 | W | 68,804 |
| at Oakland | 13-10 | W | 61,934 |
| CLEVELAND | 38-41 | L | 68,798 |
| CINCINNATI | 21-23 | L | 68,798 |
| | | | |
| | | | |
| | MIAMI at Jacksonville BYE at Baltimore TAMPA BAY at Detroit at Pittsburgh JACKSONVILLE BALTIMORE at Cincinnati et Cleveland at Minnesota GREEN BAY at Oakland CLEVELAND | MIAMI 23-31 at Jacksonville 6-13 BYE 6-13 at Baltimore 7-26 TAMPA BAY 31-28* at Detroit 27-24 at Pittsburgh 7-34 JACKSONVILLE 28-24 BALTIMORE 10-16 at Cincinnati 20-7 PITTSBURGH 24-34 at Cleveland 31-15 at Minnesota 24-42 GREEN BAY 26-20 at Oakland 13-10 CLEVELAND 38-41 | MIAMI |

| | TITANS | OPP |
|--------------------|----------|---------|
| Total First Downs | 288 | 300 |
| Rushing | 87 | 79 |
| Passing | 179 | 192 |
| Penalty | 22 | 29 |
| 3rd Down: Made/Att | 98/233 | 74/212 |
| 3rd Down Pct. | 42.1 | 34.9 |
| 4th Down: Made/Att | 2/15 | 7/14 |
| 4th Down Pct. | 13.3 | 50.0 |
| Possession Avg. | 31:29 | 28:31 |
| Total Net Yards | 5352 | 5515 |
| Avg. Per Game | 334.5 | 344.7 |
| Total Plays | 1026 | 996 |
| Avg. Per Play | 5.2 | 5.5 |
| Net Yards Rushing | 1794 | 1431 |
| Avg. Per Game | 112.1 | 89.4 |
| Total Rushes | 468 | 405 |
| Avg. Per Play | 3.8 | 3.5 |
| Net Yards Passing | 3558 | 4084 |
| Avg. Per Game | 222.4 | 255.3 |
| Sacked/Yards Lost | 43/309 | 32/175 |
| Gross Yards | 3867 | 4259 |
| Att./Comp. | 515/307 | 559/328 |
| Completion Pct. | 59.6 | 58.7 |
| Had Intercepted | 17 | 13 |
| Punts/Average | 85/42.0 | 82/41.3 |
| Net Punting Avg. | 85/37.0 | 82/35.7 |
| Penalties/Yards | 119/1025 | 88/832 |
| Fumbles/Ball Lost | 18/11 | 21/11 |
| Touchdowns | 39 | 46 |
| Rushing | 12 | 17 |
| Passing | 23 | 27 |
| Returns | 4 | 2 |

| SCORING | TD | RU | PA | RT | PAT | FG | S | TP |
|-----------|----|----|----|----|-------|-------|---|-----|
| Nedney | 0 | 0 | 0 | 0 | 34/35 | 20/28 | 0 | 94 |
| Mason | 10 | 0 | 9 | 1 | | | 0 | 62 |
| K.Dyson | 7 | 0 | 7 | 0 | | | 0 | 44 |
| George | 5 | 5 | 0 | 0 | | | 0 | 30 |
| McNair | 5 | 5 | 0 | 0 | | | 0 | 30 |
| Wycheck | 4 | 0 | 4 | 0 | | | 0 | 24 |
| Green | 2 | 1 | 1 | 0 | | | 0 | 12 |
| Mitchell | 2 | 0 | 0 | 2 | | | 0 | 12 |
| Bennett | 1 | 0 | 1 | 0 | | | 0 | 8 |
| Hicks | 1 | 1 | 0 | 0 | | | 0 | 6 |
| Kinney | 1 | 0 | 1 | 0 | | | 0 | 6 |
| Myers | 1 | 0 | 0 | 1 | | | 0 | 6 |
| Fisk | 0 | 0 | 0 | 0 | | | 1 | 2 |
| Titans | 38 | 12 | 23 | 4 | 34/35 | 20/28 | 1 | 336 |
| Opponents | 46 | 17 | 27 | 2 | 44/44 | 22/29 | 0 | 388 |

2-Pt Conversions: Mason, K. Dyson, Bennett, Titans 3-4, Opponents 1-2

84

61

73

127

90

74

86

126

BY PERIODS

Opponents

Titans

| RUSHING | No | Yds | Avg | Lg | TD |
|-----------|-----|------|-----|-----|----|
| George | 315 | 939 | 3.0 | 27 | 5 |
| McNair | 75 | 414 | 5.5 | 24 | 5 |
| Hicks | 56 | 341 | 6.1 | 51 | 1 |
| Green | 15 | 71 | 4.7 | 21 | 1 |
| O'Donnell | 6 | 28 | 4.7 | 15 | 0 |
| Wycheck | 1 | 1 | 1.0 | 1 | 0 |
| Titans | 468 | 1794 | 3.8 | 51 | 12 |
| Opponents | 405 | 1431 | 3.5 | 48t | 17 |

| RECEIVING | | | No | Yds | Avg | Lg | TD |
|------------|------|------|------|-----------|--------------------|-----------|----------|
| Mason | | | 73 | 1128 | 15.5 | 71t | 9 |
| Wycheck | | | 60 | 672 | 11.2 | 30 | 4 |
| K.Dyson | | | 54 | 825 | 15.3 | 68t | 7 |
| George | | | 37 | 279 | 7.5 | 25 | 0 |
| Kinney | | | 25 | 263 | 10.5 | 24 | 1 |
| Bennett | | | 24 | 329 | 13.7 | 50 | 1 |
| Green | | | 12 | 64 | 5.3 | 10 | 1 |
| Sanders | | | 5 | 74 | 14.8 | 22 | 0 |
| Hicks | | | 5 | 22 | 4.4 | 9 | 0 |
| McCareins | | | 3 | 88 | 29.3 | 36 | 0 |
| Meier | | | 3 | 31 | 10.3 | 18 | 0 |
| Natkin | | | 2 | 42 | 21.0 | 27 | 0 |
| Berlin | | | 2 | 28 | 14.0 | 19 | 0 |
| Coleman | | | 1 | 19 | 19.0 | 19 | 0 |
| Ours | | | 1 | 3 | 3.0 | 3 | 0 |
| Titans | | | 307 | 3867 | 12.6 | 71t | 23 |
| Opponents | | | 328 | 4259 | 13.0 | 78 | 27 |
| INTERCEPT | IONS | | No | Yds | Avg | Lg | TD |
| A. Dyson | | | 3 | 36 | 12.0 | 36 | 0 |
| Rolle | | | 3 | 3 | 1.0 | 3 | 0 |
| Bulluck | | | 2 | 21 | 10.5 | 21 | 0 |
| Robinson | | | 2 | 13 | 6.5 | 13 | 0 |
| Godfrey | | | 1 | 5 | 5.0 | 5 | 0 |
| Booker | | | 1 | 0 | 0.0 | 0 | 0 |
| Favors | | | 1 | 0 | 0.0 | 0 | 0 |
| Titans | | | 13 | 78 | 6.0 | 36 | |
| Opponents | | | 17 | 163 | 9.6 | 45t | 2 |
| PUNTING | No | Yds | Avg | Net | ТВ | In L | а В |
| Hentrich | 85 | 3567 | 42.0 | | 8 | 28 7 | |
| Titans | 85 | 3567 | | | 8 | 28 7 | 0 0 |
| Opponents | 82 | 3388 | 41.3 | 35.7 | 9 | 25 5 | 8 1 |
| PUNT RETU | RNS | No | FC | Yds | Avg | Lg | TD |
| Mason | | 20 | 19 | 128 | 6.4 | 20 | 0 |
| J.Walker | | 14 | 4 | 125 | 8.9 | 36 | 0 |
| McCareins | | 2 | 0 | 29 | 14.5 | 18 | 0 |
| Titans | | 36 | 23 | 282 | 7.8 | 36 | 0 |
| Opponents | | 36 | 20 | 264 | 7.3 | 31 | 0 |
| KICKOFF RE | ETUR | NS | No | Yds | Avg | Lg | TD |
| Mason | | | 34 | 748 | 22.0 | 101t | 1 |
| Berlin | | | 13 | 253 | 19.5 | 32 | 0 |
| Coleman | | | 11 | 251 | 22.8 | 34 | 0 |
| McCareins | | | 4 | 70 | 17.5 | 21 | 0 |
| J. Walker | | | 3 | 33 | 11.0 | 19 | 0 |
| Green | | | 2 | 20 | 10.0 | 12 | 0 |
| Bennett | | | 1 | 11 | 11.0 | 11 | 0 |
| Kinney | | | 1 | 13 | 13.0 | 13 | 0 |
| Long | | | 1 | 10 | 10.0 | 10 | 0 |
| Rolle | | | | | | | |
| KOHE | | | 1 | 3 | 3.0 | 3 | 0 |
| Titans | | | | 3 1413 | 3.0 19.9 | 3 101t | <u>0</u> |

| Titans | 0/0 | 6/6 | 5/5 | 8/15 | 1/2 | | | | | |
|--|----------|---------|----------|----------------|------|--|--|--|--|--|
| Opponents | 0/0 | 4/4 | 15/17 | 2/7 | 1/1 | | | | | |
| | | | | | | | | | | |
| Nedney: (51G) (47N, 22G,43G) (46N) (44G, 45G, 47N,49G) | | | | | | | | | | |
| (38G, 4G, 30G, 46G) (48I | N) (51N. | 46G) (| 48N, 270 | 3) (41G, 3 | 37G) | | | | | |
| (49G) (29G) (37G) (44N, 24G) (22G, 21G) (31G) () | | | | | | | | | | |
| Opponents: (37G) (35G, | 37N,390 | G) (26G | ,25G) () | , (40B, 230 | G) | | | | | |

(48N,42G, 27G) (38G) (31G,33G30G) () (39G),47N37G) () () (33G,54G) (40N,35G,33N,42N) (30G,44G) (30G,33G, 34G)

57 1418

0/0

6/6

81

8/15

0

1/2

SACKS

Opponents

Nedney Titans

FIELD GOALS

PTS

336

0 388

> Kearse 10.0, Evans 5.5, Fisk 2.5, Carter 2.0, Rolle 2.0, Smith 2.0, Favors 1.5, Morris 1.5, Bulluck 1..0, Chamberlin 1.0, Ford 1.0, Godfrey 1.0, Robinson 1.0

Titans 32.0, Opponents 43.0

TACKLES (Solo-Assists-Total)
Godfrey (79-32-111), Robinson (58-43-101) Phenix (63-24-87), Evans (53-24-77), Fisk (38-30-68), Kearse (39-25-64), Bulluck (35-29-64), Carter (39-22-61), Favors (34-27-61), A. Dyson (52-6-58), Rolle (52-4-56), Morris (34-12-46), Ford (24-20-44), Jenkins (12-3-15), Porter (26-5-31), Bishop (22-5-27), Mitchell (22-3-25), Salave'a (6-12-18), J. Walker (8-9-17), Smith (8-8-16). Chamberlin (12-3-15), Booker (6-2-8), Myers (2-2-4), Thomas (2-1-3), Green (1-0-1)

Team Totals: 751-352-1103

| PASSING | Att | Cmp | Pct | Yards | Yds/Att | TD | Int | Lg | Sk/Yds | Rating |
|-----------|-----|-----|-------|-------|---------|----|-----|-----|--------|--------|
| McNair | 431 | 264 | 61.3 | 3350 | 7.77 | 21 | 12 | 71t | 37/251 | 90.2 |
| O'Donnell | 76 | 42 | 55.3 | 496 | 6.53 | 2 | 2 | 35t | 6/58 | 73.1 |
| Volek | 3 | 0 | 0.0 | 0 | 0.00 | 0 | 0 | 0 | 0/0 | 39.6 |
| Green | 2 | 0 | 0.0 | 0 | 0.00 | 0 | 2 | 0 | 0/0 | 0.0 |
| Hentrich | 2 | 0 | 0.0 | 0 | 0.00 | 0 | 1 | 0 | 0/0 | 0 |
| Wycheck | 1 | 1 | 100.0 | 21 | 21.00 | 0 | 0 | 21 | 0/0 | 118.8 |
| Titans | 515 | 307 | 59.6 | 3867 | 7.51 | 23 | 17 | 71t | 43/309 | 84.2 |
| Opponents | 559 | 328 | 58.7 | 4259 | 7.62 | 27 | 13 | 78 | 32/175 | 89.1 |

USUAL STARTING LINEUP

OFFENSE

WR

Derrick Mason (85) Erron Kinney (88) TE/FB Brad Hopkins (72) Zach Piller (69)
Bruce Matthews (74) LG С RG Benji Olson (75) RT Fred Miller (71) TE Frank Wycheck (89) WR Kevin Dyson (87) Steve McNair (9) RB Eddie George (27)

DEFENSE

Kevin Carter (93) Josh Evans (91) Jason Fisk (97) LT RT Jevon Kearse (90) RE LLB Greg Favors (51) Randall Godfrey (56) Eddie Robinson (55) MLB RLB Andre Dyson (22) LCB RCB Samari Rolle (21) SS Aric Morris (28) Perry Phenix (35) FS

SPECIALISTS

Joe Nedney (6) Craig Hentrich (15)

Pro Bowl All-Pro

GM: Floyd Reese; Head Coach: Jeff Fisher Asst. Coaches: Mike Heimerdinger (off. coord.), Jim Schwartz (def. coord.), George Henshaw (asst. head coach/off.), Gunther Cunningham (asst. head coach defense/LB), Chuck Cecil (def. asst.), Craig Johnson (off. asst.), Alan Lowry (ST), Mike Munchak (OL), Sherman Smith (RB), Steve Walters (WR), Jim Washburn (DL), Steve Watterson (strength & rehab.), Everett Withers (DB)

AMERICAN FOOTBALL CONFERENCE STANDINGS

| AFC EAST | W | L | Т | Pct |
|--------------|----|----|---|------|
| New England | 11 | 5 | 0 | .688 |
| * Miami | 11 | 5 | 0 | .688 |
| * N.Y. Jets | 10 | 6 | 0 | .625 |
| Indianapolis | 6 | 10 | 0 | .375 |
| Buffalo | 3 | 13 | 0 | .188 |
| AFC CENTRAL | W | L | Т | Pct |
| Pittsburgh | 13 | 3 | 0 | .812 |
| * Baltimore | 10 | 6 | 0 | .625 |
| Cleveland | 7 | 9 | 0 | .438 |
| Tennessee | 7 | 9 | 0 | .438 |
| Jacksonville | 6 | 10 | 0 | .375 |
| Cincinnati | 6 | 10 | 0 | .375 |
| AFC WEST | W | L | Т | Pct |
| Oakland | 10 | 6 | 0 | .625 |
| Seattle | 9 | 7 | 0 | .562 |
| Denver | 8 | 8 | 0 | .500 |
| Kansas City | 6 | 10 | 0 | .375 |
| San Diego | 5 | 11 | 0 | .312 |

NATIONAL FOOTBALL CONFERENCE STANDINGS

| NFC EAST | W | L | Т | Pct |
|-------------------------------------|----|----|---|------|
| Philadelphia | 11 | 5 | 0 | .688 |
| Washington | 8 | 8 | 0 | .500 |
| N.Y. Giants | 7 | 9 | 0 | .438 |
| Arizona | 7 | 9 | 0 | .438 |
| Dallas | 5 | 11 | 0 | .312 |
| NFC CENTRAL | W | L | Т | Pct |
| Chicago | 13 | 3 | 0 | .812 |
| * Green Bay | 12 | 4 | 0 | .750 |
| * Tampa Bay | 9 | 7 | 0 | .562 |
| Minnesota | 5 | 11 | 0 | .312 |
| Detroit | 2 | 14 | 0 | .125 |
| NFC WEST | W | L | Т | Pct |
| St. Louis | 14 | 2 | 0 | .875 |
| * San Francisco | 12 | 4 | 0 | .750 |
| New Orleans | 7 | 9 | 0 | .438 |
| Atlanta | 7 | q | Ω | 438 |

15

0

062

* Wild Card for Playoffs

Carolina

2000 SEASON (13-3 REGULAR SEASON, O-1 PLAYOFFS) · IST PLACE AFC CENTRAL

| DATE | OPPONENT | SCORE | W/L | ATT |
|------------|-----------------|--------|-----|--------|
| Sep. 3 | at Buffalo | 13-16 | L | 77,492 |
| Sep. 10 | KANSAS CITY | 17-14* | W | 68,203 |
| Sep. 17 | BYE | | | |
| Sep. 24 | at Pittsburgh | 23-20 | W | 51,769 |
| Oct. 1 | NY GIANTS | 28-14 | W | 68,341 |
| Oct. 8 | at Cincinnati | 23-14 | W | 63,406 |
| Oct. 16 | JACKSONVILLE | 27-13 | W | 68,498 |
| Oct. 22 | at Baltimore | 14-6 | W | 69,200 |
| Oct. 30 | at Washington | 27-21 | W | 83,472 |
| Nov. 5 | PITTSBURGH | 9-7 | W | 68,498 |
| Nov. 12 | BALTIMORE | 23-24 | L | 68,490 |
| Nov. 19 | CLEVELAND | 24-10 | W | 68,498 |
| Nov. 26 | at Jacksonville | 13-16 | L | 65,454 |
| Dec. 3 | at Philadelphia | 15-13 | W | 65,639 |
| Dec. 10 | CINCINNATI | 35-3 | W | 68,498 |
| Dec. 17 | at Cleveland | 24-0 | W | 72,318 |
| Dec. 25 | DALLAS | 31-0 | W | 68,498 |
| Jan. 7 | BALTIMORE | 10-24 | L | 68,527 |
| * Overtime | | | | |

| | TITANS | OPP |
|--------------------|---------|----------|
| Total First Downs | 299 | 215 |
| Rushing | 107 | 62 |
| Passing | 167 | 134 |
| Penalty | 25 | 19 |
| 3rd Down: Made/Att | 97/228 | 68/221 |
| 3rd Down Pct. | 42.5 | 30.8 |
| 4th Down: Made/Att | 4/11 | 1/12 |
| 4th Down Pct. | 36.4 | 8.3 |
| Possession Avg. | 33:48 | 26:12 |
| Total Net Yards | 5350 | 3814 |
| Avg. Per Game | 334.4 | 238.4 |
| Total Plays | 1036 | 908 |
| Avg. Per Play | 5.2 | 4.2 |
| Net Yards Rushing | 2085 | 1390 |
| Avg. Per Game | 130.3 | 86.9 |
| Total Rushes | 546 | 387 |
| Net Yards Passing | 3265 | 2424 |
| Avg. Per Game | 204.1 | 151.5 |
| Sacked/Yards Lost | 28/165 | 55/337 |
| Gross Yards | 3430 | 2761 |
| Att./Comp. | 462/286 | 466/242 |
| Completion Pct. | 61.9 | 51.9 |
| Had Intercepted | 16 | 17 |
| Punts/Average | 76/40.8 | 105/42.7 |
| Net Punting Avg. | 76/36.3 | 105/35.0 |
| Penalties/Yards | 107/870 | 97/778 |
| Fumbles/Ball Lost | 24/14 | 39/13 |
| Touchdowns | 38 | 20 |
| Rushing | 14 | 7 |
| Passing | 18 | 10 |
| Returns | 6 | 3 |

| Opponents | | 36 | 50 | 3 | 0 7 | 5 (|) | 191 |
|-----------|----|----|----|----|-------|-------|---|-----|
| SCORING | TD | RU | PA | RT | PAT | FG | s | TP |
| Del Greco | 0 | 0 | 0 | 0 | 37/38 | 27/33 | 0 | 118 |
| George | 16 | 14 | 2 | 0 | | | 0 | 96 |
| Mason | 6 | 0 | 5 | 1 | | | 0 | 36 |
| Wycheck | 4 | 0 | 4 | 0 | | | 0 | 24 |
| Neal | 2 | 0 | 2 | 0 | | | 0 | 12 |
| Thigpen | 2 | 0 | 2 | 0 | | | 0 | 12 |
| Bulluck | 1 | 0 | 0 | 1 | | | 0 | 6 |
| K.Dyson | 1 | 0 | 1 | 0 | | | 0 | 6 |
| Ford | 1 | 0 | 0 | 1 | | | 0 | 6 |
| Godfrey | 1 | 0 | 0 | 1 | | | 0 | 6 |
| Kinney | 1 | 0 | 1 | 0 | | | 0 | 6 |
| Phenix | 1 | 0 | 0 | 1 | | | 0 | 6 |
| Rolle | 1 | 0 | 0 | 1 | | | 0 | 6 |
| Thomas | 1 | 0 | 1 | 0 | | | 0 | 6 |
| Hentrich | 0 | 0 | 0 | 0 | 0/0 | 0/1 | 0 | 0 |
| Titans | 38 | 14 | 18 | 6 | 37/38 | 27/34 | 0 | 346 |
| Opponents | 20 | 7 | 10 | 3 | 20/20 | 17/22 | 0 | 191 |

111

2-Pt Conversions: Titans 0-0, Opponents 0-0

BY PERIODS

Titans

| RUSHING | No | Yds | Avg | Lg | TD |
|-----------|-----|------|------|-----|----|
| George | 403 | 1509 | 3.7 | 35t | 14 |
| McNair | 71 | 404 | 5.7 | 25 | 0 |
| Thomas | 61 | 175 | 2.9 | 20 | 0 |
| Mason | 1 | 1 | 1.0 | 1 | 0 |
| Neal | 1 | -2 | -2.0 | -2 | 0 |
| O'Donnell | 9 | -2 | 2 | 4 | 0 |
| Titans | 546 | 2085 | 3.8 | 35t | 14 |
| Opponents | 387 | 1390 | 3.6 | 80t | 7 |

| RECEIVING | No | Yds | Avg | Lg | TD |
|---------------|-----|------|------|-----|----|
| Wycheck | 70 | 636 | 9.1 | 26 | 4 |
| Mason | 63 | 895 | 14.2 | 34 | 5 |
| George | 50 | 453 | 9.1 | 24 | 2 |
| Sanders | 33 | 536 | 16.2 | 54 | 0 |
| Kinney | 19 | 197 | 10.4 | 19 | 1 |
| Thigpen | 15 | 289 | 19.3 | 56t | 2 |
| Pickens | 10 | 242 | 24.2 | 67 | 0 |
| Neal | 9 | 31 | 3.4 | 8 | 2 |
| Thomas | 8 | 35 | 4.4 | 9t | 1 |
| Dyson | 6 | 104 | 17.3 | 30t | 1 |
| Roan | 3 | 12 | 4.0 | 6 | 0 |
| Titans | 286 | 3430 | 12.0 | 67 | 18 |
| Opponents | 242 | 2761 | 11.4 | 48 | 10 |
| INTERCEPTIONS | No | Yds | Avg | Lg | TD |
| Rolle | 7 | 140 | 20.0 | 81t | 1 |
| Sidney | 3 | 19 | 6.3 | 19 | 0 |
| Godfrey | 2 | 25 | 12.5 | 24t | 1 |
| D. Walker | 2 | 4 | 2.0 | 4 | 0 |
| Phenix | 1 | 87 | 87.0 | 87t | 1 |
| Bulluck | 1 | 8 | 8.0 | 8t | 1 |
| Daration | | | 0.0 | | _ |

| INTERCEPTIONS | No | Yds | Avg | Lg | TD |
|---------------|----|-----|------|-----|----|
| Rolle | 7 | 140 | 20.0 | 81t | 1 |
| Sidney | 3 | 19 | 6.3 | 19 | 0 |
| Godfrey | 2 | 25 | 12.5 | 24t | 1 |
| D. Walker | 2 | 4 | 2.0 | 4 | 0 |
| Phenix | 1 | 87 | 87.0 | 87t | 1 |
| Bulluck | 1 | 8 | 8.0 | 8t | 1 |
| Booker | 1 | 2 | 2.0 | 2 | 0 |
| Titans | 17 | 285 | 16.8 | 87t | 4 |
| Opponents | 16 | 236 | 14.8 | 42t | 3 |
| | | | | | |

| PUNTING | No | Yds | Avg | Net | TB | In | Lg | В |
|-----------|-----|------|------|------|----|----|----|---|
| Hentrich | 76 | 3101 | 40.8 | 36.3 | 9 | 33 | 67 | 0 |
| Titans | 76 | 3101 | 40.8 | 36.3 | 9 | 33 | 67 | 0 |
| Opponents | 105 | 4484 | 42.7 | 35.0 | 7 | 30 | 64 | 0 |

| PUNT RETURNS | No | FC | Yds | Avg | Lg | TD |
|----------------|----|----|-----|------|-----|----|
| Mason | 51 | 17 | 662 | 13.0 | 69t | 1 |
| Thigpen | 1 | 1 | 9 | 9.0 | 9 | 0 |
| D.Walker | 1 | 0 | 0 | 0.0 | 0 | 0 |
| Titans | 53 | 18 | 671 | 12.7 | 69t | 1 |
| Opponents | 28 | 21 | 160 | 5.7 | 20 | 0 |
| KICKOEE BETLIB | NS | No | Vde | Δνα | La | TD |

| KICKOFF RETURNS | No | Yds | Avg | Lg | טו |
|-----------------|----|------|------|----|----|
| Mason | 42 | 1132 | 27.0 | 66 | 0 |
| Coleman | 2 | 54 | 27.0 | 27 | 0 |
| Leach | 1 | 10 | 10.0 | 10 | 0 |
| Neal | 1 | 15 | 15.0 | 15 | 0 |
| Thornton | 1 | 16 | 16.0 | 16 | 0 |
| Titans | 47 | 1227 | 26.1 | 66 | 0 |
| Opponents | 76 | 1587 | 20.9 | 38 | 0 |

| FIELD GOALS | 1-19 | 20-29 | 30-39 | 40-49 | 50+ |
|-------------|------|-------|-------|-------|-----|
| Del Greco | 0/0 | 13/15 | 7/8 | 6/9 | 1/1 |
| Hentrich | 0/0 | 0/0 | 0/0 | 0/0 | 0/1 |
| Titans | 0/0 | 13/15 | 7/8 | 6/9 | 1/2 |
| Opponents | 0/0 | 5/5 | 6/8 | 6/7 | 0/2 |

Del Greco:(38G, 27G) (36G) (24G, 40G, 40G) (46N) (22G, 41G, 33N, 34G) (26G, 44N, 28G) () (46G, 21G) (21G, 24N, 31G, 29G) (23G, 43N) (22G) (30G, 38G, 28N) (26G, 42G, 22G, 44G, 50G) () (33G) (21G)

38G) (23G, 40G) (45G) () ()

ОТ

92

PTS

346

SACKS
Kearse 11.5, Holmes 8.0, Favors 5.5, Robinson 4.0, Salave'a 4.0, Thornton 4.0, Embray 3.5, Godfrey 3.0, Bishop 2.5, Smith 2.5, Fisk 2.0, Ford 2.0, Rolle 1.5, Killens 1.0 Titans 55.0, Opponents 28.0

TACKLES (Solo-Assists-Total)
Godfrey (97-72-169), Bishop (76-29-105), Robertson (62-30-92), Robinson (59-32-91), Kearse (53-31-84), Fisk (41-35-76), Holmes (44-29-73), Favors (37-24-61), Thornton (27-28-55), Ford (28-19-47), Salave'a (22-21-43), Walker (40-3-43), Rolle (27-15-42), Phenix (20-5-25), Sidney (15-6-21), Bulluck (13-8-21), Booker (11-9-20), Embray (7-9-16), Myers (8-3-11), McCullough (6-2-8), Smith (4-2-6), Chamberlin (0-2-2), Killens (2-0-2), Morris (0-1-1) Team Totals: 693-416-1109

USUAL STARTING LINEUP

| OFFENS | SE |
|--------|---------------------|
| WR | Derrick Mason (85) |
| LT | Brad Hopkins (72) |
| LG | Bruce Matthews (74) |
| С | Kevin Long (60) |
| RG | Benji Olson (75) |
| RT | Fred Miller (71) |
| TE | Frank Wycheck (89) |
| WR | Chris Sanders (81) |
| QB | Steve McNair (9) |
| RB | Eddie George (27) |
| | |

Lorenzo Neal (41)

DEFENSE

| LE | Jevon Kearse (90) |
|-----|-----------------------|
| LT | John Thornton (78) |
| RT | Jason Fisk (97) |
| RE | Kenny Holmes (99) |
| LLB | Greg Favors (51) |
| MLB | Randall Godfrey (56) |
| RLB | Eddie Robinson (55) |
| LCB | Denard Walker (25) |
| RCB | Samari Rolle (21) |
| SS | Blaine Bishop (23) |
| FS | Marcus Robertson (31) |
| | |

SPECIALISTS

Al Del Greco (3) Craig Hentrich (15)

Pro Bowl All-Pro

GM: Floyd Reese; Head Coach: Jeff Fisher Asst. Coaches: Mike Heimerdinger (off. coord.), Gregg Williams (def. coord.), George Henshaw (asst. head coach/off.), Jerry Gray (DB), Craig Johnson (off. asst.), Alan Lowry (ST), Mike Munchak (OL), Jim Schwartz (LB), Sherman Smith (RB), Ronnie Vinklarek (def. asst.), Steve Walters (WR), Jim Washburn (DL), Steve Watterson (strength & rehab.)

AMERICAN FOOTBALL CONFERENCE STANDINGS

| AFC EAST | VV | L | | PCt |
|------------------------------------|----|----|---|------|
| Miami | 11 | 5 | 0 | .688 |
| * Indianapolis | 10 | 6 | 0 | .625 |
| N.Y. Jets | 9 | 7 | 0 | .563 |
| Buffalo | 8 | 8 | 0 | .500 |
| New England | 5 | 11 | 0 | .313 |
| AFC CENTRAL | W | L | Т | Pct |
| Tennessee | 13 | 3 | 0 | .813 |
| * Baltimore | 12 | 4 | 0 | .750 |
| Pittsburgh | 9 | 7 | 0 | .563 |
| Jacksonville | 7 | 9 | 0 | .438 |
| Cincinnati | 4 | 12 | 0 | .250 |
| Cleveland | 3 | 13 | 0 | .188 |
| AFC WEST | W | L | Т | Pct |
| Oakland | 12 | 4 | 0 | .750 |
| * Denver | 11 | 5 | 0 | .688 |
| Kansas City | 7 | 9 | 0 | .438 |
| Seattle | 6 | 10 | 0 | .375 |
| San Diego | 1 | 15 | 0 | .063 |
| | | | | |

NATIONAL FOOTBALL CONFERENCE STANDINGS

| NFC EAST | W | L | Т | Pct |
|---------------------------------|----|----|---|------|
| N.Y. Giants | 12 | 4 | 0 | .750 |
| * Philadelphia | 11 | 5 | 0 | .688 |
| Washington | 8 | 8 | 0 | .500 |
| Dallas | 5 | 11 | 0 | .313 |
| Arizona | 3 | 13 | 0 | .188 |
| NFC CENTRAL | W | L | Т | Pct |
| Minnesota | 11 | 5 | 0 | .688 |
| * Tampa Bay | 10 | 6 | 0 | .625 |
| Green Bay | 9 | 7 | 0 | .563 |
| Detroit | 9 | 7 | 0 | .563 |
| Chicago | 5 | 11 | 0 | .313 |
| NFC WEST | W | L | Т | Pct |
| New Orleans | 10 | 6 | 0 | .625 |
| * St. Louis | 10 | 6 | 0 | .625 |
| Carolina | 7 | 9 | 0 | .438 |
| San Francisco | 6 | 10 | 0 | .375 |
| Atlanta | 4 | 12 | 0 | 250 |

* Wild Card for Playoffs

| PASSING | Att | Cmp | Pct | Yards | Yds/Att | TD | Int | Lg | Sk/Yds | Rating |
|-----------|-----|-----|-------|-------|---------|----|-----|-----|--------|--------|
| McNair | 396 | 248 | 62.6 | 2847 | 7.19 | 15 | 13 | 56t | 24/141 | 83.2 |
| O'Donnell | 64 | 36 | 56.3 | 530 | 8.28 | 2 | 3 | 67 | 3/23 | 74.3 |
| Wycheck | 2 | 2 | 100.0 | 53 | 26.50 | 1 | 0 | 30t | 0/0 | 158.3 |
| Titans | 462 | 286 | 61.9 | 3430 | 7.42 | 18 | 16 | 67 | 28/165 | 83.2 |
| Opponents | 466 | 242 | 51.9 | 2761 | 5.92 | 10 | 17 | 48 | 55/337 | 62.0 |

1999 SEASON (13-3 REGULAR SEASON, 3-1 PLAYOFFS) · 2ND PLACE AFC CENTRAL

| DATE | OPPONENT | SCORE | W/L | ATT |
|------------|------------------|-------|-----|--------|
| Sep. 12 | CINCINNATI | 36-35 | W | 65,272 |
| Sep. 19 | CLEVELAND | 26-9 | W | 65,904 |
| Sep. 26 | at Jacksonville | 20-19 | W | 61,502 |
| Oct. 3 | at San Francisco | 22-24 | L | 67,447 |
| Oct. 10 | BALTIMORE | 14-11 | W | 65,486 |
| Oct. 17 | at New Orleans | 24-21 | W | 51,875 |
| Oct. 24 | BYE | | | |
| Oct. 31 | ST. LOUIS | 24-21 | W | 66,415 |
| Nov. 7 | at Miami | 0-17 | L | 74,109 |
| Nov. 14 | at Cincinnati | 24-14 | W | 46,017 |
| Nov. 21 | PITTSBURGH | 16-10 | W | 66,619 |
| Nov. 28 | at Cleveland | 33-21 | W | 72,008 |
| Dec. 5 | at Baltimore | 14-41 | L | 67,854 |
| Dec. 9 | OAKLAND | 21-14 | W | 66,357 |
| Dec. 19 | ATLANTA | 30-17 | W | 66,196 |
| Dec. 26 | JACKSONVILLE | 41-14 | W | 66,641 |
| Jan. 2 | at Pittsburgh | 47-36 | W | 48,025 |
| Jan. 8 | BUFFALO | 22-16 | W | 66,782 |
| Jan. 16 | at Indianapolis | 19-16 | W | 57,097 |
| Jan. 23 | at Jacksonville | 33-14 | W | 75,206 |
| Jan. 30 | ST. LOUIS | 16-23 | L | 72,625 |
| * Overtime | | | | |

| | TITANS | OPP |
|--------------------|----------|----------|
| Total First Downs | 294 | 300 |
| Rushing | 109 | 81 |
| Passing | 167 | 193 |
| Penalty | 18 | 26 |
| 3rd Down: Made/Att | 83/217 | 70/200 |
| 3rd Down Pct. | 38.2 | 35.0 |
| 4th Down: Made/Att | 7/12 | 4/14 |
| 4th Down Pct. | 58.3 | 28.6 |
| Possession Avg. | 31:30 | 28:30 |
| Total Net Yards | 5296 | 5245 |
| Avg. Per Game | 331.0 | 327.8 |
| Total Plays | 1011 | 994 |
| Avg. Per Play | 5.2 | 5.3 |
| Net Yards Rushing | 1811 | 1550 |
| Avg. Per Game | 113.2 | 96.9 |
| Total Rushes | 459 | 383 |
| Net Yards Passing | 3485 | 3695 |
| Avg. Per Game | 217.8 | 230.9 |
| Sacked/Yards Lost | 25/137 | 54/305 |
| Gross Yards | 3622 | 4000 |
| Att./Comp. | 527/304 | 557/312 |
| Completion Pct. | 57.7 | 56.0 |
| Had Intercepted | 13 | 16 |
| Punts/Average | 90/42.5 | 80/42.9 |
| Net Punting Avg. | 90/38.1 | 80/37.2 |
| Penalties/Yards | 114/1069 | 128/1010 |
| Fumbles/Ball Lost | 17/9 | 39/24 |
| Touchdowns | 46 | 39 |
| Rushing | 19 | 8 |
| Passing | 23 | 26 |
| Returns | 4 | 5 |

| BY PERIODS | | 1 | 2 | | 3 | 4 O | Т | PTS |
|------------|----|-----|----|----|-------|-------|---|------------|
| Titans | | 113 | 97 | 8 | 5 9 | 7 (| 0 | 392 |
| Opponents | | 44 | 93 | 10 | 3 8 | 4 (| 0 | 324 |
| | | | | | | | | |
| SCORING | TD | RU | PA | RT | PAT | FG | S | TP |
| Del Greco | 0 | 0 | 0 | 0 | 43/43 | 21/25 | 0 | 106 |
| E. George | 13 | 9 | 4 | 0 | | | 0 | 78 |
| McNair | 8 | 8 | 0 | 0 | | | 0 | 48 |
| Dyson | 4 | 0 | 4 | 0 | | | 0 | 24 |
| Thigpen | 4 | 0 | 4 | 0 | | | 0 | 24 |
| Neal | 3 | 1 | 2 | 0 | | | 0 | 18 |
| Roan | 3 | 0 | 3 | 0 | | | 0 | 18 |
| Byrd | 2 | 0 | 2 | 0 | | | 0 | 12 |
| Wycheck | 2 | 0 | 2 | 0 | | | 0 | 12 |
| Harris | 1 | 0 | 1 | 0 | | | 0 | 8 |
| Kearse | 1 | 0 | 0 | 1 | | | 0 | 6 |
| Mason | 1 | 0 | 0 | 1 | | | 0 | 6 |
| Mitchell | 1 | 0 | 0 | 1 | | | 0 | 6 |
| Sanders | 1 | 0 | 1 | 0 | | | 0 | 6 |
| Thomas | 1 | 1 | 0 | 0 | | | 0 | 6 |
| Walker | 1 | 0 | 0 | 1 | | | 0 | 6 |
| Thornton | 0 | 0 | 0 | 0 | | | 1 | 2 |
| Titans | 46 | 19 | 23 | 4 | 43/43 | 21/25 | 4 | 392 |
| Onnonents | 39 | 8 | 26 | 5 | 33/33 | 15/22 | 2 | 324 |

2-Pt Conversions: Harris, Titans 1-3, Opponents 4-6

| RUSHING | No | Yds | Avg | Lg | TD |
|-----------|-----|------|-----|----|----|
| E. George | 320 | 1304 | 4.1 | 40 | 9 |
| McNair | 72 | 337 | 4.7 | 38 | 8 |
| Thomas | 43 | 164 | 3.8 | 22 | 1 |
| Dyson | 1 | 3 | 3.0 | 3 | 0 |
| Hentrich | 2 | 1 | 0.5 | 1 | 0 |
| | | | | | |

| PASSING | Att | Cmp | Pct | Yards | Yds/Att | TD | Int | Lg | Sk/Yds | Rating |
|-----------|-----|-----|-------|-------|---------|----|-----|-----|--------|--------|
| McNair | 331 | 187 | 56.5 | 2179 | 6.58 | 12 | 8 | 65t | 16/74 | 78.6 |
| O'Donnell | 195 | 116 | 59.5 | 1382 | 7.09 | 10 | 5 | 54t | 9/63 | 87.6 |
| Wycheck | 1 | 1 | 100.0 | 61 | 61.00 | 1 | 0 | 61t | 0/0 | 158.3 |
| Titans | 527 | 304 | 57.7 | 3622 | 6.87 | 23 | 13 | 65t | 25/137 | 83.1 |
| Opponents | 557 | 312 | 56.0 | 4000 | 7.18 | 26 | 16 | 78t | 54/305 | 82.3 |

| Neal | 2 | 1 | 0.5 | 1t | 1 |
|---------------|-----|------|------|-----|----|
| O'Donnell | 19 | 1 | 0.1 | 4 | 0 |
| Titans | 459 | 1811 | 3.9 | 40 | 19 |
| Opponents | 383 | 1550 | 4.0 | 72 | 8 |
| RECEIVING | No | Yds | Avg | Lg | TD |
| Wycheck | 69 | 641 | 9.3 | 35 | 2 |
| Dyson | 54 | 658 | 12.2 | 47t | 4 |
| E. George | 47 | 458 | 9.7 | 54t | 4 |
| Thigpen | 38 | 648 | 17.1 | 35 | 4 |
| Harris | 26 | 297 | 11.4 | 62t | 1 |
| Sanders | 20 | 336 | 16.8 | 48t | 1 |
| Byrd | 14 | 261 | 18.6 | 65t | 2 |
| Roan | 9 | 93 | 10.3 | 24t | 3 |
| Thomas | 9 | 72 | 8.0 | 26 | 0 |
| Mason | 8 | 89 | 11.1 | 31 | 0 |
| Neal | 7 | 27 | 3.9 | 8 | 2 |
| Kent | 3 | 42 | 14.0 | 25 | 0 |
| Titans | 304 | 3622 | 11.9 | 65t | 23 |
| Opponents | 312 | 4000 | 12.8 | 78t | 26 |
| INTERCEPTIONS | No | Yds | Avg | Lg | TD |
| Rolle | 4 | 65 | 16.3 | 30 | 0 |
| Sidney | 3 | 12 | 4.0 | 7 | 0 |
| Holmes | 2 | 17 | 8.5 | 19 | 0 |

| INTERCEPTIONS | No | Yds | Avg | Lg | TD |
|---------------|----|-----|------|-----|----|
| Rolle | 4 | 65 | 16.3 | 30 | 0 |
| Sidney | 3 | 12 | 4.0 | 7 | 0 |
| Holmes | 2 | 17 | 8.5 | 19 | 0 |
| Dorsett | 1 | 43 | 43.0 | 43 | 0 |
| Mitchell | 1 | 42 | 42.0 | 42t | 1 |
| Bowden | 1 | 29 | 29.0 | 29 | 0 |
| Walker | 1 | 27 | 27.0 | 27 | 0 |
| Fisk | 1 | 17 | 17.0 | 17 | 0 |
| Robertson | 1 | 3 | 3.0 | 3 | 0 |
| Jackson | 1 | 2 | 2.0 | 2 | 0 |
| Titans | 16 | 257 | 16.1 | 43 | 1 |
| Opponents | 13 | 227 | 17.5 | 47t | 2 |

| PUNTING | NO | rus | Avg | Net | ID | | Ly | |
|-----------|----|------|------|------|----|----|----|---|
| Hentrich | 90 | 3824 | 42.5 | 38.1 | 3 | 35 | 78 | 0 |
| Titans | 90 | 3824 | 42.5 | 38.1 | 3 | 35 | 78 | 0 |
| Opponents | 80 | 3435 | 42.9 | 37.2 | 5 | 25 | 72 | 2 |

| PUNT RETURNS | No | FC | Yds | Avg | Lg | TD |
|--------------|----|----|-----|------|-----|----|
| Mason | 26 | 15 | 225 | 8.7 | 65t | 1 |
| Preston TM | 8 | 2 | 59 | 7.4 | 12 | 0 |
| Byrd | 2 | 0 | 8 | 4.0 | 8 | 0 |
| S. George | 1 | 0 | 18 | 18.0 | 18 | 0 |
| Rolle | 1 | 0 | 23 | 23.0 | 23 | 0 |
| Sidney | 1 | 0 | 4 | 4.0 | 4 | 0 |
| Thigpen | 1 | 0 | 21 | 21.0 | 21 | 0 |
| Titans | 40 | 17 | 358 | 9.0 | 65t | 1 |
| Opponents | 45 | 22 | 335 | 7.4 | 32 | 0 |
| | | | | | | |

| KICKOFF RETURNS | No | Yds | Avg | Lg | TD |
|-----------------|----|------|------|-----|----|
| Mason | 41 | 805 | 19.6 | 41 | 0 |
| Preston TM | 5 | 119 | 23.8 | 29 | 0 |
| S. George | 4 | 63 | 15.8 | 22 | 0 |
| Byrd | 2 | 16 | 8.0 | 9 | 0 |
| Kent | 2 | 24 | 12.0 | 13 | 0 |
| Neal | 2 | 15 | 7.5 | 14 | 0 |
| Titans | 56 | 1042 | 18.6 | 41 | 0 |
| Opponents | 76 | 1596 | 21.0 | 99t | 2 |

| FIELD GOALS | 1-19 | 20-29 | 30-39 | 40-49 | 50+ |
|-------------|------|-------|-------|-------|-----|
| Del Greco | 1/1 | 8/8 | 7/9 | 4/6 | 1/1 |
| Titans | 1/1 | 8/8 | 7/9 | 4/6 | 1/1 |
| Opponents | 0/0 | 4/4 | 4/7 | 6/9 | 1/2 |

Del Greco: (50G, 33G) (35G,44N) (44G, 48G) (21G, 22G,28G) () (42N,19G) (27G) (33N) (26G) () (27G,31G, 37N) (39G,33G) () (38G,27G,43N) (30G,20G) (42G)

Opponents: (33G,38G) (41G) (42G) (39G) (44G,46G,50G) (24G,42G) (54N,38N) (43N,46G) (32N) (44N,24G) () (21G,27G) (32N,45N) (32G) () ()

Kearse 14.5, Robinson 6.0, Ford 5.5, Thornton 4.5, Fisk 4.0, Holmes 4.0, Bowden 3.5, Evans 3.5. Rolle 3.0, Bishop 2.5, Jones 1.0, Frederick 0.5, Jackson 0.5, Robertson 0.5, Wortham

0.5 Titans 54.0, Opponents 25.0

TACKLES (Solo-Assists-Total)

Bishop (80-33-113), Robinson (84-49-113), Robertson (64-28-92), Kearse (59-26-85), Bowden (54-27-81), Wortham (50-31-92), Rearse (59-26-85), Bowden (54-27-81), Wortnam (50-31-81), Fisk (41-39-80), Rolle (57-13-70), Walker (47-9-56), Evans (26-28-54), Ford (26-15-41), Phenix (32-7-39), Sidney (34-5-39), Holmes (20-18-38), Thornton (23-10-33), Killens (13-12-25), Jackson (18-4-22), Colman (12-9-21), Jones (12-7-19), Dorsett (10-1-11), Frederick (2-8-10), Salave'a (4-6-10), Mitchell (6-1-7),

McCullough (3-0-3)
Team Totals: 760-383-1143

USUAL STARTING LINEUP

OFFENSE Kevin Dyson (87)

Brad Hopkins (72)

Bruce Matthews (74) C RG Kevin Long (60) Benji Olson (75) RT Jon Runyan (69) ΤE Frank Wycheck (89) WR Yancey Thigpen (82) Steve McNair (9) QB Eddie George (27) Lorenzo Neal (41)

DEFENSE

WR

| LE | Jevon Kearse (90) |
|-----------|---|
| LT | Josh Evans (91) |
| RT | Jason Fisk (97) |
| RE | Kenny Holmes (99) |
| LLB | Eddie Robinson (55) |
| MLB | Barron Wortham (52) |
| RLB | Joe Bowden (58) |
| LCB | Denard Walker (25) |
| RCB | Samari Rolle (21) |
| SS | Blaine Bishop (23) |
| FS | Marcus Robertson (31) |
| RCB SS | Samari Rolle (21) Blaine Bishop (23) |

SPECIALISTS

Al Del Greco (3) Craig Hentrich (15)

Pro Bowl All-Pro

GM: Floyd Reese; Head Coach: Jeff Fisher Asst. Coaches: George Henshaw (asst. head coach/ run game), Les Steckel (off. coord.), Gregg Williams (def. coord.), Bart Andrus (QB), O'Neill Gilbert (LB), Jerry Gray (DB), Alan Lowry (ST), Mike Munchak (OL), Jim Schwartz (def. asst.), Sherman Smith (RB), Steve Walters (WR), Jim Washburn (DL), Steve Watterson (strength & rehab.)

AMERICAN FOOTBALL CONFERENCE STANDINGS

| AFC EAST | W | L | Т | Pct |
|--------------|----|----|---|------|
| Indianapolis | 13 | 3 | 0 | .813 |
| * Buffalo | 11 | 5 | 0 | .688 |
| * Miami | 9 | 7 | 0 | .563 |
| N.Y. Jets | 8 | 8 | 0 | .500 |
| New England | 8 | 8 | 0 | .500 |
| AFC CENTRAL | W | L | Т | Pct |
| Jacksonville | 14 | 2 | 0 | .875 |
| * Tennessee | 13 | 3 | 0 | .813 |
| Baltimore | 8 | 8 | 0 | .500 |
| Pittsburgh | 6 | 10 | 0 | .375 |
| Cincinnati | 4 | 12 | 0 | .250 |
| Cleveland | 2 | 14 | 0 | .125 |
| AFC WEST | W | L | Т | Pct |
| Seattle | 9 | 7 | 0 | .563 |
| Kansas City | 9 | 7 | 0 | .563 |
| Oakland | 8 | 8 | 0 | .500 |
| San Diego | 8 | 8 | 0 | .500 |
| Denver | 6 | 10 | 0 | .375 |

NATIONAL FOOTBALL CONFERENCE STANDINGS

| NFC EAST | w | L | Т | Pct |
|---------------|----|----|---|------|
| Washington | 10 | 6 | 0 | .625 |
| * Dallas | 8 | 8 | 0 | .500 |
| N.Y. Giants | 7 | 9 | 0 | .438 |
| Arizona | 6 | 10 | 0 | .375 |
| Philadelphia | 5 | 11 | 0 | .313 |
| NFC CENTRAL | W | L | Т | Pct |
| Tampa Bay | 11 | 5 | 0 | .688 |
| * Minnesota | 10 | 6 | 0 | .625 |
| * Detroit | 8 | 8 | 0 | .500 |
| Green Bay | 8 | 8 | 0 | .500 |
| Chicago | 6 | 10 | 0 | .375 |
| NFC WEST | W | L | Т | Pct |
| St. Louis | 13 | 3 | 0 | .813 |
| Carolina | 8 | 8 | 0 | .500 |
| Atlanta | 5 | 11 | 0 | .313 |
| San Francisco | 4 | 12 | 0 | .250 |
| New Orleans | 3 | 13 | 0 | .188 |

* Wild Card for Playoffs

| | Т | | M | | П | ES | П | 1 | М | C |
|---|---|-------|---|---|---|----|---|---|---|---|
| Α | ш | 748 8 | M | Е | ĸ | | u | и | | |

| 1998 (8-8) | | | | | | |
|------------|-----------------|-------|-----|--------|--|--|
| DATE | OPPONENT | SCORE | W/L | ATT | | |
| Sep. 6 | at Cincinnati | 23-14 | W | 55,848 | | |
| Sep.13 | SAN DIEGO | 7-13 | L | 41,089 | | |
| Sep. 20 | at New England | 16-27 | L | 59,973 | | |
| Sep. 27 | JACKSONVILLE | 22-27 | L | 34,656 | | |
| Oct. 4 | BYE | | | | | |
| Oct. 11 | at Baltimore | 12-8 | W | 68,561 | | |
| Oct. 18 | CINCINANATI | 44-14 | W | 33,288 | | |
| Oct. 25 | CHICAGO | 20-23 | L | 40,089 | | |
| Nov. 1 | at Pittsburgh | 41-31 | W | 58,222 | | |
| Nov. 8 | at Tampa Bay | 31-22 | W | 65,054 | | |
| Nov. 15 | PITTSBURGH | 23-14 | W | 41,104 | | |
| Nov. 22 | NY JETS | 3-24 | L | 37,084 | | |
| Nov. 29 | at Seattle | 18-20 | L | 59,048 | | |
| Dec. 6 | BALTIMORE | 16-14 | W | 31,124 | | |
| Dec. 13 | at Jacksonville | 16-13 | W | 65,657 | | |
| Dec. 20 | at Green Bay | 22-30 | L | 59,888 | | |
| Dec. 26 | MINNESOTA | 16-26 | L | 41,121 | | |
| 1997 (8-8) | | | | | | |

| 1997 (8-8) | | | | | | |
|------------|-----------------|--------|-----|---------|--|--|
| DATE | OPPONENT | SCORE | W/L | ATT | | |
| Aug. 31 | OAKLAND | 24-21* | W | 30,171 | | |
| Sep. 7 | at Miami | 13-16* | L | 64,439 | | |
| Sep. 14 | BYE | | | | | |
| Sep. 21 | BALTIMORE | 10-36 | L | 17,737 | | |
| Sep. 28 | at Pittsburgh | 24-37 | L | 57,507 | | |
| Oct. 5 | at Seattle | 13-16 | L | 49,897 | | |
| Oct. 12 | CINCINNATI | 30-7 | W | 17,071 | | |
| Oct. 19 | WASHINGTON | 28-14 | W | 31,042 | | |
| Oct. 26 | at Arizona | 41-14 | W | 44,030 | | |
| Nov. 2 | JACKSONVILLE | 24-30 | L | 27, 208 | | |
| Nov. 9 | NY GIANTS | 10-6 | W | 26,744 | | |
| Nov. 16 | at Jacksonville | 9-17 | L | 70,070 | | |
| Nov. 23 | BUFFALO | 31-14 | W | 23,571 | | |
| Nov. 27 | at Dallas | 27-14 | W | 63,421 | | |
| Dec.4 | at Cincinnati | 14-41 | L | 49,086 | | |
| Dec. 14 | at Baltimore | 19-21 | L | 60,558 | | |
| Dec. 21 | PITTSBURGH | 16-6 | W | 50,677 | | |
| * Overtime | | | | | | |

| 1996 (8-8) | | | | | | |
|------------|-----------------|--------|-----|--------|--|--|
| DATE | OPPONENT | SCORE | W/L | ATT | | |
| Sep. 1 | KANSAS CITY | 19-20 | L | 27,725 | | |
| Sep. 8 | at Jacksonville | 34-27 | W | 66,468 | | |
| Sep. 15 | BALTIMORE | 29-13 | W | 20,082 | | |
| Sep. 22 | BYE | | | | | |
| Sep. 29 | at Pittsburgh | 16-30 | L | 58,608 | | |
| Oct. 6 | at Cincinnati | 30-27* | W | 44,680 | | |
| Oct. 13 | at Atlanta | 23-13 | W | 35,401 | | |
| Oct. 20 | PITTSBURGH | 23-13 | W | 50,337 | | |
| Oct. 27 | SAN FRANCISCO | 9-10 | L | 53,664 | | |
| Nov. 3 | at Seattle | 16-23 | L | 36,320 | | |
| Nov. 10 | at New Orleans | 31-14 | W | 34,121 | | |
| Nov. 17 | MIAMI | 20-23 | L | 47,358 | | |
| Nov. 24 | CAROLINA | 6-31 | L | 20,107 | | |
| Dec. 1 | at NY Jets | 35-10 | W | 21,731 | | |
| Dec. 8 | JACKSONVILLE | 17-23 | L | 20,196 | | |
| Dec. 15 | CINCINNATI | 13-21 | L | 15,131 | | |
| Dec. 22 | at Baltimore | 24-21 | W | 52,704 | | |
| * Overtime | | | | | | |

| 1995 (7-9) | | | | | | |
|------------|-----------------|--------|-----|--------|--|--|
| DATE | OPPONENT | SCORE | W/L | ATT | | |
| Sep. 3 | at Jacksonville | 10-3 | W | 72,363 | | |
| Sep. 10 | PITTSBURGH | 17-34 | L | 44,122 | | |
| Sep. 17 | CLEVELAND | 7-14 | L | 36,077 | | |
| Sep. 24 | at Cincinnati | 38-28 | W | 46,332 | | |
| Oct. 1 | JACKSONVILLE | 16-17 | L | 36,346 | | |
| Oct. 8 | at Minnesota | 17-23* | L | 56,430 | | |
| Oct. 15 | BYE | | | | | |
| Oct. 22 | at Chicago | 32-35 | L | 63,545 | | |
| Oct. 29 | TAMPA BAY | 19-7 | W | 31,489 | | |
| Nov. 5 | at Cleveland | 37-10 | W | 57,881 | | |
| Nov. 12 | CINCINNATI | 25-32 | L | 32,998 | | |
| Nov. 19 | at Kansas City | 13-20 | L | 77,576 | | |
| Nov. 26 | DENVER | 42-33 | W | 36,113 | | |
| Dec. 3 | at Pittsburgh | 7-21 | L | 56,013 | | |
| Dec. 10 | DETROIT | 17-24 | L | 35,842 | | |
| Dec. 17 | NY JETS | 23-6 | W | 35,873 | | |
| Dec. 24 | at Buffalo | 28-17 | W | 45,253 | | |
| * Overtime | | | | | | |

| 1994 (2-14) | | | | | | |
|-------------|-----------------|-------|-----|--------|--|--|
| DATE | OPPONENT | SCORE | W/L | ATT | | |
| Sep. 4 | at Indianapolis | 21-45 | L | 47,372 | | |
| Sep. 11 | at Dallas | 17-20 | L | 64,402 | | |
| Sep. 18 | BUFFALO | 7-15 | L | 55,424 | | |
| Sep. 25 | CINCINNATI | 20-13 | W | 44,253 | | |
| Oct. 3 | at Pittsburgh | 14-30 | L | 57,274 | | |
| Oct. 9 | BYE | | | | | |
| Oct. 13 | CLEVELAND | 8-11 | L | 50-364 | | |
| Oct. 24 | at Philadelphia | 6-21 | L | 65,233 | | |
| Oct. 30 | at L.A. Raiders | 14-17 | L | 40,473 | | |
| Nov. 6 | PITTSBURGH | 9-12* | L | 47,822 | | |
| Nov. 13 | at Cincinnati | 31-34 | L | 54,908 | | |
| Nov. 21 | NY GIANTS | 10-13 | L | 53,201 | | |
| Nov. 27 | at Cleveland | 10-34 | L | 65,088 | | |
| Dec. 4 | ARIZONA | 12-30 | L | 39,821 | | |
| Dec. 11 | SEATTLE | 14-16 | L | 31,453 | | |
| Dec. 18 | at Kansas City | 9-31 | L | 79,319 | | |
| Dec. 24 | NY JETS | 24-10 | W | 31,176 | | |
| * Overtime | | | | | | |

| 1993 | (12-4, AFC CEN | TRAL CHA | AMPIO | VS) |
|---------|------------------|----------|-------|--------|
| DATE | OPPONENT | SCORE | W/L | ATT |
| Sep. 5 | at New Orleans | 21-33 | L | 69,029 |
| Sep.12 | KANSAS CITY | 30-0 | W | 59,780 |
| Sep. 19 | at San Diego | 17-18 | L | 58,519 |
| Sep. 26 | L.A. RAMS | 13-28 | L | 53,072 |
| Oct. 3 | BYE | | | |
| Oct. 11 | at Buffalo | 7-35 | L | 79,613 |
| Oct. 17 | at New England | 28-14 | W | 51,037 |
| Oct. 24 | CINCINNATI | 28-12 | W | 50,039 |
| Oct. 31 | BYE | | | |
| Nov. 7 | SEATTLE | 24-14 | W | 50,447 |
| Nov. 14 | at Cincinnati | 38-3 | W | 42,347 |
| Nov. 21 | at Cleveland | 27-20 | W | 71,668 |
| Nov. 28 | PITTSBURGH | 23-3 | W | 61,238 |
| Dec. 5 | ATLANTA | 33-17 | W | 58,186 |
| Dec. 12 | CLEVELAND | 19-17 | W | 58,720 |
| Dec. 19 | at Pittsburgh | 26-17 | W | 57,592 |
| Dec. 25 | at San Francisco | 10-7 | W | 61,744 |
| Jan. 2 | NY JETS | 24-0 | W | 61,040 |
| Jan. 16 | KANSAS CITY | 20-28 | L | 64,011 |
| | | | | |

| | 1992 (10-6, AFC | WILD CA | RD) | |
|------------|-----------------|---------|-----|--------|
| DATE | OPPONENT | SCORE | W/L | ATT |
| Sep. 6 | PITTSBURGH | 24-29 | L | 63,713 |
| Sep. 13 | at Indianapolis | 20-10 | W | 44,851 |
| Sep. 20 | KANSAS CITY | 23-20* | W | 60,955 |
| Sep. 27 | SAN DIEGO | 27-0 | W | 57,491 |
| Oct. 4 | BYE | | | |
| Oct. 11 | at Cincinnati | 38-24 | W | 54,254 |
| Oct. 18 | at Denver | 21-27 | L | 74,827 |
| Oct. 25 | CINCINNATI | 26-10 | W | 58,701 |
| Nov. 1 | at Pittsburgh | 20-21 | L | 58,074 |
| Nov. 8 | CLEVELAND | 14-24 | L | 57,348 |
| Nov. 15 | at Minnesota | 17-13 | W | 56,726 |
| Nov. 22 | at Miami | 16-19 | L | 63,597 |
| Nov. 26 | at Detroit | 24-21 | W | 73,711 |
| Dec. 7 | CHICAGO | 24-7 | W | 62,193 |
| Dec. 13 | GREEN BAY | 14-16 | L | 57,285 |
| Dec. 20 | at Cleveland | 17-14 | W | 59,898 |
| Dec. 27 | BUFFALO | 27-3 | W | 61,742 |
| Jan. 3 | at Buffalo | 38-41* | L | 75,141 |
| * Overtime | | | | |

| 1991 | (11-5, AFC CEN | TRAL CHA | MPIOI | NS) |
|------------|----------------|----------|-------|--------|
| DATE | OPPONENT | SCORE | W/L | ATT |
| Sep. 1 | L.A. RAIDERS | 47-17 | W | 61,367 |
| Sep. 8 | at Cincinnati | 30-7 | W | 56,463 |
| Sep. 16 | KANSAS CITY | 17-7 | W | 61,058 |
| Sep. 22 | at New England | 20-24 | L | 30,702 |
| Sep. 29 | BYE | | | |
| Oct. 6 | DENVER | 42-14 | W | 59,145 |
| Oct. 13 | at NY Jets | 23-20 | W | 70,758 |
| Oct. 20 | at Miami | 17-13 | W | 60,705 |
| Oct. 27 | CINCINNATI | 25-3 | W | 58,634 |
| Nov. 3 | at Washington | 13-16* | L | 55,096 |
| Nov. 10 | DALLAS | 26-23* | W | 63,001 |
| Nov. 17 | CLEVELAND | 28-24 | W | 58,155 |
| Nov. 24 | at Pittsburgh | 14-26 | L | 45,795 |
| Dec. 2 | PHILADELHIA | 6-13 | L | 62,141 |
| Dec. 8 | PITTSBURGH | 31-6 | W | 59,225 |
| Dec. 15 | at Cleveland | 17-14 | W | 55,680 |
| Dec. 21 | at NY Giants | 20-24 | L | 63,421 |
| Dec. 29 | NY JETS | 17-10 | W | 61,485 |
| Jan. 4 | at Denver | 24-26 | L | 75,301 |
| * Overtime | | | | |

| 1990 | 0 (9-7, AFC CENT | RAL CHA | MPION | IS) |
|------------|------------------|---------|-------|--------|
| DATE | OPPONENT | SCORE | W/L | ATT |
| Sep. 9 | at Atlanta | 27-47 | L | 56,222 |
| Sep. 16 | at Pittsburgh | 9-20 | L | 54,814 |
| Sep. 23 | INDIANAPOLIS | 24-10 | W | 50,093 |
| Sep. 30 | at San Diego | 17-7 | W | 48,762 |
| Oct. 7 | SAN FRANCISCO | 21-24 | L | 59,931 |
| Oct. 14 | CINCINNATI | 48-17 | W | 53,501 |
| Oct. 21 | NEW ORLEANS | 23-10 | W | 57,908 |
| Oct. 28 | NY JETS | 12-17 | L | 56,337 |
| Nov. 4 | at L.A. Rams | 13-17 | L | 52,628 |
| Nov. 11 | BYE | | | |
| Nov. 18 | at Cleveland | 35-23 | W | 76,726 |
| Nov. 26 | BUFFALO | 27-24 | W | 60,130 |
| Dec. 2 | at Seattle | 10-13* | L | 57,592 |
| Dec. 9 | CLEVELAND | 58-14 | W | 54,469 |
| Dec. 16 | at Kansas City | 27-10 | W | 61,756 |
| Dec. 23 | at Cincinnati | 20-40 | L | 60,044 |
| Dec. 30 | PITTSBURGH | 34-14 | W | 56,906 |
| Jan. 6 | at Cincinnati | 14-41 | L | 60,012 |
| * Overtime | | | | |
| | | | | |

| | 1989 (9-7, AFC | WILD CA | DD) | |
|------------|----------------|---------|-----|--------|
| DATE | OPPONENT | SCORE | W/L | ATT |
| Sep. 10 | at Minnesota | 7-38 | L | 54,015 |
| Sep. 17 | at San Diego | 34-27 | W | 42,013 |
| Sep. 24 | BUFFALO | 41-47* | L | 57,278 |
| Oct. 1 | MIAMI | 39-7 | W | 53,326 |
| Oct. 8 | at New England | 13-23 | L | 59,828 |
| Oct. 15 | at Chicago | 33-28 | W | 64,383 |
| Oct. 22 | PITTSBURGH | 27-0 | W | 59,091 |
| Oct. 29 | at Cleveland | 17-28 | L | 78,765 |
| Nov. 5 | DETROIT | 35-31 | W | 48,056 |
| Nov. 13 | CINCINNATI | 26-24 | W | 60,694 |
| Nov. 19 | L.A. RAIDERS | 23-7 | W | 59,198 |
| Nov. 26 | at Kansas City | 0-34 | L | 51,342 |
| Dec. 3 | at Pittsburgh | 23-16 | W | 40,541 |
| Dec. 10 | TAMPA BAY | 20-17 | W | 54,532 |
| Dec. 17 | at Cincinnati | 7-61 | L | 47,510 |
| Dec. 23 | CLEVELAND | 20-24 | L | 58,852 |
| Dec. 31 | PITTSBURGH | 23-26* | L | 58,306 |
| * Overtime | | | | |

| | 1988 (10-6, AFC | WILD CA | RD) | |
|-------------------|-----------------|---------|-----|--------|
| DATE | OPPONENT | SCORE | W/L | ATT |
| Sep. 4 | at Indianapolis | 17-14* | W | 57,251 |
| Sep. 11 | L.A. RAIDERS | 38-35 | W | 46,050 |
| Sep. 18 | at NY Jets | 3-45 | L | 64,683 |
| Sep. 25 | NEW ENGLAND | 31-6 | W | 38,646 |
| Oct. 2 | at Philadelphia | 23-32 | L | 64,692 |
| Oct. 9 | KANSAS CITY | 7-6 | W | 39,134 |
| Oct. 16 | at Pittsburgh | 34-14 | W | 52,229 |
| Oct. 23 | at Cincinnati | 21-44 | L | 54,659 |
| Oct. 30 | WASHINGTON | 41-17 | W | 48,781 |
| Nov. 7 | CLEVELAND | 24-17 | W | 51,467 |
| Nov. 13 | at Seattle | 24-27 | L | 60,446 |
| Nov. 20 | PHOENIX | 38-20 | W | 43,843 |
| Nov. 24 | at Dallas | 25-17 | W | 50,845 |
| Dec. 4 | PITTSBURGH | 34-37 | L | 47,791 |
| Dec. 11 | CINCINNATI | 41-6 | W | 50,269 |
| Dec. 18 | at Cleveland | 23-28 | L | 74,610 |
| Dec. 24 | at Cleveland | 24-23 | W | 74,977 |
| Jan. 1 * Overtime | at Buffalo | 10-17 | L | 79,532 |

| | 1987 (9-6, AF | WILD CA | RD) | |
|------------|------------------|-------------|------------|-------------|
| DATE | OPPONENT | SCORE | W/L | ATT |
| Sep. 13 | L.A. RAMS | 20-16 | W | 33,186 |
| Sep. 20 | at Buffalo | 30-34 | L | 56,534 |
| Sep. 27 | L.A. RAIDERS | Canceled du | ie to play | ers' strike |
| +Oct. 4 | at Denver | 40-10 | W | 38,494 |
| +Oct. 11 | at Cleveland | 15-10 | W | 38,927 |
| +Oct. 18 | NEW ENGLAND | 7-21 | L | 26,294 |
| Oct. 25 | ATLANTA | 37-33 | W | 29,062 |
| Nov. 1 | at Cincinnati | 31-29 | W | 52,700 |
| Nov. 8 | at San Francisco | 20-27 | L | 59,740 |
| Nov. 15 | at Pittsburgh | 23-3 | W | 56,177 |
| Nov. 22 | CLEVELAND | 7-40 | L | 51,161 |
| Nov. 29 | at Indianapolis | 27-51 | L | 54,999 |
| Dec. 6 | SAN DIEGO | 33-18 | W | 31,714 |
| Dec. 13 | at New Orleans | 10-24 | L | 68,257 |
| Dec. 20 | PITTSBURGH | 24-16 | W | 38,683 |
| Dec. 27 | CINCINNATI | 21-17 | W | 49,775 |
| Jan. 3 | SEATTLE | 23-20* | W | 49,622 |
| Jan. 10 | at Denver | 10-34 | L | 75,968 |
| + Replacer | nent games | * Overtime | | |

ALL-TIME RESULTS

| | | | | | | ALL IIIIL | | | | | | | | |
|--------------------|----------------------------|-----------------|--------|------------------|--------------------|------------------------------|----------------|--------|-------------------------|--------------------|--------------------------|---------|--------|--------|
| | 1986 (| 5-11) | | | I . | 1981 (| (7-9) | | | ı | 1977 | ' (8-6) | | |
| DATE | OPPONENT | SCORE | W/L | ATT | DATE | OPPONENT | SCORE | W/L | ATT | DATE | OPPONENT | SCORE | W/L | ATT |
| Sep. 7 | at Green Bay | 31-3 | W | 54,065 | Sep. 6 | at L.A. Rams | 27-20 | W | 63,198 | Sep. 18 | NY JETS | 20-0 | W | 39,488 |
| Sep. 14 | CLEVELAND | 20-23 | L | 46,049 | Sep. 13 | at Cleveland | 9-3 | W | 79,483 | Sep. 25 | at Green Bay | 16-10 | W | 55,071 |
| Sep. 21 | at Kansas City | 13-27 | L | 43,699 | Sep. 20 | MIAMI | 10-16 | L | 47,379 | Oct. 2 | at Miami | 7-27 | L | 49,619 |
| Sep. 29 | PITTSBURGH | 16-22* | L | 42,001 | Sep. 27 | at NY Jets | 17-33 | L | 50,309 | Oct. 9 | PITTSBURGH | 27-10 | W | 49,226 |
| Oct. 5 | at Detroit | 13-24 | L | 41,960 | Oct. 4 | CINCINNATI | 17-10 | W | 44,350 | Oct. 16 | CLEVELAND | 23-24 | L | 47,888 |
| Oct. 12 | CHICAGO | 7-20 | L | 46,026 | Oct. 11 | SEATTLE | 35-17 | W | 42,671 | Oct. 23 | at Pittsburgh | 10-27 | L | 48,517 |
| Oct. 19 | at Cincinnati | 28-31 | L | 53,844 | Oct. 18 | at New England | 10-38 | L | 60,474 | Oct. 30 | at Cincinnati | 10-13* | L | 53,194 |
| Oct. 26 | L.A.RAIDERS | 17-28 | L | 41,641 | Oct. 26 | at Pittsburgh | 13-26 | L | 52,732 | Nov. 6 | CHICAGO | 47-0 | W | 47,226 |
| Nov. 2 | at Miami | 7-28 | L | 43,804 | Nov. 1 | at Cincinnati | 21-34 | L | 54,736 | Nov. 13 | at Oakland | 29-34 | L | 53,667 |
| Nov. 9 | CINCINNATI | 32-28 | W | 32,130 | Nov. 8 | OAKLAND | 17-16 | W | 45,519 | Nov. 20 | at Seattle | 22-10 | W | 61,519 |
| Nov. 16 | at Pittsburgh | 10-21 | L | 49,724 | Nov. 15 | at Kansas City | 10-23 | L | 73,984 | Nov. 27 | KANSAS CITY | 34-20 | W | 42,934 |
| Nov. 23 | INDIANAPOLIS | 31-17 | W | 31,792 | Nov. 22 | NEW ORLEANS | 24-27 | Ļ | 49,581 | Dec. 4 | DENVER | 14-24 | L | 46,875 |
| Nov. 30 | at Cleveland | 10-13* | L | 62,309 | Nov. 29 | ATLANTA | 27-31 | L | 40,201 | Dec. 11 | at Cleveland | 19-15 | W | 30,898 |
| Dec. 7 | at San Diego | 0-27 | L | 40,103 | Dec. 3 | CLEVELAND | 17-13 | W | 44,502 | Dec. 18 * Overtime | CINCINNATI | 21-16 | W | 46,212 |
| Dec. 14 | MINNESOTA BUFFALO | 23-10 | W | 32,738 | Dec. 13 | at San Francisco | 6-28 | L W | 55,707 | Overtime | | | | |
| Dec. 21 * Overtime | BUFFALO | 16-7 | VV | 31,409 | Dec. 20 | PITTSBURGH | 21-20 | VV | 41,056 | | 4076 | (F 0) | | |
| Overtime | | | | | 100 | 0 (11-5, AFC CEN | TDAL CH | A MDIO | vie) | DATE | OPPONENT | SCORE | W/L | ATT |
| | 1985 (| F-11\ | | | DATE | OPPONENT | SCORE | W/L | ATT | Sep. 12 | TAMPA BAY | 20-0 | W | 42,228 |
| DATE | OPPONENT | SCORE | W/L | ATT | Sep. 7 | at Pittsburgh | 17-31 | L | 54,386 | Sep. 12 Sep. 19 | at Buffalo | 13-3 | W | 61,364 |
| Sep. 8 | MIAMI | 26-23 | W | 47,656 | Sep. 7 Sep. 15 | at Cleveland | 16-7 | W | 80,243 | Sep. 19 Sep. 26 | OAKLAND | 13-14 | L | 42,338 |
| Sep. 6 Sep. 15 | at Washington | 13-16 | L | 53,553 | Sep. 13 | BALTIMORE | 21-16 | W | 47,878 | Oct. 3 | at New Orleans | 31-26 | W | 51,973 |
| Sep. 13 | at Pittsburgh | 0-20 | Ĺ | 58,572 | Sep. 21 | at Cincinnati | 13-10 | W | 50,413 | Oct. 10 | DENVER | 17-3 | W | 47,928 |
| Sep. 29 | DALLAS | 10-17 | Ĺ | 49,686 | Oct. 5 | SEATTLE | 7-26 | Ľ | 46,860 | Oct. 17 | at San Diego | 27-30 | Ľ | 31,565 |
| Oct. 6 | at Denver | 20-31 | Ĺ | 74,699 | Oct. 12 | at Kansas City | 20-21 | Ĺ | 75,048 | Oct. 24 | CINCINNATI | 7-27 | Ĺ | 45,499 |
| Oct. 13 | CLEVELAND | 6-21 | Ĺ | 38,386 | Oct. 12 | TAMPA BAY | 20-21 | W | 48,167 | Nov. 1 | at Baltimore | 14-38 | Ĺ | 60,020 |
| Oct. 20 | CINCINNATI | 44-27 | w | 35,590 | Oct. 15 | CINCINNATI | 23-3 | W | 49,189 | Nov. 7 | CLEVELAND | 7-21 | Ĺ | 39,828 |
| Oct. 27 | at St. Louis | 20-10 | W | 43,190 | Nov. 2 | at Denver | 20-16 | W | 74,717 | Nov. 14 | at Cincinnati | 27-31 | Ĺ | 53,243 |
| Nov. 3 | KANSAS CITY | 23-20 | W | 41,238 | Nov. 10 | NEW ENGLAND | 38-34 | W | 51,524 | Nov. 14 Nov. 21 | at Pittsburgh | 16-32 | Ĺ | 47,947 |
| Nov. 10 | at Buffalo | 0-20 | L | 21,881 | Nov. 16 | at Chicago | 10-6 | W | 59,390 | Nov. 28 | ATLANTA | 20-14 | W | 25,838 |
| Nov. 10 | PITTSBURGH | 7-30 | L | 45,977 | Nov. 23 | at NY Jets | 28-31* | L | 52,358 | Dec. 5 | at Cleveland | 10-13 | L | 56,025 |
| Nov. 17 | SAN DIEGO | 37-35 | W | 34,336 | Nov. 30 | CLEVELAND | 14-17 | L | 61,514 | Dec. 5 | PITTSBURGH | 0-13 | Ĺ | 44,743 |
| Dec. 1 | at Cincinnati | 27-45 | L | 46,140 | Dec. 4 | PITTSBURGH | 6-0 | W | 53,960 | Dec. 11 | FILISBURGH | 0-21 | L | 44,743 |
| Dec. 1 Dec. 8 | NY GIANTS | 14-35 | L | 36,576 | Dec. 4 Dec. 14 | at Green Bay | 22-3 | W | 53,201 | | 4075 | (40.4) | | |
| Dec. 6 Dec. 15 | | 21-28 | | 50,793 | | | 20-16 | W | | | | (10-4) | | |
| Dec. 15 Dec. 22 | at Cleveland | 16-34 | L L | 55,818 | Dec. 21 Dec. 28 | MINNESOTA at Oakland | 7-27 | L | 51,064 52,762 | DATE | OPPONENT | SCORE | W/L | ATT |
| Dec. 22 | at Indianapolis | 16-34 | L | 33,818 | * Overtime | at Oakland | 1-21 | L | 52,762 | Sep. 21 | at New England | 7-0 | W | 51,934 |
| | 4004 (| 0.40\ | | | Overtime | | | | | Sep. 28 | SAN DIEGO | 33-17 | W | 33,765 |
| | 1984 (| | | | | 4070 (44 5 4 5 0 | | | | Oct. 5 | CINCINNATI | 19-21 | L | 42,412 |
| DATE | OPPONENT | SCORE | W/L | ATT | | 1979 (11-5, AFC | | | | Oct. 12 | at Cleveland | 40-10 | W | 46,531 |
| Sep. 2 | L.A. RAIDERS | 14-24 | L | 49,092 | DATE | OPPONENT | SCORE | W/L | ATT | Oct. 19 | WASHINGTON | 13-10 | W | 49,566 |
| Sep. 9 | INDIANAPOLIS | 21-35 | L | 43,820 | Sep. 2 | at Washington | 29-27 | W | 54,582 | Oct. 26 | DETROIT | 24-8 | W | 46,904 |
| Sep. 16 | at San Diego | 14-31 | Ļ | 52,266 | Sep. 9 | at Pittsburgh | 7-38 | L | 49,792 | Nov. 2 | at Kansas City | 17-13 | W | 62,989 |
| Sep. 23 | at Atlanta | 10-42 | L | 45,248 | Sep. 16 | KANSAS CITY | 20-6 | W | 45,684 | Nov. 9 | at Pittsburgh | 17-24 | L | 49,460 |
| Sep. 30 | NEW ORLEANS | 10-27 | L | 43,108 | Sep. 23 | at Cincinnati | 30-27* | W | 45,615 | Nov. 16 | MIAMI | 20-19 | W | 48,892 |
| Oct. 7 | at Cincinnati | 3-13 | L | 43,637 | Sep. 30 | CLEVELAND | 31-10 | W | 48,915 | Nov. 24 | PITTSBURGH | 9-32 | L | 49,947 |
| Oct. 14 | at Miami | 10-28 | L | 54,080 | Oct. 7 | ST. LOUIS | 17-24 | L | 53,043 | Nov. 30 | at Cincinnati | 19-23 | L | 46,128 |
| Oct. 21 | SAN FRANCISCO | 21-34 | L | 39,900 | Oct. 14 | at Baltimore | 28-16 | W | 45,021 | Dec. 7 | at San Francisco | 27-13 | W | 44,015 |
| Oct. 28 | CINCINNATI | 13-31 | L | 34,010 | Oct. 21 | at Seattle | 14-34 | L | 60,705 | Dec. 14 | at Oakland | 27-26 | W | 50,719 |
| Nov. 4 | at Pittsburgh | 7-35 | L | 48,892 | Oct. 28 | NY JETS | 27-24* | W | 45,825 | Dec. 21 | CLEVELAND | 21-10 | W | 43,770 |
| Nov. 11 | at Kansas City | 17-16 | W | 44,464 | Nov. 5 | at Miami | 9-6 | W | 70,273 | | | | | |
| Nov. 18 | NY JETS | 31-20 | W | 40,141 | Nov. 11 | OAKLAND | 31-17 | W | 48,614 | | | (7-7) | | |
| Nov. 25 | at Cleveland | 10-27 | L | 46,077 | Nov. 18 | CINCINNATI | 42-21 | W | 49,829 | DATE | OPPONENT | SCORE | W/L | ATT |
| Dec. 2 | PITTSBURGH | 23-20* | W | 39,786 | Nov. 22 | at Dallas | 30-24 | W | 63,897 | Sep. 15 | SAN DIEGO | 21-14 | W | 25,317 |
| Dec. 9 | at L.A. Rams | 16-27 | L | 49,092 | Dec. 2 | at Cleveland | 7-14 | L | 69,112 | Sep. 22 | at Cleveland | 7-20 | L | 55,242 |
| Dec. 16 | CLEVELAND | 20-27 | L | 33,676 | Dec. 10 | PITTSBURGH | 20-17 | W | 55,293 | Sep. 29 | KANSAS CITY | 7-17 | L | 28,538 |
| * Overtime | | | | | Dec. 16 | PHILADELPHIA | 20-26 | L | 49,407 | Oct. 6 | PITTSBURGH | 7-13 | L | 30,049 |
| | | | | | Dec. 23 | DENVER | 13-7 | W | 48,776 | Oct. 13 | at Minnesota | 10-51 | L | 48,006 |
| | 1983 (| | | | Dec. 29 | at San Diego | 17-14 | w | 51,192 | Oct. 20 | ST. LOUIS | 27-31 | L | 26,371 |
| DATE | OPPONENT | SCORE | W/L | ATT | Jan. 6 | at Pittsburgh | 13-27 | L | 50,475 | Oct. 27 | at Cincinnati | 34-21 | W | 55,434 |
| Sep. 4 | GREEN BAY | 38-41* | L | 44,073 | * Overtime | | | | | Nov. 3 | at NY Jets | 27-22 | W | 47,218 |
| Sep. 11 | at L.A. Raiders | 6-20 | L | 37,526 | | 4070 (40.0 450 | | | | Nov. 10 | at Buffalo | 21-9 | W | 79,144 |
| Sep. 18 | PITTSBURGH | 28-40 | L | 44,150 | D | 1978 (10-6, AFC | | , | | Nov. 17 | CINCINNATI | 20-3 | W | 44,054 |
| Sep. 25 | at Buffalo | 13-30 | L | 60,070 | DATE | OPPONENT of Atlanta | SCORE | W/L | ATT F7 220 | Nov. 24 | DALLAS | 0-10 | L | 49,775 |
| Oct. 2 | at Pittsburgh | 10-17 | L | 56,901 | Sep. 3 | at Atlanta | 14-20 | L | 57,328 | Dec. 1 | at Pittsburgh | 13-10 | W | 41,195 |
| Oct. 9 | DENVER | 14-26 | L | 44,209 | Sep. 10 | at Kansas City | 20-17 | W | 40,213 | Dec. 8 | at Denver | 14-37 | L W | 46,942 |
| Oct. 16 | at Minnesota | 14-34 | L | 58,910 | Sep. 17 | SAN FRANCISCO LOS ANGELES | 20-19 | | 46,161 | Dec. 15 | CLEVELAND | 28-24 | VV | 33,299 |
| Oct. 23 | KANSAS CITY | 10-13* | L | 39,462 | Sep. 24 | | 6-10 | L | 45,749 | | 4070 | (4.40) | | |
| Oct. 30 | at Cleveland CINCINNATI | 19-25* 14-55 | L L | 68,851 39,706 | Oct. 1 Oct. 8 | at Cleveland at Oakland | 16-13 | W L | 72,776 | | | (1-13) | | |
| Nov. 6 | DETROIT | 27-17 | W | 40,660 | Oct. 15 | BUFFALO | 17-21 17-10 | W | 52,550 47,727 | DATE | OPPONENT | SCORE | W/L | ATT |
| Nov. 13 Nov. 20 | at Cincinnati | 10-38 | L | 46,375 | Oct. 13 | at Pittsburgh | 24-17 | W | 48,021 | Sep. 16 | at NY Giants | 14-34 | L | 57,979 |
| Nov. 27 | | 24-33 | Ĺ | 38,625 | Oct. 29 | at Cinncinnati | 13-28 | L | | Sep. 23 | at Cincinnati | 10-24 | L | 51,823 |
| Dec. 4 | at Tampa Bay MIAMI | 17-24 | L | 39,434 | Nov. 5 | CLEVELAND | 14-10 | W | 50,532 | Sep. 30 | PITTSBURGH | 7-36 | L | 39,331 |
| Dec. 4 Dec. 11 | CLEVELAND | 34-27 | W | 29,746 | Nov. 12 | at New England | 26-23 | W | 45,827 60,356 | Oct. 7 | LA RAMS | 26-31 | L | 34,875 |
| | at Baltimore | 10-20 | Ľ | 20,418 | | MIAMI | 35-30 | W | 50,290 | Oct. 14 | DENVER | 20-48 | L | 32,801 |
| Dec. 18 * Overtime | at Daitiiii016 | 10-20 | L | 20,410 | Nov. 20 Nov. 26 | CINCINNATI | 35-30 17-10 | W | 43,245 | Oct. 21 | at Cleveland | 13-42 | L | 61,146 |
| Overtime | | | | | Dec. 3 | PITTSBURGH | | L | | Oct. 28 | at Chicago | 14-35 | L | 43,755 |
| | 4000 | (4.0) | | | Dec. 3 Dec. 10 | at New Orleans | 3-13 17-12 | W | 54,261 63,169 | Nov. 4 | at Baltimore | 31-27 | W | 52,707 |
| DATE | 1982 (| | 10/7 | *** | Dec. 10 Dec. 17 | SAN DIEGO | 24-45 | L VV | 49,554 | Nov. 11 | CLEVELAND | 13-23 | L | 37,230 |
| DATE Son 12 | OPPONENT at Cinginnati | SCORE | W/L | ATT F2 269 | Dec. 24 | at Miami | 17-9 | w | 70,036 | Nov. 18 | at Kansas City | 14-38 | L | 68,444 |
| Sep. 12 | at Cincinnati | 6-27 | L | 52,268 | Dec. 24 Dec. 31 | at New England | 31-14 | W | 61,297 | Nov. 25 | NEW ENGLAND | 0-32 | L | 27,344 |
| Sep. 19 | SEATTLE | 23-21 | W | 43,117 | Jan. 7 | at Pittsburgh | 5-34 | L VV | 49,417 | Dec. 2 | OAKLAND at Dittahusah | 6-17 | L | 25,801 |
| Nov. 21 | PITTSBURGH | 10-24 | L | 42,338 | Juli. / | at i ittaburgii | J-J4 | _ | -3, - 11 | Dec. 9 | at Pittsburgh | 7-33 | L | 38,004 |
| Nov. 28 | at New England | 21-29 | L | 33,602 | | | | | | Dec. 16 | CINCINNATI | 24-27 | L | 21,955 |
| Dec. 5 | at NY Giants | 14-17 | L | 71,184 | | | | | | | | | | |
| Dec. 13 | DALLAS et Bhiladelphia | 7-37 | L | 51,808 | I | | | | | l | | | | |
| Dec. 19 | at Philadelphia | 14-35 | L | 44,119 | I | | | | | l | | | | |
| Dec. 26 | CLEVELAND | 14-20 | L | 36,559 | | | | | | | | | | |
| Jan. 2 | CINCINNATI | 27-35 | L | 26,522 | I | | | | | l | | | | |
| INOTE: STIIKE- | -shortened season | | | | I | | | | | l | | | | |
| | | | | | - | | | | | - | | | | |
| | | | | | | | | | | | | | | |

ALL-TIME RESULTS

| | | | | | | ALLETIN | E KESU | | |
|--------------------|---------------------------------|----------------|--------|------------------|--------------------|------------------------------|----------------|----------|------------------|
| | 1972 (| 1-13) | | | ı | 1967 (9-4-1, AFL | EAST CHAN | (PIONS | |
| DATE | OPPONENT | SCORE | W/L | ATT | DATE | OPPONENT | SCORE | W/L | ATT |
| Sep. 17 | at Denver | 17-30 | L | 51,656 | Sep. 9 | KANSAS CITY | 20-25 | L | 28,003 |
| Sep. 24 Oct. 1 | at Miami NY JETS | 13-34 26-20 | L W | 77,821 51,423 | Sep. 17 Sep. 24 | at Buffalo at San Diego | 20-3 3-13 | W L | 41,384 36,032 |
| Oct. 9 | OAKLAND | 0-34 | Ľ | 51,378 | Oct. 1 | DENVER | 10-6 | w | 21,798 |
| Oct. 15 | at Pittsburgh | 7-24 | L | 42,929 | Oct. 15 | at New York | 28-28 | Т | 62,729 |
| Oct. 22 | CLEVELAND | 17-23 | L | 38,113 | Oct. 22 | at Kansas City | 24-19 | W | 46,365 |
| Oct. 29 | at Cincinnati | 7-30 | L | 59,409 | Oct. 29 | BUFFALO | 10-3 | W | 30,060 |
| Nov. 5 Nov. 12 | at Cleveland PHILADELPHIA | 0-20 | L | 61,985 | Nov. 5 | at Boston | 7-18 | L W | 19,422 |
| Nov. 12 Nov. 19 | GREEN BAY | 17-18 10-23 | L L | 34,175 41,752 | Nov. 12 Nov. 26 | at Denver BOSTON | 20-18 27-6 | W | 30,392 28,044 |
| Nov. 26 | at San Diego | 20-34 | Ĺ | 46,289 | Dec. 3 | MIAMI | 17-14 | W | 20,979 |
| Dec. 3 | at Atlanta | 10-20 | L | 58,850 | Dec. 10 | OAKLAND | 7-19 | L | 36,375 |
| Dec. 10 | PITTSBURGH | 3-9 | L | 36,528 | Dec. 16 | SAN DIEGO | 24-17 | W | 19,870 |
| Dec. 17 | CINCINNATI | 17-61 | L | 32,482 | Dec. 23 | at Miami | 41-10 | <u>W</u> | 25,982 |
| | 1071 (/ | 1.0.4) | | | Dec. 31 | at Oakland | 7-40 | L | 53,330 |
| DATE | 1971 (⁴ OPPONENT | SCORE | W/L | ATT | | 196 | 66 (3-11) | | |
| Sep. 19 | at Cleveland | 0-31 | L | 73,387 | DATE | OPPONENT | SCORE | W/L | ATT |
| Sep. 26 | KANSAS CITY | 16-20 | L | 46,498 | Sep. 3 | DENVER | 45-7 | W | 30,156 |
| Oct. 3 | NEW ORLEANS | 13-13 | Ţ | 47,966 | Sep. 10 | OAKLAND | 31-0 | W | 31,763 |
| Oct. 10 | at Washington | 13-22 | Ļ | 55,041 | Sep. 18 | at New York | 13-52 | Ļ | 54,681 |
| Oct. 17 Oct. 24 | DETROIT at Pittsburgh | 7-31 16-23 | L L | 45,885 45,872 | Sep. 25 Oct. 2 | at Buffalo at Denver | 20-27 38-40 | L L | 42,526 27,203 |
| Oct. 31 | CINCINNATI | 10-25 | w | 37,947 | Oct. 2 | NEW YORK | 24-0 | w | 30,823 |
| Nov. 7 | at New England | 20-28 | Ĺ | 53,155 | Oct. 23 | MIAMI | 13-20 | Ĺ | 23,173 |
| Nov. 14 | at Oakland | 21-41 | L | 54,705 | Oct. 30 | at Kansas City | 23-48 | L | 31,676 |
| Nov. 21 | at Cincinnati | 13-28 | L | 59,390 | Nov. 6 | at Oakland | 23-38 | L | 34,102 |
| Nov. 28 | CLEVELAND | 24-37 | L | 37,921 | Nov. 13 | at Boston | 21-27 | L | 23,426 |
| Dec. 5 | PITTSBURGH et Buffele | 29-3 20-14 | W | 37,778 | Nov. 20 Dec. 4 | BUFFALO SAN DIEGO | 20-42 | L L | 27,312 17,569 |
| Dec. 12 Dec. 19 | at Buffalo SAN DIEGO | 49-33 | W | 28,107 35,959 | Dec. 4 Dec. 11 | BOSTON | 22-28 14-38 | Ĺ | 17,309 |
| D00. 10 | O/ II V DILOO | 40 00 | ••• | 00,000 | Dec. 18 | at Miami | 28-29 | Ĺ | 20,045 |
| | 1970 (3 | -10-1) | | | | | | | |
| DATE | OPPONENT | SCORE | W/L | ATT | | | 5 (4-10) | | |
| Sep. 20 | at Pittsburgh | 19-7 10-20 | W | 45,538 | DATE | OPPONENT | SCORE | W/L W | ATT F2 C00 |
| Sep. 27 Oct. 4 | MIAMI at Cincinnati | 20-13 | L W | 39,840 55,094 | Sep. 12 Sep. 19 | NEW YORK BOSTON | 27-21 31-10 | W | 52,680 32,445 |
| Oct. 11 | BALTIMORE | 20-13 | Ľ | 48,050 | Sep. 26 | at Oakland | 17-21 | Ľ | 18,166 |
| Oct. 18 | PITTSBURGH | 3-7 | L | 42,799 | Oct. 3 | at San Diego | 14-31 | L | 28,190 |
| Oct. 25 | at San Diego | 31-31 | Т | 41,427 | Oct. 17 | at Denver | 17-28 | L | 32,492 |
| Nov. 1 | at St. Louis | 0-44 | L | 47,911 | Oct. 24 | KANSAS CITY | 38-36 | W | 34,670 |
| Nov. 8 | at Kansas City | 9-24 | L | 49,810 | Oct. 31 | at Buffalo | 19-17 | W | 44,267 |
| Nov. 15 Nov. 22 | SAN FRANCISCO at Cleveland | 20-30 14-28 | L L | 43,040 74,723 | Nov. 7 Nov. 14 | OAKLAND DENVER | 21-33 21-31 | L L | 35,729 28,126 |
| Nov. 22 | DENVER | 31-21 | w | 35,733 | Nov. 14 | at New York | 14-41 | Ĺ | 55,312 |
| Dec. 7 | CLEVELAND | 10-21 | L | 50,582 | Nov. 28 | at Kansas City | 21-52 | Ĺ | 16,459 |
| Dec. 13 | CINCINNATI | 20-30 | L | 34,435 | Dec. 5 | BUFFALO | 18-29 | L | 23,087 |
| Dec. 20 | at Dallas | 10-52 | L | 50,504 | Dec. 12 | SAN DIEGO | 26-37 | L | 24,120 |
| | 4000 (C.C.) AFI | WILD C | 4 D D) | | Dec. 18 | at Boston | 14-42 | L | 14,508 |
| DATE | 1969 (6-6-2, AFL OPPONENT | SCORE | W/L | ATT | | 196 | 4 (4-10) | | |
| Sep. 14 | at Oakland | 17-21 | L | 49,361 | DATE | OPPONENT | SCORE | W/L | ATT |
| Sep. 21 | at Buffalo | 17-3 | W | 40,146 | Sep. 12 | at San Diego | 21-27 | L | 22,632 |
| Sep. 28 | MIAMI | 22-10 | W | 41,086 | Sep. 19 | OAKLAND | 42-28 | W | 26,482 |
| Oct. 5 | BUFFALO | 28-14 | W | 46,485 | Sep. 27 | at Denver | 38-17 | W | 22,651 |
| Oct. 12 Oct. 19 | at Kansas City at New York | 0-24 17-26 | L L | 45,805 63,841 | Oct. 4 Oct. 11 | at Kansas City BUFFALO | 7-28 17-48 | L L | 22,727 26,218 |
| Oct. 19 | DENVER | 24-21 | W | 45,348 | Oct. 17 | at New York | 21-24 | Ĺ | 32.840 |
| Nov. 2 | at Boston | 0-24 | ï | 19,006 | Oct. 25 | SAN DIEGO | 17-20 | Ĺ | 21,671 |
| Nov. 9 | CINCINNATI | 31-31 | Т | 45,298 | Nov. 1 | at Buffalo | 10-24 | L | 40,119 |
| Nov. 16 | at Denver | 20-20 | Т | 45,002 | Nov. 6 | at Boston | 24-25 | L | 28,161 |
| Nov. 23 | at Miami | 32-7 | W | 27,218 | Nov. 15 | at Oakland | 10-20 | L | 16,375 |
| Nov. 27 | SAN DIEGO NEW YORK | 17-21 | L L | 40,065 51,923 | Nov. 22 Nov. 29 | KANSAS CITY | 19-28 | L L | 17,782 17,560 |
| Dec. 6 Dec. 14 | BOSTON | 26-34 27-23 | w | 39,215 | Dec. 13 | BOSTON NEW YORK | 17-34 33-17 | W | 16,225 |
| Dec. 21 | at Oakland | 7-56 | - ï | 53,539 | Dec. 20 | DENVER | 34-15 | W | 15,839 |
| | 1968 (| (7-7) | | | | 190 | 63 (6-8) | | |
| DATE | OPPONENT | SCORE | W/L | ATT | DATE | OPPONENT | SCORE | W/L | ATT |
| Sep. 9 | KANSAS CITY | 21-26 | L | 45,083 | Sep. 7 | OAKLAND | 13-24 | L | 24,749 |
| Sep. 14 | at Miami | 24-10 | W | 40,067 | Sep. 14 | DENVER | 20-14 | W | 22,855 |
| Sep. 21 | at San Diego | 14-30 | L | 46,217 | Sep. 22 | at New York | 17-24 | L | 9,336 |
| Sep. 29 Oct. 6 | OAKLAND MIAMI | 15-24 7-24 | L L | 46,098 36,109 | Sep. 28 Oct. 6 | at Buffalo at Kansas City | 31-20 7-28 | W L | 32,340 27,801 |
| Oct. 13 | at Boston | 16-0 | W | 32,502 | Oct. 13 | at Denver | 33-24 | W | 24,087 |
| Oct. 20 | NEW YORK | 14-20 | Ľ | 51,710 | Oct. 13 | BUFFALO | 28-14 | W | 23,948 |
| Oct. 27 | at Buffalo | 30-7 | W | 34,339 | Oct. 27 | KANSAS CITY | 28-7 | W | 26,331 |
| Nov. 3 | at Cincinnati | 27-17 | W | 24,012 | Nov. 1 | at Boston | 3-45 | L | 31,185 |
| Nov. 10 | at New York | 7-26 | L | 60,242 | Nov. 10 | NEW YORK | 31-27 | W | 23,615 |
| Nov. 17 | DENVER | 38-17 | W | 36,075 | Dec. 1 | at San Diego | 0-27 28-46 | L | 31,713 |
| Nov. 28 Dec. 7 | at Kansas City BUFFALO | 10-24 35-6 | L W | 48,493 34,110 | Dec. 8 Dec. 15 | BOSTON SAN DIEGO | 28-46 14-20 | L L | 23,462 18,540 |
| Dec. 15 | BOSTON | 45-17 | W | 34,110 | Dec. 13 | at Oakland | 49-52 | Ĺ | 17,401 |
| - | - | | - | , | | | | | , |
| | | | | | | | | | |
| | | | | | | | | | |

| | 1962 (11-3, AFL E | AST CHAM | PIONS) | |
|-------------------|--------------------|----------|--------|--------|
| DATE | OPPONENT | SCORE | W/L ´ | ATT |
| Sep. 9 | at Buffalo | 28-23 | W | 31,236 |
| Sep. 16 | at Boston | 21-34 | L | 32,276 |
| Sep. 23 | at San Diego | 42-17 | W | 28,061 |
| Oct. 7 | BUFFALO | 17-14 | W | 26,350 |
| Oct. 14 | NEW YORK | 56-17 | W | 20,650 |
| Oct. 21 | at Denver | 10-20 | L | 34,496 |
| Oct. 28 | DALLAS | 7-31 | L | 31,750 |
| Nov. 4 | at Dallas | 14-6 | W | 29,017 |
| Nov. 11 | at Oakland | 28-20 | W | 11,000 |
| Nov. 18 | BOSTON | 21-17 | W | 35,250 |
| Nov. 25 | SAN DIEGO | 33-27 | W | 28,235 |
| Dec. 2 | DENVER | 34-17 | W | 30,650 |
| Dec. 9 | OAKLAND | 32-17 | W | 27,400 |
| Dec. 15 | at New York | 44-10 | W | 8,167 |
| Dec. 23 * Overtim | DALLAS e | 17-20* | L | 37,981 |

1961 (10-3-1, AFL EAST CHAMPIONS)

| OPPONENT | SCORE | W/L | ATT |
|--------------|--|--|--|
| OAKLAND | 55-0 | W | 16,231 |
| at San Diego | 24-34 | L | 29,210 |
| at Dallas | 21-26 | L | 28,000 |
| BUFFALO | 12-22 | L | 22.761 |
| at Boston | 31-31 | Т | 15,070 |
| DALLAS | 38-7 | W | 21,237 |
| at Buffalo | 28-16 | W | 23,228 |
| at Denver | 55-14 | W | 11,564 |
| BOSTON | 27-15 | W | 35,649 |
| NEW YORK | 49-13 | W | 33,428 |
| DENVER | 45-14 | W | 27,864 |
| SAN DIEGO | 33-13 | W | 37,845 |
| at New York | 48-21 | W | 9,462 |
| at Oakland | 47-16 | W | 4,821 |
| at San Diego | 10-3 | W | 29,556 |
| | OAKLAND at San Diego at Dallas BUFFALO at Boston DALLAS at Buffalo at Denver BOSTON NEW YORK DENVER SAN DIEGO at New York at Oakland | OAKLAND 55-0 at San Diego 24-34 at Dallas 21-26 BUFFALO 12-22 at Boston 31-31 DALLAS 38-7 at Buffalo 28-16 at Denver 55-14 BOSTON 27-15 NEW YORK 49-13 DENVER 45-14 SAN DIEGO 33-13 at New York 48-21 at Oakland 47-16 | OAKLAND 55-0 W at San Diego 24-34 L at Dallas 21-26 L BUFFALO 12-22 L at Boston 31-31 T DALLAS 38-7 W at Buffalo 28-16 W at Denver 55-14 W BOSTON 27-15 W NEW YORK 49-13 W DENVER 45-14 W SAN DIEGO 33-13 W at New York 48-21 W at Oakland 47-16 W |

1960 (10-4, AFL EAST CHAMPIONS)

| DATE | OPPONENT | SCORE | W/L | ATT |
|---------|----------------|-------|-----|--------|
| Sep. 11 | at Oakland | 37-22 | W | 12,703 |
| Sep. 18 | LOS ANGELES | 38-28 | W | 20,156 |
| Sep. 25 | OAKLAND | 13-14 | L | 16,421 |
| Oct. 9 | NEW YORK | 27-21 | W | 16,151 |
| Oct. 16 | DALLAS | 20-10 | W | 19,026 |
| Oct. 23 | at New York | 42-28 | W | 21,000 |
| Oct. 30 | at Buffalo | 24-25 | L | 23,001 |
| Nov. 6 | at Denver | 45-25 | W | 14,489 |
| Nov. 13 | at Los Angeles | 21-24 | L | 21,805 |
| Nov. 20 | DENVER | 20-10 | W | 20,778 |
| Nov. 25 | at Boston | 24-10 | W | 27,123 |
| Dec. 4 | at Dallas | 0-24 | L | 20,000 |
| Dec. 11 | BUFFALO | 31-23 | W | 25,247 |
| Dec. 18 | BOSTON | 37-21 | W | 22,352 |
| Jan 1 | LOS ANGELES | 24-16 | w | 32 183 |

TITANS VS. THE NFL

All-time regular season and playoff records versus 31 current NFL opponents

| | FIRST | REGI | JLAR SEA | ASON | PO | STSEAS | ON | COMBINED | | | | | |
|--------------------------|---------|---------|----------|---------|------|--------|-------|----------|---------|---------|--------|----------------------------|--|
| OPPONENT | MEETING | HOME | AWAY | TOTAL | HOME | AWAY | TOTAL | HOME | AWAY | TOTAL | STREAK | LAST TIME | |
| Arizona Cardinals | 1970 | 2-4-0 | 2-3-0 | 4-7-0 | 0-0 | 0-0 | 0-0 | 2-4-0 | 2-3-0 | 4-7-0 | L2 | 12/10/17 at Ari, L 7-12 | |
| Atlanta Falcons | 1972 | 5-2-0 | 3-5-0 | 8-7-0 | 0-0 | 0-0 | 0-0 | 5-2-0 | 3-5-0 | 8-7-0 | W1 | 9/29/19 at Atl, W 24-10 | |
| Baltimore Ravens | 1996 | 6-5-0 | 5-5-0 | 11-10-0 | 0-2 | 2-0 | 2-2 | 6-7-0 | 7-5-0 | 13-12-0 | W2 | 11/22/20 at Bal, W 30-24 | |
| Buffalo Bills | 1960 | 14-8-0 | 14-9-0 | 28-17-0 | 1-0 | 0-2 | 1-2 | 15-8-0 | 14-11-0 | 29-19-0 | W1 | 10/13/20 at Ten, W 42-16 | |
| Carolina Panthers | 1996 | 1-2-0 | 2-1-0 | 3-3-0 | 0-0 | 0-0 | 0-0 | 1-2-0 | 2-1-0 | 3-3-0 | L2 | 11/3/19 at Car, L 20-30 | |
| Chicago Bears | 1973 | 3-4-0 | 4-2-0 | 7-6-0 | 0-0 | 0-0 | 0-0 | 3-4-0 | 4-2-0 | 7-6-0 | W2 | 11/8/20 at Ten, W 24-17 | |
| Cincinnati Bengals | 1968 | 23-13-1 | 17-21-0 | 40-34-1 | 0-0 | 0-1 | 0-1 | 23-13-1 | 17-22-0 | 40-35-1 | L1 | 11/1/20 at Cin, L 20-31 | |
| Cleveland Browns | 1970 | 14-20-0 | 17-16-0 | 31-36-0 | 0-0 | 1-0 | 1-0 | 14-20-0 | 17-16-0 | 31-36-0 | L1 | 12/6/20 at Ten, L 35-41 | |
| Dallas Cowboys | 1970 | 2-5-0 | 5-3-0 | 7-8-0 | 0-0 | 0-0 | 0-0 | 2-5-0 | 5-3-0 | 7-8-0 | W1 | 11/5/18 at Dal, W 28-14 | |
| Denver Broncos | 1960 | 15-6-0 | 8-10-1 | 23-16-1 | 1-0 | 0-2 | 1-2 | 16-6-0 | 8-12-1 | 24-18-1 | W1 | 9/14/20 at Den, W 16-14 | |
| Detroit Lions | 1971 | 5-2-0 | 4-1-0 | 9-3-0 | 0-0 | 0-0 | 0-0 | 5-2-0 | 4-1-0 | 9-3-0 | W5 | 9/18/16 at Det, W 16-15 | |
| Green Bay Packers | 1972 | 3-3-0 | 4-2-0 | 7-5-0 | 0-0 | 0-0 | 0-0 | 3-3-0 | 4-2-0 | 7-5-0 | W1 | 11/13/16 at Ten, W 47-25 | |
| Houston Texans | 2002 | 12-7-0 | 8-10-0 | 20-17-0 | 0-0 | 0-0 | 0-0 | 12-7-0 | 8-10-0 | 20-17-0 | W2 | 10/18/20 at Ten, W 42-36 | |
| Indianapolis Colts | 1970 | 8-16-0 | 9-19-0 | 17-35-0 | 0-0 | 1-0 | 1-0 | 8-16-0 | 10-19-0 | 18-35-0 | W1 | 11/29/20 at Ind, W 45-26 | |
| Jacksonville Jaguars | 1995 | 17-9-0 | 14-12-0 | 31-21-0 | 0-0 | 1-0 | 1-0 | 17-9-0 | 15-12-0 | 32-21-0 | W3 | 12/13/20 at Jax, W 31-10 | |
| Kansas City Chiefs | 1960 | 13-10-0 | 10-17-0 | 23-27-0 | 0-2 | 1-1 | 1-3 | 13-12-0 | 11-18-0 | 24-30-0 | L1 | 1/19/20 at KC, L 24-35 | |
| Las Vegas Raiders | 1960 | 15-14-0 | 6-12-0 | 21-26-0 | 0-0 | 0-4 | 0-4 | 15-14-0 | 6-16-0 | 21-30-0 | W1 | 12/8/19 at Oak, W 42-21 | |
| Los Angeles Chargers | 1960 | 12-9-0 | 3-18-1 | 15-27-1 | 1-0 | 2-1 | 3-1 | 13-9-0 | 5-19-1 | 18-28-1 | W1 | 10/20/19 at Ten, W 23-20 | |
| Los Angeles Rams | 1973 | 3-4-0 | 2-3-0 | 5-7-0 | 0-0 | 0-0 | 0-1* | 3-4-0 | 2-3-0 | 5-8-0* | L1 | 12/24/17 at Ten, L 23-27 | |
| Miami Dolphins | 1966 | 8-8-0 | 8-13-0 | 16-21-0 | 0-0 | 1-0 | 1-0 | 8-8-0 | 9-13-0 | 17-21-0 | L2 | 9/9/18 at Mia, L 20-27 | |
| Minnesota Vikings | 1974 | 3-2-0 | 2-7-0 | 5-9-0 | 0-0 | 0-0 | 0-0 | 3-2-0 | 2-7-0 | 5-9-0 | W1 | 9/27/20 at Min, W 31-30 | |
| New England Patriots | 1960 | 11-7-0 | 5-16-1 | 16-23-1 | 0-0 | 2-2 | 2-2 | 11-7-0 | 7-18-1 | 18-25-1 | W2 | 1/4/20 at NE, W 20-13 | |
| New Orleans Saints | 1971 | 2-4-1 | 6-2-0 | 8-6-1 | 0-0 | 0-0 | 0-0 | 2-4-1 | 6-2-0 | 8-6-1 | L1 | 12/22/19 at TEN, L 28-38 | |
| New York Giants | 1973 | 3-3-0 | 3-3-0 | 6-6-0 | 0-0 | 0-0 | 0-0 | 3-3-0 | 3-3-0 | 6-6-0 | W1 | 12/16/18 at NY, W 17-0 | |
| New York Jets | 1960 | 18-6-0 | 6-13-1 | 24-19-1 | 1-0 | 0-0 | 1-0 | 19-7-0 | 6-12-1 | 25-19-1 | W1 | 12/2/18 at Ten, W 26-22 | |
| Philadelphia Eagles | 1972 | 3-3-0 | 2-4-0 | 5-7-0 | 0-0 | 0-0 | 0-0 | 3-3-0 | 2-4-0 | 5-7-0 | W1 | 9/30/18 at Ten, W 26-23 OT | |
| Pittsburgh Steelers | 1970 | 19-19-0 | 12-25-0 | 31-44-0 | 1-1 | 0-2 | 1-3 | 20-20-0 | 12-27-0 | 32-47-0 | L3 | 10/25/20 at Ten, L 24-27 | |
| San Francisco 49ers | 1970 | 2-5-0 | 3-4-0 | 5-9-0 | 0-0 | 0-0 | 0-0 | 2-5-0 | 3-4-0 | 5-9-0 | L2 | 12/17/17 at SF, L 23-25 | |
| Seattle Seahawks | 1977 | 4-3-0 | 2-7-0 | 6-10-0 | 1-0 | 0-0 | 1-0 | 5-3-0 | 2-7-0 | 7-10-0 | W1 | 9/24/17 at Ten, W 33-27 | |
| Tampa Bay Buccaneers | 1976 | 8-0-0 | 2-2-0 | 10-2-0 | 0-0 | 0-0 | 0-0 | 8-0-0 | 2-2-0 | 10-2-0 | W3 | 10/27/19 at Ten, W 27-23 | |
| Washington Football Team | 1971 | 4-2-0 | 3-4-0 | 7-6-0 | 0-0 | 0-0 | 0-0 | 3-2-0 | 3-4-0 | 6-6-0 | W1 | 12/22/18 at Ten, W 25-16 | |

^{*} Series vs. Los Angeles includes Super Bowl XXXIV loss in Atlanta, Ga.

Notes: The Cardinals were previously the Phoenix Cardinals (1988-93), St. Louis Cardinals (1960-87) and Chicago Cardinals (1920-59). The Bears were previously the Decatur Staleys (1920) and Chicago Staleys (1921). The Browns did not play from 1996-98 and rejoined league as expansion team in 1999. The Colts were previously the Baltimore Colts (1953-83). The Chiefs were previously the Dallas Texans (1960-62). The Patriots were previously the Boston Patriots (1960-70). The Jets were previously the New York Titans (1960-62). The Raiders were previously the Oakland Raiders (1960-81 and 1995-2019) and the Los Angeles Raiders (1982-94). The Rams were previously the Cleveland Rams (1937-42, 1944-45) and the St. Louis Rams (1995-2015).

[^] Game played in London, U.K.

TEAM-BY-TEAM RESULTS

Oilers/Titans Home Stadium Dates

1960-64: Jeppesen Stadium, Houston 1965-67: Rice Stadium, Houston

1968-96: Astrodome, Houston 1997: Liberty Bowl, Memphis

1998: Vanderbilt Stadium, Nashville

1999-Present: Nissan Stadium, Nashville

Abbreviations

AFL Champ - AFL Championship game AFL Div - AFL Divisional playoff game WC - first round playoff game (Wild Card)

Div - Divisional playoff game Champ - AFC Championship game

SB - Super Bowl XXXIV



vs. ARIZONA CARDINALS

Regular Season: 4-7 (Home 2-4, Away 2-3) • Playoffs: 0-0

| Date | Site | W/L | Score |
|----------|------|-----|-------|
| 11-1-70 | St.L | L | 0-44 |
| 10-20-74 | Hou | L | 27-31 |
| 10-7-79 | Hou | L | 17-24 |
| 10-27-85 | St.L | W | 20-10 |
| 11-20-88 | Hou | W | 38-20 |
| 12-4-94 | Hou | L | 12-30 |
| 10-26-97 | Ariz | W | 41-14 |
| 10-23-05 | Ariz | L | 10-20 |

| Date | Site | W/L | Score |
|----------|------|-----|----------|
| 11-29-09 | Tenn | W | 20-17 |
| 12-15-13 | Tenn | L | 34-37 OT |
| 12-10-17 | Ariz | L | 7-12 |

Points: Titans 226, Cardinals 259 Longest Win Streak: 2 (1985-88) Longest Losing Streak: 3 (1970-79) At Nissan Stadium: 1-1

At Univ. of Phoenix Stadium: 0-1

| _ |
|---|
| |

vs. ATLANTA FALCONS

Regular Season: 8-7 (Home 5-2, Away 3-5) • Playoffs: 0-0

| Date | Site | W/L | Score | Date | Site | W/L | Score |
|----------|------|-----|-------|----------|------|-----|-------|
| 12-3-72 | Atl | L | 10-20 | 9-9-90 | Atl | L | 27-47 |
| 11-28-76 | Hou | W | 20-14 | 12-5-93 | Hou | W | 33-17 |
| 9-3-78 | Atl | L | 14-20 | 10-13-96 | Atl | W | 23-13 |
| 11-29-81 | Hou | L | 27-31 | 12-19-99 | Tenn | W | 30-17 |
| 9-23-84 | Atl | L | 10-42 | 11-23-03 | Atl | W | 38-31 |
| 10-25-87 | Hou | W | 37-33 | 10-7-07 | Tenn | W | 20-13 |

 Date
 Site
 W/L
 Score

 11-20-11
 Atl
 L
 17-23

 10-25-15
 Ten
 L
 7-10

 9-29-19
 Atl
 W
 24-10

Points: Titans 337, Falcons 341 Longest Win Streak: 5 (1993-2007) Longest Losing Streak: 3 (1978-84) At Nissan Stadium: 2-1

At Georgia Dome: 2-1 At Mercedes-Benz Stadium: 1-0



vs. BALTIMORE RAVENS

Regular Season: 11-10 (Home 6-5, Away 5-5) • Playoffs: 2-2 (Home 0-2, Away 2-0)

| Date | Site | W/L | Score | Date | Site | W/L | Score | |
|----------|------|-----|----------|----------|------|-----|-------------|--|
| 9-15-96 | Hou | W | 29-13 | 11-12-00 | Tenn | L | 23-24 | |
| 12-22-96 | Balt | W | 24-21 OT | 1-7-01 | Tenn | L | 10-24 (Div) | |
| 9-21-97 | Tenn | L | 10-36 | 10-7-01 | Balt | L | 7-26 | |
| 12-14-97 | Balt | L | 19-21 | 11-12-01 | Tenn | L | 10-16 | |
| 10-11-98 | Balt | W | 12-8 | 11-24-02 | Balt | L | 12-13 | |
| 12-6-98 | Tenn | W | 16-14 | 1-3-04 | Balt | W | 20-17 (WC) | |
| 10-10-99 | Tenn | W | 14-11 | 9-18-05 | Tenn | W | 25-10 | |
| 12-5-99 | Balt | L | 14-41 | 11-12-06 | Tenn | L | 26-27 | |
| 10-22-00 | Balt | W | 14-6 | 10-05-08 | Balt | W | 13-10 | |
| | | | | | | | | |

| Date | Site | W/L | Score |
|----------|------|-----|-------------|
| 1-10-09 | Tenn | L | 10-13 (Div) |
| 9-18-11 | Tenn | W | 26-13 |
| 11-9-14 | Balt | L | 7-21 |
| 11-5-17 | Tenn | W | 23-20 |
| 10-14-18 | Tenn | L | 0-21 |
| 1-11-20 | Balt | W | 28-12 (Div) |
| 11-22-20 | Balt | W | 30-24 OT |
| | | | |

Points: Titans 422, Ravens 462 Longest Win Streak: 3 (1998-99) Longest Losing Streak: 5 (2000-02) At Nissan Stadium: 4-6 At M&T Bank Stadium: 6-4 Series Sweeps: Titans (1996, 98); Ravens (1997, 2001)

vs. BUFFALO BILLS

Regular Season: 28-16 (Home 14-8, Away 14-8) • Playoffs: 1-2 (Home 1-0, Away 0-2)

| Date | Site | W/L | Score | Date | Site | W/L | Score | Date | Site | W/L | Score | Date | Site | W/L | Score |
|----------|------|-----|-------|----------|------|-----|-------------|----------|------|-----|---------------|-------------|----------|---------------|-------------------|
| 10-30-60 | Buff | L | 24-25 | 10-29-67 | Hou | W | 10-3 | 11-26-90 | Hou | W | 27-24 | 10-7-18 | Buff | L | 12-13 |
| 12-11-60 | Hou | W | 31-23 | 10-27-68 | Buff | W | 30-7 | 12-27-92 | Hou | W | 27-3 | 10-6-19 | Tenn | L | 7-14 |
| 10-8-61 | Hou | L | 12-22 | 12-7-68 | Hou | W | 35-6 | 1-3-93 | Buff | L | 38-41 OT (WC) | 10-13-20 | Tenn | W | 42-16 |
| 10-29-61 | Buff | W | 28-16 | 9-21-69 | Buff | W | 17-3 | 10-11-93 | Buff | L | 7-35 | | | | |
| 9-9-62 | Buff | W | 28-23 | 10-5-69 | Hou | W | 28-14 | 9-18-94 | Hou | L | 7-15 | Points: T | itans 1 | ,042, | Bills 918 |
| 10-7-62 | Hou | W | 17-14 | 12-12-71 | Buff | W | 20-14 | 12-24-95 | Buff | W | 28-17 | Longest | Win St | reak: | 10 (1967-78) |
| 9-28-63 | Buff | W | 31-20 | 11-10-74 | Buff | W | 21-9 | 11-23-97 | Tenn | W | 31-14 | Longest | Losing | Stre | ak: 3 (last |
| 10-20-63 | Hou | W | 28-14 | 9-19-76 | Buff | W | 13-3 | 1-8-00 | Tenn | W | 22-16 (WC) | 2015-19) | | | |
| 10-11-64 | Hou | L | 17-48 | 10-15-78 | Hou | W | 17-10 | 9-3-00 | Buff | L | 13-16 | At Nissai | n Stadi | ium: 4 | 4-1 overall (1-0 |
| 11-1-64 | Buff | L | 10-24 | 9-25-83 | Buff | L | 13-30 | 12-14-03 | Tenn | W | 28-26 | post) | | | |
| 10-31-65 | Buff | W | 19-17 | 11-10-85 | Buff | L | 0-20 | 12-24-06 | Buff | W | 30-29 | At Ralph | Wilson | n Sta | dium: 6-7 over- |
| 12-5-65 | Hou | L | 18-29 | 12-21-86 | Hou | W | 16-7 | 11-15-09 | Tenn | W | 41-17 | all (0-2 pc | stseas | on) | |
| 9-25-66 | Buff | L | 20-27 | 9-20-87 | Buff | L | 30-34 | 12-4-11 | Buff | W | 23-17 | At New E | ra Fiel | d: 0-1 | l overall |
| 11-20-66 | Hou | L | 20-42 | 1-1-89 | Buff | L | 10-17 (Div) | 10-21-12 | Buff | W | 35-34 | Series Sv | weeps: | : Titan | ıs (1962, 63, 67, |
| 9-17-67 | Buff | W | 20-3 | 9-24-89 | Hou | L | 41-47 OT | 10-11-15 | Tenn | L | 13-14 | 68, 69); B | ills (19 | 64, 66 | 3) |
| | | | | | | | | | | | | | | | |



vs. CAROLINA PANTHERS

Regular Season: 3-3 (Home 1-2, Away 2-1) • Playoffs: 0-0

| Date | Site | W/L | Score |
|----------|------|-----|-------|
| 11-24-96 | Hou | L | 6-31 |
| 10-19-03 | Car | W | 37-17 |
| 11-4-07 | Tenn | W | 20-7 |
| 11-13-11 | Car | W | 30-3 |
| 11-15-15 | Tenn | - 1 | 10-27 |

| Date | Site | W/L | Score | | |
|---------|------|-----|-------|--|--|
| 11-3-19 | Car | - 1 | 20-30 | | |

Total Points: Titans 123, Panthers 115

Longest Win Streak: 3 (2003-11) Longest Losing Streak: 2 (2015-19) At Nissan Stadium: 1-1 At Bank of America Stadium: 2-1



vs. CHICAGO BEARS

Regular Season: 7-6 (Home 3-4, Away 4-2) • Playoffs: 0-0

| Date | Site | W/L | Score | |
|----------|------|-----|-------|--|
| 10-28-73 | Chi | L | 14-35 | |
| 11-6-77 | Hou | W | 47-0 | |
| 11-16-80 | Chi | W | 10-6 | |
| 10-12-86 | Hou | L | 7-20 | |
| 10-15-89 | Chi | W | 33-28 | |

| Date | Site | W/L | Score |
|----------|------|-----|----------|
| 12-7-92 | Hou | W | 24-7 |
| 10-22-95 | Chi | L | 32-35 |
| 10-25-98 | Tenn | L | 20-23 |
| 11-14-04 | Tenn | L | 17-19 OT |
| 11-9-08 | Chi | W | 21-14 |

| Date | Site | W/L | Score |
|----------|------|-----|-------|
| 11-4-12 | Tenn | L | 20-51 |
| 11-27-16 | Chi | W | 27-21 |
| 11-8-20 | Tenn | W | 24-17 |

Total Points: Titans 296, Bears 266 Longest Win Streak: 2 (last 1989-92) Longest Losing Streak: 3 (1995-04) At Nissan Stadium: 1-2

At Nissan Stadium: 1-3 At Soldier Field: 4-2



vs. CINCINNATI BENGALS Regular Season: 40-34-1 (Home 23-13-1, Away 17-21) • Playoffs: 0-1 (Home 0-0, Away 0-1)

| Date | Site | W/L | Score | Date | Site | W/L | Score | Date | Site | W/L | Score | Date | Site | W/L | Score |
|----------|------|-----|----------|----------|------|-----|-------|----------|------|-----|------------|------------|----------|---------|------------------|
| 1-3-68 | Cin | W | 27-17 | 9-28-80 | Cin | W | 13-10 | 1-6-91 | Cin | L | 14-41 (WC) | 1-6-02 | Tenn | L | 21-23 |
| 1-9-69 | Hou | Τ | 31-31 | 10-26-80 | Hou | W | 23-3 | 9-8-91 | Cin | W | 30-7 | 10-27-02 | Cin | W | 30-24 |
| 10-4-70 | Cin | W | 20-13 | 10-4-81 | Hou | W | 17-10 | 10-27-91 | Hou | W | 35-3 | 10-31-04 | Tenn | W | 27-20 |
| 12-13-70 | Hou | L | 20-30 | 11-1-81 | Cin | L | 21-34 | 10-11-92 | Cin | W | 38-24 | 10-16-05 | Tenn | L | 23-31 |
| 10-31-71 | Hou | W | 10-6 | 9-12-82 | Cin | L | 6-27 | 10-25-92 | Hou | W | 26-10 | 11-25-07 | Cin | L | 6-35 |
| 11-21-71 | Cin | L | 13-28 | 1-2-83 | Hou | L | 27-35 | 10-24-93 | Hou | W | 28-12 | 9-14-08 | Cin | W | 24-7 |
| 10-29-72 | Cin | L | 7-30 | 11-6-83 | Hou | L | 14-55 | 11-14-93 | Cin | W | 38-3 | 11-6-11 | Ten | L | 17-24 |
| 12-17-72 | Hou | L | 17-61 | 11-20-83 | Cin | L | 10-38 | 9-25-94 | Hou | W | 20-13 | 9-21-14 | Cin | L | 7-33 |
| 9-23-73 | Cin | L | 10-24 | 10-7-84 | Cin | L | 3-13 | 11-13-94 | Cin | L | 31-34 | 11-12-17 | Tenn | W | 24-20 |
| 2-16-73 | Hou | L | 24-27 | 10-28-84 | Hou | L | 13-31 | 9-24-95 | Cin | W | 38-28 | 11-1-20 | Cin | L | 20-31 |
| 10-27-74 | Cin | W | 21-34 | 10-20-85 | Hou | W | 27-44 | 11-12-95 | Hou | L | 25-32 | | | | |
| 11-17-74 | Hou | W | 20-3 | 12-1-85 | Cin | L | 27-45 | 10-6-96 | Cin | W | 30-27 OT | Total Poi | nts: Ti | itans 1 | 1,745, Benga |
| 10-5-75 | Hou | L | 19-21 | 10-19-86 | Cin | L | 28-31 | 12-15-96 | Hou | L | 13-21 | 1,785 | | | |
| 11-30-75 | Cin | L | 19-23 | 11-9-86 | Hou | W | 32-28 | 10-12-97 | Tenn | W | 30-7 | Longest ' | Win S | treak: | 7 (last 1998 |
| 10-24-76 | Hou | L | 7-27 | 11-1-87 | Cin | W | 31-29 | 12-4-97 | Cin | L | 14-41 | Longest | Losin | g Stre | eak: 7 (1981- |
| 11-14-76 | Cin | L | 27-31 | 12-27-87 | Hou | W | 21-17 | 9-6-98 | Cin | W | 23-14 | At Nissai | 1 Stad | lium: | 4-3 |
| 10-30-77 | Cin | L | 10-13 OT | 10-23-88 | Cin | L | 21-44 | 10-18-98 | Tenn | W | 44-14 | At Paul B | rown | Stadi | i um: 4-3 |
| 12-18-77 | Hou | W | 21-16 | 12-11-88 | Hou | W | 41-6 | 9-12-99 | Tenn | W | 36-35 | Series Sv | veeps | : Titar | ns (1974, 79 |
| 10-29-78 | Cin | L | 13-28 | 11-13-89 | Hou | W | 26-24 | 11-14-99 | Cin | W | 24-14 | 87, 91, 92 | 2, 93, 9 | 98, 99 | , 00); Benga |
| 11-26-78 | Hou | W | 17-10 | 12-17-89 | Cin | L | 7-61 | 10-8-00 | Cin | W | 23-14 | (1972, 73 | , 75, 7 | 6, 82, | 83, 84) |
| 9-23-79 | Cin | W | 30-27 OT | 10-14-90 | Hou | W | 48-17 | 12-10-00 | Tenn | W | 35-3 | | | | |
| 11-18-79 | Hou | W | 42-21 | 12-23-90 | Cin | L | 20-40 | 11-18-01 | Cin | W | 20-7 | | | | |



vs. CLEVELAND BROWNS

Regular Season: 31-36 (Home 14-20, Away 17-16) • Playoffs: 1-0 (Home 0-0, Away 1-0)

| Date | Site | W/L | Score | Date | Site | W/L | Score | Date | Site | W/L | Score | Date | Site | W/L | Score |
|----------|------|-----|-------|----------|------|-----|------------|----------|------|-----|----------|------------------|----------|---------|-------------------|
| 11-22-70 | Clev | L | 14-28 | 9-15-80 | Clev | W | 7-16 | 11-18-90 | Clev | W | 35-23 | 12-7-08 | Tenn | W | 28-9 |
| 12-7-70 | Hou | L | 10-21 | 11-30-80 | Hou | L | 14-17 | 12-9-90 | Hou | W | 58-14 | 10-2-11 | Clev | W | 31-13 |
| 9-19-71 | Clev | L | 0-31 | 9-13-81 | Clev | W | 9-3 | 11-17-91 | Hou | W | 28-24 | 10-5-14 | Tenn | L | 28-29 |
| 11-28-71 | Hou | L | 24-27 | 12-3-81 | Hou | W | 17-13 | 12-15-91 | Clev | W | 17-14 | 9-20-15 | Clev | L | 14-28 |
| 10-22-72 | Hou | L | 17-23 | 12-26-82 | Hou | L | 14-20 | 11-8-92 | Hou | L | 14-24 | 10-16-16 | Tenn | W | 28-26 |
| 11-5-72 | Clev | L | 0-20 | 10-30-83 | Clev | L | 19-25 OT | 12-20-92 | Clev | W | 17-14 | 10-22-17 | Clev | W | 12-9 |
| 10-21-73 | Clev | L | 13-42 | 12-11-83 | Hou | W | 27-34 | 11-21-93 | Clev | W | 27-20 | 9-8-19 | Clev | W | 43-13 |
| 11-11-73 | Hou | L | 13-23 | 11-25-84 | Clev | L | 10-27 | 12-12-93 | Hou | W | 19-17 | 12-6-20 | Tenn | L | 35-41 |
| 9-22-74 | Clev | L | 7-20 | 12-16-84 | Hou | L | 20-27 | 10-13-94 | Hou | L | 8-11 | | | | |
| 12-15-74 | Hou | W | 24-28 | 10-13-85 | Hou | L | 6-21 | 11-27-94 | Clev | L | 10-34 | | | | |
| 10-12-75 | Clev | W | 10-40 | 12-15-85 | Clev | L | 21-28 | 9-17-95 | Hou | L | 7-14 | Total Poi | nts: Ti | tans 1 | ,368, Browns |
| 12-21-75 | Hou | W | 10-21 | 9-14-86 | Hou | L | 20-23 | 11-5-95 | Clev | W | 37-10 | 1,364 | | | |
| 11-7-76 | Hou | L | 7-21 | 11-30-86 | Clev | L | 10-13 OT | 9-19-99 | Tenn | W | 26-9 | Longest | Win S | treak: | 6 (1995-01) |
| 12-5-76 | Clev | L | 10-13 | 10-11-87 | Clev | W | 15-10 | 11-28-99 | Clev | W | 33-21 | Longest | Losing | Stre | ak: 9 (1970-74) |
| 10-16-77 | Hou | L | 23-24 | 11-22-87 | Hou | L | 7-40 | 11-19-00 | Tenn | W | 24-10 | At Nissaı | n Stad | ium: 4 | 4-4 |
| 12-11-77 | Clev | W | 15-19 | 11-7-88 | Hou | W | 24-17 | 12-17-00 | Clev | W | 24-0 | At FirstE | nergy | Stadi | um: 6-2 |
| 10-1-78 | Clev | W | 13-16 | 12-18-88 | Clev | L | 23-28 | 12-2-01 | Clev | W | 31-15 | Series Sv | veeps | : Titar | ıs (1975, 78, 81, |
| 11-5-78 | Hou | W | 10-14 | 12-24-88 | Clev | W | 24-23 (WC) | 12-30-01 | Tenn | L | 38-41 | 90, 91, 93 | 3, 99, 0 | 00); Br | owns (1970, 71, |
| 9-30-79 | Hou | W | 31-10 | 10-29-89 | Clev | L | 17-28 | 9-22-02 | Tenn | L | 28-31 OT | 72, 73, 76 | 6, 84, 8 | 5, 86, | 89, 94) |
| 12-2-79 | Clev | L | 7-14 | 12-23-89 | Hou | L | 20-24 | 11-6-05 | Clev | L | 14-20 | | | | |



vs. DALLAS COWBOYS

Regular Season: 7-8 (Home 2-5, Away 5-3) • Playoffs: 0-0

| Date | Site | W/L | Score | Date | Site | W/L | Score | |
|----------|------|-----|----------|----------|------|-----|-------|--|
| 12-20-70 | Dal | L | 10-52 | 11-27-97 | Dal | W | 27-14 | |
| 11-24-74 | Hou | L | 0-10 | 12-25-00 | Tenn | W | 31-0 | |
| 11-22-79 | Dal | W | 30-24 | 9-15-02 | Dal | L | 13-21 | |
| 12-13-82 | Hou | L | 7-37 | 10-1-06 | Tenn | L | 14-45 | |
| 9-29-85 | Hou | L | 10-17 | 10-10-10 | Dal | W | 34-27 | |
| 11-24-88 | Dal | W | 25-17 | 9-14-14 | Tenn | L | 10-26 | |
| 11-10-91 | Hou | W | 26-23 OT | 11-5-18 | Dal | W | 28-14 | |
| 9-11-94 | Dal | L | 17-20 | | | | | |

Total Points: Titans 282, Cowboys 347 **Longest Win Streak:** 2 (last 1997-00)

Longest Win Streak: 2 (last 1997-00) Longest Losing Streak: 2 (last 2002-06)

At Nissan Stadium: 1-1 At AT&T Stadium: 2-0



vs. DENVER BRONCOS

Regular Season: 23-16-1 (Home 15-6, Away 8-10-1) • Playoffs: 1-2 (Home 1-0, Away 0-2)

| | 10 | | | | | | | | | | | | | | |
|----------|------|-----|-------|----------|------|-----|-----------|----------|------|-----|-------------|------------|------------|--------|-----------------------|
| Date | Site | W/L | Score | Date | Site | W/L | Score | Date | Site | W/L | Score | Date | Site W | //L : | Score |
| 11-6-60 | Den | W | 45-25 | 10-1-67 | Hou | W | 10-6 | 10-6-85 | Den | L | 20-31 | 9-14-20 | Den \ | N 1 | 16-14 |
| 11-20-60 | Hou | W | 20-10 | 11-12-67 | Den | W | 20-18 | 10-4-87 | Den | W | 40-10 | | | | |
| 11-5-61 | Den | W | 55-13 | 11-17-68 | Hou | W | 38-17 | 1-10-88 | Den | L | 10-34 (Div) | Total Poir | nts: Titar | ns 1,0 | 056, Broncos |
| 11-26-61 | Hou | W | 45-14 | 10-26-69 | Hou | W | 24-21 | 10-6-91 | Hou | W | 42-14 | 947 | | | |
| 10-21-62 | Den | L | 10-20 | 11-16-69 | Den | Т | 20-20 | 1-4-92 | Den | L | 24-26 (Div) | Longest \ | Win Stre | ak: 5 | 5 (1962-65) |
| 12-2-62 | Hou | W | 34-17 | 11-29-70 | Hou | W | 31-21 | 10-18-92 | Den | L | 21-27 | Longest | Losing S | Strea | k: 3 (1972-74, |
| 9-14-63 | Hou | W | 14-20 | 9-17-72 | Den | L | 17-30 | 11-26-95 | Hou | W | 42-33 | 2004-10) | | | |
| 10-13-63 | Den | W | 33-24 | 10-14-73 | Hou | L | 20-48 | 12-25-04 | Tenn | L | 16-37 | At Nissar | n Stadiu | m: 2- | -2 |
| 9-27-64 | Den | W | 38-17 | 12-8-74 | Den | L | 14-38 | 11-19-07 | Den | L | 20-34 | At Empo | wer Field | d at N | Wile High: 1-3 |
| 12-20-64 | Hou | W | 34-15 | 10-10-76 | Hou | W | 17-3 | 10-3-10 | Tenn | L | 20-26 | Series Sv | veeps: T | itans | (1960, 61, 63, |
| 10-17-65 | Den | L | 17-28 | 12-4-77 | Hou | L | 14-24 | 9-25-11 | Tenn | W | 17-14 | 64, 67, 68 |); Bronce | os (1 | 965) |
| 11-14-65 | Hou | L | 21-31 | 12-23-79 | Hou | W | 13-7 (WC) | 12-8-13 | Den | L | 28-51 | | | | |
| 9-3-66 | Hou | W | 45-7 | 11-2-80 | Den | W | 20-16 | 12-11-16 | Ten | W | 13-10 | | | | |
| 10-2-66 | Den | L | 38-40 | 10-9-83 | Hou | L | 14-26 | 10-13-19 | Den | L | 0-16 | | | | |
| | | | | | | | | | | | | | | | |



vs. DETROIT LIONS

Regular Season: 9-3 (Home 5-2, Away 4-1) • Playoffs: 0-0

| Date | Site | W/L | Score | Date | Site | W/L | Score | |
|----------|------|-----|-------|----------|------|-----|----------|--|
| 10-17-71 | Hou | L | 7-31 | 12-10-95 | Hou | L | 17-24 | |
| 10-26-75 | Hou | W | 24-8 | 10-21-01 | Det | W | 27-24 | |
| 11-13-83 | Hou | W | 27-17 | 1-2-05 | Tenn | W | 24-19 | |
| 10-5-86 | Det | L | 13-24 | 11-27-08 | Det | W | 47-10 | |
| 11-5-89 | Hou | W | 35-31 | 9-23-12 | Tenn | W | 44-41 OT | |
| 11-26-92 | Det | W | 24-21 | 9-18-16 | Det | W | 16-15 | |

Total Points: Titans 305, Lions 265 Longest Win Streak: 5 (2001-16) Longest Losing Streak: 1 (last 1995)

At Nissan Stadium: 2-0 At Ford Field: 2-0



vs. GREEN BAY PACKERS

Regular Season: 7-5 (Home 3-3, Away 4-2) • Playoffs: 0-0

| Date | Site | W/L | Score | Date | Site | W/L | Score |
|----------|------|-----|----------|----------|------|-----|----------|
| 11-19-72 | Hou | L | 10-23 | 12-20-98 | GB | L | 22-30 |
| 9-25-77 | GB | W | 16-10 | 12-16-01 | Tenn | W | 26-20 |
| 12-14-80 | GB | W | 22-3 | 10-11-04 | GB | W | 48-27 |
| 9-4-83 | Hou | L | 38-41 OT | 11-02-08 | Tenn | W | 19-16 OT |
| 9-7-86 | GB | W | 31-3 | 12-23-12 | GB | L | 7-55 |
| 12-13-92 | Ноп | - 1 | 14-16 | 11-13-16 | Tenn | \// | 47-25 |

Total Points: Titans 300, Packers

269

Longest Win Streak: 3 (last 2001-08) Longest Losing Streak: 2 (1992-98)

At Nissan Stadium: 3-0 At Lambeau Field: 4-2



vs. HOUSTON TEXANS

Regular Season: 20-17 (Home 12-7, Away 8-10) • Playoffs: 0-0

| Date | Site | W/L | Score | Date | Site | W/L | Score | Date | Site | W/L | Score | Total Points: Titans 778, Texans 879 |
|----------|------|-----|----------|----------|------|-----|----------|----------|------|-----|----------|--------------------------------------|
| 11-10-02 | Tenn | W | 17-10 | 12-14-08 | Hou | L | 12-13 | 11-1-15 | Hou | L | 6-20 | Longest Win Streak: 7 (2005-08) |
| 12-29-02 | Hou | W | 13-3 | 9-20-09 | Tenn | L | 31-34 | 12-27-15 | Tenn | L | 6-34 | Longest Losing Streak: 5 (2014-16) |
| 10-12-03 | Tenn | W | 38-17 | 11-23-09 | Hou | W | 20-17 | 10-2-16 | Hou | L | 20-27 | At Nissan Stadium: 12-7 |
| 12-21-03 | Hou | W | 27-24 | 11-28-10 | Hou | L | 0-20 | 1-1-17 | Tenn | W | 24-17 | At NRG Stadium: 8-10 |
| 10-17-04 | Tenn | L | 10-20 | 12-19-10 | Tenn | W | 31-17 | 10-1-17 | Hou | L | 14-57 | Series Sweeps: Titans (2002, 03, 05, |
| 11-28-04 | Hou | L | 21-31 | 10-23-11 | Tenn | L | 7-41 | 12-3-17 | Tenn | W | 24-13 | 06, 07); Texans (2004, 12, 14, 15) |
| 10-9-05 | Hou | W | 34-20 | 1-1-12 | Hou | W | 23-22 | 9-16-18 | Tenn | W | 20-17 | |
| 12-11-05 | Tenn | W | 13-10 | 9-30-12 | Hou | L | 14-38 | 11-26-18 | Hou | L | 17-34 | |
| 10-29-06 | Tenn | W | 28-22 | 12-2-12 | Tenn | L | 10-24 | 12-15-19 | Tenn | L | 21-24 | |
| 12-10-06 | Hou | W | 26-20 OT | 9-15-13 | Hou | L | 24-30 OT | 12-29-19 | Hou | W | 35-14 | |
| 10-21-07 | Hou | W | 38-36 | 12-29-13 | Tenn | W | 16-10 | 10-18-20 | Tenn | W | 42-36 OT | |
| 12-2-07 | Tenn | W | 28-20 | 10-26-14 | Tenn | L | 16-30 | | | | | |
| 9-21-08 | Tenn | W | 31-12 | 11-30-14 | Hou | L | 21-45 | | | | | |



vs. INDIANAPOLIS COLTS Regular Season: 17-35 (Home 8-16, Away 9-19) • Playoffs: 1-0 (Home 0-0, Away 1-0)

| | Date | Site | W/L | Score | Date | Site | W/L | Score | Date | Site | W/L | Score | Total Points: Titans 1,069 |
|---|----------|------|-----|-------------|----------|------|-----|----------|----------|------|-----|-------|-----------------------------|
| | 10-11-70 | Hou | L | 20-24 | 12-7-03 | Tenn | L | 27-29 | 12-9-12 | Ind | L | 23-27 | 1,464 |
| | 11-4-73 | Balt | W | 31-27 | 9-19-04 | Tenn | L | 17-31 | 11-14-13 | Tenn | L | 27-30 | Longest Win Streak: 3 (la |
| | 11-1-76 | Balt | L | 14-38 | 12-5-04 | Ind | L | 24-51 | 12-1-13 | Ind | L | 14-22 | Longest Losing Streak: 1 |
| | 10-14-79 | Balt | W | 28-16 | 10-2-05 | Tenn | L | 10-31 | 9-28-14 | Ind | L | 17-41 | 16) |
| (| 9-21-80 | Hou | W | 21-16 | 12-4-05 | Ind | L | 3-35 | 12-28-14 | Tenn | L | 10-27 | At Nissan Stadium: 5-14 |
| | 12-18-83 | Balt | L | 10-20 | 10-8-06 | Ind | L | 13-14 | 9-27-15 | Tenn | L | 33-35 | At RCA Dome: 5-8 |
| (| 9-9-84 | Hou | L | 21-35 | 12-3-06 | Tenn | W | 20-17 | 1-3-16 | Ind | L | 24-30 | At Lucas Oil Stadium: 3- |
| | 12-22-85 | Ind | L | 16-34 | 9-16-07 | Tenn | L | 20-22 | 10-23-16 | Tenn | L | 26-34 | Series Sweeps: Titans (20 |
| | 11-23-86 | Hou | W | 31-17 | 12-30-07 | Ind | W | 16-10 | 11-20-16 | Ind | L | 17-24 | Colts (2003, 04, 05, 09, 10 |
| | 11-29-87 | Ind | L | 27-51 | 10-27-08 | Tenn | W | 31-21 | 10-16-17 | Tenn | W | 36-22 | 14, 15, 16, 18) |
| (| 9-4-88 | Ind | W | 17-14 OT | 12-28-08 | Ind | L | 0-23 | 11-26-17 | Ind | W | 20-16 | · |
| (| 9-23-90 | Hou | W | 24-10 | 10-11-09 | Tenn | L | 9-31 | 11-18-18 | Ind | L | 10-38 | |
| (| 9-13-92 | Ind | W | 20-10 | 12-06-09 | Ind | L | 17-27 | 12-30-18 | Tenn | L | 17-33 | |
| (| 9-4-94 | Ind | L | 21-45 | 12-9-10 | Tenn | L | 28-30 | 9-15-19 | Tenn | L | 17-19 | |
| • | 1-16-00 | Ind | W | 19-16 (Div) | 1-2-11 | Ind | L | 20-23 | 12-1-19 | Ind | W | 31-17 | |
| | 11-3-02 | Ind | W | 23-15 | 10-30-11 | Tenn | W | 27-10 | 11-12-20 | Tenn | L | 17-34 | |
| | 12-8-02 | Tenn | W | 27-17 | 12-18-11 | Ind | L | 13-27 | 11-29-20 | Ind | W | 45-26 | |
| (| 9-14-03 | Ind | L | 7-33 | 10-28-12 | Tenn | L | 13-19 OT | | | | | |



vs. JACKSONVILLE JAGUARS Regular Season: 31-21 (Home 17-9, Away 14-12) • Playoffs: 1-0 (Home 0-0, Away 1-0)

| Date | Site | W/L | Score | Date | Site | W/L | Score | Date | Site | W/L | Score | Date | Date Site | Date Site W/L | Date Site W/L S | Date Site W/L Scor | Date Site W/L Score | Date Site W/L Score | Date Site W/L Score | Date Site W/L Score | Date Site W/L Score |
|----------|------|-----|---------------|----------|------|-----|-------|----------|------|-----|-------|------------|------------------|----------------------|--------------------------|-----------------------------|---------------------------------|----------------------------------|------------------------------------|-------------------------------------|--------------------------------------|
| 9-3-95 | Jax | W | 10-3 | 10-28-03 | Jax | W | 30-17 | 12-24-11 | Tenn | W | 23-17 | 9-20-20 | 9-20-20 Tenn | 9-20-20 Tenn W | 9-20-20 Tenn W 3 | 9-20-20 Tenn W 33-3 | 9-20-20 Tenn W 33-30 | 9-20-20 Tenn W 33-30 | 9-20-20 Tenn W 33-30 | 9-20-20 Tenn W 33-30 | 9-20-20 Tenn W 33-30 |
| 10-1-95 | Hou | L | 17-16 | 11-16-03 | Tenn | W | 10-3 | 11-25-12 | Jax | L | 19-24 | 12-13-20 | 12-13-20 Jax | 12-13-20 Jax W | 12-13-20 Jax W 3 | 12-13-20 Jax W 31-1 | 12-13-20 Jax W 31-10 | 12-13-20 Jax W 31-10 | 12-13-20 Jax W 31-10 | 12-13-20 Jax W 31-10 | 12-13-20 Jax W 31-10 |
| 9-8-96 | Jax | W | 34-27 | 9-26-04 | Tenn | L | 15-12 | 12-30-12 | Tenn | W | 38-20 | | | | | | | | | | |
| 12-8-96 | Hou | L | 17-23 | 11-21-04 | Jax | W | 18-15 | 11-10-13 | Tenn | L | 27-29 | Total Poi | Total Points: Ti | Total Points: Titans | Total Points: Titans 1,1 | Total Points: Titans 1,141, | Total Points: Titans 1,141, Jaç | Total Points: Titans 1,141, Jagu | Total Points: Titans 1,141, Jaguar | Total Points: Titans 1,141, Jaguars | Total Points: Titans 1,141, Jaguars |
| 11-2-97 | Tenn | L | 24-30 | 11-20-05 | Tenn | L | 28-31 | 12-22-13 | Jax | W | 20-16 | 997 | 997 | 997 | 997 | 997 | 997 | 997 | 997 | 997 | 997 |
| 11-16-97 | Jax | L | 9-17 | 1-1-06 | Jax | L | 13-40 | 10-12-14 | Tenn | W | 16-14 | Longest | Longest Win S | Longest Win Streak | Longest Win Streak: 5 | Longest Win Streak: 5 (las | Longest Win Streak: 5 (last 20 | Longest Win Streak: 5 (last 200 | Longest Win Streak: 5 (last 2001 | Longest Win Streak: 5 (last 2001-0 | Longest Win Streak: 5 (last 2001-03) |
| 9-27-98 | Tenn | L | 22-27 | 11-5-06 | Jax | L | 7-37 | 12-18-14 | Jax | L | 13-21 | Longest | Longest Losin | Longest Losing Str | Longest Losing Streat | Longest Losing Streak: 4 | Longest Losing Streak: 4 (19 | Longest Losing Streak: 4 (1996 | Longest Losing Streak: 4 (1996- | Longest Losing Streak: 4 (1996-9) | Longest Losing Streak: 4 (1996-98) |
| 12-13-98 | Jax | W | 16-13 | 12-17-06 | Tenn | W | 24-17 | 11-19-15 | Jax | L | 13-19 | At Nissa | At Nissan Stad | At Nissan Stadium: | At Nissan Stadium: 17 | At Nissan Stadium: 17-5 | At Nissan Stadium: 17-5 | At Nissan Stadium: 17-5 | At Nissan Stadium: 17-5 | At Nissan Stadium: 17-5 | At Nissan Stadium: 17-5 |
| 9-26-99 | Jax | W | 20-19 | 9-9-07 | Jax | W | 13-10 | 12-6-15 | Tenn | W | 42-39 | At TIAA I | At TIAA Bank F | At TIAA Bank Field | At TIAA Bank Field: 15 | At TIAA Bank Field: 15-12 | At TIAA Bank Field: 15-12 | At TIAA Bank Field: 15-12 | At TIAA Bank Field: 15-12 | At TIAA Bank Field: 15-12 | At TIAA Bank Field: 15-12 |
| 12-26-99 | Tenn | W | 41-14 | 11-11-07 | Tenn | L | 13-28 | 10-27-16 | Tenn | W | 36-22 | Series S | Series Sweeps | Series Sweeps: Tita | Series Sweeps: Titans | Series Sweeps: Titans (19 | Series Sweeps: Titans (1999, | Series Sweeps: Titans (1999, 02 | Series Sweeps: Titans (1999, 02, | Series Sweeps: Titans (1999, 02, 0 | Series Sweeps: Titans (1999, 02, 08, |
| 1-23-00 | Jax | W | 33-14 (Champ) | 9-7-08 | Tenn | W | 17-10 | 12-24-16 | Jax | L | 17-38 | 17, 18, 20 | 17, 18, 20); Jag | 17, 18, 20); Jaguars | 17, 18, 20); Jaguars (19 | 17, 18, 20); Jaguars (1997, | 17, 18, 20); Jaguars (1997, 05) | 17, 18, 20); Jaguars (1997, 05) | 17, 18, 20); Jaguars (1997, 05) | 17, 18, 20); Jaguars (1997, 05) | 17, 18, 20); Jaguars (1997, 05) |
| 10-16-00 | Tenn | W | 27-13 | 11-16-08 | Jax | W | 24-14 | 9-17-17 | Jax | W | 37-16 | | | | | | | | | | |
| 11-26-00 | Jax | L | 13-16 | 10-4-09 | Jax | L | 17-37 | 12-31-17 | Tenn | W | 15-10 | | | | | | | | | | |
| 9-23-01 | Jax | L | 6-13 | 11-1-09 | Tenn | W | 30-13 | 9-23-18 | Jax | W | 9-6 | | | | | | | | | | |
| 11-4-01 | Tenn | W | 28-24 | 10-18-10 | Jax | W | 30-3 | 12-6-18 | Tenn | W | 30-9 | | | | | | | | | | |
| 10-13-02 | Tenn | W | 23-14 | 12-5-10 | Tenn | L | 6-17 | 9-19-19 | Jax | L | 7-20 | | | | | | | | | | |
| 12-22-02 | Jax | W | 28-10 | 9-11-11 | Jax | L | 14-16 | 11-24-19 | Tenn | W | 42-20 | | | | | | | | | | |



vs. KANSAS CITY CHIEFS

Regular Season: 23-27 (Home 13-10, Away 10-17) • Playoffs: 1-3 (Home 0-2, Away 1-1)

| _ | | | | | | | | | | | | | | |
|---------|------|-----|------------|----------|------|-----|-------|----------|------|-----|-------------|-----------|--------|------|
| Date | Site | W/L | Score | Date | Site | W/L | Score | Date | Site | W/L | Score | Date | | Site |
| 0-16-60 | Hou | W | 20-10 | 10-22-67 | KC | W | 24-19 | 11-03-85 | Hou | W | 23-20 | 12-26-10 | ł | (C |
| -04-60 | Dal | L | 0-24 | 9-09-68 | Hou | L | 21-26 | 9-21-86 | KC | L | 13-27 | 10-6-13 | Τe | enn |
| -01-61 | Dal | L | 21-26 | 11-28-68 | KC | L | 10-24 | 10-09-88 | Hou | W | 7-6 | 9-7-14 | KC | |
| -22-61 | Hou | W | 38-7 | 10-12-69 | KC | L | 0-24 | 11-26-89 | KC | L | 0-34 | 12-18-16 | KC | |
| -28-62 | Hou | L | 7-31 | 11-08-70 | KC | L | 9-24 | 12-16-90 | KC | W | 27-10 | 1-6-18 | KC | |
| -04-62 | Dal | W | 14-6 | 9-26-71 | Hou | L | 16-20 | 9-16-91 | Hou | W | 17-7 | 11-10-19 | Tenn | |
| 2-23-62 | Hou | L | 17-20 (AFL | 11-18-73 | KC | L | 14-38 | 9-20-92 | Hou | W | 23-20 | 1-19-20 | KC | |
| | | | Champ) | 9-29-74 | Hou | L | 7-17 | 9-12-93 | Hou | W | 30-0 | | | |
| -06-63 | KC | L | 7-28 | 11-02-75 | KC | W | 17-13 | 1-16-94 | Hou | L | 20-28 (Div) | Total Poi | nts: T | ta |
| 27-63 | Hou | W | 28-7 | 11-27-77 | Hou | W | 34-20 | 12-18-94 | KC | L | 9-31 | 1,185 | | |
| 04-64 | KC | L | 7-28 | 9-10-78 | KC | W | 20-17 | 11-19-95 | KC | L | 13-20 | Longest | Win S | tr |
| 22-64 | Hou | L | 19-28 | 9-16-79 | Hou | W | 20-6 | 9-01-96 | Hou | L | 19-20 | Longest | Losin | g |
| -24-65 | Hou | W | 38-36 | 10-12-80 | KC | L | 20-21 | 9-10-00 | Ten | W | 17-14 | At Nissa | n Stad | liu |
| -28-65 | KC | L | 21-52 | 11-15-81 | KC | L | 10-23 | 12-13-04 | Ten | L | 38-49 | At Arrow | head | St |
| -30-66 | KC | L | 23-48 | 10-23-83 | Hou | L | 10-13 | 12-16-07 | KC | W | 26-17 | | | |
| 09-67 | Hou | L | 20-25 | 11-11-84 | KC | W | 17-16 | 10-19-08 | KC | W | 34-10 | | | |
| | | | | | | | | | | | | | | |



vs. LAS VEGAS RAIDERS

Regular Season: 21-26 (Home 15-14, Away 6-12) • Playoffs: 0-4 (Home 0-0, Away 0-4)

| 1 - 100/ | <i>y</i> - | | | | | | | | | | | | |
|----------|------------|-----|-----------|----------|------|-----|----------------|----------|------|-----|---------------|----------|------------------------------|
| Date | Site | W/L | Score | Date | Site | W/L | Score | Date | Site | W/L | Score | Date | Site W/L Score |
| 9-11-60 | Oak | W | 37-22 | 9-29-68 | Hou | L | 15-24 | 11-19-89 | Hou | W | 23-7 | 12-8-19 | Oak W 42-21 |
| 9-25-60 | Hou | L | 13-14 | 9-14-69 | Oak | L | 17-21 | 9-1-91 | Hou | W | 47-17 | | |
| 9-9-61 | Hou | W | 55-0 | 12-21-69 | Oak | L | 7-56 (AFL Div) | 10-30-94 | LA | L | 14-17 | Total Po | oints: Titans 1,153, Raiders |
| 12-17-61 | Oak | W | 47-16 | 11-14-71 | Oak | L | 21-41 | 8-31-97 | Tenn | W | 24-21 OT | 1,221 | |
| 11-11-62 | Oak | W | 28-20 | 10-9-72 | Hou | L | 0-34 | 12-9-99 | Tenn | W | 21-14 | Longest | t Win Streak: 4 (1961-62) |
| 12-9-62 | Hou | W | 32-17 | 12-2-73 | Hou | L | 6-17 | 12-22-01 | Oak | W | 13-10 | Longest | t Losing Streak: 9 (1966-73) |
| 9-7-63 | Hou | L | 13-24 | 12-14-75 | Hou | W | 27-26 | 9-29-02 | Oak | L | 25-52 | At Nissa | an Stadium: 4-4 |
| 12-22-63 | Oak | L | 49-52 | 9-26-76 | Hou | L | 13-14 | 1-19-03 | Oak | L | 24-41 (Champ) | At Oakla | and Alameda Coliseum: |
| 9-19-64 | Hou | W | 42-28 | 11-13-77 | Oak | L | 29-34 | 9-7-03 | Tenn | W | 25-20 | 3-11 | |
| 11-15-64 | Oak | L | 10-20 | 10-8-78 | Oak | L | 17-21 | 12-19-04 | Oak | L | 35-40 | At Alleg | jiant Stadium: 0-0 |
| 9-26-65 | Oak | L | 17-21 | 11-11-79 | Hou | W | 31-17 | 10-30-05 | Tenn | L | 25-34 | Series S | Sweeps: Titans (1961,62); |
| 11-7-65 | Hou | L | 21-33 | 12-28-80 | Oak | L | 7-27 (WC) | 10-28-07 | Tenn | W | 13-9 | Raiders | (1963, 65) |
| 9-10-66 | Hou | W | 31-0 | 11-8-81 | Hou | W | 17-16 | 9-12-10 | Tenn | W | 38-13 | | |
| 11-6-66 | Oak | L | 23-38 | 9-11-83 | LA | L | 6-20 | 11-24-13 | Oak | W | 23-19 | | |
| 12-10-67 | Hou | L | 7-19 | 9-2-84 | Hou | L | 14-24 | 11-29-15 | Tenn | L | 21-24 | | |
| 12-31-67 | Oak | L | 7-40 (AFL | 10-26-86 | Hou | L | 17-28 | 9-25-16 | Tenn | L | 10-17 | | |
| | | | Champ) | 9-11-88 | Hou | W | 38-35 | 9-10-17 | Tenn | L | 16-26 | | |
| | | | | • | | | | | | | | | |



vs. LOS ANGELES CHARGERS Regular Season: 15-27-1 (Home 12-9, Away 3-18-1) • Playoffs: 3-1 (Home 1-0, Away 2-1)

| Date | Site | W/L | Score | Date | Site | W/L | Score | Date | Site | W/L | Score | Total Points: Titans 1,001, Chargers |
|----------|------|-----|------------|----------|------|-----|-------------|----------|------|-----|-----------|--------------------------------------|
| 9-18-60 | Hou | W | 38-28 | 9-24-67 | SD | L | 3-13 | 9-30-90 | SD | W | 17-7 | 1,158 |
| 11-13-60 | LA | L | 21-24 | 12-16-67 | Hou | W | 17-24 | 9-27-92 | Hou | W | 27-0 | Longest Win Streak: 4 (1961-62, |
| 1-1-61 | Hou | W | 24-16 (AFL | 9-21-68 | SD | L | 14-30 | 9-19-93 | SD | L | 17-18 | 1987-92) |
| | | | Champ) | 11-27-69 | Hou | L | 17-21 | 9-13-98 | Tenn | L | 7-13 | Longest Losing Streak: 9 (1993- |
| 9-24-61 | SD | L | 24-34 | 10-25-70 | SD | Т | 31-31 | 10-3-04 | SD | L | 17-38 | 2012) |
| 12-3-61 | Hou | W | 33-13 | 12-19-71 | Hou | W | 49-33 | 9-17-06 | SD | L | 7-40 | At Nissan Stadium: 2-2 |
| 12-24-61 | SD | W | 10-3 (AFL | 11-26-72 | SD | L | 20-34 | 12-9-07 | Tenn | L | 17-23 OT | At Qualcomm Stadium: 3-13-1 |
| | | | Champ) | 9-15-74 | Hou | W | 21-14 | 1-6-08 | SD | L | 6-17 (WC) | At StubHub Center: 0-0 |
| 9-23-62 | SD | W | 42-17 | 9-28-75 | Hou | W | 33-17 | 12-25-09 | Tenn | L | 17-42 | At SoFi Stadium: 0-0 |
| 11-25-62 | Hou | W | 33-27 | 10-17-76 | SD | L | 27-30 | 10-31-10 | SD | L | 25-33 | *At Wembley Stadium: 0-1 |
| 12-1-63 | SD | L | 0-27 | 12-17-78 | Hou | L | 24-45 | 9-16-12 | SD | L | 10-38 | Series Sweeps: Titans (1962); Char- |
| 12-15-63 | Hou | L | 14-20 | 12-29-79 | SD | W | 17-14 (Div) | 9-22-13 | Tenn | W | 20-17 | gers (1963, 64, 65) |
| 9-12-64 | SD | L | 21-27 | 9-16-84 | SD | L | 14-31 | 11-6-16 | SD | L | 35-43 | |
| 10-25-64 | Hou | L | 17-20 | 11-24-85 | Hou | W | 37-35 | 10-21-18 | LA* | L | 19-20 | |
| 10-3-65 | SD | L | 14-31 | 12-7-86 | SD | L | 0-27 | 10-20-19 | Tenn | W | 23-20 | |
| 12-12-65 | Hou | L | 26-37 | 12-6-87 | Hou | W | 33-18 | | | | | |
| 12-4-66 | Hou | L | 22-28 | 9-17-89 | SD | W | 34-27 | | | | | |



vs. LOS ANGELES RAMS

Regular Season: 5-7 (Home 3-4, Away 2-3) • Playoffs: 0-1 (Neutral Site 0-1)

| Date | Site | W/L | Score | Date | Site | W/L | Score | Total Points: Titans 286, Rams 279 |
|---------|------|-----|-------|----------|------|-----|---------------|------------------------------------|
| 10-7-73 | Hou | L | 26-31 | 9-26-93 | Hou | L | 28-13 | Longest Win Streak: 2 (2009-13) |
| 9-24-78 | Hou | L | 6-10 | 10-31-99 | Tenn | W | 24-21 | Longest Losing Streak: 2 (last |
| 9-6-81 | LA | W | 27-20 | 1-30-00 | Atl | L | 16-23 (SB 34) | 2000-05) |
| 12-9-84 | LA | L | 16-27 | 9-25-05 | St.L | L | 27-31 | At Nissan Stadium: 2-1 |
| 9-13-87 | Hou | W | 20-16 | 12-13-09 | Tenn | W | 47-7 | At Edward Jones Dome: 1-1 |
| 11-4-90 | LA | L | 13-17 | 11-3-13 | StL | W | 28-21 | At L.A. Memorial Coliseum: 0-0 |
| 9-26-93 | Hou | L | 28-13 | 12-24-17 | Tenn | L | 27-23 | At SoFi Stadium: 0-0 |



vs. MIAMI DOLPHINS Regular Season: 16-21 (Home 8-8, Away 8-13) • Playoffs: 1-0 (Home 0-0, Away 1-0)

| Date | Site | W/L | Score | Date | Site | W/L | Score | Date | Site | W/L | Score | Date | Site | W/L | Sc |
|----------|------|-----|-------|----------|------|-----|-----------|----------|------|-----|----------|----------|---------|---------|--------|
| 10-23-66 | Hou | L | 13-20 | 11-20-78 | Hou | W | 35-30 | 9-7-97 | Mia | L | 13-16 OT | 10-8-17 | Mia | L | 10- |
| 12-18-66 | Mia | L | 28-29 | 12-24-78 | Mia | W | 17-9 (WC) | 11-7-99 | Mia | L | 0-17 | 9-9-18 | Mia | L | 20- |
| 12-3-67 | Hou | W | 17-14 | 11-5-79 | Mia | W | 9-6 | 9-9-01 | Tenn | L | 23-31 | | | | |
| 12-23-67 | Mia | W | 41-10 | 9-20-81 | Hou | L | 10-16 | 11-9-03 | Tenn | W | 31-7 | Total Po | ints: T | itans i | 712, I |
| 9-14-68 | Mia | W | 24-10 | 12-4-83 | Hou | L | 17-24 | 9-11-04 | Mia | W | 17-7 | 719 | | | |
| 10-6-68 | Hou | L | 7-24 | 10-14-84 | Mia | L | 10-28 | 12-24-05 | Mia | L | 10-24 | Longest | Win S | treak | : 3 (1 |
| 9-28-69 | Hou | W | 22-10 | 9-8-85 | Hou | W | 26-23 | 9-24-06 | Mia | L | 10-13 | 78-79) | | | |
| 11-23-69 | Mia | W | 32-7 | 11-2-86 | Mia | L | 7-28 | 12-20-09 | Tenn | W | 27-24 OT | Longest | Losin | g Stre | eak: 5 |
| 9-27-70 | Hou | L | 10-20 | 10-1-89 | Hou | W | 39-7 | 11-14-10 | Mia | L | 17-29 | At Nissa | n Stac | lium: | 2-2 |
| 9-24-72 | Mia | L | 13-34 | 10-20-91 | Mia | W | 17-13 | 11-11-12 | Mia | W | 37-3 | At Hard | Rock S | Stadiu | ım: 4 |
| 11-16-75 | Hou | W | 20-19 | 11-22-92 | Mia | L | 16-19 | 10-18-15 | Tenn | L | 10-38 | Series S | weeps | : Tita | ns (19 |
| 10-2-77 | Mia | L | 7-27 | 11-17-96 | Hou | L | 20-23 | 10-9-16 | Mia | W | 30-17 | Dolphins | (1966 |) | |



vs. MINNESOTA VIKINGS

Regular Season: 5-9 (Home 3-2, Away 2-7) • Playoffs: 0-0

| Date | Site | W/L | Score | Date | Site | W/L | Score | Date | Site | W/L | Score | Total Points: Titans 219, Vikings 350 |
|----------|------|-----|-------|----------|------|-----|-------|---------|------|-----|-------|---------------------------------------|
| 10-13-74 | Min | L | 10-51 | 10-8-95 | Min | L | 17-23 | 9-11-16 | Ten | L | 16-25 | Longest Win Streak: 1 (last 2020) |
| 12-21-80 | Hou | W | 20-16 | 12-26-98 | Tenn | L | 16-26 | 9-27-20 | Min | W | 31-30 | Longest Losing Streak: 4 (1995-04) |
| 10-16-83 | Min | L | 14-34 | 12-9-01 | Min | L | 24-42 | | | | | At Nissan Stadium: 1-0 |
| 12-14-86 | Hou | W | 23-10 | 10-24-04 | Min | L | 3-20 | | | | | At Metrodome: 1-6 |
| 9-10-89 | Min | L | 7-38 | 9-28-08 | Tenn | W | 30-17 | | | | | At U.S. Bank Stadium: 1-0 |
| 11-15-92 | Min | W | 17-13 | 10-7-12 | Min | L | 7-30 | | | | | |



vs. NEW ENGLAND PATRIOTS Regular Season: 16-23-1 (Home 11-7, Away 5-16-1) • Playoffs: 2-2 (Home 0-0, Away 2-2)

| Date | Site | W/L | Score | Date | Site | W/L | Score | Date | Site | W/L | Score | Date | Site V | N/L | Score | |
|----------|------|-----|-------|----------|------|-----|-------------|----------|------|-----|-------------|------------|-----------|--------|------------------------|--|
| 11-25-60 | NE | W | 24-10 | 11-5-67 | NE | L | 7-18 | 10-18-87 | Hou | L | 7-21 | 11-11-18 | Tenn | W | 34-10 | |
| 12-18-60 | Hou | W | 37-21 | 11-26-67 | Hou | W | 27-6 | 9-25-88 | Hou | W | 31-6 | 1-4-20 | NE | W | 20-13 (WC) | |
| 10-13-61 | NE | Τ | 31-31 | 10-13-68 | NE | W | 16-0 | 10-8-89 | NE | L | 13-23 | | | | | |
| 11-12-61 | Hou | W | 27-15 | 12-15-68 | Hou | W | 45-17 | 9-22-91 | NE | L | 20-24 | Total Poi | nts: Tita | ns 8 | 91, Patriots | |
| 9-16-62 | NE | L | 21-34 | 11-2-69 | NE | L | 0-24 | 10-17-93 | NE | W | 28-14 | 1,082 | | | | |
| 11-18-62 | Hou | W | 21-17 | 12-14-69 | Hou | W | 23-27 | 9-20-98 | NE | L | 16-27 | Longest | Win Str | eak: | 4 (1975-80) | |
| 11-1-63 | NE | L | 3-45 | 11-7-71 | NE | L | 20-28 | 12-16-02 | Tenn | W | 24-7 | Longest | Losing | Stre | ak: 6 (2003-15) | |
| 12-8-63 | Hou | L | 28-46 | 11-25-73 | Hou | L | 0-32 | 10-5-03 | NE | L | 30-38 | At Nissa | n Stadiι | ım: 2 | 2-2 | |
| 11-6-64 | NE | L | 24-25 | 9-21-75 | NE | W | 7-0 | 1-10-04 | NE | L | 14-17 (Div) | At Gillett | e Stadiı | ım: | 1-5 | |
| 11-29-64 | Hou | L | 17-34 | 11-12-78 | NE | W | 26-23 | 12-31-06 | Tenn | L | 23-40 | Series S | weeps: | Titan | ıs (1960, 68); | |
| 9-19-65 | Hou | W | 10-31 | 12-31-78 | NE | W | 31-14 (Div) | 10-18-09 | NE | L | 0-59 | Patriots (| 1963, 64 | 1, 66) |) | |
| 12-18-65 | NE | L | 14-42 | 11-10-80 | Hou | W | 38-34 | 9-9-12 | Tenn | L | 13-34 | | | | | |
| 9-25-66 | NE | L | 21-27 | 10-18-81 | NE | L | 10-38 | 12-20-15 | NE | L | 16-33 | | | | | |
| 11-13-66 | Hou | L | 14-38 | 11-28-82 | NE | L | 21-29 | 1-13-18 | NE | L | 14-35 (Div) | | | | | |
| | | | | | | | | | | | | | | | | |



vs. NEW ORLEANS SAINTS

Regular Season: 8-6-1 (Home 2-4-1, Away 6-2) • Playoffs: 0-0

| Date | Site | W/L | Score | |
|----------|------|-----|-------|--|
| 10-3-71 | Hou | Т | 13-13 | |
| 10-3-76 | NO | W | 31-26 | |
| 12-10-78 | NO | W | 17-12 | |
| 11-22-81 | Hou | L | 24-27 | |
| 9-30-84 | Hou | L | 10-27 | |
| 12-13-87 | NO | L | 10-24 | |

| Date | Site | VV/L | Score |
|----------|------|------|-------|
| 10-21-90 | Hou | W | 23-10 |
| 9-5-93 | NO | L | 21-33 |
| 11-10-96 | NO | W | 31-14 |
| 10-17-99 | NO | W | 24-21 |
| 9-21-03 | Tenn | W | 27-12 |
| 9-24-07 | NO | W | 31-14 |
| | | | |

C:4- \M//

| Date | Site | W/L | Score |
|----------|------|-----|----------|
| 12-11-11 | Tenn | L | 17-22 |
| 11-8-15 | NO | W | 34-28 OT |
| 12-22-19 | Tenn | L | 28-38 |

Total Points: Titans 341, Saints 321 Longest Win Streak: 4 (1996-07) Longest Losing Streak: 3 (1981-87)

At Nissan Stadium: 1-2 At Superdome: 6-2



vs. NEW YORK GIANTS

Regular Season: 6-6 (Home 3-3, Away 6-3) • Playoffs: 0-0

| Date | Site | W/L | Score | |
|----------|------|-----|-------|--|
| 9-16-73 | NY | L | 14-34 | |
| 12-5-82 | NY | L | 14-17 | |
| 12-8-85 | Hou | L | 14-35 | |
| 12-21-91 | NY | L | 20-24 | |
| 11-21-94 | Hou | L | 10-13 | |

Site W/L Score

| Date | Site | W/L | Score | |
|----------|------|-----|----------|--|
| 11-9-97 | Tenn | W | 10-6 | |
| 10-1-00 | Tenn | W | 28-14 | |
| 12-1-02 | NY | W | 32-29 OT | |
| 11-26-06 | Tenn | W | 24-21 | |
| 9-26-10 | NY | W | 29-10 | |
| | | | | |

| Date | Site | W/L | Score |
|----------|------|-----|-------|
| 12-7-14 | Tenn | L | 7-36 |
| 12-16-18 | NY | W | 17-0 |

Total Points: Titans 219, Giants 239 Longest Win Streak: 5 (1997-10) Longest Losing Streak: 5 (1973-94)

At Nissan Stadium: 2-1 At Giants Stadium: 1-2 At MetLife Stadium: 2-0



vs. NEW YORK JETS

Regular Season: 23-19-1 (Home 17-6, Away 6-13-1) • Playoffs: 1-0 (Home 1-0, Away 0-0)

| 10-9-60 | Hou | W | 27-21 | |
|----------|-----|---|-------|--|
| 10-23-60 | NY | W | 42-28 | |
| 11-19-61 | Hou | W | 49-13 | |
| 12-10-61 | NY | W | 48-21 | |
| 10-14-62 | Hou | W | 56-17 | |
| 12-15-62 | NY | W | 44-10 | |
| 9-22-63 | NY | L | 17-24 | |
| 11-10-63 | Hou | W | 31-27 | |
| 10-17-64 | NY | L | 21-24 | |
| 12-13-64 | Hou | W | 33-17 | |
| 9-12-65 | Hou | W | 27-21 | |
| 11-21-65 | NY | L | 14-41 | |
| 9-18-66 | NY | L | 13-52 | |
| 10-16-66 | Ноп | W | 24-0 | |

| Date | Site | W/L | Score |
|----------|------|-----|----------|
| 10-15-67 | NY | Т | 28-28 |
| 10-20-68 | Hou | L | 14-20 |
| 11-10-68 | NY | L | 7-26 |
| 10-20-69 | NY | L | 17-26 |
| 12-6-69 | Hou | L | 26-34 |
| 10-1-72 | Hou | W | 26-20 |
| 11-3-74 | NY | W | 27-22 |
| 9-18-77 | Hou | W | 20-0 |
| 10-28-79 | Hou | W | 27-24 |
| 11-23-80 | NY | L | 28-31 OT |
| 9-27-81 | NY | L | 17-33 |
| 11-18-84 | Hou | W | 31-20 |
| 9-18-88 | NY | L | 3-45 |
| 10-28-90 | Hou | L | 12-17 |
| | | | |

| Date | Site | W/L | Score |
|----------|------|-----|------------|
| 10-13-91 | NY | W | 23-20 |
| 12-29-91 | Hou | W | 17-10 (WC) |
| 1-2-94 | Hou | W | 24-0 |
| 12-24-94 | Hou | W | 24-10 |
| 12-17-95 | Hou | W | 23-6 |
| 12-1-96 | NY | W | 35-10 |
| 11-22-98 | Tenn | L | 3-24 |
| 12-1-03 | NY | L | 17-24 |
| 9-10-06 | Tenn | L | 16-23 |
| 12-23-07 | Tenn | W | 10-6 |
| 11-23-08 | Tenn | L | 13-34 |
| 9-27-09 | NY | L | 17-24 |
| 12-17-12 | Tenn | W | 14-10 |
| 10-6-13 | Tenn | W | 38-13 |
| | | | |

| Date | Site | W/L | Score |
|----------|------|-----|-------|
| 12-14-14 | Tenn | L | 11-16 |
| 12-13-15 | NYJ | L | 8-30 |
| 12-2-18 | Tenn | W | 26-22 |

Total Points: Titans 1,048, Jets 944 Longest Win Streak: 6 (last 1991-Longest Losing Streak: 4 (1968-69)

At Nissan Stadium: 4-3 At Giants Stadium: 2-3 At MetLife Stadium: 0-1 Series Sweeps: Titans (1960, 61,

62); Jets (1968, 69)

0_11_05

Pitt



vs. PHILADELPHIA EAGLES

Regular Season: 5-7 (Home 3-3, Away 2-4) • Playoffs: 0-0

| Date | Site | W/L | Score | |
|----------|------|-----|-------|--|
| 11-12-72 | Hou | L | 17-18 | |
| 12-16-79 | Hou | L | 20-26 | |
| 12-19-82 | Phil | L | 14-35 | |
| 10-2-88 | Phil | L | 23-32 | |
| 12-2-91 | Hou | L | 6-13 | |
| | | | | |

| Site | W/L | Score |
|------|------------------------------|-----------------------------|
| Phil | L | 6-21 |
| Phil | W | 15-13 |
| Tenn | W | 27-24 |
| Phil | W | 31-13 |
| Tenn | W | 37-19 |
| | Phil Phil Tenn Phil | Phil L Phil W Tenn W Phil W |

| Date | Site | W/L | Score |
|----------|------|-----|-------|
| 11-23-14 | Phil | L | 24-43 |
| 9-30-18 | Ten | W | 26-23 |

Total Points: Titans 246, Eagles 280 Longest Win Streak: 4 (2000-10) Longest Losing Streak: 6 (1972-94)

At Nissan Stadium: 3-0 At Lincoln Financial Field: 1-1



vs. PITTSBURGH STEELERS

Regular Season: 31-44 (Home 19-19, Away 12-25) • Playoffs: 1-3 (Home 1-1, Away 0-2)

| Date | Site | W/L | Score | Date | Site | W/L | Score |
|----------|------|-----|---------------|----------|------|-----|---------------|
| 9-20-70 | Pitt | W | 19-7 | 12-4-80 | Hou | W | 6-0 |
| 10-18-70 | Hou | L | 3-7 | 10-26-81 | Pitt | L | 13-26 |
| 10-24-71 | Pitt | L | 16-23 | 12-20-81 | Hou | W | 21-20 |
| 12-5-71 | Hou | W | 29-3 | 11-21-82 | Hou | L | 10-24 |
| 10-15-72 | Pitt | L | 7-24 | 9-18-83 | Hou | L | 28-40 |
| 12-10-72 | Hou | L | 3-9 | 10-2-83 | Pitt | L | 10-17 |
| 9-30-73 | Hou | L | 7-36 | 11-4-84 | Pitt | L | 7-35 |
| 12-9-73 | Pitt | L | 7-33 | 12-2-84 | Hou | W | 23-20 OT |
| 10-6-74 | Hou | L | 7-13 | 9-22-85 | Pitt | L | 0-20 |
| 12-1-74 | Pitt | W | 13-10 | 11-17-85 | Hou | L | 7-30 |
| 11-9-75 | Pitt | L | 17-24 | 9-28-86 | Hou | L | 16-22 OT |
| 11-24-75 | Hou | L | 9-32 | 11-16-86 | Pitt | L | 10-21 |
| 11-21-76 | Pitt | L | 16-32 | 11-15-87 | Pitt | W | 23-3 |
| 12-11-76 | Hou | L | 0-21 | 12-20-87 | Hou | W | 24-16 |
| 10-9-77 | Hou | W | 27-10 | 10-16-88 | Pitt | W | 34-14 |
| 10-23-77 | Pitt | L | 10-27 | 12-4-88 | Hou | L | 34-37 |
| 10-23-78 | Pitt | W | 24-17 | 10-22-89 | Hou | W | 27-0 |
| 12-3-78 | Hou | L | 3-13 | 12-3-89 | Pitt | W | 23-16 |
| 1-7-79 | Pitt | L | 5-34 (Champ) | 12-31-89 | Hou | L | 26-23 OT (WC) |
| 9-9-79 | Pitt | L | 7-38 | 9-16-90 | Pitt | L | 9-20 |
| 12-10-79 | Hou | W | 20-17 | 12-30-90 | Hou | W | 34-14 |
| 1-6-80 | Pitt | L | 13-27 (Champ) | 11-24-91 | Pitt | L | 14-26 |
| 9-7-80 | Pitt | L | 17-31 | 12-8-91 | Hou | W | 31-6 |
| | | | ' | | | | |

| Date | Site | W/L | Score |
|----------|------|-----|----------------|
| 9-6-92 | Hou | L | 24-29 |
| 11-1-92 | Pitt | L | 20-21 |
| 11-28-93 | Hou | W | 23-3 |
| 12-19-93 | Pitt | W | 26-17 |
| 10-3-94 | Pitt | L | 14-30 |
| 11-6-94 | Hou | L | 9-12 OT |
| 9-10-95 | Hou | L | 17-34 |
| 12-3-95 | Pitt | L | 7-21 |
| 9-29-96 | Pitt | L | 16-30 |
| 10-20-96 | Hou | W | 23-13 |
| 9-28-97 | Pitt | L | 24-37 |
| 12-21-97 | Tenn | W | 16-6 |
| 11-1-98 | Pitt | W | 41-31 |
| 11-15-98 | Tenn | W | 23-14 |
| 11-21-99 | Tenn | W | 16-10 |
| 1-2-00 | Pitt | W | 47-36 |
| 9-24-00 | Pitt | W | 23-20 |
| 11-5-00 | Tenn | W | 9-7 |
| 10-29-01 | Pitt | L | 7-34 |
| 11-25-01 | Tenn | L | 24-34 |
| 11-17-02 | Tenn | W | 31-23 |
| 1-11-03 | Tenn | W | 34-31 OT (Div) |
| 9-28-03 | Pitt | W | 30-13 |
| | | | |

| 9-11-05 | ГЩ | | 1-34 | | | |
|------------------|----------|-------|-----------------|--|--|--|
| 12-21-08 | Tenn | W | 31-14 | | | |
| 9-10-09 | Pitt | L | 10-13 OT | | | |
| 9-19-10 | Tenn | L | 11-19 | | | |
| 10-9-11 | Pitt | L | 17-38 | | | |
| 10-11-12 | Tenn | W | 26-23 | | | |
| 9-8-13 | Pit | W | 16-9 | | | |
| 11-17-14 | Tenn | L | 24-27 | | | |
| 11-16-17 | Pit | L | 17-40 | | | |
| 10-25-20 | Tenn | L | 24-27 | | | |
| | | | | | | |
| Total Poi | nts: Tit | ans ' | 1,393, Steelers | | | |
| 1,691 | | | | | | |
| Longest \ | Win St | reak | : 7 (1997-00) | | | |
| / | | | | | | |

Site W/L Score

Longest Losing Streak: 5 (last 1994-96)

At Nissan Stadium: 6-4 At Heinz Field: 2-5

Series Sweeps: Titans (1987, 89, 93, 98, 99, 00); Steelers (1972, 73, 75, 76, 83, 85, 86, 92, 94, 95, 01)



vs. SAN FRANCISCO 49ERS

Regular Season: 5-9 (Home 2-5, Away 3-4) • Playoffs: 0-0

| Date | Site | W/L | Score | Date | Site | W/L | Score | |
|----------|------|-----|-------|----------|------|-----|-------|--|
| 11-15-70 | Hou | L | 20-30 | 10-7-90 | Hou | L | 21-24 | |
| 12-7-75 | SF | W | 27-13 | 12-25-93 | SF | W | 10-7 | |
| 9-17-78 | Hou | W | 20-19 | 10-27-96 | Hou | L | 9-10 | |
| 12-13-81 | SF | L | 6-28 | 10-3-99 | SF | L | 22-24 | |
| 10-21-84 | Hou | L | 21-34 | 11-27-05 | Tenn | W | 33-22 | |
| 11-8-87 | SF | L | 20-27 | 11-8-09 | SF | W | 34-27 | |

| Date | Site | W/L | Score | |
|----------|------|-----|-------|--|
| 10-20-13 | Tenn | L | 17-31 | |
| 12-17-17 | SF | L | 23-25 | |

Total Points: Titans 283, 49ers 321 Longest Win Streak: 2 (1975-78,

2005-09)

Longest Losing Streak: 4 (1981-90) At Nissan Stadium: 1-1 At Candlestick Park: 3-3 At Levi's Stadium: 0-1



vs. SEATTLE SEAHAWKS

Regular Season: 6-10 (Home 4-3, Away 2-7) • Playoffs: 1-0 (Home 1-0, Away 0-0)

| Date | Site | W/L | Score | Date | Site | W/L | Score | |
|----------|------|-----|---------------|----------|------|-----|----------|--|
| 11-20-77 | Sea | W | 22-10 | 11-13-88 | Sea | L | 24-27 | |
| 10-21-79 | Sea | L | 14-34 | 12-2-90 | Sea | L | 10-13 OT | |
| 10-5-80 | Hou | L | 7-26 | 11-7-93 | Hou | W | 24-14 | |
| 10-11-81 | Hou | W | 35-17 | 12-11-94 | Hou | L | 14-16 | |
| 9-19-82 | Hou | W | 23-21 | 11-3-96 | Sea | L | 16-23 | |
| 1-3-88 | Hou | W | 23-20 OT (WC) | 10-5-97 | Sea | L | 13-16 | |
| | | | | | | | | |

| Date | Site | W/L | Score |
|----------|------|-----|-------|
| 11-29-98 | Sea | L | 18-20 |
| 12-18-05 | Tenn | L | 24-28 |
| 1-3-10 | Sea | W | 17-13 |
| 10-13-13 | Sea | L | 13-20 |
| 9-24-17 | Tenn | W | 33-27 |
| | | | |

Total Points: Titans 330, Seahawks 345 Longest Win Streak: 3 (1981-87) Longest Losing Streak: 5 (1994-05) At Nissan Stadium: 1-1

At CenturyLink Field: 1-1



vs. TAMPA BAY BUCCANEERS

Regular Season: 10-2 (Home 8-0, Away 2-2) • Playoffs: 0-0

| Date | Site | W/L | Score |
|----------|------|-----|-------|
| 9-12-76 | Hou | W | 20-0 |
| 10-19-80 | Hou | W | 20-14 |
| 11-27-83 | TB | L | 24-33 |
| 12-10-89 | Hou | W | 20-17 |
| 10-29-95 | Hou | W | 19-7 |
| 11-8-98 | TB | W | 31-22 |

| Date | Site | W/L | Score |
|----------|------|-----|----------|
| 10-14-01 | Tenn | W | 31-28 OT |
| 12-28-03 | Tenn | W | 33-13 |
| 10-14-07 | TB | L | 10-13 |
| 11-27-11 | Tenn | W | 23-17 |
| 9-13-15 | TB | W | 42-14 |
| 10-27-19 | Tenn | W | 27-23 |
| | | | |

Total Points: Titans 300, Buccanners Longest Win Streak: 5 (1989-03) Longest Losing Streak: 1 (1983, 2007)

At Nissan Stadium: 4-0 At Raymond James Stadium: 2-1

vs. WASHINGTON FOOTBALL TEAM

Regular Season: 7-6 (Home 4-2, Away 3-4) • Playoffs: 0-0

| Date | Site | W/L | Score | Date | Site | W/L | Score |
|----------|------|-----|----------|----------|------|-----|----------|
| 10-10-71 | Wash | L | 13-22 | 10-19-97 | Tenn | W | 28-14 |
| 10-19-75 | Hou | W | 13-10 | 10-30-00 | Wash | W | 27-21 |
| 9-2-79 | Wash | W | 29-27 | 10-6-02 | Tenn | L | 14-31 |
| 9-15-85 | Wash | L | 16-13 | 10-15-06 | Wash | W | 25-22 |
| 10-30-88 | Hou | W | 41-17 | 11-21-10 | Tenn | L | 16-19 OT |
| 11-3-91 | Wash | L | 13-16 OT | 10-20-14 | Wash | L | 17-19 |

| Date | Site | VV/L | Score | |
|-----------|---------|--------|-------------|-------|
| 12-22-18 | Tenn | W | 25-16 | |
| Total Poi | nts: Ti | tans 2 | 258, Washir | ngton |

At Nissan Stadium: 1-2 At Fedex Field: 2-1

Longest Win Streak: 2 (last 1997-00) Longest Losing Streak: 2 (2010-14)

| Year | Pick | Player | Pos. | College | <u>Year</u> | Pick | Player | Pos. | College |
|------|------|--------------------|------|---------------------|-------------|------|------------------|------|----------------------|
| 2020 | 29 | Isaiah Wilson | Т | Georgia | 1993 | 13 | Brad Hopkins | Т | Illinois |
| 2019 | 19 | Jeffery Simmons | DL | Mississippi State | 1992 | | (none) | | |
| 2018 | 22 | Rashaan Evans | LB | Alabama | 1991 | | (none) | | |
| 2017 | 5 | Corey Davis | WR | Western Michigan | 1990 | 15 | Lamar Lathon | LB | Houston |
| | 18 | Adoree' Jackson | CB | Southern California | 1989 | 23 | David Williams | Т | Florida |
| 2016 | 8 | Jack Conklin | Т | Michigan State | 1988 | 22 | Lorenzo White | RB | Michigan State |
| 2015 | 2 | Marcus Mariota | QB | Oregon | 1987 | 3 | Alonzo Highsmith | RB | Miami (Fla.) |
| 2014 | 11 | Taylor Lewan | Т | Michigan | | 20 | Haywood Jeffires | WR | NC State |
| 2013 | 10 | Chance Warmack | G | Alabama | 1986 | 3 | Jim Everett | QB | Purdue |
| 2012 | 20 | Kendall Wright | WR | Baylor | 1985 | 3 | Ray Childress | DE | Texas A&M |
| 2011 | 8 | Jake Locker | QB | Washington | | 11 | Richard Johnson | DB | Wisconsin |
| 2010 | 16 | Derrick Morgan | DE | Georgia Tech | 1984 | 2 | Dean Steinkuhler | Т | Nebraska |
| 2009 | 30 | Kenny Britt | WR | Rutgers | 1983 | 9 | Bruce Matthews | G | USC |
| 2008 | 24 | Chris Johnson | RB | East Carolina | 1982 | 8 | Mike Munchak | G | Penn State |
| 2007 | 19 | Michael Griffin | DB | Texas | 1981 | | (none) | | |
| 2006 | 3 | Vince Young | QB | Texas | 1980 | | (none) | | |
| 2005 | 6 | Pacman Jones | CB | West Virginia | 1979 | | (none) | | |
| 2004 | | (none) | | | 1978 | 1 | Earl Campbell | RB | Texas |
| 2003 | 28 | Andre Woolfolk | CB | Oklahoma | 1977 | 11 | Morris Towns | Т | Missouri |
| 2002 | 15 | Albert Haynesworth | DT | Tennessee | 1976 | | (none) | | |
| 2001 | | (none) | | | 1975 | 6 | Robert Brazile | LB | Jackson State |
| 2000 | 30 | Keith Bulluck | LB | Syracuse | | 15 | Don Hardeman | RB | Texas A&M-Kingsville |
| 1999 | 16 | Jevon Kearse | DE | Florida | 1974 | | (none) | | |
| 1998 | 16 | Kevin Dyson | WR | Utah | 1973 | 1 | John Matuszak | DE | Tampa |
| 1997 | 18 | Kenny Holmes | DE | Miami (Fla.) | | 14 | George Amundson | RB | Iowa State |
| 1996 | 14 | Eddie George | RB | Ohio State | 1972 | 6 | Greg Sampson | DE | Stanford |
| 1995 | 3 | Steve McNair | QB | Alcorn State | 1971 | 3 | Dan Pastorini | QB | Santa Clara |
| 1994 | 26 | Henry Ford | DE | Arkansas | 1970 | 14 | Doug Wilkerson | G | NC Central |



The Titans drafted Isaiah Wilson in the first round of the 2020 NFL Draft.

| | TITANS ALL-TIME FIRST-ROUND DRAFT PICKS | | | | | | | | | |
|------|---|-----------------|------|---------------|------|------|----------------|------|--------------|--|
| Year | Pick | Player | Pos. | College | Year | Pick | Player | Pos. | College | |
| 1969 | 15 | Ron Pritchard | LB | Arizona State | 1964 | | Scott Appleton | DT | Texas | |
| 1968 | | (none) | | | 1963 | | Danny Brabham | LB | Arkansas | |
| 1967 | 5 | George Webster | LB | Michigan St. | 1962 | | Ray Jacobs | DT | Howard Payne | |
| | 23 | Tom Regner | G | Notre Dame | 1961 | | Mlke Ditka | TE | Pittsburgh | |
| 1966 | | Tommy Nobis | LB | Texas | 1960 | | Billy Cannon | HB | LSU | |
| 1965 | | Lawrence Elkins | TE | Baylor | | | | | | |

| _ | - | - | - |
|---|---|---|---|
| | | | |
| | | | |

| Rd. | Pick | Player | Pos. | College |
|-----|------|-------------------------|------|----------------------|
| 1 | 29 | Isaiah Wilson | Т | Georgia |
| 2 | 61 | Kristian Fulton | CB | Louisiana State |
| 3 | 93 | Darrynton Evans | RB | Appalachian State |
| 4 | 135 | (Traded to Miami) | | |
| 5 | 174 | Larrell Murchison | DL | North Carolina State |
| 6 | 208 | (Traded to Green Bay) | | |
| 7a | 224 | Cole McDonald | QB | Hawaii |
| 7b | 237 | (Traded to Kansas City) | | |
| 7c | 243 | Chris Jackson | DB | Marshall |
| | | | | |

Draft Notes

General Manager: Jon Robinson

- 4 Pick traded to Miami in 2019 (see 2019, 6a)
- 6 Pick traded to Green Bay in 2019 for OLB Reggie Gilbert
- 7a Pick acquired in a 2019 trade with Cleveland for WR Taywan Taylor
- 7b Pick acquired in a trade with Denver for DT Jurrell Casey and then traded to Kansas City for a sixth-round choice in 2021

2019

| Rd. | Pick | Player | Pos. | College |
|-----|------|-----------------------|------|-------------------|
| 1 | 19 | Jeffery Simmons | DL | Mississippi State |
| 2 | 51 | A.J. Brown | WR | Mississippi |
| 3 | 82 | Nate Davis | OL | Charlotte |
| 4a | 116 | Amani Hooker | DB | Iowa |
| 4b | 121 | (Traded to N.Y. Jets) | | |
| 5a | 157 | (Traded to N.Y. Jets) | | |
| 5b | 168 | D'Andre Walker | OLB | Georgia |
| 6a | 188 | David Long | LB | West Virginia |
| 6b | 191 | (Traded to Baltimore) | | |
| 7 | 233 | (Traded to Miami) | | |

Draft Notes

General Manager: Jon Robinson

- 4a, 5b Picks acquired in a trade with N.Y. Jets for 4b and 5a
- 6a Pick and QB Ryan Tannehill acquired in a trade with Miami for a seventh-round pick (233 overall) and a fourth-round pick in 2020
- 6b Pick acquired in a trade with Baltimore for LB Kamalei Correa

2018

| Rd. | Pick | Player | Pos. | College |
|-----|------|--------------------------|----------|-----------------------|
| 1a | 22 | Rashaan Evans | LB | Alabama |
| 1b | 25 | (traded to Baltimore) | | |
| 2a | 41 | Harold Landry | OLB | Boston College |
| 2b | 57 | (traded to Oakland) | | |
| 3 | 89 | (traded to Oakland) | | |
| 4 | 125 | (traded to Baltimore) | | |
| 5a | 152 | Dane Cruikshank | DB | Arizona |
| 5b | 162 | (traded to Baltimore) | | |
| 6a | 199 | Luke Falk | QB | Washington State |
| 6b | 215 | (acquired from Baltimore | and trad | ed back to Baltimore) |
| 7 | 243 | (traded to Kansas City) | | |

Draft Notes

General Manager: Jon Robinson

- 1a, 6b Picks acquired in a trade with Baltimore for 1b and 4 (6b later traded back to Baltimore)
- 2a Pick acquired in a trade with Oakland for 2b and 3
- 5a Pick acquired in a trade with Baltimore for 5b and 6b (6b originally traded from Baltimore to Tennessee before being traded back to Baltimore)
- 7 Pick traded to Kansas City in 2017 for defensive lineman David King

2017

| | U I 1 | | | | |
|----|-------|------|--------------------------|------|-----------------------|
| R | d. | Pick | Player | Pos. | College |
| 18 | a | 5 | Corey Davis | WR | Western Michigan |
| 11 |) | 18 | Adoree' Jackson | CB | Southern California |
| 2 | | 52 | (traded to Cleveland) | | |
| 38 | a | 72 | Taywan Taylor | WR | Western Kentucky |
| 3k |) | 83 | (traded to New England) | | |
| 30 | | 100 | Jonnu Smith | TE | Florida International |
| 4 | | 124 | (Traded to New England) | | |
| 58 | a | 155 | Jayon Brown | LB | UCLA |
| 5k |) | 164 | (Traded to Philadelphia) | | |
| 68 | a | 200 | (Traded to N.Y. Giants) | | |
| 6k |) | 203 | (Traded to Denver) | | |
| 60 | | 207 | (Traded to Cincinnati) | | |
| 60 | b | 214 | (Traded to Philadelphia) | | |
| 66 | Э | 217 | Corey Levin | OL | Chattanooga |
| 78 | a | 227 | Josh Carraway | OLB | Texas Christian |
| 7k |) | 236 | Brad Seaton | Т | Villanova |
| 70 | | 241 | Khalfani Muhammad | RB | California |
| | | | | | |

Draft Notes

General Manager: Jon Robinson

- 2 Pick traded to Cleveland during 2016 draft (see 2016, 1b)
- 3a, 6a Picks acquired in a trade with New England for 3b and 4
- 3c Compensatory selection; acquired in a trade with the Los Angeles Rams during the 2016 draft (see 2016, 1a)
- 5a Pick acquired in a trade with Philadelphia for 5b, 6d
- 6b Pick traded to Denver during 2016 draft (see 2016, 5b)
- 6c, 7c Picks acquired in a trade with the N.Y. Giants for 6a
- 6d Pick acquired in a trade with Atlanta in 2015 (see 2016, 6c)
- 6e, 7a Picks acquired in a trade with Cincinnati for 6c

2016

| Rd. | Pick | Player | Pos. | College |
|-----|------|--------------------------|-------|----------------------|
| 1a | 1 | (traded to Los Angeles F | Rams) | _ |
| 1b | 8 | Jack Conklin | Т | Michigan State |
| 1c | 15 | (traded to Cleveland) | | |
| 2a | 33 | Kevin Dodd | OLB | Clemson |
| 2b | 43 | Austin Johnson | DL | Penn State |
| 2c | 45 | Derrick Henry | RB | Alabama |
| 3a | 64 | Kevin Byard | S | Middle Tennessee St. |
| 3b | 76 | (traded to Cleveland) | | |
| 4a | 100 | (traded to Philadelphia) | | |
| 4b | 113 | (traded to Los Angeles F | Rams) | |
| 5a | 140 | Tajae Sharpe | WR | Massachusetts |
| 5b | 157 | LeShaun Sims | CB | Southern Utah |
| 6a | 176 | (traded to Denver) | | |
| 6b | 177 | (traded to Los Angeles F | Rams) | |
| 6c | 193 | Sebastian Tretola | G | Arkansas |
| 7a | 222 | Aaron Wallace | OLB | UCLA |
| 7b | 253 | Kalan Reed | CB | Southern Mississippi |
| | | | | |

Draft Notes

General Manager: Jon Robinson

- 1b, 6a Picks acquired in a trade with Cleveland for 1c, 3b and a 2017 second-round choice
- 1c, 2b, 2c, 3b Picks and 2017 first-round and third-round choices acquired in a trade with the L.A. Rams for 1a, 4b and 6b
- 4b Pick acquired in a trade with Philadelphia for 4a and RB DeMarco Murray
- 5b, 7b Picks acquired in a trade with Denver for 6a and a 2017 sixth-round choice
- 6c Pick and a 2017 sixth-round choice acquired in 2015 from Atlanta for G Andy Levitre.

2015

| Rd. | Pick | Player | Pos. | College |
|-----|------|---------------------------|------|----------|
| 1 | 2 | Marcus Mariota | QB | Oregon |
| 2a | 33 | (traded to New York Gians | ts) | |
| 2b | 40 | Dorial Green-Beckham | WR | Oklahoma |
| 3 | 66 | Jeremiah Poutasi | OL | Utah |
| 4a | 100 | Angelo Blackson | DE | Auburn |

| 4b 5 | 108 138 | Jalston Fowler David Cobb | FB RB | Alabama Minnesota |
|---------|------------|------------------------------|----------|----------------------|
| 6a | 177 | Deiontrez Mount | OLB | Louisville |
| 6b | 208 | Andy Gallik | С | Boston College |
| 7a | 219 | (traded to New England) | | |
| 7b | 245 | Tre McBride | WR | William & Mary |

Draft Notes

General Manager: Ruston Webster

- 2b, 4b, 7 Picks acquired from New York Giants for 2a.
- 6b Pick acquired in 2014 from New England for LB Akeem Ayers and 7a.

2014

| Rd. | Pick | Player | Pos. | College |
|-----|------|---------------------------|------|-----------------|
| 1 | 11 | Taylor Lewan | Т | Michigan |
| 2a | 42 | (traded to Philadelphia) | | |
| 2b | 54 | Bishop Sankey | RB | Washington |
| 3 | 77 | (traded to San Francisco) | | |
| 4a | 112 | DaQuan Jones | DL | Penn State |
| 4b | 122 | Marqueston Huff | DB | Wyoming |
| 5 | 151 | Avery Williamson | LB | Kentucky |
| 6a | 178 | Zach Mettenberger | QB | Louisiana State |
| 6b | 186 | (traded to Washington) | | |
| 7 | 228 | (traded to Washington) | | |
| | | | | |

Draft Notes

General Manager: Ruston Webster

- 2b, 4b Picks acquired in trade with Philadelphia for 2a.
- 3 Pick traded to San Francisco during 2013 draft (see 2013, 2a).
- 6a Pick acquired in trade with Washington for 6b and 7.

2013

| D4 | Pick | Dlaver | Dag | Callaga |
|-----|------|---------------------------|------|-----------------|
| Rd. | PICK | Player | Pos. | College |
| 1 | 10 | Chance Warmack | G | Alabama |
| 2a | 34 | Justin Hunter | WR | Tennessee |
| 2b | 40 | (traded to San Francisco) | | |
| 3a | 70 | Blidi Wreh-Wilson | CB | Connecticut |
| 3b | 97 | Zaviar Gooden | LB | Missouri |
| 4 | 107 | Brian Schwenke | С | California |
| 5 | 142 | Lavar Edwards | DE | Louisiana State |
| 6a | 176 | (traded to Minnesota) | | |
| 6b | 202 | Khalid Wooten | CB | Nevada |
| 7a | 216 | (traded to San Francisco) | | |
| 7b | 248 | Daimion Stafford | S | Nebraska |
| | | | | |

Draft Notes

General Manager: Ruston Webster

- 2a Pick acquired in trade with San Francisco for 2b, 7a and a third-round pick in 2014.
- 6a Pick traded to Minnesota in 2012 for a seventh-round pick in 2012.
- 3b, 6b, 7b Awarded as compensatory selections

2012

| Rd. | Pick | Player | Pos. | College |
|-----|------|-------------------|------|--------------------|
| 1 | 20 | Kendall Wright | WR | Baylor |
| 2 | 52 | Zach Brown | LB | North Carolina |
| 3 | 82 | Mike Martin | DT | Michigan |
| 4 | 115 | Coty Sensabaugh | CB | Clemson |
| 5a | 145 | Taylor Thompson | TE | Southern Methodist |
| 5b | 155 | (traded to Miami) | | |
| 6 | 190 | Markelle Martin | S | Oklahoma State |
| 7a | 211 | Scott Solomon | DE | Rice |
| 7b | 227 | (traded to Miami) | | |

Draft Notes

General Manager: Ruston Webster

- 5a Pick acquired in trade with Miami for 5b and 7b
- 7a Pick acquired in trade with Minnesota for a sixth-round choice in 2013

2011

| Rd. | Pick | Player | Pos. | College |
|-----|------|-----------------|------|---------------------|
| 1 | 8 | Jake Locker | QB | Washington |
| 2 | 39 | Akeem Ayers | LB | UCLA |
| 3 | 77 | Jurrell Casey | DT | Southern California |
| 4a | 109 | Colin McCarthy | LB | Miami (Fla.) |
| 4b | 130 | Jamie Harper | RB | Clemson |
| 5 | 142 | Karl Klug | DL | lowa |
| 6 | 175 | Byron Stingily | Т | Louisville |
| 7a | 212 | Zach Clayton | DT | Auburn |
| 7b | 251 | Tommie Campbell | DB | California (Pa.) |

Draft Notes

General Manager: Mike Reinfeldt

• 4b, 7b - Awarded as compensatory selections

2010

| _0.0 | | | | |
|------|------|-------------------------|------|---------------------|
| Rd. | Pick | Player | Pos. | College |
| 1 | 16 | Derrick Morgan | DE | Georgia Tech |
| 2 | 47 | (traded to New England) | | |
| 3a | 77 | Damian Williams | WR | Southern California |
| 3b | 97 | Rennie Curran | LB | Georgia |
| 4a | 104 | Alterraun Verner | CB | UCLA |
| 4b | 111 | (traded to Seattle) | | |
| 5 | 148 | Robert Johnson | S | Utah |
| 6a | 176 | Rusty Smith | QB | Florida Atlantic |
| 6b | 185 | (traded to Seattle) | | |
| 6c | 207 | Myron Rolle | S | Florida State |
| 7a | 222 | Marc Mariani | WR | Montana |
| 7b | 241 | David Howard | DT | Brown |
| | | | | |

Draft Notes

General Manager: Mike Reinfeldt

- 3b, 6c, 7b Awarded as compensatory selections
- 2 Traded to New England in 2009 (see 2009 3a)
- 4a, 6a Picks acquired in trade with Seattle for RB LenDale White, DT Kevin Vickerson, 4b and 6b

2009

| Rd. | Pick | Player | Pos. | College |
|-----|------|--------------------|------|----------------------|
| 1 | 30 | Kenny Britt | WR | Rutgers |
| 2 | 62 | Sen'Derrick Marks | DT | Auburn |
| 3a | 89 | Jared Cook | TE | South Carolina |
| 3b | 94 | Ryan Mouton | CB | Hawaii |
| 4a | 130 | Gerald McRath | LB | Southern Mississippi |
| 4b | 135 | Troy Kropog | T/G | Tulane |
| 5a | 166 | (Traded to Dallas) | | |
| 5b | 173 | Javon Ringer | RB | Michigan State |
| 6a | 203 | Jason McCourty | CB | Rutgers |
| 6b | 206 | Dominique Edison | WR | Stephen F. Austin |
| 7a | 239 | Ryan Durand | G | Syracuse |
| 7b | 242 | Nick Schommer | S | North Dakota State |
| | | | | |

Draft Notes

General Manager: Mike Reinfeldt

- 4b, 5b, 6b, 7b Awarded as compensatory selections
- 3a Pick acquired in trade with New England for second round pick in 2010
- 5a Pick traded to Dallas (see 2008 4c)

2008

| Rd. | Pick | Player | Pos. | College |
|-----|------|------------------------|------|---------------------|
| 1 | 24 | Chris Johnson | RB | East Carolina |
| 2 | 54 | Jason Jones | DL | Eastern Michigan |
| 3 | 85 | Craig Stevens | TE | California |
| 4a | 103 | William Hayes | DE | Winston-Salem State |
| 4b | 124 | (Traded to Washington) | | |
| 4c | 126 | Lavelle Hawkins | WR | California |
| 4d | 134 | Stanford Keglar | LB | Purdue |
| 5 | 157 | (Traded to Washington) | | |
| 6 | 189 | (Traded to Seattle) | | |
| 7 | 229 | Cary Williams | CB | Washburn |

Draft Notes

General Manager: Mike Reinfeldt

• 4d - Awarded as compensatory selection

- 4a Pick acquired in trade with Washington for fourth round pick (#124 overall) and fifth round pick (#157 overall).
- 4b Traded to Washington (see 4a)
- 4c Pick acquired in trade with Dallas for Pacman Jones
- 5 Pick traded to Washington (see 4a)
- 6 Pick traded to Seattle for Bryce Fisher

2007

| Rd. | Pick | Player | Pos. | College |
|-----|------|-----------------|------|-------------------|
| 1 | 19 | Michael Griffin | S | Texas |
| 2 | 50 | Chris Henry | RB | Arizona |
| 3 | 80 | Paul Williams | WR | Fresno State |
| 4a | 115 | Leroy Harris | G/C | N.C. State |
| 4b | 128 | Chris Davis | WR | Florida State |
| 5 | 152 | Antonio Johnson | DT | Mississippi State |
| 6a | 188 | Joel Filani | WR | Texas Tech |
| 6b | 204 | Jacob Ford | DE | Central Arkansas |
| 6c | 206 | Ryan Smith | CB | Florida |
| 7 | 223 | Mike Otto | T | Purdue |

Draft Notes

General Manager: Mike Reinfeldt

- 4b Pick acquired in trade with Baltimore for Steve McNair in 2006.
- 6b Pick acquired in trade with San Diego for Billy Volek in 2006.
- 6c Pick acquired in trade with Indianapolis for seventh round pick (#238 overall) in 2006. That selection was originally obtained from Indianapolis for Rocky Calmus.

2006

| Rd. | Pick | Player | Pos. | College |
|-----|------|--------------------------|------|---------------------|
| 1 | 3 | Vince Young | QB | Texas |
| 2a | 39 | (Traded to Philadelphia) | | |
| 2b | 45 | LenDale White | RB | Southern California |
| 3 | 70 | (Traded to Buffalo) | | |
| 4a | 102 | Calvin Lowry | S | Penn State |
| 4b | 116 | Stephen Tulloch | LB | N.C. State |
| 5a | 137 | Terna Nande | LB | Miami (Ohio) |
| 5b | 169 | Jesse Mahelona | DT | Tennessee |
| 6 | 172 | Jonathan Orr | WR | Wisconsin |
| 7a | 215 | Cortland Finnegan | CB | Samford |
| 7b | 238 | (Traded to Indianapolis) | | |
| 7c | 245 | Spencer Toone | LB | Utah |
| 7d | 246 | Quinton Ganther | RB | Utah |
| | | | | |

Draft Notes

General Manager: Floyd Reese

- 5b, 7c and 7d awarded as compensatory selections
- 2a Pick traded to Philadelphia (see 2b)
- 2b Pick acquired from Philadelphia along with 2006 fourth round pick (116 overall) for the Titans second round pick (39 overall)
- 3 Pick traded to Buffalo for RB Travis Henry in 2005
- 7b Pick acquired from Indianapolis for LB Rocky Calmus in 2005 and traded back to Indianapolis for sixth round selection in 2007

2005

| Rd. | Pick | Player | Pos. | College |
|-----|------|---------------------|------|--------------------|
| 1 | 6 | Adam Jones | CB | West Virginia |
| 2a | 37 | (Traded to Detroit) | | |
| 2b | 41 | Michael Roos | Τ | Eastern Washington |
| 3a | 68 | Courtney Roby | WR | Indiana |
| 3b | 96 | Brandon Jones | WR | Oklahoma |
| 4a | 108 | Vincent Fuller | S | Virginia Tech |
| 4b | 113 | David Stewart | Т | Mississippi State |
| 4c | 136 | Roydell Williams | WR | Tulane |
| 5a | 142 | Damien Nash | RB | Missouri |
| 5b | 150 | Daniel Loper | Τ | Texas Tech |
| 6 | 179 | Bo Scaife | TE | Texas |
| 7 | 218 | Reynaldo Hill | CB | Florida |
| | | | | |

Draft Notes

General Manager: Floyd Reese

- 3b and 4c awarded as compensatory selections
- 2a Pick traded to Detroit (see 2b)
- 2b Pick acquired from Detroit along with 2005 fourth round pick (113 overall) for the Titans second round pick (37 overall)
- 4b Pick acquired from Detroit (see 2b)
- 5b Pick acquired from Kansas City for DE Carlos Hall

2004

| Rd. | Pick | Player | Pos. | College |
|-----|------|---------------------|------|---------------------|
| 1 | 27 | (Traded to Houston) | | |
| 2a | 40 | Ben Troupe | TE | Florida |
| 2b | 42 | Travis LaBoy | DE | Hawaii |
| 2c | 57 | Antwan Odom | DE | Alabama |
| 3a | 71 | Randy Starks | DT | Maryland |
| 3b | 92 | Rich Gardner | CB | Penn State |
| 4a | 103 | Bo Schobel | DE | TCU |
| 4b | 124 | Michael Waddell | CB | North Carolina |
| 5a | 138 | Jacob Bell | G | Miami (Ohio) |
| 5b | 159 | (Traded to Houston) | | |
| 5c | 165 | Robert Reynolds | LB | Ohio State |
| 6 | 191 | Troy Fleming | RB | Tennessee |
| 7a | 230 | Jared Clauss | DT | lowa |
| 7b | 239 | Eugene Amano | С | S.E. Missouri State |
| 7c | 241 | Sean McHugh | TE | Penn State |

Draft Notes

General Manager: Floyd Reese

- 5c, 7b, 7c awarded as compensatory selections
- 1 Pick traded to Houston (see 2a)
- 2a Pick acquired from Houston along with 2004 third round pick (71 overall), fourth round pick (103 overall) and fifth round pick (138 overall) for the Titans 2004 first round pick (27 overall) and fifth round pick (159 overall)
- 2b Pick acquired from New York Jets for WR Justin McCariens
- 3a Pick acquired in Houston trade (see 2a)
- 4a Pick acquired in Houston trade (see 2a)
- 5a Pick acquired in Houston trade (see 2a)
- 5b Pick traded to Houston (see 2a)

2003

| Rd. | Pick | Player | Pos. | College |
|-----|------|-------------------------|------|------------------------|
| 1 | 28 | Andre Woolfolk | СВ | Oklahoma |
| 2 | 60 | Tyrone Calico | WR | Middle Tennessee State |
| 3 | 93 | Chris Brown | RB | Colorado |
| 4 | 126 | Rien Long | DT | Washington State |
| 5a | 154 | Donnie Nickey | S | Ohio State |
| 5b | 164 | (Traded to New England) | | |
| 6 | 201 | (Traded to New England) | | |
| 7a | 225 | Todd Williams | Т | Florida State |
| 7b | 243 | (Traded to New England) | | |
| | | | | |

Draft Notes

General Manager: Floyd Reese

- 5a Pick acquired from New England along with 2003 seventh round pick (225 overall) for the Titans 2003 fifth round pick (164 overall), sixth round pick (201 overall) and seventh round pick (243 overall)
- 5b Pick traded to New England (see 5a)
- 6 Pick traded to New England (see 5a)
- 7a Pick acquired in New England trade (see 5a)
- 7b Pick traded to New England (see 5a)

2002

| Rd. | Pick | Player | Pos. | College |
|-----|------|-------------------------|------|-----------------|
| 1a | 14 | (Traded to N.Y. Giants) | | |
| 1b | 15 | Albert Haynesworth | DT | Tennessee |
| 2 | 45 | Tank Williams | S | Stanford |
| 3 | 77 | Rocky Calmus | LB | Oklahoma |
| 4a | 110 | Mike Echols | CB | Wisconsin |
| 4b | 115 | Tony Beckham | CB | Wisconsin-Stout |
| 4c | 133 | Rocky Boiman | LB | Notre Dame |

| 5 | 151 | Jake Schifino | WR | Akron |
|----|-----|----------------|----|-------------------|
| 6 | 187 | Justin Hartwig | G | Kansas |
| 7a | 225 | Darrell Hill | WR | Northern Illinois |
| 7b | 240 | Carlos Hall | DE | Arkansas |

Draft Notes

General Manager: Floyd Reese

- 4c awarded as compensatory selection
- 1a Pick traded to N.Y. Giants (see 1b)
- 1b Pick acquired from the New York Giants along with 2002 fourth round pick (115 overall) for the Titans 2002 first round pick (14 overall)
- 4b Pick acquired in Giants trade (see 1b)
- 7b Pick acquired from Green Bay for DT Rod Walker

2001

| Rd. | Pick | Player | Pos. | College |
|-----|------|-----------------------|------|-------------------|
| 1 | 29 | (Traded to St. Louis) | | |
| 2 | 60 | Andre Dyson | CB | Utah |
| 3 | 90 | Shad Meier | TE | Kansas State |
| 4 | 124 | Justin McCareins | WR | Northern Illinois |
| 5 | 159 | Eddie Berlin | WR | Northern Iowa |
| 6a | 192 | Dan Alexander | RB | Nebraska |
| 6b | 199 | Adam Haayer | Т | Minnesota |
| 7a | 229 | (Traded to Oakland) | | |
| 7b | 232 | Keith Adams | LB | Clemson |
| | | | | |

Draft Notes

General Manager: Floyd Reese

- 6b, 7b awarded as compensatory selections
- 1 Pick traded to St. Louis for DE Kevin Carter
- 7a Pick traded to Oakland for C Gennaro DiNapoli

2000

| Rd. | Pick | Player | Pos. | College |
|-----|------|------------------|------|-------------------|
| 1 | 30 | Keith Bulluck | LB | Syracuse |
| 3a | 68 | Erron Kinney | TE | Florida |
| 3b | 93 | Byron Frisch | DE | Brigham Young |
| 4a | 124 | Bobby Myers | S | Wisconsin |
| 4b | 128 | Peter Sirmon | LB | Oregon |
| 5a | 135 | Aric Morris | S | Michigan State |
| 5b | 160 | Frank Chamberlin | LB | Boston College |
| 6 | 197 | Robaire Smith | DE | Michigan State |
| 7a | 213 | Mike Green | RB | Houston |
| 7b | 237 | Wes Shivers | Т | Mississippi State |

Draft Notes

General Manager: Floyd Reese

- 4b awarded as compensatory selection
- 7a Pick acquired from Chicago for LB Lemanski Hall

1999

| Rd. | Pick | Player | Pos. | College |
|-----|------|-------------------------|------|--------------------|
| 1 | 16 | Jevon Kearse | DE | Florida |
| 2a | 46 | (Traded to New England) | | |
| 2b | 52 | John Thornton | DT | West Virginia |
| 3 | 81 | Zach Piller | G | Florida |
| 4a | 114 | Brad Ware | S | Auburn |
| 4b | 117 | Donald Mitchell | CB | Southern Methodist |
| 5 | 151 | Kevin Daft | QB | California-Davis |
| 6 | 186 | Darran Hall | WR | Colorado State |
| 7 | 222 | Phil Glover | LB | Utah |

Draft Notes

General Manager: Floyd Reese

- 2a Pick traded to New England (see 2b)
- 2b Pick acquired from New England along with 1999 fourth round pick (117 overall) for Titans 1999 second round pick (46 overall)
- 4b Pick acquired in New England trade (see 2b)



The Titans traded for Ryan Tannehill in 2019.

TITANS TRADE HISTORY SINCE 1997

2020 TRADES

| Trade Date/Teams | Compensation | | Overal | I Player Selected | Note |
|--|--------------------------|-----------------------------------|--------|--------------------|---|
| 1. March 19, 2020 Tennessee Receives: Denver Receives: | Draft Choice: Player: | Round 7, 2020 DT Jurrell Casey | #237 | CB Thakarius Keyes | Pick traded to Kansas City; originally from New England |
| 2. April 25, 2020 (Draft D | ay Trade) | | | | |
| Tennessee Receives: | Draft Choice: | Round 6, 2021 | | | |
| Kansas City Receives: | Draft Choice: | Round 7, 2020 | #237 | CB Thakarius Keyes | Pick originally from New England through Denver |
| 3. Oct. 14, 2020 | | | | | |
| Tennessee Receives: | Draft Choice: | Round 6, 2021 | | | |
| Jacksonville Receives: | Draft Choice: | Round 7, 2021 | | | |
| | Player: | OLB Kamalei Co | rrea | | |
| 4. Nov. 2, 2020 | | | | | |
| Tennessee Receives: | Player: | CB Desmond Kin | g II | | |
| L.A. Chargers Receive: | Draft Choice: | Round 6, 2021 | J | | Pick originally from Jacksonville |
| | | | | | |

| Trade Date/Teams | Compensation | | Overal | I Player Selected | Note |
|----------------------------|---------------|-----------------|--------|--------------------|--|
| 1. March 15, 2019 | | | | | |
| Tennessee Receives: | Player: | QB Ryan Tanneh | ill | | |
| | Draft Choice: | Round 6, 2019 | #188 | LB David Long | |
| Miami Receives: | Draft Choice: | Round 7, 2019 | #233 | RB Chandler Cox | |
| | Draft Choice: | Round 4, 2020 | #135 | G Kevin Dotson | Pick traded to Pittsburgh |
| 2 Amril 27 2040 (Droft D | ov Trada) | | | | |
| 2. April 27, 2019 (Draft D | • , | Davis d 4 0040 | #44C | DD Ameri Heeles | Diele eniminally from Mineri there who New Orleans |
| Tennessee Receives: | Draft Choice: | Round 4, 2019 | #116 | DB Amani Hooker | Pick originally from Miami through New Orleans |
| NV 1 (B) | Draft Choice: | Round 5, 2019 | #168 | OLB D'Andre Walker | Pick originally from New Orleans |
| N.Y. Jets Receive: | Draft Choice: | Round 4, 2019 | #121 | TE Trevon Wesco | |
| | Draft Choice: | Round 5, 2019 | #157 | LB Blake Cashman | |
| 3. August 29, 2019 | | | | | |
| Tennessee Receives: | Player: | OLB Reggie Gilb | ert | | |
| Green Bay Receives: | Draft Choice: | Round 6. 2020 | #208 | C Jake Hanson | |
| 3. co.: 2a, 1. cco.: cc. | 2.4 0 | | 00 | | |
| 4. August 31, 2019 | | | | | |
| Tennessee Receives: | Draft Choice: | Round 7, 2020 | #224 | QB Cole McDonald | |
| Cleveland Receives: | Player: | WR Taywan Tayl | or | | |
| | • | , , | | | |

TITANS TRADE HISTORY SINCE 1997

2018 TRADES

| Trade Date/Teams | Compensation | | Overal | I Player Selected | Note | | |
|----------------------------|--------------------|----------------|--------|--------------------|--|--|--|
| 1. April 26, 2018 (Draft D | ay Trade) | | | | | | |
| Tennessee Receives: | Draft Choice: | Round 1, 2018 | #22 | LB Rashaan Evans | Pick originally from Kansas City through Buffalo | | |
| | Draft Choice: | Round 6, 2018 | #215 | C Bradley Bozeman | Pick traded back to Baltimore | | |
| Baltimore Receives: | Draft Choice: | Round 1, 2018 | #25 | TE Hayden Hurst | | | |
| | Draft Choice: | Round 4, 2018 | #125 | DB Avonte Maddox | Pick traded to Philadelphia | | |
| 2. April 27, 2018 (Draft D | ay Trade) | | | | | | |
| Tennessee Receives: | Draft Choice: | Round 2, 2018 | #41 | OLB Harold Landry | | | |
| Oakland Receives: | Draft Choice: | Round 2, 2018 | #57 | DT P.J. Hall | | | |
| | Draft Choice: | Round 3, 2018 | #89 | T Joseph Noteboom | Pick traded to L.A. Rams | | |
| 3. April 28, 2018 (Draft D | av Trade) | | | | | | |
| Tennessee Receives: | Draft Choice: | Round 5, 2018 | #152 | DB Dane Cruikshank | | | |
| Baltimore Receives: | Draft Choice: | Round 5, 2018 | #162 | WR Jordan Lasley | | | |
| | Draft Choice: | Round 6, 2018 | #215 | C Bradley Bozeman | Pick originally from Baltimore | | |
| 4. August 28, 2018 | 4. August 28. 2018 | | | | | | |
| Tennessee Receives: | Player: | OLB Kamalei Co | rrea | | | | |
| Baltimore Receives: | Draft Choice: | Round 6, 2019 | | DB Marcus Epps | Pick traded to Minnesota | | |

2017 TRADES

| Trade Date/Teams | Compensation | | Overal | Player Selected | Note |
|--|--------------------------|--------------------------------|--------|------------------------|--|
| 1. April 28, 2017 (Draft D | ay Trade) | | | • | |
| New England Receives: | Draft Choice: | Round 3, 2017 | #83 | DE Derek Rivers | |
| | Draft Choice: | Round 4, 2017 | #124 | LB Jalen Reeves-Maybin | Pick traded to Detroit |
| Tennessee Receives: | Draft Choice: | Round 3, 2017 | #72 | WR Taywan Taylor | Pick originally from Carolina |
| | Draft Choice: | Round 6, 2017 | #200 | T Adam Bisnowaty | Pick traded to N.Y. Giants; originally from Indianapolis |
| 2. April 29, 2017 (Draft D | ay Trade) | | | | |
| Philadelphia Receives: | Draft Choice: | Round 5, 2017 | #164 | G Isaac Asiata | Pick traded to Miami |
| | Draft Choice: | Round 6, 2017 | #214 | DT Elijah Qualls | Pick originally from Atlanta |
| Tennessee Receives: | Draft Choice: | Round 5, 2017 | #155 | LB Jayon Brown | |
| 3. April 29, 2017 (Draft D | ay Trade) | | | | |
| N.Y. Giants Receive: | Draft Choice: | Round 6, 2017 | #200 | T Adam Bisnowaty | Pick originally from Indianapolis through New England |
| Tennessee Receives: | Draft Choice: | Round 6, 2017 | #207 | DB Brandon Wilson | Pick traded to Cincinnati |
| | Draft Choice: | Round 7, 2017 | #241 | RB Khalfani Muhammad | |
| 4. April 29, 2017 (Draft D | ay Trade) | | | | |
| Cincinnati Receives: | Draft Choice: | Round 6, 2017 | #207 | DB Brandon Wilson | Pick originally from N.Y. Giants |
| Tennessee Receives: | Draft Choice: | Round 6, 2017 | #217 | OL Corey Levin | Compensatory pick |
| | Draft Choice: | Round 7, 2017 | #227 | OLB Josh Carraway | |
| 5. Sept. 1, 2017 | | | | | |
| Kansas City Receives: Tennessee Receives: | Draft Choice: Player: | Round 7, 2018 DE David King | #243 | DB Keion Crossen | Conditional draft choice; traded to New England |

| Trade Date/Teams | Compensation | | Overal | I Player Selected | Note |
|------------------------|---------------|---------------|--------|------------------------|--|
| 1. March 9, 2016 | | | | | |
| Philadelphia Receives: | Draft Choice: | Round 4, 2016 | #100 | QB Connor Cook | Pick traded from Philadelphia to Cleveland to |
| | | | | | Oakland |
| Tennessee Receives: | Player: | RB DeMarco Mu | rray | | |
| | Draft Choice: | Round 4, 2016 | #113 | LB Nick Kwiatkoski | Pick traded from Tennessee to Los Angeles to |
| | | | | | Chicago |
| 2. April 14, 2016 | | | | | • |
| Los Angeles Receives: | Draft Choice: | Round 1, 2016 | #1 | QB Jared Goff | |
| - | Draft Choice: | Round 4, 2016 | #113 | LB Nick Kwiatkoski | Pick originally from Philadelphia; traded from Los |
| | | | | | Angeles to Chicago |
| | Draft Choice: | Round 6, 2016 | #177 | TE Temarrick Hemingway | |
| | | , | | 0 , | |

| | TITANS TRADE HISTORY SINCE 1997 | | | | | | | | | |
|---|---|---|-------------------|---|--|--|--|--|--|--|
| Tennessee Receives: | Draft Choice: Draft Choice: Draft Choice: | Round 1, 2016 Round 2, 2016 Round 2, 2016 | #15 #43 #45 | WR Corey Coleman DL Austin Johnson RB Derrick Henry | Pick traded from Tennessee to Cleveland Pick originally from Philadelphia | | | | | |
| | Draft Choice: Draft Choice: | Round 3, 2016 Round 1, 2017 | #76 #5 | T Shon Coleman WR Corey Davis | Pick traded from Tennessee to Cleveland | | | | | |
| | Draft Choice: | Round 3, 2017 | #100 | TE Jonnu Smith | Compensatory pick | | | | | |
| 3. April 28, 2016 (Draft D | ay Trade) | | | | | | | | | |
| Cleveland Receives: | Draft Choice: Draft Choice: Draft Choice: | Round 1, 2016 Round 3, 2016 Round 2, 2017 | #15 #76 #52 | WR Corey Coleman T Shon Coleman QB DeShone Kizer | Pick originally from Los Angeles Pick originally from Los Angeles | | | | | |
| Tennessee Receives: | Draft Choice: | Round 1, 2016 | #8 | T Jack Conklin | Pick originally from Miami through Philadelphia | | | | | |
| | Draft Choice: | Round 6, 2016 | #176 | RB Andy Janovich | Pick traded from Tennessee to Denver | | | | | |
| 4. April 30, 2016 (Draft D | Day Trade) | | | | | | | | | |
| Denver Receives: | Draft Choice: Draft Choice: | Round 6, 2016 Round 6, 2017 | #176 #203 | RB Andy Janovich RB De'Angelo Henderson | Pick originally from Cleveland | | | | | |
| Tennessee Receives: | Draft Choice: Draft Choice: | Round 5, 2016 Round 7, 2016 | #157 #253 | CB LeShaun Sims CB Kalan Reed | Pick originally from N.Y. Jets | | | | | |
| 5. Aug. 16, 2016 Tennessee Receives: Philadelphia Receives: | Player: Player: | G/T Dennis Kelly WR Dorial Greer | | m | | | | | | |

2015 TRADES

| Trade Date/Teams | Compensation | | Overal | I Player Selected | Note |
|---------------------------|---------------|------------------|--------|-------------------------|--|
| 1. May 1, 2015 (Draft Day | Trade) | | | | |
| New York Giants Receive: | Draft Choice: | Round 2, 2015 | #33 | S Landon Collins | |
| Tennessee Receives: | Draft Choice: | Round 2, 2015 | #40 | WR Dorial Green-Beckhai | m |
| | Draft Choice: | Round 4, 2015 | #108 | FB Jalston Fowler | |
| | Draft Choice: | Round 7, 2015 | #245 | WR Tre McBride | Pick originally from Denver |
| 2. Sept. 4, 2015 | | | | | |
| Atlanta Receives: | Player: | G Andy Levitre | | | |
| Tennessee Receives: | Draft Choice: | Round 6, 2016 | #193 | G Sebastian Tretola | |
| | Draft Choice: | Round 6, 2017 | #214 | DT Elijah Qualls | Pick traded to Philadelphia |
| 3. Sept. 6, 2015 | | | | | |
| Cleveland Receives: | Draft Choice: | Conditional 2016 | Pick | (none) | Conditions not met for Cleveland to receive pick |
| Tennessee Receives: | Player: | RB Terrance We | st | , | · |

| Trade Date/Teams | Compensation | | Overal | Player Selected | Note |
|---------------------------|---------------|------------------|--------|----------------------|--|
| 1. May 9, 2014 (Draft Day | Trade) | | | - | |
| Philadelphia Receives: | Draft Choice: | Round 2, 2014 | #42 | WR Jordan Matthews | |
| Tennessee Receives: | Draft Choice: | Round 2, 2014 | #54 | RB Bishop Sankey | |
| | Draft Choice: | Round 4, 2014 | #122 | DB Marqueston Huff | |
| 2. May 10, 2014 (Draft Da | y Trade) | | | | |
| Washington Receives: | Draft Choice: | Round 6, 2014 | #186 | RB Lache Seastrunk | |
| | Draft Choice: | Round 7, 2014 | #228 | K Zach Hocker | |
| Tennessee Receives: | Draft Choice: | Round 6, 2014 | #178 | QB Zach Mettenberger | |
| 3. Aug. 30, 2014 | | | | | |
| Dallas Receives: | Player: | DE Lavar Edward | ds | | |
| Tennessee Receives: | Draft Choice: | Conditional 2015 | Pick | (none) | Conditions not met for Tennessee to receive pick |
| 4. Oct. 22, 2014 | | | | | |
| New England Receives: | Player: | LB Akeem Ayers | | | |
| | Draft Choice: | Round 7, 2015 | #219 | ILB Hayes Pullard | Pick by Cleveland after trade from New England |
| Tennessee Receives: | Draft Choice: | Round 6, 2015 | #208 | C Andy Gallik | |

TITANS TRADE HISTORY SINCE 1997

2013 TRADES

| Trade Date/Teams | Compensation | | Overal | I Player Selected | Note |
|-----------------------------|---------------|---------------|--------|-------------------------|---------------------------------------|
| 1. April 26, 2013 (Draft Da | ay Trade) | | | | |
| San Francisco Receives: | Draft Choice: | Round 2, 2013 | #40 | DE Cornellius Carradine | |
| | Draft Choice: | Round 7, 2013 | #216 | WR Charles Johnson | Pick by Green Bay after trade from SF |
| | Draft Choice: | Round 3, 2014 | #77 | LB Chris Borland | |
| Tennessee Receives: | Draft Choice: | Round 2, 2013 | #34 | WR Justin Hunter | |

2012 TRADES

| Trade Date/Teams | Compensation | | Overa | I Player Selected | Note |
|----------------------------|---------------|---------------|-------|----------------------|--|
| 1. April 28, 2012 (Draft D | Day Trade) | | | - | |
| Miami Receives: | Draft Choice: | Round 5, 2012 | #155 | LB Josh Kaddu | |
| | Draft Choice: | Round 7, 2012 | #227 | WR Rishard Matthews | |
| Tennessee Receives | Draft Choice: | Round 5, 2012 | #145 | TE Taylor Thompson | |
| 2. April 28, 2012 (Draft D | Day Trade) | | | | |
| Minnesota Receives: | Draft Choice: | Round 6, 2013 | #176 | T David Quessenberry | Pick by Houston after trade from MIN to AZ to OAK to HOU |
| Tennessee Receives: | Draft Choice: | Round 7, 2012 | #211 | DE Scott Solomon | 0,410 |

2011 TRADES

| Trade Date/Teams | Compensation | Overa | II Player Selected | Note |
|---------------------|---------------|-----------------------|--------------------|--|
| 1. Sept. 3, 2011 | | | • | |
| Green Bay Receives: | Draft Choice: | Conditional 2012 Pick | (none) | Conditions not met for Green Bay to receive pick |
| Tennessee Receives: | Player: | FB Quinn Johnson | | |

2010 TRADES

| Trade Date/Teams | Compensation | | Overal | I Player Selected | Note |
|----------------------------|---------------|------------------|--------|---------------------|------|
| 1. April 24, 2010 (Draft I | Day Trade) | | | | |
| Seattle Receives: | Draft Choice: | Round 4, 2010 | #111 | DB Walter Thurmond | |
| | Draft Choice: | Round 6, 2010 | #185 | TE Anthony McCoy | |
| | Player: | RB LenDale Whi | ite | | |
| | Player: | DT Kevin Vickers | son | | |
| Tennessee Receives: | Draft Choice: | Round 4, 2010 | #104 | CB Alterraun Verner | |
| | Draft Choice: | Round 6, 2010 | #176 | QB Rusty Smith | |

2009 TRADES

| Trade Date/Teams | Compensation | | Overa | II Player Selected | Note |
|----------------------------|---------------|---------------|-------|---------------------|------------------------------|
| 1. April 26, 2009 (Draft I | Day) | | | | |
| New England Receives: | Draft Choice: | Round 2, 2010 | #47 | LB Daryl Washington | Pick later traded to Arizona |
| Tennessee Receives: | Draft Choice: | Round 3 2009 | #89 | TF Jared Cook | |

| Trade Date/Teams | Compensation | | Overa | II Player Selected | Note |
|--------------------------|----------------|---------------|-------|--------------------|--------------------------------|
| 1. April 26, 2008 (Draft | Day) | | | - | |
| Dallas Receives: | Player: | CB Pacman Jon | es | | |
| | Draft Choice: | Round 5, 2009 | #166 | DB Michael Hamlin | |
| Tennessee Receives: | Draft Choice: | Round 4, 2008 | #126 | WR Lavelle Hawkins | |
| 2. April 27, 2008 (Draft | Day) | | | | |
| Washington Receives: | Draft Choices: | Round 4, 2008 | #124 | CB Justin Tryon | |
| _ | Draft Choice: | Round 5, 2008 | #157 | G Roy Schuening | Pick later traded to St. Louis |
| Tennessee Receives: | Draft Choice: | Round 4, 2008 | #103 | DE William Haves | Pick originally from Atlanta |

TITANS TRADE HISTORY SINCE 1997

2007 TRADES

| Trade Date/Teams | Compensation | | Overa | I Player Selected | No | te | |
|---------------------|---------------|-----------------|-------|-------------------|----|----|--|
| 1. Sept. 11, 2007 | - | | | | | | |
| Seattle Receives: | Draft Choice: | Round 6, 2008 | #189 | LS Tyler Schmitt | | | |
| Tennessee Receives: | Player: | DE Bryce Fisher | | • | | | |

2006 TRADES

| Trade Date/Teams | Compensation | | Overal | I Player Selected | Note |
|---|--------------------------|----------------------------------|--------|--------------------|---|
| 1. April 29, 2006 (Draft D | ay) | | | - | |
| Philadelphia Receives: | Draft Choice: | Round 2, 2006 | #39 | T Winston Justice | |
| Tennessee Receives: | Draft Choice: | Round 2, 2006 | #45 | RB LenDale White | |
| | Draft Choice: | Round 4, 2006 | #116 | LB Stephen Tulloch | |
| 2. April 30, 2006 (Draft D | ay) | | | | |
| Indianapolis Receives: | Draft Choice: | Round 7, 2006 | #238 | CB T.J. Rushing | Pick originally obtained from Ind. for Rocky Calmus |
| Tennessee Receives: | Draft Choice: | Round 6, 2007 | #206 | CB Ryan Smith | |
| 3. June 9, 2006 Baltimore Receives: Tennessee Receives: | Player: Draft Choice: | QB Steve McNair Round 4, 2007 | #128 | WR Chris Davis | |
| 4. Sept. 20, 2006 San Diego Receives: Tennessee Receives: | Player: Draft Choice: | QB Billy Volek Round 6, 2007 | #204 | DE Jacob Ford | |

2005 TRADES

| Trade Date/Teams | Compensation | | Overal | Player Selected | Note |
|--|--------------------------|---------------------------------|--------|-------------------|--|
| 1. April 6, 2005 Kansas City Receives: Tennessee Receives: | Player: Draft Choice: | DE Carlos Hall Round 5, 2005 | #150 | T Daniel Loper | |
| 2. April 23, 2005 (Draft D | ay) | | | | |
| Detroit Receives: | Draft Choice: | Round 2, 2005 | #37 | DE Shaun Cody | |
| Tennessee Receives: | Draft Choice: | Round 2, 2005 | #41 | T Michael Roos | |
| | Draft Choice: | Round 4, 2005 | #113 | T David Stewart | |
| 3. July 19, 2005 | | | | | |
| Buffalo Receives: | Draft Choice: | Round 3, 2006 | #70 | CB Ashton Youboty | |
| Tennessee Receives: | Player: | RB Travis Henry | | • | |
| 4. Sept. 3, 2005 | | | | | |
| Indianapolis Receives: | Player: | LB Rocky Calmus | 3 | | |
| Tennessee Receives: | Draft Choice: | Round 7, 2006 | #238 | CB T.J. Rushing | Pick traded back to Ind. on April 30, 2006 |
| | | , | | 3 | . , |

| Trade Date/Teams | Compensation | | Overal | I Player Selected | Note |
|----------------------------|---------------|----------------|--------|-------------------|-----------------------------------|
| 1. March 8, 2004 | - | | | - | |
| New York Jets Receive: | Player: | WR Justin McCa | reins | | |
| Tennessee Receives: | Draft Choice: | Round 2, 2004 | #42 | DE Travis LaBoy | |
| 2. April 24, 2004 (Draft D | ay) | | | | |
| Houston Receives: | Draft Choice: | Round 1, 2004 | #27 | DE Jason Babin | |
| | Draft Choice: | Round 5, 2004 | #159 | T Sean Bubin | Pick later traded to Jacksonville |
| Tennessee Receives: | Draft Choice: | Round 2, 2004 | #40 | TE Ben Troupe | |
| | Draft Choice: | Round 3, 2004 | #71 | DT Randy Starks | |
| | Draft Choice: | Round 4, 2004 | #103 | DE Bo Schobel | |
| | Draft Choice: | Round 5, 2004 | #138 | G Jacob Bell | |

TITANS TRADE HISTORY SINCE 1997

2003 TRADES

| Trade Date/Teams | Compensation | | Overa | II Player Selected | Note |
|----------------------------|---------------|---------------|-------|--------------------|--------------------------------|
| 1. April 27, 2003 (Draft D | ay) | | | | |
| New England Receives: | Draft Choice: | Round 5, 2003 | #164 | C Dan Koppen | |
| _ | Draft Choice: | Round 6, 2003 | #201 | QB Kliff Kingsbury | |
| | Draft Choice: | Round 7, 2003 | #243 | DT Ethan Kelley | |
| Tennessee Receives: | Draft Choice: | Round 5, 2003 | #154 | S Donnie Nickey | Pick originally from Houston |
| | Draft Choice: | Round 7, 2003 | #225 | T Todd Williams | Pick originally from St. Louis |
| | | | | | • |

2002 TRADES

| Trade Date/Teams | Compensation | Overall Player Selected | | II Player Selected | Note |
|--------------------------|---------------|-------------------------|------|-----------------------|------|
| 1. April 20, 2002 (Draft | Day) | | | - | |
| N.Y. Giants Receive: | Draft Choice: | Round 1, 2002 | #14 | TE Jeremy Shockey | |
| Tennessee Receives: | Draft Choice: | Round 1, 2002 | #15 | DT Albert Haynesworth | |
| | Draft Choice: | Round 4, 2002 | #115 | CB Tony Beckham | |

2001 TRADES

| Trade Date/Teams | Compensation | | Overal | I Player Selected | Note |
|--|--------------------------|----------------------------------|--------|-------------------|--|
| 1. April 4, 2001 | Des (t. Obraile | Daniel 4, 0004 | 1100 | DT Davis D'allatt | |
| St. Louis Receives: Tennessee Receives: | Draft Choice: Player: | Round 1, 2001 DE Kevin Carter | #29 | DT Ryan Pickett | |
| Termiessee Neceives. | ı iayer. | DE Nevill Carter | | | |
| 2. Sept. 2, 2001 | | | | | |
| Green Bay Receives: | Player: | DT Rod Walker | | | |
| Tennessee Receives: | Draft Choice: | Round 7, 2002 | #240 | DE Carlos Hall | |
| 3. Sept. 2, 2001 | | | | | |
| Carolina Receives: | Plaver: | S Perry Phenix | | | |
| Tennessee Receives: | Draft Choice | Conditional Futur | e Pick | (none) | Conditions not met for Tennessee to receive pick |

2000 TRADES

| Trade Date/Teams | Compensation | | Overal | I Player Selected | Note |
|----------------------------|---------------|----------------|--------|-------------------|------|
| 1. April 15, 2000 (Draft I | Day) | | | | |
| Philadelphia Receives: | Draft Choice: | Round 2, 2000 | #61 | G Bobby Williams | |
| Tennessee Receives: | Draft Choice: | Round 3, 2000 | #68 | TE Erron Kinney | |
| | Draft Choice: | Round 5, 2000 | #135 | S Aric Morris | |
| 2. Aug. 27, 2000 | | | | | |
| Oakland Receives: | Draft Choice: | Round 7, 2001 | #229 | WR Ken-Yon Rambo | |
| Tennessee Receives: | Player: | C Gennaro DiNa | poli | | |

1999 TRADES

| Trade Date/Teams | Compensation | | Overa | II Player Selected | Note |
|----------------------------|---------------|---------------|-------|--------------------|------|
| 1. April 17, 1999 (Draft D | ay) | | | - | |
| New England Receives: | Draft Choice: | Round 2, 1999 | #46 | RB Kevin Faulk | |
| Tennessee Receives: | Draft Choice: | Round 2, 1999 | #52 | DT John Thornton | |
| | Draft Choice: | Round 4, 1999 | #117 | CB Donald Mitchell | |
| | | | | | |

1998 TRADES

| Trade Date/Teams | Compensation | | Overal | II Player Selected | Note | |
|---------------------|---------------|----------------|--------|--------------------|------|--|
| 1. Sept. 1, 1998 | - | | | | | |
| Chicago Receives: | Player: | LB Lemanski Ha | II | | | |
| Tennessee Receives: | Draft Choice: | Round 7, 2000 | #213 | RB Mike Green | | |

TITANS TRADE HISTORY SINCE 1997

1997 TRADES

| Trade Date/Teams | Compensation | | Overal | I Player Selected | Note |
|---------------------------------------|---------------|-----------------|--------|---------------------|----------------------------------|
| 1. Feb. 24, 1997 Atlanta Receives: | Player: | QB Chris Chandl | er | | |
| Tennessee Receives: | Draft Choice: | Round 4, 1997 | #98 | WR Derrick Mason | |
| | Draft Choice: | Round 6, 1997 | #165 | TE Nicky Savoie | Pick later traded to New Orleans |
| 2. April 19, 1997 (Draft D | ay) | | | | |
| Kansas City Receives: | Draft Choice: | Round 1, 1997 | #13 | TE Tony Gonzalez | |
| | Draft Choice: | Round 4, 1997 | #110 | QB Pat Barnes | |
| Tennessee Receives: | Draft Choice: | Round 1, 1997 | #18 | DE Kenny Holmes | |
| | Draft Choice: | Round 3, 1997 | #81 | T Scott Sanderson | |
| | Draft Choice: | Round 4, 1997 | #116 | WR Keith Poole | Pick later traded to New Orleans |
| | Draft Choice: | Round 6, 1997 | #181 | LB Dennis Stallings | |
| 3. April 20, 1997 (Draft D | ay) | | | | |
| New Orleans Receives: | Draft Choice: | Round 4, 1997 | #116 | WR Keith Poole | Pick originally from Kansas City |
| | Draft Choice: | Round 6, 1997 | #165 | TE Nicky Savoie | Pick originally from Atlanta |
| Tennessee Receives: | Draft Choice: | Round 4, 1997 | #107 | DE Pratt Lyons | - |

RECENT VETERAN FREE AGENCY HISTORY

2020

Players Signed (7)

OLB Vic Beasley, Jr. (Atlanta)
DB Ibraheim Campbell (Green Bay)
DL Jack Crawford (Atlanta)
LB Nick Dzubnar (L.A. Chargers)
CB Johnathan Joseph (Houston)
RB Senorise Perry (Buffalo)
T Ty Sambrailo (Atlanta)

Players Lost (6)

T Jack Conklin (Cleveland)
WR Darius Jennings (L.A. Chargers)
DL Austin Johnson (N.Y. Giants)
QB Marcus Mariota (Las Vegas)
WR Tajaé Sharpe (Minnesota)
CB LeShaun Sims (Cincinnati)

2019

Players Signed (4)

WR Adam Humphries (Tampa Bay) G Rodger Saffold (L.A. Rams) DL Brent Urban (Baltimore) OLB Cameron Wake (Miami)

Players Lost (2)

TE Luke Stocker (Atlanta) G Quinton Spain (Buffalo)

2018

Players Signed (10)

CB Malcolm Butler (New England)
WR Michael Campanaro (Baltimore)
LB Will Compton (Washington)
QB Blaine Gabbert (Arizona)
RB Dion Lewis (New England)
S Kendrick Lewis (Baltimore)
DL Bennie Logan (Kansas City)
G Kevin Pamphile (Tampa Bay)
OL Xavier Su'a-Filo (Houston)
WR Nick Williams (Atlanta)

Players Lost (3)

DB Curtis Riley (N.Y. Giants)
QB Brandon Weeden (Houston)
LB Avery Williamson (N.Y. Jets)

2017

Players Signed (8)

LB Daren Bates (Oakland)
S Johnathan Cyprien (Jacksonville)
CB Demontre Hurst (Chicago)
OL Tim Lelito (New Orleans)
CB Logan Ryan (New England)
S Brynden Trawick (Oakland)
KR/WR Eric Weems (Atlanta)
NT Sylvester Williams (Denver)

Players Lost (9)

LB David Bass (Seattle)
T/G Byron Bell (Dallas)
CB Valentino Blake (N.Y. Giants)
TE Anthony Fasano (Miami)
C/G Brian Schwenke (Indianapolis)
LB Sean Spence (Indianapolis)
S Daimion Stafford (Pittsburgh)
G Chance Warmack (Philadelphia)
WR Kendall Wright (Chicago)

2016

Players Signed (7)

CB Brice McCain (Miami)

C Ben Jones (Houston)
QB Matt Cassel (Dallas)
WR Rishard Matthews (Miami)
LB Sean Spence (Pittsburgh)
CB Antwon Blake (Pittsburgh)
S Rashad Johnson (Arizona)

Players Lost (5)

LB Zach Brown (Buffalo)
FB Steven Johnson (Pittsburgh)
OL Joe Looney (Dallas)
DT Mike Martin (Philadelphia)
CB Coty Sensabaugh (Los Angeles)

2015

Players Signed (7)

T Byron Bell (Carolina)
CB Perrish Cox (San Francisco)
WR Harry Douglas (Atlanta)
TE Anthony Fasano (Kansas City)
WR Hakeem Nicks (Indianapolis)
OLB Brian Orakpo (Washington)

S Da'Norris Searcy (Buffalo)

Players Lost (3)

CB Brandon Ghee (Cincinnati) FB Collin Mooney (Atlanta) WR Nate Washington (Houston)

2014

Players Signed (8)

RB Dexter McCluster (Kansas City)
DL Al Woods (Pittsburgh)
QB Charlie Whitehurst (San Diego)
LB Wesley Woodyard (Denver)
T Michael Oher (Baltimore)
LB Shaun Phillips (Denver)
G/C Eric Olsen (Pittsburgh)
WR Brian Robiskie (Atlanta)

Players Lost (4)

CB Alterraun Verner (Tampa Bay) WR Damian Williams (Miami) WR Kenny Britt (St. Louis) QB Rusty Smith (N.Y. Giants)

2013

Players Signed (14)

Registry Signet (1-7)
S George Wilson (Buffalo)
LB Moise Fokou (Indianapolis)
RB Shonn Greene (N.Y. Jets)
DT Sammie Hill (Detroit)
G Andy Levitre (Buffalo)
TE Delanie Walker (San Francisco)
G/C Rob Turner (St. Louis)
QB Ryan Fitzpatrick (Buffalo)
S Bernard Pollard (Baltimore)
DE Ropati Pitoitua (Kansas City)
WR Kevin Walter (Houston)
C/G Chris Spencer (Chicago)
RB Jalen Parmele (Jacksonville)
DT Antonio Johnson (Indianapolis)

Players Lost (5)

TE Jared Cook (St. Louis) LB Zac Diles (Kansas City) G Leroy Harris (Detroit) DT Sen'Derrick Marks (Jacksonville) DE Jarius Wynn (San Diego)

RECENT VETERAN FREE AGENCY HISTORY

2012

Players Signed (7)

G Steve Hutchinson (Minnesota) DE Kamerion Wimbley (Oakland) DE Leger Douzable (Jacksonville) LB Zac Diles (Indianapolis) G Kyle DeVan (Philadelphia) C Jon Cooper (Minnesota) S Aaron Francisco (Detroit)

Players Lost (6)

WR Donnie Avery (Indianapolis)
CB Cortland Finnegan (St. Louis)
S Chris Hope (Atlanta)
DE William Hayes (St. Louis)
DE Jason Jones (Seattle)
LB Barrett Ruud (Seattle)

2011

Players Signed (11)

QB Matt Hasselbeck (Seattle)
DT Shaun Smith (Kansas City)
TE Daniel Graham (Denver)
LB Barrett Ruud (Tampa Bay)
CB Frank Walker (Minnesota)
S Jordan Babineaux (Seattle)
T Pat McQuistan (Miami)
S Anthony Smith (Green Bay)
T Adam Terry (Jacksonville)
RB Kestahn Moore (Washington)
WR Kevin Curtis (Kansas City)

Players Lost (4)

DE Jason Babin (Philadelphia) QB Kerry Collins (Indianapolis) LB Stephen Tulloch (Detroit) TE Bo Scaife (Cincinnati)

2010

Players Signed (6)

LB Will Witherspoon (Philadelphia) P/K Ricky Schmitt (San Francisco) DE Jason Babin (Philadelphia) CB Tye Hill (Atlanta) QB Chris Simms (Denver) TE Sean Ryan (Washington)

Players Lost (2)

DE Kyle Vanden Bosch (Detroit) TE Alge Crumpler (New England)

2009

Players Signed (5)

CB DeMarcus Faggins (Houston) DT Jovan Haye (Tampa Bay) WR Mark Jones (Carolina) QB Patrick Ramsey (Denver) WR Nate Washington (Pittsburgh)

Players Lost (6)

CB Chris Carr (Baltimore)
DT Albert Haynesworth (Washington)
WR Brandon Jones (San Francisco)
CB Eric King (Detroit)
T Daniel Loper (Detroit)
QB Chris Simms (Denver)

2008

Players Signed (7)

TE Dwayne Blakley (Atlanta)
CB Chris Carr (RFA-Oakland)
TE Alge Crumpler (Atlanta)
DE Jevon Kearse (Philadelphia)
WR Justin McCareins (N.Y. Jets)
OT Jake Scott (Indianapolis)
LB Josh Stamer (Buffalo)

Players Lost (8)

G Jacob Bell (St. Louis)
RB Chris Brown (Houston)
LB Gilbert Gardner (Detroit)
TE Ben Hartsock (Atlanta)
DE Travis LaBoy (Arizona)
DE Antwan Odom (Cincinnati)
DT Randy Starks (Miami)
TE Ben Troupe (Tampa Bay)

2007

Players Signed (6)

LB Ryan Fowler (RFA-Dallas) WR Justin Gage (Chicago) CB Nick Harper (Indianapolis) CB Kelly Herndon (Seattle) QB Tim Rattay (Tampa Bay) S Bryan Scott (New Orleans)

Players Lost (3)

WR Drew Bennett (St. Louis) DT Robaire Smith (Cleveland) WR Bobby Wade (Minnesota)

2006

Players Signed (4)

WR David Givens (New England) S Chris Hope (Pittsburgh) C Kevin Mawae (N.Y. Jets) LB David Thornton (Indianapolis)

Players Lost (4)

LB Rocky Boiman (Dallas) C Justin Hartwig (Carolina) LB Brad Kassell (N.Y. Jets) S Tank Williams (Minnesota)

2005

Players Signed (1)

DE Kyle Vanden Bosch (Arizona)

Players Lost (4)

RB Antowain Smith (New Orleans) WR Eddie Berlin (Chicago) CB Andre Dyson (Seattle) TE Shad Meier (New Orleans)

2004

Players Signed (0)

Players Lost (2)

DE Jevon Kearse (Philadelphia) DT Robaire Smith (Houston)

2003

Players Signed (0)

Players Lost (5)

WR Kevin Dyson (Carolina)
DT John Thornton (Cincinnati)

CB Dainon Sidney (Buffalo) CB Donald Mitchell (Dallas) S Rich Coady (Indianapolis)

2002

Players Signed (4)

S Lance Schulters (San Francisco) FB Greg Comella (N.Y. Giants) C Jeff Smith (Jacksonville) RB Robert Holcombe (St. Louis)

Players Lost (4)

DT Jason Fisk (San Diego) DT Josh Evans (N.Y. Jets) LB Greg Favors (Indianapolis) C Kevin Long (Jacksonville)

2001

Players Signed (2)

K Joe Nedney (Carolina) CB DeRon Jenkins (San Diego)

Players Lost (2)

DE Kenny Holmes (N.Y. Giants) CB Denard Walker (Denver)

2000

Players Signed (2)

LB Randall Godfrey (Dallas) T Fred Miller (St. Louis)

Players Lost (5)

LB Joe Bowden (Dallas) LB Doug Colman (Oakland) S Anthony Dorsett (Oakland) TE Jackie Harris (Dallas) T Jon Runyan (Philadelphia)

1999

Players Signed (5)

DT Jason Fisk (Minnesota) DT Mike Jones (New England) FB Lorenzo Neal (Tampa Bay) QB Neil O'Donnell (Cincinnati) DE Mike Frederick (Jets)

Players Lost (3)

DE Anthony Cook (Washington) C Mark Stepnoksi (Dallas) DT Gary Walker (Jacksonville)

1998

Players Signed (3)

TE Jackie Harris (Tampa Bay) P Craig Hentrich (Green Bay) WR Yancey Thigpen (Pittsburgh)

Players Lost (1)

G Kevin Donnalley (Miami)

1997

Players Signed (2)

QB Dave Krieg (Chicago) LB Lonnie Marts (Tampa Bay)

Players Lost (2)

LB Michael Barrow (Carolina)
CB Cris Dishman (Washington)

| | ALL-TIME HEAD COACHES SUMMARY | | | | | | | | | |
|------------------------------|-------------------------------|-----|------|------|------|--------|---------|--|--|--|
| COACH | YEARS | WON | LOST | TIED | PCT. | PTS. | ALLOWED | | | |
| Lou Rymkus* | 1960-61 | 12 | 7 | 1 | .625 | 546 | 414 | | | |
| Wally Lemm | 1961, 1966-70 | 38 | 40 | 4 | .487 | 1,785 | 1,702 | | | |
| Frank "Pop" Ivy | 1962-63 | 17 | 12 | 0 | .586 | 706 | 662 | | | |
| Sammy Baugh | 1964 | 4 | 10 | 0 | .285 | 310 | 355 | | | |
| Hugh "Bones" Taylor | 1965 | 4 | 10 | 0 | .285 | 298 | 429 | | | |
| Ed Hughes | 1971 | 4 | 9 | 1 | .321 | 251 | 330 | | | |
| Bill Peterson** | 1972-73 | 1 | 18 | 0 | .052 | 241 | 553 | | | |
| Sid Gillman | 1973-74 | 8 | 15 | 0 | .347 | 358 | 556 | | | |
| O.A. "Bum" Phillips | 1975-80 | 59 | 38 | 0 | .608 | 1,857 | 1,741 | | | |
| Ed Biles*** | 1981-83 | 8 | 23 | 0 | .258 | 526 | 774 | | | |
| Chuck Studley | 1983 | 2 | 8 | 0 | .200 | 179 | 286 | | | |
| Hugh Campbell**** | 1984-85 | 8 | 22 | 0 | .266 | 487 | 787 | | | |
| Jerry Glanville | 1985-89 | 35 | 35 | 0 | .500 | 1,535 | 1,637 | | | |
| Jack Pardee# | 1990-94 | 44 | 35 | 0 | .556 | 1,771 | 1,418 | | | |
| Jeff Fisher | 1994-2010 | 147 | 126 | 0 | .538 | 5,872 | 5,719 | | | |
| Mike Munchak | 2011-13 | 22 | 26 | 0 | .458 | 1,017 | 1,069 | | | |
| Ken Whisenhunt## | 2014-15 | 3 | 20 | 0 | .130 | 379 | 597 | | | |
| Mike Mularkey | 2015-17 | 21 | 22 | 0 | .488 | 925 | 1,054 | | | |
| Mike Vrabel | 2018-20 | 29 | 19 | 0 | .604 | 1,174 | 1,030 | | | |
| TOTALS (includes postseason) | 1960-2020 | 465 | 495 | 6 | .484 | 20,172 | 21,087 | | | |

^{*} Released after five games in 1961

Released after 10 games in 1994 ## Released after seven games in 2015



Mike Vrabel was hired as head coach in January 2018.

^{**} Released after five games in 1973

^{***} Resigned after six games in 1983
**** Released after 14 games in 1985

ALL-TIME STARTING QUARTERBACK SUMMARY (REGULAR SEASON)

| Quarterback | Seasons | Wins | Losses | Ties | Pct. |
|-----------------------|---------|------|--------|------|------|
| George Blanda | 1960-66 | 44 | 38 | 0 | .537 |
| Jacky Lee | 1960-67 | 4 | 5 | 1 | .450 |
| Don Trull | 1964-69 | 4 | 9 | 2 | .333 |
| Buddy Humphrey | 1966 | 0 | 1 | 0 | .000 |
| Pete Beathard | 1967-69 | 15 | 11 | 0 | .577 |
| Bob Davis | 1967-69 | 3 | 2 | 1 | .583 |
| Charley Johnson | 1970-71 | 3 | 11 | 0 | .214 |
| Jerry Rhome | 1970 | 0 | 3 | 1 | .125 |
| Dan Pastorini | 1971-79 | 53 | 54 | 0 | .495 |
| Lynn Dickey | 1971-74 | 2 | 7 | 1 | .250 |
| Kent Nix | 1972 | 0 | 2 | 0 | .000 |
| John Hadl | 1976-77 | 1 | 5 | 0 | .167 |
| Gifford Nielsen | 1978-83 | 3 | 11 | 0 | .214 |
| Ken Stabler | 1980-81 | 16 | 12 | 0 | .571 |
| John Reaves | 1981 | 1 | 1 | 0 | .500 |
| Archie Manning | 1982-83 | 0 | 8 | 0 | .000 |
| Oliver Luck | 1982-86 | 3 | 6 | 0 | .333 |
| Warren Moon | 1984-93 | 70 | 69 | 0 | .504 |
| Brent Pease | 1987-88 | 2 | 1 | 0 | .667 |
| Cody Carlson | 1987-94 | 11 | 8 | 0 | .579 |

| Quarterback | Seasons | Wins | Losses | Ties | Pct. |
|--------------------|---------|------|--------|------|------|
| Billy Joe Tolliver | 1994 | 0 | 7 | 0 | .000 |
| Bucky Richardson | 1992-94 | 1 | 3 | 0 | .250 |
| Chris Chandler | 1995-96 | 11 | 14 | 0 | .440 |
| Steve McNair | 1995-05 | 76 | 55 | 0 | .580 |
| Neil O'Donnell | 1999-03 | 6 | 2 | 0 | .750 |
| Billy Volek | 2000-06 | 3 | 7 | 0 | .300 |
| Matt Mauck | 2005 | 0 | 1 | 0 | .000 |
| Vince Young | 2006-10 | 30 | 17 | 0 | .638 |
| Kerry Collins | 2006-10 | 15 | 17 | 0 | .469 |
| Rusty Smith | 2010-11 | 0 | 1 | 0 | .000 |
| Matt Hasselbeck | 2011-12 | 11 | 10 | 0 | .524 |
| Jake Locker | 2011-14 | 9 | 14 | 0 | .391 |
| Ryan Fitzpatrick | 2013 | 3 | 6 | 0 | .333 |
| Charlie Whitehurst | 2014 | 1 | 4 | 0 | .200 |
| Zach Mettenberger | 2014-15 | 0 | 10 | 0 | .000 |
| Marcus Mariota | 2015-19 | 29 | 32 | 0 | .475 |
| Matt Cassel | 2016-17 | 1 | 1 | 0 | .500 |
| Blaine Gabbert | 2018 | 2 | 1 | 0 | .667 |
| Ryan Tannehill | 2019-20 | 16 | 7 | 0 | .696 |

YEAR-BY-YEAR STARTING QUARTERBACKS SINCE 1999

| | 20 | 20 | (9 | -4 |
|--|----|----|----|----|
|--|----|----|----|----|

| 2020 (| , ,, | | |
|----------|------|--------------|-----------|
| Date | W-L | Opponent | Starter |
| Sept. 14 | W | Denver | Tannehill |
| Sept. 20 | W | Jacksonville | Tannehill |
| Sept. 27 | W | Minnesota | Tannehill |
| Oct. 13 | W | Buffalo | Tannehill |
| Oct. 18 | W | Houston | Tannehill |
| Oct. 25 | L | Pittsburgh | Tannehill |
| Nov. 1 | L | Cincinnati | Tannehill |
| Nov. 8 | W | Chicago | Tannehill |
| Nov. 12 | L | Indianapolis | Tannehill |
| Nov. 22 | W | Baltimore | Tannehill |
| Nov. 29 | W | Indianapolis | Tannehill |
| Dec. 6 | L | Cleveland | Tannehill |
| Dec. 13 | W | Jacksonville | Tannehill |

Tannehill (9-4)

2019 (9-7)

| 2019 (9-7) | | | | |
|--|--------------------|------------------------|------------------------|--|
| Date | W-L | Opponent | Starter | |
| Sept. 8 | W | Cleveland | Mariota | |
| Sept. 15 | L | Indianapolis | Mariota | |
| Sept. 19 | L | Jacksonville | Mariota | |
| Sept. 29 | W | Atlanta | Mariota | |
| Oct. 6 | L | Buffalo | Mariota | |
| Oct. 13 | L | Denver | Mariota | |
| Oct. 20 | W | L.A. Chargers | Tannehill | |
| Oct. 27 | W | Tampa Bay | Tannehill | |
| Nov. 3 | L | Carolina | Tannehill | |
| Nov. 10 | W | Kansas City | Tannehill | |
| Nov. 24 | W | Jacksonville | Tannehill | |
| Dec. 1 | W | Indianapolis | Tannehill | |
| Dec. 8 | W | Oakland | Tannehill | |
| Dec. 15 | L | Houston | Tannehill | |
| Dec. 22 | L | New Orleans | Tannehill | |
| Dec. 30 | W | Houston | Tannehill | |
| Wild Card | | | | |
| Jan. 4 | W | New England | Tannehill | |
| Division | al | | | |
| Jan. 11 | W | Baltimore | Tannehill | |
| AFC Cha | ampio | nship | | |
| Jan. 19 | L | Kansas City | Tannehill | |
| Wild Can Jan. 4 Division Jan. 11 AFC Cha | rd W al W | New England Baltimore | Tannehill Tannehill | |

Mariota (2-4), Tannehill (7-3, 2-1)

2018 (9-7)

Date W-L Opponent Starter

| Sept. 9 | L | Miami | Mariota |
|----------|---|---------------|---------|
| Sept. 16 | W | Houston | Gabbert |
| Sept. 23 | W | Jacksonville | Gabbert |
| Sept. 30 | W | Philadelphia | Mariota |
| Oct. 7 | L | Buffalo | Mariota |
| Oct. 14 | L | Baltimore | Mariota |
| Oct. 21 | L | L.A. Chargers | Mariota |
| Nov. 5 | W | Dallas | Mariota |
| Nov. 11 | W | New England | Mariota |
| Nov. 18 | L | Indianapolis | Mariota |
| Nov. 26 | L | Houston | Mariota |
| Dec. 2 | W | N.Y. Jets | Mariota |
| Dec. 6 | W | Jacksonville | Mariota |
| Dec. 16 | W | N.Y. Giants | Mariota |
| Dec. 22 | W | Washington | Mariota |
| Dec. 30 | L | Indianapolis | Gabbert |

Mariota (7-6), Gabbert (2-1)

2017 (9-7)

| Date | W-L | Opponent | Starter | | |
|-----------|-----|------------------|---------|--|--|
| Sept. 10 | L | Oakland | Mariota | | |
| Sept. 17 | W | Jacksonville | Mariota | | |
| Sept. 24 | W | Seattle | Mariota | | |
| Oct. 1 | L | Houston | Mariota | | |
| Oct. 8 | L | Miami | Cassel | | |
| Oct. 16 | W | Indianapolis | Mariota | | |
| Oct. 22 | W | Cleveland | Mariota | | |
| Nov. 5 | W | Baltimore | Mariota | | |
| Nov. 12 | W | Cincinnati | Mariota | | |
| Nov. 16 | L | Pittsburgh | Mariota | | |
| Nov. 26 | W | Indianapolis | Mariota | | |
| Dec. 3 | W | Houston | Mariota | | |
| Dec. 10 | L | Arizona | Mariota | | |
| Dec. 17 | L | San Francisco | Mariota | | |
| Dec. 24 | L | Los Angeles Rams | Mariota | | |
| Dec. 31 | W | Jacksonville | Mariota | | |
| Wild Card | | | | | |
| Jan. 6 | W | Kansas City | Mariota | | |
| Division | al | | | | |
| Jan. 13 | L | New England | Mariota | | |

2016 (9-7)

| Date | W-L | Opponent | Starter |
|----------|-----|-----------|---------|
| Sept. 11 | L | Minnesota | Mariota |

Mariota (9-6, 1-1), Cassel (0-1)

| Sept. 18 | W | at Detroit | Mariota |
|----------|---|-----------------|---------|
| Sept. 25 | L | Oakland | Mariota |
| Oct. 2 | L | at Houston | Mariota |
| Oct. 9 | W | at Miami | Mariota |
| Oct. 16 | W | Cleveland | Mariota |
| Oct. 23 | L | Indianapolis | Mariota |
| Oct. 27 | W | Jacksonville | Mariota |
| Nov. 6 | L | at San Diego | Mariota |
| Nov. 13 | W | Green Bay | Mariota |
| Nov. 20 | L | at Indianapolis | Mariota |
| Nov. 27 | W | at Chicago | Mariota |
| Dec. 11 | W | Denver | Mariota |
| Dec. 18 | W | at Kansas City | Mariota |
| Dec. 24 | L | at Jacksonville | Mariota |
| Jan. 1 | W | Houston | Cassel |

Mariota (8-7), Cassel (1-0)

2015 (3-13)

| Date | W-L | Opponent | Starter |
|----------|-------|------------------|--------------|
| Sept. 13 | W | at Tampa Bay | Mariota |
| Sept. 20 | L | at Cleveland | Mariota |
| Sept. 27 | L | Indianapolis | Mariota |
| Oct. 11 | L | Buffalo | Mariota |
| Oct. 18 | L | Miami | Mariota |
| Oct. 25 | L | Atlanta | Mettenberger |
| Nov. 1 | L | at Houston | Mettenberger |
| Nov. 8 | W | at New Orleans | Mariota |
| Nov. 15 | L | Carolina | Mariota |
| Nov. 19 | L | at Jacksonville | Mariota |
| Nov. 29 | L | Oakland | Mariota |
| Dec. 6 | W | Jacksonville | Mariota |
| Dec. 13 | L | at N.Y. Jets | Mariota |
| Dec. 20 | L | at New England | Mariota |
| Dec. 27 | L | Houston | Mettenberger |
| Jan. 3 | L | at Indianapolis | Mettenberger |
| Mariota | (3-0) | Mettenherger (0- | 4) |

Mariota (3-9), Mettenberger (0-4)

2014 (2-14)

| Date | W-L | Opponent | Starter |
|----------|-----|-----------------|------------|
| Sept. 7 | W | at Kansas City | Locker |
| Sept. 14 | L | Dallas | Locker |
| Sept. 21 | L | at Cincinnati | Locker |
| Sept. 28 | L | at Indianapolis | Whitehurst |
| Oct. 5 | L | Cleveland | Locker |
| Oct. 12 | W | Jacksonville | Whitehurst |

Updated Through Dec. 14, 2020

YEAR-BY-YEAR STARTING OUARTERBACKS SINCE 1999

| Dec. 18 | Ī | at Jacksonville | Whitehurst |
|---------|---|-----------------|--------------|
| Dec. 14 | L | N.Y. Jets | Locker |
| Dec. 7 | L | N.Y. Giants | Mettenberger |
| Nov. 30 | L | at Houston | Mettenberger |
| Nov. 23 | L | at Philadelphia | Mettenberger |
| Nov. 17 | L | Pittsburgh | Mettenberger |
| Nov. 9 | L | at Baltimore | Mettenberger |
| Oct. 26 | L | Houston | Mettenberger |
| Oct. 19 | L | at Washington | Whitehurst |

Locker (1-4), Whitehurst (1-4), Mettenberger (0-6)

2013 (7-9)

| Date | W-L | Opponent | Starter |
|----------|-----|-----------------|-------------|
| Sept. 8 | W | at Pittsburgh | Locker |
| Sept. 15 | L | at Houston | Locker |
| Sept. 22 | W | San Diego | Locker |
| Sept. 29 | W | N.Y. Jets | Locker |
| Oct. 6 | L | Kansas City | Fitzpatrick |
| Oct. 13 | L | at Seattle | Fitzpatrick |
| Oct. 20 | L | San Francisco | Locker |
| Nov. 3 | W | at St. Louis | Locker |
| Nov. 10 | L | Jacksonville | Locker |
| Nov. 14 | L | Indianapolis | Fitzpatrick |
| Nov. 24 | W | at Oakland | Fitzpatrick |
| Dec. 1 | L | at Indianapolis | Fitzpatrick |
| Dec. 8 | L | at Denver | Fitzpatrick |
| Dec. 15 | L | Arizona | Fitzpatrick |
| Dec. 22 | W | at Jacksonville | Fitzpatrick |
| Dec. 29 | W | Houston | Fitzpatrick |

Locker (4-3), Fitzpatrick (3-6)

2012 (6-10)

| | , , | | |
|----------|-----|-----------------|------------|
| Date | W-L | Opponent | Starter |
| Sept. 9 | L | New England | Locker |
| Sept. 16 | L | at San Diego | Locker |
| Sept. 23 | W | Detroit | Locker |
| Sept. 30 | L | at Houston | Locker |
| Oct. 7 | L | at Minnesota | Hasselbeck |
| Oct. 11 | W | Pittsburgh | Hasselbeck |
| Oct. 21 | W | at Buffalo | Hasselbeck |
| Oct. 28 | L | Indianapolis | Hasselbeck |
| Nov. 4 | L | Chicago | Hasselbeck |
| Nov. 11 | W | at Miami | Locker |
| Nov. 25 | L | at Jacksonville | Locker |
| Dec. 2 | L | Houston | Locker |
| Dec. 9 | L | at Indianapolis | Locker |
| Dec. 17 | W | N.Y. Jets | Locker |
| Dec. 23 | L | at Green Bay | Locker |
| Dec. 30 | W | Jacksonville | Locker |

Locker (4-7), Hasselbeck (2-3)

2011 (9-7)

| Date | W-L | Opponent | Starter | |
|------------------|-----|-----------------|------------|--|
| Sept. 11 | L | at Jacksonville | Hasselbeck | |
| Sept. 18 | W | Baltimore | Hasselbeck | |
| Sept. 25 | W | Denver | Hasselbeck | |
| Oct. 2 | W | at Cleveland | Hasselbeck | |
| Oct. 9 | L | at Pittsburgh | Hasselbeck | |
| Oct. 23 | L | Houston | Hasselbeck | |
| Oct. 30 | W | Indianapolis | Hasselbeck | |
| Nov. 6 | L | Cincinnati | Hasselbeck | |
| Nov. 13 | W | at Carolina | Hasselbeck | |
| Nov. 20 | L | at Atlanta | Hasselbeck | |
| Nov. 27 | W | Tampa Bay | Hasselbeck | |
| Dec. 4 | W | at Buffalo | Hasselbeck | |
| Dec. 11 | L | New Orleans | Hasselbeck | |
| Dec. 18 | L | at Indianapolis | Hasselbeck | |
| Dec. 24 | W | Jacksonville | Hasselbeck | |
| Jan. 1 | W | at Houston | Hasselbeck | |
| Hasselbeck (9-7) | | | | |

2010 (6-10)

| Date | W-L | Opponent | Starter |
|---|-----|-----------------|---------|
| Sept. 12 | W | Oakland | Young |
| Sept. 19 | L | Pittsburgh | Young |
| Sept. 26 | W | at N.Y. Giants | Young |
| Oct. 3 | L | Denver | Young |
| Oct. 10 | W | at Dallas | Young |
| Oct. 18 | W | at Jacksonville | Young |
| Oct. 24 | W | Philadelphia | Collins |
| Oct. 31 | L | at San Diego | Young |
| Nov. 14 | L | at Miami | Collins |
| Nov. 21 | L | Washington | Young |
| Nov. 28 | L | at Houston | Smith |
| Dec. 5 | L | Jacksonville | Collins |
| Dec. 9 | L | Indianapolis | Collins |
| Dec. 19 | W | Houston | Collins |
| Dec. 26 | L | at Kansas City | Collins |
| Jan. 2 | L | at Indianapolis | Collins |
| Young (4-4), Collins (2-5), Smith (0-1) | | | |

2009 (8-8)

| 2000 (0.0) | | | |
|-------------------|-----|------------------|---------|
| Date | W-L | Opponent | Starter |
| Sept. 10 | L | at Pittsburgh | Collins |
| Sept. 20 | L | Houston | Collins |
| Sept. 27 | L | at N.Y. Jets | Collins |
| Oct. 4 | L | at Jacksonville | Collins |
| Oct. 11 | L | Indianapolis | Collins |
| Oct. 18 | L | at New England | Collins |
| Nov. 1 | W | Jacksonville | Young |
| Nov. 8 | W | at San Francisco | Young |
| Nov. 15 | W | Buffalo | Young |
| Nov. 23 | W | at Houston | Young |
| Nov. 29 | W | Arizona | Young |
| Dec. 6 | L | at Indianapolis | Young |
| Dec. 13 | W | St. Louis | Young |
| Dec. 20 | W | Miami | Young |
| Dec. 25 | L | San Diego | Young |
| Jan. 3 | W | at Seattle | Young |

2008 (13-3)

Young (8-2), Collins (0-6)

| Date | W-L | Opponent | Starter | |
|----------------------------------|------|-----------------|---------|--|
| Sept. 7 | W | Jacksonville | Young | |
| Sept. 14 | W | at Cincinnati | Collins | |
| Sept. 21 | W | Houston | Collins | |
| Sept. 28 | W | Minnesota | Collins | |
| Oct. 5 | W | at Baltimore | Collins | |
| Oct. 19 | W | at Kansas City | Collins | |
| Oct. 27 | W | Indianapolis | Collins | |
| Nov. 2 | W | Green Bay | Collins | |
| Nov. 9 | W | at Chicago | Collins | |
| Nov. 16 | W | at Jacksonville | Collins | |
| Nov. 23 | L | N.Y. Jets | Collins | |
| Nov. 27 | W | at Detroit | Collins | |
| Dec. 7 | W | Cleveland | Collins | |
| Dec. 14 | L | at Houston | Collins | |
| Dec. 21 | W | Pittsburgh | Collins | |
| Dec. 28 | L | at Indianapolis | Collins | |
| Divisional | | | | |
| Jan. 10 | L(P) | Baltimore | Collins | |
| Young (1-0), Collins (12-3, 0-1) | | | | |

Young (1-0), Collins (12-3, 0-1)

2007 (10-6)

| W-L | Opponent | Starter |
|-----|-----------------------|--|
| W | at Jacksonville | Young |
| L | Indianapolis | Young |
| W | at New Orleans | Young |
| W | Atlanta | Young |
| L | at Tampa Bay | Young |
| W | at Houston | Collins |
| | W L W W L | W at Jacksonville L Indianapolis W at New Orleans W Atlanta L at Tampa Bay |

| Oct. 28 | W | Oakland | Young | |
|---------------------------------|-------|-----------------|-------|--|
| Nov. 4 | W | Carolina | Young | |
| Nov. 11 | L | Jacksonville | Young | |
| Nov. 19 | L | at Denver | Young | |
| Nov. 25 | L | at Cincinnati | Young | |
| Dec. 2 | W | Houston | Young | |
| Dec. 9 | L | San Diego | Young | |
| Dec. 16 | W | at Kansas City | Young | |
| Dec. 23 | W | N.Y. Jets | Young | |
| Dec. 30 | W | at Indianapolis | Young | |
| Wild Card | | | | |
| Jan. 6 | L (P) | at San Diego | Young | |
| Young (9-6, 0-1), Collins (1-0) | | | | |

2006 (8-8)

| Date | W-L | Opponent | Starter |
|----------|-----|-----------------|---------|
| Sept. 10 | L | N.Y. Jets | Collins |
| Sept. 17 | L | at San Diego | Collins |
| Sept. 24 | L | at Miami | Collins |
| Oct. 1 | L | Dallas | Young |
| Oct. 8 | L | at Indianapolis | Young |
| Oct. 15 | W | at Washington | Young |
| Oct. 29 | W | Houston | Young |
| Nov. 5 | L | at Jacksonville | Young |
| Nov. 12 | L | Baltimore | Young |
| Nov. 19 | W | at Philadelphia | Young |
| Nov. 26 | W | N.Y. Giants | Young |
| Dec. 3 | W | Indianapolis | Young |
| Dec. 10 | W | at Houston | Young |
| Dec. 17 | W | Jacksonville | Young |
| Dec. 24 | W | at Buffalo | Young |
| Dec. 31 | L | New England | Young |

Young (8-5), Collins (0-3)

2005 (4-12)

| Date | W-L | Opponent | Starter |
|---|-----|-----------------|---------|
| Sept. 11 | L | at Pittsburgh | McNair |
| Sept. 18 | W | Baltimore | McNair |
| Sept. 25 | L | at St. Louis | McNair |
| Oct. 2 | L | Indianapolis | McNair |
| Oct. 9 | W | at Houston | McNair |
| Oct. 16 | L | Cincinnati | McNair |
| Oct. 23 | L | at Arizona | Volek |
| Oct. 30 | L | Oakland | McNair |
| Nov. 6 | L | at Cleveland | McNair |
| Nov. 20 | L | Jacksonville | McNair |
| Nov. 27 | W | San Francisco | McNair |
| Dec. 4 | L | at Indianapolis | McNair |
| Dec. 11 | W | Houston | McNair |
| Dec. 18 | L | Seattle | McNair |
| Dec. 24 | L | at Miami | McNair |
| Jan. 1 | L | at Jacksonville | Mauck |
| McNair (4-10), Volek (0-1), Mauck (0-1) | | | |

2004 (5-11)

| Date | W-L | Opponent | Starter |
|----------|-----|-----------------|---------|
| Sept.11 | W | at Miami | McNair |
| Sept.19 | L | Indianapolis | McNair |
| Sept. 26 | L | Jacksonville | McNair |
| Oct. 3 | L | at San Diego | Volek |
| Oct. 11 | W | at Green Bay | McNair |
| Oct. 17 | L | Houston | McNair |
| Oct. 24 | L | at Minnesota | McNair |
| Oct. 31 | W | Cincinnati | Volek |
| Nov. 14 | L | Chicago | Volek |
| Nov. 21 | W | at Jacksonville | McNair |
| Nov. 28 | L | at Houston | McNair |
| Dec. 5 | L | at Indianapolis | Volek |
| Dec. 13 | L | Kansas City | Volek |
| Dec. 19 | L | at Oakland | Volek |
| Dec. 25 | L | Denver | Volek |

YEAR-BY-YEAR STARTING QUARTERBACKS SINCE 1999

| Jan. 2 | W | Detroit | Volek |
|---|-------|-----------------|-----------|
| | | cNair (3-5) | |
| | •,, | (o o) | |
| 2003 (1 | 2-4) | | |
| Date | W-L | Opponent | Starter |
| Sept. 7 | W | Oakland | McNair |
| Sept. 14 | L | at Indianapolis | McNair |
| Sept. 21 | W | New Orleans | McNair |
| Sept. 28 | W | at Pittsburgh | McNair |
| Oct. 5 | L | at New England | McNair |
| Oct. 12 | W | Houston | McNair |
| Oct. 19 | W | at Carolina | McNair |
| Oct. 26 | W | at Jacksonville | McNair |
| Nov. 9 | W | Miami | McNair |
| Nov. 16 | W | Jacksonville | McNair |
| Nov. 23 | W | at Atlanta | McNair |
| Dec. 1 | L | at N.Y. Jets | McNair |
| Dec. 7 | L | at Indianapolis | McNair |
| Dec. 14 | W | Buffalo | Volek |
| Dec. 21 | W | at Houston | McNair |
| Dec. 28 | W | Tampa Bay | O'Donnell |
| Wild Card | | | |
| Jan. 3 | W (P) | at Baltimore | McNair |
| Division | al | | |
| Jan. 10 | L(P) | at New England | McNair |
| McNair (10-4, 1-1), Volek (1-0), O'Donnell (1-0 | | | |

2002 (11-5)

| 2002 (11-3) | | | | |
|------------------|-------|-----------------|---------|--|
| Date | W-L | Opponent | Starter | |
| Sept. 8 | W | Philadelphia | McNair | |
| Sept. 15 | L | at Dallas | McNair | |
| Sept. 22 | L | Cleveland | McNair | |
| Sept. 28 | L | at Oakland | McNair | |
| Oct. 6 | L | Washington | McNair | |
| Oct. 13 | W | Jacksonville | McNair | |
| Oct. 27 | W | at Cincinnati | McNair | |
| Nov. 3 | W | at Indianapolis | McNair | |
| Nov. 10 | W | Houston | McNair | |
| Nov. 17 | W | Pittsburgh | McNair | |
| Nov. 24 | L | at Baltimore | McNair | |
| Dec. 1 | W | at N.Y. Giants | McNair | |
| Dec. 8 | W | Indianapolis | McNair | |
| Dec. 16 | W | New England | McNair | |
| Dec. 22 | W | at Jacksonville | McNair | |
| Dec. 29 | W | at Houston | McNair | |
| Divisional | | | | |
| Jan. 11 | W (P) | Pittsburgh | McNair | |
| AFC Championship | | | | |
| Jan. 19 | L (P) | at Oakland | McNair | |
| McNair (| 11-5, | 1-1) | | |
| | | | | |

2001 (7-9)

| Date | W-L | Opponent | Starter | |
|-------------------------------|-----|-----------------|-----------|--|
| Sept. 9 | L | Miami | McNair | |
| Sept. 23 | L | at Jacksonville | O'Donnell | |
| Oct. 7 | L | at Baltimore | McNair | |
| Oct. 14 | W | Tampa Bay | McNair | |
| Oct. 21 | W | at Detroit | McNair | |
| Oct. 29 | L | at Pittsburgh | McNair | |
| Nov. 4 | W | Jacksonville | McNair | |
| Nov. 12 | L | Baltimore | McNair | |
| Nov. 18 | W | at Cincinnati | McNair | |
| Nov. 25 | L | Pittsburgh | McNair | |
| Dec. 2 | W | at Cleveland | McNair | |
| Dec. 9 | L | at Minnesota | McNair | |
| Dec. 16 | W | Green Bay | McNair | |
| Dec. 22 | W | at Oakland | McNair | |
| Dec. 30 | L | Cleveland | McNair | |
| Jan. 6 | L | Cincinnati | McNair | |
| McNair (7-8), O'Donnell (0-1) | | | | |

2000 (13-3)

| Date | W-L | Opponent | Starter | | |
|-------------------------------------|-------|-----------------|-----------|--|--|
| Sept. 3 | L | at Buffalo | McNair | | |
| Sept. 10 | W | Kansas City | McNair | | |
| Sept. 24 | W | at Pittsburgh | O'Donnell | | |
| Oct. 1 | W | N.Y. Giants | McNair | | |
| Oct. 8 | W | at Cincinnati | McNair | | |
| Oct. 16 | W | Jacksonville | McNair | | |
| Oct. 22 | W | at Baltimore | McNair | | |
| Oct. 30 | W | at Washington | McNair | | |
| Nov. 5 | W | Pittsburgh | McNair | | |
| Nov. 12 | L | Baltimore | McNair | | |
| Nov. 19 | W | Cleveland | McNair | | |
| Nov. 26 | L | at Jacksonville | McNair | | |
| Dec. 3 | W | at Philadelphia | McNair | | |
| Dec. 10 | W | Cincinnati | McNair | | |
| Dec. 17 | W | at Cleveland | McNair | | |
| Dec. 25 | W | Dallas | McNair | | |
| Divisional | | | | | |
| Jan. 7 | L (P) | Baltimore | McNair | | |
| McNair (12-3, 0-1), O'Donnell (1-0) | | | | | |

1999 (13-3)

| Date | W-L | Opponent | Starter | | |
|------------------------------------|-------|------------------|-----------|--|--|
| Sept. 12 | W | Cincinnati | McNair | | |
| Sept. 19 | W | Cleveland | O'Donnell | | |
| Sept. 26 | W | at Jacksonville | O'Donnell | | |
| Oct. 3 | L | at San Francisco | O'Donnell | | |
| Oct. 10 | W | Baltimore | O'Donnell | | |
| Oct. 17 | W | at New Orleans | O'Donnell | | |
| Oct. 31 | W | St. Louis | McNair | | |
| Nov. 7 | L | at Miami | McNair | | |
| Nov. 14 | W | at Cincinnati | McNair | | |
| Nov. 21 | W | Pittsburgh | McNair | | |
| Nov. 28 | | at Cleveland | McNair | | |
| Dec. 5 | L | at Baltimore | McNair | | |
| Dec. 9 | W | Oakland | McNair | | |
| Dec. 19 | W | Atlanta | McNair | | |
| Dec. 26 | W | Jacksonville | McNair | | |
| Jan. 2 | W | at Pittsburgh | McNair | | |
| Wild Card | | | | | |
| Jan. 8 | W (P) | Buffalo | McNair | | |
| Divisional | | | | | |
| Jan. 16 | W (P) | at Indianapolis | McNair | | |
| AFC Championship | | | | | |
| Jan. 23 | W (P) | at Jacksonville | McNair | | |
| Super Bowl XXXIV | | | | | |
| | | St. Louis | McNair | | |
| McNair (9-2, 3-1), O'Donnell (4-1) | | | | | |

ALL-TIME ALL-PRO SELECTIONS

AFL ALL-PRO

1960 George Blanda, QB (Honorable Mention, UPI)

Billy Cannon, RB (Second Team, UPI, OF)

Mike Dukes, LB (First Team, UPI)

Don Floyd, DE (Honorable Mention, UPI)

Bill Groman, E (First Team, UPI, OF)

Charlie Hennigan, RB (Honorable Mention, UPI)

Al Jamison, T (First Team, AP, Second Team OF)

Mark Johnston, S (First Team, AP, Second Team, UPI, OF)

Rich Michael, T (First Team, UPI, OF)

Dennit Morris, LB (Second Team OF, Honorable Mention, UPI)

Jim Norton, S (Honorable Mention, UPI)

Hugh Pitts, LB (Honorable Mention, UPI)

Dave Smith, (First Team, AP, UPI, OF)

Julian Spence, CB (First Team, UPI)

Orville Trask, DT (Second Team, UPI, OF) Fred Wallner, T (Honorable Mention, UPI)

1961 Tony Banfield, CB (First Team, AP, UPI, OF, SN, Second Team, NY)

George Blanda, QB (First Team, AP, UPI, OF, SN, NY)

Billy Cannon, HB (First Team, AP, UPI, OF, SN, NY)

Don Floyd, DE (First Team, OF)

Bill Groman, E (First Team, AP, SN, Second Team, UPI, NY)

Charlie Hennigan, E (First Team, AP, UPI, OF, SN, NY)

Ed Husmann, DT (Second Team, UPI, NY)

Al Jamison, T (First Team, AP, UPI, OF, SN, NY)

Mark Johnston, S (First Team, NY)

Jim Norton, S (Second Team, UPI, NY)

Bob Schmidt, C (Second Team, OF)

Bob Talamini, G (Second Team, OF, UPI)

Charley Tolar, FB (Second Team, UPI, OF)

1962 Tony Banfield, CB, (First Team, AP, UPI, OF)

George Blanda, QB (Second Team, AP, UPI)

Doug Cline, OLB (Second Team, AP UPI)

Don Floyd, DE (First Team, AP, UPI, OF) Charlie Hennigan, E (First Team, AP, UPI, OF)

Ed Husmann, DT (First Team AP, UPI)

Al Jamison, T (First Team, AP, UPI)

Jim Norton, S (First Team, UPI, Second Team, AP)

Bob Schmidt, C (Second Team, AP, UPI)

Bob Talamini, G (First Team UPI, OF)

Charley Tolar, FB (Second Team, AP, UPI)

1963 Tony Banfield, CB (First Team, AP, UPI, OF, PF)

George Blanda, QB (Second Team, AP, NY)

Doug Cline, OLB (Second Team, AP, NY, UPI)

Don Floyd, DE (Second Team, NY)

Fred Glick, S (First Team, AP, UPI, OF, NEA, NY)

Charlie Hennigan, E (Second Team, NEA, NY, Honorable Mention, AP)

Ed Husmann, DT (Second Team, UPI)

Bobby Jancik, S (Second Team, NY, Honorable Mention, AP, UPI)

Rich Michael, T (Honorable Mention, UPI)

Bob Schmidt, C (Second Team, UPI, NEA)

Bob Talamini, G (First Team, AP, OF, NEA, NY, Second Team, UPI)

Hogan Wharton, G (Honorable Mention, AP)

1964 Sonny Bishop, T (Second Team, UPI)

Sid Blanks, T (Second Team, UPI)

Don Floyd, DE (Second Team, UPI)

Fred Glick, S (First Team, OF, Second Team, NEA)

Charlie Hennigan, E (First Team, AP, UPI, NEA, OF, NY)

Pete Jaquess, CB (Second Team, AP)

Bob Talamini, G (First Team, NEA, OF, Second Team, AP, UPI, NY)

1965 Sonny Bishop, G (Second Team, NY)

Ode Burrell, RB (Second Team, NY)

Willie Frazier, TE (First Team, AP, UPI, OF, NEA, NY)

W.K. Hicks, CB (Second Team, AP, UPI, NY)

Bob Talamini, G (First Team, AP, UPI, OF, NY)

1966 Johnny Baker, OLB (Second Team, NEA)

George Blanda, K (Second Team, NY)

Walter Suggs, T (Second Team, UPI, NEA)

Bob Talamini, G (First Team, OF, Second Team, UPI, NEA, NY)

1967 Miller Farr, CB (First Team, AP, UPI, NEA, SN, FN, NY, DE)

LEGEND

AP-**Associated Press**

CP-College & Pro Football Newsweekly

DMN -**Dallas Morning News**

DB -Dick Butkus Football Network

DE -**Detroit News**

DH -Don Heinrich (Pro Football Scouts)

DP -Diet Pepsi Rookie Rookie of the Year

DZ -Paul Zimmerman (N.Y. Post, 1969 -78; Sports III., 1979-present)

FD-Football Digest

FI -NFL Films

FN -Football News

FO-Gordon Forbes, USA Today

FW-Pro Football Weekly

FX -Larry Fox, N.Y. Daily News

GN -Gannett News Service

HF-Pro Football Hall of Fame

JT -Joe Theismann

NA-The National

NBC -NBC Sports.com

NEA -Newspaper Enterprise Association

NY -New York Daily News

OA-Bob Oates, L.A. Times

OF -Official AFL Team

PF-Pro Football Digest

PK -Peter King, Sports Illust.

RS-Pamela Robbins Scott

SI -Sports Illustrated

SN-The Sporting News

TP -Topps All-Pro Team

UPI -United Press International

USA -**USA Today**

WA -Pro Football Writers of America

Hoyle Granger, RB (Second Team, AP, UPI, NEA)

Pat Holmes, DE (First Team, AP, UPI, NEA, FN, DE, Second Team, SN. NY)

Bobby Maples, C (Second Team, AP, UPI, NY)

Jim Norton, S (First Team, FN, DE, Second Team, AP, UPI, NY) Walter Suggs, T (First Team, SN, FN, Second Team, AP, UPI, NEA) Bob Talamini, G (First Team, AP, UPI, NEA, SN, FN, DE)

George Webster, OL (First Team, AP, UPI, NEA, SN, FN, NY, DE)

1968 Miller Farr, CB (First Team, PF, AP, UPI, NEA, SN, FN, NY, FW) Hoyle Granger, RB (Second Team, FN)

Ken Houston, S (Second Team, SN, NEA)

Alvin Reed, TE (First Team, SN, FN, NY, Second Team, AP, UPI) Walter Suggs, T (First Team, SN, Second Team, AP, UPI, NEA, FN) George Webster, OLB (First Team, PF, WA, AP, UPI, NEA, SN, FN, NY, FW)

1969 Elvin Bethea, DE (Second Team, UPI)

Sonny Bishop, G (Second Team, SN, Honorable Mention, UPI) Garland Boyette, MLB (Honorable Mention, UPI)

Miller Farr, CB (First Team, SN, Second Team, AP, UPI, NEA, NY,

Hoyle Granger, RB (Second Team, SI, Honorable Mention, UPI, PF) Ken Houston, S (First Team, NY, SI, Second Team, AP, UPI, SN,

ALL-TIME ALL-PRO SELECTIONS

FN)

Alvin Reed, TE (First Team, SN, Second Team, AP, UPI, NEA, NY, SI, PF)

Tom Regner, G (Honorable Mention, UPI)

George Webster, OLB (First Team, WA, AP, UPI, NEA, SN, NY, SI, PF, Second Team, HF, NEA)

Walter Suggs, T (Second Team, AP, UPI, NEA, NY)

NFL ALL-PRO

- 1970 Ken Houston, S (Second Team, NEA)
- 1971 Ken Houston, S (First Team, DZ, TP, FW, Second Team, WA, NEA, FN)
- 1972 Ken Houston, S (Second Team, WA, NEA)
- 1973 Elvin Bethea, DE (Second Team, NEA)
- 1975 Elvin Bethea, DE (First Team, FN, CP, Second Team, AP, NEA) Robert Brazile, OLB (First Team, DZ) Curley Culp, DT (First Team, AP, WA, NEA, NY, FW)
- Billy Johnson, KR (First Tean, FW, Second Team, FN)

 1976 Robert Brazile, OLB (First Team, WA, FN, NY, Second Team, AP)
- 1977 Robert Brazile, OLB (First Team, NEA, Second Team, AP) Ken Burrough, WR (Second Team, AP, NEA) Curley Culp, DT (Second Team, NEA) Billy Johnson, KR (First Team, AP, WA, TP, NY, FX, CP, RS, FW)
- 1978 Elvin Bethea, DE (Second Team, NEA) Robert Brazile, OLB (First Team, AP, WA, NEA, CP, FW) Earl Campbell, RB (First Team, AP, WA, NEA, CP, DZ, NY, FX, FW)
- 1979 Elvin Bethea, DE (Second Team, AP)

Robert Brazile, OLB (First Team, AP, FW, NEA, WA)

Earl Campbell, RB (First Team, AP, SN, FW, NEA, WA)

Curly Culp, DT (Second Team, AP)

Toni Fritsch, PK (First Team, AP, WA, NEA, DZ)

Curley Culp, DT (Second Team, AP, NEA)

Leon Gray, T (First Team, AP, WA, NEA, CP, FW)

Vernon Perry, S (First Team, DZ)

Mike Reinfeldt, S (First Team, AP, WA, NEA, CP, NY, FX, FW)

- 1980 Gregg Bingham, ILB (First Team, FX)
 - Robert Brazile, OLB (First Team, WA, NEA, SN, CP, FD, FX, FW, Second Team, AP)

Earl Campbell, RB (First Team, AP, WA, NEA, SN, CP, FD, DZ, NY, FX, FW)

Leon Gray, T (First Team, AP, WA, SN, FD, FW, Second Team, NEA)

Bob Young, G (First Team, FD)

- 1981 Gregg Bingham, ILB (Honorable Mention, DH)
 - Robert Brazile, OLB (Second Team, AP, DH)

Earl Campbell, RB (First Team, CP, Second Team, DH)

Dave Casper, TE (Honorable Mention, DH)

Vernon Perry, S (First Team, CP, Honorable Mention, DH)

- 1982 Earl Campbell, RB (Honorable Mention, DH)
 Dave Casper, TE (Honorable Mention, OA)
- 1983 Earl Campbell, RB (Honorable Mention, DH) Mike Munchak, G (Second Team, NEA)
- 1984 Mike Munchak, G (Second Team, NEA, DH)
- 1985 Bo Eason, S (Second Team, NEA)

Bruce Matthews, T (Honorable Mention, DH)

Mike Munchak, T (First Team, FD, Second Team, AP, NEA, DH)

- 1986 Bruce Matthews, T (Third Team, GN)
- 1987 Keith Bostic, S (First Team, NEA, FD, FI, Second Team, AP, DH)

Ray Childress, DE (Honorable Mention, DH)

Ernest Givins, WR (Honorable Mention, DH) Warren Moon, QB (Honorable Mention, DH)

Mike Munchak, G (First Team, AP, WA, NEA, SN, FO, FD, TP, DH) Mike Rozier, RB (Honorable Mention, DH)

- 1988 Patrick Allen, CB (Honorable Mention, AP)
 - Keith Bostic, S (Honorable Mention, AP)

Ray Childress, DE (Second Team, AP, NEA, CP, FD, Honorable Mention, DH)

Jeff Donaldson, S (Second Team, CP, Honorable Mention, AP, DH) Drew Hill, WR (First Team, DH, Honorable Mention, AP)

Bruce Matthews, G (First Team, AP, WA, SN, FD, FO, DZ, DH, FW, Second Team, NEA, CP)

Warren Moon, QB (Honorable Mention, DH)

Mike Munchak, G (First Team, WA, NEA, FO, FW, Second Team, AP)

1989 Ray Childress, DE (Second Team, AP, Honorable Mention, DH) Bruce Matthews, G (First Team, AP, SN, DZ, FD, FI, FW, Second Team, NEA, CP)

Greg Montgomery, P (First Team, NEA, Honorable Mention, DH) Warren Moon, QB (Honorable Mention, DH)

Mike Munchak, G (First Team, NEA, FO, Second Team, AP) Eugene Seale, ST (First Team, FW)

1990 Ray Childress, DE (First Team, WA, CP, FO, DZ, SN, DH, Second Team, AP, NEA, NA, Honorable Mention, PK)

Ernest Givins, WR (Second Team, AP, Honorable Mention, DH, PK) Drew Hill, WR (Honorable Mention, AP, DH)

Haywood Jeffires, WR (Second Team, CP, NA, Honorable Mention,

Richard Johnson, CB (Second Team, CP, Honorable Mention, AP) Terry Kinard, S (Honorable Mention, AP)

Bruce Matthews, G (First Team, AP, WA, NEA, CP, FO, SN, FI, DH, FW, Second Team, PK)

Bubba McDowell, S (Honorable Mention, AP, DH)

Greg Montgomery, P (Honorable Mention, AP, DH)

Warren Moon, QB (First Team, SN, FI, Second Team, AP, DH, Honorable Mention, FD, PK)

Mike Munchak, G (Second Team, AP, DH)

1991 Ray Childress, DT (First Team, NEA, CP, FO, FD, FI, DH, Honorable Mention, AP)

Cris Dishman, CB (First Team, AP, FO, FD, FI, DH, FW, Second Team, CP)

William Fuller, DE (Honorable Mention, AP, DH)

Haywood Jeffires, WR (First Team, AP, WA, FD, FI, Second Team, NEA, CP, DH)

Bruce Matthews, C (First Team, NEA, FD, FI, FW, Second Team, AP, CP)

Bubba McDowell, S (Second Team, AP, CP, DH)

Warren Moon, QB (Honorable Mention, AP, DH)

Mike Munchak, G (First Team, AP, WA, FW, CP, FD, Second

Team, NEA, Honorable Mention, DH)

Bo Orlando, S (Honorable Mention, AP)

Al Smith, MLB (First Team, WA, FW, Second Team, CP, DH, Honorable Mention, AP)

1992 Ray Childress, DT (First Team, AP, WA, NEA, CP, FO, DZ, FI, JT) Cris Dishman, S (Honorable Mention, AP)

William Fuller, DE (Honorable Mention, AP, JT)

Ernest Givins, WR (Honorable Mention, JT)

Haywood Jeffires, WR (Honorable Mention, AP, JT)

Bruce Matthews, C (First Team, AP, WA, NEA, SN, FD, JT, Second Team, CP)

Bubba McDowell, S (First Team, JT, Honorable Mention, AP)

Greg Montgomery, P (Honorable Mention, AP, JT)

Mike Munchak, G (Second Team, AP, CP, JT)

Al Smith, MLB (First Team, AP, FD, Second Team, NEA, CP, FO, Honorable Mention, JT)

Lorenzo White, RB (Honorable Mention, AP, JT)

1993 Ray Childress, DT (First Team, FO, Second Team, AP, CP, FD, Honorable Mention, JT)

Al Del Greco, K (Second Team, FD, Honorable Mention, AP)

Cris Dishman, CB (Honorable Mention, AP, JT)

Sean Jones, DE (Honorable Mention, AP, JT)

Bruce Matthews, C (First Team, WA, SN, CP, FD, FI, Second Team, AP)

Greg Montgomery, P (First Team, AP, WA, SN, CP, FD, FI, Honorable Mention, JT)

Warren Moon, QB (Honorable Mention, AP, JT)

Mike Munchak, G (First Team, FD, FI, Second Team, AP, CP)

Bo Orlando, S (Honorable Mention, AP)

Marcus Robertson, S (First Team, AP, SN, JT, Second Team, CP) Webster Slaughter, WR (Honorable Mention, AP)

Al Smith, MLB (Honorable Mention, AP)

- 1994 Rich Camarillo, P (Honorable Mention, AP)
 - Bruce Matthews, C (Honorable Mention, AP)
- 1995 Michael Barrow, MLB (First Team, DZ)

ALL-TIME ALL-PRO SELECTIONS

Blaine Bishop, S (First Team, DZ, Second Team, FD, Honorable Mention, AP)

Darryll Lewis, CB (First Team, FD, TJ, Honorable Mention, AP) Bruce Matthews, G (Second Team, BM, Honorable Mention, AP) Mark Stepnoski, C (Honorable Mention, AP)

1996 Blaine Bishop, S (Honorable Mention, AP) Al Del Greco, K (Honorable Mention, AP)

Cris Dishman, CB (Honorable Mention, AP)

Mel Gray, KR (Honorable Mention, AP)

Bruce Matthews, G, (First Team, DB, Second Team, AP, FD) John Henry Mills, ST (Second Team, FI)

Mark Stepnoski, C (Second Team, AP, FD)

1997 Blaine Bishop, S (Honorable Mention, AP)

Brad Hopkins, T (First Team, DZ, Honorable Mention, AP)

Bruce Matthews, G (Honorable Mention, AP)

Marcus Robertson, S (First Team, DZ, Honorable Mention, AP) Craig Hentrich, P (First Team, AP, WA, CP, SN, FD, USA)

Bruce Matthews, G (First Team, AP, WA, SN, USA, Second Team,

Frank Wycheck, TE (First Team, DZ, Second Team, CP, FD)

1999 Eddie George, RB (Second Team, AP, CP, FD) Jevon Kearse, DE (First Team, AP, DZ, CP, SN, FD, FW, WA) Bruce Matthews, G (First Team, AP, FD, FW, WA)

Jon Runyan, T (Second Team, AP, FD) 2000 Blaine Bishop, S (First Team, FD, Second Team, AP)

Keith Bulluck, ST (Second Team, FD)

Eddie George, RB (First Team, AP, CP, FD, FW, WA)

Jevon Kearse, DE (First Team, FO)

Derrick Mason, KR (First Team, AP, CP, DZ, FO, FW, SN, WA, Second Team, FD)

Bruce Matthews, G (First Team, AP, FW, SN, FD, WA) Samari Rolle, CB (First Team, AP, CP, FD, FW, SN, WA)

2001 Frank Wycheck, TE (Second Team, AP)

2002 Keith Bulluck, LB (Second Team, AP)

2003 Keith Bulluck, LB (First Team, AP, DZ, FW, WA, PK) Steve McNair, QB (Second Team, AP, FD, First Team, DZ) Craig Hentrich, P (First Team, PD)

2004 Keith Bulluck, LB (First Team, DZ)

2007 Albert Haynesworth, DT (First Team, AP, DZ, FW, WA) Rob Bironas, K (First Team, AP, SN, SI)

2008 Albert Haynesworth, DT (First Team, AP, SN, SI, NBC, DMN) Cortland Finnegan, CB (First Team, AP, SN, SI, NBC, DMN) Kevin Mawae, C (First Team, AP, NBC) Michael Roos, OT (First Team, AP, SN, SI, DMN) David Stewart, OT (Second Team, AP)

2009 Tony Brown, DT (SI)

Chris Johnson, RB (First Team, AP, SN, SI, FW/WA) Michael Roos, OT (First Team, DMN, Second Team, AP)

2010 Michael Griffin, S (Second Team, AP)

2011 Michael Roos, OT (First Team, SN)

2013 Jurrell Casey, DT (Second Team, AP)

Alterraun Verner, CB (First Team, SI, Second Team, AP)

2016 Jack Conklin, T (First Team, AP)

2017 Kevin Byard, S (First Team, AP, WA)

Brett Kern, P (First Team, SN, Second Team, AP) Taylor Lewan, T (First Team, SN)

2018 Kevin Byard, S (Second Team, WA)

2019 Derrick Henry, RB (First Team, WA, Second Team, AP) Derrick Henry, Flex (Second Team, AP) Brett Kern, P (First Team, AP, WA, SN)

ALL-AFC

1970 Elvin Bethea, DE (Honorable Mention, UPI) Glen Ray Hines, T (Honorable Mention, UPI) Ken Houston, S (First Team, FW, Second Team, UPI) Jerry LeVias, WR (Honorable Mention, UPI) Zeke Moore, CB (Honorable Mention, UPI) Ron Pritchard, OLB (Second Team, UPI) Alvin Reed, TE (First Team, UPI, FW) Walter Suggs, T (Honorable Mention, UPI)

1971 Elvin Bethea, DE (First Team, FW, Second Team, UPI)

Ken Houston, S (First Team, UPI, SN, FW) Ron Pritchard, OLB (Second Team, UPI)

1972 Elvin Bethea, DE (First Team, SN, Second Team, UPI) Ken Houston, S (Second Team, UPI)

Guy Murdock, C (All-Rookie)

Mike Tilleman, DT (Honorable Mention, UPI)

1973 Gregg Bingham, LB (All-Rookie) Elvin Bethea, DE (Second Team, UPI) John Matuszak, DT (All-Rookie)

1974 Elvin Bethea, DE (First Team, FW, TP, Second Team, UPI) Gregg Bingham, MLB (Honorable Mention, UPI) Ken Burrough, WR (Honorable Mention, UPI)

1975 Elvin Bethea, DE (First Team, NY) Robert Brazile, OLB (Second Team, UPI, All-Rookie) Curley Culp, DT (First Team, AP, UPI, SN, FW, NY, TP) Billy Johnson, KR (First Team, FW, TP)

1976 Elvin Bethea, DE (Honorable Mention, UPI) Robert Brazile, OLB (First Team, UPI, SN, FW, NY, TP, PB) Curley Culp, DT (First Team, SN, FW, TP, PB, Second Team, UPI)

1977 Elvin Bethea, DE (Honorable Mention, UPI) Robert Brazile, OLB (Second Team, UPI) Ken Burrough, WR (Second Team, UPI)

Rob Carpenter, RB (All-Rookie)

Curley Culp, DT (First Team, FW, Honorable Mention, UPI)

Bill Currier, DB (All-Rookie)

Billy Johnson, KR (First Team, FW, NY)

George Reihner, G (All-Rookie)

1978 Elvin Bethea, DE (First Team, UPI, FW, NY, FX) Robert Brazile, OLB (First Team, UPI, SN, FW, FX, TP) Earl Campbell, RB (First Team, UPI, SN, FW, NY, FX, TP, All-Rook-

Curley Culp, DT (Second Team, UPI) Greg Sampson, T (Second Team, UPI)

Jesse Baker, DE (All-Rookie) Robert Brazile, OLB (First, UPI, SN, FW)

Earl Campbell, RB (First Team, UPI, SN, FW, NY, FX, TP)

Curley Culp, DT (Second Team, UPI)

Toni Fritsch, PK (First Team, UPI, SN, FW, NY, FX, TP)

Leon Gray, T (First Team, UPI, SN, FW) Carl Mauck, C (Second Team, UPI)

Vernon Perry, S (All-Rookie)

Mike Reinfeldt, S (First Team, UPI, SN, FW, NY, FX, TP)

1980 Gregg Bingham, ILB (First Team, FX)

Robert Brazile, OLB (First Team, UPI, FW, NY, FX, TP, PB) Earl Campbell, RB (First Team, UPI, FW, NY, FX, TP, PB)

Leon Gray, T (First Team, UPI, FW, TP)

Carl Mauck, C (First Team, FX, Honorable Mention, UPI)

Vernon Perry, S (Second Team, UPI) Mike Reinfeldt, S (Second Team, UPI)

Carl Roaches, KR (All-Rookie)

Greg Stemrick, CB (Second Team, UPI)

1981 Robert Brazile, OLB (First Team, TP, Second Team, UPI) Earl Campbell, RB (First Team, FX, NY, Second Team, UPI) Leon Gray, T (Second Team, UPI) Vernon Perry, S (First Team, FX) Carl Roaches, KR (First Team, FW, TP)

1982 Robert Brazile, OLB (First Team, UPI)

1983 Steve Brown, CB (All-Rookie)

Bruce Matthews, T (All-Rookie) Harvey Salem, T (All-Rookie) Tim Smith, WR (First Team, FW)

Brian Sochia, DT (All-Rookie)

1984 Warren Moon (All-Rookie)

Mike Munchak, G (First Team, FW, Second Team, UPI) Dean Steinkuhler, T (All-Rookie)

1985 Ray Childress, DE (All-Rookie, WA)

Mike Munchak, G (First Team, FN, Second Team, FN, UPI)

1986 Ray Childress, DE (First Team, FN)

Ernest Givins, WR (All-Rookie, FW, WA)

Keith Bostic, S (First Team, UPI, FW) Mike Munchak, G (First Team, UPI, FW, FN) Mike Rozier, RB (Second Team, UPI)

ALL-TIME ALL-PRO SELECTIONS

1988 Ray Childress, DE (First Team, UPI, FW) Drew Hill, WR (Second Team, UPI) Bruce Matthews, G (First Team, UPI, FW, FN) Warren Moon, QB (Second Team, UPI) Mike Munchak, G (First Team, FW, Second Team, UPI) Eugene Seale, ST (First Team, FW)

1989 Ray Childress, DE (Second Team, UPI) John Grimsley, ILB (Second Team, UPI) Bruce Matthews, G (First Team, UPI, FW, FN) Bubba McDowell, CB (All-Rookie, FW, WA) Greg Montgomery, P (First Team, UPI, FW) Warren Moon, QB (First Team, UPI, FN) Mike Munchak, G (First Team, UPI, FW) Tony Zendejas, K (Second Team, UPI)

1990 Ray Childress, DT (First Team, FN, Second Team, UPI) Ernest Givins, WR (First Team, UPI) Drew Hill, WR (First Team, FN, Second Team, UPI) Bruce Matthews, G (First Team, UPI, FW, FN) Warren Moon, QB (First Team, UPI, FW, FN) Mike Munchak, G (First Team, FN, Second Team, UPI)

1991 Ray Childress, DT (First Team, UPI, FW) Cris Dishman, CB (First Team, UPI, FW, FN) John Flannery, G/C (All-Rookie, FW, WA) William Fuller, DE (First Team, UPI, FW, FN) Haywood Jeffires, WR (First Team, UPI, FW, FN) Bruce Matthews, C (First Team, FW) Mike Munchak, G (First Team, UPI, FW, FN) Al Smith, (First Team, UPI, FW, FN)

1992 Ray Childress, DT (First Team, FW) Haywood Jeffires, WR (First Team, UPI, FW, FN) Bruce Matthews, C (First Team, UPI, FW, FN) Greg Montgomery, P (First Team, UPI) Mike Munchak, G (First Team, UPI, FW, FN) Eddie Robinson, LB (All-Rookie, FW, WA) Al Smith, MLB (First Team, FW, FN)

1993 Ray Childress, DT (First Team, UPI, FW, FN) Brad Hopkins, T (All-Rookie, FW, WA) Bruce Matthews, C (First Team, UPI, FW, FN) Greg Montgomery, P (First Team, UPI, FW, FN) Mike Munchak, G (First Team, UPI, FW, FN)

1995 Blaine Bishop, S (First Team, UPI, FW, FN) Darryll Lewis, CB (First Team, FN, Second Team, UPI) Bruce Matthews, G (First Team, UPI, FW, FN) Marcus Robertson, S (First Team, UPI, FW) Chris Sanders, WR (All-Rookie, FW, WA) Gary Walker, DT (All-Rookie, FW, WA)

Blaine Bishop, S (Second Team, UPI)

Al Del Greco, K (Second Team, UPI) Eddie George, RB (Second Team, UPI, All-Rookie, FW, WA) Bruce Matthews, G (First Team, UPI, FW, FN) John Henry Mills, ST (First Team, FW) Mark Stepnoski, C (Second Team, UPI) 1997 Kenny Holmes, DE (All-Rookie, FW, WA)

Bruce Matthews, G (First Team, FW, FN) 1998 Craig Hentrich, P (First Team, FW, FN) Kevin Long, C (All-Rookie, FW, WA)

Bruce Matthews, G (First Team, FW, FN) 1999 Eddie George, RB (First Team, FW)

Jevon Kearse, DE (First Team, FW, FN, All-Rookie, FW, WA) Bruce Matthews, G (First Team, FW, FN) John Thornton, DT (All-Rookie, FW, WA) 2000 Blaine Bishop, S (First Team, FN)

Eddie George, RB (First Team, FN, FW) Brad Hopkins, T (First Team, FW) Derrick Mason, KR (First Team, FN, FW), PR (First Team, FW) Bruce Matthews, G (First Team, FN, FW) Samari Rolle, CB (First Team, FW, FN)

2002 Jeff Fisher (Coach of the Year, FD) Steve McNair, QB (First Team, SI) (3rd in MVP voting, AP) Carlos Hall, DE (All-Rookie, FW, WA) Keith Bulluck, LB (First Team, FW, FD) (Second Team All-Pro, AP) Lance Schulters, S (First Team, FW)

Kevin Carter, DE (Second Team, FD) 2003 Keith Bulluck, LB (First Team, FW) Craig Hentrich, P (First Team, FW) 2004 Jacob Bell, G (All-Rookie, FW, WA)

2005 Pacman Jones, CB/PR/KR (All-Rookie, CP, FW, WA)

2006 Vince Young, QB (All-Rookie, PF, WA) 2007 Kevin Mawae, C (First Team, PK)

2008 Cortland Finnegan, CB (First Team, WA) Chris Johnson, RB (First Team, WA, All-Rookie, FW, WA, SN) Kevin Mawae, C (First Team, WA)

2009 Chris Johnson, RB (First Team, WA)

2010 Marc Mariani, PR/KR (All-Rookie, FW, WA, SN) 2013 Jurrell Casev. DT (First Team. WA)

2016 DeMarco Murray, RB (First Team, WA) 2017 Kevin Byard, S (First Team, WA) Brett Kern, P (First Team, WA) 2018 Derrick Henry, RB (First Team, WA) Brett Kern, P (First Team, WA)

Taylor Lewan, T (First Team, WA) 2019 Derrick Henry, RB (First Team, WA) Brett Kern, P (First Team, WA)



Punter Brett Kern was named first team Associated Press All-Pro and was selected to his third consecutive Pro Bowl in 2019.

| (Numb | er of individual Pro Bowls selected in | | Miller Farr, CB (3) | | William Fuller, DE (1) |
|---------|---|-------|---|------|---|
| parenti | hesis) | | Glen Ray Hines, T (2) | | Haywood Jeffires, WR (1) |
| | | | Ken Houston, S (2) | | Bruce Matthews, C (4) |
| AFL A | ALL-STARS | | Jerry LeVias, WR (1) | | Warren Moon, QB (4) |
| 1961 | Tony Banfield, CB (1) | | Zeke Moore, CB (1) | | Mike Munchak, G (7) |
| | George Blanda, QB (1) | | Alvin Reed, TE (2) | | Al Smith, MLB (1) |
| | Billy Cannon, HB (1) | | George Webster, LB (3) | 1992 | Ray Childress, DT (4) |
| | Don Floyd, DE (1) | | | | Curtis Duncan, WR (1) |
| | Charlie Hennigan, E (1) | AFC F | PRO BOWL | | Ernest Givins, WR (2) |
| | Ed Husmann, DT (1) | 1970 | Ken Houston, S (3) | | Haywood Jeffires, WR (2) |
| | Al Jamison, T (1) | | Zeke Moore, CB (2) | | Bruce Matthews, C (5) |
| | Mark Johnston, S (1) | 1971 | Elvin Bethea, DE (2) | | Warren Moon, QB (5) |
| | Bob McLeod, E (1) | | Ken Houston, S (4) | | Mike Munchak, G (8) |
| | Dennit Morris, LB (1) | 1972 | Elvin Bethea, DE (3) | | Al Smith, MLB (2) |
| | Bob Schmidt, C (1) | | Ken Houston, S (5) | | Lorenzo White, RB (1) |
| | Charley Tolar, FB (1) | 1973 | Elvin Bethea, DE (4) | 1993 | Ray Childress, DT (5) |
| 1962 | Tony Banfield, CB (2) | 1974 | Elvin Bethea, DE (5) | | Haywood Jeffires, WR (3) |
| | George Blanda, QB (2) | 1975 | Elvin Bethea, DE (6) | | Sean Jones, DE (1) |
| | Willard Dewveall, E (1) | | Ken Burrough, WR (1) | | Bruce Matthews, C (6) |
| | Don Floyd, DE (2) | | Curley Culp, DT (1) | | Greg Montgomery, P (1) |
| | Fred Glick, S (1) | | Billy Johnson, KR (1) | | Warren Moon, QB (6) |
| | Charlie Hennigan, E (2) | | Dan Pastorini, QB (1) | | Mike Munchak, G (9) |
| | Ed Husmann, DT (2) | 1976 | Robert Brazile, OLB (1) | 4004 | Webster Slaughter, WR (2,1) |
| | Al Jamison, T (2) | | Curley Culp, DT (2) | 1994 | Bruce Matthews, C (7) |
| | Rich Michael, T (1) | 1977 | Robert Brazile, OLB (2) | 1995 | Blaine Bishop, S (1) |
| | Jim Norton, S (1) | | Ken Burrough, WR (2) | | Darryll Lewis, CB (1) |
| | Bob Schmidt, C (2) | | Curley Culp, DT (3) | | Bruce Matthews, C (8) Mark Stepnoski, C (4, 1) |
| | Bob Talamini, G (1) | | Billy Johnson, KR (2) | 1996 | Blaine Bishop, S (2) |
| | Charley Tolar, FB (2) | 1978 | Elvin Bethea, DE (7) | 1990 | Bruce Matthews, G (9) |
| 1963 | Tony Banfield, CB (3) | | Robert Brazile, OLB (3) | | John Henry Mills, ST (1) |
| | George Blanda, QB (3) | | Earl Campbell, RB (1) | | Mark Stepnoski, C (5, 2) |
| | Fred Glick, S (2) | 4070 | Curley Culp, DT (4) | 1997 | Blaine Bishop, S (3) |
| | Charlie Hennigan, E (3) Ed Husmann, DT (3) | 1979 | Elvin Bethea, DE (8) Robert Brazile, OLB (4) | | Eddie George, RB (1) |
| | Rich Michael, T (2) | | Earl Campbell, RB (2) | | Bruce Matthews, G (10) |
| | Jim Norton, S (2) | | Toni Fritsch, K (1) | 1998 | Eddie George, RB (2) |
| | Bob Schmidt, C (3) | | Leon Gray, T (1) | | Craig Hentrich, P (1) |
| | Bob Talamini, G (2) | | Mike Reinfeldt, S (1) | | Bruce Matthews, G (11) |
| 1964 | Sid Blanks, RB (1) | 1980 | Robert Brazile, OLB (5) | | Frank Wycheck, TE (1) |
| | Don Floyd, DE (3) | | Dave Casper, TE (1) | 1999 | Eddie George, RB (3) |
| | Fred Glick, S (3) | | Earl Campbell. RB (3) | | Jevon Kearse, DE (1) |
| | Charlie Hennigan, E (4) | | Greg Stemrick, CB (1) | | Frank Wycheck, TE (2) |
| | Pete Jaquess, CB (1) | 1981 | Robert Brazile, OLB (6) | | Bruce Matthews, G (12) |
| | Bob Talamini, G (3) | | Earl Campbell, RB (4) | 2000 | Blaine Bishop, S (4) |
| 1965 | Ode Burrell, RB (2) | | Leon Gray, T (2) | | Eddie George, RB (4) |
| | Willie Frazier, TE (1) | | Carl Roaches, KR (1) | | Brad Hopkins, T (1) |
| | Charlie Hennigan, E (5) | 1982 | Robert Brazile, OLB (7) | | Jevon Kearse, DE (2) |
| | Bob Talamini, G (4) | 1983 | Earl Campbell, RB (5) | | Derrick Mason, KR (1) |
| 1966 | Charles Frazier, E (1) | 1984 | Mike Munchak, G (1) | | Bruce Matthews, G (13) |
| | W.K. Hicks, CB (1) | 1985 | Mike Munchak, G (2) | | Steve McNair, QB (1) |
| 40.5- | Bob Talamini, G (5) | 1987 | Keith Bostic, S (1) | | Samari Rolle, CB (1) Frank Wycheck, TE (3) |
| 1967 | Woody Campbell, RB (1) | | Mike Munchak, G (3) | 2001 | Bruce Matthews, G (14) |
| | Miller Farr, CB (1) | 4000 | Mike Rozier, RB (1) | 2001 | Jevon Kearse, DE (3) |
| | Hoyle Granger, RB (1) | 1988 | Keith Bostic, S (2) | 2002 | Kevin Carter, DE (2, 1) |
| | Pat Holmes, DE (1) | | Ray Childress, DE (1) | 2003 | Steve McNair, QB (2) |
| | Jim Norton, S (3) | | John Grimsley, ILB (1) | 2000 | Keith Bulluck, LB (1) |
| | Walter Suggs, T (1) Bob Talamini, G (6) | | Drew Hill, WR (1) Bruce Matthews, G (1) | | Brad Hopkins, OT (2) |
| | George Webster, LB (1) | | Warren Moon, QB (1) | | Craig Hentrich, P (2) |
| 1968 | Sonny Bishop, G (1) | | Mike Munchak, G (4) | | Derrick Mason, WR (2) |
| 1300 | Garland Boyette, MLB (1) | | Mike Rozier, RB (2) | 2005 | Steve McNair, QB (3) |
| | Miller Farr, CB (2) | 1989 | Bruce Matthews, G (2) | | Kyle Vanden Bosch, DE (1) |
| | Hoyle Granger, RB (2) | 1000 | Warren Moon, QB (2) | 2006 | Vince Young, QB (1) |
| | Glen Ray Hines, T (1) | | Mike Munchak, G (5) | 2007 | Rob Bironas, K (1) |
| | Pat Holmes, DE (2) | 1990 | Ray Childress, DT (2) | | Albert Haynesworth, DT (1) |
| | Bobby Maples, C (1) | | Ernest Givins, WR (1) | | Kyle Vanden Bosch, DE (2) |
| | Alvin Reed, TE (1) | | Drew Hill, WR (2) | 2008 | Cortland Finnegan, CB (1) |
| | Walter Suggs, T (2) | | Bruce Matthews, G (3) | | Albert Haynesworth, DT (2) |
| | George Webster, LB (2) | | Warren Moon, QB (3) | | Kevin Mawae, C (7, 1) |
| 1969 | Jim Beirne, WR (1) | | Mike Munchak, G (6) | | Chris Hope, S (1) |
| | Elvin Bethea, DE (1) | 1991 | Ray Childress, DT (3) | | Chris Johnson, RB (1) |
| | Garland Boyette, MLB (2) | | Cris Dishman, CB (1) | | Michael Roos, OT (1) |
| | | | | | |

| | Kerry Collins, QB (2, 1) Michael Griffin, S (1) | | DEFENSIVE PLAYER OF YEAR | 2015 2016 | Craig Stevens Jason McCourty |
|------|--|------|---------------------------------------|--------------|--|
| 2000 | | 1975 | Curley Culp, DT (NEA) | | , |
| 2009 | Chris Johnson, RB (2) | 1979 | Jesse Baker, DT (FW) | 2017 | Karl Klug |
| | Kevin Mawae, C (8, 2) | | | 2018 | Jack Conklin |
| | Kyle Vanden Bosch, DE (3) | NFL | ROOKIE OF YEAR | 2019 | Jonnu Smith |
| | Vince Young, QB (2) | 1978 | Earl Campbell, RB (AP) | | |
| 2010 | Jason Babin, DE (1) | 1979 | Jesse Baker, DT (FW) | TITAN | S MAN OF THE YEAR |
| | Michael Griffin, S (2) | 1996 | Eddie George, RB (SN, FW, SI) | (nomine | e from each NFL team for Walter Payton |
| | Chris Johnson, RB (3) | 2006 | Vince Young, QB (SI, DP) | NFL Mai | n of the Year) |
| | Marc Mariani, KR/PR (1) | | vince realig, QD (Ci, Dr) | 1996 | Marcus Robertson |
| 2013 | Alterraun Verner, CB (1) | NEL | OFFENSIVE ROOKIE OF YEAR | 1997 | Al Del Greco |
| 2015 | Jurrell Casey, DT (1) | | | 1998 | Al Del Greco |
| | Delanie Walker, TE (1) | 1978 | Earl Campbell, RB (FW) | 1999 | Chris Sanders |
| 2016 | DT Jurrell Casey (2) | 1996 | Eddie George, RB (AP, FW, FD, CP) | 2000 | Kenny Holmes |
| | T Taylor Lewan (1) | 2006 | Vince Young, QB (AP, PF, WA) | 2001 | Jason Fisk |
| | RB DeMarco Murray (3, 1) | | | 2002 | Kevin Carter |
| | OLB Brian Orakpo (4, 1) | NFL | DEFENSIVE ROOKIE OF YEAR | 2003 | Kevin Carter |
| | TE Delanie Walker (2) | 1975 | Robert Brazile, LB (AP) | 2004 | Kevin Carter |
| 2017 | S Kevin Byard (1) | 1979 | Jesse Baker, DT (FW) | 2005 | Steve McNair |
| | DT Jurrell Casey (3) | 1999 | Jevon Kearse, DE (AP, FN, FW, CP, FD) | 2006 | Keith Bulluck |
| | P Brett Kern (1) | | | 2007 | Keith Bulluck |
| | T Taylor Lewan (2) | AFC | PLAYER OF YEAR | 2008 | David Thornton |
| | ST Brynden Trawick (1) | 1978 | Earl Campbell, RB (SN, NY) | 2009 | Kyle Vanden Bosch |
| | TE Delanie Walker (3) | 2000 | Eddie George, RB (FN) | 2010 | Cortland Finnegan |
| 2018 | DT Jurrell Casey (4) | | _aa.e | 2011 | Cortland Finnegan |
| | P Brett Kern (2) | AEC | OFFENSIVE PLAYER OF YEAR | 2012 | Jared Cook |
| | T Taylor Lewan (3) | 1978 | | 2013 | Delanie Walker |
| 2019 | DT Jurrell Casey (5) | 1978 | Earl Campbell, RB (UPI, KC) | 2013 | Jason McCourty |
| | RB Derrick Henry (1) | 1990 | Warren Moon, QB (UPI) | 2015 | Delanie Walker |
| | P Brett Kern (3) | | | 2015 | Jurrell Casey |
| | QB Ryan Tannehill (1) | _ | DEFENSIVE PLAYER OF YEAR | 2017 | Wesley Woodyard |
| | <u> </u> | 1975 | Robert Brazile, LB (SN) | 2017 | Jurrell Casey |
| 4550 | CIATED PRESS NFL MVP | 1979 | Jesse Baker, DT (FW) | 2018 | Ben Jones |
| | | | Mike Reinfeldt, S (KC) | 2019 | |
| 1979 | Earl Campbell, RB | | | 2020 | Kevin Byard |
| 2003 | Steve McNair, QB | DIFT | PEPSI ROOKIE OF YEAR | | |

ASSOCIATED PRESS COMEBACK PLAYER OF THE YEAR

2019 Ryan Tannehill, QB

BERT BELL TROPHY

(NFL Most Valuable Player presented by Philadelphia Maxwell Club) 1979 Earl Campbell, RB

BERT BELL ROOKIE OF YEAR

(NFL Rookie Most Valuable Player presented by Philadelphia Maxwell Club)

1996 Eddie George, RB

AFL PLAYER OF YEAR

1961 George Blanda, QB (UPI, SN) 1967 George Blanda, QB (SN)

AFL DEFENSIVE ROOKIE OF YEAR

George Webster, LB (SN) 1967

NFL PLAYER OF THE YEAR

1978 Earl Campbell, RB (NEA, WA, FD, NY) 1979 Earl Campbell, RB (NEA,WA) 1980 Earl Campbell, RB (NEA, NY, CP) 2003 Steve McNair, QB (DZ)

NFL OFFENSIVE PLAYER OF YEAR

1978 Earl Campbell, RB (AP) Earl Campbell, RB (AP, FW) 1979 1980 Earl Campbell, RB (AP) 1990 Warren Moon, QB (AP) 2009 Chris Johnson, RB (AP)

DIET PEPSI ROOKIE OF YEAR

2006 Vince Young, QB

ED BLOCK COURAGE AWARD

(nominee from each NFL team for courage in battling injuries) 1984 Bob Hamm

1985 Pat Howell 1986 Dean Steinkuhler 1987 Kent Hill 1988 Alonzo Highsmith 1989 Doug Smith Mike Munchak 1990 1991 Bubba McDowell 1992 Warren Moon 1993 Curtis Duncan 1994 Marcus Robertson 1995 Barron Wortham 1996 Blaine Bishop 1997 **Bruce Matthews** 1998 Steve Jackson 1999 Steve McNair 2000 Kenny Holmes Kevin Dyson 2001 2002 Eddie George Kevin Carter 2003 2004 Keith Bulluck 2005 Tank Williams 2006 **Brandon Jones** 2007 **David Thornton** 2008 Chris Hope 2009 Kevin Mawae 2010 Will Witherspoon 2011 Derrick Morgan 2012 Kenny Britt

David Stewart

Michael Griffin

2013

2014

NFL PLAYER OF WEEK Larry Moriarty, RB, Week 11 1984 (AFC Offensive) 1985 Steve Brown, CB, Week 1 (AFC Defensive) Bo Eason, S, Week 12 (AFC Defensive) 1987 Eugene Seale, LB, Week 4 (AFC Defensive) 1988 Ray Childress, DT, Week 1 (AFC Defensive) Allen Pinkett, RB, Week 4 (AFC Offensive) Drew Hill, WR, Week 9 (AFC Offensive) 1989 Warren Moon, QB, Week 6 (AFC Offensive) 1990 Warren Moon, QB, Week 6 (AFC Offensive) Johnny Meads, LB, Week 7 (AFC Defensive) Warren Moon, QB, Week 11 (AFC Offensive) Lorenzo White, RB, Week 12 (AFC Offensive) Warren Moon, QB, Week 15 (AFC Offensive) Cody Carlson, QB, Week 17 (AFC Offensive) 1991 Lamar Lathon, LB, Week 2

(AFC Defensive)

Ernest Givins, WR, Week 6

(AFC Ofensive) Haywood Jeffires, WR, Week 7

(AFC Offensive) Warren Moon, QB, Week 12

(AFC Offensive)

| | | | REE THIE HOROKS | | |
|------|--|------|---|-------|---|
| | Ray Childress, DT, Week 15 | ı | (AFC Special Teams) | ı | (AFC Special Teams) |
| | (AFC Defensive) | | Eddie Robinson, LB, Week 14 | 2011 | Marc Mariani, KR/PR, Week 10 |
| | William Fuller, DE, Week 16 | | (AFC Defensive) | | (AFC Special Teams) |
| | (AFC Defensive) | | Eddie George, RB, Week 16 | | Chris Johnson, RB, Week 12 |
| 1992 | Cody Carlson, QB, Week 13 | | (AFC Offensive) | | (AFC Offensive) |
| | (AFC Offensive) | 2001 | Joe Nedney, K, Week 5 | | Colin McCarthy, LB, Week 13 |
| | Lorenzo White, RB, Week 16 | | (AFC Special Teams) | | (AFC Defensive) |
| | (AFC Offensive) | | Joe Nedney, K, Week 6 | 2012 | Darius Reynaud, KR/PR, Week 3 |
| | Ray Childress, DT, Week 17 | | (AFC Special Teams) | | (AFC Special Teams) |
| | (AFC Defensive) | | Steve McNair, QB, Week 8 | | Chris Johnson, RB, Week 7 |
| 1993 | Marcus Robertson, S, Week 2 | | (AFC Offensive) | | (AFC Offensive) |
| | (AFC Defensive) | | Derrick Mason, WR, Week 10 | | Darius Reynaud, KR/PR, Week 17 |
| | Greg Montgomery, P, Week 7 | | (AFC Special Teams) | | (AFC Special Teams) |
| | (AFC Special Teams) | | Steve McNair, QB, Week 12 | 2013 | Alterraun Verner, CB, Week 4 |
| | Warren Moon, QB, Week 8 | 0000 | (AFC Offensive) | 0044 | (AFC Defensive) |
| | (AFC Offensive) | 2002 | Carlos Hall, DE, Week 1 | 2014 | Jurrell Casey, DT, Week 6 |
| | Gary Brown, RB, Week 11 | | (AFC Defensive) | 2015 | (AFC Defensive) Marcus Mariota, QB, Week 1, 9 |
| | (AFC Offensive) Marcus Robertson, S, Week 12 | | Steve McNair, QB, Week 9 (AFC Offensive) | 2015 | (AFC Offensive) |
| | (AFC Defensive) | | Frank Wycheck, TE, Divisional | 2016 | Marcus Mariota, QB, Week 10 |
| | William Fuller, DE, Week 13 | | (NFL Offensive) | 2010 | (AFC Offensive) |
| | (AFC Defensive) | 2003 | Craig Hentrich, P. Week 1 | | Ryan Succop, K, Week 15 |
| | Steve Jackson, CB, Week 14 | | (AFC Special Teams) | | (AFC Special Teams) |
| | (AFC Defensive) | | Rocky Boiman, LB, Week 4 | 2017 | Ryan Succop, K, Week 6 |
| | Gary Brown, RB, Week 16 | | (AFC Defensive) | | (AFC Special Teams) |
| | (AFC Offensive) | | Jevon Kearse, DE, Week 7 | | Kevin Byard, S, Week 7, 17 |
| | Blaine Bishop, S, Week 17 | | (AFC Defensive) | | (AFC Defensive) |
| | (AFC Defensive) | | Justin McCareins, WR, Week 12 | 2018 | Dane Cruikshank, S, Week 2 |
| | Ray Childress, DT, Week 18 | | (AFC Special Teams) | | (AFC Special Teams) |
| | (AFC Defensive) | | Craig Hentrich, P, Week 16 | | Marcus Mariota, QB, Week 4 |
| 1995 | Chris Chandler, QB, Week 4 | | (AFC Special Teams) | | (AFC Offensive) |
| | (AFC Offensive) | | Gary Anderson, K, Week 17 | | Wesley Woodyard, LB, Week 10 |
| | John Henry Mills, LB, Week 4 | | (AFC Special Teams) | | (AFC Defensive) |
| | (AFC Special Teams) Cris Dishman, CB, Week 9 | | Gary Anderson, K, Wild Card | | Derrick Henry, RB, Week 14 (AFC Offensive) |
| | (AFC Defensive) | 2004 | (AFC Special Teams) Chris Brown, RB, Week 5 | 2019 | Cameron Wake, OLB, Week 1 |
| 1996 | Eddie George, RB, Week 2 | 2004 | (AFC Offensive) | 2013 | (AFC Defensive) |
| 1000 | (AFC Offensive) | 2005 | Pacman Jones, CB, Week 14 | | Ryan Tannehill, QB, Week 14 |
| | Mel Gray, KR, Week 6 | | (AFC Special Teams) | | (AFC Offensive) |
| | (AFC Defensive) | 2006 | Vince Young, QB, Week 16 | | Derrick Henry, RB, Week 17 |
| 1997 | Eddie George, RB, Week 1 | | (AFC Offensive) | | (AFC Offensive) |
| | (AFC Offensive) | | Casey Cramer, TE, Week 6 | 2020 | Stephen Gostkowski, K, Week 3 |
| | M. Robertson, FS, Week 14 | | (AFC Special Teams) | | (AFC Special Teams) |
| | (AFC Defensive) | | Rob Bironas, K, Week 13 | | Derrick Henry, RB, Week 6 |
| 1998 | Blaine Bishop, SS, Week 6 | | (AFC Special Teams) | | (AFC Offensive) |
| | (AFC Defensive) | 2007 | Chris Brown, RB, Week 1 | | Jeffery Simmons, DT, Week 9 |
| | Mike Archie, RB, Week 7 | | (AFC Offensive) | | (AFC Defensive) |
| | (AFC Special Teams) | | Keith Bulluck, LB, Week 3 | | |
| | Eddie George, RB, Week 10 (AFC Offensive) | | (AFC Defensive) Kyle Vanden Bosch, DE, Week 16 | | OM ALL-HEART |
| | Craig Hentrich, P, Week 10 | | (AFC Defensive) | PLAYE | ER OF WEEK |
| | (AFC Special Teams) | | Rob Bironas, K, Week 7 | 2000 | Eddie George, RB, Week 6 |
| 1999 | Al Del Greco, K, Divisional | | (AFC Special Teams) | | Bruce Matthews, G, Week 7 |
| | (AFC Special Teams) | | Rob Bironas, K, Week 17 | | |
| | Steve McNair, QB, Week 8, 16, | | (AFC Special Teams) | | LAYER OF MONTH |
| | AFC Champ. | 2008 | Cortland Finnegan, Week 1 | 1988 | Drew Hill, WR, September |
| | (AFC Offensive) | | (AFC Defensive) | | (AFC Offensive) |
| | Derrick Mason, WR/KR, | | Keith Bulluck, LB, Week 2 | 1990 | Warren Moon, QB, November |
| | Week 12, AFC Champ. | | (AFC Special Teams) | 4004 | (AFC Offensive) |
| | (AFC Special Teams) | | Craig Hentrich, P, Week 10 | 1991 | Cris Dishman, CB, October (AFC Defensive) |
| | Eddie Robinson, LB, Week 14 | | (AFC Special Teams) | 1992 | Lorenzo White, RB, December |
| | (AFC Defensive) | | Chris Hope, S, Week 8 | 1332 | (AFC Offensive) |
| | Kevin Dyson, Frank Wycheck, | 2000 | (AFC Defensive) | 1993 | Gary Brown, RB, November |
| | Wild Card (AFC Special Teams) | 2009 | Chris Johnson, RB, Week 8 (AFC Offensive) | 1000 | (AFC Offensive) |
| 2000 | Derrick Mason, KR/PR, Week 4 | | Vince Young, QB, Week 12 | | Al Del Greco, K, November |
| _000 | (AFC Special Teams) | | (AFC Offensive) | | (AFC Special Teams) |
| | Randall Godfrey, LB, Week 8, 17 | | Keith Bulluck, LB, Week 14 | | Cris Dishman, CB, December |
| | (AFC Defensive) | | (AFC Defensive) | | (AFC Defensive) |
| | Samari Rolle, CB, Week 9 | 2010 | Chris Johnson, RB, Week 5 | 1996 | Al Del Greco, K, October |
| | (AFC Defensive) | | (AFC Offensive) | | (AFC Special Teams) |
| | Al Del Greco, K, Week 14 | | Marc Mariani, KR/PR, Week 11 | 1998 | Craig Hentrich, P, November |
| | | • | | • | |

| | (AFC Special Teams) |
|-------|-----------------------------------|
| 1999 | Jevon Kearse, DE, December |
| | (AFC Defensive) |
| 2000 | Derrick Mason, KR/PR, October |
| | (AFC Special Teams) |
| 2002 | Steve McNair, QB, December |
| | (AFC Offensive) |
| 2003 | Steve McNair, QB, October |
| | (AFC Offensive) |
| 2007 | Rob Bironas, K, October |
| | (AFC Special Teams) |
| 2008 | Albert Haynesworth, DT, September |
| | (AFC Defensive) |
| 2009 | Chris Johnson, RB, November |
| | (AFC Offensive) |
| 2010 | Michael Griffin, S, October |
| | (AFC Defensive) |
| 2012 | Darius Reynaud, KR/PR, September |
| | (AFC Special Teams) |
| 2016 | Marcus Mariota, QB, November |
| | (AFC Offensive) |
| 2017 | Ryan Succop, K, September |
| | (AFC Special Teams) |
| 2018 | Derrick Henry, RB, December |
| | (AFC Offensive) |
| 2019 | Ryan Tannehill, QB, December |
| 0000 | (AFC Offensive) |
| 2020 | Stephen Gostkowski, K, September |
| | (AFC Special Teams) |
| | Derrick Henry, RB, October |
| | (AFC Offensive) |
| FEDEV | AID DI AVED OF WEEK |
| FEDEX | AIR PLAYER OF WEEK |

FEDEX AIR PLAYER OF WEEK

| | , |
|------|-----------------------------|
| 2003 | Steve McNair, QB, Week 6 |
| 2004 | Billy Volek, QB, Week 14 |
| 2015 | Marcus Mariota, QB, Week 9 |
| 2016 | Marcus Mariota, QB, Week 10 |
| 2019 | Ryan Tannehill, QB, Week 14 |
| 2020 | Ryan Tannehill, QB, Week 6 |
| | |

FEDEX GROUND PLAYER OF WEEK

| 2004 | Chris Brown, RB, Week 5 |
|------|-----------------------------|
| 2007 | Chris Brown, RB, Week 1 |
| 2009 | Chris Johnson, RB, Week 8 |
| | Chris Johnson, RB, Week 12 |
| 2012 | Chris Johnson, RB, Week 7 |
| 2013 | Chris Johnson, RB, Week 9 |
| 2016 | DeMarco Murray, RB, Week 10 |
| 2018 | Derrick Henry, RB, Week 14 |
| | Derrick Henry, RB, Week 15 |
| 2019 | Derrick Henry, RB, Week 10 |
| | Derrick Henry, RB, Week 12 |
| | Derrick Henry, RB, Week 13 |
| | Derrick Henry, RB, Week 14 |
| | Derrick Henry, RB, Week 17 |
| 2020 | Derrick Henry, RB, Week 6 |
| | Derrick Henry, RB, Week 11 |
| | Derrick Henry, RB, Week 12 |
| | |

FEDEX GROUND PLAYER OF YEAR

| 2009 | Chris Johnson, RB |
|------|---------------------|
| 2003 | Cilis Joilison, IXD |
| 2019 | Derrick Henry, RB |

NFL ROOKIE OF MONTH

| 1996 | Eddie George, RB, Sept. |
|------|-------------------------------------|
| 1999 | Jevon Kearse, DE, Sept., Nov., Dec. |
| 2008 | Chris Johnson, RB, Sept. |
| 2015 | Marcus Mariota, QB, Sept. |
| 2019 | A.J. Brown, WR, Dec. |
| | |

PEPSI NFL ROOKIE OF THE WEEK

| 2006 | Vince Young, QB, Week 12 |
|------|-----------------------------|
| | Vince Young, QB, Week 13 |
| | Vince Young, QB, Week 14 |
| | Vince Young, QB, Week 16 |
| 2008 | Chris Johnson, RB, Week 7 |
| | Chris Johnson, RB, Week 9 |
| 2011 | Colin McCarthy, LB, Week 13 |
| 2015 | Marcus Mariota, QB, Week 1 |
| 2019 | A.J. Brown, WR, Week 12 |

AFC OFFENSIVE ROOKIE OF YEAR

| 1996 | Eddie George, RB (PF, FD, CP) |
|------|-------------------------------|
| 2006 | Vince Young, QB (AP, PF, WA) |

AFC DEFENSIVE ROOKIE OF YEAR

| 1999 | Jevon Kearse, DE (AP, PFW, FN, |
|------|--------------------------------|
| | CPFW) |

AFL ALL-ROOKIE

1967 George Webster, LB

Guy Murdock, C

NFL ALL-ROOKIE

1972

| | Ouy Maraoon, o |
|------|------------------------|
| 1973 | Gregg Bingham, LB |
| | John Matuszak, DT |
| 1975 | Robert Brazile, LB |
| 1977 | Rob Carpenter, RB |
| 1911 | |
| | Bill Currier, DB |
| | George Reihner, G |
| 1978 | Earl Campbell, RB |
| 1979 | Jesse Baker, DT |
| | Vernon Perry, S |
| 1980 | Carl Roaches, KR |
| 1983 | Steve Brown, CB |
| | Bruce Matthews, T |
| | Harvey Salem, T |
| | Brian Sochia, DT |
| 1984 | Warren Moon, QB |
| 1304 | Dean Steinkuhler, T |
| 4005 | • |
| 1985 | Ray Childress, DT |
| 1986 | Ernest Givins, WR |
| 1989 | Bubba McDowell, S |
| 1991 | John Flannery, C |
| 1992 | Eddie Robinson, LB |
| 1993 | Brad Hopkins, T |
| 1995 | Chris Sanders, WR |
| .000 | Gary Walker, DT |
| 1996 | Eddie George, RB |
| 1997 | Kenny Holmes, DE |
| 1998 | |
| 1996 | Kevin Long, C |
| 1999 | Jevon Kearse, DE |
| | John Thornton, DT |
| 2002 | Carlos Hall, DE |
| 2004 | Jacob Bell, G |
| 2005 | Pacman Jones, CB/PR/KR |
| 2006 | Vince Young, QB |
| 2008 | Chris Johnson, RB |
| 2010 | Marc Mariani, PR/KR |
| 2014 | Taylor Lewan, T |
| 2016 | Jack Conklin, T |
| 2019 | A.J. Brown, WR |
| 2013 | A.J. DIOWII, WK |

PRO BOWL PLAYER OF GAME

| 1976 | Billy Johnson, PK |
|------|------------------------------------|
| 2017 | Delanie Walker, TE (Offensive MVP) |

NFL 75th ANNIVERSARY TEAM

Ken Houston, S Billy Johnson, PR

AFL ALL-TIME TEAM

George Blanda, K (First Team) Miller Farr, CB (Second Team) Charlie Hennigan, WR (Second Team) Bob Talamini, G (Second Team) George Webster, LB (First Team)

NFL ALL-DECADE TEAM

| Earl Campbell, RB (Second Team) |
|---------------------------------|
| Ken Houston, S (First Team) |
| Billy Johnson, KR (Second Team) |
| Billy Johnson, PR (First Team) |
| Mike Munchak, G (Second Team) |
| Mel Gray, PR & KR (Second Team) |
| Bruce Matthews, G (First Team) |
| Mark Stepnoski, C (Second Team) |
| Kevin Mawae, C (First Team) |
| |

1970s Robert Brazile, LB (Second Team)

PRO FOOTBALL HALL OF FAME ALL-TIME TEAM

Bruce Matthews, G George Blanda, K

NFL ALUMNI

| 1999 | Jevon Kearse, DE |
|------|---------------------------------|
| | (Pass Rusher of the Year) |
| 2000 | Bruce Matthews, G |
| | (Offensive Lineman of the Year) |

TEAM CAPTAINS (SINCE 2007)

| Vince Young, QB (offense) |
|-----------------------------------|
| Kevin Mawae, C (offense) |
| Keith Bulluck, LB (defense) |
| Kyle Vanden Bosch, DE (defense) |
| Craig Hentrich, P (special teams) |
| Vince Young, QB (offense) |
| Kevin Mawae, C (offense) |
| Keith Bulluck, LB (defense) |
| Kyle Vanden Bosch, DE (defense) |
| Craig Hentrich, P (special teams) |
| Kerry Collins, QB (offense) |
| Kyle Vanden Bosch, DE (defense) |
| Craig Hentrich, P (special teams) |
| |

| Graig Frontifich, F. (opoolar toarrio) |
|--|
| Donnie Nickey, S (special teams) |
| Vince Young, QB (offense) |
| Ahmard Hall, FB (offense) |
| Stephen Tulloch, LB (defense) |
| Donnie Nickey, S (special teams) |
| Matt Hasselbeck, QB (offense) |
| |

| | Cortland Finnegan, CB (defense |
|------|--------------------------------|
| | Tim Shaw, LB (special teams) |
| 2012 | Jake Locker, QB (offense) |
| | Steve Hutchinson, G (offense) |
| | Inner McCounty, CD (defense) |

| | otoro materimoen, o (enemee) |
|------|------------------------------|
| | Jason McCourty, CB (defense) |
| | Colin McCarthy, LB (defense) |
| | Tim Shaw, LB (special teams) |
| 2013 | Jake Locker, QB (offense) |
| | Michael Roos, T (offense) |

| | Michael Roos, T (offense) | | |
|------|------------------------------------|--|--|
| | Nate Washington, WR (offense) | | |
| | Jason McCourty, CB (defense) | | |
| | Bernard Pollard, S (defense) | | |
| | Patrick Bailey, LB (special teams) | | |
| 2044 | laka Laskan OD (affansa) | | |

| r atrioit Bailey, LB (openial team | |
|------------------------------------|--|
| Jake Locker, QB (offense) | |
| Nate Washington, WR (offense) | |
| Jurrell Casey, DT (defense) | |
| Wesley Woodyard, LB (defense | |
| | |

George Wilson, S (special teams) 2015 Taylor Lewan, T (offense) Delanie Walker, TE (offense)

Jurrell Casey, DT (defense)
Marcus Mariota, QB (offense)
Dexter McCluster, RB (offense)
Jason McCourty, CB (defense)
Brian Orakpo, OLB (defense)
Wesley Woodyard, LB (special teams)

TEAM CAPTAINS CONT.

2016

Marcus Mariota, QB (offense) Delanie Walker, TE (offense) Jurrell Casey, DT (defense) Brian Orakpo, OLB (defense) Daimion Stafford, S (special teams) Wesley Woodyard, LB (special teams) 2017 Marcus Mariota, QB (offense)
Delanie Walker, TE (offense)
Jurrell Casey, DT (defense)
Brian Orakpo, OLB (defense)
Tim Shaw, Alumni (special teams)
Wesley Woodyard, LB (special teams)

2018 Ben Jones, C (offense)
Marcus Mariota. QB (offense)

Delanie Walker, TE (offense) Jurrell Casey, DT (defense) Wesley Woodyard, LB (defense) Daren Bates, LB (special teams)

2019 Ben Jones, C (offense)

Marcus Mariota, QB (offense) Kevin Byard, S (defense) Jurrell Casey, DT (defense) Wesley Woodyard, LB (special teams)

Ryan Tannehill, QB (offense) Derrick Henry, RB (offense) Kevin Byard, S (defense) DaQuan Jones, DL (defense) Brett Kern, P (special teams)

2020

TITANS/OILERS HALL OF FAME

In recognition of the 40th season of the Houston Oilers/Tennessee Titans organization in 1999, the team's late owner K.S. "Bud" Adams, Jr. created an official team Hall of Fame, featuring players and staff from the past, while creating a special place for Titans stars of the future to be recognized. To date, 14 individuals have been named to the franchise's Hall of Fame:

| NAME | POSITION | YEARS WITH FRANCHISE | INDUCTED |
|-----------------------|--------------------|----------------------|---------------|
| K.S. "Bud" Adams, Jr. | Team Owner/Founder | 1959-2013 | Sept. 7, 2008 |
| Elvin Bethea | Defensive End | 1968-83 | Dec. 9, 1999 |
| George Blanda | Quarterback/Kicker | 1960-66 | Dec. 9, 1999 |
| Robert Brazile | Linebacker | 1975-84 | Oct. 14, 2018 |
| Earl Campbell | Running Back | 1978-84 | Dec. 9, 1999 |
| Eddie George | Running Back | 1996-2003 | Oct. 27, 2008 |
| Mike Holovak | General Manager | 1981-99 | Dec. 9, 1999 |
| Ken Houston | Safety | 1967-72 | Dec. 9, 1999 |
| Bruce Matthews | Offensive Lineman | 1983-2002 | Dec. 8, 2002 |
| Steve McNair | Quarterback | 1995-2005 | Oct. 27, 2008 |
| Warren Moon | Quarterback | 1984-93 | Oct. 1, 2006 |
| Mike Munchak | Guard | 1982-93 | Dec. 9, 1999 |
| Jim Norton | Safety/Punter | 1960-68 | Dec. 9, 1999 |
| Frank Wycheck | Tight End | 1995-2003 | Oct. 27, 2008 |



Eddie George, Steve McNair and Frank Wycheck were inducted into the team's Hall of Fame during the 2008 season.

FRANCHISE PRO FOOTBALL HALL OF FAMERS

GEORGE BLANDA

QUARTERBACK/KICKER • 6'2" • 215 lbs • COLLEGE: KENTUCKY NFL SEASONS: 26 • YEARS WITH OILERS: 7 (1960-66) HOMETOWN: YOUNGWOOD, PA. • BORN: SEPT. 27, 1927 GAMES PLAYED: 340 • HALL OF FAME INDUCTION: 1981

George Blanda, who came out of retirement with the emergence of the American Football League in 1960, was the offensive catalyst for the explosive Oiler squads of the early 1960s. He played quarterback and handled the placekicking chores in Columbia blue for seven of his NFLrecord 26 seasons in the league. Blanda was the team's leading passer and scorer in each of those seven seasons and still owns franchise records for most extra points (299), most touchdown passes in a season (36) and most touchdown passes in a game (7). He is also third in points scored with 596. The 36 scoring tosses stood as an NFL record for an astounding 23 years. Blanda's NFL career records included most games (340). most points (2,002) and most extra points (943). He also passed for 236 touchdowns. Blanda captained the Oilers to two consecutive AFL titles in 1960 and 1961, earning AFL Player of the Year honors in 1961. Blanda's career was divided into three distinct parts, 10 years with the Chicago Bears, seven seasons with the Houston Oilers and nine years with the Oakland Raiders. In 1970, he became the oldest quarterback to play in a title game. He was just a month shy of his 49th birthday when he retired before the 1976 season. Blanda passed away at age 83 on Sept. 27, 2010.

KEN HOUSTON

SAFETY • 6'3" • 197 lbs • COLLEGE: PRAIRIE VIEW A&M NFL SEASONS: 14 • YEARS WITH OILERS: 6 (1967-72) HOMETOWN: LUFKIN, TEXAS • BORN: NOV. 12, 1944 GAMES PLAYED: 196 • HALL OF FAME INDUCTION: 1986

Considered one of the best safeties in football history, Ken Houston picked off 49 passes (898 yards), recovered 21 fumbles and scored 12 touchdowns over his 14-season NFL career, earning Pro Bowl honors 12 consecutive times (1968-69 AFL, 1970-79 NFL). Houston returned an NFLrecord nine interceptions for a touchdown in his six seasons as an Oiler. Four of those scores came in 1971, tying an NFL record. He returned two in one game against San Diego in the 1971 season finale, which also ties an NFL mark. His other three touchdowns came on a punt return, a fumble return and a blocked field goal return. Houston also holds the Oilers record for most career interception return yards with 650. With a long, fluid stride, Houston had excellent speed and guickness. His 6-3, 197-pound frame made him an ideal pass defender. Yet his lean, muscular body helped him to become a punishing tackler. Originally a ninth-round draft choice out of Prairie View A&M, Houston earned a starter's role by the third game of his rookie season. Two weeks later in a game against the New York Jets, he scored two touchdowns, one on a 71-yard blocked field goal attempt, and the other on a 43-vard interception return. After excelling for six years with the Oilers, Ken was traded to the Redskins for five veteran players in 1973. The Redskins once referred to Houston as "pro football's most underrated superstar," but his capabilities were widely recognized. He won all-league acclaim with the Oilers in 1969 and 1971, and then was either All-Pro or All-NFC with the Redskins every year from 1973 to 1979. He was selected for either the AFL All-Star game or the AFC-NFC Pro Bowl 12 straight seasons from 1968 through 1979. He played in 183 consecutive games before suffering a broken arm against the New York Giants Nov. 25, 1979.

EARL CAMPBELL

RUNNING BACK • 5'11" • 232 lbs • COLLEGE: TEXAS NFL SEASONS: 8 • YEARS WITH OILERS: 7 (1978-84) HOMETOWN: TYLER, TEXAS • BORN: MARCH 29, 1955 GAMES PLAYED: 115 • HALL OF FAME INDUCTION: 1991

Earl Campbell, a 5-11, 232-pound ball-carrying dynamo from the University of Texas, joined the Houston Oilers as the first player taken in the 1978 National Football League Draft. The first player to earn All-Southwest Conference honors four years, Campbell was a consensus All-America

and the Heisman Trophy winner in 1977. Campbell took the NFL by storm from the outset. In 1978, he was named the NFL's Most Valuable Player, All-Pro, and Rookie of the Year. He won the league rushing championship with a club-record 1,450 yards and was named to the AFC Pro Bowl squad. It was more of the same the next two years with NFL rushing titles, MVP honors, and consensus All-Pro acclaim each season. He followed his rookie campaign with 1,697 yards in 1979, but his finest year came in 1980 when he rushed for 1,934 yards, which at the time was second only to 0. J. Simpson's 2,003 yards gained in 1973. That year, Campbell gained over 200 yards in four games. In 1981, he won his fourth straight AFC rushing title with 1,376 yards. A sensational runner, Campbell was picked for the Pro Bowl five of his first six NFL seasons (1978-81, 1983). In his eight-year career, which finished in New Orleans, Campbell rushed 2,187 times for 9,407 yards, and 74 touchdowns, retiring as the NFL's seventh all-time leading rusher. He also gained 806 yards on 121 receptions to bring his career combined net vards total to 10.213. He set Oilers records for most career yards (8,574), most career attempts (1,979), most touchdown runs (73) and most consecutive games with a rushing touchdown (5). His most famous performance came in a Monday night game against Miami in his rookie season. That night, he rushed for 199 yards and four touchdowns to lead the Oilers to a spectacular 35-30 victory. In spite of the constant pounding he took from opposing defenders, Earl missed only six games out of 115 because of injuries. Midway into his seventh season, he was traded by the Oilers to the New Orleans Saints for a first-round draft pick. He played a season and a half with the Saints before retiring after the 1985 campaign. Campbell is one of just four people officially designated a Texas Legend by the Texas State Legislature. The others are Davy Crockett, Sam Houston and Stephen F. Austin. Campbell was the only designee of the 20th century.

CHARLIE JOINER

WIDE RECEIVER • 5'11" • 188 lbs • COLLEGE: GRAMBLING NFL SEASONS: 18 • YEARS WITH OILERS: 4 (1969-72) HOMETOWN: MANY, LA. • BORN: OCT. 14, 1947 GAMES PLAYED: 239 • HALL OF FAME INDUCTION: 1996

Charlie Joiner played 18 seasons in the NFL, including his first four with the Houston Oilers. One of the league's most prolific receivers, he amassed 750 career receptions for 12,146 yards and 65 touchdowns, ranking as the league's leading receiver of all-time when he retired at the age of 39 in 1986. His 18 seasons played were longer than any other wide receiver in history at the time of his retirement. The Oilers originally targeted Joiner for the defensive backfield when they picked the 5-11, 180-pounder from Grambling in the fourth round of the 1969 AFL-NFL Draft. Joiner played briefly on defense and the kickoff return team but soon became established as a premier pass catcher. Joiner caught 82 of his 750 career passes as an Oiler, totaling 1,480 yards and 12 touchdowns. He paced the squad with 681 yards and seven touchdown grabs in 1971. In his fourth season in 1972, Houston sent him to the Cincinnati Bengals in a four-player swap. Four years later in 1976, he was traded to San Diego. With the Chargers, Joiner blossomed into super-stardom. He and quarterback Dan Fouts formed a lethal pass-catch team that accounted for the preponderance of his 586 receptions as a Charger. During his 11 years in San Diego, Joiner caught 50 or more passes seven times and had 70 or more receptions three seasons. Injuries cut into his playing time at the beginning, but in a 193-game span over his final 13 seasons, Joiner missed only one game. He was an All-NFL pick in 1980 and a Pro Bowl choice three times. In the 1980 AFC title game, he led the Chargers with six receptions for 130 yards and two touchdowns. Blessed with excellent speed and tantalizing moves, Joiner averaged 16.2 yards per catch and accounted for 12,146 yards and 65 touchdowns. When he was inducted into the Pro Football Hall of Fame in 1996, Joiner ranked fifth in receptions and sixth in receiving yardage on the NFL's all-time list. Joiner was once described by San Francisco 49ers coaching great Bill Walsh as "the most intelligent, the smartest, the most calculating receiver the game has ever known."

FRANCHISE PRO FOOTBALL HALL OF FAMERS

MIKE MUNCHAK

GUARD • 6'3" • 281 lbs • COLLEGE: PENN STATE
NFL SEASONS: 12 • YEARS WITH OILERS: 12 (1982-93)
HOMETOWN: SCRANTON, PA. • BORN: MARCH 5, 1960
GAMES PLAYED: 159 • HALL OF FAME INDUCTION: 2001

Mike Munchak was the eighth player overall and the first offensive lineman chosen in the 1982 National Football League draft. Selected by the Oilers, the former Penn State standout was an immediate success with the Houston club, earning the starting left guard spot in his first training camp. The 6-3, 281-pound lineman wasted little time establishing himself as one of the premier guards in the NFL. In 1984, in just his third year in the league, he was named to the first of seven All-AFC teams. That same year he received the first of nine Pro Bowl invitations. Not coincidentally, the Oilers' on-the-field successes increased as Munchak's development and experience increased. From their dismal 1-8 record in the strike-shortened 1982 season, the Oilers improved nearly every year that Munchak played. Along the way, the team advanced to the playoffs seven consecutive years (1987-1993) and captured the 1991 and 1993 AFC Central Divisional crowns. Munchak was a devastating blocker and considered the key to an offensive line that kept the Oilers at or near the top of the NFL's offensive statistical categories. In 1988 he led the Oilers' offensive line that gave up just 24 quarterback sacks which was third in the NFL. It was also the fewest sacks allowed by the team in 10 seasons. The following season the offensive line held opponents to no sacks in six games. In 1991, the Oilers offensive line finished second in the AFC and fourth in the NFL in the fewest guarterback sacks allowed. Behind the Munchak-led line, Houston led the NFL in total offense in 1990 and passing offense in 1990 and 1991. The Oilers finished second in points scored in 1990 and second in total offense in 1991. Equally effective as a run blocker, Munchak led the Oilers offensive charge in 1993 as the team finished fourth in the NFL in both average gain per rushing play (4.4) and average gain per offensive play (5.3). Although he suffered from chronic knee problems, Munchak played in 159 regular season games. His 12 seasons with the Oilers tied him for second longest in the franchise's history at the time of his retirement. He became the first player inducted into the Hall of Fame who played his entire career with the Oilers. Long-time teammate Bruce Matthews presented Munchak for induction.

ELVIN BETHEA

DEFENSIVE END • 6'2" • 260 lbs • COLLEGE: NORTH CAROLINA A&T NFL SEASONS: 16 • YEARS WITH OILERS: 16 (1968-83) HOMETOWN: TRENTON, N.J. • BORN: MARCH 1, 1946 GAMES PLAYED: 210 • HALL OF FAME INDUCTION: 2003

Defensive end Elvin Bethea, an eight-time Pro Bowl selection during his outstanding career with the Houston Oilers, was named to the five-man class of the 2003 Pro Football Hall of Fame that included running back Marcus Allen, guard Joe DeLamielleure, wide receiver James Lofton, and coach Hank Stram. A third-round draft pick in 1968 (77th player overall) Bethea played in 210 games over 16 seasons, never missing a game until breaking his arm on Nov. 13, 1977. He was considered a "steal" in a draft class that produced three future Hall of Fame players in Larry Csonka, Art Shell, and Ron Yary. When he retired, he held three team records relating to career service: most seasons (16), most career regular season games played (210), and most consecutive regular season games played (135). Having led the team in sacks in six seasons, Bethea's unofficial 105-career sack total still ranks first in franchise history, including his team-best 17 sacks in 1973. He recorded four sacks and a fumble recovery in his best single game performance against San Diego in 1976. He played in eight playoff games and posted 691 career tackles. Bethea also played in eight Pro Bowls (1970, 1972-1976, 1979, 1980) and earned All-Pro secondteam honors in 1973, 1975, 1978, and 1979. More than just a pass rusher, Bethea was also effective against the run. Eventhough 1974 was the first year such statistics were compiled by the Oilers, his 691 career tackles, are still among the best in franchise history, even excluding the first six years of his career. "When people ask me who the best guy I ever played against was I always tell them Elvin Bethea and Lyle Alzado because both

of them were complete ballplayers," said Art Shell, Hall of Fame member of the Oakland Raiders. "Elvin was one of the quickest guys I've ever been around. We always had to double-team him. There were times when I was supposed to block him when he would get by me so quick. And then Gene Upshaw was supposed to pick him up and he also got by him so quick that we would get back to the huddle and Upshaw would say, 'Did you see that?' and I'd say, 'Yeah, I saw that. He just beat the heck out of me too!' Elvin was just a great player."

WARREN MOON

QUARTERBACK • 6'3" • 212 lbs • COLLEGE: WASHINGTON NFL SEASONS: 17 • YEARS WITH OILERS: 10 (1984-93) HOMETOWN: LOS ANGELES, CALIF. • BORN: NOVEMBER 18, 1956 GAMES PLAYED: 208 • HALL OF FAME INDUCTION: 2006

Warren Moon, the fourth leading passer in NFL history, was inducted into the 2006 class of the Pro Football Hall of Fame. Moon played 10 years (1984-93) with the Oilers/Titans organization and holds the franchise records for passing yards (33,685) and touchdowns (196), while leading the Oilers to seven consecutive playoff appearances from 1987-93. During a 17-year NFL career, Moon played for the Houston Oilers, Minnesota Vikings, Seattle Seahawks and Kansas City Chiefs and amassed 49,325 passing yards, 291 touchdowns and 102 wins. He earned nine Pro Bowl invitations (tied for the most by a quarterback with John Elway and Dan Marino), posted nine 3,000 yard seasons, 49 300-yard games and led his team to nine playoff appearances. His eight consecutive playoff berths matched a feat accomplished by Terry Bradshaw and Joe Montana. At the time of his retirement, he held the single-season passing yardage record for three different franchises: Oilers (4,367 in 1991), Vikings (4,364 in 1994) and Seahawks (3,678 in 1997). Moon tallied many accomplishments during his Oiler career. His finest season came in 1990, throwing for 4,689 yards (363 for 584) and 33 touchdowns in only 15 games. He earned AP NFL Offensive Player of the Year for his efforts and his third of nine Pro Bowl invitations. Against Kansas City in 1990, Moon threw for 527 yards, which ranks as the second highest single-game total in NFL history (Norm Van Brocklin, 554 yards in 1951). In 1991, he surpassed the previous season's yardage total with 4,690 yards and became just the third player (Marino, Fouts) in NFL history to produce consecutive 4,000 yard passing seasons. Moon joined the Oilers and the NFL in 1984, after six seasons in the Canadian Football League, where he led his team to five Grey Cups (League Champions). In the CFL, Moon threw for 21,228 yards and 144 touchdowns. Moon was driven to play in the CFL after drawing little interest from the NFL as a starting quarterback following his senior season at the University of Washington. Moon became the first African-American quarterback to be inducted into the Pro Football Hall of Fame and his legacy as a minority quarterback cannot be underestimated. At the time of his arrival in the NFL only two black quarterbacks had been significant starters for their NFL teams (Shack Harris, Rams; Doug Williams, Tampa

BRUCE MATTHEWS

GUARD/TACKLE/CENTER • 6'5" • 305 lbs • COLLEGE: USC NFL SEASONS: 19 • YEARS WITH OILERS: 19 (1983-2001) HOMETOWN: ARCADIA, CALIF. • BORN: AUGUST 8, 1961 GAMES PLAYED: 296 • HALL OF FAME INDUCTION: 2007

Arguably one of the best offensive linemen to ever play the game, Bruce Matthews became the first Tennessee Titan to be inducted into the Pro Football Hall of Fame. At the time of his retirement, Matthews played in more NFL games (296) than any non-kicker in the league's history. Longevity and durability were his hallmarks, but that coupled with his unparalleled play, earning a league record 14 consecutive Pro Bowl (9 at guard and 6 at center) selections (tied with Merlin Olsen) and seven times named AP All-Pro, made him one of the all-time greats. He rose to the challenges presented to him in starting at every position on the offensive line during his NFL career (87 C, 99 LG, 67 RG, 22 RT, 17 LT). He becomes the first Hall of Fame offensive lineman to play significant time

FRANCHISE PRO FOOTBALL HALL OF FAMERS

at all five offensive line positions. A constant for the Oilers/Titans franchise, Matthews started in a team record 229 consecutive games (streak started at Indianapolis, Nov. 29, 1987) and never missed a game because of injury. His 19 seasons also are a team record and he ranks second in NFL history for years with one team behind Jackie Slater, who spent 20 seasons with the Rams. Matthews and G Randall McDaniel (Vikings) were the only two NFL players to play in every game during the decade of the 90's. Matthews was a part of nearly one-half of the franchise's first 42-years of history and helped the team win 146 games, make the playoffs nine times, earn the only three AFC Central titles in team history, earn an AFC Championship and the franchise's only Super Bowl appearance. He blocked for 15 quarterbacks and 27 running backs, including five different 1,000-yard rushers (Earl Campbell, Mike Rozier, Lorenzo White, Gary Brown and Eddie George). During his career, he played in offenses that produced nine 1,000-yard rushing seasons and eight 3,000-yard passers. Additionally, he played in 42 different stadiums during his NFL career. During his career, Matthews blocked on a line that helped produce 65 100-yard rushing performances and 48 300-yard passing performances. Originally drafted by the Houston Oilers in the first round (ninth overall) of the 1983 NFL Draft, Matthews earned All-America honors at the University of Southern California. Matthews and his brother, Clay, each played 19 NFL seasons and the duo set an NFL record for games played by a pair of brothers with 574 games. Clay Matthews played in 278 games during his NFL career. Matthews had his number 74 jersey retired by the team and was inducted into the organization's Hall of Fame during a December, 2002 ceremony. Matthews joined a 2007 Hall of Fame class that included Dallas Cowboys WR Michael Irvin, Buffalo Bills RB Thurman Thomas, Detroit Lions TE Charlie Sanders, Cleveland Browns G Gene Hickerson, and St. Louis CB Roger Wehrli.

CURLEY CULP

DEFENSIVE TACKLE • 6'2" • 265 lbs • COLLEGE: ARIZONA STATE NFL SEASONS: 14 • YEARS WITH OILERS: 7 (1974-1980) HOMETOWN: YUMA, ARIZ. • BORN: MARCH 10, 1946 GAMES PLAYED: 179 • HALL OF FAME INDUCTION: 2013

Curley Culp was voted into the Pro Football Hall of Fame in 2013. A sixtime Pro Bowl selection, Culp played in 179 games during his NFL career with the Kansas City Chiefs (1968-1974), Houston Oilers (1974-1980) and Detroit Lions (1980-81). He was considered the prototypical nose tackle and helped pioneer the 3-4 defense. Hailing from Arizona State, where he was an All-American in both football and wrestling, Culp was selected in the second round of the 1968 NFL Draft by the Denver Broncos, who intended to use him as an offensive guard. However, his brief stint in Denver ended when he was traded to the Chiefs, who inserted him permanently on the defensive side. In 1969, the Chiefs won Super Bowl IV, and Culp was an instrumental member of one of the league's top defenses. He helped the Chiefs defeat the Oakland Raiders in the AFL Championship Game and the Minnesota Vikings in the Super Bowl. In 1974, during his seventh campaign in Kansas City, Culp was traded to the Oilers along with a first-round draft pick (used to select Robert Brazile) in exchange for John Matuszak. The move paid almost immediate dividends for the Oilers, who previously suffered through 1-13 records in both 1972 and 1973. In 1975, Culp's first full season in Houston, he helped the Oilers to a record of 10-4, the first winning mark for the club in eight years. With Culp anchoring the defense, the Oilers finished with the AFC's top-ranked run defense (third in the NFL). Individually, Culp produced arguably the finest season of his career, recording 11.5 sacks and earning NFL Defensive Player honors by the Newspaper Enterprise Association. Culp continued as a leader of the Oilers defense that culminated in back-to-back appearances in the AFC championship games in 1978 and 1979. He was named to one AFL All-Star Game and five Pro Bowls during his career. Culp also was picked as a first-team All-Pro in 1975 and a second-team selection in 1971, 1977, 1978, and 1979. He was selected first- or second-team All-AFC five times. "Curley Culp was perhaps the strongest man I ever lined up against," said Raiders Hall of Fame center Jim Otto. Culp used his strong wrestling background to create havoc for opposing guards and centers. He was the 1968 NCAA heavyweight wrestling champion and was named to the U.S.

Olympic wrestling team that year. Culp joined a 2013 Hall of Fame class that included offensive linemen Larry Allen and Jonathan Ogden, wide receiver Cris Carter, coach Bill Parcells, linebacker Dave Robinson and defensive lineman Warren Sapp.

ROBERT BRAZILE

LINEBACKER • 6'4" • 241 lbs • COLLEGE: JACKSON STATE NFL SEASONS: 10 • YEARS WITH OILERS: 10 (1975-84) HOMETOWN: MOBILE, ALA. • BORN: FEB. 7, 1953 GAMES PLAYED: 147 • HALL OF FAME INDUCTION: 2018

Robert Brazile was voted into the Pro Football Hall of Fame in 2018. As a rookie in 1975, he made an instant impact as he helped Houston notch the franchise's first winning season in eight years with a 10-4 record. He went on to win Defensive Rookie of the Year in 1975. With his speed. strength, tackling and coverage ability, Brazile helped revolutionize the outside linebacker position in a 3-4 defense. Nicknamed 'Dr. Doom,' Brazile started all 147 regular season games during his career and made seven postseason starts, including back-to-back AFC Championship Games (1978-79). He recorded nine tackles and one fumble recovery in the 1978 AFC Championship game. He was elected to seven career Pro Bowls and named All-Pro for five consecutive seasons (1976-80). Brazile registered a career-best 185 tackles in 1978 on his way to helping the Oilers secure three consecutive 10-win seasons and three consecutive playoff berths (1987-80). His career statistics include 13 interceptions, 14 fumble recoveries and 6.5 sacks in both 1976 and 1980. Brazile was named to the NFL's All-Decade Team of the 1970s.

KEVIN MAWAE

CENTER • 6'4" • 289 lbs • COLLEGE: LOUISIANA STATE NFL SEASONS: 16 • YEARS WITH TITANS: 4 (2005-09) HOMETOWN: LEEVILLE, LA. • BORN: JAN. 23, 1971 GAMES PLAYED: 241 • HALL OF FAME INDUCTION: 2019

Kevin Mawae was elected to the Pro Football Hall of Fame Class of 2019 and became the first established Titan without connections to the Houston Oilers to receive the honor. He played four seasons (2006-09) in Tennessee. Mawae entered the NFL as a second-round pick of the Seattle Seahawks in the 1994 NFL Draft. He began his career at right guard before being moved to center at the start of the 1996 season and remained at that position for the rest of his NFL career. After four seasons (1994-97) in the Northwest, the Louisiana State product signed a free agent deal with the New York Jets in 1998. In his first season in New York, Mawae helped running back Curtis Martin rush for a Jets franchise record eight 100-yard rushing games en route to 1,287-yard season. In 1999, he was named to his first of eight Pro Bowls and paved the way for Martin's then franchise-record 1,464 rushing yards. The 6-foot-4-inch, 289-pounder played in an astounding 177 consecutive games before a serious triceps injury ended his 2005 campaign after six games. Mawae signed a free agent deal with the Titans in 2006. In his first season with Tennessee, he made an immediate impact and was a part of an offense that ranked third in the AFC and fifth in the NFL in rushing with 2,214 yards. Three seasons later, he helped Chris Johnson amass a franchise-best 2,006 rushing yards, becoming just the sixth player all-time to accomplish the feat. In 241 career games over 16 seasons, Mawae was extremely durable and known for his toughness in the trenches. He was a first-team, all-decade center for the 2000s and blocked for a 1,000-yard rusher in 13 of his 16 seasons. Running backs Chris Warren (1,545 yards in 1994), Martin (1,697 in 2004), LenDale White (1,110 in 2007) and Johnson (2,006 in 2009) had the highest season rushing totals of their careers with Mawae on the line. He played 90 games in which there was a 100-yard rusher, the most by any offensive lineman in NFL history.

RETIRED JERSEY NUMBERS

In the history of the Oilers/Titans franchise, only eight players have had the distinction of having their jersey number retired — Jim Norton (No. 43), Elvin Bethea (No. 65), Earl Campbell (No. 34), Mike Munchak (No. 63), Bruce Matthews (No. 74), Warren Moon (No. 1), Eddie George (No. 27) and Steve McNair (No. 9).



Jim Norton played nine seasons for the Oilers (1960-68) as a safety and as a punter, establishing team records at both positions. As a rookie from the University of Idaho, Norton was a member of the Oilers' 1960 AFL Championship team. A four-time league all-star, he holds the club record for most interceptions in a career with 45. Also an accomplished punter, Norton was tops in club history with 519 career punts for a 42.3-yard career average and a long kick of 79 yards (11/22/64 vs. Kansas City).



Elvin Bethea joined the Oilers in 1968 after an outstanding career at North Carolina A&T. He started at defensive end in the 1968 season opener and didn't miss a game until breaking his arm in November 1977. That streak of 135 consecutive games played stands third in team history. An eight-time Pro Bowler (1970, 1972-76, 1978-80), Bethea ranks second for most seasons played (16, 1968-83), while his 210 games played (1968-83) also stands second behind Bruce Matthews. Bethea led the team

in sacks six times, including a career-best mark of 17 in 1973. The Oilers honored him with an "Elvin Bethea Appreciation Night" on Aug. 4, 1983. He became the sixth player in franchise history to be inducted into the Pro Football Hall of Fame on Aug. 3, 2003.



Earl Campbell, the franchise's second leading rusher and a member of the Pro Football Hall of Fame, was honored by having his number retired at ceremonies on Aug. 13, 1987. He set a single-season club record with a league-leading 1,450 yards his rookie season. Campbell followed that performance with 1,697 yards in 1979 and an astounding 1,934 yards in 1980. Both those totals led the NFL and the latter was second only to O.J. Simpson's 2,003 yards in 1973. Campbell was selected to five

Pro Bowls (1978-81, 1983) and retired as the NFL's seventh all-time leading rusher (9,407). He ranks second in franchise history in career rushing yards (8,574) and attempts (1,979), first in touchdown runs (73) and first in most consecutive games with a rushing touchdown (5).



Mike Munchak joined the Oilers as a first-round draft pick in 1982 out of Penn State. He was the first offensive lineman selected in the draft and the eighth overall selection. Munchak won the starting left guard position as a rookie and went on to play in 12 campaigns (1982-93) and 159 games (156 starts) for the Oilers. He is tied for third on the team's all-time list for seasons played and ranks fifth in games played. Munchak became a fixture on an offensive line that helped the Oilers to seven consecutive

playoff appearances (1987-93). One of the premier guards in the National Football League, Munchak was selected to NFL's "Team of the Decade" for the 1980s and was chosen in 1989 to Oilers' 30th Anniversary "Dream Team." He ranks second in club annals with nine Pro Bowl selections, seven as a starter. Munchak announced his retirement on July 21, 1994, and on the same day, K.S. "Bud" Adams, Jr., announced that jersey No. 63 would be retired on "Mike Munchak Appreciation Day" on Nov. 6, 1994.



Bruce Matthews played in more games (296) than any non-kicker in NFL history. Longevity and durability were his hallmark. And that, coupled with his unparalleled play, in which he tied a league record with 14 Pro Bowl selections (tied with Merlin Olsen) and earned All-Pro honors six times, made him one of the all-time greats. He rose to the challenges presented to him in playing every position on the offensive line during his NFL career (87 at center, 99 at left guard, 67 at right guard, 22 at right tackle,

and 17 at left tackle). His number was retired during a halftime ceremony in Nashville on Dec. 8, 2002.



Warren Moon, the fourth leading passer in NFL history at the time his number was retired, played 10 years (1984-93) with the organization and holds the franchise records for passing yards (33,685) and touchdowns (196), while leading the Oilers to seven consecutive playoff appearances from 1987-93. Moon's finest season came in 1990, throwing for 4,689 yards (363-for-584) and 33 touchdowns in only 15 games and becoming the third player in NFL history to produce consecutive 4,000-yard

passing seasons. He earned AP NFL Offensive Player of the Year for his efforts and his third Pro Bowl berth. His jersey was retired in a halftime ceremony in Nashville on Oct. 1, 2006.



Eddie George became the organization's all-time leading rusher as well as its all-time scrimmage yards leader in eight seasons with the team. His 10,009 rushing yards from 1996–2003 ranked second in the NFL (Curtis Martin), while his 12,153 scrimmage yards in the same time frame were third (Marshall Faulk, Martin). His accolades included four Pro Bowl selections (1997–2000), AP All-Pro honors (2000) and the AP Rookie of the Year Award (1996). George also set franchise standards for career rushing

attempts (2,733), career touchdowns (74), 1,000-yard rushing seasons (seven), seasons as the team's leading rusher (eight) and career playoff rushing yards (776). During his time with the Titans he amassed 36 100-yard rushing performances (second to Earl Campbell's 39), resulting in a 30-6 record in those contests. He established an NFL mark with 130 consecutive starts by a running back to begin a career—a total which ranked second in NFL history for consecutive starts by a running back at any point. His jersey was retired in a halftime ceremony in Nashville on Sept. 15, 2019.



Steve McNair played 11 seasons with the organization (1995–2005), becoming its second all-time leading passer (27,141 yards) and recording the most wins as a starting quarterback (76). At the time his jersey was retired, he trailed only Warren Moon on the franchise's all-time passing yards list and also ranked second for the organization in completions (2,305), completion percentage (59.5) and passer rating (83.3). He ranked third in touchdown passes (156). His 3,439 rushing yards and 36 touchdown runs

were the most in team history by a quarterback. McNair earned three of his four career Pro Bowl berths with the Titans (2000, 2003 and 2005), and in 2003, he shared Associated Press NFL Most Valuable Player honors with Peyton Manning after leading the league with a 100.4 rating. He became the first African-American quarterback to win MVP honors. McNair was the third player in the history of the NFL to pass for 30,000 yards and rushed for 3,500 yards, along with Fran Tarkenton and Steve Young. Only Brett Favre and Manning started more combined NFL regular season and postseason games than McNair (134) from the time he became a full-time starter in 1997 through 2005. He was selected with the third overall draft pick in 1995. His jersey was retired in a halftime ceremony in Nashville on Sept. 15, 2019.

THE "FOOLISH CLUB"

In 1959, after numerous failed attempts to enter the NFL as owners through expansion or purchase (Chicago Cardinals), Lamar Hunt and K.S. "Bud" Adams, Jr. agree that forming a new league is a viable option to NFL ownership. They would recruit a number of other future owners, who like themselves were looking to enter the world of football ownership, but had been rebuffed. The eight original teams, which would later be dubbed the "Foolish Club" for taking on the NFL were: Dallas (Hunt), Houston (Adams), Denver (Bob Howsam), New York (Harry Wismer), Los Angeles (Barron Hilton), Buffalo (Ralph Wilson), Boston (William Sullivan) and Oakland (Wayne Valley). Minneapolis was set to become one of the original AFL teams, but they were replaced by Oakland when the NFL awarded an expansion franchise to the Minneapolis market in 1960.

All eight teams agreed to contribute \$25,000 to create a league office, which was headed by the first AFL commissioner, Joe Foss. The AFL held their first draft on Nov. 22, 1959 and began play in the fall of 1960 with games televised on ABC.

1959

August 3 - K.S. "Bud" Adams, Jr., announces Houston's entry into the American Football League.

August 15 – AFL formally organized with six cities: Los Angeles, New York, Denver, Dallas, Houston and Minneapolis-St Paul.

 ${\bf October~31}$ – Adams names the team "Oilers" — "for sentimental and social reasons."

November 22 – AFL conducts first player draft. Oilers select Heisman Trophy winner Billy Cannon of LSU.

December 8 – Oilers sign first players, Don Hitt and Tony Banfield, both of Oklahoma State.

1960

January 1 - Oilers sign their first draft choice in LSU's Billy Cannon.

January 3 – Oilers name former Cleveland great Lou Rymkus as first head coach.

February 20 - Oilers sign veteran pro quarterback George Blanda.

March 8 – Houston School Board approves lease of Jeppesen Stadium to K.S. "Bud" Adams, Jr., and gives permission to increase seating capacity from 22,000 to 36,000.

June 21 – Court rules that Billy Cannon will play with the Houston Oilers. **July 15** – Houston opens first training camp at the University of Houston with daily practices to be held at Busch Field during season.

August 6 - Oilers lose 27-10 to Dallas Texans in first preseason game at Tulsa.

August 20 – Oilers defeat Denver 42-3 before 18,500 in home debut at Jeppesen.

September 11 – Oilers win first regular season contest 37-22 over Oakland at San Francisco. Charles Hennigan scores first Oiler TD on a 43-yard pass from George Blanda. Dave Smith scores first Oiler rushing TD on eight-yard run.

December 11 – Oilers clinch AFL Eastern Division title with 31-23 win over Buffalo at Houston.

December 29 - Lou Rymkus named AFL's first Coach of the Year.

1961

January 1 – Oilers win first AFL Championship by defeating Los Angeles Chargers 24-16 before 32,000 fans at Jeppesen Stadium. Billy Cannon is named game's MVP; Blanda completes 16 of 32 passes for 301 yards and three TDs. Winning players share: \$1,016.42.

September 9 – Oilers open regular season with a 55-0 rout of Oakland at Jeppesen despite threats from Hurricane Carla.

October 16 – Wally Lemm replaces Lou Rymkus as head coach after Oilers open with 1-3-1 record.

October 22 – Oilers defeat Dallas Texans 38-7 in first outing under Wally Lemm. George Blanda comes off the bench to throw three TD passes, make a 53-yard field goal, and kick three PAT's.

October 29 – George Blanda sets AFL passing record with 464 yards on 18-of-32 passing for four TDs as Oilers win 28-16 at Buffalo.

November 19 – George Blanda throws seven touchdown passes against New York in 49-13 win to set AFL record and the all-time pro record.

December 3 – Oilers defeat previously unbeaten San Diego 33-13 before Houston's largest crowd, 37,845. Charles Hennigan catches 10 passes for 214 yards and three TDs. George Blanda hits on 20 of 34 attempts for 351 yards and four TDs and kicks AFL-record 55-yard field goal.

December 17 – Oilers win second consecutive Eastern Division crown by beating Oakland 47-16 in Oakland. Oilers become first pro team in history to score over 500 points in one season with 513 points in 14 games.

December 20 - Wally Lemm is named AFL Coach of the Year.

December 23 - George Blanda is named AFL Player of the Year.

December 24 – Oilers win second consecutive AFL title, defeating Chargers 10-3 at San Diego. Billy Cannon wins MVP award for second consecutive year. Winning players share: \$1,724.00.

1962

February 23 – Wally Lemm resigns to become the head coach of St. Louis Cardinals.

March 5 - Oilers name Frank "Pop" Ivy as head coach.

September 16 – Oilers lose to Boston 34-21 in first pro game in historic Harvard Stadium.

October 14 - Oilers set AFL scoring record with 56-17 win over New York

EARLY DOMINANCE & AFL SUPREMACY

With a mix of cast-off players from other professional leagues (QB George Blanda, C Bob Schmidt, T Al Jamison), pro football rookies (RB Billy Cannon, G Bob Talamini) and local college players who never entered the NFL (WR Charles Hennigan, DT Orville Trask), the Oilers quickly became the dominant team in the newly formed American Football League. In each of the league's first three years, the Oilers advanced to the AFL title game, winning the first two league championships (1960 and 1961). Amazingly, the Oilers reached each of those title games under three different coaches: Lou Rymkus (1960), Wally Lemm (1961) and Frank "Pop" Ivy (1962).

The fiery Rymkus led the inaugural Oilers to the Eastern Division title with a 10-4 mark. They met the Western Division winner Los Angeles Chargers at Jeppesen Stadium in Houston to crown the first AFL champion. The two teams split their two matchups during the regular season. The Oilers took a one-point lead into the fourth quarter and then Blanda hit Cannon for an 88-yard score early in the fourth quarter to end the scoring, 24-16. Blanda tallied 301 passing yards and three touchdowns in the game.

After the Oilers opened the 1961 season 1-3-1, head coach Lou Rymkus was replaced by Wally Lemm, who had been on the 1960 staff but left for private business prior to the 1961 season. The Oilers would win nine consecutive games under Lemm to end the regular season with a 10-3-1 mark and first place in the Eastern Division. The 1961 AFL Championship game was a defensive struggle as the Oilers defeated the San Diego Chargers 10-3 in San Diego.

After leading the Oilers to a second title, the St. Louis Cardinals hired Wally Lemm as their head coach for the 1962 season. The Oilers tabbed Frank "Pop" lvy to lead the team in 1962. The team again won the Eastern Division with an 11-3 record and faced the Dallas Texans at Jeppesen Stadium for the 1962 AFL title. Dallas raced out to a 17-0 halftime lead, but the Oilers mounted a second half rally to knot the scored at 17 with five minutes remaining in the game. The game would go to overtime and was eventually decided in double overtime (6th quarter) with a Dallas 25-yard field goal.

OILERS' AFL SUMMARY

In the 10-year history of the AFL from 1960-69, the Oilers amassed a 70-66-5 record, reached the AFL title game four times (1960, '61, '62, '67) and won two AFL titles (1960 and 1961). They had some of the greats of the game, including QB George Blanda, WR Charlie Hennigan, G Bob Talamini, CB Ken Houston and DE Elvin Bethea. Four decades removed from their playing days, these names still sit atop several catagories throughout the franchise record book: Blanda threw a franchise-best 36 touchdowns in 1961, Hennigan caught a franchise-best 101 balls in 1964, Houston returned nine interceptions for touchdowns during his Oilers career, and Bethea (unofficially) totaled 105 sacks during his career. The Oilers also saw profound popularity growth as they averaged 20,000 fans in their inaugural 1960 season at Jeppesen Stadium all the way to moving into the Astrodome in 1968, and averaging 44,000 fans in their final AFL campaign.

as George Blanda throws six TD passes.

December 15 – Oilers win third consecutive Eastern Division title with 44-10 victory over New York. Charlie Tolar gets 107 yards on 18 carries to become the first Oiler back to gain over 1,000 yards in a season. Oilers compile best regular season record in club's history with 11-3 mark.

December 23 – Oilers lose AFL title to Dallas Texans 20-17 in historic sixquarter game.

1963

December 22 – Oilers lose 52-49 at Oakland in "Pop" Ivy's final game as head coach.

1964

March 1 – Oilers announce building of a new training site at Fannin and Braeswood in Houston.

June 2 – Frank "Pop" Ivy relieved of head coach-general manager duties. "Bud" Adams names Sammy Baugh as head coach and Carroll Martin as general manager.

July 15 – Oilers open training camp at new site—Fannin and Braeswood. September 8 – Oilers trade Billy Cannon to Oakland for Bob Jackson, Sonny Bishop and Dobie Craig.

September 13 – Rookie Sid Blanks sets AFL record with 91-yard TD run against New York at Houston.

December 18 - Sammy Baugh resigns as Oiler head coach.

December 20 – Oilers play final game in Jeppesen Stadium, defeating Denver 34-15 to end season with 4-10 record. Charles Hennigan catches 101st pass of season to set new all-time pro record.

December 22 – Hugh "Bones" Taylor named Oiler head coach as Sammy Baugh stays on staff as assistant.

1965

June 5 – Oilers announce they will not play in Harris County Dome Stadium because of "unrealistic lease agreement"; sign five-year lease with Rice University for use of Rice Stadium.

1966

January 13 – K.S. "Bud" Adams, Jr., names Don Klosterman as Oilers' Executive Vice-President and General Manager.

January 29 – Wally Lemm is named Oiler Head Coach by Dan Klosterman. **June 8** – Oilers sign Ernie Ladd; Commissioner awards Willie Frazier and Pete Jaquess to San Diego in compensation.

June 9 – The AFL and NFL announce plans to merge into one league by 1970. Common draft and championship game are scheduled immediately. September 3 – Oilers open regular season play with 45-7 home victory over the Denver Broncos. Denver was held to no first downs, an AFL record.

1967

March 14 - First common draft between AFL and NFL; Oilers take Michigan

State All-America George Webster as their No. 1 choice.

April 2 – Oilers announce they will hold 1967 training camp at Schreiner Institute in Kerrville, Texas. Only third time in history Oilers will have trained outside Houston.

December 17 – Oilers clinch Eastern Division title with 24-17 win over San Diego at Rice Stadium and become first team to go from cellar to division title in one season, a feat accomplished with 15 rookies on the squad.

December 20 – Four Oilers are named to All-AFL team. DE Pat Holmes, CB Miller Farr, G Bob Talamini and rookie LB George Webster named to AFL elite unit.

December 23 – Oiler LB George Webster is unanimous choice as AFL's Defensive Rookie of the Year.

December 31 – Oakland Raiders break open close game in second quarter and defeat Oilers 40-7 in AFL Championship Game. The only Oiler touchdown comes in fourth quarter on pass from Pete Beathard to Charles Frazier.

1968

February 10 – Oiler owner K.S. "Bud" Adams, Jr., announces that the Oilers will move to the Harris County Dome Stadium for the 1968 season. Contract with Rice will be settled.

September 9 – Oilers play their first game in the Astrodome, a 25-21 loss to Kansas City before 45,083 fans, and become the first professional football team to play their home games in a domed stadium.

1969

January 25 – Oiler LB George Webster is one of four AFL players named to Pro Football Writers Association's first combined All-Pro team.

April 15 – Jim Norton, last of the original Houston Oilers, announces his retirement after nine years and Oiler owner K.S. "Bud" Adams, Jr., retires his No. 43 jersey.

December 14 – Oilers need victory over Boston in Astrodome to assure playoff spot as runner-up team in Eastern Division despite 5-6-2 record. Oilers come from behind to take 27-23 triumph.

December 21 – Oilers lose bid for championship in 56-7 loss to Oakland in playoff game. Daryle Lamonica hurls six TD passes for Raiders.

1970

January 15 – Oiler LB George Webster named to Pro Football Hall of Fame's All-Time AFL defensive unit. The three-year Oiler veteran was youngest player named to the team.

June 30 – Oiler veterans join NFL Players Association strike. Owners bar veterans from training camps. Dispute revolved around pension plan.

July 14 – Oilers open training camp at Schreiner Institute in Kerrville, Texas with only rookies reporting.

August 3 – Veterans report to training camp after settlement of NFL-NFLPA pension dispute.

November 1 – Oiler Head Coach Wally Lemm, who led Oilers to AFL title in 1961 and to Eastern Division title in 1967, announces he will retire at the end of 1970 season.

1971

January 21 – Oiler owner K.S. "Bud" Adams, Jr., names Ed Hughes to be the sixth head coach in Oiler history.

January 26 – Oilers trade RB Hoyle Granger, T Terry Stoepel and DE Charles Blossom to New Orleans for DT Dave Rowe and WR Ken Burrough.

January 28 – The Oilers, who pick third behind Boston and New Orleans in the college draft, select QB Dan Pastorini of Santa Clara in the first round and grab QB Lynn Dickey of Kansas State in the third round.

May 5 – Oilers name John W. Breen as general manager, replacing Bob Brodhead. Breen was the first employee hired by Oiler owner K.S. "Bud" Adams, Jr., in 1959 when the American Football League was formed.

December 12 – S Ken Houston ties all-time pro record for touchdowns on interceptions with theft against Buffalo in Oilers' 20-14 victory. Houston tied record of seven set by Erich Barnes and Herb Adderley.

December 19 – Oilers close out season with third straight victory by blasting San Diego 49-33 for highest point production since 1963. S Ken Houston establishes all-time pro record with two touchdowns on interceptions. The five-year veteran intercepted successive John Hadl passes in the third quarter and returned them for touchdowns of 35 and 29 yards to run his

career total to nine. His four returns of interceptions for TDs in one year is also an NEL record.

December 24 – Oiler DE Elvin Bethea and S Ken Houston are named to AFC Pro Bowl squad. It is second straight selection for Houston.

December 30 – Oilers name former Florida State and Rice University coach Bill Peterson as their new head coach.

1972

March 21 - K.S. "Bud" Adams, Jr., spearheads a drive which lands the 1974 Super Bowl game for Houston. The game will be played in Rice Stadium on January 13, 1974.

October 1 - Oilers stun Joe Namath and New York Jets 26-20 in the Astrodome for only victory of 1972 season.

1973

March 2 – Veteran coach and front office executive Sid Gillman accepts position of Executive Vice-President and General Manager of Houston Oilers, replacing John Breen, who retired.

October 16 – Bill Peterson is fired as head coach of Oilers after 48-20 loss to Denver, making Peterson's regular season record in 1 1/2 years 1-18. Sid Gillman assumes dual role of General Manager/Head Coach for the rest of year.

November 5 – Oilers win only game of 1973 season, 31-27, over Baltimore Colts as QB Lynn Dickey completes 22-of-32 passes for 340 yards and three touchdowns.

December 19 – Oiler DE Elvin Bethea named to Pro Bowl team for third straight year.

1974

January 18 – Sid Gillman announces decision to remain as General Manager/Head Coach for at least one more season, ending speculation that a new head coach would be named.

February 8 – Former New Orleans and New York Jets coach Ed Biles joins Oilers as defensive assistant.

March 7 - O.A. "Bum" Phillips, a veteran Texas high school and college coach who was with Sid Gillman at San Diego, is hired by Oilers as defensive coordinator.

August 28 – Oiler T John Matuszak tries to jump his contract and sign with World Football League Houston Texans. Oilers obtain temporary restraining order and present it to Matuszak at Texans' game with New York Stars. Matuszak is put on inactive list until trial.

September 9 – State District Judge Arthur Lesher grants temporary injunction against John Matuszak playing for any other team than Oilers until further court hearings. Matuszak remains on inactive list.

October 22 – Oilers trade John Matuszak and No. 3 draft choice to Kansas City for Curley Culp and draft choice, ending court battle.

BUM PHILLIPS

If ever there was a coach made for a team and a team that embodied their coach, it was the marriage between O.A. "Bum" Phillips and the Houston Oilers. A native of Orange, Texas, Phillips spent the majority of his first 15 years in coaching in the Texas high school ranks before moving up the ladder as a defensive coordinator in the college and pro level. He would join the Oilers as a defensive coordinator in 1974 and was named head coach in 1975, where he would remain through the 1980 season. Known for strolling the sidelines in his cowboy hat and boots, he was the face of the Oilers for six seasons (59-38 record) and saw the birth of the "Luv Ya Blue" era. In 1978, he led the Oilers back to the playoffs for the first time in 11 years with their march to the AFC Championship. The Oilers would again reach the AFC Championship game in 1979 and wild card round in 1980. Phillips was let go by the Oilers following the 1980 season.

LUV YA BLUE!

With Oiler fever in full bloom following the march to the AFC Championship game in the 1978 season, the team looked to tap into the frenzy with a marketing campaign that captured that team spirit. The result was the "Luv Ya Blue!" phrase that would sweep the area and be forever remembered with the 1979 and 1980 seasons. The phrase was trademarked by the team and became as popular as regular Oilers merchandise. The campaign included a song which was written and sung by Mack Hayes, a local musician and was performed before each game at the Astrodome during those seasons.

1975

January 25 – O.A. "Bum" Phillips named Oiler head coach by Sid Gillman, who says he will remain in single role as general manager.

February 14 – Sid Gillman leaves Oilers as general manager by mutual consent with owner "Bud" Adams. Bum Phillips adds title of general manager to head coaching duties.

October 19 – Oilers come from behind to defeat Washington 13-10 in Astrodome for first win ever over NFC team.

November 16 – Oilers get 20-19 win over Miami as Billy Johnson ties all-time pro record for return TDs in one season (4).

December 21 – Oilers close out finest season since 1962 with 21-10 win over Cleveland, giving Bum Phillips a 10-4-0 record in his first year as a head coach. Oilers set a new home attendance record, averaging 48,000 in seven home games.

1976

February 10 – Wade Phillips, son of Head Coach Bum Phillips, named to Oiler coaching staff as LB coach. Phillips had been an assistant at University of Kansas.

April 1 – Oilers lose Fred Hoaglin, Mark Cotney and Jesse O'Neal in NFL expansion draft.

April 2 – Oilers trade QB Lynn Dickey to Green Bay for QB John Hadl, CB Ken Ellis, draft choices and cash.

1977

October 9 – Oilers march into first place in the AFC Central Division after whipping Pittsburgh 27-10 at the Astrodome, but lose Dan Pastorini to an ankle and back injury.

November 13 – Oakland holds off Oilers 34-29 as Houston DE Elvin Bethea suffers a broken arm after playing in 135 consecutive games, a team record.

1978

January 7 – Owner K.S. "Bud" Adams, Jr., announces the appointment of Ladd K. Herzeg as Senior Vice-President and Chief Administrative Officer of the Houston Oilers.

January 24 – Curley Culp, Ken Burrough, Billy Johnson and Robert Brazile play for AFC on Pro Bowl team.

April 24 – Oilers trade three draft picks and TE Jimmie Giles to Tampa Bay for rights to 1978 number one draft selection in order to choose Texas All-America and Heisman Trophy winner Earl Campbell.

October 23 – Houston ends Pittsburgh's seven-game win streak with Monday night victory over the Steelers, 21-17. It marks Houston's first win ever on Monday Night Football.

November 12 – Houston comes from 23-0 deficit to capture 26-23 win over New England Patriots.

November 20 – Earl Campbell rushes for four touchdowns against Miami Dolphins in Oilers' 35-30 victory. Campbell's two Monday night appearances net him 7 of his 13 season TDs.

November 26 – Earl Campbell gains 100 yards rushing vs. Cincinnati before home crowd to tie NFL record for most 100-yard games by a rookie – 7 (ties Franco Harris and Don Woods). Also breaks Oiler single season records for most yards rushing (Hoyle Granger, 1,194 yards in 1967) and most rushing attempts (Charlie Tolar, 224 yards in 1962).

December 10 - Houston captures 17-12 decision over New Orleans Saints

EARL CAMPBELL

Tabbed the "Tyler Rose", Earl Campbell was a Texas high school legend who would go on to the University of Texas and earn the 1977 Heisman Trophy. The Oilers pulled off a draft blockbuster to acquire Campbell, trading four picks and TE Jimmie Giles to acquire the first pick in the 1978 draft from the Tampa Bay Buccaneers. Campbell made an immediate impact as a rookie, gaining 1,450 yards and scoring 13 touchdowns in his initial campaign and earning NFL Rookie of the Year and NFL Offensive Player of the Year honors. In one of the most famous performances in Monday Night Football history, Campbell gained 199 yards and scored four touchdowns on 28 carries against the Miami Dolphins in November of 1978. From 1978 to 1984 Campbell led the Oilers to three playoff appearances, gained 8,547 yards and earned five Pro Bowl invitations. During the 1984 season. Campbell was traded to New Orleans to be reunited with Bum Phillips for a first round draft choice. He was inducted into the Pro Football Hall of Fame in 1991.

to clinch berth in AFC Wild Card game versus Miami.

December 24 – Houston wins first playoff game since 1961 by defeating Miami 17-9 in the Orange Bowl.

December 31 – Oilers continue playoff march with 31-14 win against New England before 61,297 chilled fans in Foxboro, Mass.

1979

January 7 – Houston playoff dreams end as Pittsburgh takes 34-5 victory in AFC Championship Game. Oilers welcomed by 50,000 loyal fans in the Astrodome as radio station KILT sponsors homecoming.

January 30 – Earl Campbell, Elvin Bethea, Robert Brazile and Curley Culp represent Houston in the Pro Bowl in Los Angeles.

August 3 – Oiler T Greg Sampson undergoes brain surgery which signals the end to a promising career.

December 10 – Before national television audience, Houston defeats division nemesis Pittsburgh 20-17, giving Oilers spot in 1979 playoffs.

December 17 – Several Oilers lock up individual titles: Earl Campbell is NFL rushing champion for the second consecutive year; Mike Reinfeldt captures the crown for most interceptions in NFL with 12; Toni Fritsch is the most accurate field goal kicker, connecting on 21-25 attempts; and Jesse Baker leads the AFC in QB sacks with 15 1/2.

December 23 – In first playoff game played in Houston since 1962, Oilers defeat Denver Broncos 13-7. Key offensive players Earl Campbell, Dan Pastorini and Ken Burrough are all injured in the contest.

December 29 – Oilers defeat San Diego 17-14 without injured Earl Campbell, Dan Pastorini and Ken Burrough. Backup QB Gifford Nielsen plays conservative offense as Rob Carpenter, who was injured earlier in the week and was on crutches the night before the game, gains 67 yards rushing in his best effort of the season. The big star of the game is S Vernon Perry, as he intercepts an NFL-record four passes in a playoff game.

1980

January 6 – In a rematch of the 1978 AFC Championship Game, the Steelers win 27-13 in a game that saw a controversial call keep Mike Renfro from scoring what would have been the tying score late in third quarter.

January 7 – In the wee hours of the morning, the Oilers return from Pittsburgh to an excited throng of 70,000 people at the Astrodome.

January 28 - Six Oilers represent Houston in the Pro Bowl: RB Earl Campbell, T Leon Gray, PK Toni Fritsch, LB Robert Brazile, S Mike Reinfeldt and DE Elvin Bethea.

September 15 – Before the largest stadium crowd to ever witness an Oilers' game (80,243), Houston defeats the Browns in Cleveland Stadium 16-7. The game was also televised before a national audience on Monday Night Football.

October 14 - Oilers acquire All-Pro TE Dave Casper from Oakland for undisclosed draft picks.

October 19 – Earl Campbell becomes only the second RB in the history of the Oiler franchise to rush for over 200 yards in a single game when he leads the Oilers to a 21-14 triumph over Tampa Bay with 206 yards. Club rushing record for single game is 216 yards by Billy Cannon (Dec. 10, 1961 vs. New York Titans).

October 26 – Earl Campbell ties NFL record for most consecutive 200-yard games rushing (two) with 202 yards vs. Cincinnati in the Astrodome. Campbell now shares record with O.J. Simpson (Buffalo, 1973, 1976). Oilers defeat Bengals 23-3.

December 4 – Houston's defense shuts out the Pittsburgh Steelers 6-0. Toni Fritsch provides all the points the Oilers need with two field goals. This marked the third evening prime-time win of the season for the Oilers as the game was played in the Astrodome before a sellout crowd and a national television audience. It marked the first shutout registered by the Oilers since a 47-0 win over the Chicago Bears. (November 6, 1977).

December 21 – Oilers clinch third playoff spot in as many years with 20-16 victory over the Minnesota Vikings in the Astrodome. Earl Campbell sets NFL record by rushing for over 200 yards in single game four times in one season. He finishes season with 1,934 yards, second highest total in NFL history behind O.J. Simpson's 2,003 yards in 1973. The Oilers must wait until the final game of the season to see who their playoff opponent will be, as their 11-5 record equals that of division foe Cleveland, but Oilers become Wild Card participant due to tie-breaker procedures.

December 28 – Oilers season comes to an end with disappointing AFC Wild Card loss at the hands of the eventual Super Bowl champion Oakland Raiders. The loss marks the third consecutive year that the Oilers have been eliminated from the playoff picture by the eventual Super Bowl champions (Pittsburgh Steelers in both 1978 and 1979).

December 31 – K.S. "Bud" Adams Jr., relieves Bum Phillips of his duties as Head Coach and General Manager. Ladd K. Herzeg is promoted from post of Senior Vice-President/Chief Administrative Officer to the position of Executive Vice-President and General Manager of the Oilers.

1981

January 3 – announce the selection of Ed Biles as their new head coach. Biles had been Oilers' defensive coordinator since 1975.

February 8 – Dick Nolan, former Head Coach for the New Orleans Saints and the San Francisco 49ers, is named defensive coordinator.

February 15 – Mike Holovak is named as Assistant General Manager by the Oilers.

September 6 – Oilers defeat Rams at season opener at Los Angeles 27-20 as rookie Willie Tullis returns kickoff 95 yards for score in final minute of game. Win gives Ed Biles his first as head coach of NFL club.

1982

January 19 – Former All-Pro S Ken Houston returns to Oilers as defensive assistant assigned to work with the DBs. Houston had been All-Pro performer before being traded to Washington where he retired following 1980 season.

January 31 – Oilers open 2.5 million dollar training facility less than two miles from Astrodome. Owner-President K.S. "Bud" Adams, Jr., provides funds for what is considered one of top facilities in the NFL.

February 3 – Oilers announce new three-year contract with Mutual Broadcasting System for radio rights to Houston's games. KTRH-AM in Houston will serve as flagship station.

March 18 - Oilers announce that head coach Ed Biles has been given a contract extension.

April 28 – Oilers select Penn State G Mike Munchak in first round of NFL draft. It is the first number one choice in the draft that Oilers have had since Earl Campbell was selected in first round in 1978.

May 3 - Computer added to Oilers offices to assist club with player personnel, college scouting, ticket and business operations as well as many other functions within the organization.

September 17 – Oilers acquire QB Archie Manning from New Orleans Saints in one-for-one swap for T Leon Gray.

September 20 – NFL Players Association strike announced.

November 16 – Settlement of 57-day player strike announced by NFL Management Council and NFL Players Association.

1983

January 2 - Oilers fall to Cincinnati Bengals 35-27 to conclude 1982

regular season play in a game that was re-scheduled from November 14 (canceled due to players' strike).

January 25 – Chuck Studley joins Oilers as defensive coordinator after successful stints with San Francisco 49ers (Super Bowl champs following '81 season) and Cincinnati Bengals.

February 1 – Oilers perennial All-Pro DE Elvin Bethea decides not to retire following 1982 season and will return for his 16th year in the NFL, all with the Oilers.

February 2 – Oilers announce promotion of Mike Holovak from Assistant General Manager to VP/Player Personnel.

April 23 – The Oilers announce trade of their second pick in first round to Los Angeles Rams for the third pick overall in draft. Oilers receive Rams' fourth-round choice in 1983 and fourth-round choice in 1984 for moving down one notch in first round.

April 24 – The Oilers announce their second trade in as many days involving Oilers' first-round draft pick. Oilers trade third choice overall in first round to Seattle for ninth choice overall in first round plus Seahawks' second- and third-round picks in 1983 (combining trades of April 24-25, Oilers moved from second position in first round to ninth and acquired Seahawks' second- and third-round choice in 1983 and Rams' fourth round choice in 1983 and 1984, a total of four additional picks).

April 26 – Oilers select T Bruce Matthews from USC in round one of NFL draft with the ninth choice in the round. Also, for first time since 1969, the Oilers had each of their choices through the first nine rounds.

August 4 – In preseason opener, ceremonies honoring Elvin Bethea's 16 years with the club occur at halftime. Bethea's jersey, No. 65, will be retired at the conclusion of the season.

October 10 - Head Coach Ed Biles resigns after two and one-half years as head coach.

October 11 – The Oilers appoint Defensive Coordinator Chuck Studley as interim head coach.

October 20 – Oilers trade QB Archie Manning and TE Dave Casper to Minnesota for second- and fourth-round picks in 1984 draft.

December 18 – Oilers close season with 20-10 loss at Baltimore in what would be the Colts' final game played in Baltimore before moving to Indianapolis.

1984

January 3 - The Oilers name Hugh Campbell as new head coach.

January 30 – Announcement is made that Kay Dalton will remain as offensive coordinator and also that Jerry Glanville will become new defensive coordinator.

February 3 – The Oilers announce that they win the "recruiting war" for free agent QB Warren Moon.

February 10 – Entire organization loses tremendous friend with the passing of radio talk-show host John Breen. Breen was first employee hired by the Oilers in 1959 and served in numerous front office capacities, including General Manager and Director of Player Personnel.

May 1 – Oilers draft Dean Steinkuhler among a total of 14 players during the one-day marathon. Of the 14 players selected, 10 were defensive players.

September 6 – Oilers and City of Houston celebrate 25th season of professional football at "Silver Salute," which is held on the floor of the Astrodome. The black-tie gala consists of dinner, dancing and an auction with all proceeds benefiting the Ronald McDonald House. This date is also proclaimed "Houston Oilers Day" by Mayor Kathryn J. Whitmire.

October 9 – Oilers trade RB Earl Campbell to New Orleans Saints for first round choice in 1985 draft. The Oilers also obtain C Jim Romano from Raiders for Houston's third- and sixth-round picks in 1985.

October 26 – Oilers announce that KODA-FM will be new flagship station for Oilers' radio broadcasts beginning in 1985. The Oilers and KODA-FM sign a multi-year contract.

November 11 – Oilers defeat Chiefs 17-16 in Kansas City after losing opening 10 games of the season, as Hugh Campbell gets first win as NFL head coach.

December 2 – Houston defeats Steelers in overtime thriller 23-20 for third win in four weeks before home crowd. Joe Cooper kicks winning field goal with 5:53 elapsed in extra period. It is the first overtime loss in Steeler history.

December 12 – G Mike Munchak is selected to play in the AFC-NFC Pro Bowl game in Honolulu.

December 17 – Warren Moon completes his first NFL season with 3,338 yards passing, breaking the team record set by George Blanda in 1961 (3,330). Tim Smith's 1,141 yards receiving enabled him to become third player in Oilers' history to post consecutive 1,000-yard receiving seasons after gaining 1,176 in 1983. Bill Groman (1960-61) and Charlie Hennigan (1963-64) were the others.

1985

July 1 – The Oilers sign 1983 Heisman Trophy winner Mike Rozier. Rozier was selected by the Oilers in the first round of the 1984 Supplemental Draft of USFL players.

July 2 - WR Drew Hill is acquired by the Oilers in a trade with the Los Angeles Rams.

August 3 – The Oilers battle the New York Giants in the annual NFL Hall of Fame Game in Canton, Ohio, with the Giants winning 21-20. The game also makes radio history as the first stereo broadcast of an NFL game on KODA-FM.

December 9 – Hugh Campbell is relieved of his duties as head coach. The club names Defensive Coordinator Jerry Glanville as interim head coach for the season's remaining two games.

1986

January 2 – The Oilers release seven assistant coaches from their employment contracts: John Devlin, Joe Faragalli, Gene Gaines, Ken Houston, Bruce Lemmerman, Bob Padilla and Al Roberts.

January 20 – Jerry Glanville signs a five-year contract as Head Coach of the Oilers.

February 2 – G Mike Munchak starts for the AFC in the annual Pro Bowl in Honolulu, Hawaii.

April 29 – The Oilers select Purdue QB Jim Everett with their first selection in the 1986 NFL Draft. The team follows by selecting Louisville WR Ernest Givins in the second round and RB Allen Pinkett of Notre Dame in the third round.

September 18 – The Oilers trade QB Jim Everett, the third player selected in the 1986 draft, to the Los Angeles Rams in exchange for G Kent Hill, DE William Fuller, the Rams' number one draft choices in 1987 and '88 and L.A.'s fifth rounder in 1987.

December 21 – Houston concludes the 1986 season on a positive note, defeating the Buffalo Bills 16-7. WR Drew Hill catches five passes for 114 yards giving him 1,112 yards for the season as he joins rookie Ernest Givins (1,062 yards) to form the 19th tandem in NFL history to each surpass the 1,000-yard receiving mark. In addition, QB Warren Moon throws for 208 yards to finish the year with 3,489 yards and break his own single-season club record. PK Tony Zendejas connects on all three of his field goal attempts and his 22 three-pointers establishes a new Oiler high.

1987

July 1 – The Oilers announce plans to retire the No. 34 jersey of former RB Earl Campbell, the leading rusher in club history. The ceremony is scheduled for August 13.

October 4 – The Oilers win their first "replacement" game in Denver 40-10 as QB Brent Pease throws for 260 yards and a TD and LB Eugene Seale returns an interception 73 yards for a touchdown.

October 25 – With the players' strike over, the Oiler "regulars" return to action with a 37-33 win over the Falcons as RB Mike Rozier rushes for 144 yards while rookie WR Curtis Duncan catches two TD passes including the game-winner.

October 28 – First-round draftee FB Alonzo Highsmith ends his holdout by agreeing to a multi-year contract.

November 3 – The Oilers acquire veteran T Bruce Davis from the Raiders for what later becomes a 1988 second-round draft choice.

November 4 – T/G Bruce Matthews ends his holdout by agreeing to terms with the Oilers.

December 15 – Along with several prominent Houston business leaders, K.S. "Bud" Adams, Jr., holds a press conference to announce that the goal of marketing 75% of the new Columbia Suites by December 15 has been met.

December 23 – The Oilers place three players on the AFC Pro Bowl roster, their largest contingent since 1981. Chosen to play in the Honolulu all-star game are S Keith Bostic, G Mike Munchak and RB Mike Rozier.

December 27 – The Oilers clinch their first playoff berth since 1980 as they

defeat the Bengals 21-17 before an SRO crowd at the Astrodome. Rookie FB Alonzo Highsmith scores two TDs and QB Warren Moon throws his 21st scoring pass of the season. That marks the most TD passes by an Oiler since George Blanda tossed 24 in 1963.

1988

January 3 – In an AFC Wild Card Playoff, the Oilers defeat the Seahawks 23-20 in overtime on Tony Zendejas' 42-yard field goal.

January 10 – The Oilers' season ends as the Broncos defeat them 34-10 in an AFC Divisional Playoff before 75,968 fans in Mile High Stadium.

April 21 – The Oilers acquire DE Sean Jones from Raiders along with L.A.'s second-round draft choice. Houston gives up one of its first-round draft picks, a fourth-round selection and changes places with Raiders in the third round.

May 6 – The Oilers announce that they will hold training camp at Southwest Texas State University in San Marcos. SWTSU thus becomes the Oilers' eighth training camp site since the team's inception in 1960.

May 17 - Oilers re-assign Mike Holovak as Assistant to the General Manager.

November 7 – The Oilers appear on Monday Night Football for the first time since 1982 and defeat the Cleveland Browns 24-17.

December 14 – The rosters for the AFC-NFC Pro Bowl are released and feature eight Oilers: DE Ray Childress, WR Drew Hill, G Bruce Matthews, QB Warren Moon, G Mike Munchak and RB Mike Rozier.

December 24 – The Oilers beat the Cleveland Browns 24-23 in an AFC Wild Card Playoff Game as RB Allen Pinkett scores two touchdowns.

1989

January 1 – In an AFC Divisional Playoff Game, the Oilers drop a 17-10 decision to the Bills before 79,532 fans at Rich Stadium in Buffalo.

February 1 – Executive Vice-President/General Manager Ladd K. Herzeg announces his resignation.

February 2 – The Oilers announce the promotion of Mike Holovak to General Manager, replacing Ladd Herzeg. Also, under NFL's new "Plan B" free agency, 21 Oilers are left unprotected while 37 are protected.

February 22 – The Oilers name Kevin Gilbride to the post of Quarterbacks Coach. He joins the club after serving as Offensive Coordinator at East Carolina.

April 1 – The Oilers end up losing 15 players and signing seven under the NFL's first "Plan B" free agency system.

April 7 – The Oilers sign QB Warren Moon to a new long-term contract. **September 24** – Despite a sellout crowd in the first game in the newly-expanded Astrodome, the Oilers lose to the Buffalo Bills, 47-41 in OT.

October 1 – The Oilers defeat the Miami Dolphins 39-7 as QB Warren Moon completes a career-best 82.6% of his passes (19/23). In addition, Houston's defense holds Dolphin QB Dan Marino to his worst game as a starter (11/29, 103 yds.).

October 22 – The Oilers record the ninth shutout in club history and their first in nine years (spanning 132 games) with a 27-0 whitewash of the Pittsburgh Steelers. Pittsburgh manages just 132 total yards, the fewest yards allowed by Houston in 12 seasons.

December 3 – The Oilers win at Pittsburgh 23-16 despite a blizzard and windchill temperatures of -20 degrees. RB Lorenzo White's one-yard run with 21 seconds remaining wins it as the Oilers claim sole possession of first place after the season's 13th game, the latest the team has been in first place in a season since 1967.

December 10 – The Oilers honor their 30th Anniversary "Dream Team" while defeating the T.B. Buccaneers 20-17.

December 20 – G Bruce Matthews, QB Warren Moon and G Mike Munchak are named starters for the February 4 Pro Bowl.

December 23 – In a regular season finale battle for the AFC Central Division title, the Oilers lose to the Cleveland Browns 24-20 on RB Kevin Mack's TD with 39 seconds left. The Oilers fall short after battling back from a 17-0 deficit as QB Warren Moon establishes personal bests for attempts (51), completions (32) and yards (414, most since George Blanda's 418 in 1961). Oilers set all-time single season attendance record with 451,027 fans, eclipsing 411,652 in 1978.

December 31 – In an AFC Wild Card playoff game, the Oilers lose a 26-23 OT decision to the Pittsburgh Steelers as PK Gary Anderson kicks a 50-yard field goal. Houston WR Ernest Givins catches 11 passes for 136 yards and two TDs.

MOON ERA

In February of 1984, the Oilers won a recruiting battle for a fivetime Canadian Football League champion quarterback named Warren Moon and by doing so, changed the future of the franchise. Houston had a leg up on the competition with the hiring of Hugh Campbell, who coached Moon for five seasons in Canada, just a month earlier. Moon would play 10 seasons for the Oilers and lead them to the playoffs in each of his final seven seasons (1987-93) with the team and earn six Pro Bowl invitations. Moon established many of the franchise's passing records, including career passing yards (33,685), career touchdowns (196), single season passing yards (4,690 in 1991), passing yards in a game (527 at KC in 1990) and career 300-yard passing games (38). His quick release, decision-making and mobility made him a perfect fit for the Oilers high-octane passing offense. Moon's reign at quarterback for the Oilers came to end with the advent of the salary cap prior to the 1994 season. Most of the Oilers' high-priced talent was released or traded away to comply with the new NFL structure, including Moon, who was traded to Minnesota in April 1994. In 2006, Moon became the first African-American quarterback to be inducted into the Pro Football Hall of Fame.

1990

January 6 – Jerry Glanville leaves his position as Oilers' head coach by "mutual agreement."

January 9 – Jack Pardee signs a five-year contract to become the 14th head coach in Houston Oiler history. Pardee joins the Oilers after enjoying a successful three seasons as the head coach at the University of Houston. January 30 – The Oilers extend the contract of Executive Vice President/ General Manager Mike Holovak. In addition, the team names former LBs Coach Floyd Reese to the newly-created position of Assistant General Manager and promotes Quarterbacks Coach Kevin Gilbride to Offensive Coordinator. Also, the team announces the signing of a multi-year contract that allows KTRH-AM/KLOL-FM to broadcast all Oiler football games beginning in 1990.

September 23 – The Oilers win their 1990 home opener 24-10 over the Indianapolis Colts as QB Warren Moon becomes the all-time leading passer in club history. Moon throws for 308 yards (plus three TDs) to surpass George Blanda's team record of 19,149 yards. The record fell on a third quarter seven-yard pass to WR Haywood Jeffires. WR Drew Hill catches ten passes for 123 yards to help key the victory.

October 14 – QB Warren Moon passes for 369 yards and a career-best five TDs as the Oilers hammer the Cincinnati Bengals 48-17. Moon thus becomes the first player in pro football history to throw for over 20,000 yards in two different leagues (21,228 in Canadian Football League).

December 9 – The Oilers shatter several team records while drubbing Cleveland 58-14. Included among the records set are most points in a game, in a quarter (31) and in a half (45). RB Lorenzo White ties a club mark with four rushing touchdowns, the first time that has been accomplished in the NFL in two years.

December 16 – The Oilers win a key road game, beating Kansas City 27-10 at Arrowhead Stadium. QB Warren Moon again supplies the big news, completing 27-of-45 passes for 527 yards. That represents the second-best single-game passing performance in NFL history. The record belongs to the Rams' Norm Van Brocklin, who threw for 554 yards against the New York Yanks on September 28, 1951. Moon had an opportunity to break the record but declined to do so based on the Oilers' comfortable lead. Almost overshadowed by Moon's effort was WR Haywood Jeffires catching nine balls for 245 yards (including an 87-yard TD), which marked the second best receiving day in Oiler history. Charles Hennigan had 272 receiving yards versus the Patriots on October 13, 1961.

December 19 – Six Oilers are named to the AFC squad for the Feb. 3 Pro Bowl. The six include starters G Bruce Matthews, QB Warren Moon and G Mike Munchak, plus reserves DT Ray Childress, WR Ernest Givins and WR Drew Hill.

RUN 'N SHOOT

Born in the 1970's under the offensive master "Mouse" Davis, the "Run 'N Shoot" offense and its concepts started to enter the NFL in the late 1980's. The Houston Oilers were one of the first teams to run the pass oriented offense that featured one running back and four wide receivers. The Oilers hired June Jones, a Mouse Davis disciple, in 1987 as quarterback coach and he integrated some of the "Run 'N Shoot" concepts into offense. Jones left following the 1988 season to join Wayne Fontes in Detroit. Kevin Gilbride, who also had worked with Davis, took over in 1989 and continued to mold the offense. With Jack Pardee's arrival as head coach in 1990, the Oilers offense became a full-time "Run 'N Shoot" offense, where in previous years it was only used in passing situations. During a three-year stretch (1990-92), the Oilers ranked first in the NFL in passing yards (avg. 4,485 passing yards per season) and second in total yards (avg. 5,954 yards per season). They set a then-franchise record for points scored in 1990 with 405. Warren Moon drove the offense and under his leadership the offense took flight and his receiving corps of Drew Hill, Haywood Jeffires, Ernest Givens and Curtis Duncan totaled unbelievable numbers as they tortured NFL defenses. Head coach Jack Pardee was relieved of his duties 10 games into the 1994 season and with that came the death of the "Run 'N Shoot" offense. New head coach Jeff Fisher moved the offense back to a conventional approach in 1995.

December 30 – Led by backup QB Cody Carlson, who played for the injured Warren Moon (dislocated thumb), the Oilers earn a Wild Card playoff berth by defeating the Pittsburgh Steelers 34-14 in the Astrodome. Carlson completes 22 of 29 passes for 247 yards and three TDs. With the victory, the Oilers end up in a three-way tie for first place with Cincinnati and Pittsburgh in the AFC Central.

1991

January 6 – The Oilers' 1990 season comes to a close as they are eliminated from the playoffs by the Cincinnati Bengals. Houston loses at Riverfront Stadium 41-14 in an AFC Wild Card game.

January 26 – It is announced that Earl Campbell has been voted into the Pro Football Hall of Fame. The announcement is made in Tampa, Florida. Campbell is to be enshrined on July 27.

May 17 – The Oilers and the City of San Antonio formally sign six-year contract which will allow the Oilers to hold training camp there. Trinity University is chosen as the host school.

September 16 – In a pre-game ceremony, Earl Campbell receives his Hall of Fame ring from Hall Executive Director Pete Elliott. In the game that follows, the Oilers defeat Kansas City 17-7 to signal the first 3-0 start in franchise history.

October 13 – In a 23-20 victory over the Jets at Giants Stadium, WR Haywood Jeffires ties Charlie Hennigan's 30-year-old team record for receptions in a game with 13 (186 yards). QB Warren Moon completes 35-of-50 passes for 423 yards, which is the fifth-best total in team annals. Also, WR Drew Hill surpasses Hennigan's 410 catches to become the all-time leading receiver in Oiler history.

November 3 – Despite a 16-13 OT loss at Washington, WR Drew Hill moves past WR Ken Burrough's 6,907 receiving yards to become the Oilers' all-time leader in that category.

November 10 – QB Warren Moon establishes career highs for completions (41) and attempts (56) as he throws for 432 yards, which is fourth best in team history, in Oilers' 26-23 OT victory over Dallas. Moon also passes Fran Tarkenton's 47,003 yards and moves into second place behind Ron Lancaster on all-time professional passing yards chart.

December 8 – The Oilers defeat the Steelers 31-6 in the Astrodome as Houston captures its first-ever undisputed AFC Central Division championship. QB Warren Moon throws for 254 yards and becomes just the third QB in NFL history (Miami's Dan Marino, San Diego's Dan Fouts) to have back-to-back 4,000-yard seasons.

December 15 - QB Warren Moon surpasses Dan Marino's NFL record

(378 in 1986) for completions in a season as the Oilers beat the Browns 17-14.

December 18 – Eight Oilers (tied NFL-best), including a league-high six starters are named to the AFC team for the February 2 Pro Bowl. The six starters include CB Cris Dishman, DE William Fuller, WR Haywood Jeffires, C Bruce Matthews, G Mike Munchak and LB Al Smith. DT Ray Childress and QB Warren Moon are also named to the squad although Childress was eventually unable to play because of a back/rib injury.

December 21 – WR Haywood Jeffires becomes just the fifth player in NFL history to record 100 receptions in a single season despite the Oilers' 24-20 road loss to the Giants. Coupled with Drew Hill's 90 catches, that pair's 190 represents the most receptions by two teammates in one season in league annals. In addition, QB Warren Moon eclipses Dan Marino's NFL record (623 in 1986) for attempts in a season. DE William Fuller registers his 15th sack of the season and thus becomes the first Oiler ever to lead the conference in that category.

December 29 – The Oilers defeat the New York Jets 17-10 in an AFC Wild Card playoff game before 61,485 fans in the Astrodome. S Bubba McDowell intercepts two key passes inside the Oiler five-yard line to preserve the win.

1992

January 4 – After leading for most of the game, the Oilers end up losing a 26-24 decision to the Denver Broncos in an AFC Divisional Playoff game in front of 75,301 fans at Mile High Stadium. PK David Treadwell's 28-yard field goal with 16 seconds left in the game proves to be the deciding points. The loss mars a great performance by Oiler QB Warren Moon, who completes 75% of his passes (27 of 36) for 325 yards and three touchdowns.

March 6 – The Oilers name Steve Underwood as General Counsel. Underwood joins the Oilers from the Houston firm of Caldwell and Hurst where he has handled most of the team's legal work since 1977.

August 1 – The Oilers defeat the Dallas Cowboys 34-23 in the American Bowl in Tokyo, Japan, which marks Houston's first game outside of the United States.

August 31 – The Oilers and QB Warren Moon reach agreement on a new multi-year contract that includes a settlement of a controversial escalator clause

September 29 – The Oilers sign free agent WR Webster Slaughter to a two-year contract. Slaughter had been one of four players who were declared free agents by a Minneapolis judge on September 24.

October 11 – In a 38-24 win at Cincinnati, QB Warren Moon ties a personal best with five TD passes to eclipse George Blanda's team record for career touchdown passes (165, Moon now has 169). Also, WR Haywood Jeffires catches three TD passes to tie the franchise record, and RB Lorenzo White rushes for a career-best 149 yards.

October 18 – QB Warren Moon becomes the leading passer in professional football history by surpassing Ron Lancaster's 50,535 yards (in 19 years). After the Oilers' heartbreaking 27-21 loss at Denver, Moon now has 50,589 yards. Moon's total, accumulated in less than 15 seasons, includes 21,228 yards in the CFL and 29,361 yards in the NFL.

November 15 – In Houston's 17-13 win at Minnesota, QB Warren Moon suffers a fractured upper left arm on a fourth quarter hit by Viking S Vencie Glenn and misses the next five games. Despite the injury, Moon becomes just the 14th NFL QB to surpass 30,000 passing yards as he accomplishes that faster (125 games) than any player in league history except for Miami's Dan Marino (114 games).

November 26 – Subbing for the injured Warren Moon, QB Cody Carlson throws for a career-high 338 yards as the Oilers defeat the Lions 24-21 on Thanksgiving Day in Detroit.

December 11 – After being diagnosed with kidney cancer, Offensive Coordinator Kevin Gilbride undergoes surgery for the removal of his cancerous kidney. He misses two games as Receivers Coach Chris Palmer and injured QB Warren Moon help to handle Gilbride's game day responsibilities.

December 23 – An NFL-best nine Oilers earn Pro Bowl honors with four players designated as starters for the February 7 game. The starters include WR Haywood Jeffires, C Bruce Matthews, G Mike Munchak and LB Al Smith. The Houston reserves feature DT Ray Childress, WR Curtis Duncan, WR Ernest Givins, QB Warren Moon and RB Lorenzo White. The inclusion of Jeffires, Givins and Duncan represents the first time ever that three receivers from the same team have been designated as Pro Bowlers.

December 20 – Shortly after their exciting, come-from-behind 17-14 win at Cleveland, the Oilers learn that they have clinched a playoff berth for the sixth straight season. That represents the longest current post-season streak in the NFL.

December 27 – As Houston routs Buffalo 27-3 in the regular season finale, WR Haywood Jeffires catches six passes to finish with 90 receptions. He thus leads the AFC in that category for the third straight season, becoming only the second player since the 1970 AFL-NFL merger to accomplish that feat.

1993

January 3 – The Oilers lose a 41-38 OT decision at Buffalo in an AFC Wild Card playoff game. QB Warren Moon completes 36 of 50 passes for 371 yards and four first-half touchdowns.

January 29 – The Oilers name Buddy Ryan as the team's defensive coordinator.

July 2 – NFL Commissioner Paul Tagliabue rules in a dispute between the Oilers and Washington. Tagliabue completes a trade which sends Washington LB Wilber Marshall to Houston in exchange for the Oilers' thirdround draft choice in 1994 and their fifth-round selection in 1995.

November 21 – RB Gary Brown explodes for 194 rushing yards to lead Houston to its fifth consecutive win, a 27-20 victory at Cleveland. Brown's rushing total is the highest by any AFC back in three years and the most by an Oiler in 13 years. His back-to-back running sum of 360 yards is also the team's best in 13 seasons. Brown becomes the first NFL back in ten years to gain over 100 yards in his first two career starts.

November 28 – In the Oilers' 23-3 Astrodome victory over the Steelers, WR Ernest Givins passes Drew Hill's 480 catches to become Houston's all-time leading receiver.

December 5 – As Houston captures its seventh straight win with a 33-17 home decision over Atlanta, the Oilers' defense forces seven turnovers (including a team record-tying six interceptions) for its highest such total in 16 years.

December 14 – Oilers DT Jeff Alm commits suicide following the death of his best friend in a traffic accident. The Oilers hold a memorial service for their teammate the following day.

December 19 – The Oilers clinch their second outright AFC Central Division championship with a 26-17 win over the Steelers at Three Rivers Stadium. Houston thus cements a playoff berth for the seventh consecutive season, the longest current streak in the NFL. The Oilers also become just the second team since the 1970 AFL-NFL merger to go undefeated within the AFC's Central Division (also 1975 Steelers). Against Pittsburgh, PK Al Del Greco surpasses the team record of 115 points in a single season.

December 28 – G Mike Munchak establishes an Oiler record by being named to the Pro Bowl for the ninth time (Elvin Bethea had eight appearances).

1994

January 2 – The Oilers close the regular season with their club record 11th consecutive win, a 24-0 shutout of the Jets in the Astrodome. The winning streak is the longest in the NFL in nine years as the Oilers become just the fifth team in league history to close a season with 11 straight victories. The Oilers also set a franchise record with 12 wins for the season and go undefeated in both November and December for just the third time ever. Amazingly, RB Gary Brown finished with 1,002 yards in just eight starts.

January 27 – The Oilers promote Assistant General Manager Floyd Reese to the position of Executive Vice-President/General Manager. Reese succeeds Mike Holovak, who assumes the title of Vice-President/Player Personnel and Scouting.

February 9 – Houston names Jeff Fisher as its new Defensive Coordinator, replacing Buddy Ryan, who left the Oilers to become General Manager/Head Coach of the Arizona Cardinals.

April 13 – The Minnesota Vikings announce that they have reached an agreement to acquire QB Warren Moon from the Oilers in exchange for draft choices.

August 15 – The Oilers defeat the Dallas Cowboys 6-0 before 112,376 fans at Azteca Stadium in Mexico City. The in-house attendance is the largest ever for an NFL game.

September 4 – WR Ernest Givins becomes Oilers' all-time receiving yardage leader, surpassing Drew Hill's mark of 7,477. Givins would end the season with 7,935 yards on 542 career receptions.

November 6 – G Mike Munchak, who announced his retirement on July 21, 1994 to join the Oilers under the title of Assistant to Football Operations, is honored by Oiler Owner/President K.S. "Bud" Adams, Jr., by having his No. 63 jersey retired at halftime ceremonies of Oilers-Steelers game.

November 14 – After a 1-9 start, Head Coach Jack Pardee and Assistant Head Coach/Offense Kevin Gilbride are relieved of their duties. Jeff Fisher is elevated to title of Head Coach/Defensive Coordinator.

December 24 – Houston closes out season with 24-10 victory over the N.Y. Jets for Fisher's first win as a head coach.

1995

January 5 – Oilers announce that Jeff Fisher will remain as head coach, officially becoming the 15th head coach in franchise history.

January 17 – As his first hire, Fisher brings in Jerry Rhome under the title of Offensive Coordinator.

March 3 – The Oilers jump into the free-agent pool and sign the NFL's all-time leading kickoff returner, Mel Gray. Gray joins the Oilers after successful stints with the Detroit Lions and New Orleans Saints.

March 7 – The team announces five-year contract with KHTV/Channel 39 to broadcast Oilers' preseason games. The pact reunites the team and KHTV, which carried Oilers preseason action in '89.

March 23 – Houston lures in one of the most coveted unrestricted free agents by signing C Mark Stepnoski from the Dallas Cowboys.

March 28 - The Oilers sign veteran QB Chris Chandler from the Rams.

April 22 – With the third overall choice in the draft, Houston selects Alcorn State QB Steve McNair.

July 25 – QB Steve McNair signs contract at press conference held at Oilers' training camp.

August 11 – Tennessee newspaper reports that Nashville Mayor Phil Bredesen is meeting with Oiler officials. Nashville is willing to build new stadium if it will attract a professional team. K.S. "Bud" Adams, Jr. and Bredesen execute an agreement that gives the City of Nashville a 70-day exclusive negotiating period with the Houston Oilers to build a stadium and relocate the team.

August 19 – Oilers-Chargers preseason game is canceled by NFL after field is deemed unplayable for safety reasons.

September 3 – The Oilers travel to Jacksonville and defeat the Jaguars 10-3 in the expansion team's inaugural game.

September 24 – QB Chris Chandler connects on 23 of 26 passes for 352 yards and four touchdowns, leading Oilers to a 38-28 win over the Bengals at Riverfront Stadium. Chandler's 88.46 completion percentage misses the NFL record by one completion. Chandler, who hooked up with rookie WR Chris Sanders on touchdown passes of 58 and 46 yards, is named AFC Offensive Player of the Week.

November 2 – Oilers' long-time equipment assistant Bill "Mojo" Lackey passes away after a massive stroke.

November 5 – Oilers win 37-10 over Browns and dedicate game to "Mojo" and his family. The win marks the Oilers' largest margin of victory at Cleveland since a 40-10 decision on Oct. 12, 1975.

November 12 – K.S. "Bud" Adams, Jr. and the Oilers announce the establishment of the Bill "Mojo" Lackey Memorial Award, which would be given to the player, coach or front office staff member that best exemplifies the qualities of the former equipment assistant. A \$10,000 check is given to the winner to be awarded to charity in his or her name.

November 16 – K.S. "Bud" Adams, Jr. and Nashville Mayor Phil Bredesen sign a relocation agreement to move the Oilers to Tennessee.

December 14 – G Bruce Matthews, S Blaine Bishop, CB Darryll Lewis and C Mark Stepnoski are selected to the Pro Bowl. Matthews sets the Oiler mark for consecutive selections with his eighth consecutive Pro Bowl honor.

December 17 – Paul "Hoss" Noska, equipment assistant, is honored with the first Bill "Mojo" Lackey Memorial Award.

1996

March 26 - Oilers sign veteran WR Willie Davis from the Kansas City Chiefs.

April 20 – After trading down in the first round (from 9th to 17th) to acquire extra picks from Oakland, General Manager Floyd Reese and Head Coach Jeff Fisher execute a trade with the Seattle Seahawks to move back up

McNAIR AND GEORGE

First round draft picks in consecutive years, QB Steve McNair (drafted in 1995) and RB Eddie George (drafted in 1996) became the centerpieces of a team that advanced to the playoffs in four of five years (1999, 2000, 2002, 2003). From 1997, McNair's first season as a starter, until Eddie George's final season as a Titan in 2003, the two combined to pull the franchise to new heights, including the team's first Super Bowl appearance (XXXIV).

The duo started in the same backfield 107 times during their seven seasons together and posted a 67-40 record (.626 winning percentage) in those games, and 5-4 in postseason. The 2003 season would be memorable for both as McNair was named Co-MVP of the NFL, becoming only the franchise's second player to garner the honor (Campbell in 1979) and George became the franchise's all-time leading rusher, passing Earl Campbell and becoming only the 17th running back to reach 10,000 career rushing yards.

Each player personified toughness with legendary stories told of McNair returning from injuries to lead his team to victory and George never missing a start in his eight year franchise career - 128 games - which represented the most consecutive starts in NFL history for a running back to start a career.

On June 12, 2019, Titans controlling owner Amy Adams Strunk announced that McNair's No. 9 jersey and George's No. 27 jersey would be retired by the club.

to the 14th spot in the 1996 draft to select Heisman Trophy winner Eddie George from Ohio State. Sent to the Seahawks in the trade was DT Glenn Montgomery.

April 30 – The National Football League approves the team's relocation to Nashville in a special owners' meeting held in Atlanta, Ga.

May 3 – Adding more weapons to the offense, the Oilers agree to terms with RB Ronnie Harmon from the San Diego Chargers.

May 7 – Voters of Davidson County in Nashville, Tenn., overwhelmingly approve a referendum held to decide on the use of public funding for a new downtown stadium.

October 20 – With a 22-yard field goal, K Al Del Greco sets the club record for most career field goals, surpassing K Tony Zendejas (117).

October 27 – Del Greco kicks the longest field goal in team history with a 56-yarder at the end of the first half versus the 49ers.

November 17 – In a clash with the Miami Dolphins, G Bruce Matthews becomes the Oilers' all-time leader in games played with his 211th contest, breaking Elvin Bethea's mark of 210. Matthews would go on to also set the team marks for most consecutive games played and started.

December 12 – G Bruce Matthews, S Blaine Bishop, C Mark Stepnoski and ST player John Henry Mills are selected to the Pro Bowl. Matthews extends the Oiler mark for consecutive selections (9) and ties G Mike Munchak for most overall selections (9).

December 15 – Oilers play their final game in Houston with a 21-13 loss to the Cincinnati Bengals in the Astrodome.

December 22 – RB Eddie George finishes the 1996 season with 1,368 yards rushing en route to Rookie of the Year accolades. In addition, George's ground totals were only 82 yards shy of RB Earl Campbell's rookie record of 1,450. On this day, George would also help the Oilers to a 24-21 win over the Baltimore Ravens for a franchise-best 6-2 road record.

1997

January 1 – The team promotes linebackers coach Gregg Williams to defensive coordinator.

January 3 – After relieving Jerry Rhome of his duties, the Oilers make wide receivers coach Les Steckel the team's offensive coordinator/quarterbacks coach.

February 24 – Oilers trade QB Chris Chandler to the Atlanta Falcons for two 1997 draft choices (4th and 6th).

May 3 – City of Nashville holds ground-breaking ceremonies for the team's downtown stadium.

May 8 – After formulating an agreement earlier with Harris County (Houston), K.S. "Bud" Adams, Jr. and Astrodome USA owner Drayton McLane, Jr. reach a settlement for the final year of Oilers' lease at the Astrodome. Under appointed mediator Alice Oliver Parrott, the two sides clear the biggest step in the team's ability to play games in Tennessee for the 1997 season.

June 5 – Oilers reach agreement with Memphis Sports Authority, clearing the way for the team to play its games in the Liberty Bowl.

June 12 – Oilers hold press conference in Nashville to formally announce the club's intention to play the 1997 season in Tennessee, and introduce an inaugural patch and logo which merges the Oilers traditional "Oil derrick" with the Tennessee state flag.

July 18 – Oilers players report to Tennessee State University for their first training camp in the state of Tennessee. Also, Oilers sign DE Kenny Holmes, 1997 first-round selection, to a four-year contract.

July 19 – Oilers sign GM Floyd Reese to a four-year extension running through 2001 season.

August 2 - Oilers play first preseason game of 1997 season at Liberty Bowl in Memphis, falling to the New Orleans Saints 21-12.

August 9 – Oilers play their first ever game at Vanderbilt Stadium, an 18-12 preseason loss to Washington.

August 15 – Oilers move into their temporary training facility in Bellevue.

August 23 – Oilers promote Don MacLachlan to Executive Vice President of Marketing, Broadcasting, and Ticketing.

August 27 - Oilers sign free agent SS Blaine Bishop.

August 31 – Oilers open their inaugural season in the state of Tennessee with a 24-21 overtime win over the Oakland Raiders at Liberty Bowl. RB Eddie George ties Billy Cannon's franchise record for rushing yards in a game with 216 yards on 35 carries. With the game-winning field goal in overtime, K Al Del Greco becomes the Oilers all-time points leader, surpassing George Blanda's total of 596 points.

October 27 - In their first-ever trip to Arizona, the Oilers defeat the Cardinals 41-14.

November 27 – Oilers defeat Dallas 27-14 on Thanksgiving Day in front of a national-television audience. It marked the first regular season game in Texas for the Oilers since their move to Tennessee.

December 11 – G Bruce Matthews, RB Eddie George, and SS Blaine Bishop are selected to the Pro Bowl. Matthews extends the mark for consecutive selections (10) and surpasses G Mike Munchak for most overall selections (9).

December 14 – Oilers fall to the Baltimore Ravens 21-19 in the final game at Baltimore's Memorial Stadium. It marked the second time the Oilers closed the stadium, because on Dec. 18, 1983, the Oilers played at the Baltimore Colts in what would be their final game in Baltimore.

December 21 – Oilers close their inaugural season in Tennessee with an 8-8 record after a 16-6 win over Pittsburgh in Memphis.

1998

February 14 – Oilers agree to terms with free agent WR Yancey Thigpen from Pittsburgh.

February 19 – Oilers agree to terms with free agent P/K Craig Hentrich from Green Bay.

February 24 – Oilers reach agreement with Shelby County Sports Authority and Memphis Park Commission to be released from the final year of their lease at the Liberty Bowl.

March 4 – Oilers and Vanderbilt University reach tentative agreement for the Oilers to play at Vanderbilt Stadium for the 1998 season.

March 11 – Oilers agree to terms with free agent TE Jackie Harris from Tampa Bay.

April 16 – A tornado rips through Nashville, damaging three cranes and 10 portable trailers at the Oilers East Bank Stadium construction site.

April 18 – In the franchise's first draft as the Tennessee Oilers, the club selects WR Kevin Dyson from Utah with its first-round selection (16th overall) in the NFL Draft.

HOUSTON OILERS TO TENNESSEE TITANS

After trying unsuccessfully for many years to construct a deal with the city of Houston for a new football or multi-use stadium, Oilers owner K.S. "Bud" Adams, Jr. decided that moving his franchise to another city might be the only solution left to keep the team financially competitive. In the spring of 1995, research was completed and several cities were identified as desirable for relocation and at the top of the list was Nashville, Tenn.


In the summer of 1995, Adams contacted Nashville's mayor, Phil Bredesen, to see if the city would be interested in having the team relocate to the region. A 70-day exclusive negotiating period was agreed to and in November the two had signed a relocation agreement that would bring the Oilers to Nashville. In April of 1996, the NFL approved the team's relocation and on May 7th, the voters of Davidson County approved a referendum on using public funding for the new downtown stadium.

Dec. 15, 1996 would mark the Oilers final home game at the Astrodome in Houston – a 21-13 loss to Cincinnati in front of 15, 131 fans. In May of 1997, the team reached a settlement with the Astrodome that let them escape the final year of the contract and allowing the team to play the 1997 season in Tennessee.

With the new stadium in Nashville still two years from completion, the team decided to play at Memphis' Liberty Bowl until the stadium was complete. The Tennessee Oilers opened their inaugural season in the state of Tennessee with a 24-21 overtime win over the Oakland Raiders at the Liberty Bowl in front only 30,000 fans.

The Oilers struggled with low attendance throughout the 1997 season and by March of 1998, the Oilers reached an agreement to play the 1998 season at Vanderbilt Stadium in Nashville. Crowds at Vanderbilt Stadium were an improvement from the previous year, but the team could only muster a 3-5 home mark. During the 1998 season, Adams announced the Oilers name would be retired and the team would be renamed the Titans as they entered their new stadium for the 1999 season.

In April of 1999, the team unveiled their new Titans uniforms and in August the team played its first game at Nissan Stadium (named Adelphia Coliseum at the time. The 1999 season ended with the franchise's first Super Bowl berth in the team's 40-year history. A total of 20 players endured the entire odyssey of playing in Houston in 1996, Memphis in 1997, Vanderbilt in 1998 and LP Field in 1999.



Bud Adams presents Nashville Mayor Phil Bredesen with an official team jersey.

April 23 - Oilers finalize deal to play at Vanderbilt Stadium for the 1998

May 15 – Oilers finalize deal to acquire land in MetroCenter for a permanent practice facility to be finished in the summer of 1999.

May 28 – Oilers reach agreement with Tennessee State University to hold the Oilers 1998 Training Camp on TSU's campus. It marks the first time in club history that the Oilers have had consecutive training camps outside the state of Texas.

July 29 – Owner K.S. "Bud" Adams, Jr., listens to the Tennesssee fans and announces that he will change the name of the team. An advisory council is later formed to research names and a "Guess the Name" contest is introduced to fans to gain additional feedback.

Oct. 18 - Oilers win first home game in Nashville, a 44-14 victory over Cincinnati.

Oct. 29 – Former Oiler and nine-time Pro Bowl Guard Mike Munchak is announced among 76 nominees for the Pro Football Hall of Fame.

Sept. 12 – Oilers play first regular season home game in Nashville vs. San Diego Chargers.

Nov. 4 - First Oilers coach, Lou Rymkus, passes away at 78.

Nov. 14 – Oilers owner K.S. "Bud" Adams, Jr., announces that the Oilers will become the "Tennessee Titans" beginning in 1999. "We wanted a new nickname to reflect strength, leadership and other heroic qualities," Adams said.

Dec. 22 – Oilers owner K.S. "Bud" Adams, Jr., unveils new Tennessee Titans logo and colors, featuring the fire of the Titans and exemplifying power, strength, knowledge and excellence. "I feel we have developed a logo that fans throughout the state of Tennessee and around the country will embrace for years to come," Adams said.

Dec. 26 - Oilers era comes to end against Minnesota Vikings.

1999

January 1 – G Bruce Matthews and P Craig Hentrich earn All-Pro honors. **February 8** – G Bruce Matthews, P Craig Hentrich, RB Eddie George & TE Frank Wycheck represent AFC in Pro Bowl.

February 26 - Steve Walters (WR's) and Jim Washburn (DL) added to coaching staff.

April 13 – Titans unveil new uniforms and helmets before packed crowd at the new stadium.

April 17 – Titans make Florida DE Jevon Kearse their first selection in the 1999 NFL Draft.

May 3 – Veteran players tour stadium and practice facilty. Mr. Adams presents pair of tickets to each stadium worker in appreciation of their hard work

May 3 – George Henshaw promoted to Assistant Head Coach/Running game. Jim Schwartz added to staff as Defensive Assistant/Quality Control Coach.

May 8 – Final auditions determine first ever Titans cheerleading squad.

May 13 - 11-time Pro Bowl offensive lineman Bruce Matthews re-signs with team.

May 14 - Stadium lights turned on for 100-hour test.

May 17 – Titans announce that 1999 training camp will be held at Baptist Sports Park in Bellevue.



Eddie George, Frank Wycheck, Craig Hentrich and Blaine Bishop model the Titans' new uniforms in 1999.

HOME SWEET HOME

The newly-named Tennessee Titans opened their new stadium, Adelphia Coliseum (eventually to be named Nissan Stadium) with the regular season opener on Sept. 12, 1999 against the Cincinnati Bengals. The back and forth game would end with the Titans hanging on for a 36-35 win. The win would start a historic streak of 12 consecutive wins to open the new stadium. The 12 consecutive wins were the most in the modern era for a new stadium (Texas Stadium, 9 wins in 1971) and one short of the all-time record by the Buffalo Americans in 1920. The Titans first loss in their new home would come against the Baltimore Ravens on Nov. 12, 2000. The winning streak actually began in the spring of 1998, when a devastating tornado ripped through Nashville, but only gave a glancing blow to the under construction stadium and sparing it from destruction.

May 18 - Stadium sod is laid down.

July 8 - Adelphia Coliseum name and logo are unveiled at a downtown

July 23 - Titans name former Minnesota Senior Vice President Jeff Diamond President and Chief Operating Officer, and agree to terms with former Pittsburgh Pro Bowl quarterback Neil O'Donnell.

July 27 - The Titans sign their first-round draft selection, Florida DE Jevon Kearse, to a multi-year contract.

August 15 - The Tennessee franchise plays its first preseason game under the name Titans, a 22-20 loss at Kansas City. The game is the first in franchise history played in a uniform other than the

August 27 - Titans defeat Atlanta, 17-3, in the first preseason game at Adelphia Coliseum.

September 2 - Owner K.S. "Bud" Adams, Jr. and his wife, Nancy, announce the creation of the Tennessee Titans Foundation, an organization established to serve the charitable interests of the state of Tennessee by providing financial support and other resources to non-profit Faith Hill sings at inaugural game organizations, enriching and strengthening of the new stadium. communities throughout the state. Adams donates \$500,000 to start the foundation.



September 5 - Cornerback Darryll Lewis, the team leader in interceptions in each of the past five seasons, is released.

September 12 - Al Del Greco kicks a 33-yard field goal to lift the Titans to a 36-35 win over Cincinnati in the first regular season game and victory at Adelphia Coliseum. The win, in front of 65,272 fans, is the team's first as the Titans, and quarterback Steve McNair passes for a career-high 341 yards in the victory.

September 26 - The team wins its first road contest as the Titans, a 20-19 victory at Jacksonville sealed by a Samari Rolle interception in the end zone with under a minute remaining.

October 31 - Steve McNair returns after missing five games because of a back injury to lead the Titans to defeat the previously-unbeaten St. Louis Rams, 24-21 at Adelphia Coliseum. McNair is named Miller Lite NFL Player of the Week for his performance in the victory.

December 19 - Tennessee clinches the franchise's first playoff berth since 1993 with a 30-17 win over Atlanta at Adelphia Coliseum.

December 22 - G Bruce Matthews, RB Eddie George, DE Jevon Kearse and TE Frank Wycheck are named to the AFC team for the Pro Bowl. Matthews extends his franchise records for consecutive and overall selections (12), and Kearse becomes the first rookie defensive end selected to the Pro Bowl in AFC history and the first in the NFL since 1978. December 26 - Tennessee defeats Jacksonville for the fourth consecutive time, a 41-14 victory in which Steve McNair throws five touchdown passes. McNair earns his first AFC Offensive Player of the Week and his second Miller Lite NFL Player of the Week honor this season for his efforts. The win completes the first unbeaten home regular season in club history.

2000

January 8 - In a play known as the "Music City Miracle," Kevin Dyson returns a Frank Wycheck lateral on a kickoff return 75 vards for a touchdown, lifting the Titans to a 22-16 victory in the AFC Wild Card playoff game over the Buffalo Bills. The improbable play, which occurred with just 16 seconds remaining in the game, gives the franchise its first playoff win in Tennessee in addition to its first since 1993.

January 16 - Eddie George rushes for 162 yards, including a 68-yard touchdown run, as the Titans defeat the Indianapolis Colts, 19-16, in an AFC Divisional Playoff game at the RCA Dome.



Kevin Dyson races down the sideline in the Music City Miracle.

January 23 - The Titans beat Jacksonville

for the third time of the season and fifth consecutive time, using 23 secondhalf points en route to a 33-14 win at Alltel Stadium in Jacksonville. Steve McNair runs for two touchdowns and Derrick Mason returns a kickoff 80 yards in the win. The win sends Tennessee to its first Super Bowl in franchise history and its first AFC/AFL Championship since 1961.

January 30 - The Titans fall short in their quest to win Super Bowl XXXIV, as Kevin Dyson is stopped one yard short of the end zone on the final play of the game in a 23-16 St. Louis Rams victory.

February 16 – The Titans sign unrestricted free agents LB Randall Godfrey



The Titans battle the Rams at Super Bowl XXXIV in Atlanta.

(Dallas) and T Fred Miller (St. Louis).

March 7 - Mike Heimerdinger is named offensive coordinator, replacing Les Steckel.

March 13 - Craig Johnson (quality control/offense) and Ronnie Vinklarek (quality control/defense) are added to the coaching staff, while Jim Schwartz is promoted to linebackers coach.

June 15 - The Titans extend the contract of Head Coach Jeff Fisher and expand his title to Executive Vice President.

July 19 - The Titans extend the contract of RB Eddie George.

August 14 - The Titans host Monday Night Football for the first time since moving to Tennessee. A sell-out crowd of 68,072 at Adelphia Coliseum watch the Titans defeat St. Louis, 30-3, in a preseason Super Bowl XXXIV

October 16 - The Titans host their first regular season Monday Night Football game at Adelphia Coliseum, a 27-13 victory over the Jacksonville Jaguars.

November 12 - Tennessee's NFL record of 12 consecutive victories to open a new stadium ends in a 24-23 loss to the Baltimore Ravens.

December 14 – S Blaine Bishop, RB Eddie George, T Brad Hopkins, DE Jevon Kearse, KR Derrick Mason, G Bruce Matthews, CB Samari Rolle and TE Frank Wycheck are named to the AFC team for the Pro Bowl. QB Steve McNair is added as an alternate, giving the Titans nine players on the Pro Bowl roster, the most for the franchise since nine players were selected in 1992.

December 17 – At Cleveland, Bruce Matthews passes brother Clay on NFL games played list at 279 games. Both are honored in pre-game ceremony. **December 25** – The Titans clinch the AFC Central Division Championship with a 31-0 victory against the Dallas Cowboys, earning a 13-3 record for the second-consecutive season and home-field advantage throughout the playoffs. The defensive unit finishes the season ranked first overall in the NFL.

2001

January 7 – Baltimore defeats the Titans, 24-10, in an AFC Divisional Playoff game at Adelphia Coliseum.

February 1 – Defensive coordinator Gregg Williams is hired as head coach of the Buffalo Bills.

February 2 – Jim Schwartz is promoted to defensive coordinator.

February 6 – Gunther Cunningham, former Kansas City Chiefs head coach, is named assistant head coach defense/linebackers.

February 22 - Everett Withers is named defensive backs coach.

March 2 - The Titans re-sign unrestricted free agent WR/KR Derrick Mason, who set an NFL record in 2000 with 2,690 all-purpose yards.

March 7 – The Titans agree to terms with unrestricted free agent K Joe Nedney from the Carolina Panthers.

March 8 – Former Pro Bowl safety Chuck Cecil is hired as defensive quality control coach.

March 28 – The Titans agree to trade their first pick (29th overall) in the 2001 NFL Draft to the St. Louis Rams for defensive end Kevin Carter.

April 21 – The Titans select DB Andre Dyson with their first selection (2nd round/60th overall) in the 2001 NFL Draft.

May 22 – The NFL announces its plans to realign divisions beginning in 2002, placing the Titans in the new AFC South with the Jacksonville Jaguars, Indianapolis Colts and expansion Houston Texans.

August 4 – Mike Munchak, Titans offensive line coach and former Houston Oilers guard, is inducted in the Pro Football Hall of Fame after being selected for enshrinement on Jan. 27.

September 25 – Former Nashville Kats (Arena Football League) Head Coach Pat Sperduto is hired as director of arena football league operations. **October 7** – Starting at center in Baltimore, Bruce Matthews plays in his 283rd NFL game and surpasses Jim Marshall for first place on league's all-time list for games played among non-kickers.

December 30 – Eddie George records a season-high 130 yards rushing against Cleveland, marking the 30th 100-yard game of his career. Additionally, George becomes the first RB in franchise history to post 200 career pass receptions.

2002

January 2 – Bruce Matthews is named to his 14th consecutive Pro Bowl, tying him with Merlin Olsen for the most Pro Bowl selections in league history. Jevon Kearse also is selected for the third consecutive year.

April 5 – The team begins its fifth annual Tennessee Titans Caravan. With 16 players plus staff participating, Titans Caravan V goes on to make 64 stops, including 27 schools, in Tennessee, Kentucky and Alabama over a two-week period.

April 20 – The Titans select DT Albert Haynesworth with their first pick (15th overall) in the 2002 NFL Draft.

April 30 – Titans owner K.S. "Bud" Adams announces that he has purchased an expansion Arena Football League team that will begin play in Nashville in 2004. The team will keep the name of the previous AFL team that played in Nashville, the Nashville Kats.

May 15 – The Titans reach an agreement with Citadel Communications to move the Titans' flagship radio station to Nashville's 103 WKDF (103.3 FM)

May 30 – Craig Johnson is promoted to quarterbacks coach. Ned James is hired as offensive assistant.

June 4 – The Titans reach a tentative agreement with Adelphia Business Solutions to have Adelphia's name removed from the coliseum, pending court approval.

July 15 - Offensive lineman Bruce Matthews officially announces his NFL retirement from the offices of Titans owner K.S. "Bud" Adams, Jr., in Houston, Texas

September 7 – Titans owner Bud Adams unveils his team's PSL Founder's Club display at Coliseum.

December 1 – RB Eddie George becomes franchise's all-time leading rusher, passing Earl Campbell, in victory at New York Giants.

December 8 – Former Titans/Oilers offensive lineman Bruce Matthews is inducted into Titans' Hall of Fame and has his jersey retired during special halftime ceremony during Colts game.

December 22 – Titans clinch inaugural AFC South Division with 28-10 victory at Jacksonville.

December 29 – Titans go undefeated in inaugural AFC South division with 13-3 victory at Houston, securing a first-round bye in playoffs. The Titans become NFL's third team to advance to playoffs after starting their season 1-4.

2003

January 1 – QB Steve McNair finishes third in league MVP voting behind Rich Gannon and Brett Favre.

January 11 – Titans defeat Steelers 34-31 in bruising AFC Divisional Playoff Game.

January 19 – Titans play in franchise's fourth AFC Championship Game, but fall short at Oakland, 41-24.

January 25 – Former Houston Oilers DE Elvin Bethea named to the Pro Football Hall of Fame's 2003 class.

February 3 – Head coach Jeff Fisher coaches the AFC to a 45-20 victory in Pro Bowl.

February 7 – Titans president Jeff Diamond signs a new one-year contract.

April 26 – Titans select CB Andre Woolfolk with their first pick (28th overall) in the 2003 NFL Draft.

June 25 - Head coach Jeff Fisher agrees

to terms on a long-term contract extension. **December 7** – Frank Wycheck becomes the fourth tight end in NFL history

December 7 – Frank Wycheck becomes the fourth tight end in NFL history to record 500 career receptions in Tennessee's 29-27 loss at home to Indianapolis.

December 7 – WR Derrick Mason catches six passes for 64 yards at home vs. Indianapolis to record his third consecutive 1,000-yard receiving season.

December 18 – The NFL announces that four Titans are going to the 2004 Pro Bowl – QB Steve McNair (named the starter), along with LB Keith Bulluck, WR Derrick Mason, and P Craig Hentrich. OT Brad Hopkins would later be named to the Pro Bowl as a reserve.

December 21 – QB Steve McNair leads a miraculous comeback at Houston, throwing the game-winning touchdown to Drew Bennett with 17 seconds left in Tennessee's 27-24 victory on the road. In the process, McNair surpasses 3,000 passing yards for the season, joining Warren Moon as only the second QB in franchise history to do so four times.

December 28 – Recently re-signed QB Neil O'Donnell starts following injuries to Steve McNair and Billy Volek. He threw for 232 yards and a pair of touchdowns in Tennessee's season-ending 33-13 victory over the defending Super Bowl Champion Tampa Bay Buccaneers. It marked O'Donnell's last NFL game as he would announce his retirement following the season. Eddie George becomes the 17th running back in NFL history to record 10,000 rushing yards in the team's victory over the Bucs. George rushes for 87 yards to push him over the 1,000-yard rushing mark for the seventh time in his eight NFL seasons. It marked the final regular season game and the final home game for George as a Titan.



Joe Nedney's field goal beats Steelers.



Eddie George salutes the fans following his final home game as a Titan.

January 2 - QB Steve McNair named NFL's co-MVP along with Colts QB Peyton Manning. Each player receives 16 votes from a national panel of 50 journalists.

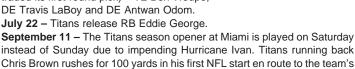
January 3 - Titans defeat Ravens 20-17 in AFC Wild Card Playoff Game in Baltimore.

January 10 - Titans fall at New England in AFC Divisional Playoff Game, the coldest playoff game in franchise history (four degrees, minus 10 wind chill).

January 11 - K Gary Anderson, the NFL's all-time leading scorer (2,346 points), announces his retirement after 22 seasons. January 20 - Titans owner K.S. "Bud" Adams re-assumes team president role after Jeff Diamond's contract expires.

January 23 - TE Frank Wycheck announces his retirement from the NFL after 11 seasons in the league.

April 24 - Titans select a league-high 13 players in the 2004 NFL Draft, including three players in the second round (the team traded its first-round pick) - TE Ben Troupe, DE Travis LaBoy and DE Antwan Odom.



Steve McNair is named NFL

2003 season.

co-MVP at the conclusion of the

October 11 - On Monday Night Football, Steve McNair guarterbacks the Titans to a 48-27 victory over Green Bay to give him 71 career wins as a starter, surpassing Warren Moon's previous franchise record of 70 victories. The 48 points set a Lambeau Field record for a visiting team. Also in the game, running back Chris Brown carries 27 times for 148 yards and two touchdowns, joining Stump Mitchell (St. Louis Cardinals) and Don Calhoun (New England Patriots) to become the third player in NFL history to gain 100 or more rushing yards in four of his first five NFL starts.

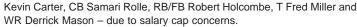
December 13 - Running back Chris Brown totals 91 yards against Kansas City to become the franchise's eighth player to eclipse 1,000 season rushing yards. He finishes the season with 1,067 yards on 220 carries.

December 19 - Titans quarterback Billy Volek becomes fourth quarterback in NFL history to pass for 400 or more yards in two consecutive games after passing for 426 yards against Kansas City (12/13) and 492 yards at Oakland (12/19). The 918-yard total is the second-best two-game total in NFL history behind Phil Simms' record of 945 yards (1985).

2005

January 28 - The Arena Football League's Nashville Kats begin play under owner K.S. "Bud" Adams, Jr., winning 47-38 at the Columbus Destroyers. February 9 - University of Southern California assistant Norm Chow is hired as Titans offensive coordinator after a 32-year career in college

February 21 - Titans part ways with six veterans - K Joe Nedney, DE



April 23 - Titans select West Virginia cornerback Adam "Pacman" Jones with the sixth overall pick in the 2005 NFL Draft.

May 6 - Titans owner K.S. "Bud" Adams, Jr. pledges \$600,000 over three years for scholarship program that provides money for college for one student-athlete from every high school in Tennessee.

September 6 - Through his foundation, quarterback Steve McNair organizes a relief drive for victims of Hurricane Katrina. Titans fans respond in droves, arriving at LP Field to fill over 20 tractor trailers worth of goods to be sent to the Gulf Coast region.

September 18 - Titans General Manager Floyd Reese becomes the first GM in team history to record 100 wins as the Titans defeat the Ravens by a score of 25-10.

October 9 - Head Coach Jeff Fisher becomes the 34th coach in NFL history and the first in franchise history to notch 100 wins as the Titans win at Houston by a score of 34-20. Also in the game, guarterback Steve McNair became the 49th player in NFL history and second player in franchise history to reach 25,000 career passing yards.

February 12 - Titans defensive end Kyle Vanden Bosch plays in his first career Pro Bowl. In his first season with the Titans, Vanden Bosch finished fourth in the NFL with 12.5 sacks, the most by a team member since 1999. February 24 – K.S. "Bud" Adams, Jr. is inducted into the Tennessee Sports Hall of Fame.

March 13-15 - After a delay to the start of the NFL year due to collective bargaining talks between the league and the NFL Players Association, the Titans strike quickly in the initial days of free agency. They agree to terms with four veteran unrestricted free agents - linebacker David Thornton (Indianapolis), wide receiver David Givens (New England), center Kevin Mawae (N.Y. Jets) and safety Chris Hope (Pittsburgh) - within a three day

April 29 - Titans select quarterback Vince Young out of the University of Texas with the third overall pick in the 2006 NFL Draft.

June 6 - Titans and Louisiana Pacific Corporation reach an agreement on a new naming rights sponsorship that calls for the team's home stadium to be named LP Field. LP obtains the naming rights for 10 years.

June 9 - Titans trade quarterback Steve McNair to the Baltimore Ravens in exchange for a fourth-round draft choice in 2007.

June 14 - Offensive tackle Brad Hopkins announces his retirement from the NFL. Hopkins retires after playing in 194 games, the third-most in franchise history at the time (Matthews, Bethea). His 188 starts were the second-most in team history for an offensive lineman (Matthews).

July 29 - Titans sign first-round pick, QB Vince Young.

August 26 - Steve Underwood promoted to Senior Executive Vice President/Chief Operating Officer.

September 3 – Titans bring back Robaire Smith after the defensive tackle was waived by Houston.

August 5 - Former Houston Oilers QB Warren Moon is inducted into the Pro Football Hall of Fame.

November 26 - Trailing 21-0 entering the fourth quarter, Vince Young leads the Titans to 24 unanswered points, posting the largest comeback by a rookie QB in NFL history. Rob Bironas' 49-yard field goal caps the stunning victory over the Giants at LP Field.

December 3 - Rob Bironas kicks franchise-long 60-yard field goal to beat the Colts, 20-17, at LP Field. The 60-yarder tied Steve Cox and Morten Andersen for the fourth-longest field goal in NFL history.

December 10 - Vince Young returns to his hometown and runs for a 39-yard touchdown in overtime to defeat the Texans, 26-20, at Reliant Stadium.

December 31 - Titans exercise 2007 option on head coach Jeff Fisher's contract.

2007

January 3 - Vince Young named the Associated Press Offensive Rookie of the Year.

January 5 - After 13 seasons at the helm, Floyd Reese resigns as general

manager of the Titans.

at Reliant Stadium.

February 1 – Vince Young named Diet Pepsi NFL Rookie of the Year.

February 3 – Former offensive lineman Bruce Matthews becomes the first franchise player that wore the Titans uniform to be voted into the Pro Football Hall of Fame.

February 10 – Vince Young becomes the first rookie quarterback in NFL history to play in the Pro Bowl.

February 12 – Titans name former Oilers safety Mike Reinfeldt the team's new General Manager.

February 28 – Vincent Marino hired from NFL office as Senior Director of Football Administration.

April 10 - NFL suspends Adam "Pacman" Jones for 2007 season.

April 23 - Titans hire Lake Dawson as Director of Pro Personnel.

April 28 – Titans select Texas DB Michael Griffin with the 19th overall pick in the NFL Draft.

May 3 – Titans announce they will conduct 2007 training camp at Baptist Sports Park.

August 4 - Bruce Matthews inducted into Pro Football Hall of Fame.

August 4 – NFL Commissioner Roger Goodell visits Titans training camp. September 24 – Keith Bulluck intercepts a career-high three passes as the Titans cruise to a 31-14 victory at New Orleans on Monday Night Football. October 21 – Rob Bironas kicks an NFL-record eight field goals, including a game-winning 29-yarder, as the Titans defeat the Houston Texans 38-36

December 30 – Titans win last three regular season games, including a 16-10 victory at Indianapolis in the season finale to clinch the AFC's final playoff spot and the team's first postseason berth since 2003.

2008

January 6 – Vince Young becomes the youngest quarterback in franchise history to start in playoffs as the Titans fall 17-6 at San Diego in an AFC Wild Card game.

January 15 - Titans release offensive coordinator Norm Chow of his duties.

January 17 – Titans hire Mike Heimerdinger as offensive coordinator.

February 10 – Albert Haynesworth, Kyle Vanden Bosch and Rob Bironas play in Pro Bowl.

February 20 – Titans use franchise tag on DT Albert Haynesworth.

February 27 - Titans agree to terms with WR Justin Gage to long-term contract.

March 6 – Titans sign former Eagles DE Jevon Kearse as unrestricted free agent.

March 12 – Titans sign former Jets WR Justin McCareins as an unrestricted free agent.

March 27 - Veteran guard Benji Olson announces retirement after 10 NFL seasons.

April 5 – Titans unveil new logo to celebrate team's 10th anniversary.

April 17 – Titans hold press conference honoring retirement of former franchise QB Steve McNair.

April 26 – Titans select East Carolina RB Chris Johnson with first pick (24th overall) in NFL Draft.

April 26 – Titans trade CB Pacman Jones to Dallas Cowboys for fourth-round draft pick and additional considerations (resulted in 4th-round pick in 2009 from Titans to Cowboys).

July 25 – The Titans reach a one-year contract agreement with franchised free agent defensive tackle Albert Haynesworth.

September 7 – On the same day Titans owner K.S. "Bud" Adams, Jr. is added to the Titans/Oilers Hall of Fame, he unveils a Titans/Oilers Ring of Honor at LP Field during the season opener against Jacksonville. The initial members of the Ring of Honor include Adams, Elvin Bethea, George Blanda, Earl Campbell, Mike Holovak, Ken Houston, Mike Munchak, Jim Norton, Warren Moon and Bruce Matthews.

September 21 – Cornerback Cortland Finnegan sets a club record with a 99-yard INT return for a TD in a win against the Houston Texans.

September 28 – A 30-17 victory over the Minnesota Vikings at LP Field gives the Titans four consecutive wins to open the season for the first time in franchise history.

October 19 - In a 34-10 victory at Kansas City, the Titans set a franchise

rushing record with 332 rushing yards, including 168 yards by Chris Johnson and 149 yards by LenDale White.

October 27 – At halftime of a Monday night game against the Colts at LP Field, the Titans induct Steve McNair, Eddie George and Frank Wycheck to the Titans/Oilers Hall of Fame and the Ring of Honor.

November 2 – On a day in which the Titans win in overtime against the Green Bay Packers, the club celebrates its 100th consecutive sellout at LP Field, including every preseason, regular season and playoff game from the time the stadium opened in 1999.

November 16 – With a 24-14 win at Jacksonville, the Titans win their 10th consecutive game to open the 2008 season



Jevon Kearse celebrates the Titans' 10-0 start in 2008.

and their 13th consecutive regular season game dating back to the last three regular season games of 2007.

November 27 – At Detroit on Thanksgiving, the Titans defeat the Lions 47-10, the team's seventh-highest margin of victory of all-time and Detroit's highest margin of defeat on Thanksgiving.

December 7 – The Titans clinch the AFC South title with a 28-9 victory over the Cleveland Browns at LP Field. It is the ninth division crown in club history.

December 16 – Six Titans are selected to the Pro Bowl – center Kevin Mawae, left tackle Michael Roos, running back Chris Johnson, defensive tackle Albert Haynesworth, safety Chris Hope and cornerback Cortland Finnegan. Additionally, quarterback Kerry Collins and safety Michael Griffin are named to the roster at a later date as alternates.

December 31 – The Titans defeat the Pittsburgh Steelers 31-14 to secure home-field advantage throughout the AFC Playoffs and tie the franchise record for most regular season wins (13).

2009

February 1 – Nancy Adams, co-owner, vice chairman of the board and wife of K.S. "Bud" Adams, Jr., passes away in Houston at the age of 84.

February 12 – Chuck Cecil is elevated from secondary coach to defensive coordinator, replacing Jim Schwartz, who was hired as head coach by the Detroit Lions.

February 27 – The Titans re-sign unrestricted free agent quarterback Kerry Collins.

April 1 – The Titans unveil a new logo to celebrate the club's 50th season, incorporating the Oilers' oil derrick logo with the fireball logo and the number 50.

March 2 - The Titans sign unrestricted free agent wide receiver Nate Washington from the Pittsburgh Steelers.

April 25 – The Titans select Rutgers WR Kenny Britt with the 24th overall selection in the 2009 NFL Draft, the first of 11 Titans draft choices.

July 4 - Former Titans quarterback Steve McNair is shot and killed in Nashville.

July 8-9 – The Titans open LP Field to the public for fans to pay their respects to Steve McNair. On July 9, a memorial service is held at Mt. Zion Baptist Church in Whites Creek, Tenn.

July 11 – After a funeral service at Reed Green Coliseum in Hattiesburg, Miss., Steve McNair's body is laid to rest at Griffith Cemetery, approximately 20 miles from his home in Mt. Olive, Miss.

August 3 – The Titans celebrate the 50th anniversary (Aug. 3, 1959) of K.S. "Bud" Adams, Jr.'s announcement of Houston's entry in the American Football League.

August 6 – The Titans announce that they will wear a "9" helmet sticker during the season to honor the late Steve McNair. The sticker appears on the back of the helmet and remains in place throughout the entire 2009 season.

August 9 – In a 21-18 Hall of Fame Game victory over the Buffalo Bills in Canton, Ohio, the Titans debut their 50th anniversary "legacy" uniforms. They wear the uniforms a total of four times in 2009.

September 10 – The Titans open the season with a 13-10 overtime loss at Pittsburgh in the NFL's Thursday night season opener.

October 18 – The Titans suffer the worst loss in franchise history at New England, losing 59-0 in their sixth consecutive loss to open the season. After a bye the next week, they win five consecutive games and finish at 8-8, becoming the only team in NFL history to win more than six games after starting the season at 0-6.

November 1 – At LP Field, Chris Johnson rushes for 228 yards in a victory over the Jacksonville Jaguars to set a new franchise single-game rushing record.

November 29 – Quarterback Vince Young leads a 99-yard drive in the final minutes of a game against the Arizona Cardinals to give the Titans a 20-17 win at LP Field. Young connects with rookie wide receiver Kenny Britt on a 10-yard touchdown pass as time expires.

2010

January 3 – With a 134-yard rushing performance in the season finale at Seattle, running back Chris Johnson becomes the sixth player in NFL history to reach 2,000 rushing yards in a season. Totaling 2,006 yards on 358 carries, he joined Eric Dickerson, Jamal Lewis, Barry Sanders, Terrell Davis and O.J. Simpson as the only players to accomplish the feat. He also set a new team single-season rushing record (Earl Campbell), and he became the NFL's new single-season leader in total yards from scrimmage (2,509), surpassing Marshall Faulk's former record. The Titans defeat the Seahawks 17-13.

January 13 - Running back Chris Johnson is named Associated Press



Johnson poses with offensive players and coaches after becoming just the sixth player in NFL history to reach 2,000 yards rushing in a season.

NFL Offensive Player of the Year.

February 18 – The Titans' all-time leading punter, Craig Hentrich, announces his NFL retirement.

April 22 – The Titans select Georgia Tech defensive end Derrick Morgan with the 16th overall pick in the NFL Draft.

October 24 – The Titans open the season with a 5-2 start after defeating the Philadelphia Eagles 37-19. Wide receiver Kenny Britt amasses the fifthmost receiving yards in franchise history with 225 yards on a career-high seven receptions with three touchdowns.

November 21 – Marc Mariani returns a punt 87 yards for a touchdown against Washington becoming just the second Titans/Oilers player to record a punt return and a kickoff return for touchdowns in the same regular season.

2011

January 21 – The Titans release defensive coordinator Chuck Cecil of his duties.

January 28 – The Titans and head coach Jeff Fisher agree to part ways. **February 7** – The Titans name Mike Munchak the 16th head coach in franchise history.

February 8 – The Titans release offensive coordinator Mike Heimerdinger of his duties.

February 12 - The Titans hire Jerry Gray as defensive coordinator.

February 15 – The Titans hire Chris Palmer as offensive coordinator.

March 4 – The Collective Bargaining Agreement between the NFL and the Players Association expires.

March 11 – NFL players are locked out of team facilities due to the collective bargaining stalemate between the clubs and NFL Players Association.

April 28 – The Titans select Washington quarterback Jake Locker with the eighth overall pick in the NFL Draft.

July 25 - The lockout ends after a new CBA is reached.

July 28 - The Titans terminate quarterback Vince Young's contract.

July 29 – On the day players report to training camp, the Titans sign unrestricted free agent quarterback Matt Hasselbeck. In total, within a week of the lockout ending, the Titans sign contracts with nine draft choices, 14 rookie free agents, three restricted free agents and eight unrestricted free agents.

September 1 – The Titans and Chris Johnson agree to terms on a new, multi-year contract, ending the running back's holdout.

September 18 – Mike Munchak notches his first victory as a head coach as the Titans defeat the Baltimore Ravens 26-13 at LP Field.

October 19 – The Titans and Nashville Mayor Karl Dean announce proposed renovation plans for LP Field, including much larger and sharper video screens, a greatly enhanced sound system, elevators to provide service for upper deck seat holders, and general improvements to LP Field infrastructure. The team announces that the improvements would not require new revenues, but instead will be covered by user fees already being collected.

December 7 – Metro Council approves a bond issuance of up to \$28 million to finance renovations at LP Field.

2012

January 1 – With a 23-22 victory in the season finale at Houston, the franchise records its 400th all-time win in the regular season and playoffs, all under the ownership of K.S. "Bud" Adams, Jr. In the victory, Matt Hasselbeck eclipses 3,500 passing yards on the season and Nate Washington reaches the 1,000-yard receiving mark. Additionally, Chris Johnson records 1,000 rushing yards for the fourth consecutive season.

January 18 – The Titans elevate Mike Reinfeldt to senior executive vice president/chief operating officer and Ruston Webster to executive vice president/general manager. Lake Dawson is promoted to vice president of player personnel.

February 4 – Titans Owner K.S. "Bud" Adams, Jr. is named the first winner of the NFL's Salute To Service Award. Adams is recognized at the NFL Honors event for his outstanding efforts in supporting U.S. service members and veterans.

March 5 – The Titans use the franchise tag on safety Michael Griffin, who was scheduled to become an unrestricted free agent on March 13.

April 26 – The Titans select Baylor wide receiver Kendall Wright with the 20th overall pick in the 2012 NFL Draft.

June 19 – The Titans reach an agreement with franchise player Michael Griffin on a long-term contract.

July 30 – Wide receiver O.J. Murdock is found dead in Tampa, Fla., of a self-inflicted wound.

August 3 – Former Titans linebacker Keith Bulluck announces his retirement from the NFL during a press conference at Baptist Sports Park. **September 9** – Quarterback Jake Locker records his first career NFL start, as the Titans fall to the Patriots 34-13 in the season opener.

September 23 – In a 44-41 overtime victory over the Detroit Lions, the Titans become the first team in NFL history to score five touchdowns of 60 yards or longer in a game, reaching the end zone on a punt return by Tommie Campbell, a kickoff return by Darius Reynaud, a fumble return by Alterraun Verner and touchdown receptions by Jared Cook and Nate Washington. Locker passes for 378 yards in his first career win as a starter. November 26 – The Titans dismiss offensive coordinator Chris Palmer and name quarterbacks coach Dowell Loggains as the new offensive coordinator.

December 17 – In a 14-10 victory over the New York Jets on *Monday Night Football*, Chris Johnson sets a franchise record with a 94-yard touchdown run.

December 30 - The Titans defeat the Jacksonville Jaguars 38-20 and

become the first team in NFL history with two punt return touchdowns (both by Darius Reynaud) and two interception return touchdowns (both by Zach Brown) in the same game. They also become only the second team in NFL history with four total return touchdowns in a game.

December 31 – Mike Reinfeldt is dismissed as senior executive vice president/chief operating officer.

2013

February 2 – Former Oilers defensive tackle Curley Culp is selected for enshrinement in the Pro Football Hall of Fame.

February 7 – The Titans add Gregg Williams to the coaching staff as senior assistant/defense.

March 14 – The Titans sign tight end Delanie Walker as an unrestricted free agent from the San Francisco 49ers.

April 1 - Former Oilers head coach Jack Pardee passes away.

April 25 – The Titans select Alabama guard Chance Warmack with the 10th overall pick in the 2013 NFL Draft.

July 11 – Titans team headquarters is renamed Saint Thomas Sports Park after Saint Thomas Hospital announces it is renaming its Baptist Hospital properties.

October 18 - Former Oilers head coach Bum Phillips passes away.

October 21 – At his home in Houston, Titans Founder, Owner, Chariman of the Board, President and CEO K.S. "Bud" Adams, Jr. passes away from natural causes at the age of 90. Called a "pioneer and innovator" by NFL Commissioner Roger Goodell upon his death, Adams was in his 54th year leading the organization.

October 28 - K.S. "Bud" Adams, Jr. is entombed at Forest Park Westheimer Cemetery in Houston.

October 29 – The Titans announce Tommy Smith will be team president and chief executive officer; Susie Adams Smith and Amy Adams Hunt will serve as co-chairpersons; and Kenneth Adams IV will join the Titans board as a director.

2014

January 4 – The Titans and head coach Mike Munchak agree to part ways. January 13 – San Diego Chargers offensive coordinator and former Arizona Cardinals head coach Ken Whisenhunt is hired as the 17th head coach in Titans/Oilers history.

April 4 – The Titans release running back Chris Johnson.

May 8 - The Titans select Michigan tackle Taylor Lewan with the 11th overall pick in the 2014 NFL Draft.

2015

March 20 – President and CEO Tommy Smith announces he is retiring from that role. The Titans begin the search process for a new team CEO/president and install Steve Underwood as interim president.

April 30 – The Titans select Oregon quarterback Marcus Mariota with the second overall pick in the 2015 NFL Draft.

June 25 – The Titans and Nissan announce a 20-year agreement to rename the team's home venue Nissan Stadium.

September 1 – Following a bout with cancer, 85-year-old Titans scout C.O. Brocato dies. Brocato spent 40 years with the organization after joining the club in 1975.

September 13 – Quarterback Marcus Mariota makes his regular season debut, completing 13 of 15 passes for 209 yards with four touchdowns and no interceptions (158.3 passer rating). He becomes the second rookie in NFL history to throw four touchdown passes in a season opener, joining Fran Tarkenton (1961).

November 3 – The Titans relieve head coach Ken Whisenhunt of his duties and name assistant head coach/tight ends Mike Mularkey as interim head coach for the remainder of the season.

2016

January 4 – The Titans relieve general manager Ruston Webster of his duties. Steve Underwood is named as the team's president and chief executive officer on a permanent basis, with the interim tag removed from his title.

January 14 – The Titans hire Tampa Bay Buccaneers director of player personnel Jon Robinson as general manager.

January 16 – Mike Mularkey is named as the 18th head coach in franchise history, taking over the role after serving the final nine games of 2015 as the interim head coach.

April 14 – Two weeks prior to the 2016 NFL Draft, the Titans trade the first overall pick to the Los Angeles Rams. The Titans also deal a fourth-round pick and a sixth-round pick in the deal. In exchange, the Titans receive a first-round pick (15th overall), a pair of second-round picks and a third-round pick in 2016, plus the Rams' 2017 first- and third-rounders.

December 20 – Running back DeMarco Murray, tight end Delanie Walker, tackle Taylor Lewan, outside linebacker Brian Orakpo and defensive tackle Jurrell Casey are named to the Pro Bowl, giving the Titans five or more Pro Bowl selections for the first time since 2008.

2017

January 5 – Jon Robinson is promoted to executive vice president/general manager.

April 27 – The Titans select wide receiver Corey Davis (fifth overall) and cornerback Adoree' Jackson (18th overall) in the first round of the 2017 NFL Draft, marking the first time the team makes two picks in the first round since 1987.

December 19 – Defensive tackle Jurrell Casey, punter Brett Kern and tackle Taylor Lewan are named to the Pro Bowl. Safety Kevin Byard, special teamer Brynden Trawick and tight end Delanie Walker are later named to the squad, giving the Titans five or more Pro Bowl selections in consecutive seasons.

December 31 – The Titans clinch their 22nd playoff berth in franchise history with a 15-10 victory over the Jacksonville Jaguars in the regular season finale at Nissan Stadium.

2018

January 6 – The Titans open the NFL postseason with a 22-21 win over the Kansas City Chiefs at Arrowhead Stadium, giving the franchise its first postseason win since Jan. 3, 2004. After the Titans trailed 21-3 at the start of the second half, their victory tied for the second-largest comeback by a road team in NFL playoff history.

January 15 – The Titans and head coach Mike Mularkey agree to part ways.

January 20 – Houston Texans defensive coordinator Mike Vrabel is hired as the 19th head coach in Titans/Oilers history.

February 3 – Former Oilers outside linebacker Robert Brazile is elected to the Pro Football Hall of Fame (inducted Aug. 4, 2018).

April 4 – In downtown Nashville, the Titans unveil new uniforms in front of an estimated audience of 15,000-20,000 fans. The event marked the first significant uniform alterations for the club since 1999.

April 26 - The Titans select Alabama linebacker Rashaan Evans with the



22nd overall pick in the 2018 NFL Draft.

May 23 - In Atlanta at the annual Spring League Meeting, the NFL announces that the 2019 NFL Draft will take place in Nashville.

September 9 – The Titans and Dolphins open the 2018 season with a seven-hour, 10-minute contest, the longest NFL game since the 1970 merger. The game features two seperate lightning delays that totaled three hours and 59 minutes.

October 21 – The Titans travel to London to face the Los Angeles Chargers at Wembley Stadium. The contest marks the franchise's first regular season game at an overseas location.

December 6 – Running back Derrick Henry sets a franchise record with 238 rushing yards and ties a franchise mark with four rushing touchdowns, including an NFL-record-tying 99-yard rushing score against Jacksonville.

December 20 – Defensive tackle Jurrell Casey, punter Brett Kern and tackle Taylor Lewan are named to the Pro Bowl.

2019

February 2 – Former Titans center Kevin Mawae is elected to the Pro Football Hall of Fame (inducted Aug. 3, 2019).

April 25-27 – The 2019 NFL Draft is held in downtown Nashville. Nashville shatters a draft record with more than 600,000 fans attending during the three-day event and sets another draft record with more than 47.5 million television viewers. For the city of Nashville, the event generated a record \$133 million in direct spending, a 79 percent increase over the previous draft in Dallas (\$74 million). The economic impact was another record-breaker at \$224 million, also a 79 percent increase over the \$125 million in 2018.

April 25 - The Titans select Mississippi State defensive lineman Jeffery



Simmons with the 19th overall pick in the first round of the 2019 NFL Draft. **June 12** – Titans controlling owner Amy Adams Strunk announces that the franchise will retire Steve McNair's No. 9 jersey and Eddie George's No. 27 jersey.

July 30 – Titans controlling owner Amy Adams Strunk announces \$450,000 in grant funding to 10 local non-profit organizations in the spaces of education, African American history and culture, social justice, diversionary and re-entry programs, immigrant outreach and domestic violence and sexual assault. The National Museum of African American Music and the NAACP Freedom Fund each receive \$100,000 grants.

September 15 – During a halftime ceremony in a game against the Indianapolis Colts, the Titans retire Steve McNair's No. 9 jersey and Eddie George's No. 27 jersey.

November 13 – The Titans announce plans to begin a 60,000-square-foot expansion of Saint Thomas Sports Park, nearly doubling the footprint of the team's headquarters in Nashville.

December 13 – The Titans hold a groundbreaking ceremony for the expansion of Saint Thomas Sports Park. Controlling owner Amy Adams Strunk is joined by Tennessee Governor Bill Lee and U.S. Senators Lamar Alexander and Marsha Blackburn.

December 29 – The Titans conclude the 2019 season with a 35-14 victory at Houston. They finish the regular season 9-7 and clinch a wild card playoff berth. Derrick Henry rushes for 211 yards (fifth-most in franchise history) and three touchdowns, and in the process, he captures the 2019 NFL rushing title with 1,540 rushing yards. A.J. Brown's 124 yards in the game make him the franchise's third 1,000-yard rookie receiver (Bill Groman and Ernest Givins).

January 4 – The Titans defeat the New England Patriots 20-13 in a wild card game. Derrick Henry rushes for 182 yards to set a new franchise postseason record.

January 11 - The Titans defeat the Baltimore Ravens 28-12 in a divisional



playoff game. Derrick Henry rushes for 195 yards to establish a franchise postseason record for the second consecutive week.

January 19 – The Titans play at Kansas City in their first AFC Championship Game since Jan. 19, 2003. Their playoff run comes to an end with a 35-24 loss to the Chiefs.

March 4 – The Titans Foundation and controlling owner Amy Adams Strunk announce a donation of \$1 million to The Community Foundation of Middle Tennessee following the devastation of an EF-3 tornado that swept through the region on the night of March 2-3. The NFL Foundation also contributes \$250,000. On March 6, Titans players and staff members volunteer with the cleanup and relief effort in Nashville.

March 15 – A new collective bargaining between the NFL and NFL Players Association is ratified. The agreement runs through the 2030 season.

March 15 – The Titans announce a multi-year contract extension with quarterback Ryan Tannehill.

March 16 – The NFL announces the postponement of all in-person offseason programs in response to the coronavirus pandemic. Teams are later given the option of conducting virtual offseason programs but are prohibited from gathering at team facilities for the duration of the offseason.

March 16 – The Titans place the franchise tag on running back Derrick Henry.

April 23 – The Titans select Georgia tackle Isaiah Wilson with the 29th overall pick in the 2020 NFL Draft. The draft is held in a virtual setting with all team personnel and draftees at their own homes due to the COVID-19 pandemic.

May 8 – The Titans elevate Burke Nihill to team president/CEO after Steve Underwood announces his retirement from a full-time role.

June 11 – Titans controlling owner Amy Adams Strunk adds her voice and the voice of the organization to support the peaceful protests calling for equality and denouncing racism in the wake of the death of George Floyd. "Hearts, minds and institutions need to change throughout our country," she says. "Those who face racism need to be heard, and more importantly, understood by those who haven't listened before ... Hearing our players and coaches speak over the last two weeks has been constructive to this vital discussion. I support our players using peaceful protests and their platforms to advance us as a nation. I would encourage those who haven't thought about these issues before to understand the pain, anger and frustration of the black community. Black lives matter. We should all agree on that."

SITUATIONAL REGULAR SEASON WIN-LOSS RECORD

VS. AFC TEAMS

Total: 350-382-5 Home: 209-161-1 Away: 141-221-4

VS. AFC SOUTH TEAMS

Total: 54-59-0 Home: 30-27-0 Away 24-32-0

VS. AFC NORTH/CENTRAL TEAMS

Total: 121-131-1 Home: 65-61-1 Away: 56-70-0

VS. AFC EAST TEAMS

Total: 91-87-2 Home: 54-32-0 Away: 37-55-2

VS. AFC WEST TEAMS

Total: 86-105-2 Home: 58-42-0 Away: 28-63-2

VS. NFC TEAMS

Total: 97-93-1 Home: 50-46-1 Away: 47-47-0

VS. NFC SOUTH TEAMS

Total: 13-7-0 Home: 6-4-0 Away: 7-3-0

VS. NFC NORTH/CENTRAL TEAMS

Total: 34-24-0 Home: 19-11-0 Away: 15-13-0

VS. NFC EAST TEAMS

Total: 28-31-0 Home: 13-16-0 Away: 15-15-0

VS. NFC WEST TEAMS

Total: 22-31-1 Home: 12-15-1 Away: 10-16-0

MONDAY NIGHT FOOTBALL

Total: 24-18-0 Home: 14-9-0 Away: 10-9-0

WEEK AFTER MNF

Total: 20-22-0 Home: 14-8-0 Away: 6-14-0

SUNDAY NIGHT FOOTBALL

Total: 11-10-0 (ESPN 8-6; TNT 2-2; NBC 1-2)

Home: 8-5-0 Away: 3-5-0

TUESDAY NIGHT FOOTBALL

Total: 1-0-0 (CBS 1-0) Home: 1-0-0 Away: 0-0-0

THURSDAY NIGHT FOOTBALL

Total: 6-10-0 (ABC 2-0; ESPN 1-1; TNT 0-1; NBC 0-2*; NFLN 3-7*^; FOX 1-0^; Amazon 1-1^)

Home: 5-4-0 Away: 0-6-0

*11/16/17 at Pittsburgh was broadcasted on both

NBC and NFLN.

^12/6/18 vs. Jacksonville and 11/12/20 vs. Indianapolis were broadcasted on NFLN, FOX and Amazon.

FRIDAY NIGHT FOOTBALL

Total: 0-1-0 (NFLN 0-1) Home: 0-1-0 Away: 0-0-0

SATURDAY NIGHT FOOTBALL

Total: 2-2-0 (ABC 1-0, ESPN 0-2, FOX/NFLN

1-0)

Home: 1-2-0

Away 1-0-0

OVERTIME

Total: 20-21-0 Home: 13-11-0 Away 7-10-0

SEASON OPENERS

Total: 31-29-0 Home: 15-12-0 Away: 16-17-0

LONDON GAMES SERIES

Total: 0-1-0 Home: 0-0-0 Away: 0-1-0

DOMES

Total: 141-142-2

Astrodome (Houston): 113-103-2 AT&T Stadium (Dallas): 2-0-0 Edward Jones Dome (St. Louis): 0-1-0

Ford Field (Detroit): 2-0-0 Georgia Dome (Atlanta): 2-1-0 Kingdome (Seattle): 1-6-0

Lucas Oil Stadium (closed) (Indianapolis): 2-9-0 Mercedes-Benz Stadium (closed) (Atlanta): 1-0

Metrodome (Minneapolis): 1-6-0 NRG Stadium (closed) (Houston): 6-6-0 RCA Dome (Indianapolis): 4-7-0 Silverdome (Detroit): 2-1-0 Superdome (New Orleans): 6-2-0 U.S. Bank Stadium (Minnesota): 1-0

HOTTEST/COLDEST GAMES

SIX HOTTEST GAMES

| DATE | OPPONENT | SCORE | WEATHER |
|---------|-----------------|-----------|--------------------|
| 9/11/83 | at L.A. Raiders | 6-20 (L) | 96°, clear |
| 9/9/90 | at Atlanta | 27-47 (L) | 94°, partly cloudy |
| 10/7/62 | BUFFALO | 17-14 (W) | 93°, showers |
| 9/14/65 | N.Y. JETS | 27-21 (W) | 93°, sunny |
| 9/15/19 | INDIANAPOLIS | 17-19 (L) | 93°, sunny |
| 10/6/63 | at Kansas City | 7-28 (L) | 92°, sunny |

14 COLDEST GAMES

| DATE | OPPONENT | SCORE | WEATHER |
|----------|------------------|-----------|------------------------------------|
| 12/18/16 | at Kansas City | 19-17 (W) | 1°, clear (-9° wind chill) |
| *1/10/04 | at New England | 14-17 (L) | 4°, clear (-10° wind chill) |
| 12/11/77 | at Cleveland | 19-15 (W) | 7°, clear (-7° wind chill) |
| 12/17/89 | at Cincinnati | 7-61 (L) | 9°, overcast (0° wind chill) |
| *1/19/20 | at Kansas City | 24-35 (L) | 17°, sunny (5° wind chill) |
| 12/8/13 | at Denver | 28-51 (L) | 18°, clear (11° wind chill) |
| 12/26/10 | at Kansas City | 14-34 (L) | 19°, cloudy (10° wind chill) |
| 12/17/00 | at Cleveland | 24-0 (W) | 20°, snow (-10° wind chill) |
| 12/14/80 | at Green Bay | 22-3 (W) | 20°, clear (9° wind chill) |
| *1/6/80 | at Pittsburgh | 13-27 (L) | 22°, part. cloudy (12° wind chill) |
| 12/15/85 | at Cleveland | 21-28 (L) | 22°, overcast (-7° wind chill) |
| 12/18/88 | at Cleveland | 23-28 (L) | 22°, overcast (0° wind chill) |
| 12/16/07 | at Kansas City | 26-17 (W) | 22°, clear (14° wind chill) |
| 12/31/17 | vs. Jacksonville | 15-10 (W) | 23°, clear, (16° wind chill) |

^{*} Playoff game

ALL-TIME OFFENSIVE YARDS AND RANKINGS

| Year | Total Plays | First Downs | Rush Yards (Rank) | Net Pass Yards (Rank) | Total Yards (Rank) | Total Points |
|--------------|----------------|----------------|-------------------------|---------------------------|--------------------------|-----------------|
| 1960 | 930 | 262 | 1,565 (3) | 3,371 (1) | 4,936 (1) | 379 |
| 1961 | 964 | 293 | 1,896 (2) | 4,392 (1) | 6,288 (1) | 513 |
| 1962 | 943 | 266 | 1,742 (4) | 3,229 (2) | 4,971 (2) | 387 |
| 1963 | 870 | 254 | 1,210 (7) | 3,222 (1) | 4,432 (4) | 302 |
| 1964 | 942 | 284 | 1,347 (7) | 3,527 (2) | 4,874 (4) | 310 |
| 1965 | 905 | 227 | 1,178 (7) | 2,813 (2) | 3,991 (5) | 298 |
| 1966 | 926 | 246 | 1,515 (5) | 2,897 (4) | 4,412 (7) | 335 |
| 1967 | 828 | 207 | 2,122 (1) | 1,381 (9) | 3,503 (8) | 258 |
| 1968 | 905 | 240 | 1,804 (4) | 2,548 (4) | 4,352 (5) | 303 |
| 1969 | 965 | 256 | 1,706 (5) | 2,825 (2) | 4,531 (4) | 278 |
| 1970 | 922 | 232 | 1,556 (19) | 2,506 (7) | 4,062 (10) | 217 |
| 1971 | 815 | 201 | 1,106 (26) | 2,409 (6) | 3,515 (22) | 251 |
| 1972 | 817 | 183 | 1,518 (23) | 1,673 (23) | 3,191 (26) | 164 |
| 1973 | 840 | 193 | 1,388 (26) | 1,919 (16) | 3,307 (24) | 199 |
| 1974 | 817 | 200 | 1,361 (26) | 1,977 (20) | 3,338 (24) | 236 |
| 1975 | 900 | 234 | 2,068 (12) | 1,869 (23) | 3,937 (19) | 293 |
| 1976 | 878 | 199 | 1,498 (27) | 2,072 (15) | 3,570 (24) | 222 |
| 1977 | 879 | 228 | 1,989 (14) | 1,875 (17) | 3,864 (18) | 299 |
| 1978 1979 | 993 1,034 | 276 268 | 2,476 (6) | 2,338 (18) | 4,814 (16) 4,827 (22) | 283 362 |
| 1980 | 1,063 | 329 | 2,571 (4) 2,635 (2) | 2,256 (25) 3,007 (17) | 5,642 (4) | 295 |
| 1981 | 947 | 241 | 1,734 (23) | 2,777 (23) | 4,511 (27) | 281 |
| 1982 | 551 | 138 | 799 (26) | 1,574 (19) | 2,373 (28) | 136 |
| 1983 | 1,033 | 295 | 1,998 (18) | 2,902 (23) | 4,900 (24) | 288 |
| 1984 | 969 | 284 | 1,656 (23) | 3,228 (17) | 4,884 (23) | 240 |
| 1985 | 998 | 270 | 1,570 (25) | 3,082 (19) | 4,652 (24) | 284 |
| 1986 | 1,089 | 299 | 1,700 (19) | 3,449 (13) | 5,149 (16) | 274 |
| 1987 | 998 | 294 | 1,923 (14) | 3,300 (7) | 5,223 (8) | 345 |
| 1988 | 1,010 | 308 | 2,249 (4t) | 2,956 (22) | 5,205 (14) | 424 |
| 1989 | 1,028 | 327 | 1,928 (12) | 3,499 (10) | 5,427 (9) | 365 |
| 1990 | 1,006 | 376 | 1,417 (24) | 4,805 (1) | 6,222 (1) | 405 |
| 1991 | 1,022 | 353 | 1,366 (23) | 4,621 (1) | 5,987 (2) | 386 |
| 1992 | 958 | 339 | 1,626 (18) | 4,029 (1) | 5,655 (3) | 352 |
| 1993 | 1,066 | 330 | 1,792 (12) | 3,866 (3) | 5,658 (3) | 368 |
| 1994 | 1,036 | 278 | 1,682 (12) | 2,799 (25) | 4,481 (26) | 226 |
| 1995 | 1,046 | 295 | 1,664 (18) | 3,241 (19) | 4,905 (23) | 348 |
| 1996 | 972 | 287 | 1,950 (6) | 3,098 (21) | 5,048 (18) | 345 |
| 1997 | 993 | 288 | 2,414 (3) | 2,505 (29) | 4,919 (18) | 333 |
| 1998 1999 | 1,016 1,011 | 308 294 | 1,970 (9) 1,811 (13) | 3,291 (15) 3,479 (13t) | 5,261 (9) 5,290 (13) | 330 392 |
| 2000 | 1,011 | 299 | 2,084 (7) | 3,266 (16) | 5,350 (14) | 346 |
| 2001 | 1,026 | 288 | 1,794 (12) | 3,558 (8t) | 5,352 (8) | 336 |
| 2002 | 1,032 | 312 | 1,952 (11) | 3,320 (20) | 5,272 (17) | 367 |
| 2003 | 1,013 | 310 | 1,623 (26) | 3,878 (5) | 5,501 (8) | 435 |
| 2004 | 1,053 | 308 | 1,871 (14) | 3,616 (10) | 5,487 (11) | 344 |
| 2005 | 1,022 | 279 | 1,525 (23) | 3,597 (9) | 5,122 (17) | 299 |
| 2006 | 945 | 261 | 2,214 (5) | 2,596 (30) | 4,810 (27) | 324 |
| 2007 | 1,037 | 306 | 2,109 (5) | 2,878 (27) | 4,987 (21) | 301 |
| 2008 | 973 | 268 | 2,199 (7) | 2,819 (27) | 5,018 (21) | 375 |
| 2009 | 990 | 288 | 2,592 (2) | 3,031 (23) | 5,623 (12) | 354 |
| 2010 | 907 | 252 | 1,727 (17) | 3,107 (25) | 4,834 (27) | 356 |
| 2011 | 984 | 281 | 1,438 (31) | 3,923 (12) | 5,361 (17) | 325 |
| 2012 | 957 | 260 | 1,687 (21) | 3,323 (22) | 5,010 (26) | 330 |
| 2013 | 1,032 | 311 | 1,894 (14) | 3,496 (21) | 5,390 (22) | 362 |
| 2014 | 919 | 258 | 1,447 (26) | 3,412 (22) | 4,859 (29) | 254 |
| 2015 | 976 | 298 | 1,485 (25) | 3,503 (25t) | 4,988 (30) | 299 |
| 2016 | 1,008 | 322 | 2,187 (3) | 3,541 (25) | 5,728 (11) | 381 |
| 2017 | 974 | 290 | 1,833 (15) | 3,191 (23) | 5,024 (23) | 334 |
| 2018 2019 | 938 949 | 289 317 | 2,023 (7) | 2,975 (29) 3 582 (21) | 4,998 (25) 5.805 (12) | 310 402 |
| 2013 | 543 | 317 | 2,223 (3) | 3,582 (21) | 5,805 (12) | 402 |

ALL-TIME DEFENSIVE YARDS AND RANKINGS

| Year | Total Plays | First Downs | Rush Yards (Rank) | Net Pass Yards (Rank) | Total Yards (Rank) | Total Points |
|--------------|----------------|----------------|------------------------|--------------------------|-------------------------|-----------------|
| 1960 | 995 | 282 | 1,027 (2) | 3,874 (8) | 4,901 (6) | 285 |
| 1961 | 899 | 235 | 1,634 (6) | 2,391 (2) | 4,025 (2) | 242 |
| 1962 | 880 | 217 | 1,569 (3) | 2,561 (2) | 4,130 (2) | 270 |
| 1963 | 873 | 256 | 1,710 (7) | 2,606 (3) | 4,316 (6) | 372 |
| 1964 | 896 | 267 | 1,961 (7) | 3,280 (6) | 5,241 (8) | 355 |
| 1965 | 946 | 271 | 2,683 (8) | 2,470 (2) | 5,153 (8) | 429 |
| 1966 | 881 | 244 | 1,833 (7) | 3,162 (8) | 4,995 (9) | 396 |
| 1967 | 910 | 233 | 1,637 (7) | 2,418 (3) | 4,055 (4) | 199 |
| 1968 | 854 | 198 | 1,704 (4) | 1,671 (1) | 3,375 (1) | 248 |
| 1969 | 833 | 183 | 1,556 (5) | 2,217 (2) | 3,773 (2) | 279 |
| 1970 | 840 | 227 | 1,793 (17) | 2,605 (24) | 4,398 (25) | 352 |
| 1971 | 880 | 237 | 1,723 (11) | 2,072 (10) | 3,795 (9) | 330 |
| 1972 | 894 | 263 | 2,591 (25) | 2,143 (11) | 4,734 (23) | 380 |
| 1973 | 929 | 274 | 2,410 (23) | 2,237 (20) | 4,647 (24) | 447 |
| 1974 | 919 | 268 | 2,050 (19) | 2,375 (20) | 4,425 (22) | 282 |
| 1975 | 952 | 264 | 1,680 (3) | 2,457 (17) | 4,137 (11) | 226 |
| 1976 | 935 | 226 | 2,072 (16) | 1,915 (8) | 3,987 (10) | 273 |
| 1977 | 933 | 247 | 1,815 (10) | 2,142 (20) | 3,957 (14) | 230 |
| 1978 | 1,021 | 292 | 2,072 (9) | 2,842 (24) | 4,914 (17t) | 298 |
| 1979 | 1,038 | 304 | 2,225 (17) | 2,765 (14) | 4,990 (13) | 331 |
| 1980 | 932 | 259 | 1,811 (8) | 2,801 (4) | 4,612 (5) | 251 |
| 1981 | 1,084 | 325 | 2,411 (24) | 3,315 (17) | 5,726 (24) | 355 |
| 1982 | 613 | 187 | 1,225 (23) | 2,213 (25) | 3,438 (28) | 245 |
| 1983 | 1,031 | 332 | 2,787 (28) | 2,845 (4) | 5,632 (22) | 460 |
| 1984 | 1,075 | 345 | 2,789 (28) | 3,179 (11) | 5,968 (27) | 437 |
| 1985 | 1,091 | 356 | 2,814 (28) | 3,341 (18) | 6,155 (27) | 412 |
| 1986 | 1,054 | 285 | 2,035 (20) | 2,999 (8) | 5,034 (13) | 329 |
| 1987 | 976 | 287 | 1,848 (17) | 3,145 (17) | 4,993 (17) | 349 |
| 1988 | 985 | 304 | 1,592 (4) | 3,266 (13) | 4,858 (8) | 365 |
| 1989 | 940 | 314 | 1,669 (9) | 3,542 (17) | 5,211 (13) | 412 |
| 1990 | 890 | 279 | 1,575 (8) | 3,060 (14) | 4,635 (11) | 307 |
| 1991 | 984 | 280 | 1,540 (6) | 3,208 (14) | 4,748 (9) | 251 |
| 1992 | 907 | 254 | 1,634 (9) | 2,577 (3) | 4,211 (3) | 258 |
| 1993 | 1,003 | 289 | 1,273 (1) | 3,601 (23) | 4,874 (14) | 238 |
| 1994 | 971 | 275 | 2,120 (28) | 2,795 (2) | 4,915 (9) | 352 |
| 1995 | 983 | 267 | 1,526 (8) | 3,125 (3) | 4,651 (5) | 324 |
| 1996 | 956 | 271 | 1,385 (2) | 3,225 (13) | 4,610 (6) | 319 |
| 1997 | 992 | 292 | 1,573 (4) | 3,658 (27) | 5,231 (22) | 310 |
| 1998 | 955 994 | 279 | 1,610 (9t) | 3,511 (20) | 5,121 (16) | 320 |
| 1999 2000 | 908 | 300 215 | 1,550 (10) | 3,695 (25) | 5,245 (17) | 324 |
| 2000 | 996 | 300 | 1,390 (3) 1,431 (5) | 2,423 (1) 4,084 (31) | 3,813 (1) 5,515 (25) | 191 388 |
| 2001 | 974 | 297 | 1,424 (2) | 3,540 (25) | 4,964 (10) | 324 |
| 2002 | 926 | 275 | 1,295 (1) | 3,606 (30) | 4,901 (12) | 324 |
| 2003 | 977 | 318 | 1,917 (18) | 3,807 (26) | 5,724 (27) | 439 |
| 2004 | 960 | 294 | 1,894 (22) | 3,216 (17) | 5,110 (19) | 421 |
| 2006 | 1,062 | 329 | 2,313 (30) | 3,602 (27) | 5,915 (32) | 400 |
| 2007 | 978 | 268 | 1,478 (5) | 3,187 (10) | 4,665 (5) | 297 |
| 2008 | 1,022 | 276 | 1,502 (6) | 3,196 (9) | 4,698 (7) | 234 |
| 2009 | 1,038 | 323 | 1,711 (10t) | 4,139 (31) | 5,850 (28) | 402 |
| 2010 | 1,139 | 356 | 1,851 (20) | 4,032 (29) | 5,883 (26) | 339 |
| 2011 | 1,080 | 324 | 2,053 (24) | 3,629 (14) | 5,682 (T-18) | 317 |
| 2012 | 1,086 | 358 | 2,035 (24) | 3,964 (26) | 5,999 (27) | 471 |
| 2013 | 1,027 | 329 | 1,795 (20) | 3,612 (11) | 5,407 (14) | 381 |
| 2014 | 1,099 | 357 | 2,195 (31) | 3,773 (15) | 5,968 (27) | 438 |
| 2015 | 1,003 | 317 | 1,797 (18) | 3,678 (7) | 5,475 (12) | 423 |
| 2016 | 1,031 | 324 | 1,413 (2) | 4,307 (30) | 5,720 (20) | 378 |
| 2017 | 1,046 | 323 | 1,420 (4) | 3,828 (25) | 5,248 (13) | 356 |
| 2018 | 1,001 | 298 | 1,863 (18) | 3,471 (6) | 5,334 (8) | 303 |
| 2019 | 1,056 | 335 | 1,672 (12) | 4,080 (24) | 5,752 (21) | 331 |
| - | , - | - | , · (·-/ | · · /= -/ | , - \/ | |



UPDATED RECORDS

Tennessee Titans Updated Records Updated Through Dec. 13, 2020

ALL-PRO AND PRO BOWL LEADERS

Most Associated Press All-Pro Seasons

Bruce Matthews, 7 Tony Banfield, 3 Charlie Hennigan, 3 Al Jamison, 3 Bob Talamini, 3 George Webster, 3 Robert Brazile, 2 Miller Farr, 2 Don Floyd, 2 Leon Gray, 2 Mike Munchak, 2

Most Pro Bowl Seasons

(AFL All-Star Game 1962-70; AFC-NFC Pro Bowl 1971-present)

Bruce Matthews, 14 Mike Munchak, 9 Elvin Bethea, 8 Robert Brazile, 7 Warren Moon, 6 Bob Talamini, 6 Earl Campbell, 5 Jurrell Casey, 5 Ray Childress, 5 Charlie Hennigan, 5 Ken Houston, 5 Blaine Bishop, 4 Curley Culp, 4 Eddie George, 4 Tony Banfield, 3 George Blanda, 3 Miller Farr, 3 Fred Glick, 3 Ed Husmann, 3 Haywood Jeffires, 3 Chris Johnson, 3 Jevon Kearse, 3 Brett Kern, 3 Taylor Lewan, 3 Steve McNair, 3 Jim Norton, 3 Bob Schmidt, 3 Delanie Walker, 3 George Webster, 3 Frank Wycheck, 3

Most Consecutive Pro Bowl Seasons

(AFL All-Star Game 1962-70; AFC-NFC Pro Bowl 1971-present)

Bruce Matthews, 14 Robert Brazile, 7 Mike Munchak, 7 Warren Moon, 6 Bob Talamini, 6 Jurrell Casey, 5 Charlie Hennigan, 5 Earl Campbell, 4 Ray Childress, 4 Curley Culp, 4 Eddie George, 4 Tony Banfield, 3 Blaine Bishop, 3 George Blanda, 3 Miller Farr, 3 Fred Glick, 3 Ed Husmann, 3 Haywood Jeffires, 3 Chris Johnson, 3 Jevon Kearse, 3 Brett Kern, 3 Taylor Lewan, 3 Bob Schmidt, 3 Delanie Walker, 3 George Webster, 3 Frank Wycheck, 3

ALL-TIME LEAGUE SEASON LEADERS

Rushing Yards

2019: **Derrick Henry**, 303-1,540 2009: Chris Johnson, 358-2,006 1980: Earl Campbell, 373-1,934 1979: Earl Campbell, 368-1,697 1978: Earl Campbell*, 302-1,450 1961: Billy Cannon, 200-948

Passing Touchdowns

1990: Warren Moon, 33 1961: George Blanda, 36

Passer Rating

2019: **Ryan Tannehill**, 117.5 2003: Steve McNair, 100.4

Receptions

1991: Haywood Jeffires, 100 1964: Charlie Hennigan, 101

Receiving Yards

1975: Ken Burrough, 1,063 1964: Charlie Hennigan, 1,546 1961: Charlie Hennigan, 1,746

Touchdowns

1979: Earl Campbell, 19 (19r) 1961: Bill Groman, 18 (1r, 17p)

Interceptions

2017: **Kevin Byard**, 8 1979: Mike Reinfeldt, 12 1967: Miller Farr, 10 1965: W.K. Hicks, 9 1963: Fred Glick, 12

Punting (Gross Avg.)

2017: **Brett Kern**, 49.7 1998: Craig Hentrich, 47.2 1993: Greg Montgomery, 45.6 1992: Greg Montgomery, 46.9

Punt Returns

2006: Pacman Jones, 12.9 1977: Billy Johnson, 15.4 1975: Billy Johnson, 15.3 1964: Bobby Jancik, 18.3

Kickoff Returns

2018: Darius Jennings, 31.7 1967: Zeke Moore*, 28.9 1963: Bobby Jancik, 29.3 1962: Bobby Jancik*, 30.3 1960: Ken Hall, 31.3

* Rookie

Tennessee Titans Updated Records Updated Through Dec. 13, 2020

ALL-TIME TEAM LEADERS BY CATEGORY

| CAREER RUSHING YARDS SEASON RUSHING YARDS | | | | | | | | | | | | | |
|--|-----------------------|------------|----------------|--------------|----------------|-------------------------------|----------|--------------|--------------------|-----------------------|--------------------|-------------------|----------|
| Player | Years | Att | Yds | Avg L | g TD | Player | | Year | Att | Yds | Avg | Lg | TD |
| Eddie George | 1996-03 | 2,733 | 10,009 | 3.7 7 | 6 64 | Chris Joh | nson | 2009 | 358 | 2,006 | 5.6 | 91t | 14 |
| Earl Campbell | 1978-84 | 1,979 | 8,574 | | 1t 73 | 2. Earl Cam | | 1980 | 373 | 1,934 | 5.2 | 55t | 13 |
| Chris Johnson | 2008-13 | 1,742 | 7,965 | | 4t 50 | 3. Earl Cam | • | 1979 | 368 | 1,697 | 4.6 | 61t | 19 |
| 4. Derrick Henry | 2016-20 | 1,101 | 5,365 | | 9t 52 | 4. Derrick I | | 2019 | 303 | 1,540 | 5.1 | 74t | 16 |
| 4. Lorenzo White | 1988-94 | 1,000 | 4,079 | | 4 29 | 5. Derrick I | | 2020 | 297 | 1,532 | 5.2 | 94t | 14 |
| Hoyle Granger Steve McNair (QB) | 1966-70,72 1995-05 | 773 614 | 3,514 3,439 | | 9t 18 1t 36 | 6. Eddie Ge 7. Earl Cam | | 2000 1978 | 403 <i>30</i> 2 | 1,509 <i>1,450</i> | 3.7 <i>4.</i> 8 | 35t <i>81t</i> | 14 13 |
| Steve McNair (QB) Mike Rozier | 1985-05 | 910 | 3,439 | | 1 27 | 8. Eddie Ge | • | 1976 | 357 | 1,399 | 3.9 | 30 | 6 |
| 9. Charles Tolar | 1960-66 | 907 | 3,420 | | 0 21 | 9. Earl Cam | 0 | 1981 | 361 | 1,376 | 3.8 | 43 | 10 |
| 10. Ronnie Coleman | 1974-81 | 700 | 2,769 | | 6t 16 | 10. Eddie Ge | | 1996 | 335 | 1,368 | | 76 | 8 |
| 11. Chris Brown | 2003-07 | 643 | 2,757 | | 2 16 | 11. Chris Joh | • | 2010 | 316 | 1,364 | 4.3 | 76t | 11 |
| 12. LenDale White | 2006-09 | 628 | 2,349 | | 0t 24 | 12. Eddie Ge | orge | 1999 | 320 | 1,304 | 4.1 | 40 | 9 |
| 13. Allen Pinkett | 1986-91 | 561 | 2,324 | 4.1 6 | 0 21 | 13. Earl Cam | pbell | 1983 | 322 | 1,301 | 4.0 | 42 | 12 |
| 14. Gary Brown | 1991-95 | 477 | 2,115 | 4.4 39 | 9t 12 | 14. Eddie Ge | orge | 1998 | 348 | 1,294 | 3.7 | 37t | 5 |
| 15. Fred Willis | 1972-76 | 603 | 2,114 | 3.5 4 | 4 11 | 15. DeMarco | Murray | 2016 | 293 | 1,287 | 4.4 | 75t | 9 |
| 16. Billy Cannon | 1960-63 | 512 | 2,111 | 4.1 6 | 64 14 | 16. Chris Joh | nson | 2012 | 276 | 1,243 | 4.5 | 94t | 6 |
| DeMarco Murray | 2016-17 | 477 | 1,946 | | 5t 15 | 17. Chris Joh | | 2008 | 251 | 1,228 | 4.9 | 66t | 9 |
| 18. Rodney Thomas | 1995-00 | 495 | 1,847 | | 4t 12 | 18. Lorenzo | | 1992 | 265 | 1,226 | 4.6 | 44 | 7 |
| 19. Rob Carpenter | 1977-81 | 433 | 1,788 | | 7 12 | 19. Travis He | • | 2006 | 270 | 1,211 | 4.5 | 70t | 7 |
| 20. Larry Moriarty | 1983-86 | 415 | 1,624 | 3.9 8 | 30 13 | 20. Hoyle Gr | anger | 1967 | 236 | 1,194 | 5.1 | 67 | 6 |
| | | | (| CAREE | R PAS | SING YA | RDS | | | | | | |
| Player | Years | Att | Cmp | Pct | | | TD | Int | Lg | Sk | Lst | Rat | |
| Warren Moon | 1984-93 | 4,546 | 2,632 | 57.9 | , | | 196 | 166 | 87t | 315 | 2,403 | 80. | |
| Steve McNair | 1995-05 | 3,871 | 2,305 | 59.5 | , | | 156 | 103 | 83t | 229 | 1,398 | 83. | .3 |
| George Blanda | 1960-66 | 2,784 | 1,347 | 48.4 | , | | 165 | 189 | 95 | - | - | 62. | |
| Dan Pastorini | 1971-79 | 2,768 | 1,426 | 51.5 | , | | 96 | 139 | 85t | 222 | 1,977 | 61. | |
| 5. Marcus Mariota | 2015-19 | 1,765 | 1,110 | 62.9 | , | | 76 | 44 | 75 | 155 | 992 | 89. | |
| 6. Vince Young | 2006-10 | 1,190 | 689 | 57.9 | , | | 42 | 42 | 73 | 75 | 415 | 75. | |
| 7. Kerry Collins | 2006-10 | 1,081 | 613 | 56.7 | , | | 33 | 29 | 80t | 36 | 253 | 74. | |
| 9. Ryan Tannehill | 2019-20 | 689 | 466 | 67.6 | , | | 50 | 11 | 91t | 50 | 351 | 112. | |
| 8. Ken Stabler | 1980-81 | 742 822 | 458 379 | 61.7 | - , | | 27 26 | 46 | 79t 86t | 56 | 518 | 69. 51. | |
| 10.Pete Beathard 11.Jake Locker | 1967-69 2011-14 | 709 | 408 | 46.1 57.5 | , | | 27 | 51 22 | 71t | 60 | - 378 | 79. | |
| 12. Matt Hasselbeck | 2011-14 | 739 | 457 | 61.8 | | | 25 | 19 | 80t | 33 | 256 | 82. | |
| 13. Chris Chandler | 1995-96 | 676 | 409 | 60.5 | | | 33 | 21 | 76t | 46 | 326 | 83. | |
| 14. Cody Carlson | 1988-94 | 659 | 370 | 56.1 | | | 21 | 28 | 81 | 54 | 374 | 70. | |
| 15. Don Trull | 1964-69 | 556 | 249 | 44.8 | | | 29 | 21 | - | - | - | 67. | |
| 16. Billy Volek | 2001-05 | 517 | 312 | 60.3 | | | 26 | 13 | 55t | 45 | 306 | 86. | |
| 17. Jacky Lee | 1960-67 | 409 | 210 | 51.3 | 3,29 | 91 8.05 | 25 | 30 | 98t | - | - | 68. | .2 |
| 18. Gifford Nielsen | 1978-83 | 498 | 273 | 54.8 | 3,2 | 55 6.54 | 20 | 22 | 48 | 47 | 354 | 70. | .0 |
| 19. Neil O'Donnell | 1999-03 | 367 | 215 | 58.6 | 2,66 | 7.26 | 16 | 11 | 67 | 18 | 144 | 83. | .2 |
| Oliver Luck | 1983-86 | 413 | 233 | 56.4 | 2,54 | 14 6.16 | 13 | 21 | 66 | 33 | 261 | 64. | .1 |
| | | | 5 | SEASC | N PAS | SING YA | RDS | | | | | | |
| Player | Year | Att | Cmp | Pct | | | TD | Int | Lg | Sk | Lst | Rat | |
| Warren Moon | 1991 | 655 | 404 | 61.7 | | | 23 | 21 | 61t | 23 | 174 | 81. | |
| Warren Moon | 1990 | 584 | 362 | 62.0 | | | 33 | 13 | 87t | 36 | 252 | 96. | |
| Warren Moon | 1989 | 464 | 280 | 60.3 | , | | 23 | 14 | 55 | 35 | 267 | 88. | |
| 4. Matt Hasselbeck | 2011 | 518 | 319 | 61.6 | | | 18 | 14 | 80t | 19 | 153 | 82. | |
| 5. Warren Moon | 1986 | 488 | 256 | 52.5 | | | 13 | 26 | 81t | 41 | 332 | 62. | |
| 6. Warren Moon | 1993 | 520 | 303 | 58.3 | | | 21 | 21 | 80t | 34 | 218 | 75. | |
| 7. Marcus Mariota | 2016 | 451 | 276 | 61.2 | | | 26 | 9 | 60 | 23 | 156 | 95. | |
| 8. Steve McNair | 2002 | 492 | 301 | 61.2 | | | 22 | 15 | 55 74+ | 21 | 121 | 84. | |
| 9. Steve McNair | 2001 | 431 | 264 | 61.3 | | | 21 | 12 | 71t | 37 47 | 251 371 | 90. 76 | |
| 10.Warren Moon 11. George Blanda | 1984 1961 | 450 362 | 259 187 | 57.6 51.7 | | | 12 36 | 14 22 | 76 | 47 - | 371 - | 76. 91. | |
| 12. George Blanda | 1964 | 505 | 262 | 51.7 51.9 | | | 36 17 | 27 | - | - | - | 91. 61. | |
| 13. Marcus Mariota | 2017 | 453 | 281 | 62.0 | | | 17 | 15 | - 75t | - 27 | 173 | 79. | |
| 14. Steve McNair | 1998 | 492 | 289 | 58.7 | | | 15 | 10 | 47 | 33 | 173 | 80. | |
| 15. Steve McNair | 2003 | 400 | 250 | 62.5 | | | 24 | 7 | 73 | 19 | 108 | 100. | |
| 16. Ryan Tannehill | 2020 | 403 | 265 | 65.8 | | | 28 | 5 | 73 | 19 | 139 | 108. | |
| 17. Ken Stabler | 1980 | 457 | 293 | 64.1 | | | 13 | 28 | 79t | 27 | 264 | 68. | |
| 18. Steve McNair | 2005 | 476 | 292 | 61.3 | | | 16 | 11 | 57 | 20 | 134 | 82. | |
| 19. George Blanda | 1963 | 423 | 224 | 53.0 | | | 24 | 25 | - | - | - | 70. | |
| 20. Steve McNair | 2000 | 396 | 248 | 62.6 | | | 15 | 13 | 56t | 24 | 141 | 83. | |

Tennessee Titans Updated Records Updated Through Dec. 13, 2020

ALL-TIME TEAM LEADERS BY CATEGORY

| CA | | SEASON RECEPTIONS | | | | | | | | | | | | |
|--|-------------------------|-------------------|-----------------------|---------------------|------------------|-----------------|---------------------------------------|---------------------|-----------------|---------------------|-----------------|-----------------|-----------|--|
| Player | Years | No | Yds | Avg | Lg | TD | Player | Year | No | Yds | Avg | Lg | TD | |
| Ernest Givins | 1986-94 | 542 | 7,935 | 14.6 | 83t | 46 | Charlie Hennigan | 1964 | 101 | 1,546 | 15.3 | 53 | 8 | |
| Haywood Jeffires | 1987-95 | 515 | 6,119 | 11.9 | 87t | 47 | Haywood Jeffires | 1991 | 100 | 1,181 | 11.8 | 44 | 7 | |
| Frank Wycheck (TE) |) 1995-03 | 482 | 4,958 | 10.3 | 42 | 27 | Derrick Mason | 2004 | 96 | 1,168 | 12.2 | 37t | 7 | |
| Drew Hill | 1985-91 | 480 | 7,477 | 15.6 | 81t | 47 | 4. Derrick Mason | 2003 | 95 | 1,303 | 13.7 | 50t | 8 | |
| Derrick Mason | 1997-04 | 453 | 6,114 | 13.5 | 71t | 37 | Delanie Walker | 2015 | 94 | 1,088 | 11.6 | 61t | 6 | |
| Charlie Hennigan | 1960-66 | 410 | 6,823 | 16.6 | 80t | 51 | Kendall Wright | 2013 | 94 | 1,079 | 11.5 | 45 | 2 | |
| Ken Burrough | 1971-81 | 408 | 6,907 | 16.9 | 85t | 47 | 7. Drew Hill | 1991 | 90 | 1,109 | 12.3 | 61t | 4 | |
| 8. Delanie Walker (TE) | 2013-19 | 381 | 4,423 | 11.6 | 68 | 28 | Haywood Jeffires | 1992 | 90 | 913 | 10.1 | 47 | 9 | |
| 9. Curtis Duncan | 1987-93 | 322 | 3,935 | 12.2 | 72 | 20 | 9. Tim Smith | 1983 | 83 | 1,176 | 14.2 | 47t | 6 | |
| 10. Nate Washington | 2009-14 | 307 | 4,591 | 15.0 | 80t | 28 | 10. Curtis Duncan | 1992 | 82 | 954 | 11.6 | 72 | 1 | |
| 11. Kendall Wright | 2012-16 | 280 | 3,244 | 11.6 | 52t | 18 | Charlie Hennigan | 1961 | 82 | 1,746 | 21.3 | 80 | 12 | |
| 12. Drew Bennett | 2001-06 | 273 | 4,033 | 14.8 | 55 | 25 | 12. Drew Bennett | 2004 | 80 | 1,247 | 15.6 | 48t | 11 | |
| 13. Chris Johnson (RB) | 2008-13 | 272 | 2,003 | 7.4 | 69t | 8 | Butch Woolfolk | 1985 | 80 | 814 | 10.2 | 80t | 4 | |
| 14. Eddie George (RB) | 1996-03 | 259 | 2,144 | 8.3 | 54 | 10 | 14. Derrick Mason | 2002 | 79 | 1,012 | 12.8 | 40 | 5 | |
| 15. Bo Scaife (TE) | 2005-10 | 251 | 2,383 | 9.5 | 44 | 12 | 15. Webster Slaughter | 1993 | 77 | 904 | 11.7 | 41 | 5 | |
| 16. Tim Smith | 1980-86 | 206 | 3,107 | 15.1 | 75t | 12 | 16. Delanie Walker | 2017 | 74 | 807 | 10.9 | 42 | 3 | |
| 17. Alvin Reed (TE) | 1967-72 | 199 | 2,818 | 14.2 | 60 | 11 | Drew Hill | 1990 | 74 | 1,019 | 13.8 | 57 | 5 | |
| 18. Corey Davis | 2017-20 | 198 | 2,702 | 13.6 | 51 | 10 | Haywood Jeffires | 1990 | 74 | 1,048 | 14.2 | 87t | 8 | |
| 19. Webster Slaughter | 1992-94 | 184 | 2,236 | 12.2 | 57 | 11 | Nate Washington | 2011 | 74 | 1,023 | 13.8 | 57 | 7 | |
| Lorenzo White (RB) | 1988-94 | 184 | 1,674 | 9.1 | 69t | 6 | 20. Derrick Mason | 2001 | 73 | 1,128 | 15.5 | 71t | 9 | |
| _ | ER RE | | NG YA | | ۱a | TD | SEASON RECEIVING YARDS | | | | | | | |
| Player 1. Ernest Givins | Years 1986-94 | 542 | 7,935 | Avg 14.6 | Lg 83t | 46 | Player 1. Charlie Hennigan | Year 1961 | No 82 | <u>Yds</u> 1,746 | Avg 21.3 | Lg 80 | TD | |
| Drew Hill | 1985-94 | 480 | 7,933 7,477 | 15.6 | 81t | 47 | Charlie Hennigan Charlie Hennigan | 1964 | 101 | 1,746 | 15.3 | 53 | 8 | |
| Ken Burrough | | 400 | 6,906 | 16.9 | 85t | 47 47 | Sill Groman | 1964 | 72 | 1,473 | 20.5 | - | 0 12 | |
| _ | 1971-81 1960-66 | 410 | 6,823 | 16.9 | 83 | 51 | Derrick Mason | 2003 | 95 | 1,473 | 13.7 | 50t | 8 | |
| Charlie Hennigan Haywood Jeffires | 1987-95 | 515 | 6,119 | 11.9 | 87t | 47 | 5. Drew Bennett | 2003 | 80 | 1,303 | 15.7 | 48t | 11 | |
| Haywood Jeffires Derrick Mason | 1997-95 | 453 | 6,114 | 13.5 | 71t | 37 | 6. Haywood Jeffires | 1991 | 100 | 1,181 | 11.8 | 44 | 7 | |
| | 1997-04 | 482 | , | 10.3 | 42 | 27 | 7. Tim Smith | 1983 | 83 | | 14.2 | 44 47t | 6 | |
| 7. Frank Wycheck | 2009-14 | 462 307 | 4,958 4,591 | 15.0 | 42 80t | 28 | 8. Bill Groman | 1963 | 50 | 1,176 1,175 | 23.5 | 47t 80 | 17 | |
| Nate Washington Delanie Walker | 2009-14 | 381 | 4,423 | 11.6 | 68 | 28 | 9. Drew Hill | 1985 | 64 | 1,175 | 18.3 | 57t | 9 | |
| 10. Drew Bennett | 2013-19 | 273 | 4,423 | 14.8 | 55t | 25 | 10. Derrick Mason | 2004 | 96 | 1,168 | 12.2 | 37t | 7 | |
| | | 322 | | 12.2 | 72 | 20 | | | 72 | , | 15.8 | 57t | 10 | |
| 11. Curtis Duncan | 1987-93 | | 3,935 | | 83t | 20 17 | 11. Drew Hill Tim Smith | 1988 1984 | 69 | 1,141 | 16.5 | 75t | 4 | |
| 12. Chris Sanders | 1995-01 2012-16 | 177 280 | 3,285 | 18.6 | 52t | 18 | | | 57 | 1,141 | 19.8 | 75t 79 | 12 | |
| 13. Kendall Wright | | | 3,244 | 11.6 | | | 13. Charley Frazier | 1966 | | 1,129 | | | | |
| 14. Tim Smith | 1980-86 | 206 | 3,107 | 15.1 | 75t 80 | 12 22 | 14. Derrick Mason 15. Drew Hill | 2001 | 73 65 | 1,128 | 15.5 | 71t | 9 | |
| 15. Charley Frazier | 1962-68 | 179 143 | 3,060 2,976 | 17.1 | 80 | 32 | | 1986 1991 | 65 | 1,112 1,109 | 17.1 12.3 | 81t | 5 | |
| 16. Bill Groman | 1960-62 | | | 20.8 | | | 16. Drew Hill | | 90 | | | 61t | 4 | |
| 17. Alvin Reed | 1967-72 | 199 | 2,818 2,702 | 14.2 13.6 | 60 51 | 11 10 | 17. Delanie Walker | 2015 2013 | 94 94 | 1,088 1,079 | 11.6 11.5 | 61t 45 | 6 | |
| 18. Corey Davis | 2017-20 | 198 | • | | | | 18. Kendall Wright | | | | | | 2 8 | |
| 19. Kenny Britt | 2009-13 | 157 | 2,450 | 15.6 | 80t | 19 | 19. Ken Burrough | 1975 | 53 | 1,063 | 20.1 | 77t | 8 | |

| A D | | | 00 | 10 | DI | N I | _ |
|-----------------|---------|----|----|----|----|-----|-----|
| $\Delta \kappa$ | ' I - I | -к | SC | | KI | N | (- |

12 20. Ernest Givins

1986

61

1,062 17.4

3

60

| | | | | O / \\ \ | , | 500 111 | | | |
|---------------------------------|---------|----|------|-----------------|-----|----------------|-----|-----|--------|
| Player | Years | TD | Rush | Rec | Ret | XPM | FGM | 2PT | Points |
| 1. Al Del Greco | 1991-00 | 0 | 0 | 0 | 0 | 322 | 246 | 0 | 1,060 |
| Rob Bironas | 2005-13 | 0 | 0 | 0 | 0 | 315 | 239 | 0 | 1,032 |
| George Blanda | 1960-66 | 4 | 4 | 0 | 0 | 301 | 91 | 0 | 598 |
| Tony Zendejas | 1985-90 | 0 | 0 | 0 | 0 | 197 | 117 | 0 | 548 |
| Ryan Succop | 2014-19 | 0 | 0 | 0 | 0 | 178 | 117 | 0 | 529 |
| Eddie George | 1996-03 | 74 | 64 | 10 | 0 | 0 | 0 | 3 | 450 |
| Earl Campbell | 1978-84 | 73 | 73 | 0 | 0 | 0 | 0 | 0 | 438 |
| Toni Fritsch | 1977-81 | 0 | 0 | 0 | 0 | 149 | 81 | 0 | 392 |
| Chris Johnson | 2008-13 | 58 | 50 | 8 | 0 | 0 | 0 | 1 | 350 |
| 10. Skip Butler | 1972-77 | 0 | 0 | 0 | 0 | 122 | 70 | 0 | 332 |
| 11. Derrick Henry | 2016-20 | 55 | 52 | 3 | 0 | 0 | 0 | 0 | 330 |
| 12. Charlie Hennigan | 1960-66 | 51 | 0 | 51 | 0 | 0 | 0 | 0 | 306 |
| 13. Ken Burrough | 1971-81 | 48 | 1 | 47 | 0 | 0 | 0 | 0 | 288 |
| Ernest Givins | 1986-94 | 48 | 1 | 46 | 1 | 0 | 0 | 0 | 288 |
| Haywood Jeffires | 1987-95 | 47 | 0 | 47 | 0 | 0 | 0 | 3 | 288 |
| 16. Drew Hill | 1985-91 | 47 | 0 | 47 | 0 | 0 | 0 | 0 | 282 |
| 17. Derrick Mason | 1997-04 | 40 | 0 | 37 | 3 | 0 | 0 | 1 | 242 |
| 18. Steve McNair | 1995-05 | 36 | 36 | 0 | 0 | 0 | 0 | 3 | 222 |
| 19. Lorenzo White | 1988-94 | 36 | 29 | 6 | 1 | 0 | 0 | 0 | 216 |
| 20. Billy Cannon | 1960-63 | 35 | 14 | 20 | 1 | 0 | 0 | 1 | 212 |
| | | | | | | | | | |

20. Bo Scaife

2005-10

251

2,383

9.5

44

ALL-TIME TEAM LEADERS BY CATEGORY

| | | | | SEA | SON S | SCORI | NG | | |
|---------------------------------|------|----|------|-----|-------|-------|-----|-----|--------|
| Player | Year | TD | Rush | Rec | Ret | XPM | FGM | 2PT | Points |
| Ryan Succop | 2017 | 0 | 0 | 0 | 0 | 31 | 35 | 0 | 136 |
| Al Del Greco | 1998 | 0 | 0 | 0 | 0 | 28 | 36 | 0 | 136 |
| Rob Bironas | 2007 | 0 | 0 | 0 | 0 | 28 | 35 | 0 | 133 |
| Al Del Greco | 1996 | 0 | 0 | 0 | 0 | 35 | 32 | 0 | 131 |
| Rob Bironas | 2008 | 0 | 0 | 0 | 0 | 40 | 29 | 0 | 127 |
| Al Del Greco | 1993 | 0 | 0 | 0 | 0 | 39 | 29 | 0 | 126 |
| Gary Anderson | 2003 | 0 | 0 | 0 | 0 | 42 | 27 | 0 | 123 |
| 8. Rob Bironas | 2011 | 0 | 0 | 0 | 0 | 34 | 29 | 0 | 121 |
| Rob Bironas | 2009 | 0 | 0 | 0 | 0 | 37 | 27 | 0 | 118 |
| Al Del Greco | 2000 | 0 | 0 | 0 | 0 | 37 | 27 | 0 | 118 |
| 11. Rob Bironas | 2013 | 0 | 0 | 0 | 0 | 41 | 25 | 0 | 116 |
| 12. George Blanda | 1960 | 4 | 4 | 0 | 0 | 46 | 15 | 0 | 115 |
| Tony Zendejas | 1989 | 0 | 0 | 0 | 0 | 40 | 25 | 0 | 115 |
| 14. Earl Campbell | 1979 | 19 | 19 | 0 | 0 | 0 | 0 | 0 | 114 |
| Al Del Greco | 1995 | 0 | 0 | 0 | 0 | 33 | 27 | 0 | 114 |
| Tony Zendejas | 1988 | 0 | 0 | 0 | 0 | 48 | 22 | 0 | 114 |
| 17. Al Del Greco | 1997 | 0 | 0 | 0 | 0 | 32 | 27 | 0 | 113 |
| 18. George Blanda | 1961 | 0 | 0 | 0 | 0 | 64 | 16 | 0 | 112 |
| 19. Joe Nedney | 2002 | 0 | 0 | 0 | 0 | 36 | 25 | 0 | 111 |
| 20. Rob Bironas | 2012 | 0 | 0 | 0 | 0 | 35 | 25 | 0 | 110 |
| Rob Bironas | 2010 | 0 | 0 | 0 | 0 | 38 | 24 | 0 | 110 |

| CAREER I | KICKOFF | RE | TURNS | (YAR | DS) | | SEASON | KICK | OFF R | ETURI | NS (A) | /G.) | |
|---------------------------------|------------|-----|-------|-------|------|----|--------------------------------|------|-------|-------|--------|------|----|
| Player | Years | No | Yds | ` Avg | Lģ | TD | Player | Year | No | Yds | Avg | Ĺg | TD |
| Bobby Jancik | 1962-67 | 158 | 4,185 | 26.5 | 61 | 0 | Darius Jennings | 2018 | 22 | 698 | 31.7 | 94t | 1 |
| Derrick Mason | 1997-04 | 156 | 3,496 | 22.4 | 101t | 1 | 2. Ken Hall | 1960 | 19 | 594 | 31.3 | 104t | 1 |
| Carl Roaches | 1980-84 | 150 | 3,276 | 21.8 | 97t | 2 | 3. Bobby Jancik | 1962 | 24 | 726 | 30.3 | 61 | 0 |
| Billy Johnson | 1974-80 | 121 | 2,902 | 24.0 | 81t | 2 | Bobby Jancik | 1963 | 45 | 1,317 | 29.3 | 53 | 0 |
| Marc Mariani | 2010-13,16 | 118 | 2,838 | 24.1 | 98t | 1 | Chris Carr | 2008 | 35 | 984 | 28.1 | 52 | 0 |
| Mel Gray | 1995-97 | 111 | 2,592 | 23.4 | 88 | 0 | Carl Roaches | 1981 | 28 | 769 | 27.5 | 96t | 1 |
| 7. Adam Jones | 2005-06 | 63 | 1,648 | 26.2 | 85 | 0 | 7. Billy Johnson | 1974 | 29 | 785 | 27.1 | 67 | 0 |
| Zeke Moore | 1967-77 | 64 | 1,618 | 25.3 | 92t | 1 | 8. Derrick Mason | 2000 | 42 | 1,132 | 27.0 | 66 | 0 |
| 9. Darius Reynaud | 2012-13 | 68 | 1,595 | 23.5 | 105t | 1 | Bob Gresham | 1973 | 27 | 723 | 26.8 | 103t | 1 |
| 10. Willie Drewrey | 1985-93 | 75 | 1,581 | 21.1 | 50 | 0 | 10. Adam Jones | 2005 | 43 | 1,127 | 26.2 | 85 | 0 |
| 11. Allen Pinkett | 1986-91 | 80 | 1,577 | 19.7 | 48 | 0 | 11. Linzy Cole | 1971 | 32 | 834 | 26.1 | 45 | 0 |
| 12. Jerry LeVias | 1969-70 | 64 | 1,538 | 24.0 | 87 | 0 | 12. Adam Jones | 2006 | 20 | 521 | 26.1 | 70 | 0 |
| 13. Bobby Wade | 2005-06 | 50 | 1,194 | 23.9 | 48 | 0 | 13. Bobby Jancik | 1966 | 34 | 875 | 25.7 | 53 | 0 |
| 14. Billy Cannon | 1960-63 | 46 | 1,186 | 25.8 | 88t | 1 | 14. Steve Brown | 1983 | 31 | 795 | 25.6 | 93t | 1 |
| 15. Leonard Harris | 1987-93 | 53 | 1,130 | 21.3 | 63 | 0 | 15. Marc Mariani | 2010 | 60 | 1,530 | 25.5 | 98t | 1 |
| 16. Leon Washington | 2013-14 | 47 | 1,219 | 25.9 | 95 | 0 | 16. Billy Johnson | 1977 | 25 | 630 | 25.2 | 76t | 1 |
| 17. Chris Carr | 2008 | 35 | 984 | 28.1 | 52 | 0 | 17. Alvin Haymond | 1973 | 28 | 703 | 25.1 | 47 | 0 |
| 18. Mike Archie | 1996-98 | 46 | 961 | 20.9 | 50 | 0 | 18. Jerry Le Vias | 1969 | 38 | 940 | 24.7 | 87 | 0 |
| 19. Bob Gresham | 1973-74 | 36 | 903 | 25.1 | 103t | 1 | 19. Willie Drewrey | 1985 | 26 | 642 | 24.7 | 50 | 0 |
| 20. Willie Tullis | 1981-84 | 38 | 886 | 23.3 | 95t | 1 | 20. Zeke Moore | 1968 | 32 | 787 | 24.6 | 45 | 0 |

| CAREE | R PUNT | RET | URN | NS (Y | ARDS | S) | | SEASON PUNT RETURNS (AVG.) | | | | | | | |
|------------------------------------|------------|-----|-----|-------|------|-----|----|------------------------------------|------|----|----|-----|------|-----|----|
| Player | Years | No | FC | Yds | Avg | Ĺg | TD | Player | Year | No | FC | Yds | Avg | Ĺg | TD |
| Billy Johnson | 1974-80 | 155 | 21 | 2,040 | 13.2 | 87t | 5 | Billy Johnson | 1977 | 35 | 8 | 539 | 15.4 | 87t | 2 |
| Derrick Mason | 1997-04 | 182 | 94 | 1,590 | 8.7 | 69t | 2 | Billy Johnson | 1975 | 40 | 1 | 612 | 15.3 | 83t | 3 |
| Carl Roaches | 1980-84 | 151 | 31 | 1,095 | 7.3 | 68 | 0 | 3. Billy Johnson | 1974 | 30 | 3 | 409 | 13.6 | 49 | 0 |
| Marc Mariani | 2010-13,16 | 102 | 57 | 1,054 | 10.3 | 87t | 2 | Darius Reynaud | 2012 | 31 | 17 | 410 | 13.2 | 81t | 2 |
| Willie Drewrey | 1985-93 | 104 | 45 | 771 | 7.4 | 25 | 0 | Derrick Mason | 2000 | 51 | 17 | 662 | 13.0 | 69t | 1 |
| Adam Jones | 2005-06 | 63 | 11 | 712 | 11.3 | 90t | 4 | Adam Jones | 2006 | 34 | 3 | 440 | 12.9 | 90t | 3 |
| Mel Gray | 1995-97 | 69 | 45 | 652 | 9.4 | 40 | 0 | 7. Marc Mariani | 2010 | 27 | 17 | 329 | 12.2 | 87t | 1 |
| Bobby Jancik | 1962-67 | 67 | - | 647 | 9.7 | 82 | 1 | Justin McCareins | 2003 | 29 | 17 | 330 | 11.4 | 58t | 1 |
| Darius Reynaud | 2012-13 | 49 | 25 | 545 | 11.1 | 81t | 2 | 9. Marc Mariani | 2011 | 46 | 18 | 490 | 10.7 | 79t | 1 |
| 10. Jerry LeVias | 1969-70 | 60 | 19 | 505 | 8.4 | 46 | 0 | 10. Billy Johnson | 1976 | 38 | 9 | 403 | 10.6 | 46 | 0 |
| Kenny Johnson | 1986-89 | 73 | 32 | 488 | 6.7 | 26 | 0 | 11. Mel Gray | 1995 | 30 | 20 | 303 | 10.1 | 20 | 0 |
| 12. Adoree' Jackson | 2017-19 | 53 | 19 | 464 | 8.8 | 46 | 0 | 12. Chris Carr | 2008 | 32 | 20 | 323 | 10.1 | 44 | 0 |
| 13. Justin McCareins | 2001-08 | 37 | 21 | 403 | 10.9 | 58t | 1 | 13. Chris Davis | 2007 | 31 | 12 | 293 | 9.5 | 39 | 0 |
| 14. Ernest Givins | 1986-94 | 56 | - | 397 | 7.1 | 78t | 1 | 14. Adam Jones | 2005 | 29 | 8 | 272 | 9.4 | 52t | 1 |
| 15. Larry Carwell | 1967-68 | 36 | 6 | 381 | 10.6 | 54 | 0 | 15. Mel Gray | 1996 | 22 | 15 | 205 | 9.3 | 40 | 0 |
| Dexter McCluster | 2014-15 | 46 | 29 | 372 | 8.1 | 48 | 0 | Adoree' Jackson | 2018 | 16 | 9 | 148 | 9.3 | 26 | 0 |
| 17. Fred Glick | 1961-66 | 44 | - | 326 | 7.4 | - | 0 | 17. Dexter McCluster | 2015 | 24 | 15 | 217 | 9.0 | 37 | 0 |
| 18. Chris Carr | 2008 | 32 | 20 | 323 | 10.1 | 44 | 0 | 18. Fred Glick | 1963 | 19 | - | 171 | 9.0 | 22 | 0 |
| 19. Chris Davis | 2007-08 | 33 | 13 | 299 | 9.1 | 39 | 0 | 19. Willie Drewrey | 1985 | 24 | 10 | 215 | 9.0 | 23 | 0 |
| 20. Ken Houston | 1967-72 | 45 | 12 | 252 | 5.6 | 33 | 0 | 20. Derrick Mason | 1999 | 26 | 15 | 225 | 8.7 | 65t | 1 |

ALL-TIME TEAM LEADERS BY CATEGORY

| | | | C | AREER | PUNTII | NG (PI | JNTS) | | |
|-----------------------------------|---------|------|-----|--------|--------|--------|-------------------|----|--------|
| Player | Years | Punt | Blk | Yds | Avg | TÈ | In20 [°] | Lg | NetAvg |
| 1. Brett Kern | 2009-20 | 870 | 5 | 39,961 | 45.9 | 46 | 352 | 79 | 40.8 |
| Craig Hentrich | 1998-09 | 861 | 1 | 36,926 | 42.9 | 95 | 295 | 78 | 37.2 |
| Jim Norton | 1960-68 | 522 | 7 | 21,961 | 42.1 | - | - | 79 | - |
| Cliff Parsley | 1977-82 | 431 | 3 | 17,136 | 39.8 | 33 | 85 | 62 | 32.3 |
| Dan Pastorini | 1971-79 | 316 | 1 | 12,530 | 39.7 | - | - | 74 | - |
| Greg Montgomery | 1988-93 | 310 | 6 | 13,529 | 43.6 | 35 | 74 | 77 | 36.6 |
| Lee Johnson | 1985-87 | 212 | 0 | 8,739 | 41.2 | 20 | 53 | 66 | 35.1 |
| John James | 1982-84 | 198 | 1 | 7,878 | 39.8 | 15 | 36 | 56 | 32.4 |
| Rich Camarillo | 1994-95 | 173 | 1 | 7,280 | 42.1 | 17 | 61 | 60 | 35.7 |
| 10. Reggie Roby | 1996-97 | 140 | 1 | 6,022 | 43.0 | 8 | 50 | 68 | 36.7 |

| CEACON | DUNTING | (AVERAGE | ٠, |
|--------|---------|----------|-----|
| DEADUN | PUNTING | (AVERAGE | .) |

| Player | Year | Punt | Blk | Yds | Avg | TB | In20 | Lg | NetAvg |
|-----------------------------------|------|------|-----|-------|------|----|------|----|--------|
| 1. Brett Kern | 2017 | 75 | 0 | 3,728 | 49.7 | 5 | 28 | 74 | 44.6 |
| 2. Brett Kern | 2012 | 81 | 2 | 3,855 | 47.6 | 5 | 30 | 71 | 40.4 |
| 3. Brett Kern | 2015 | 88 | 0 | 4,175 | 47.4 | 1 | 34 | 61 | 40.3 |
| Craig Hentrich | 1998 | 69 | 0 | 3,258 | 47.2 | 11 | 18 | 71 | 39.2 |
| 5. Brett Kern | 2019 | 78 | 0 | 3,672 | 47.1 | 2 | 37 | 70 | 43.1 |
| Brett Kern | 2018 | 74 | 1 | 3,483 | 47.1 | 3 | 39 | 62 | 41.7 |
| Greg Montgomery | 1992 | 53 | 2 | 2,487 | 46.9 | 9 | 14 | 66 | 37.3 |
| 8. Brett Kern | 2014 | 88 | 1 | 4,118 | 46.8 | 7 | 28 | 79 | 40.8 |
| Greg Montgomery | 1993 | 54 | 0 | 2,462 | 45.6 | 5 | 13 | 77 | 39.1 |
| 10. Reggie Roby | 1996 | 67 | 1 | 2,973 | 44.4 | 7 | 25 | 68 | 38.0 |

| CAREER INTERCEPTIONS | C/ | ٩RE | ER I | NT | ERO | CEP | TIC | DΝ | S |
|----------------------|----|-----|------|----|-----|-----|-----|----|---|
|----------------------|----|-----|------|----|-----|-----|-----|----|---|

| 0 / \(1 \) | | – | : ::: | 9110 | | |
|-----------------------------------|---------|----|---------------|------|-----|----|
| Player | Years | No | Yds | Avg | Lg | TD |
| 1. Jim Norton | 1960-68 | 45 | 592 | 13.2 | 56 | 1 |
| Cris Dishman | 1988-96 | 31 | 348 | 11.2 | 43 | 1 |
| Fred Glick | 1961-66 | 30 | 390 | 13.0 | 45 | 1 |
| Tony Banfield | 1960-65 | 27 | 224 | 8.3 | 58 | 0 |
| W.K. Hicks | 1964-69 | 27 | 457 | 16.9 | 62 | 0 |
| Darryll Lewis | 1991-98 | 27 | 540 | 20.0 | 98t | 5 |
| Mike Reinfeldt | 1976-83 | 26 | 375 | 14.4 | 39 | 0 |
| Michael Griffin | 2007-15 | 25 | 328 | 13.1 | 83t | 1 |
| Ken Houston | 1967-72 | 25 | 650 | 26.0 | 78 | 9 |
| 10. Zeke Moore | 1967-77 | 24 | 444 | 18.5 | 74 | 2 |
| 11. Willie Alexander | 1971-79 | 23 | 379 | 16.5 | 95t | 1 |
| Samari Rolle | 1998-04 | 23 | 349 | 15.2 | 81t | 1 |
| 13. Marcus Robertson | 1991-00 | 22 | 428 | 19.5 | 69 | 0 |
| 14. Gregg Bingham | 1973-84 | 21 | 279 | 13.3 | 54 | 0 |
| 15. Keith Bulluck | 2000-09 | 19 | 192 | 10.1 | 35 | 1 |
| Miller Farr | 1967-69 | 19 | 416 | 21.9 | 67 | 5 |
| 17. Steve Brown | 1983-90 | 18 | 264 | 14.7 | 44t | 1 |
| 18. Kevin Byard | 2016-20 | 17 | 210 | 12.4 | 33 | 0 |
| 19. Andre Dyson | 2001-04 | 16 | 260 | 16.3 | 51t | 3 |
| Bubba McDowell | 1989-94 | 16 | 190 | 11.9 | 26t | 1 |
| Chris Hope | 2006-11 | 16 | 266 | 16.6 | 61t | 1 |
| | | | | | | |

SEASON INTERCEPTIONS

| 0_7 | 0011 | | UL I II' | 0110 | | |
|-------------------------------|------|----|-----------------|------|-----|----|
| Player | Year | No | Yds | Avg | Lg | TD |
| Fred Glick | 1963 | 12 | 180 | 15.0 | 45 | 1 |
| Mike Reinfeldt | 1979 | 12 | 205 | 17.1 | 39 | 0 |
| Miller Farr | 1967 | 10 | 264 | 26.4 | 67 | 3 |
| 4. W.K. Hicks | 1965 | 9 | 156 | 17.3 | 31 | 0 |
| Ken Houston | 1971 | 9 | 220 | 24.4 | 48t | 4 |
| Jim Norton | 1961 | 9 | 150 | 16.7 | 36 | 0 |
| 7. Kevin Byard | 2017 | 8 | 130 | 16.3 | 33 | 0 |
| Tony Banfield | 1961 | 8 | 136 | 17.0 | 58 | 0 |
| Pete Jaquess | 1964 | 8 | 141 | 17.6 | 98t | 1 |
| Richard Johnson | 1990 | 8 | 100 | 12.5 | 35 | 1 |
| Jim Norton | 1962 | 8 | 75 | 9.4 | 36 | 0 |
| 12. Tony Banfield | 1963 | 7 | 21 | 3.0 | 14 | 0 |
| Michael Griffin | 2008 | 7 | 172 | 24.6 | 83t | 1 |
| Jim Norton | 1965 | 7 | 52 | 7.4 | 18 | 0 |
| Marcus Robertson | 1993 | 7 | 137 | 19.6 | 69 | 0 |
| Samari Rolle | 2000 | 7 | 140 | 20.0 | 81t | 1 |
| Jack Tatum | 1980 | 7 | 100 | 14.3 | 35 | 0 |
| 18.(15 tied with 6) | | | | | | |

CAREER SACKS

| Player | Years | No |
|----------------------------------|----------------|-------|
| Elvin Bethea | 1968-83 | 105.0 |
| Ray Childress | 1985-95 | 75.5 |
| Jesse Baker | 1979-87 | 66.0 |
| 4. William Fuller | 1986-93 | 59.0 |
| 5. Sean Jones | 1988-93 | 57.5 |
| Jevon Kearse | 1999-03, 08-09 | 52.0 |
| 7. Jurrell Casey | 2011-19 | 51.0 |
| Robert Brazile | 1975-84 | 48.0 |
| 9. Ted Washington | 1973-82 | 45.0 |
| 10. Derrick Morgan | 2010-18 | 44.5 |
| 11. Kyle Vanden Bosch | 2005-09 | 38.5 |
| 12. Curley Culp | 1974-80 | 31.0 |

SEASON SACKS

| | | 0-, 10011 | 0/10/10 |
|-----|-------------------|-----------|---------|
| Pla | ayer | Year | No |
| 1. | Elvin Bethea | 1973 | 17.0 |
| 2. | Jesse Baker | 1979 | 15.5 |
| 3. | William Fuller | 1991 | 15.0 |
| 4. | Elvin Bethea | 1976 | 14.5 |
| | Jevon Kearse | 1999 | 14.5 |
| 6. | Elvin Bethea | 1971 | 13.0 |
| | Ray Childress | 1992 | 13.0 |
| | Sean Jones | 1993 | 13.0 |
| 9. | Jason Babin | 2010 | 12.5 |
| | Sean Jones | 1990 | 12.5 |
| | Kyle Vanden Bosch | 2005 | 12.5 |

ALL-TIME TEAM LEADERS BY CATEGORY

| CAREER | TACKLES | (SINCE | 1974) |
|---------------|----------------|--------|-------|
| | Years | ` No | - |

| V | DENO DI CAIL | UUNI | |
|---|-----------------------------------|---------|------------------------|
| | SEASO | N TACKL | ES (SINCE 1974) |
| | Player | Year | <u>No</u> |
| | Gregg Bingham | 1978 | 223 |
| | Gregg Bingham | 1980 | 212 |
| | Gregg Bingham | 1974 | 206 |
| | Gregg Bingham | 1979 | 203 |
| | John Grimsley | 1986 | 199 |
| | Robert Abraham | 1984 | 198 |
| | Gregg Bingham | 1976 | 191 |
| | Gregg Bingham | 1977 | 190 |
| | Gregg Bingham | 1975 | 185 |
| | Robert Brazile | 1978 | 185 |

| CAREE | R TACKLES | S (SINCE 1974) | SEASO | N TACKLES (S |
|----------------------------------|-----------|----------------|---------------------------------|--------------|
| Player | Years | ` No | Player | Year |
| Gregg Bingham | 1973-84 | 1,970 | Gregg Bingham | 1978 |
| 2. Robert Brazile | 1975-84 | 1,281 | Gregg Bingham | 1980 |
| Keith Bulluck | 2000-09 | 1,265 | Gregg Bingham | 1974 |
| 4. Michael Griffin | 2007-15 | 912 | 4. Gregg Bingham | 1979 |
| Ted Washington | 1973-82 | 907 | 5. John Grimsley | 1986 |
| 6. Al Smith | 1987-96 | 877 | 6. Robert Abraham | 1984 |
| 7. John Grimsley | 1984-90 | 836 | Gregg Bingham | 1976 |
| 8. Blaine Bishop | 1993-01 | 788 | 8. Gregg Bingham | 1977 |
| 9. Ray Childress | 1985-95 | 784 | 9. Gregg Bingham | 1975 |
| 10. Steve Kiner | 1974-78 | 738 | Robert Brazile | 1978 |

| | YEAR-BY-YEAR LEADERS | | | | | | | | | | | | | | |
|---------------------|-----------------------------|-------------------|-----------------------|-------------------|-------------------|-----------------|---------------------|----------------------------------|-------------------|------------|----------------|---------------------|----------|---------------|-------------------|
| | | RUS | HING | | | | | | P/ | ASSII | NG | | | | |
| Year | Player | Att | Yds | Avg | Lg | TD | Year | Player | Att | Cmp | Yds | Pct | TD | Int | Avg |
| 1960 | Billy Cannon | 152 | 644 | 4.2 | 39 | 1 | 1960 | George Blanda | 363 | 169 | 2,413 | 46.6 | 24 | 22 | 6.7 |
| 1961 | Billy Cannon | 200 | 948 | 4.7 | 61t | 6 | 1961 | George Blanda | 362 | 187 | 3,330 | 51.7 | 36 | 22 | 9.2 |
| 1962 | Charles Tolar | 244 | 1,012 | 4.1 | 25 | 7 | 1962 | George Blanda | 418 | 197 | 2,810 | 47.1 | 27 | 42 | 6.7 |
| 1963 | Charles Tolar | 194 | 659 | 3.4 | 33 | 3 | 1963 | George Blanda | 423 | 224 | 3,003 | 52.9 | 24 | 25 | 7.0 |
| 1964 | Sid Blanks | 145 | 756 | 5.2 | 91t | 6 3 | 1964 | George Blanda | 505 | 262 | 3,282 | 51.9 | 17 | 27 | 6.4 5.8 |
| 1965 1966 | Ode Burrell Ode Burrell | 130 122 | 528 406 | 4.1 3.3 | 63 45 | 0 | 1965 1966 | George Blanda George Blanda | 442 271 | 186 122 | 2,542 1,764 | 42.1 45.0 | 20 17 | 30 21 | 5.6 6.4 |
| 1967 | Hoyle Granger | 236 | 1,194 | 5.1 | 67t | 6 | 1967 | Pete Beathard | 231 | 94 | 1,704 | 40.7 | 9 | 14 | 4.8 |
| 1968 | Hoyle Granger | 202 | 848 | 4.2 | 47 | 7 | 1968 | Pete Beathard | 223 | 105 | 1,559 | 47.1 | 7 | 16 | 6.9 |
| 1969 | Hoyle Granger | 186 | 740 | 4.0 | 23 | 3 | 1969 | Pete Beathard | 370 | 180 | 2,455 | 48.6 | 10 | 21 | 6.4 |
| 1970 | Joe Dawkins | 124 | 517 | 4.2 | 49t | 2 | 1970 | Charley Johnson | 281 | 144 | 1,652 | 51.2 | 7 | 12 | 5.9 |
| 1971 | Robert Holmes | 112 | 323 | 2.9 | 31 | 4 | 1971 | Dan Pastorini | 270 | 127 | 1,702 | 47.0 | 7 | 21 | 6.3 |
| 1972 | Fred Willis | 134 | 461 | 3.4 | 43 | 0 | 1972 | Dan Pastorini | 299 | 144 | 1,711 | 48.2 | 7 | 11 | 5.7 |
| 1973 | Fred Willis | 171 | 579 | 3.4 | 25 | 4 | 1973 | Dan Pastorini | 290 | 154 | 1,482 | 53.1 | 5 | 17 | 5.1 |
| 1974 | Willie Rodgers | 122 | 413 | 3.4 | 20 | 5 | 1974 | Dan Pastorini | 247 | 140 | 1,571 | 56.7 | 10 | 10 | 6.4 |
| 1975 | Ronnie Coleman | 175 | 790 | 4.5 | 46t | 5 | 1975 | Dan Pastorini | 342 | 163 | 2,053 | 47.7 | 14 | 16 | 6.0 |
| 1976 | Ronnie Coleman | 171 | 684 | 4.0 | 39 | 2 | 1976 | Dan Pastorini | 309 | 167 | 1,785 | 53.5 | 10 | 10 | 5.7 |
| 1977 | Ronnie Coleman | 185 | 660 | 3.6 | 22 | 5 | 1977 | Dan Pastorini | 319 | 169 | 1,987 | 53.0 | 13 | 18 | 6.2 |
| <i>1978</i> 1979 | Earl Campbell | <i>302</i> 368 | <i>1,450</i> 1,697 | <i>4.8</i> 4.6 | <i>81t</i> 61t | <i>13</i> 19 | 1978 1979 | Dan Pastorini Dan Pastorini | 368 324 | 199 163 | 2,473 2,090 | 54.1 50.3 | 16 14 | 17 18 | 6.7 6.5 |
| 1980 | Earl Campbell Earl Campbell | 373 | 1,097 | 5.2 | 55t | 13 | 1980 | Ken Stabler | 454 | 293 | 3,202 | 64.5 | 13 | 28 | 7.0 |
| 1981 | Earl Campbell | 361 | 1,376 | 3.9 | 43 | 10 | 1981 | Ken Stabler | 285 | 165 | 1,988 | 57.9 | 14 | 18 | 6.9 |
| 1982 | Earl Campbell | 157 | 538 | 3.4 | 22 | 2 | 1982 | Archie Manning | 125 | 66 | 877 | 52.8 | 6 | 6 | 7.0 |
| 1983 | Earl Campbell | 322 | 1,301 | 4.0 | 42 | 12 | 1983 | Oliver Luck | 217 | 124 | 1,375 | 57.1 | 8 | 13 | 6.3 |
| 1984 | Larry Moriarty | 189 | 785 | 4.2 | 51 | 6 | 1984 | Warren Moon | 450 | 259 | 3,338 | 57.6 | 12 | 14 | 7.4 |
| 1985 | Mike Rozier | 133 | 462 | 3.5 | 30 | 8 | 1985 | Warren Moon | 377 | 200 | 2,709 | 53.1 | 15 | 19 | 7.2 |
| 1986 | Mike Rozier | 199 | 662 | 3.3 | 19t | 4 | 1986 | Warren Moon | 488 | 256 | 3,489 | 52.5 | 13 | 26 | 7.2 |
| 1987 | Mike Rozier | 229 | 957 | 4.2 | 41 | 3 | 1987 | Warren Moon | 368 | 184 | 2,806 | 50.0 | 21 | 18 | 7.6 |
| 1988 | Mike Rozier | 251 | 1,002 | 4.0 | 28 | 10 | 1988 | Warren Moon | 294 | 160 | 2,327 | 54.4 | 17 | 8 | 7.9 |
| 1989 | Alonzo Highsmith | 128 | 531 | 4.1 | 25 | 4 | 1989 | Warren Moon | 464 | 280 | 3,631 | 60.3 | 23 | 14 | 7.8 |
| 1990 | Lorenzo White | 168 | 702 | 4.2 | 22 | 8 | 1990 | Warren Moon | 584 | 362 | 4,689 | 62.0 | 33 | 13 | 8.0 |
| 1991 | Allen Pinkett | 171 | 720 | 4.2 | 32 44 | 9 7 | 1991 | Warren Moon | 655 | 404 | 4,690 | 61.7 | 23 | 21 | 7.2 |
| 1992 1993 | Lorenzo White Gary Brown | 265 195 | 1,226 1,002 | 4.6 5.1 | 26 | 6 | 1992 1993 | Warren Moon Warren Moon | 346 520 | 224 303 | 2,521 3,485 | 64.7 58.3 | 18 21 | 12 21 | 7.3 6.7 |
| 1993 | Lorenzo White | 193 | 757 | 4.0 | 33 | 3 | 1993 | Billy Joe Tolliver | 240 | 121 | 1,287 | 50.4 | 6 | 7 | 5.4 |
| 1995 | Rodney Thomas | 251 | 947 | 3.8 | 74t | 5 | 1995 | Chris Chandler | 356 | 225 | 2,460 | 63.2 | 17 | 10 | 6.9 |
| 1996 | Eddie George | 335 | 1,368 | 4.1 | 76 | 8 | 1996 | Chris Chandler | 320 | 184 | 2,099 | 57.5 | 16 | 11 | 6.6 |
| 1997 | Eddie George | 357 | 1,399 | 3.9 | 30 | 6 | 1997 | Steve McNair | 415 | 216 | 2,665 | 52.0 | 14 | 13 | 6.4 |
| 1998 | Eddie George | 348 | 1,294 | 3.7 | 37t | 5 | 1998 | Steve McNair | 492 | 289 | 3,228 | 58.7 | 15 | 10 | 6.5 |
| 1999 | Eddie George | 320 | 1,304 | 4.1 | 40 | 9 | 1999 | Steve McNair | 331 | 187 | 2,179 | 56.5 | 12 | 8 | 6.6 |
| 2000 | Eddie George | 403 | 1,509 | 3.7 | 35t | 14 | 2000 | Steve McNair | 396 | 248 | 2,847 | 62.6 | 15 | 13 | 7.2 |
| 2001 | Eddie George | 315 | 939 | 3.0 | 27 | 5 | 2001 | Steve McNair | 431 | 264 | 3,350 | 61.3 | 21 | 12 | 7.8 |
| 2002 | Eddie George | 343 | 1,165 | 3.4 | 35 | 12 | 2002 | Steve McNair | 492 | 301 | 3,387 | 61.2 | 22 | 15 | 6.9 |
| 2003 | Eddie George | 312 | 1,031 | 3.3 | 27 52 | 5 | 2003 | Steve McNair | 400 | 250 | 3,215 | 62.5 | 24 | 7 | 8.0 |
| 2004 | Chris Brown | 220 | 1,067 | 4.9 | 52 | 6 | 2004 | Billy Volek | 357 | 218 | 2,486 | 61.1 | 18 | 10 | 7.0 |
| 2005 2006 | Chris Brown Travis Henry | 224 270 | 851 1,211 | 3.8 4.5 | 38t 70t | 5 7 | 2005 2006 | Steve McNair Vince Young | 476 <i>357</i> | 292 184 | 3,161 2,199 | 61.3 <i>51.5</i> | 16 12 | 11 13 | 6.6 <i>6.2</i> |
| 2007 | LenDale White | 303 | 1,110 | 3.7 | 28 | 7 | 2007 | Vince Young | 382 | 238 | 2,799 | 62.3 | 9 | 17 | 6.7 |
| 2008 | Chris Johnson | 251 | 1,228 | 4.9 | 66t | 9 | 2008 | Kerry Collins | 415 | 242 | 2,676 | 58.3 | 12 | 7 | 6.5 |
| 2009 | Chris Johnson | 358 | 2,006 | 5.6 | 91t | 14 | 2009 | Vince Young | 259 | 152 | 1,879 | 58.7 | 10 | 7 | 7.3 |
| 2010 | Chris Johnson | 316 | 1,364 | 4.3 | 76t | 11 | 2010 | Kerry Collins | 278 | 160 | 1,823 | 57.6 | 14 | 8 | 6.6 |
| 2011 | Chris Johnson | 262 | 1,047 | 4.0 | 48t | 4 | 2011 | Matt Hasselbeck | 518 | 319 | 3,571 | 61.6 | 18 | 14 | 6.9 |
| 2012 | Chris Johnson | 276 | 1,243 | 4.5 | 94t | 6 | 2012 | Jake Locker | 314 | 177 | 2,176 | 56.4 | 10 | 11 | 6.9 |
| 2013 | Chris Johnson | 279 | 1,077 | 3.9 | 30t | 6 | 2013 | Ryan Fitzpatrick | 350 | 217 | 2,454 | 62.0 | 14 | 12 | 7.0 |
| 2014 | Bishop Sankey | 152 | 569 | 3.7 | 22 | 2 | 2014 | Zach Mettenberger | | 107 | 1,412 | 59.8 | 8 | 7 | 7.9 |
| 2015 | Antonio Andrews | 143 | 520 | 3.6 | 38 | 3 | 2015 | Marcus Mariota | 370 | 230 | 2,818 | 62.2 | 19 | 10 | 7.6 |
| 2016 | DeMarco Murray | 293 | 1,287 | 4.4 | 75t | 9 | 2016 | Marcus Mariota | 451 | 276 | 3,426 | 61.2 | 26 | 9 | 7.6 |
| 2017 | Derrick Henry | 176 | 744 | 4.2 | 75t | 5 | 2017 | Marcus Mariota | 453 | 281 | 3,232 | 62.0 | 13 | 15 | 7.1 |
| 2018 | Derrick Henry | 215 303 | 1,059 1,540 | 4.9 5.1 | 99t 74t | 12 16 | 2018 2019 | Marcus Mariota Ryan Tannehill | 331 286 | 228 | 2,528 2,742 | 68.9 70.3 | 11 | 8 6 | 7.6 9.6 |
| 2019 | Derrick Henry | 303 | 1,340 | 5.1 | <i>1</i> 4 t | 10 | 2019 | nyan tanneniii | 200 | 201 | 2,742 | 70.3 | 22 | О | 9.0 |

YEAR-BY-YEAR LEADERS

| | İ | RFCI | EIVING | | | | | | SCO | RING | | | |
|--------------|--|----------|--------------|--------------|------------|--------|--------------|------------------------------|--------|----------|----------|------------|--|
| Year | Player | No | Yds | Avg | Lg | TD | Year | Player | TD . | PAT | FG | Tot | |
| 1960 | Bill Groman | 72 | 1,473 | 20.5 | 80t | 12 | 1960 | George Blanda | 4 | 46 | 15 | 115 | |
| 1961 | Charlie Hennigan | 82 | 1,746 | 21.3 | 80t | 12 | 1961 | George Blanda | 0 | 64 | 16 | 112 | |
| 1962 | Charlie Hennigan | 54 | 867 | 16.1 | 75t | 8 | 1962 | George Blanda | 0 | 48 | 11 | 81 | |
| 1963 | Charlie Hennigan | 61 | 1,051 | 17.2 | 83t | 10 | 1963 | George Blanda | 0 | 37 | 9 | 64 | |
| 1964 | Charlie Hennigan | 101 | 1,546 | 15.3 | 53t | 8 | 1964 | George Blanda | 0 | 38 | 13 | 76 | |
| 1965 | Ode Burrell (RB) | 55 | 650 | 11.8 | 52t | 4 | 1965 | George Blanda | 0 | 28 | 11 | 61 | |
| 1966 | Charles Frazier | 57 | 1,129 | 19.8 | 79t | 12 | 1966 | George Blanda | 0 | 39 | 16 | 87 | |
| 1967 1968 | Hoyle Granger (RB) Alvin Reed (TE) | 31 46 | 300 747 | 9.6 16.2 | 43 60 | 3 5 | 1967 | John Wittenborn | 0 | 30 | 14 | 72 | |
| 1969 | Alvin Reed (TE) | 51 | 664 | 13.0 | 43 | 2 | 1968 | Wayne Walker | 0 | 26 | 8 | 50 | |
| 1970 | Alvin Reed (TE) | 47 | 604 | 12.9 | 34 | 2 | 1969 | Roy Gerela | 0 | 29 | 19 | 86 | |
| 1971 | Jim Beirne | 38 | 550 | 14.5 | 40 | 1 | 1970 | Roy Gerela | 0 | 23 25 | 18 16 | 77 72 | |
| 1972 | Fred Willis (RB) | 45 | 297 | 6.6 | 27 | 2 | 1971 1972 | Mark Moseley Skip Butler | 0 0 | 25 12 | 16 16 | 73 51 | |
| 1973 | Fred Willis (RB) | 57 | 371 | 6.5 | 50 | 1 | 1973 | Skip Butler | 0 | 15 | 21 | 66 | |
| 1974 | Ken Burrough | 36 | 492 | 13.7 | 51 | 2 | 1973 | Skip Butler | 0 | 29 | 9 | 56 | |
| 1975 | Ken Burrough | 53 | 1,063 | 20.1 | 77t | 8 | 1975 | Skip Butler | 0 | 31 | 18 | 85 | |
| 1976 | Ken Burrough | 51 | 932 | 18.2 | 69 | 7 | 1976 | Skip Butler | 0 | 24 | 16 | 72 | |
| 1977 | Ken Burrough | 43 | 816 | 19.0 | 85t | 8 | 1977 | Toni Fritsch | 0 | 19 | 12 | 55 | |
| 1978 | Ken Burrough | 47 | 624 | 13.3 | 44 | 2 | 1978 | Earl Campbell (RB) | 13 | 0 | 0 | 78 | |
| 1979 | Ken Burrough | 40 | 752 | 18.8 | 55t | 6 | 1979 | Earl Campbell (RB) | 19 | 0 | 0 | 114 | |
| 1980 | Mike Barber (TE) | 59 | 712 | 12.1 | 79t | 5 | 1980 | Toni Fritsch | 0 | 26 | 19 | 83 | |
| 1981 1982 | Ken Burrough | 40 | 668 573 | 16.7 15.9 | 71t 38 | 7 6 | 1981 | Toni Fritsch | 0 | 32 | 15 | 77 | |
| 1983 | Dave Casper (TE) Tim Smith | 36 83 | 1,176 | 14.2 | 47t | 6 | 1982 | Dave Casper (TE) | 6 | 0 | 0 | 36 | |
| 1984 | Tim Smith | 69 | 1,170 | 16.5 | 75t | 4 | 1983 | Florian Kempf | 0 | 33 | 17 | 84 | |
| 1985 | Butch Woolfolk (RB) | 80 | 814 | 10.2 | 80t | 4 | 1984 | Joe Cooper | 0 | 13 | 11 | 46 | |
| 1986 | Drew Hill | 65 | 1,112 | 17.1 | 81t | 5 | 1985 | Tony Zendejas | 0 | 29 | 21 | 92 | |
| 1987 | Ernest Givins | 53 | 933 | 17.6 | 83t | 6 | 1986 | Tony Zendejas | 0 | 28 | 22 | 94 | |
| 1988 | Drew Hill | 72 | 1,141 | 15.8 | 57t | 10 | 1987 | Tony Zendejas | 0 | 32 | 20 | 92 | |
| 1989 | Drew Hill | 66 | 938 | 14.2 | 50 | 8 | 1988 | Tony Zendejas | 0 | 48 | 22 | 114 | |
| 1990 | Haywood Jeffires | 74 | 1,048 | 14.2 | 87t | 8 | 1989 | Tony Zendejas | 0 | 40 | 25 | 115 | |
| | Drew Hill | 74 | 1,019 | 13.8 | 57 | 5 | 1990 | Lorenzo White (RB) | 12 | 0 | 0 | 72 | |
| 1991 | Haywood Jeffires | 100 | 1,181 | 11.8 | 44 | 7 | 1991 | lan Howfield | 0 | 25 | 13 21 | 64 104 | |
| 1992 | Haywood Jeffires | 90 | 913 | 10.1 | 47 | 9 | 1992 1993 | Al Del Greco Al Del Greco | 0 0 | 41 39 | 29 | 126 | |
| 1993 1994 | Webster Slaughter Webster Slaughter | 77 68 | 904 846 | 11.7 12.4 | 41 57 | 5 2 | 1994 | Al Del Greco | 0 | 18 | 16 | 66 | |
| 1994 | Haywood Jeffires | 68 | 783 | 11.5 | 50 | 6 | 1995 | Al Del Greco | 0 | 33 | 27 | 114 | |
| 1995 | Haywood Jeffires | 61 | 684 | 11.2 | 35t | 8 | 1996 | Al Del Greco | 0 | 35 | 32 | 131 | |
| 1996 | Frank Wycheck (TE) | 53 | 511 | 9.6 | 29 | 6 | 1997 | Al Del Greco | 0 | 32 | 27 | 113 | |
| 1997 | Frank Wycheck (TE) | 63 | 748 | 11.9 | 42 | 4 | 1998 | Al Del Greco | 0 | 28 | 36 | 136 | |
| 1998 | Frank Wycheck (TE) | 70 | 768 | 11.0 | 38 | 2 | 1999 | Al Del Greco | 0 | 43 | 21 | 106 | |
| 1999 | Frank Wycheck (TE) | 69 | 641 | 9.3 | 35 | 2 | 2000 | Al Del Greco | 0 | 37 | 27 | 118 | |
| 2000 | Frank Wycheck (TE) | 70 | 636 | 9.1 | 26 | 4 | 2001 | Joe Nedney | 0 | 34 | 20 | 94 | |
| 2001 | Derrick Mason | 73 | 1,128 | 15.5 | 71t | 9 | 2002 | Joe Nedney | 0 | 36 | 25 | 111 | |
| 2002 | Derrick Mason | 79 | 1,012 | 12.8 | 40 | 5 | 2003 | Gary Anderson | 0 | 42 | 27 | 123 | |
| 2003 | Derrick Mason | 95 | 1,303 | 13.7 | 50t | 8 | 2004 | Gary Anderson | 0 | 37 | 17 | 88 | |
| 2004 2005 | Derrick Mason Drew Bennett | 96 58 | 1,168 738 | 12.2 12.7 | 37t 55t | 7 4 | 2005 | Rob Bironas | 0 | 30 | 23 | 99 | |
| 2003 | Drew Bennett | 46 | 737 | 16.0 | 39 | 3 | 2006 | Rob Bironas | 0 | 32 | 22 | 98 | |
| 2007 | Justin Gage | 55 | 750 | 13.6 | 73 | 2 | 2007 | Rob Bironas | 0 | 28 | 35 | 133 | |
| | Roydell Williams | 55 | 719 | 13.1 | 48 | 4 | 2008 2009 | Rob Bironas Rob Bironas | 0 0 | 40 37 | 29 27 | 127 118 | |
| 2008 | Bo Scaife (TE) | 58 | 561 | 9.7 | 44 | 2 | 2009 | Rob Bironas | 0 | 38 | 24 | 110 | |
| 2009 | Chris Johnson (RB) | 50 | 503 | 10.1 | 69t | 2 | 2010 | Rob Bironas | 0 | 34 | 29 | 121 | |
| 2010 | Chris Johnson (RB) | 44 | 245 | 5.6 | 25 | 1 | 2012 | Rob Bironas | 0 | 35 | 25 | 110 | |
| 2011 | Nate Washington | 74 | 1,023 | 13.8 | 57 | 7 | 2013 | Rob Bironas | 0 | 41 | 25 | 116 | |
| 2012 | Kendall Wright | 64 | 626 | 9.8 | 38 | 4 | 2014 | Ryan Succop | 0 | 27 | 19 | 84 | |
| 2013 | Kendall Wright | 94 | 1,079 | 11.5 | 45 | 2 | 2015 | Ryan Succop | 0 | 29 | 14 | 71 | |
| 2014 | Delanie Walker | 63 | 890 | 14.1 | 68 | 4 | 2016 | Ryan Succop | 0 | 39 | 22 | 105 | |
| 2015 2016 | Delanie Walker | 94 65 | 1,088 945 | 11.6 14.5 | 61t 60 | 6 9 | 2017 | Ryan Succop | 0 | 31 | 35 | 136 | |
| 2010 | Rishard Matthews Delanie Walker | 65 | 945 800 | 14.5 | 47 | 9 7 | 2018 | Ryan Succop | 0 | 28 | 26 | 106 | |
| 2017 | Delanie Walker | 74 | 807 | 10.9 | 42 | 3 | 2019 | Derrick Henry | 18 | 0 | 0 | 108 | |
| 2017 | Corey Davis | 65 | 891 | 13.7 | 51 | 4 | | | | | | | |
| 2019 | A.J. Brown | 52 | 1,051 | 20.2 | 91t | 8 | | | | | | | |
| | | | • | | | | | | | | | | |

YEAR-BY-YEAR LEADERS

| | KICI | KOFF | RETU | RNS | | | | PU | NT R | ETURN | NS | | |
|----------------------|---------------------------------|-----------------|-------------------|---------------------|----------|----------|---------------------|------------------------------------|-----------------|------------|-------------------|-----------------|---------------|
| Year | Player | No | Yds | Avg | Lg | TD | Year | Player | No | Yds | Avg | Lg | TD |
| 1960 | Ken Hall | 19 | 594 | 31.3 | 104t | 1 | 1960 | Billy Cannon | 4 | 96 | 24.0 | 51 | 0 |
| 1961 | Billy Cannon | 18 | 439 | 24.4 | 47 | 0 | 1961 | Billy Cannon | 9 | 70 | 7.8 | 20 | 0 |
| 1962 | Bobby Jancik | 24 | 726 | 30.3 | 61 | 0 | 1962 | Bobby Jancik | 14 | 164 | 11.7 | 21 | 0 |
| 1963 | Bobby Jancik | 45 | 1,315 | 29.3 | 53 | 0 | 1963 | Bobby Jancik | 13 | 145 | 11.2 | 56 | 0 |
| 1964 | Ode Burrell | 17 | 449 | 26.4 | 93t | 1 | 1964 | Bobby Jancik | 14 | 220 | 15.7 | 82t | 1 |
| 1965 | Bobby Jancik | 18 | 430 | 23.9 | 43 | 0 | 1965 | Bobby Jancik | 12 | 85 | 7.1 | 25 | 0 |
| 1966 | Bobby Jancik | 34 | 875 | 25.7 | 53 | 0 | 1966 | Ode Burrell | 8 | 76 | 9.5 | 29 | 0 |
| 1967 | Zeke Moore | 14 | 405 | 28.9 | 92 | 1 | 1967 | Larry Carwell | 9 | 154 | 17.1 | 54 | 0 |
| 1968 | Zeke Moore | 32 | 787 | 24.6 | 45 | 0 | 1968 | Sid Blanks | 22 | 179 | 8.1 | 39 | 0 |
| 1969 | Jerry LeVias | 38 | 940 | 24.7 | 87 | 0 | 1969 | Jerry LeVias | 35 | 292 | 8.3 | 46 | 0 |
| 1970 | Jerry LeVias | 26 | 598 | 23.0 | 37 | 0 0 | 1970 | Jerry LeVias | 25 | 213 | 8.5 | 33 | 0 0 |
| 1971 <i>197</i> 2 | Linzy Cole | 32 | 834 335 | 26.1 <i>19.7</i> | 45 31 | 0 | 1971 1972 | Linzy Cole | 14 25 | 107 148 | 7.6 5.9 | 31 33 | 0 |
| 1972 | Willie Rodgers Bob Gresham | 17 27 | 723 | 26.8 | 103t | 1 | 1972 | Ken Houston Jeff Severson | 16 | 126 | 7.9 | 33 74 | 0 |
| 1974 | Billy Johnson | 29 | 785 | 27.1 | 67 | 0 | 1973 | Billy Johnson | 30 | 409 | 13.6 | 49 | 0 |
| 1975 | Billy Johnson | 33 | 798 | 24.2 | 81t | 1 | 1975 | Billy Johnson | 40 | 612 | 15.3 | 83t | 3 |
| 1976 | Billy Johnson | 26 | 579 | 22.2 | 53 | 0 | 1976 | Billy Johnson | 39 | 397 | 10.2 | 46 | 0 |
| 1977 | Billy Johnson | 25 | 630 | 25.2 | 76t | 1 | 1977 | Billy Johnson | 35 | 539 | 15.4 | 87t | 2 |
| 1978 | Johnnie Dirden | 32 | 780 | 24.4 | 60 | 0 | 1978 | Ronnie Coleman | 16 | 142 | 8.9 | 32 | 0 |
| 1979 | Richard Ellender | 24 | 514 | 21.4 | 35 | 0 | 1979 | Richard Ellender | 31 | 203 | 6.5 | 36 | O |
| 1980 | Carl Roaches | 37 | 746 | 20.2 | 46 | 0 | 1980 | Carl Roaches | 47 | 384 | 8.2 | 68 | Ö |
| 1981 | Carl Roaches | 28 | 769 | 27.5 | 96t | 1 | 1981 | Carl Roaches | 39 | 296 | 7.6 | 40 | Ö |
| 1982 | Carl Roaches | 21 | 441 | 21.0 | 45 | 0 | 1982 | Carl Roaches | 19 | 104 | 5.5 | 25 | 0 |
| 1983 | Steve Brown | 31 | 795 | 25.6 | 93t | 1 | 1983 | Carl Roaches | 20 | 159 | 8.0 | 23 | 0 |
| 1984 | Carl Roaches | 30 | 679 | 22.6 | 49 | 0 | 1984 | Carl Roaches | 26 | 152 | 5.8 | 18 | 0 |
| 1985 | Willie Drewrey | 26 | 642 | 24.7 | 52 | 0 | 1985 | Willie Drewrey | 24 | 215 | 9.0 | 23 | 0 |
| 1986 | Willie Drewrey | 25 | 500 | 20.0 | 32 | 0 | 1986 | Willie Drewrey | 25 | 262 | 7.7 | 25 | 0 |
| | Allen Pinkett | 26 | 519 | 20.0 | 48 | 0 | 1987 | Kenny Johnson | 24 | 196 | 8.2 | 26 | 0 |
| 1987 | Curtis Duncan | 28 | 546 | 19.5 | 62 | 0 | 1988 | Kenny Johnson | 30 | 170 | 5.7 | 16 | 0 |
| 1988 | Leonard Harris | 34 | 678 | 19.9 | 56 | 0 | 1989 | Kenny Johnson | 19 | 122 | 6.4 | 19 | 0 |
| 1989 | Kenny Johnson | 21 | 372 | 17.7 | 39 | 0 | 1990 | Gerald McNeil | 30 | 172 | 5.7 | 26 | 0 |
| 1990 | Gerald McNeil | 27 | 551 | 20.4 | 64 | 0 | 1991 | Pat Coleman | 22 | 138 | 6.3 | 24 | 0 |
| 1991 | Allen Pinkett | 26 | 508 | 19.5 | 41 | 0 | 1992 | Webster Slaughter | 20 | 142 | 7.1 | 20 | 0 |
| 1992 | Pat Coleman | 14 | 290 | 20.7 | 28 | 0 | 1993 | Willie Drewrey | 41 | 275 | 6.7 | 18 | 0 |
| 1993 | Willie Drewrey | 15 | 293 481 | 19.5 | 34 | 0 | 1994 1995 | Ernest Givins | 37 | 210 | 5.7 | 78t 20 | 1 |
| 1994 1995 | Todd McNair | 23 53 | | 20.9 22.3 | 44 54 | 0 0 | 1995 | Mel Gray | 30 22 | 303 | 10.1 9.3 | 20 40 | 0 0 |
| 1995 | Mel Gray Mel Gray | 50 | 1,183 1,224 | 24.5 | 88 | 0 | 1990 | Mel Gray Mel Gray | 17 | 205 144 | 9.5 8.5 | 30 | 0 |
| 1997 | Derrick Mason | 26 | 551 | 21.2 | 54 | 0 | 1998 | Derrick Mason | 31 | 228 | 7.4 | 25 | 0 |
| 1998 | Mike Archie | 42 | 913 | 21.7 | 50 | 0 | 1999 | Derrick Mason | 26 | 225 | 8.7 | 65t | 1 |
| 1999 | Derrick Mason | 41 | 805 | 19.6 | 41 | 0 | 2000 | Derrick Mason | 51 | 662 | 13.0 | 69t | 1 |
| 2000 | Derrick Mason | 42 | 1,132 | 27.0 | 66 | 0 | 2001 | Derrick Mason | 20 | 128 | 6.4 | 20 | 0 |
| 2001 | Derrick Mason | 34 | 748 | 22.0 | 101t | 1 | 2002 | John Simon | 13 | 113 | 8.7 | 30 | 0 |
| 2002 | John Simon | 20 | 371 | 18.6 | 29 | 0 | 2003 | Justin McCareins | 29 | 330 | 11.4 | 58t | 1 |
| 2003 | Jake Schifino | 35 | 703 | 20.1 | 39 | 0 | 2004 | Derrick Mason | 24 | 93 | 3.9 | 13 | 0 |
| 2004 | Jason McAddley | 38 | 849 | 22.3 | 45 | 0 | 2005 | Pacman Jones | 29 | 272 | 9.4 | 52t | 1 |
| 2005 | Pacman Jones | 43 | 1,127 | 26.2 | 85 | 0 | 2006 | Pacman Jones | 34 | 440 | 12.9 | 90t | 3 |
| 2006 | Bobby Wade | 50 | 1,194 | 23.9 | 48 | 0 | 2007 | Chris Davis | 31 | 293 | 9.5 | 39 | 0 |
| 2007 | Michael Griffin | 18 | 422 | 23.4 | 48 | 0 | 2008 | Chris Carr | 32 | 323 | 10.1 | 44 | 0 |
| 2008 | Chris Carr | 35 | 984 | 28.1 | 52 | 0 | 2009 | Alvin Pearman | 11 | 112 | 10.2 | 18 | 0 |
| 2009 | Kenny Britt | 24 | 523 | 21.8 | 56 | 0 | 2010 | Marc Mariani | 27 | 329 | 12.2 | 87t | 1 |
| 2010 | Marc Mariani | 60 | 1,530 | 25.5 | 98t | 1 | 2011 | Marc Mariani | 46 | 490 | 10.7 | 79t | 1 |
| 2011 | Marc Mariani | 32 | 748 | 23.4 | 49 | 0 | 2012 | Darius Reynaud | 31 | 410 | 13.2 | 81t | 2 |
| 2012 | Darius Reynaud | 53 | 1,240 | 23.4 | 105t | 1 | 2013 | Darius Reynaud | 18 | 135 | 7.5 | 35 | 0 |
| 2013 | Leon Washington | 16 | 481 | 30.1 | 95 53 | 0 | 2014 | Dexter McCluster | 22 | 155 | 7.0 | 48 | 0 |
| 2014 | Leon Washington | 31 | 738 | 23.8 | 52 | 0 | 2015 | Dexter McCluster | 24 | 217 | 9.0 | 37 | 0 |
| 2015 | Dexter McCluster | 13 26 | 285 560 | 21.9 | 32 37 | 0 0 | 2016 | Marc Mariani | 29 24 | 235 | 8.1 | 18 46 | 0 |
| 2016 2017 | Marc Mariani Adoree' Jackson | 26 25 | 560 578 | 21.5 23.1 | 57 | 0 | <i>2017</i> 2018 | Adoree' Jackson Adoree' Jackson | <i>34</i> 16 | 290 148 | <i>8.5</i> 9.3 | <i>46</i> 26 | <i>0</i> 0 |
| 2017 | Darius Jennings | 22 | 698 | 31.7 | 94t | 1 | 2018 | Adam Humphries | 12 | 78 | 9.3 6.5 | 26 21 | 0 |
| 2010 2019 | Kalif Raymond | 18 | 403 | 22.4 | 45 | Ó | 2013 | Adam Humpines | 14 | 70 | 0.5 | 41 | U |
| _0.0 | a | | 700 | | 40 | • | | | | | | | |

YEAR-BY-YEAR LEADERS

| | INTER | RCE | PTIONS | S | | | | SA | CKS | |
|---------------------|---|--------|-------------------|---------------------|------------------|--------|---------------------|--|--------------|--|
| Year | Player | No | Yds | Avg | Lg | TD | Year | Player | Total | |
| 1960 | Mark Johnston (CB) | 4 | 42 | 10.5 | 33 | 0 | 1960 | Don Floyd (DE) | 4 | |
| | Dennit Morris (LB) Julian Spence (S) | 4 4 | 32 5 | 8.0 1.3 | 26 5 | 0 | 1961 | Doug Cline (LB) | 6 | |
| 1961 | Jim Norton (S) | 9 | 150 | 16.7 | 36 | 0 | 1962 1963 | Ed Husmann (DT) Ed Husmann (DT) | 10 5 | |
| 1962 | Jim Norton (S) | 8 | 75 | 9.4 | 36 | Ö | 1903 | Gary Cutsinger (DE) | 5 | |
| 1963 | Fred Glick (S) | 12 | 180 | 15.0 | 40 | 1 | 1964 | Ed Husmann (DT) | 4 | |
| <i>1964</i> 1965 | Pete Jaquess (CB) | 8 9 | <i>141</i> 156 | <i>17.6</i> 17.3 | <i>98t</i> 31 | 1 0 | | Don Floyd (DE) | 4 | |
| 1965 | W.K. Hicks (CB) Jim Norton (S) | 4 | 125 | 31.3 | 56 | 0 | 1965 | Gary Cutsinger (DE) | 7 | |
| 1000 | Fred Glick (S) | 4 | 47 | 11.8 | 41 | 0 | 1966 1967 | Gary Cutsinger (DE) George Rice (DT) | 5 6 | |
| 1967 | Miller Farr (CB) | 10 | 264 | 26.4 | 67 | 3 | 1968 | Pat Holmes (DE) | 6 | |
| 1968 | Ken Houston (S) | 5 | 160 | 32.0 | 66t | 2 | 1969 | Elvin Bethea (DE) | 14 | |
| 1969 1970 | Miller Farr (CB) Zeke Moore (CB) | 6 6 | 48 85 | 8.0 14.2 | 35 32 | 0 | 1970 | Elvin Bethea (DE) | 9.5 | |
| 1971 | Ken Houston (S) | 9 | 220 | 24.4 | 48t | 4 | 1971 | Elvin Bethea (DE) | 13 | |
| 1972 | Bob Atkins (S) | 2 | 37 | 18.5 | 34 | 0 | 1972 | Mike Tilleman (DT) | 12 | |
| 4070 | John Charles (S) | 2 | 6 | 3.0 | 6 | 0 | 1973 1974 | Elvin Bethea (DE) Ted Washington (LB) | 17 11 | |
| 1973 | Guy Roberts (LB) Jeff Severson (S) | 4 4 | 55 24 | 13.8 6.0 | 27 19 | 0 | 1975 | Curly Culp (DT) | 11.5 | |
| 1974 | Bob Atkins (S) | 6 | 85 | 14.2 | 36 | 0 | 1976 | Elvin Bethea (DE) | 14.5 | |
| 1975 | Zeke Moore (CB) | 5 | 137 | 27.4 | 74 | 0 | 1977 | James Young (DE) | 7.5 | |
| 1976 | C.L. Whittington (S) | 5 | 103 | 20.6 | 50 | 0 | 1978 | Elvin Bethea (DE) | 8 | |
| 1977 1978 | Mike Reinfeldt (S) Willie Alexander (CB) | 5 5 | 78 51 | 15.6 10.2 | 30 29 | 0 | <i>1979</i> 1980 | Jesse Baker (DE) Mike Stensrud (DE) | 15.5 7 | |
| 1979 | Mike Reinfeldt (S) | 12 | 205 | 17.1 | 39 | 0 | 1981 | Jesse Baker (DE) | 10 | |
| 1980 | Jack Tatum (S) | 7 | 100 | 14.3 | 35 | 0 | 1982 | Jesse Baker (DE) | 7.5 | |
| 1981 | Greg Stemrick (CB) | 3 | 94 | 31.3 | 38 | 0 | 1983 | Jesse Baker (DE) | 5.5 | |
| 1982 | Carter Hartwig (DB) | 3 1 | 78 31 | 26.0 | 36 31 | 0 | 1984 | Jesse Baker (DE) | 11 | |
| 1902 | Robert Brazile (LB) Gregg Bingham (LB) | 1 | 8 | 31.0 8.0 | 8 | 0 | 1985 1986 | Jesse Baker (DE) Ray Childress (DE) | 5.5 5 | |
| | Vernon Perry (S) | 1 | 8 | 8.0 | 8 | 0 | 1987 | Ray Childress (DE) | 6 | |
| 1983 | Willie Tullis (DB) | 5 | 65 | 13.0 | 44 | 0 | 1988 | Ray Childress (DE) | 8.5 | |
| 1984 1985 | Willie Tullis (DB) | 4 | 48 | 12.0 8.2 | 22 | 0 | | William Fuller (DE) | 8.5 | |
| 1985 | Steve Brown (CB) Allen Lyday (S) | 5 3 | 41 24 | 8.0 | 22 24 | 0 | 1989 | Ray Childress (DE) | 8.5 | |
| 1000 | Patrick Allen (CB) | 3 | 20 | 6.7 | 18 | 0 | 1990 1991 | Sean Jones (DE) William Fuller (DE) | 12.5 15 | |
| 1987 | Keith Bostic (S) | 6 | -14 | -2.3 | 7 | 0 | 1992 | Ray Childress (DE) | 13 | |
| 1988 | Jeff Donaldson (S) | 4 | 29 54 | 7.3 | 23 | 0 | 1993 | Sean Jones (DE) | 13 | |
| 1989 1990 | Steve Brown (CB) Richard Johnson (CB) | 5 8 | 54 100 | 10.8 12.5 | 41 35 | 1 | 1994 | Lamar Lathon (DE) | 8.5 | |
| 1991 | Cris Dishman (CB) | 6 | 61 | 10.2 | 43 | 0 | 1995 | Anthony Cook (DE) | 4.5 | |
| 1992 | Jerry Gray (CB) | 6 | 24 | 4.0 | 22 | 0 | 1006 | Henry Ford (DE) Anthony Cook (DE) | 4.5 7.5 | |
| 1993 | Marcus Robertson (S) | 7 | 137 | 19.6 | 69 | 0 | 1996 1997 | Kenny Holmes (DE) | 7.5 7 | |
| 1994 1995 | Darryll Lewis (CB) Darryll Lewis (CB) | 5 6 | 57 145 | 11.4 24.2 | 20 98t | 0 1 | 1001 | Gary Walker (DT) | 7 | |
| 1996 | Darryll Lewis (CB) | 5 | 103 | 20.6 | 53 | 1 | 1998 | Lonnie Marts (LB) | 4 | |
| 1997 | Darryll Lewis (CB) | 5 | 115 | 23.0 | 47t | 1 | 1999 | Jevon Kearse (DE) | 14.5 | |
| 4000 | Marcus Robertson (S) | 5 | 127 | 25.4 | 48 | 0 | 2000 | Jevon Kearse (DE) | 11.5 | |
| 1998 1999 | Darryll Lewis (CB) Samari Rolle (CB) | 4 4 | 40 65 | 10.0 16.3 | 33 30 | 0 | 2001 2002 | Jevon Kearse (DE) Kevin Carter (DE) | 10.0 10.0 | |
| 2000 | Samari Rolle (CB) | 7 | 140 | 20.0 | 81t | 1 | 2002 | Jevon Kearse (DE) | 9.5 | |
| 2001 | Andre Dyson (CB) | 3 | 36 | 12.0 | 36 | 0 | 2004 | Kevin Carter (DE) | 6.0 | |
| 0000 | Samari Rolle (CB) | 3 | 3 | 1.0 | 3 | 0 | 2005 | Kyle Vanden Bosch (DE) | 12.5 | |
| 2002 2003 | Lance Schulters (S) Samari Rolle (CB) | 6 6 | 56 141 | 9.3 23.5 | 28 52 | 0 | 2006 | Kyle Vanden Bosch (DE) | 6.5 | |
| 2003 | Andre Dyson (CB) | 6 | 135 | 22.5 | 44 | 0 | 2007 2008 | Kyle Vanden Bosch (DE) Albert Haynesworth (DT) | 12 8.5 | |
| 2005 | Reynaldo Hill (CB) | 3 | 88 | 29.3 | 52t | 1 | 2009 | Jacob Ford (DE) | 5.5 | |
| 2006 | Chris Hope (S) | 5 | 105 | 21.0 | 61t | 1 | 2010 | Jason Babin (DÉ) | 12.5 | |
| 2007 2008 | Keith Bulluck (LB) Michael Griffin (S) | 5 7 | 63 172 | 12.6 24.6 | 35 83t | 0 1 | 2011 | Karl Klug (DT) | 7.0 | |
| 2008 | Cortland Finnegan (CB) | 5 | 194 | 38.8 | 80 | 1 | 2012 | Derrick Morgan (DE) | 6.5 | |
| 2010 | Michael Griffin (S) | 4 | 50 | 12.5 | 28 | 0 | 2013 2014 | Jurrell Casey (DT) Derrick Morgan (OLB) | 10.5 6.5 | |
| 2011 | Michael Griffin (S) | 2 | 0 | 0.0 | 0 | 0 | 2014 | Jurrell Casey (DT) | 7.0 | |
| 2012 | Jason McCourty (CB) | 2 | 52 50 | 26.0 | 30 | 0 | =3.0 | Brian Orakpo (OLB) | 7.0 | |
| 2012 | Michael Griffin (S) Jason McCourty (CB) | 4 4 | 59 29 | 14.8 7.3 | 33 28 | 0 | 2016 | Brian Orakpo (OLB) | 10.5 | |
| 2013 | Alterraun Verner (CB) | 5 | 68 | 13.6 | 34 | 1 | 2017 | Derrick Morgan (OLB) | 7.5 | |
| 2014 | Jason McCourty (CB) | 3 | 0 | 0.0 | 0 | 0 | 2018 | Jurrell Casey (DT) | 7.0 | |
| 2015 | Zach Brown (LB) | 2 | 45 | 22.5 | 45 | 0 | 2019 | Harold Landry III (OLB) | 9.0 | |
| 2016 | Coty Sensabaugh (CB) Perrish Cox (CB) | 2 3 | 42 3 | 21.0 1.0 | 26t 3 | 1 0 | | | | |
| 2010 | Kevin Byard (S) | 8 | 130 | 16.3 | 33 | 0 | | | | |
| 2018 | Kevin Byard (S) | 4 | 1 | 0.3 | 1 | Ö | | | | |
| 2019 | Kevin Byard (S) | 5 | 79 | 15.8 | 28 | 0 | | | | |
| | | | | | | | I | | | |

YEAR-BY-YEAR LEADERS

| | TACKL | ES (SIN | NCE 1974) |) | |
|------|---------------------|---------|-----------|-------|--|
| Year | Player | Solo | Assist | Total | |
| 1974 | Gregg Bingham (LB) | 128 | 78 | 206 | |
| 1975 | Gregg Bingham (LB) | 110 | 75 | 185 | |
| 1976 | Gregg Bingham (LB) | 100 | 91 | 191 | |
| 1977 | Gregg Bingham (LB) | 95 | 95 | 190 | |
| 1978 | Gregg Bingham (LB) | 109 | 114 | 223 | |
| 1979 | Gregg Bingham (LB) | 100 | 103 | 203 | |
| 1980 | Gregg Bingham (LB) | 112 | 100 | 212 | |
| 1981 | Gregg Bingham (LB) | 112 | 60 | 172 | |
| 1982 | Daryl Hunt (LB) | 61 | 24 | 85 | |
| 1983 | Gregg Bingham (LB) | 87 | 48 | 135 | |
| 1984 | Robert Abraham (LB) | 106 | 92 | 198 | |
| 1985 | Avon Riley (LB) | 80 | 67 | 147 | |
| 1986 | John Grimsley (LB) | 112 | 87 | 199 | |
| 1987 | Al Smith (LB) | 46 | 56 | 102 | |
| 1988 | John Grimsley (LB) | 70 | 45 | 115 | |
| 1989 | John Grimsley (LB) | 73 | 30 | 103 | |
| 1990 | Al Smith (LB) | 78 | 26 | 104 | |
| 1991 | Al Smith (LB) | 101 | 45 | 146 | |
| 1992 | Al Smith (LB) | 70 | 52 | 122 | |
| 1993 | Al Smith (LB) | 67 | 28 | 95 | |
| 1994 | Al Smith (LB) | 97 | 45 | 142 | |
| 1995 | Blaine Bishop (S) | 75 | 22 | 97 | |
| 1996 | Blaine Bishop (S) | 73 | 36 | 100 | |
| 1997 | Barron Wortham (LB) | 61 | 36 | 97 | |

57

| Year | Player | Solo | Assist | Total | |
|------|-----------------------|------|--------|-------|--|
| 1999 | Blaine Bishop (S) | 83 | 30 | 113 | |
| | Eddie Robinson (LB) | 64 | 49 | 113 | |
| 2000 | Randall Godfrey (LB) | 97 | 72 | 169 | |
| 2001 | Randall Godfrey (LB) | 79 | 32 | 111 | |
| 2002 | Keith Bulluck (LB) | 116 | 64 | 180 | |
| 2003 | Keith Bulluck (LB) | 110 | 61 | 171 | |
| 2004 | Keith Bulluck (LB) | 108 | 63 | 171 | |
| 2005 | Keith Bulluck (LB) | 106 | 44 | 150 | |
| 2006 | Keith Bulluck (LB) | 107 | 54 | 161 | |
| 2007 | David Thornton (LB) | 97 | 43 | 140 | |
| 2008 | Keith Bulluck (LB) | 83 | 37 | 120 | |
| 2009 | Stephen Tulloch (LB) | 95 | 37 | 132 | |
| 2010 | Stephen Tulloch (LB) | 121 | 48 | 169 | |
| 2011 | Jordan Babineaux (S) | 81 | 36 | 117 | |
| 2012 | Akeem Ayers (LB) | 79 | 31 | 110 | |
| 2013 | Bernard Pollard (S) | 93 | 49 | 142 | |
| 2014 | Wesley Woodyard (LB) | 66 | 68 | 134 | |
| 2015 | Avery Williamson (LB) | 79 | 58 | 137 | |
| 2016 | Avery Williamson (LB) | 76 | 73 | 149 | |
| 2017 | Wesley Woodyard (LB) | 104 | 68 | 172 | |
| 2018 | Wesley Woodyard (LB) | 85 | 39 | 124 | |
| 2019 | Rashaan Evans (LB) | 84 | 55 | 139 | |
| | | | | | |

INDIVIDUAL RECORDS: SERVICE

1960-77: 14 games

1978-81,1983-86, 1988-present: 16 games

Joe Bowden (LB)

1982: 9 games 1987: 15 games

1998

Most Seasons

Bruce Matthews, 1983-2001 19 16 Elvin Bethea, 1968-83 13 Brad Hopkins, 1993-2005 12 Gregg Bingham, 1973-84 12 Mike Munchak, 1982-93 12 Craig Hentrich, 1998-09

Most Seasons, Active

Brett Kern, 2009-20 12 DaQuan Jones, 2014-20 7 7 Taylor Lewan, 2014-20

Most Games Played

296 Bruce Matthews, 1983-2001 210 Elvin Bethea, 1968-83 Brad Hopkins, 1993-2005 194 180 **Brett Kern**, 2009-20 177 Craig Hentrich, 1998-2009 173 Gregg Bingham, 1973-84

160 Ray Childress, 1985-95 159 Mike Munchak, 1982-93

145

157 Keith Bulluck, 2000-09 Benji Olson, 1998-2007 152 Al Del Greco, 1991-2000 151 148 Michael Roos, 2005-14

147 Robert Brazile, 1975-84 146 Ted Thompson, 1975-84 145 Zeke Moore, 1967-77

144 Rob Bironas, 2005-13 Ken Burrough, 1971-81 144 141 Michael Griffin, 2007-15

141 Warren Moon, 1984-93

Most Games Played, Active

Brett Kern, 2009-20 180 96 DaQuan Jones, 2014-20

Most Consecutive Games Played

232 Bruce Matthews, 1987-2001 177 **Brett Kern**, 2009-20 Robert Brazile, 1975-84 147 Craig Hentrich, 1998-2007 146 144 Rob Bironas, 2005-13 135 Beau Brinkley, 2012-20

Keith Bulluck, 2000-09 135

134 Gregg Bingham, 1973-81 128 Eddie George, 1996-2003

Most Consecutive Games Played, Active

76 Kevin Byard, 2016-20 44 DaQuan Jones, 2018-20

Most Consecutive Games Started

127

229 Bruce Matthews, 1987-2001 147 Robert Brazile, 1975-84 135 Elvin Bethea, 1968-77 134 Gregg Bingham, 1973-81 128 Eddie George, 1996-2003

Keith Bulluck, 2001-09

Most Consecutive Games Started, Active Kevin Byard, 2016-20 68 45 DaQuan Jones, 2018-20 32 Harold Landry III. 2018-20 29 Rashaan Evans, 2019-20

<u>INDIVIDUAL RECORDS: SCORING</u>

Elvin Bethea, 1968-77

Most Seasons Leading Team

Rob Bironas, 2005-13 9 9 Al Del Greco, 1992-2000

7 George Blanda, 1960-66

5 Ryan Succop, 2014-18

5 Tony Zendejas, 1985-90

Most Consecutive Seasons Leading Team

Rob Bironas, 2005-13 9

9 Al Del Greco, 1992-2000

7 George Blanda, 1960-66 5 Ryan Succop, 2014-18

5 Tony Zendejas, 1985-89

POINTS

Career

135

1,060 Al Del Greco, 1991-2000 (322 PAT, 246 FG)

1,032 Rob Bironas, 2005-13 (315 PAT, 239 FG)

598 George Blanda, 1960-66 (4 TD, 301 PAT, 91 FG)

548 Tony Zendejas, 1985-90 (197 PAT, 117 FG)

529 Ryan Succop, 2014-19 (178 PAT, 117 FG)

450 Eddie George, 1996-2003 (74 TD, 3 two-point)

438 Earl Campbell, 1978-84 (73 TD)

INDIVIDUAL RECORDS: SCORING

Most Two-Point Conversions, Game Most Consecutive Team Games Scoring TD Season Ryan Succop, 2017 (31 PAT, 35 FG) Bill Groman, 1961 136 33 times, last by Ryan Tannehill vs. 136 Al Del Greco, 1998 (28 PAT, 36 FG) 6 DeMarco Murray, 2016 Cleveland, 12/6/20 (run) Derrick Henry, 2020 133 Rob Bironas, 2007 (28 PAT, 35 FG) 5 5 Derrick Henry, 2019 131 Al Del Greco, 1996 (35 PAT, 32 FG) Most Two-Point Conversions, Opponent, 127 Rob Bironas, 2008 (40 PAT, 29 FG) 5 Hoyle Granger, 1967 Game 5 Al Del Greco, 1993 (39 PAT, 29 FG) Ken Burrough, 1977 Charles Johnson @ Pittsburgh, 126 2 Gary Anderson, 2003 (42 PAT, 27 5 Earl Campbell, 1979 123 11/1/98 (pass, pass) Earl Campbell, 1983 5 5 Chris Sanders, 1995 FIELD GOALS Most Seasons, 100 or More Points 5 Eddie George, 1998-99 5 Al Del Greco, 1992-93, 1995-2000 Kenny Britt, 2010 Most Attempted, Career 7 Rob Bironas, 2007-13 295 Al Del Greco, 1991-2000 3 Ryan Succop, 2016-18 POINTS AFTER TOUCHDOWNS 279 Rob Bironas, 2005-13 2 George Blanda, 1960-61 187 George Blanda, 1960-66 2 Tony Zendejas, 1988-89 Career 163 Tony Zendejas, 1985-90 Al Del Greco, 1991-2000 322 Ryan Succop, 2014-19 140 Season, Rookie 315 Rob Bironas, 2005-13 122 Skip Butler, 1972-77 Tony Zendejas, 1985 (29 PAT, 21 92 301 George Blanda, 1960-66 197 Tony Zendejas, 1985-90 Most Attempted, Season 86 Roy Gerela, 1969 (29 PAT, 19 FG) 178 Ryan Succop, 2014-19 Ryan Succop, 2017 42 72 Bill Groman, 1960 (12 TD) Toni Fritsch, 1977-81 149 40 Roy Gerela, 1969 39 Al Del Greco, 1998 Game Season 39 Rob Bironas, 2007 Billy Cannon, @ N.Y. Titans, 30 George Blanda, 1961 64 38 Al Del Greco, 1996 12/10/61 (5 TD) 48 George Blanda, 1962 37 Tony Zendejas, 1989 26 Rob Bironas, @ Hou., 10/21/07 (8 Tony Zendejas, 1988 35 Al Del Greco, 1997 FG, 2 PAT) 26 George Blanda, vs. L.A. Chargers, Game Most Attempted, Game 9/18/60 (3 TD, 5 PAT, 1 FG) 8 George Blanda, vs. N.Y. Titans, Rob Bironas, @ Houston, 10/21/07 6 10/14/62 George Blanda, vs. N.Y. Titans, Game, Opponent 7 George Blanda, @ Denver, 11/5/61 Art Powell, @ Oakland, 12/22/63 24 George Blanda, vs. N.Y. Titans, 7 6 George Blanda, vs. Denver, 9/14/63 24 Corey Dillon, @ Cincinnati, 12/4/97 11/19/61 6 Skip Butler, @ Cleveland, 10/12/75 19 Robbie Gould, @ San Francisco, 7 George Blanda, @ Oakland, 6 Al Del Greco, vs. Atlanta, 12/5/93 Stephen Gostkowski, @ 12/22/63 6 Cody Parkey, @ Philadelphia, 19 7 Teddy Garcia, vs. Cleveland, Minnesota, 9/27/20 12/9/90 19 Horst Muhlmann, vs. Cincinnati, Most Attempted, Opponent, Game 12/17/72 Most Made, Opponent, Game Tom Dempsey, Philadelphia, 7 8 Stephen Gostkowski, @ New 11/12/72 Most Consecutive Games Scoring England, 10/18/09 6 Roy Gerela, Pittsburgh, 12/9/73 Al Del Greco, 1994-00 Mason Crosby, @ Green Bay, 7 6 Jim Breech, @ Cincinnati, 11/1/87 Rob Bironas, 2006-08 46 12/23/12 6 John Carney, @ San Diego, 9/19/93 7 Cotton Davidson, @ Oakland, 6 Sebastian Janikowski, @ Oakland, TOUCHDOWNS 12/22/63 11/24/13 7 Horst Muhlmann, vs. Cincinnati, 6 Robbie Gould, @ San Francisco, Career 12/17/72 12/17/17 Eddie George, 1996-2003 7 Jim Breech, @ Cincinnati, 12/17/89 6 74 Cody Parkey, @ Philadelphia, 73 Earl Campbell, 1978-84 7 Sebastian Janikowski, @ Oakland, 58 Chris Johnson, 2008-13 6 Blair Walsh, Minnesota, 9/11/16 7 55 Derrick Henry, 2016-20 Lawrence Tynes, vs. Kansas City, 12/13/04 Charlie Hennigan, 1960-66 51 Most Made, Career 48 Kenny Burrough, 1971-81 246 Al Del Greco, 1991-2000 **Most Consecutive PATs** Ernest Givins, 1986-94 239 Rob Bironas, 2005-13 Rob Bironas, 2006-13 285 117 Ryan Succop, 2014-19 229 Al Del Greco, 1993-2000 Season 117 Tony Zendejas, 1985-90 79 Earl Campbell, 1979 Gary Anderson, 2003-04 91 George Blanda, 1960-66 19 Derrick Henry, 2019 Toni Fritsch, 1977-81 18 76 Al Del Greco, 1991-93 81 Bill Groman, 1961 75 Skip Butler, 1972-76 18 Most Made, Season Most Two-Point Conversions, Career Al Del Greco, 1998 Game 36 Billy Cannon, @ N.Y. Titans, 3 Eddie George, 1996-2003 Ryan Succop, 2017 5 35 3 Haywood Jeffires, 1987-95 12/10/61 Rob Bironas, 2007 35 3 Steve McNair, 1995-2005 32 Al Del Greco, 1996 Game, Opponent 3 Ryan Tannehill, 2019-2020 29 Al Del Greco, 1993 29 Rob Bironas, 2008 Art Powell, @ Oakland, 12/22/63

Most Two-Point Conversions, Season

3

Haywood Jeffires, 1994

4

4

3

Bob Hayes, @ Dallas, 12/20/70

Pittsburgh, 11/16/17

Corey Dillon, @ Cincinnati, 12/4/97

21 times, last by Antonio Brown, @

Most Made, Game

29

* 8 Rob Bironas, @ Houston, 10/21/07

Rob Bironas, 2011

INDIVIDUAL RECORDS: SCORING

| 6 | Stephen Gostkowski, @ |
|---|-----------------------|
| | Minnesota, 9/27/20 |

- 5 Ryan Succop, vs. Indianapolis, 10/16/17
- 5 Al Del Greco, @ Philadelphia, 12/3/2000
- 5 Roy Gerela, vs. Miami, 9/28/69
- * Denotes NFL Record

Most Made, Opponent, Game

- Robbie Gould, @ San Francisco, 12/17/17
- 6 Tom Dempsey, vs. Philadelphia,
- 6 John Carney, @ San Diego, 9/19/93
- 8 times, last by Jason Myers, vs. 5 N.Y. Jets, 12/2/18

Most Consecutive Field Goals Made

- Al Del Greco, 1998-99
- 20 Rob Bironas, 2007-08 20 Rob Bironas, 2010
- Rob Bironas, 2011-12 20
- Ryan Succop, 2016-17 19
- 19 Rob Bironas, 2007
- Al Del Greco. 1995-96 18
- 16 Ryan Succop, 2017 Ryan Succop, 2014-15
- 15 Al Del Greco, 1999-2000 14
- 14 Rob Bironas, 2011

Most Consecutive Games With Field Goal Made

- 20 Rob Bironas, 2009-10 Rob Bironas, 2006-07 19
- 13 Rob Bironas, 2011-12

- 12 Al Del Greco, 1998
- 12 Gary Anderson, 2003
- 12 Rob Bironas, 2008
- 10 George Blanda, 1964-65
- George Blanda, 1966 10
- 10 Ryan Succop, 2016-17

Longest Field Goal

- 60 Rob Bironas, vs. Indianapolis, 12/3/06
- 56 Al Del Greco, vs. San Francisco, 10/27/96
- 56 Rob Bironas, @ Denver, 11/19/07
- 55 Stephen Gostkowski,
- @ Minnesota, 9/27/20
- 55 Rob Bironas, vs. Denver, 10/3/10 55 Rob Bironas, vs. Houston, 12/29/13
- 55 George Blanda, vs. San Diego, 12/3/61
- 54 Stephen Gostkowski,
 - @ Minnesota. 9/27/20
- 54 George Blanda, @ Oakland, 11/11/62
- Skip Butler, @ Buffalo, 9/19/76 54
- 54 Al Del Greco, vs. Kansas City, 9/20/92
- 54 Ryan Succop, @ Buffalo, 10/7/18

Longest Field Goal, Opponent

- Matt Prater, @ Denver, 12/8/13 64
- 56 Jason Myers, @ Jacksonville, 12/24/16
- 56 Jason Elam, Denver, 11/26/95
- 55 Chris Bahr, @ Cincinnati, 9/23/79
- 55 Matt Stover, Cleveland, 11/17/91
- 54 Jan Stenerud, Kansas City, 9/9/67

- 54 Gary Anderson, Pittsburgh, 12/8/91
- 54 Matt Bahr, @ N.Y. Giants, 12/21/91
- 54 Ryan Longwell, Green Bay, 12/16/01
- 54 Zane Gonzalez, @ Cleveland,
- 54 Jason Myers, vs. N.Y. Jets, 12/2/18

Highest Field Goal Percentage, Career (100 made)

- 85.7 Rob Bironas, 2005-13, (239 of 279)
- 83.6 Ryan Succop, 2014-19 (117 of 140)
- 83.4 Al Del Greco, 1991-2000, (246 of

Season

- Al Del Greco, 1998 (36 of 39) 92.3
- 92.3 Rob Bironas, 2010 (24 of 26)
- 91.7 Ryan Succop, 2016 (22 of 24)
- 90.6 Rob Bironas, 2011 (29 of 32)
- 89.7 Rob Bironas, 2007 (35 of 39)
- 87.9 Rob Bironas. 2008 (29 of 33)
- 87.5 Ryan Succop, 2015 (14 of 16)
- Gary Anderson, 2003 (27 of 31) 87.1
- Al Del Greco, 1995 (27 of 31) 87.1
- 86.7
- Ryan Succop, 2018 (26 of 30)

SAFETIES

Most Safeties, Career

- 2 Elvin Bethea (1968-83)
- 2 James Young (1977-79)

Most Safeties, Game

41 times, last by Cameron Wake at Cleveland (9/8/19), sack in end zone

INDIVIDUAL RECORDS: RUSHING

Most Seasons Leading Team

- Eddie George, 1996-2003 8
- 6 Earl Campbell, 1978-84
- 6 Chris Johnson, 2008-13
- 4 Mike Rozier, 1985-90

Most Consecutive Seasons Leading Team

- 8 Eddie George, 1996-2003
- 6 Earl Campbell, 1978-83
- 6 Chris Johnson, 2008-13
- Mike Rozier, 1985-88

ATTEMPTS

Career

- 2.733 Eddie George, 1996-2003
- 1,979 Earl Campbell, 1978-84
- Chris Johnson, 2008-13 1,742
- 1,101 Derrick Henry, 2016-20
- Lorenzo White, 1988-94 1,000 Mike Rozier, 1985-90 910
- 907 Charles Tolar, 1960-66
- Hoyle Granger, 1966-70, 72 773

Season

- 403 Eddie George, 2000 373 Earl Campbell, 1980
- 368 Earl Campbell, 1979
- Earl Campbell, 1981 361

Game

Earl Campbell, vs. Seattle, 10/11/81 39

- 38 Earl Campbell, @ Kansas City, 10/12/80
- 37 Earl Campbell, vs. Cincinnati, 10/4/81

Game, Opponent

- Corey Dillon, @ Cincinnati, 12/4/97
- 34 Rodney Hampton, N.Y. Giants,
- 33 Le'Veon Bell, Pittsburgh, 11/17/14
- 32 Greg Pruitt, Cleveland, 12/3/81 32 Tony Collins, @ New England,
- 11/28/82 Melvin Gordon, @ San Diego, 32 11/6/16

YARDS GAINED

Career

- 10,009 Eddie George, 1996-2003
- Earl Campbell, 1978-84 8,574
- 7,965 Chris Johnson, 2008-13
- 5,365 Derrick Henry, 2016-20 4.079 Lorenzo White, 1988-94
- 3,514 Hoyle Granger, 1966-70, 72

Mike Rozier, 1985-90

3,439 Steve McNair, 1995-05

3,426 Season

- Chris Johnson, 2009 2,006
- 1,934 Earl Campbell, 1980
- 1,697 Earl Campbell, 1979

- 1,540 Derrick Henry, 2019
- 1,532 Derrick Henry, 2020
- 1,509 Eddie George, 2000
- Earl Campbell, 1978 1,450

Season, Rookie

- Earl Campbell, 1978 1,450
- 1.368 Eddie George, 1996
- 1,228 Chris Johnson, 2008
- Rodney Thomas, 1995 947 756 Sid Blanks, 1964
- 652 Rob Carpenter, 1977

Game

- 238 Derrick Henry vs. Jacksonville,
 - 12/6/18
- 228 Chris Johnson vs. Jacksonville,
- 11/1/09 216 Billy Cannon, @ N.Y. Titans,
- 216 Eddie George, vs. Oakland, 8/31/97 215 Derrick Henry, at Jacksonville,
- 12/13/20 Derrick Henry, vs. Houston, 212
- 10/18/20 211 Derrick Henry, @ Houston, 12/29/19

Game, Opponent

206

Corey Dillon, @ Cincinnati, 12/4/97

Earl Campbell, @ Chicago, 11/16/80

INDIVIDUAL RECORDS: RUSHING

| 215 | Eric Dickerson, @ L.A. Rams, | 6 | Chris Johnson, 2008-13 | 5.08 | Derrick H |
|-----|------------------------------------|---|-------------------------|--------|-----------|
| | 12/9/84 | 5 | Eddie George, 1996-2000 | 5.05 | Hoyle Gra |
| 204 | Le'Veon Bell, Pittsburgh, 11/17/14 | 4 | Earl Campbell, 1978-81 | | |
| 201 | James Brooks, @ Cincinnati, | 3 | Derrick Henry, 2018-20 | | TOUC |
| | 12/23/90 | 2 | Eddie George, 2002-03 | | 1000 |
| | | | | Career | |

Longest Run

| 99 | Derrick Henry vs. Jacksonville, |
|----|---------------------------------|
| | 12/6/18 (TD) |

- 94 Derrick Henry vs. Houston, 10/18/20 (TD)
- 94 Chris Johnson vs. N.Y. Jets, 12/17/12 (TD)
- 91 Chris Johnson vs. Houston, 9/20/09
- 91 Sid Blanks vs. N.Y. Jets, 12/13/64 (TD)
- 89 Chris Johnson vs. Jacksonville, 11/1/09 (TD)
- 87 Marcus Mariota vs. Jacksonville, 12/6/15 (TD)
- 85 Chris Johnson vs. Arizona, 11/29/09
- Chris Johnson @ Buffalo, 10/21/12 83
- 81 Earl Campbell vs. Miami, 11/20/78 (TD)

Longest Run, Opponent

- Lamar Miller, @ Houston, 11/26/18
- Wilbert Montgomery, @ 91 Philadelphia, 12/19/82 (TD)
- Donald Brown, @ Indianapolis, 80 12/18/11 (TD)
- Corey Dillon at Cincinnati, 10/8/2000 80 (TD)
- 80 Wray Carlton, vs. Buffalo, 12/5/65 (TD) Bill Mathis, @ N.Y. Jets, 11/21/65 79

Most Seasons, 1,000 or More Yards

- Eddie George, 1996-2000, 2002-03 7
- 6 Chris Johnson, 2008-13
- 5 Earl Campbell, 1978-81, 1983
- 3 Derrick Henry, 2018-20 1
 - Nine players, last by DeMarco Murray in 2016

Most Consecutive Seasons, 1,000 or More Yards

Most Games, 200 or More Yards, Season

- Earl Campbell, 1980 4
- 2 Derrick Henry, 2020

Most Games, 100 or More Yards, Career

- 39 Earl Campbell, 1978-84 36 Eddie George, 1996-03 35 Chris Johnson, 2008-13 18 Derrick Henry, 2016-20
- 11 Hoyle Granger, 1966-70, 1972
- 8 Mike Rozier, 1985-90

Most Games, 100 or More Yards, Season

- Chris Johnson, 2009 12 11 Earl Campbell, 1979 Earl Campbell, 1980 10 Derrick Henry, 2020 8 8 Chris Johnson, 2010 8 Eddie George, 1997
- Hoyle Granger, 1967 7
- Earl Campbell, 1978, 1983 7

Most Consecutive Games, 100 or More Yards

- 12 Chris Johnson, 2009-10
- 7 Earl Campbell, 1979
- 6 Earl Campbell, 1980
- 5 Eddie George, 1998

AVERAGE GAIN

Career (Minimum 750 attempts)

- Derrick Henry (2016-20) 4.87
- 4.57 Chris Johnson (2008-13)
- 4.56 Hoyle Granger (1966-70, 1972)
- 4.33 Earl Campbell (1978-84)
- Lorenzo White (1988-94) 4.08

Season

- Chris Johnson, 2009 5.60
- 5.21 Sid Blanks, 1964
- 5.18 Earl Campbell, 1980
- 5.14 Gary Brown, 1993

Henry, 2019 ranger, 1967

CHDOWNS

| 73 | Earl Campbell, 1978-84 |
|----|-------------------------|
| 64 | Eddie George, 1996-2003 |
| 52 | Derrick Henry, 2016-20 |
| 50 | Chris Johnson, 2008-13 |
| 36 | Steve McNair, 1995-2005 |
| 29 | Lorenzo White, 1988-94 |
| 27 | Mike Rozier, 1985-90 |

Season

| 19 | Earl Campbell, 1979 |
|----|---------------------|
| 16 | Derrick Henry, 2019 |
| 15 | LenDale White, 2008 |
| 14 | Derrick Henry, 2020 |
| 14 | Eddie George, 2000 |
| 14 | Chris Johnson, 2009 |

Season, Rookie

13 Earl Campbell, 1978

Game 4

- Derrick Henry, vs. Jacksonville, 12/6/18
- 4 Earl Campbell, vs. Miami, 11/20/78
- Lorenzo White, vs. Cleveland, 4 12/9/90

Game, Opponent

- Corey Dillon, @ Cincinnati, 12/4/97 3 12 times, last by Marshall Faulk, @
 - Ind., 9/4/94

Most Consecutive Games, Rushing Touchdown

- 6 Earl Campbell, 9/4/83-10/16/83
- 5 Derrick Henry, 9/27/20-11/1/20
- 5 Derrick Henry, 11/3/19-12/8/19
- 5 Earl Campbell, 9/16/79-10/14/79
- 5 DeMarco Murray, 10/16/16-11/13/16
- 4 (Seven times, last by Derrick
 - Henry, 12/2/18-12/22/18)

INDIVIDUAL RECORDS: PASSING

Most Seasons Leading Team

Warren Moon, 1984-93 10 9 Dan Pastorini, 1971-79 8 Steve McNair, 1997-2003, 2005

Most Consecutive Seasons Leading Team

10 Warren Moon, 1984-93 9 Dan Pastorini, 1971-79 7 George Blanda, 1960-66

ATTEMPTS

Steve McNair, 1997-2003

Career

| 4,546 | Warren Moon, 1984-93 |
|-------|-------------------------|
| 3,871 | Steve McNair, 1995-2005 |
| 2,784 | George Blanda, 1960-66 |
| 2,767 | Dan Pastorini, 1971-79 |
| 1,765 | Marcus Mariota, 2015-19 |

- Vince Young, 2006-10 1,190 1,081 Kerry Collins, 2006-10 Pete Beathard, 1967-69 824
 - 739 Ken Stabler, 1980-81

Season

| 655 | Warren Moon, 1991 |
|-----|-----------------------|
| 584 | Warren Moon, 1990 |
| 520 | Warren Moon, 1993 |
| 518 | Matt Hasselbeck, 2011 |
| 505 | George Blanda, 1964 |
| 492 | Steve McNair, 1998 |
| 492 | Steve McNair, 2002 |

Game

68 George Blanda, @ Buffalo, 11/1/64 George Blanda, vs. Oakland, 60 60 Billy Volek, @ Oakland, 12/19/04

Game, Opponent

Colt McCoy, @ Cleveland, 10/2/11 61 59 Peyton Manning, @ Denver, 12/8/13 54 Matt Barkley, @ Chicago, 11/27/16 54 Blake Bortles, Jacksonville, 10/27/16 54 Matt Schaub, Houston, 12/19/10 54 Eric Zeier, @ Cleveland, 11/5/95 53 (four times, last by Matt Ryan, @ Atlanta, 9/29/19)

COMPLETIONS

Career

| 2,632 | Warren Moon, 1984-93 |
|-------|-------------------------|
| 2,305 | Steve McNair, 1995-2005 |
| 1,426 | Dan Pastorini, 1971-79 |
| 1,347 | George Blanda, 1960-66 |
| 1,110 | Marcus Mariota, 2015-19 |
| 689 | Vince Young, 2006-10 |

INDIVIDUAL RECORDS: PASSING

| V. | | | | | |
|------------|--|-----------|-------------------------------------|--------------------|--------------------------------------|
| 613 458 | Kerry Collins, 2006-10 Ken Stabler, 1980-81 | 62.5 | Steve McNair, 2003 (250 of 400) | Most Gan Career | nes, 400 or More Passing Yards, |
| | | Game (Mir | n. 20 attempts) | 4 | Warren Moon, 1984-93 |
| Season | | 95.7 | Marcus Mariota, @ Houston, | 2 | Billy Volek, 2000-06 |
| 404 | Warren Moon, 1991 | | 11/26/18 (22 of 23) | 2 | George Blanda, 1960-66 |
| 362 | Warren Moon, 1990 | 88.5 | Chris Chandler, @ Cincinnati, | 1 | Ryan Fitzpatrick, 2013 |
| 319 | Matt Hasselbeck, 2011 | | 9/24/95 (23 of 26) | 1 | Jacky Lee, 1960-63; 1966-67 |
| 303 | Warren Moon, 1993 | 85.7 | Ken Stabler, vs. Baltimore, 9/21/80 | 1 | Steve McNair, 1995-2005 |
| 301 | Steve McNair, 2002 | | (18 of 21) | | |
| 293 | Ken Stabler, 1980 | 82.6 | Steve McNair, vs. Indianapolis, | Most Gan | nes, 400 or More Passing Yards, |
| | | | 12/8/02 (19 of 23) | Season | _ |
| Game | | 82.6 | Warren Moon, vs. Miami, 10/1/89 | 2 | Billy Volek, 2004 |
| 41 | Warren Moon, vs. Dallas, 11/10/91 | | (19 of 23) | 2 | George Blanda, 1961 |
| 40 | Billy Volek, @ Oakland, 12/19/04 | 82.1 | Ken Stabler, @ Cleveland, 9/15/80 | 2 | Warren Moon, 1991 |
| 39 | Billy Volek, @ San Diego, 10/3/04 | | (23 of 28) | | |
| 37 | George Blanda, @ Buffalo, 11/1/64 | 81.8 | Marcus Mariota, vs. Jacksonville, | Most Gan | nes, 300 or More Passing Yards, |
| 36 | Ryan Fitzpatrick, vs. Arizona, | | 10/27/16 (18 of 22) | Career | |
| | 12/15/13 | 80.0 | Chris Chandler, @ Cleveland, | 38 | Warren Moon, 1984-93 |
| 36 | Warren Moon, vs. Seattle, 11/7/93 | | 11/5/95 (16 of 20) | 15 | George Blanda, 1960-66 |
| | | | | | |
| Game, Op | | | YARDS GAINED | | nes, 300 or More Passing Yards, |
| 40 | Colt McCoy, @ Cleveland, 10/2/11 | | | Season | |
| 39 | Peyton Manning, @ Denver, 12/8/13 | Career | | 9 | Warren Moon, 1990 |
| 37 | Peyton Manning, @ Indianapolis, | | Warren Moon, 1984-93 | 6 | Warren Moon, 1991 |
| | 11/3/02 | | Steve McNair, 1995-2005 | | |
| 36 | Tim Couch, Cleveland, 9/22/02 | | George Blanda, 1960-66 | | secutive Games, 300 or More Pass- |
| 36 | Peyton Manning, Indianapolis, | | Dan Pastorini, 1971-79 | ing Yards | |
| | 10/11/09 | | Marcus Mariota, 2015-19 | 4 | Warren Moon, 1990 |
| 36 | Drew Brees, New Orleans, 12/11/11 | 8,098 | Vince Young, 2006-10 | 3 | George Blanda, 1964 |
| 36 | Patrick Mahomes, Kansas City, | 6,804 | Kerry Collins, 2006-10 | 3 | Warren Moon, 1985 |
| | 11/10/19 | 5,951 | Ryan Tannehill, 2019-20 | 3 | Warren Moon, 1991 |
| 36 | Nick Foles, Chicago, 11/8/20 | 5,190 | Ken Stabler, 1980-81 | | Dana Camadatian (All TDa) |
| 0 | the Committee to a Committee of | 5,128 | Pete Beathard, 1967-69 | _ | Pass Completion (All TDs) |
| | ive Completions in a Game (Since | , | , | 98 | Jacky Lee (to Willard Dewveall), vs. |
| 1997) | Manage Manieta @ Hayetan | Season | | 0.5 | S.D., 11/25/62 |
| 19 | Marcus Mariota, @ Houston, | 4,690 | Warren Moon, 1991 | 95 | George Blanda (to Dick Compton), |
| 45 | 11/26/18 | 4,689 | Warren Moon, 1990 | 00 | vs. Buffalo, 12/5/65 |
| 15 | Marcus Mariota, vs. Philadelphia, | 3,631 | Warren Moon, 1989 | 92 | Jacky Lee (to Bill Groman), vs. |
| | 9/30/18 | 3,571 | Matt Hasselbeck, 2011 | | Denver, 11/20/60 |
| Canassut | ive Completions to Bosin a Come | 3,489 | Warren Moon, 1986 | Langest | Page Completion Opponent (All |
| (Since 19 | tive Completions to Begin a Game | 3,485 | Warren Moon, 1993 | | Pass Completion, Opponent (All |
| 19 | Marcus Mariota, @ Houston, | | | TDs) 94 | Jack Kemp (to Glenn Bass), Buffalo, |
| 19 | 11/26/18 | Game | | 94 | 10/11/64 |
| 10 | Marcus Mariota, vs. Green Bay, | 527 | Warren Moon, @ Kansas City, | 90 | John McCormick (to Bob Scarpitto), |
| 10 | 11/13/16 | | 12/16/90 | 90 | @ Den 10/17/65 |
| 10 | Steve McNair, @ New England, | 492 | Billy Volek, @ Oakland, 12/19/04 | | @ Dell 10/17/03 |
| 10 | 9/20/98 | 464 | George Blanda, @ Buffalo, 10/29/61 | | 11011001411 04 00 00 |
| | 3/20/30 | 457 | Jacky Lee, @ Boston, 10/13/61 | 10 | UCHDOWN PASSES |
| 00145 | N ETION PEROPUTAGE | 432 | Warren Moon, vs. Dallas, 11/10/91 | _ | |
| COMP | PLETION PERCENTAGE | _ | | Career | |
| | | Game, Op | • | 196 | Warren Moon, 1984-93 |
| • | linimum 1,500 attempts) | 446 | Patrick Mahomes, Kansas City, | 165 | George Blanda, 1960-66 |
| 62.9 | Marcus Mariota, 2015-19 (1,110 of | | 11/10/19 | 156 | Steve McNair, 1995-2005 |
| | 1,765) | 425 | Peyton Manning, @ Indianapolis, | 96 | Dan Pastorini, 1971-79 |
| 59.5 | Steve McNair, 1995-2005 (2,305 of | | 12/5/04 | | |
| | 3,871) | 407 | Tom Flores, @ Oakland, 12/22/63 | Season | |
| 57.9 | Warren Moon, 1984-93 (2,632 of | 406 | Tony Romo, @ Dallas, 10/10/10 | 36 | George Blanda, 1961 |
| | 4,546) | 397 | Peyton Manning, @ Denver, 12/8/13 | 33 | Warren Moon, 1990 |
| 51.5 | Dan Pastorini, 1971-79 (1,426 of | 397 | Matt Ryan, @ Atlanta, 9/29/19 | 28 | Ryan Tannehill, 2020 |
| | 2,767) | 393 | Andrew Luck, @ Indianapolis, | 27 | George Blanda, 1962 |
| 48.4 | George Blanda, 1960-66 (1,347 of | | 9/28/14 | 26 | Marcus Mariota, 2016 |
| | 2,784) | 389 | Drew Brees, @ New Orleans, | 24 | Steve McNair, 2003 |
| 0- | | 222 | 11/8/15 | 24 | George Blanda, 1963 |
| Season | B | 389 | Jim McMahon, @ San Diego, | 24 | George Blanda, 1960 |
| 70.3 | Ryan Tannehill, 2019 (201 of 286) | | 9/17/89 | 0 | |
| 68.9 | Marcus Mariota, 2018 (228 of 331) | Marto | 2 000 au Maria Bara 1 1 1 1 | Game | Coorse Blands on NV T |
| 65.6 | Cody Carlson, 1992 (149 of 227) | | sons, 3,000 or More Passing Yards | 7* | George Blanda, vs. N.Y. Titans, |
| 64.7 | Warren Moon, 1992 (224 of 346) | 6 | Warren Moon, 1984-93 | _ | 11/19/61 |
| 64.5 | Ken Stabler, 1980 (293 of 454) | 5 | Steve McNair, 1998, 2001-03, 2005 | 6 | George Blanda, vs. N.Y. Titans, |
| 63.2 | Chris Chandler, 1995 (225 of 356) | 3 | George Blanda, 1960-66 | | 10/14/62 |
| 62.6 | Steve McNair, 2000 (248 of 396) | | | | |
| | | | | | |

INDIVIDUAL RECORDS: PASSING

| 5 | Steve 12/26 | e McNair 6/99 | , vs. Ja | cks | onville |) , |
|---|----------------|------------------|----------|-----|---------|------------|
| _ | | | | | | |

5 Warren Moon, at Cincinnati, 10/11/92

5 Warren Moon, at Cleveland, 11/18/90

5 Warren Moon, vs. Cincinnati, 10/14/90

* Tied for NFL record

Game, Opponent

Tom Flores, @ Oakland, 12/22/63 6 6 Tom Brady, @ New England,

10/18/09

6 Ryan Fitzpatrick, @ Houston, 11/30/14

5 Joe Namath, @ N.Y. Jets, 9/18/66

5 Craig Morton, @ Dallas, 12/20/70

5 Jim Kelly, Buffalo, 9/24/89

5 Kerry Collins,@ Oakland, 12/19/04

5 Ben Roethlisberger, @ Pittsburgh, 10/9/11

5 Blake Bortles, Jacksonville, 12/6/15

Most Consecutive Games, Touchdown Pass

Steve McNair, 2001-2002 23

21 Warren Moon, 1990-91

17 Warren Moon, 1992-93

George Blanda, 1964-65 14

HAD INTERCEPTED

Career

George Blanda, 1960-66 189 166 Warren Moon, 1984-93

139 Dan Pastorini, 1971-79

Season

George Blanda, 1962 42 28 Ken Stabler, 1980 26

Warren Moon, 1986

Game

6 George Blanda, @ Buffalo, 9/9/62 6 George Blanda, vs. Denver,

11/14/65

Game, Opponent

Joe Namath, @ N.Y. Jets, 10/15/67

6 Bobby Hebert, Atlanta, 12/5/93

5 Rick Norton, @ Miami, 11/23/69

5 Keith Null, St. Louis, 12/13/09

4 8 times, last by Mark Sanchez, N.Y. Jets, 12/17/12

Most Consecutive Passes Attempted, No INT's

205 Marcus Mariota, 2018-19 161 Kerry Collins, 2008 159 Jake Locker, 2012-13

Billy Joe Tolliver, 1994 154

Most Attempts, No Interceptions, Game

Warren Moon, vs. Dallas, 11/10/91

PASSER RATING

Career (minimum 1,500 attempts)

Marcus Mariota, 2015-19 89.6 83.3 Steve McNair, 1995-05

80.4 Warren Moon, 1984-93 62.5 George Blanda, 1960-66 61.0 Dan Pastorini, 1971-79

Season (minimum 14 att. per team game)

117.5 Ryan Tannehill, 2019 100.4 Steve McNair, 2003 96.8 Warren Moon, 1990 95.6 Marcus Mariota, 2016 92.3 Marcus Mariota, 2018 91.5 Marcus Mariota, 2015 91.3 George Blanda, 1961 90.2 Steve McNair, 2001

Game (minimum 20 attempts)

158.3 Chris Chandler, @ Cincinnati, 9/24/95

Marcus Mariota, vs. Green Bay, 149.8 11/13/16

Marcus Mariota, vs. Jacksonville, 148.1 10/27/16

147.7 Marcus Mariota, @ Houston, 11/26/18

146.8 Steve McNair, vs. Houston, 10/12/03

Warren Moon, @ Cleveland, 146.1 11/18/90

145.7 Ryan Tannehill, vs. Jacksonville, 9/20/20

Warren Moon, vs. Buffalo, 11/26/90 145.1

143.1 Chris Chandler, vs. Denver, 11/26/95

INDIVIDUAL RECORDS: PASS RECEIVING

RECEPTIONS

Most Seasons Leading Team

Ken Burrough, 1971-81 7 5 Haywood Jeffires, 1987-95 5 Frank Wycheck, 1996-2000

Most Consecutive Seasons Leading Team

6 Ken Burrough, 1974-79

5 Frank Wycheck, 1996-2000

Delanie Walker, 2014-2017 4

4 Charlie Hennigan, 1961-64

4 Derrick Mason, 2001-04

3 Alvin Reed, 1968-70

Career

Ernest Givins, 1986-94 542

515 Haywood Jeffires, 1987-95 Frank Wycheck, 1995-2002 482

480 Drew Hill, 1985-91

453 Derrick Mason, 1997-2004

410 Charlie Hennigan, 1960-66

408 Ken Burrough, 1971-81

Season

101 Charlie Hennigan, 1964 Haywood Jeffires, 1991 100 96 Derrick Mason, 2004 Derrick Mason, 2003 95 Delanie Walker, 2015 94

Kendall Wright, 2013 94

90 Drew Hill, 1991

90 Haywood Jeffires, 1992

Game

Charlie Hennigan, @ Boston, 13

13 Haywood Jeffires, @ N.Y. Jets, 10/13/91

13 Drew Bennett, @ Oakland, 12/19/04

Sid Blanks, @ San Diego, 9/12/64 12

Charlie Hennigan, @ Buffalo, 12 11/1/64

12 Charlie Hennigan, vs. Boston, 11/29/64

12 Derrick Mason, vs. Baltimore, 11/12/01

12 Derrick Mason, @ NYG, 12/1/02

12 Derrick Mason, @ San Diego,

12 Drew Bennett, vs. KC, 12/13/04

Kendall Wright, vs. Arizona, 12 12/15/13

Game, Opponent

Cris Carter, @ Minnesota, 10/8/95 12

12 Brian Westbrook, @ Philadelphia, 11/19/06

12 Chad Johnson, @ Cincinnati, 11/25/07

Reggie Wayne, @ Indianapolis, 12 12/30/07

12 Jordy Nelson, @ Green Bay, 11/13/16

Michael Thomas, New Orleans, 12 12/22/19

11 Nine times, last by Mike Evans, Tampa Bay, 10/27/19

Most Consecutive Games, Pass Reception

Frank Wycheck, 1996-2002 99

83 Delanie Walker, 2013-19

82 Ernest Givins, 1988-93 82 Charlie Hennigan, 1960-66

80 Ken Burrough, 1971-78

76 Drew Hill, 1986-91

71 Nate Washington, 2009-13

63 Kendall Wright, 2012-16

58 Bob McLeod, 1961-66 55 Charley Frazier, 1962-68

Most Seasons, 50 or More Pass Receptions

8 Ernest Givins, 1986-93

6 Drew Hill, 1985-86, 1988-91

Havwood Jeffires. 1990-95 6

6 Frank Wycheck, 1996-2001

5 Delanie Walker, 2013-17

5 Derrick Mason, 2000-04

Charlie Hennigan, 1961-64 3 Curtis Duncan, 1990-92

4

INDIVIDUAL RECORDS: PASS RECEIVING

| 3 | Rendali Wilght, 2012-14 |
|--------|-------------------------|
| | YARDS |
| Career | |
| 7,935 | Ernest Givins, 1986-94 |
| 7,477 | Drew Hill, 1985-91 |
| 6,907 | Ken Burrough, 1971-81 |

Kendall Wright 2012-14

Charlie Hennigan, 1960-66

Haywood Jeffires, 1987-95

Charlie Hennigan, 1964

Season Charlie Hennigan, 1961 1.746

6.823

6,119

1,561

Game Charlie Hennigan, @ Boston, 272 10/13/61

Haywood Jeffires, @ Kansas 245 City, 12/16/90

233 Drew Bennett, vs. Kansas City, 12/13/04

232 Charlie Hennigan, @ Buffalo,10/29/61

225 Kenny Britt, vs. Philadelphia,

210 Drew Hill, @ Indianapolis,12/22/85

Game, Opponent

Art Powell, @ Oakland, 12/22/63 247 238 DeAndre Hopkins, @ Houston, 212 Don Maynard, @ N.Y. Jets, 10/20/69

210 Bake Turner, N.Y. Jets, 11/10/63

Longest Pass Reception (All TDs)

Willard Dewveall, vs. San Diego, 11/25/62 95 Dick Compton. vs. Buffalo. 12/5/65 92 Bill Groman, vs. Denver, 11/20/60

Longest Pass Reception, Opponent (All TDs)

Glenn Bass, Buffalo, 10/11/64 94 90 Bob Scarpitto, @ Denver 10/17/65 86 Warrick Dunn, @ Atlanta, 11/23/03

Most Seasons, 1,000 or More Yds. Pass Receiving, Career

Derrick Mason, 2001-04 4 3 Charlie Hennigan, 1960-66 3 Drew Hill, 1985-91

Most Cons. Seasons, 1,000 or More Yds. Pass Rec., Career

Derrick Mason, 2001-04 2 Charlie Hennigan, 1963-64 2 Tim Smith, 1983-84

Most Games, 100 or More Yards Pass Receiving, Career

26 Charlie Hennigan, 1960-66 24 Drew Hill, 1985-91 18 Ernest Givins, 1986-94

Most Games, 100 or More Yards Pass Receiving, Season

q Charlie Hennigan, 1964

TOUCHDOWNS

Career 51 Charlie Hennigan, 1960-66 47 Ken Burrough, 1971-81 47 Drew Hill, 1985-91 47 Haywood Jeffires, 1987-95 46 Ernest Givins, 1986-94

Season

17 Bill Groman, 1961 12 Bill Groman, 1960 12 Charlie Hennigan, 1961 Charles Frazier, 1966 12

Game

17 times, last by Kenny Britt, vs. Philadelphia, 10/24/10

Game, Opponent

Art Powell, @ Oakland, 12/22/63 4 Bob Hayes, @ Dallas, 12/20/70 3 11 times, last by Antonio Brown, @

Pittsburgh, 11/16/17

Most Consecutive Games Catching TD Pass

Bill Groman, 10/1/1961-11/19/1961 8 6 Bill Groman, 10/16/1960-11/25/1960

5 **A.J. Brown**, 10/13/2020–11/8/2020

5 Kenny Britt. 9/26/2010-10/24/2010

5 Chris Sanders, 11/12/1995-12/10/1995

5 Ken Burrough, 11/6/1977-12/4/1977

4 Kenny Britt, 12/26/2010-9/18/2011 4 Justin McCareins, 11/9/2003-12/1/2003

4 Kevin Dyson, 11/4/2001-11/25/2001 4

Willie Davis, 9/1/1996-09/29/1996

4 Curtis Duncan, 10/25/1987-11/15/1987

4 Dave Casper, 9/19/1982-12/5/1982

Charlie Hennigan, 11/19/1961-4 12/10/1961

RECEIVING AVERAGE

Career (minimum 200 receptions)

Ken Burrough, 1971-81 16.9 16.6 Charlie Hennigan, 1960-66

Drew Hill, 1985-91 15.6 Tim Smith, 1980-86 15.1

15.0 Nate Washington, 2009-14

14.8 Drew Bennett, 2001-06

Ernest Givins, 1986-94 14.6

13.5 Derrick Mason, 1997-04

Season (minimum 32 receptions per 16 games)

23.5 Chris Sanders, 1995 23.5

Bill Groman, 1961 22.0 Charlie Joiner, 1971

21.3 Charlie Hennigan, 1961

20.5 Bill Groman, 1960

20.2 A.J. Brown, 2019 20.2 Drew Hill, 1987

Ken Burrough, 1975 20.1

19.8 Charley Frazier, 1966

Game (minimum 3 receptions)

Bill Groman, vs. Den, 11/20/60 (3 60.7

46.3 Willard Dewveall, at SD, 11/25/62 (3 rec)

44.7 Bill Groman, vs. Den, 11/05/61 (3

Ernest Givins, at Cle, 11/22/87 (3 42 0

Drew Bennett, at Ind, 12/05/04 (3 413 rec.)

40.7 Derrick Mason, vs. Cle, 12/02/01 (3

40.0 Butch Woolfolk, vs. Mia, 09/08/85 (3 rec.)

INDIVIDUAL RECORDS: PUNTING

PUNTS

Career 870 Brett Kern, 2009-20 861 Craig Hentrich, 1998-09 522 Jim Norton, 1960-68 431 Cliff Parsley, 1977-82 Dan Pastorini, 1971-79 316 310 Greg Montgomery, 1988-93

Season

Rich Camarillo, 1994 96 93 Cliff Parslev. 1979 91 Cliff Parsley, 1978

Game

Rich Camarillo, vs. Pittsburgh, 11 11/6/94

Rich Camarillo, @ Pittsburgh, 11

10 10 times, last by Brett Kern, at Miami, 10/8/17

Game, Opponent

Wayne Crow, @ Oakland, 9/11/60 11 11 Bob Parsons, Chicago, 11/6/77

Mark Royals, Pittsburgh, 11/6/94 11

7 times, last by Donnie Jones, 10 Houston, 12/2/12

Longest Punt

79 Brett Kern, vs. Indianapolis, 12/28/14

79 Jim Norton, vs. Kansas City,

78 Craig Hentrich, @ Pittsburgh, 1/2/2000

77 Greg Montgomery, @ San Diego, 9/19/93

Longest Punt, Opponent

Paul Maguire, @Buffalo, 9/21/69 78

Marv Bateman,@Buffalo, 9/19/76 78 74

Chris Hanson, Jacksonville, 11/20/05

INDIVIDUAL RECORDS: PUNTING

AVERAGE GROSS YARDS

Career (minimum 250 attempts)

Brett Kern, 2009-20 45.9

Greg Montgomery, 1988-93 43.6

Craig Hentrich, 1998-2009 42.9

Jim Norton, 1960-68 42.1

Season

Brett Kern, 2017 497

47.6 Brett Kern, 2012

Brett Kern, 2015 47.4

47.2 Craig Hentrich, 1998

47.1 Brett Kern, 2019

47.1 Brett Kern, 2018

46.9 Grea Montaomerv. 1992

46.8 Brett Kern, 2014

45.6 Greg Montgomery, 1993

Greg Montgomery, 1990 45.0

Game (4 punts)

Brett Kern, vs. Pittsburgh, 10/25/20

59.2 Greg Montgomery vs. Buffalo, 12/27/92

57.6 Greg Montgomery @ San Diego, 9/19/93

57.5 Craig Hentrich vs. Jacksonville, 11/4/01

56.8 Brett Kern vs. Seattle, 9/24/17

Brett Kern vs. Cincinnati, 11/12/17 56.5

Craig Hentrich vs. Pittsburgh, 55.3 11/15/98

54.9 Brett Kern @ Miami, 10/8/17

54.7 Brett Kern vs. Indianapolis, 12/28/14

Brett Kern @ New England, 12/20/15 54.4

Game, Opponent (4 punts)

Rohn Stark, @ Indianapolis, 9/13/92 58.3

55.4 Brad Maynard, vs. N.Y. Giants, 10/1/00

55.3 Dave Jennings, @ N.Y. Giants, 12/5/82

55.1 Paul Maguire. @ Buffalo. 9/21/69

55.0 Lee Johnson, vs. Cincinnati, 10/24/93

55.0 Chris Jones, vs. Dallas, 9/14/14

AVERAGE NET YARDS (SINCE 1976)

Career (minimum 250 attempts)

Brett Kern, 2009-20 40.8

Craig Hentrich, 1998-09 37.2

Greg Montgomery, 1988-93 36.6

32.3 Cliff Parsley, 1977-82

Season (minimum 40 attempts per 16 games)

44.6 Brett Kern, 2017

43.1 Brett Kern, 2019

41.7 Brett Kern, 2018 40.8 Brett Kern, 2014

Brett Kern, 2012 40.4

40.3 Brett Kern, 2015

39.7 Brett Kern, 2013

Brett Kern, 2011 394

39.2 Craig Hentrich, 1998

39.1 Greg Montgomery, 1993

Game (minimum 4 punts)

50.2 Brett Kern @ Miami, 10/8/17

Brett Kern vs. Kansas City, 49.8 11/10/19

498 Greg Montgomery vs. San Diego,

49.4 Greg Montgomery vs. Buffalo, 12/27/92

49.2 Brett Kern vs. Buffalo. 10/6/19 49.0 Brett Kern @ Jacksonville, 11/25/12

48.8 Brett Kern @ Baltimore, 11/9/14

48.7 Brett Kern vs. Houston, 10/26/14

48.6 Brett Kern @ San Diego, 9/16/12

48.5 Craig Hentrich vs. Jacksonville, 11/4/01

48.2 Brett Kern vs. Seattle, 9/24/17

Game, Opponent (minimum 4 punts)

Rohn Stark, @ Indianapolis, 9/13/92 59.5

50.0 Pat McAfee, vs. Indianapolis,

9/27/15

49.8 Pat McAfee, @ Indianapolis, 12/9/12

Shane Lechler, vs. Oakland, 9/12/10 49.5

49.4 Matt Haack, @ Miami, 10/8/17

493 Josh Miller, vs. Pittsburgh, 11/21/99

49.0 Kevin Huber, @ Cincinnati, 9/21/14

Ben Graham, vs. Arizona, 11/29/09 48.0

48.0 Brian Hansen, vs. N.Y. Jets,

12/24/94

47.8 Bryan Anger, @ Houston, 12/29/19

INDIVIDUAL RECORDS: PUNT RETURNS

Pacman Jones, @ Miami, 12/24/05

Billy Johnson, vs. Tampa Bay,

Most Seasons Leading Team

Carl Roaches, 1980-84 5

5 Derrick Mason, 1998-2001, 2004

4 Billy Johnson, 1974-80

4 Bobby Jancik, 1962-67

Most Consecutive Seasons Leading Team

Carl Roaches, 1980-84 5

4 Billy Johnson, 1974-80

4 Bobby Jancik, 1962-67 4 Derrick Mason, 1998-2001

PUNT RETURNS

Career

Derrick Mason, 1997-2004 182

155 Billy Johnson, 1974-80

151 Carl Roaches, 1980-84

104 Willie Drewrey, 1985-88, 1993

102 Marc Mariani, 2010-11, 2016

Season

51 Derrick Mason, 2000

47 Carl Roaches, 1980

Marc Mariani, 2011 46

41 Willie Drewrey, 1993

Billy Johnson, 1975 40

39 Carl Roaches, 1981 38 Billy Johnson, 1976

9/12/76 7 Willie Drewrey, vs. Indianapolis, 11/23/86

Game, Opponent

Game

8

7

Mike Fuller, San Diego, 12/17/78

7 Ron Fellows, Dallas, 12/13/82

7 Eric Metcalf, Cleveland, 11/8/92

6 6 times, last by Travis Benjamin, @

Cleveland, 9/20/15

YARDS GAINED

Career

2,040 Billy Johnson, 1974-80

1,590 Derrick Mason, 1997-2004

1,095 Carl Roaches, 1980-84

1,054 Marc Mariani, 2010-11, 2016 771 Willie Drewrey, 1985-88, 1993

Season

662 Derrick Mason, 2000

612 Billy Johnson, 1975

539 Billy Johnson, 1977

Game

160 Darius Reynaud, vs. Jacksonville,

12/30/12

127 Billy Johnson, vs. Cincinnati,

10/5/75

117 Derrick Mason, vs. Cleveland,

11/19/2000

113 Billy Johnson, @ San Francisco, 12/7/75

Billy Johnson, vs. Cleveland, 110

10/16/77

104 Billy Johnson, @ Cleveland, 9/22/74 Carl Roaches, @ Cincinnati, 9/28/80 104

103 Billy Johnson, vs. N.Y. Jets, 9/18/77

103 Marc Mariani, @ Carolina, 11/13/11

101 Pacman Jones, vs. New England, 12/31/06

Game, Opponent

161 Pete Athas, New Orleans, 10/3/76

154 Travis Benjamin, @ Cleveland,

9/20/15

133 Bruce Taylor, San Francisco,

11/15/70

126 Billy Johnson, Boston, 11/5/67

105 Dennis Northcutt, Cleveland,

R.W. McQuarters, Chicago, 11/14/04 102

100 Jon Staggers, Green Bay, 11/19/72

INDIVIDUAL RECORDS: PUNT RETURNS

Longest Punt Return (All TDs)

Pacman Jones, @ Philadelphia, 11/19/06

87 Billy Johnson, vs. Cleveland,

10/16/77

Marc Mariani, vs. Washington, 87

83 Billy Johnson, vs. Miami, 11/16/75

Longest Return, Opponent (All TDs)

Bill Baird, N.Y. Jets, 11/10/63

85 Jon Staggers, Green Bay, 11/19/72

83 Phillip Buchanan, @ Oakland,

9/29/02

82 Keith Moody, Buffalo, 10/15/78

82 Corey Sawyer, Cincinnati, 9/25/94

YARDAGE AVERAGE

Career

13.2 Billy Johnson, 1974-80

Season

Billy Johnson, 1977 15.4

TOUCHDOWNS

Career

5 Billy Johnson, 1974-80 4 Pacman Jones, 2005-06

Season

Billy Johnson, 1975 3 3 Pacman Jones, 2006

Game

2 Darius Reynaud, vs. Jacksonville (69 and 81 yards), 12/30/12 19 times, last by Tommie Campbell 1

(65 yds), vs. Detroit, 9/23/12

Game, Opponent

15 times, last by Jakeem Grant (74 yds), @ Miami, 10/9/16

INDIVIDUAL RECORDS: KICKOFF RETURNS

KICKOFF RETURNS

Most Seasons Leading Team

4 Billy Jancik, 1962-67 4

Billy Johnson, 1974-80

4 Carl Roaches, 1980-84

Most Consecutive Seasons Leading Team

Billy Johnson, 1974-77

Career

Bobby Jancik, 1962-67 158

Derrick Mason, 1997-2004 156

150 Carl Roaches, 1980-84 121

Billy Johnson, 1974-80 Marc Mariani, 2010-11, 2016 118

Mel Gray, 1995-97 111

Season

60 Marc Mariani, 2010

Darius Reynaud, 2012

53 53 Mel Gray, 1995

50 Mel Gray, 1996

50 Bobby Wade, 2006

45 Bobby Jancik. 1963

43 Pacman Jones, 2005

42 Mike Archie, 1998

42 Derrick Mason, 2000

Game

Bobby Jancik, vs. Boston, 12/8/63 8

8 Bobby Jancik, @ Oakland, 12/22/63

8 Jason McAddley, vs. Denver,

12/25/04

Game, Opponent

8 Brian Baschnagel, Chicago, 11/6/77 8

Antonio Chatman, @ Green Bay,

7 Bo Roberson, @ Oakland, 12/22/63

7 Glyn Milburn, Denver, 11/26/95

7 David Dunn, @ Cincinnati, 9/24/95

7 Aveion Cason, @ Detroit, 11/27/08 7 Deji Karim, @ Jacksonville, 10/18/10

7 Michael Walker, vs. Jacksonville, 11/24/19

YARDS GAINED

Career

Bobby Jancik, 1962-67 4,185

3.496 Derrick Mason, 1997-2004

3.276 Carl Roaches, 1980-84

2,902 Billy Johnson, 1974-80 2.838 Marc Mariani, 2010-11, 2016

2,592 Mel Gray, 1995-97

Season

1,530 Marc Mariani, 2010

1,317 Bobby Jancik, 1963

1,240 Darius Reynaud, 2012

1,224 Mel Gray, 1996

Bobby Wade, 2006 1.194

1,183 Mel Gray, 1995

1,132 Derrick Mason, 2000

1,127 Pacman Jones, 2005

Game

240 Bobby Jancik. @ Oakland. 12/22/63

221 Bobby Jancik, vs. Boston, 12/8/63

209 Leon Washington, @ Denver,

Game, Opponent

Brian Baschnagel, Chicago, 11/6/77 185

178 Glyn Milburn, Denver, 11/26/95

168 Deji Karim, @ Jacksonville,

10/18/10

167 LaRod Stephens-Howling, Arizona,

11/29/09

Longest Kickoff Return (All TDs)

Darius Reynaud, vs. Detroit, 9/23/12 105

104 Ken Hall, @ N.Y. Titans, 10/23/60

Bob Gresham, @ Cincinnati,

9/23/73

103

96

Derrick Mason, @ Cincinnati, 101

11/18/01

Marc Mariani (16 yards) & Tommie 100 Campbell (84 yards), vs. Tampa

Bay, 11/27/11

98 Marc Mariani, vs. Denver, 10/3/10

97 Carl Roaches, vs. Pittsburgh, 9/18/83

Carl Roaches, vs. Cincinnati, 10/4/81

Kickoff Return, Opponent (All TDs) Longest

Josh Huff, @ Philadelphia, 11/23/14 107

102

Jakeem Grant, @ Miami, 9/9/18

101 Eric Metcalf, Cleveland, 12/9/90

100 Art Baker, @ Buffalo, 9/9/62

100 Goldie Sellers, @ Denver, 10/2/66

99 Tremain Mack, @ Cincinnati,

11/14/99

99 LaRod Stephens-Howling, Arizona,

11/29/09

98 Alvis Whitted, Jacksonville, 12/26/99

97 Marc Logan, Miami, 10/1/89

AVERAGE YARDAGE

Career (75 returns)

Bobby Jancik, 1962-67 26.5

Marc Mariani, 2010-11, 2016 24.1

24.0 Billy Johnson, 1974-80

23.4 Mel Gray, 1995-97

Derrick Mason, 1997-2004 22.4

21.8 Carl Roaches, 1980-84

Season

31.7 Darius Jennings, 2018

31.3 Ken Hall, 1960

30.3 Bobby Jancik, 1962

INDIVIDUAL RECORDS: KICKOFF RETURNS

TOUCHDOWNS

Career

Billy Johnson, 1974-80 2 2 Carl Roaches, 1980-84

Season 1

18 times, last by A.J. Brown, 2020

Game

1 18 times, last by A.J. Brown, @ Indianapolis, 11/29/20

Game, Opponent

13 times, last by Jakeem Grant, @ Miami, 9/9/18

INDIVIDUAL RECORDS: COMBINED YARDS

Combined Yards = Rushing + Receiving + Interception Returns + Kickoff Returns + Punt Returns + Fumble Returns

Career

12,153 Eddie George, 1996-03 (10,009 rushing, 2,144 receiving)

11,202 Derrick Mason, 1997-2004 (6,114 rec., 3,496 KO returns, 1,590 PR, 2 rushing)

9,985 Chris Johnson, 2008-2013 (7,966 rushing, 2,003 receiving, 17 KO returns)

Earl Campbell, 1978-84 (8,574 rush-9,292 ing, 718 receiving)

Ernest Givins, 1986-94 (7,935 re-8,704 ceiving, 397 PR, 345 rushing, 27 KO returns)

Drew Hill, 1985-91 (1 rushing, 7,477 7,500 receiving, 22 KO returns)

Ken Burrough, 1971-81 (6,907 re-7,421 ceiving, 455 KO returns, 59 rushing)

Season

2.690 Derrick Mason, 2000 (1 rushing, 895) receiving, 1,132 kickoff returns, 662 punt returns)

2,509 Chris Johnson, 2009 (2,006 rushing, 503 receiving)

Billy Cannon, 1961, (948 rushing, 2.043 586 receiving, 70 punt returns, 439 kickoff returns)

2.004 Derrick Mason, 2001, (1,128 receiving, 748 kick returns, 128 punt returns)

1,981 Earl Campbell, 1980, (1,934 rushing, 47 rec.)

Eddie George, 2000 (1,509 rushing, 1.962 453 rec.)

Game

373 Billy Cannon, @ N.Y. Titans, 12/10/61

INDIVIDUAL RECORDS: YARDS FROM SCRIMMAGE

Scrimmage Yards = Rushing + Receiving

Career

12,153 Eddie George, 1996-2003 (10,009 rushing, 2,144 receiving) 9,968 Chris Johnson, 2008-2013 (7,966 rushing, 2,003 receiving) 9,292 Earl Campbell, 1978-1984 (8,574 rushing, 718 receiving) 8,280 Ernest Givins, 1986-1994 (345 rush-

ing, 7,935 receiving) 7,478 Drew Hill, 1985-1991 (1 rushing, 7,477 receiving)

Season

*2,509 Chris Johnson, 2009 (2,006 rushing, 503 receiving)

Earl Campbell, 1980 (1,934 rushing, 1,981 47 receiving)

1,962 Eddie George, 2000 (1,509 rushing, 453 receiving)

* Denotes NFL Record

Game

330 Billy Cannon, @ N.Y. Titans,

12/10/61

284 Chris Johnson, vs. Houston, 9/20/09

Charlie Hennigan, @ Boston, 272 10/13/61

264 Derrick Henry, vs. Houston, 10/18/20

249 Eddie George, vs. Oakland, 12/9/99

Haywood Jeffires, @ Kansas City, 245 12/16/90

239 Chris Johnson, vs. Jacksonville, 11/1/09

238 Derrick Henry, vs. Jacksonville, 12/6/18

<u>INDIVIDUAL RECORDS: INTERCEPTIONS</u>

Most Seasons Leading Team

- Darryll Lewis, 1991-98 5 4 Samari Rolle, 1998-04
- 4 Michael Griffin, 2008, 2010-12
- 3 Kevin Bvard. 2017-19
- 3 Jason McCourty, 2011-12, 2014
- 3 Jim Norton, 1960-68

Most Consecutive Seasons Leading Team

Darryll Lewis, 1994-98 5

Career

45 Jim Norton, 1960-68 31 Cris Dishman, 1988-96 30 Freddy Glick, 1961-66

- 27 Tony Banfield, 1960-65
- 27 W.K. Hicks, 1964-69
- 27 Darryll Lewis, 1991-98 26
- Mike Reinfeldt, 1976-83
- 25 Ken Houston, 1967-72
- 25 Michael Griffin, 2007-15
- 24 Zeke Moore, 1967-77
- 23 Willie Alexander, 1971-79
- 23 Samari Rolle, 1998-2004

Season

- Freddy Glick, 1963 12
- 12 Mike Reinfeldt, 1979
- 10 Miller Farr, 1967

Game

Nine players, last by Kevin Byard, @ Cleveland, 10/22/17

Game, Opponent

- Bobby Hunt, @ Kansas City, 10/4/64
- 3 8 times, last by Glover Quin, @ Houston, 11/28/10

Consecutive Games Intercepted By

- Pete Jaquess, 1964 5
- 4 Freddy Glick, 1963
- 4 Jim Norton, 1967
- Miller Farr, 1967

INDIVIDUAL RECORDS: INTERCEPTIONS

- 4 Cris Dishman, 1991, 1993 4 Bo Orlando, 1991
- 4 Michael Griffin, 2010

YARDS GAINED

650 Ken Houston, 1967-72 Jim Norton, 1960-68 592 540 Darryll Lewis, 1991-98 W.K. Hicks, 1964-69 457

Season

264 Miller Farr, 1967 220 Ken Houston, 1971 205 Mike Reinfeldt, 1979

Game

128 Miller Farr, @ N.Y. Jets, 10/15/67 Michael Griffin, vs. Pittsburgh, 115 12/21/08 109 Zach Brown, vs. Jacksonville, 12/30/12

Game, Opponent

177 Charlie McNeil, @ San Diego, 9/24/61

108 Bobby Hunt, @ Kansas City, 10/4/64 100 Rod Woodson, @ Oakland, 9/29/02

Cortland Finnegan, vs. Houston,

Longest Interception Returns (All TDs)

9/21/08 98 Pete Jaquess, @ Oakland, 9/19/64 98 Darryll Lewis, @ Chicago, 10/22/95 97 Jordan Babineaux, @ Cleveland, 10/2/11 95 Willie Alexander, @ Green Bay,

9/25/77

Longest Interception Returns, Opponent

Bob Suci, @ Boston, 11/1/63 (TD) 98 95 Marlon McCree, @ Houston,

12/21/03 (TD) 91 Booker Edgerson, @ Buffalo, 11/1/64 (TD)

Glen Edwards, Pittsburgh, 9/30/73 86 (TD)

86 Whitney Mercilus, Houston, 12/15/19

85 Adam Archuleta, @ St. Louis, 9/25/05 (TD)

Rod Woodson, @ Oakland, 9/29/02 82 (TD)

TOUCHDOWNS

Career

9 Ken Houston, 1967-72 5 Miller Farr, 1967-69 5 Darryll Lewis, 1991-98

Season

Ken Houston, 1971 4

Game

Zach Brown, vs. Jacksonville, 2 12/30/12 2 Miller Farr, vs. Buffalo, 12/7/68 2 Ken Houston, vs. San Diego. 12/19/71

Game, Opponent

Lemar Parrish, Cincinnati, 12/17/72 2 1 many times, last by Trumaine Johnson, vs. N.Y. Jets, 12/2/18

INDIVIDUAL RECORDS: SACKS

Career

Elvin Bethea, 1968-83 105 74.5 Ray Childress, 1985-95 Jesse Baker, 1979-87 66

Season

Elvin Bethea, 1973 17 15.5 Jesse Baker, 1979 15 William Fuller, 1991 14.5 Jevon Kearse, 1999

Game

Ed Hussmann, vs. Dallas, 11/4/62 4 Ed Hussmann, vs. N.Y. Jets,

11/14/62

- 4 Elvin Bethea, @ San Diego, 10/17/76
- 4 Jesse Baker, vs. Kansas City, 9/16/79
- 4 William Fuller, vs. Pittsburgh, 11/28/93
- Jason Jones, vs. Pittsburgh, 3.5 12/21/08
- 3 34 times, last by Kyle Vanden Bosch, vs. NY Jets, 12/23/07

Consecutive Games, One or More Sacks

- Curley Culp. 1974-75 8
- 8 Jevon Kearse, 1999
- 7 Sean Jones, 1990
- 6 Jesse Baker, 1979

- 6 Jesse Baker, 1981-82
- 6 Jevon Kearse, 2003
- 5 Harold Landry III, 2019
- 5 Brian Orakpo, 2016
- 5 Sean Jones, 1992
- 5 William Fuller, 1991

Most Games with Two or More Sacks, Career

26 Elvin Bethea, 1968-83 13 Jesse Baker, 1979-87 13 Ray Childress, 1985-95

Sean Jones, 1988-93 12

10 Jevon Kearse, 1999-2003

INDIVIDUAL RECORDS: FUMBLE RETURNS

Opponents' Fumble Returned for TD's, Career

- Keith Bulluck. 2000-09 4
- 3 Doug Cline, 1960-66
- 3 Marcus Robertson, 1991-2000
- 2 Johnny Peacock, 1969-70
- 2 Robert Lyles, 1984-90
- 2 Ray Childress, 1985-95 2 Cris Dishman, 1988-96
- 2 Antwan Odom, 2004-07 2 Jason McCourty, 2009-16
- Wesley Woodyard, 2014-19

Opponents' Fumble Returned for TD's, Season

- Doug Cline, 1961 2
- 2 Marcus Robertson, 1997

2 Antwan Odom, 2005

Opponents' Fumble Returned for TD's, Game

59 times, last by Desmond King II vs. Chicago, 11/8/20

Longest Fumble Return (All TDs)

- C.L. Whittington, @ New Orleans, 96 10/3/76
- 93 Robert Lyles, @ Cincinnati, 10/19/86
- 92 Cortland Finnegan, vs. Jacksonville, 12/17/06

INDIVIDUAL RECORDS: BLOCKED KICKS

Blocked Punts Returned for Touchdowns, Career

2 Cris Dishman, 1988-96

1

Blocked Punts Returned for Touchdowns, Game

13 times, last by Jason McCourty, vs. Indianapolis, 10/30/11

Blocked Field Goals Returned for Touchdowns, Game

1 Mark Johnston, 62 yards (11/26/61 vs. Denver)

- 1 Tony Banfield, 50 yards (12/9/62 vs. Oak.)
- Ken Houston, 71 yards (10/15/67 @ N.Y. Jets)
- Donald Mitchell, 69 yards (10/21/01 @ Detroit)
- 1 **Tye Smith**, 63 yards (12/1/19 @ Indianapolis)

Blocked Field Goal, Last Time

1 **DaQuan Jones** @ Jacksonville, 12/13/20

Blocked Punt, Last time

1 Tim Shaw vs. Pittsburgh, 10/11/12

TEAM RECORDS: GAMES WON & LOST

GAMES WON

Most Consecutive Games Won

13 (Dec. 16, 2007-Nov. 16, 2008) 11 (Oct. 17, 1993-Jan. 2, 1994)

Most Consecutive Games Without Defeat

13 (Dec. 16, 2007-Nov. 16, 2008) 11 (Oct. 13, 1961-Sept. 9, 1962) 11 (Oct. 17, 1993-Jan. 2, 1994)

Most Games Won, Season

13 (1999, 2000, 2008)

12 (1993, 2003)

11 (1962, 1979, 1980, 1991, 2002)

Most Consecutive Games Won, Season

11 (Oct. 17, 1993-Jan. 2, 1994)

Most Consecutive Games Won, Start of Season

10 (Sept. 7-Nov. 16, 2008) 5 (Sept. 14-Oct. 18, 2020) 3 (Sept. 12-Sept. 26, 1999) 3 (Sept. 1-Sept. 16, 1991)

Most Consecutive Games Won, End of Season

11 (Oct. 17, 1993-Jan. 2, 1994)

Most Consecutive Games Without Defeat, Season

11 (Oct. 17, 1993-Jan. 2, 1994)

Most Consecutive Games w/out Defeat, Start of Season

10 (Sept. 7-Nov. 16, 2008) 5 (Sept. 14-Oct. 18, 2020) 3 (Sept. 12-Sept. 26, 1999) 3 (Sept. 1-Sept. 16, 1991)

Most Consecutive Games w/out Defeat, End of Season

11 (Oct. 17, 1993-Jan. 2, 1994)

Most Home Games Won, Season

8 (1999)

7 (1988, 1991, 1993, 2000, 2003, 2008)

Most Consecutive Home Games Won

12 (Sept. 12, 1999-Nov. 5, 2000) 10 (Oct. 6, 2002-Nov. 16, 2003) 9 (Dec. 6, 1987-Nov. 20, 1988) 9 (Nov. 26, 1990-Nov. 17, 1991)

Most Consecutive Home Games Without Defeat

12 (Sept. 12, 1999-Nov. 5, 2000) 10 (Oct. 6, 2002-Nov. 16, 2003) 9 (Dec. 6, 1987-Nov. 20, 1988) 9 (Nov. 26, 1990-Nov. 17, 1991)

Most Road Games Won, Season

6 (1996, 2000, 2008)

Most Consecutive Road Games Won

8 (Dec. 16, 2007-Nov. 27, 2008) 5 (Dec. 1, 2019-Sept. 27, 2020) 5 (Nov. 19, 2006-Sept. 24, 2007) 5 (Oct. 17-Dec. 25, 1993) 5 (Oct. 29, 1961-Sept. 9, 1962)

Most Consecutive Road Games Without Defeat

8 (Dec. 16, 2007-Nov. 27, 2008) 6 (Oct. 13, 1961-Sept. 9, 1962)

Most Shutout Games Won or Tied, Season

(1966, 1977, 1993)

Overtime Wins, Regular Season

2

27-24

(@ Cincinnati, 9/23/79) 30-27 27-24 (vs. N.Y. Jets, 10/28/79) 23-20 (vs. Pittsburgh, 12/2/84) (@ Indianapolis, 9/4/88) 17-14 (vs. Dallas, 11/10/91) 26-23 23-20 (vs. Kansas City, 9/20/92) (@ Cincinnati, 10/6/96) 30-27 (vs. Oakland, 8/31/97) 24-21 (vs. Kansas City, 9/10/00) 17-14 31-28 (vs. Tampa Bay, 10/14/01) 32-29 (@ N.Y. Giants, 12/1/02) (@ Houston, 12/10/06) 26-20 19-16 (vs. Green Bay, 11/2/08)

(vs. Miami, 12/20/09)

44-41 (vs. Detroit, 9/23/12) 34-28 (@ New Orleans, 11/8/15)

34-28 (@ New Orleans, 11/8/15) 12-9 (@ Cleveland, 10/22/17)

26-23 (vs. Philadelphia, 9/30/18)

42-36 (vs. Houston, 10/18/20)

30-24 (@ Baltimore, 11/22/20)

GAMES LOST

Most Consecutive Games Lost

18 (Oct. 9, 1972-Oct. 28, 1973)

Most Consecutive Games Without a Victory

18 (Oct. 9, 1972-Oct. 28, 1973)

Most Games Lost, Season

14 (1983, 1994, 2014)

Most Consecutive Games Lost, Season

11 (Oct. 9-Dec. 17, 1972)

Most Consecutive Games Lost, Start of Season

10 (Sept. 4-Nov. 6, 1983)

Most Consecutive Games Lost, End of Season

11 (Oct. 9-Dec. 17, 1972)

Most Consecutive Games Without Victory, Season

11 (Oct. 9-Dec. 17, 1972)

Most Consecutive Games Without Victory, Start of Season

10 (Sept. 4-Nov. 6, 1983)

Most Consecutive Games Without Victory, End of Season

11 (Oct. 9-Dec. 17, 1972)

Most Consecutive Home Games Lost

13 (Oct. 9, 1972-Dec. 16, 1973)

Most Consecutive Home Games Without Victory

13 (Oct. 9, 1972-Dec. 16, 1973)

TEAM RECORDS: GAMES WON & LOST

Most Consecutive Road Games Lost

(Sept. 27, 1981-Nov. 4, 1984)

Most Consecutive Road Games Without Victory

(Sept. 27, 1981-Nov. 4, 1984) 23

Most Shutout Games Lost or Tied, Season

(1972, 1985)

TIE GAMES

Ties

31-31 (@ Boston, 10/13/61)

28-28 (@ N.Y. Jets, 10/15/67)

31-31 (vs. Cincinnati, 11/9/69)

(@ Denver, 11/16/69) 20-20

31-31 (@ San Diego, 10/25/70)

(vs. New Orleans, 10/3/71) 13-13

Most Tie Games, Season

(1969)

TEAM RECORDS: SCORING

Most Points, Season

513 (1961)435 (2003)(1988)424

Fewest Points, Season

136 (1982, nine games)

199 (1967)

Most Points, Game

(vs. Cleveland, 12/9/90) 58 56 (vs. N.Y. Titans, 10/14/62) 55 (vs. Oakland, 9/9/61) 55 (at Denver, 11/5/61 49 (vs. San Diego, 12/19/71) 49 (at Oakland, 12/22/63) 49 (vs. N.Y. Titans, 11/19/61) (vs. Cincinnati, 10/14/90) 48 (at N.Y. Titans, 12/10/61) 48 (at Green Bay, 10/11/04) 48

Most Points, Both Teams, Game

(Oakland 52, Oilers 49, @ Oakland, 101 88 (Buffalo 47, Oilers 41, @ Houston, 9/24/89)

Fewest Points, Game

(21 times, last at Denver, 10/13/19)

Fewest Points, Both Teams, Game

(Oilers 6, Pittsburgh 0, @ Houston, 12/4/80)

Most Points, Shutout Victory, Game

(Oilers vs. Oakland, 9/9/61)

Fewest Points, Shutout Victory, Game

(Oilers vs. Pittsburgh, 12/4/80)

Largest Margin of Victory, Game

(Oilers 55, Oakland 0, @ Houston, 9/9/61)

Largest Margin of Defeat, Game

(Titans 0 at New England 59, 10/18/09)

54 (Oilers 7 at Cincinnati 61, 12/17/89)

Smallest Margin of Victory, Game

(14 times, last Titans 31, Vikings 30, @ Min., 9/27/20)

Smallest Margin of Defeat, Game

(22 times, last Titans 19 @ Chargers 20, 10/21/18)

Most Points Overcome to Win Game

24 (at Cincinnati, 9/23/79) 23 (at New England, 11/12/78) 21 (at Atlanta, 11/23/03) 21 (vs. N.Y. Giants, 11/26/06)

Most Points, One Half

21

(vs. Cleveland, 12/9/90) 45

Most Points. First Quarter

(@ Indianapolis, 12/5/04) 24 21 (vs. Green Bay, 11/13/16) 21 (@ Tampa Bay, 9/13/15) 21 (vs. Houston, 12/19/10) 21 (@ Detroit, 11/27/08)

(vs. St. Louis, 10/31/99)

Most Points, Second Quarter

31 (vs. Cleveland, 12/9/90) 28 (vs. Cincinnati, 11/18/79)

Most Points, Third Quarter

28 (vs. Jacksonville, 11/24/19) 28 (vs. San Diego, 12/19/71) 28 (vs. Kansas City, 10/24/65)

Most Points, Fourth Quarter

27 (vs. Philadelphia, 10/24/10) 24 (vs. Denver, 11/26/61) 24 (vs. N.Y. Giants. 11/26/06) 24 (vs. Buffalo, 11/15/09)

Most Consecutive Games Scoring

(Nov. 14, 1999 - Dec. 21, 2008) 160 (Dec. 3, 1989 - Oct. 31, 1999) 155 121 (1977-85)

TOUCHDOWNS

Most Touchdowns, Season

(1961)

Fewest Touchdowns, Season

(1967)

Most Touchdowns, Game

8 (Oilers vs. N.Y. Titans, 10/14/62; Oilers vs. Clev., 12/9/90)

Most Touchdowns, Both Teams, Game

(Oilers 7, Oakland 7, @ Oakland, 12/22/63)

POINTS AFTER TOUCHDOWN

Most PATs, Season

65 (1961)

Most PATs, Game

8 (Oilers vs. N.Y. Titans, 10/14/62) 7 (four times, last vs. Cleveland, 12/9/90)

Most PATs, Both Teams, Game

(Oilers 7, Oakland 7, @ Oakland, 12/22/63)

TWO-POINT CONVERSIONS

Most Two-Point Conversions, Season

(1994)

Most Two-Point Conversions, Opponent, Season

4 (1999)4 (1998)

Most Two-Point Conversions, Game

2 (vs. N.Y. Jets, 9/10/06) 1 (31 times, last vs. Cleveland, 12/6/20)

Most Two-Point Conversions, Opponent, Game

(@ Pittsburgh, 11/1/98)

Most Two-Point Conversion Attempts, Season

(1994)

Most Two-Point Conversion Attempts, Opp., Season

6 (2020)6

(1999)

TEAM RECORDS: SCORING

FIELD GOALS

Most Field Goals Attempted, Season

(2017)40 (1969)39 (2007)38 (1996)37 (1989)

Most Field Goals Attempted, Game

(at Houston, 10/21/07) 8 6 (five times, last @ Minnesota, 9/27/20)

Most Field Goals Attempted, Both Teams, Game

(Buffalo 7, @ Oilers 3, 12/5/65) 10 9 (Tennessee 6, @ New England 3, 10/5/03)

9 (Washington 6, @ Tennessee 3, 11/21/10)

9

(Tennessee 3, @ Oakland 6, 11/24/13)

9 (Tennessee 3, @ San Francisco 6, 12/17/17)

(Detroit 4. @ Tennessee 5, 9/23/12)

Most Field Goals, Season

(1998)(2017)35 35 (2007)32 (1996)

9

29 (1993, 2008, 2011)

Fewest Field Goals, Season

8 (2019)8 (1968)

Most Field Goals, Game

(@ Houston, 10/21/07) 6 (@ Minnesota, 9/27/20) 5 (vs. Miami. 9/28/69: @Philadelphia. 12/3/00)

Most Field Goals, Both Teams, Game

9 (Tennessee 3, @ San Francisco 6, 12/17/17)

(Tennessee 3, @ Buffalo 5,

8 12/24/06)

(Tennessee 8, @ Houston 0, 8 10/21/07)

8 (Indianapolis 3, @ Tennessee 5, 10/16/17

7 (19 times, last Tennessee 6, @ Minnesota 1, 9/27/20)

TEAM RECORDS: FIRST DOWNS

Most First Downs, Season

(1990)376

Fewest First Downs, Season

138 (1982, nine games) 199 (1976)

Most First Downs, Game

34 (vs. Cleveland, 12/9/90)

Fewest First Downs, Game

(at Cleveland, 10/21/73) 4 5 (vs. Jacksonville, 12/17/06)

Most First Downs, Both Teams, Game

(Tennessee 21, Detroit 36, @ 57 Tennessee, 9/23/12, OT) 56 (Tennessee 31, Houston 25, @ Tennessee, 10/18/20, OT)

56 (Tennessee 32, Arizona 24, @ Tennessee, 12/15/13, OT) 56

(Houston 33, Buffalo 23, @ Houston, 9/24/89, OT)

55 (Tennessee 24, San Diego 31, @ San Diego, 11/6/16) 55

(Tennessee 31, NYG 24, @ New York, 12/1/02, OT)

Most First Downs Rushing, Season

(1980)155

Fewest First Downs Rushing, Season

52 (1982, nine games)

62 (1971)

Most First Downs Rushing, Game

(twice, last @ Green Bay, 12/14/80)

Fewest First Downs Rushing, Game

(six times, last @ Denver, 10/13/19)

Most First Downs Passing, Season

251 (1990)

Fewest First Downs Passing, Season

81 (1982, nine games)

86 (1967)

Most First Downs Passing, Game

(@ Oakland, 12/19/04)

Fewest First Downs Passing, Game

(twice, last @ Buffalo, 11/10/85)

Most First Downs By Penalty, Season

37 (2015)36 (2019)36 (2017)36 (2013)34 (2020)32 (2016)

30

Fewest First Downs By Penalty, Season

(1989)

5 (1982, nine games)

10 (1967)

Most First Downs By Penalty, Game

7 (vs. Indianapolis, 11/12/20)

7 (@ Atlanta, 9/9/90)

TEAM RECORDS: NET YARDS GAINED

Most Yards Gained, Season

6.288 (1961) 6,222 (1990)

Fewest Yards Gained, Season

2,373 (1982, nine games) 3,191 (1972)

Most Yards Gained, Game

607 (vs. Houston, 10/18/20, overtime) 583 (vs. Dallas, 11/10/91, overtime)

Fewest Yards Gained, Game

81 (vs. Dallas, 11/24/74)

TEAM RECORDS: RUSHING

Most Rushing Attempts, Season

616 (1979)605 (1978)

Fewest Rushing Attempts, Season

225 (1982, nine games)

324 (1965)

Most Rushing Attempts, Game

(vs. San Diego, 9/28/75) 56 55 (vs. Oakland, 9/9/61)

Fewest Rushing Attempts, Game

(vs. N.Y. Giants, 12/8/85) q (vs. Cincinnati, 10/24/76) (@ San Diego, 9/16/12) 10

Most Yards Gained Rushing, Season

2,635 (1980)2,592 (2009)2,571 (1979)

Fewest Yards Gained Rushing, Season

(1982, nine games)

(1971)1.106

Most Yards Gained Rushing, Game

332 (@ Kansas City, 10/19/08) (vs. Jacksonville, 11/1/09) 305 (vs. Kansas City, 11/27/77) 296 292 (@ Detroit, 11/27/08)

Fewest Yards Gained Rushing, Game

(twice, last vs. San Diego, 12/12/65)

Highest Average Gain Rushing, Season

52 (2009)5.0 (2019)4.7 (2006)

4.6 (three times, last in 2016)

Most Touchdowns Rushing, Season

26 (1988) Fewest Touchdowns Rushing, Season

(1982, nine games) 5

6 (2014)6 (1976)

Most Touchdowns Rushing, Game

(vs. L.A. Chargers, 9/18/60)

Fewest Touchdowns Rushing, Game

(many times, last vs. Chicago, 11/8/20)

TEAM RECORDS: PASSING

Most Passes Attempted, Season

(1991)667

Fewest Passes Attempted, Season

287 (1982, nine games) 333 (1967)

Most Passes Attempted, Game

(@ Buffalo, 11/1/64 - 37 complet-

(vs. Oakland, 11/7/65 - 27 com-61

pleted)

61 (@ Oakland, 12/19/04 - 40 completed)

Fewest Passes Attempted, Game

(vs. Cincinnati, 10/4/81)

Most Passes Attempted, Both Teams

(Titans 61, Oakland 37, @ Oakland, 98 12/19/04)

97 (Oilers 44, Denver 53, @ Houston, 12/2/62)

97 (Titans 42, Detroit 55, @ Tennessee, 9/23/12)

Most Passes Completed, Season

411 (1991)

Fewest Passes Completed, Season

(1967)144

Most Passes Completed, Game

(vs. Dallas, 11/10/91 — overtime)

Fewest Passes Completed, Game

(vs. Cincinnati, 10/4/81)

Most Yards Gained Passing, Season

4,805 (1990)

Fewest Yards Gained Passing, Season

1,381 (1967)

Most Yards Gained Passing, Game

527 (@ Kansas City, 12/16/90)

Fewest Yards Gained Passing, Game

(@ New England, 10/18/09)

Most Times Sacked, Season

65 (1994)(1985)58

Fewest Times Sacked, Season

11 (1962)(2008)12

Most Times Sacked, Game

(vs. Dallas, 9/29/85)

Most Times Sacked, Both Teams, Game

(Oilers 12, Dallas 2, @ Houston, 9/29/85)

Most Touchdowns Passing, Season

(1961)

14

Fewest Touchdowns Passing, Season

(2007)

Most Touchdowns Passing, Game

(twice, last vs. N.Y. Titans, 10/14/62)

Most Touchdowns Passing, Both Teams, Game

11 (Oilers 5, Oakland 6, @ Oakland, 12/22/63)

Most Passes Had Intercepted, Season

48 (1962)*

Fewest Passes Had Intercepted, Season

8 (2019)9 (2003, 2008)10 (1998)

Most Passes Had Intercepted, Game

(six times, last @ Cleveland, 11/30/86)

* Denotes League Record

TEAM RECORDS: PUNTING

Most Punts, Season Most Punts, Game

100 (1976)(1994)96 93 (1979)

Fewest Punts. Season

(1990)

11 (three times, last @ Pittsburgh, 12/3/95)

Fewest Punts, Game

0 (five times, last vs. Cincinnati. 10/27/91)

Highest Average Distance, Punting, Season

49.7 (2017)47.4 (2015)

47.2 (1998)47 1 (2019)

46.8 (2014)46.4 (2018)

45.3 (1993)

TEAM RECORDS: PUNTING

45.2 (1992)Highest Net Average, Punting, Season 39.4 (2012)44.6 39.4 (2011)(2017)Highest Average Distance, Punting, Game 43.1 (2019)(1998)39 2 60.5 (vs. Pittsburgh, 10/25/20) 417 (2018)39 2 (2013)59.2 (vs. Buffalo, 12/27/92) 40.8 (2014)40.3 (2015)

TEAM RECORDS: PUNT RETURNS & KICKOFF RETURNS

PUNT RETURNS

Most Punt Returns, Season

53 (2000) 52 (1968)

Fewest Punt Returns, Season

15 (1960)

Most Punt Returns, Game

10 (vs. Tampa Bay, 9/12/76)

Most Yards, Punt Returns, Season

671 (2000) 620 (1975)

Fewest Yards, Punt Returns, Season

104 (1982, 9 games)

118 (1961)

Highest Average, Punt Returns, Season

15.3 (2012) 15.0 (1977)

Most Touchdowns, Punt Returns, Season

3 (1975, 2006 and 2012)

Most Touchdowns, Punt Returns, Game

(vs. Jacksonville, 12/30/12)(19 times, last vs. Detroit, 9/23/12)

KICKOFF RETURNS

Most Kickoff Returns, Season

83 (1983)

Fewest Kickoff Returns, Season

23 (2018) 28 (2017) 30 (2019) 31 (1993) 32 (2011) 33 (2016) 33 (2015)

Most Kickoff Returns, Game

10 (twice, last at Cincinnati, 12/17/89)

Most Yards, Kickoff Returns, Season

1,835 (2006) 1,721 (1981) Fewest Yards, Kickoff Returns, Season

589 (1993) 618 (2017) 629 (2016) 638 (2019) 680 (2015) 737 (2018) 832 (2011)

Highest Average, Kickoff Returns, Season

32.0 (2018)* 26.1 (2000) 26.0 (2011) 25.9 (1962)

Most Touchdowns, Kickoff Returns, Season

2 (three times, last in 1983)

Most Touchdowns, Kickoff Returns, Game

1 (18 times, last @ Indianapolis, 11/29/20)

TEAM RECORDS: FUMBLES

Most Fumbles, Season

42 (1994) 41 (1985)

Fewest Fumbles, Season

10 (2017)

14 (1982, nine games)

17 (1962, 1999, 2011 and 2016)

Most Fumbles, Game

8 (@ Pittsburgh, 12/9/73)

Most Fumbles Lost, Season

25 (1994)

Fewest Fumbles Lost, Season

6 (2018)

(1967, 2006 and 2016)

8 (2008, 2011 and 2017)

Most Fumbles Lost, Game

5 (twice, last vs. Philadelphia, 12/2/91)

Most Opponents' Fumbles Recovered,

Season

7

28 (1977)

Most Opponents' Fumbles Recovered, Game

7 (@ Kansas City, 10/12/69)

Fewest Opponents' Fumbles Recovered, Season

eason 4

5 (2012) 6 (2016 ap

6 (2016 and 2018)

(2014)

7 (2009)

8 (four times, last in 2015)

TEAM RECORDS: BLOCKED KICKS

Most Blocked Field Goals, Season

6 (1961)

Most Blocked Field Goals, Game

2 (at Indianapolis, 12/1/19)2 (at Baltimore, 12/14/97)

2 (at Cleveland, 9/13/81)

2 (vs. Denver, 11/26/61)

Most Blocked Extra Points, Season

3 (1975)

Most Blocked Extra Points, Game

2 (at Cincinnati, 12/23/90) 2 (vs. Miami, 11/16/75) Most Blocked Punts, Season

3 (1988)

Most Blocked Punts, Game

2 (at Pittsburgh, 10/16/88)

2 (at Philadelphia, 10/2/88)

TEAM RECORDS: PENALTIES

Fewest Penalties, Season (any)

(1982, nine games) 58 (1963)

Fewest Penalties. 16-Game Season

(2018)84 (1983)

Most Penalties, Season

148 (1989)

Fewest Penalties, Game

(vs. Jacksonville, 12/24/11)

0 (@ Cincinnati, 10/29/72) 0 (@ Buffalo, 11/1/64)

n (vs. Kansas City, 10/27/63)

n (vs. Oakland, 12/9/62)

Most Penalties, Game

18 (@ Jacksonville, 1/1/06)

Fewest Yards Penalized, Season (any)

424 (1982, nine games)

Fewest Yards Penalized, 16-Game Season

727 (2018) 773 (2007)

Most Yards Penalized, Season

1,150 (twice, last in 1988)

Most Yards Penalized, Game

212 (vs. Baltimore, 10/10/99)

TEAM RECORDS: DEFENSE

SCORING

Fewest Points Allowed, Season

191 (2000)199 (1967)226 (1975)

Most Points Allowed, Season

471 (2012)460 (1983)447 (1973)

Fewest Points Allowed, Game

(16 times, last at N.Y. Giants, 12/16/18)

Most Points Allowed, Game

(twice, last @ Cincinnati, 12/17/89)

Fewest Touchdowns Allowed, Season

18 (1967)

Most Touchdowns Allowed, Season

55 (2012)53 (1983)

FIRST DOWNS

Fewest First Downs Allowed, Season

183 (1969)

Most First Downs Allowed, Season

358 (2012)357 (2014)356 (1985)(2010)356

Most First Downs Allowed, Game (since 1991)

39 (@ Denver, 12/8/13) 36 (vs. Detroit, 9/23/12) 34 (@ Cincinnati, 12/4/97) 33 (@ Houston, 10/1/17)

Fewest First Downs Allowed, Rushing, Season

62 (2000)

Most First Downs Allowed, Rushing, Season 147 (1972)

Fewest First Downs Allowed, Passing, Season

89 (1976)

Most First Downs Allowed, Passing, Season

231 (2017)227 (2016)214 (2010)213 (2019)211 (2014)210 (2012)210 (2009)

Fewest First Downs Allowed, Penalty, Season

(twice, last in 1969) 13

Most First Downs Allowed, Penalty, Season

48 (1985)

NET YARDS

Fewest Yards Allowed, Season

3,375 (1968)

Most Yards Allowed, Season

6,155 (1985)

Fewest Yards Allowed, Game

(vs. Denver, 9/3/66)

Most Yards Allowed, Game

619 (@ New England, 10/18/09) 584 (@ Cincinnati, 12/17/89) 583 (vs. Detroit, OT, 9/23/12)

Fewest Total Plays Allowed, Season

(1982, nine games) (1970)840

610

Most Total Plays Allowed, Season

1,139 (2010)1.099 (2014)1,091 (1985)

Fewest Total Plays Allowed, Game

(vs. Denver, 9/3/66)

Most Total Plays Allowed, Game

92 (vs. Detroit, OT, 9/23/12) 91 (@ Philadelphia, 11/19/06)

91 (@ Denver, 12/8/13)

87 (@ Cleveland, 10/2/11)

86 (vs. Washington, 11/21/10)

85 (three times, last @ Cleveland,

11/30/86, OT)

RUSHING

Fewest Yards Allowed, Rushing, Season

1,027 (1960)

Most Yards Allowed, Rushing, Season

2,814 (1985)

Fewest Yards Allowed, Rushing, Game

(@ Boston, 11/25/60) -14 4 (vs. Buffalo, 11/23/97)

Most Yards Allowed, Rushing, Game

398 (@ Dallas Texans, 10/1/61) 302 (vs. Kansas City, 10/24/65)

Fewest Touchdowns Allowed, Rushing, Season

(1996 and 2017) 5

Most Touchdowns Allowed, Rushing, Season

Fewest Attempts Allowed, Rushing, Season

298 (1982, nine games)

356 (2016)

362 (1962)

Most Attempts Allowed, Rushing, Season

(1984)

Fewest Attempts Allowed, Rushing, Game

(vs. Denver, 12/11/16) 10 (@ Indianapolis, 12/30/07) (vs. Miami, 10/1/89) 11

Most Attempts Allowed, Rushing, Game

56 (@ Dallas Texans, 10/1/61)

PASSING

Fewest Net Yards Allowed, Passing, Season 1,671 (1968)

TEAM RECORDS: DEFENSE

36 (vs. Kansas Citv. 11/10/19) Lowest Average Allowed, Punt Returns, Most Net Yards Allowed, Passing, Season 36 (vs. Chicago, 11/8/20) Season 4.307 (2016)4.5 (2005)4,139 (2009)5.3 (1969)SACKS 4,084 (2001)Highest Average Allowed, Punt Returns, Most Sacks, Season Fewest Net Yards Allowed, Passing, Game Season (2000)55 (vs. Cincinnati, 10/31/71) -52 13.9 (2002)54 (1999)(vs. Chicago, 11/6/77) -16 13.6 (1961)52 (1993)51 (1979)Most Net Yards Allowed, Passing, Game Most Touchdowns Allowed, Punt Returns, (vs. Detroit. OT. 9/23/12) 442 Season Fewest Sacks, Season 433 (vs. Kansas City, 11/10/19) 21 (1966)426 (@ New England, 10/18/09) 2 (1962, 1965 and 2016) (@ Indianapolis, 12/5/04) 425 Most Sacks, Game 407 (@ Oakland, 12/22/63) KICKOFF RETURNS 9 vs. N.Y. Titans, 10/14/62 (vs. Buffalo, 10/11/64) 405 vs. Cincinnati, 10/31/71 9 8 at Arizona, 12/10/17 Fewest Opponent Kickoff Returns, Season Fewest Touchdowns Allowed, Passing, 8 at Indianapolis, 11/26/17 (2016)21 Season 8 at San Diego, 10/17/76 22 (2015)10 (1967, 2000)8 at Buffalo, 11/10/85 25 (2018)8 26 at Cincinnati, 9/12/82 (1982, nine games) Most Touchdowns Allowed, Passing, Season 30 (2011)(1966)31 (2014)INTERCEPTIONS 32 (1970, 1986, 2017) Fewest Attempts Allowed, Passing, Season 284 (1982, nine games) Most Interceptions, Season Most Opponent Kickoff Returns, Season 324 (1972)36 (1963)81 (2003)78 (1995, 1996)Most Attempts Allowed, Passing, Season Fewest Interceptions, Season 76 (1999, 2000)(1982, nine games)* 635 (2016)3 74 (2002)625 (2010)6 (1972)71 (1990, 1997, 2009) 605 (2017)604 (2009)Most Interceptions, Game Fewest Yards Allowed, Kickoff Returns, 598 (2019)(six times, last vs. Atlanta, 12/5/93) Season 591 (2011)462 (2016)Most Interceptions, Both Teams, Game (1982, nine games) 564 Fewest Attempts Allowed, Passing, Game (Oilers 5, Denver 8, @ Houston, 13 599 (2015)(@ Pittsburgh, 9/11/05) 12/2/62) 680 (2011)695 (1986)Most Attempts Allowed, Passing, Game Most Yards Returning Interceptions, Season (@ Cleveland, 10/2/11) 61 676 (1962)Most Yards Allowed, Kickoff Returns, Season (@ Denver, 12/8/13) 59 1,714 (2009)Most Yards Returning Interceptions, Game 57 (@ Pittsburgh, 12/19/93) 1.675 (1996)(@ N.Y. Jets, 10/15/67) 1,596 (1999)Fewest Completions Allowed, Season 1,587 (2000)(1968)Most TDs, Returning Interceptions, Season 158 (1997)1,528 (1967)Most Completions Allowed, Season Lowest Average Allowed, Kickoff Returns, 410 (2010)Most TDs, Returning Interceptions, Game Season (2009) (vs. San Diego, 12/19/71) 404 15.7 (1992)388 (2016)386 (2019)**PUNT RETURNS** Highest Average Allowed, Kickoff Returns, 374 (2012)Season 369 (2011)Fewest Opponent Punt Returns, Season (2018)27.8 369 (2017)20 (1961)27.6 (2014)349 (2007)23 (1990)27.2 (2015)347 (2014)26 1 (2012)Most Opponent Punt Returns, Season 25.0(2008)Fewest Completions Allowed, Game (1985, 2001) 64 (1979)24.9 (vs. Denver, 9/3/66) 60 (twice, last in 1976) Most Touchdowns Allowed, Kickoff Returns, Most Completions Allowed, Game Fewest Yards Allowed, Punt Returns, Season Season 43 (vs. Detroit, OT, 9/23/12) 144 (2005)2 (1966, 1999) (@ Cleveland, 10/2/11) 40 160 (2000)39 (@ Denver, 12/8/13) 186 (1990)**PUNTING** 38 (@ New England, 10/18/09) 37 (@ Indianapolis, 11/3/02) Most Yards Allowed, Punt Returns, Season 36 (vs. Cleveland, 9/22/02) Most Punts Forced, Season 748 (1979)

105

96

(2000)

(1976)

36

36

36

(vs. Indianapolis, 10/11/09)

(vs. Denver, 12/11/16)

(vs. New Orleans, 12/11/11)

668

(1976)

TEAM RECORDS: DEFENSE

Fewest Punts Forced, Season

38 (1982, 9 games) 56 (1964, 1989)

Most Punts Forced, Game

11 (five times, last vs. Pittsburgh, 11/6/94)

Fewest Punts Forced, Game

4 times (11/12/78 at New England; 11/5/95 at Cleveland; 12/5/04 at Indianapolis; 9/26/10 at N.Y. Giants) Lowest Punting Average Allowed (Gross), Season

37.1 (1960)

* Denotes League Record

ALL-TIME TWO-POINT CONVERSIONS

TITANS

| 1994 Oilers: 4-7 | | Run 0-0, Pass 4-7 | 12/14/03 vs. Buf | Robert Holcombe run Good |
|------------------|------------------------------------|-------------------|------------------|--|
| 9/4/94 vs. Ind | Bucky Richardson to Reggie Brow | | | |
| | Bucky Richardson to Haywood Je | | 2004 Titans: 1-2 | Pass 0-1, Run 1-1 |
| 10/13/94 vs. Cle | Billy Joe Tolliver to Haywood Jeff | | 9/26/04 vs. Jax | Steve McNair to Derrick Mason NG |
| 12/11/94 vs. Sea | Billy Joe Tolliver to Haywood Jeff | ries Good | 11/21/04 vs. Jax | Steve McNair run Good |
| | Billy Joe Tolliver to Todd McNair | NG | | |
| 12/18/94 vs. KC | Billy Joe Tolliver to Webster Slau | ghter NG | 2005 Titans: 0-1 | Pass 0-1, Run 0-0 |
| 12/24/94 vs. NYJ | Bucky Richardson to Haywood Je | effries Good | 10/30/05 vs. Oak | Steve McNair to Chris Brown NG |
| | • | | | |
| 1995 Oilers: 2-5 | | Run 2-3, Pass 0-2 | 2006 Titans: 3-3 | Run 2-2, Pass 1-1 |
| 10/8/95 vs. Min | Rodney Thomas run | Good | 9/10/06 vs. NYJ | Travis Henry run Good |
| 10/22/95 vs. Chi | Chris Chandler run | Good | | Kerry Collins pass to Drew Bennett Good |
| 11/12/95 vs. Cin | Will Furrer to Haywood Jeffires | NG | 10/1/06 vs. Dal | Vince Young run Good |
| 11/19/95 vs. KC | Rich Camarillo to Bruce Matthew | s NG | | · · |
| 12/24/95 vs. Buf | Rodney Thomas run | NG | 2007 Titans: 0-0 | No Attempts |
| | • | | None | · |
| 1996 Oilers: 0-0 | | No Attempts | | |
| None | | | 2008 Titans: 1-1 | Run 0-0, Pass 1-1 |
| | | | 10/27/08 vs. Ind | Kerry Collins pass to Ahmard Hall Good |
| 1997 Oilers: 2-4 | | Run 1-3, Pass 1-1 | | |
| 8/31/97 vs. Oak | Eddie George Run | Good | 2009 Titans: 1-2 | Run 1-1, Pass 0-1 |
| 9/28/97 vs. Pitt | Steve McNair to Frank Wycheck | Good | 10/4/09 at Jax | Kerry Collins pass to Nate Washington NG |
| 11/16/97 vs. Jax | Rodney Thomas run | NG | | Chris Johnson run Good |
| 12/14/97 vs. Bal | Steve McNair run | NG | | |
| | | | 2010 Titans: 1-2 | Run 0-0, Pass 1-2 |
| 1998 Oilers: 1-4 | | Pass 0-0, Run 1-4 | 9/19/10 vs. Pit | Kerry Collins pass to Kenny Britt Good |
| 9/27/98 vs. Jax | Eddie George run | NG | 10/31/10 at SD | Vince Young pass incomplete to Chris Johnson NG |
| 10/11/98 vs. Bal | Eddie George run | NG | | |
| 11/29/98 vs. Sea | Eddie George run | NG | 2011 Titans: 0-0 | No Attempts |
| 12/20/98 vs. GB | Eddie George run | Good | None | |
| 1000 Ti | | | 0040 Ti | B 00 B 44 |
| 1999 Titans: 1-3 | F.I.E. O | Pass 1-1, Run 0-2 | 2012 Titans: 1-1 | Run 0-0, Pass 1-1 |
| 10/3/99 vs. SF | Eddie George run | NG | 11/4/12 vs. Chi | Matt Hasselbeck pass to Kenny Britt Good |
| 11/28/99 vs. Cle | Frank Wycheck run | NG | 0040 Titarra 0.0 | N - A(((- |
| 12/5/99 vs. Bal | Steve McNair to Jackie Harris | Good | 2013 Titans: 0-0 | No Attempts |
| 2000 Titans: 0-0 | | No Attempts | None | |
| None | | NO Attempts | 2014 Titans: 0-1 | Run 0-1, Pass 0-0 |
| None | | | 10/26/14 vs.Hou | Leon Washington run NG |
| 2001 Titans: 3-4 | | Pass 3-4, Run 0-0 | 10/20/14 VS.110u | Leon washington run |
| 10/14/01 vs. TB | Steve McNair to Kevin Dyson | Good | 2015 Titans: 3-5 | Run 0-1, Pass 3-4 |
| 10/21/01 vs. Det | Steve McNair to Drew Bennett | Good | 9/27/15 vs. Ind | Jalston Fowler run NG |
| 12/16/01 vs. GB | Steve McNair to Kevin Dyson | NG | 11/8/15 at NO | Marcus Mariota pass to Delanie Walker Good |
| ,.,,,. | Steve McNair to Derrick Mason | Good | 11/29/15 vs. Oak | Marcus Mariota pass to Dorial Green-Beckham Good |
| | Clore mertan to Dermer masen | 0004 | | s Marcus Mariota pass to Dexter McCluster Good |
| 2002 Titans: 2-6 | | Pass 0-2. Run 2-4 | 12/27/15 vs. Hou | Zach Mettenberger pass to Anthony Fasano NG |
| 9/8/02 vs. Phi | Steve McNair run | NG | | , |
| | Eddie George run | Good | 2016 Titans: 0-5 | Run 0-0, Pass 0-5 |
| 9/29/02 vs. Oak | Steve McNair to Derrick Mason | NG | 9/11/16 vs. Min | Marcus Mariota pass to DeMarco Murray NG |
| | Steve McNair to Frank Wycheck | NG | 9/18/16 at Det | Marcus Mariota sacked NG |
| | Eddie George Run | NG | 10/23/16 vs. Ind | Aborted play, Brett Kern pass to Ryan Succop NG |
| 12/1/02 vs. NYG | Steve McNair run | Good | 11/13/16 vs. GB | Marcus Mariota pass to Rishard Matthews NG |
| | | | 12/18/16 at KC | Marcus Mariota pass incomplete NG |
| 2003 Titans: 3-4 | | Pass 1-2, Run 2-2 | | · · |
| 10/5/03 vs. NE | Steve McNair to Tyrone Calico | Good | 2017 Titans: 0-0 | Run 0-0, Pass 0-0 |
| 12/7/03 vs. Ind | Steve McNair Run | Good | None | |
| | Steve McNair to Derrick Mason | NG | | |
| | | | | |

ALL-TIME TWO-POINT CONVERSIONS

TITANS

| 2018 Titans: 0-1 | Run 0-0, | Pass 0-1 | 2020 Titans: 3-6 | Run 2-3, Pa | ass 1-3 |
|------------------|---------------------------------------|----------|------------------|--|---------|
| 10/21/18 at LAC | Marcus Mariota pass to Taywan Taylor | NG | 9/27/20 at Min | Ryan Tannehill pass to Jonnu Smith | NG |
| | | | 10/18/20 vs. Hou | Ryan Tannehill pass to Nick Westbrook-Ikhine | Good |
| 2019 Titans: 1-2 | Run 1-1, | Pass 0-1 | 11/1/20 at Cin | Brett Kern pass intercepted by Josh Bynes | NG |
| 11/3/19 at Car | Ryan Tannehill pass to Adam Humphries | NG | 11/22/20 at Bal | Ryan Tannehill run | Good |
| 11/10/19 vs. KC | Ryan Tannehill run | Good | 12/6/20 vs. Cle | Derrick Henry run | NG |
| | | | 12/6/20 at Cle | Ryan Tannehill run | Good |
| | | | | • | |

Titans Overall Two-Point Statistics: 33-69 (47.8%)

OPPONENTS

| | | OF | PON | ENTS | |
|------------------|------------------------------------|------------------|-------|---------------------------------|----------|
| 1994 Opponents: | 2-2 | Run 2-2, Pass | s 0-0 | 2006 Opponents: | 1-2 |
| 10/13/94 vs. Cle | Tom Tupa Run | G | Good | 10/22/06 at Was | Mark Br |
| 12/4/94 vs. Ari | Ronald Moore Run | C | Good | 10/29/06 vs. Hou | Sage R |
| 1995 Opponents: | 0-2 | Run 0-0, Pass | s 0-2 | 2007 Opponents: | 1-1 |
| 11/26/95 vs. Den | John Elway to Shannon Sharpe | | NG | 10/21/07 at Hou | Sage Ro |
| 12/17/95 vs. NYJ | Boomer Esiason to Fred Baxter | | NG | 2009 Opponents | |
| 1996 Opponents: | 1-3 | Run 1-1, Pass | | 2008 Opponents: 9/21/08 vs. Hou | Aborted |
| 9/15/96 vs. Bal | Vinny Testaverde pass | • | NG | | |
| 11/10/96 at NO | Michael Haynes run | G | Good | 2009 Opponents: | 1-1 |
| 10/13/96 at Atl | Bobby Hebert pass to Roell Prest | on | NG | 9/20/09 vs. Mia | Ricky W |
| 1997 Opponents: | 0-1 | Run 0-0, Pass | s 0-1 | 2010 Opponents: | 0-2 |
| 10/5/97 vs. Sea | Rick Tuten (kicking form.) bad sna | ap, inc. pass | NG | 10/31/10 at SD | Aborted |
| 4000 0 | 4.5 | D 0.0 D | | 11/14/10 at Mia | Ronnie |
| 1998 Opponents: | | Run 0-0, Pass | | | |
| 11/1/98 vs. Pit | Kordell Stewart to Charles Johnson | | | 2011 Opponents: | |
| | Mike Tomczak to Charles Johnson | | | 12/11/11 vs. NO | Pierre T |
| | Mike Tomczak to Will Blackwell | G | | 1/1/12 at Hou | Snap ov |
| 11/8/98 vs. TB | Trent Dilfer to Bert Emanuel | _ | NG | | |
| 12/26/98 vs. Min | Randall Cunningham to Randy M | oss G | | 2012 Opponents: | |
| | | | | 9/23/12 vs. Det | Matthey |
| 1999 Opponents: | | Run 0-1, Pass | s 4-5 | 12/30/12 vs. Jax | Chad H |
| 9/12/99 vs. Cin | Jeff Blake to Willie Jackson | G | Good | | |
| | Ki-Jana Carter run | | NG | 2013 Opponents: | |
| | Jeff Blake to Brian Milne | G | Good | 9/15/13 at Hou | Arian Fo |
| 9/19/99 vs. Cle | Tim Couch Pass incomplete | | NG | | |
| 10/17/99 vs. NO | B.J. Tolliver to Brett Bech | G | Good | 2014 Opponents: | 0-1 |
| 1/2/00 vs. Pit | Mike Tomczak to Hines Ward | C | Good | 12/14/14 vs. NYJ | Geno S |
| 2000 Opponents: | 0-0 | No Atter | npts_ | 2015 Opponents: | 0-1 |
| None | | | | 12/6/15 vs. Jax | Blake B |
| 2001 Opponents: | 1-2 | Run 1-1, Pass | s 0-1 | 2016 Opponents: | 1-3 |
| 10/7/01 vs. Bal | Elvis Grbac to Brandon Stokley | | NG | 10/16/16 vs. Cle | Cody Ke |
| 12/2/01 vs. Cle | Jamel White run | G | Good | 10/27/16 vs. Jax | Blake B |
| | | | | 11/13/16 vs. GB | James 9 |
| 2002 Opponents: | 3-4 | Run 0-0, Pass | s 3-4 | | |
| 11/3/02 vs. Ind | Peyton Manning to Marvin Harriso | on G | Good | 2017 Opponents: | 0-2 |
| 11/17/02 vs. Pit | Kordell Stewart to Dan Kreider | G | Good | 9/17/17 at Jax | Blake B |
| | Antwaan Randle El to Hines Ward | d G | Good | 9/24/17 vs. Sea | Russell |
| 12/1/02 vs. NYG | Kerry Collins to Jeremy Shockey | | NG | 2018 Opponents: | 0.0 |
| 2003 Opponents: | 0-1 | Run 0-0, Pass | | None | 0-0 |
| 12/14/03 vs. Buf | Drew Bledsoe to Bernard Shaw | ituii 0-0, i ass | NG | None | |
| | | | | 2019 Opponents: | 2-4 |
| 2004 Opponents: | 1-2 | Run 0-0, Pass | | 10/27/19 vs. TB | Jameis |
| 9/26/04 vs. Jax | Byron Leftwich to Reggie Williams | | | 10/27/19 vs. TB | Jameis |
| 1/2/05 vs. Det | Joey Harrington to Roy Williams | | | 11/24/19 vs. Jax | Nick Fo |
| | , , | D 0 0 D: | | 11/24/19 vs. Jax | Nick Fo |
| 2005 Opponents: | | Run 0-0, Pass | | 0000 0 | 4.0 |
| 10/11/05 vs. Hou | David Carr to Corey Bradford | | | 2020 Opponents: | |
| 11/27/05 vs. SF | Ken Dorsey to Terry Jackson | (- | | 9/27/20 at Min | Kirk Cou |
| | | | | 10/13/20 vs. Buf | Josh All |
| | | | | | |

| 2006 Opponents: | 1-2 | Run 0-0, Pass 1-2 |
|--|--|---|
| 10/22/06 at Was | Mark Brunell to Santana Moss | Good |
| 10/29/06 vs. Hou | Sage Rosenfels to Andre Johnson | n NG |
| | | |
| | 1-1 | Run 0-0, Pass 1-1 |
| 10/21/07 at Hou | Sage Rosenfels to Andre Davis | Good |
| 2008 Opponents: | 0-1 | Run 0-1, Pass 0-0 |
| 9/21/08 vs. Hou | Aborted kick, Matt Turk run | NG |
| 3/21/00 13.1104 | Abortod Riok, Wate Falk Fall | 110 |
| 2009 Opponents: | 1-1 | Run 1-1, Pass 0-0 |
| 9/20/09 vs. Mia | Ricky Williams run | Good |
| | • | |
| 2010 Opponents: | | Run 0-2, Pass 0-0 |
| 10/31/10 at SD | Aborted kick, Kris Brown run | NG |
| 11/14/10 at Mia | Ronnie Brown run | NG |
| 2044 Ownerst | 0.2 | Dum 0 2 Dana 0 2 |
| 2011 Opponents: 12/11/11 vs. NO | Pierre Thomas run | Run 0-2, Pass 0-0 NG |
| 1/1/12 at Hou | Snap over Jake Delhomme's head | |
| 1/1/12 at 110u | Shap over Jake Demonthe's fleat | a, rec. by ren. TNO |
| 2012 Opponents: | 1-2 | Run 0-0, Pass 1-2 |
| 9/23/12 vs. Det | Matthew Stafford pass to Nate Bu | |
| 12/30/12 vs. Jax | Chad Henne pass incomplete | NG |
| | | |
| 2013 Opponents: | | Run 1-1, Pass 0-0 |
| 9/15/13 at Hou | Arian Foster run | Good |
| | | |
| 2014 Oppopente | 0-1 | Pun 0-0 Page 0-0 |
| 2014 Opponents: | | Run 0-0, Pass 0-0 |
| 2014 Opponents: 12/14/14 vs. NYJ | | Run 0-0, Pass 0-0 NG |
| | Geno Smith pass incomplete | |
| 12/14/14 vs. NYJ | Geno Smith pass incomplete | NG |
| 12/14/14 vs. NYJ 2015 Opponents: | Geno Smith pass incomplete 0-1 | NG Run 0-0, Pass 0-1 NG |
| 12/14/14 vs. NYJ 2015 Opponents: 12/6/15 vs. Jax 2016 Opponents: | Geno Smith pass incomplete 0-1 Blake Bortles pass incomplete 1-3 | NG Run 0-0, Pass 0-1 NG Run 1-2, Pass 0-1 |
| 12/14/14 vs. NYJ 2015 Opponents: 12/6/15 vs. Jax 2016 Opponents: 10/16/16 vs. Cle | Geno Smith pass incomplete 0-1 Blake Bortles pass incomplete 1-3 Cody Kessler pass incomplete | NG Run 0-0, Pass 0-1 NG Run 1-2, Pass 0-1 NG |
| 12/14/14 vs. NYJ 2015 Opponents: 12/6/15 vs. Jax 2016 Opponents: 10/16/16 vs. Cle 10/27/16 vs. Jax | Geno Smith pass incomplete 0-1 Blake Bortles pass incomplete 1-3 Cody Kessler pass incomplete Blake Bortles run | NG Run 0-0, Pass 0-1 NG Run 1-2, Pass 0-1 NG Good |
| 12/14/14 vs. NYJ 2015 Opponents: 12/6/15 vs. Jax 2016 Opponents: 10/16/16 vs. Cle | Geno Smith pass incomplete 0-1 Blake Bortles pass incomplete 1-3 Cody Kessler pass incomplete | NG Run 0-0, Pass 0-1 NG Run 1-2, Pass 0-1 NG |
| 12/14/14 vs. NYJ 2015 Opponents: 12/6/15 vs. Jax 2016 Opponents: 10/16/16 vs. Cle 10/27/16 vs. Jax 11/13/16 vs. GB | Geno Smith pass incomplete 0-1 Blake Bortles pass incomplete 1-3 Cody Kessler pass incomplete Blake Bortles run James Starks run | NG Run 0-0, Pass 0-1 NG Run 1-2, Pass 0-1 NG Good NG |
| 12/14/14 vs. NYJ 2015 Opponents: 12/6/15 vs. Jax 2016 Opponents: 10/16/16 vs. Cle 10/27/16 vs. Jax | Geno Smith pass incomplete 0-1 Blake Bortles pass incomplete 1-3 Cody Kessler pass incomplete Blake Bortles run James Starks run | NG Run 0-0, Pass 0-1 NG Run 1-2, Pass 0-1 NG Good |
| 12/14/14 vs. NYJ 2015 Opponents: 12/6/15 vs. Jax 2016 Opponents: 10/16/16 vs. Cle 10/27/16 vs. Jax 11/13/16 vs. GB 2017 Opponents: | Geno Smith pass incomplete 0-1 Blake Bortles pass incomplete 1-3 Cody Kessler pass incomplete Blake Bortles run James Starks run 0-2 Blake Bortles pass incomplete | NG Run 0-0, Pass 0-1 NG Run 1-2, Pass 0-1 NG Good NG Run 0-0, Pass 0-2 |
| 12/14/14 vs. NYJ 2015 Opponents: 12/6/15 vs. Jax 2016 Opponents: 10/16/16 vs. Cle 10/27/16 vs. Jax 11/13/16 vs. GB 2017 Opponents: 9/17/17 at Jax | Geno Smith pass incomplete 0-1 Blake Bortles pass incomplete 1-3 Cody Kessler pass incomplete Blake Bortles run James Starks run 0-2 Blake Bortles pass incomplete | NG Run 0-0, Pass 0-1 NG Run 1-2, Pass 0-1 NG Good NG Run 0-0, Pass 0-2 NG |
| 12/14/14 vs. NYJ 2015 Opponents: 12/6/15 vs. Jax 2016 Opponents: 10/16/16 vs. Cle 10/27/16 vs. Jax 11/13/16 vs. GB 2017 Opponents: 9/17/17 at Jax 9/24/17 vs. Sea 2018 Opponents: | Geno Smith pass incomplete 0-1 Blake Bortles pass incomplete 1-3 Cody Kessler pass incomplete Blake Bortles run James Starks run 0-2 Blake Bortles pass incomplete Russell Wilson pass incomplete | NG Run 0-0, Pass 0-1 NG Run 1-2, Pass 0-1 NG Good NG Run 0-0, Pass 0-2 NG |
| 12/14/14 vs. NYJ 2015 Opponents: 12/6/15 vs. Jax 2016 Opponents: 10/16/16 vs. Cle 10/27/16 vs. Jax 11/13/16 vs. GB 2017 Opponents: 9/17/17 at Jax 9/24/17 vs. Sea | Geno Smith pass incomplete 0-1 Blake Bortles pass incomplete 1-3 Cody Kessler pass incomplete Blake Bortles run James Starks run 0-2 Blake Bortles pass incomplete Russell Wilson pass incomplete | NG Run 0-0, Pass 0-1 NG Run 1-2, Pass 0-1 NG Good NG Run 0-0, Pass 0-2 NG NG |
| 12/14/14 vs. NYJ 2015 Opponents: 12/6/15 vs. Jax 2016 Opponents: 10/16/16 vs. Cle 10/27/16 vs. Jax 11/13/16 vs. GB 2017 Opponents: 9/17/17 at Jax 9/24/17 vs. Sea 2018 Opponents: None | Geno Smith pass incomplete 0-1 Blake Bortles pass incomplete 1-3 Cody Kessler pass incomplete Blake Bortles run James Starks run 0-2 Blake Bortles pass incomplete Russell Wilson pass incomplete 0-0 | NG Run 0-0, Pass 0-1 NG Run 1-2, Pass 0-1 NG Good NG Run 0-0, Pass 0-2 NG NG NG |
| 12/14/14 vs. NYJ 2015 Opponents: 12/6/15 vs. Jax 2016 Opponents: 10/16/16 vs. Cle 10/27/16 vs. Jax 11/13/16 vs. GB 2017 Opponents: 9/17/17 at Jax 9/24/17 vs. Sea 2018 Opponents: None | Geno Smith pass incomplete 0-1 Blake Bortles pass incomplete 1-3 Cody Kessler pass incomplete Blake Bortles run James Starks run 0-2 Blake Bortles pass incomplete Russell Wilson pass incomplete 0-0 | NG Run 0-0, Pass 0-1 NG Run 1-2, Pass 0-1 NG Good NG Run 0-0, Pass 0-2 NG NG NO Attempts Run 0-0, Pass 2-4 |
| 12/14/14 vs. NYJ 2015 Opponents: 12/6/15 vs. Jax 2016 Opponents: 10/16/16 vs. Cle 10/27/16 vs. Jax 11/13/16 vs. GB 2017 Opponents: 9/17/17 at Jax 9/24/17 vs. Sea 2018 Opponents: None 2019 Opponents: 10/27/19 vs. TB | Geno Smith pass incomplete 0-1 Blake Bortles pass incomplete 1-3 Cody Kessler pass incomplete Blake Bortles run James Starks run 0-2 Blake Bortles pass incomplete Russell Wilson pass incomplete 0-0 2-4 Jameis Winston pass incomplete | NG Run 0-0, Pass 0-1 NG Run 1-2, Pass 0-1 NG Good NG Run 0-0, Pass 0-2 NG NG NO Attempts Run 0-0, Pass 2-4 NG |
| 12/14/14 vs. NYJ 2015 Opponents: 12/6/15 vs. Jax 2016 Opponents: 10/16/16 vs. Cle 10/27/16 vs. Jax 11/13/16 vs. GB 2017 Opponents: 9/17/17 at Jax 9/24/17 vs. Sea 2018 Opponents: None 2019 Opponents: 10/27/19 vs. TB 10/27/19 vs. TB | Geno Smith pass incomplete 0-1 Blake Bortles pass incomplete 1-3 Cody Kessler pass incomplete Blake Bortles run James Starks run 0-2 Blake Bortles pass incomplete Russell Wilson pass incomplete 0-0 2-4 Jameis Winston pass incomplete Jameis Winston pass to Chris Go | Run 0-0, Pass 0-1 NG Run 1-2, Pass 0-1 NG Good NG Run 0-0, Pass 0-2 NG NG NO Attempts Run 0-0, Pass 2-4 NG Odwin Good |
| 12/14/14 vs. NYJ 2015 Opponents: 12/6/15 vs. Jax 2016 Opponents: 10/16/16 vs. Cle 10/27/16 vs. Jax 11/13/16 vs. GB 2017 Opponents: 9/17/17 at Jax 9/24/17 vs. Sea 2018 Opponents: None 2019 Opponents: 10/27/19 vs. TB | Geno Smith pass incomplete 0-1 Blake Bortles pass incomplete 1-3 Cody Kessler pass incomplete Blake Bortles run James Starks run 0-2 Blake Bortles pass incomplete Russell Wilson pass incomplete 0-0 2-4 Jameis Winston pass incomplete Jameis Winston pass to Chris Go Nick Foles pass to DJ Chark | NG Run 0-0, Pass 0-1 NG Run 1-2, Pass 0-1 NG Good NG Run 0-0, Pass 0-2 NG NG NO Attempts Run 0-0, Pass 2-4 NG |
| 12/14/14 vs. NYJ 2015 Opponents: 12/6/15 vs. Jax 2016 Opponents: 10/16/16 vs. Cle 10/27/16 vs. Jax 11/13/16 vs. GB 2017 Opponents: 9/17/17 at Jax 9/24/17 vs. Sea 2018 Opponents: None 2019 Opponents: 10/27/19 vs. TB 10/27/19 vs. TB 11/24/19 vs. Jax | Geno Smith pass incomplete 0-1 Blake Bortles pass incomplete 1-3 Cody Kessler pass incomplete Blake Bortles run James Starks run 0-2 Blake Bortles pass incomplete Russell Wilson pass incomplete 0-0 2-4 Jameis Winston pass incomplete Jameis Winston pass to Chris Go | Run 0-0, Pass 0-1 NG Run 1-2, Pass 0-1 NG Good NG Run 0-0, Pass 0-2 NG NG NO Attempts Run 0-0, Pass 2-4 NG dwin Good Good |
| 12/14/14 vs. NYJ 2015 Opponents: 12/6/15 vs. Jax 2016 Opponents: 10/16/16 vs. Cle 10/27/16 vs. Jax 11/13/16 vs. GB 2017 Opponents: 9/17/17 at Jax 9/24/17 vs. Sea 2018 Opponents: None 2019 Opponents: 10/27/19 vs. TB 10/27/19 vs. TB 11/24/19 vs. Jax | O-1 Blake Bortles pass incomplete 1-3 Cody Kessler pass incomplete Blake Bortles run James Starks run 0-2 Blake Bortles pass incomplete Russell Wilson pass incomplete O-0 2-4 Jameis Winston pass incomplete Jameis Winston pass to Chris Gor Nick Foles pass incomplete | Run 0-0, Pass 0-1 NG Run 1-2, Pass 0-1 NG Good NG Run 0-0, Pass 0-2 NG NG NO Attempts Run 0-0, Pass 2-4 NG dwin Good Good |
| 12/14/14 vs. NYJ 2015 Opponents: 12/6/15 vs. Jax 2016 Opponents: 10/16/16 vs. Cle 10/27/16 vs. Jax 11/13/16 vs. GB 2017 Opponents: 9/17/17 at Jax 9/24/17 vs. Sea 2018 Opponents: None 2019 Opponents: 10/27/19 vs. TB 10/27/19 vs. TB 11/24/19 vs. Jax 11/24/19 vs. Jax | O-1 Blake Bortles pass incomplete 1-3 Cody Kessler pass incomplete Blake Bortles run James Starks run 0-2 Blake Bortles pass incomplete Russell Wilson pass incomplete O-0 2-4 Jameis Winston pass incomplete Jameis Winston pass to Chris Gor Nick Foles pass incomplete | Run 0-0, Pass 0-1 NG Run 1-2, Pass 0-1 NG Good NG Run 0-0, Pass 0-2 NG NG NO Attempts Run 0-0, Pass 2-4 NG dwin Good NG Run 0-0, Pass 2-4 NG MG Run 0-1, Pass 1-5 |

ALL-TIME TWO-POINT CONVERSIONS

OPPONENTS

10/18/20 vs. HouDeshaun Watson pass to Randall CobbNG11/22/20 at BalLamar Jackson pass to J.K. DobbinsGood11/29/20 at IndJacoby Brissett runNG11/29/20 at IndPhilip Rivers pass to Zach PascalNG

Opponents Overall Statistics: 27-59 (45.8%)

ALL-TIME SHUTOUTS

| ALL-T | IME D | EFENSIVI | E SHUTOUTS |
|-------|-------|----------|------------|
|-------|-------|----------|------------|

| Opponent | Score |
|----------------|---|
| Oakland | 55-0 |
| Oakland | 31-0 |
| New York | 24-0 |
| at Boston | 16-0 |
| at New England | 7-0 |
| Tampa Bay | 20-0 |
| NY Jets | 20-0 |
| Chicago | 47-0 |
| Pittsburgh | 6-0 |
| Pittsburgh | 27-0 |
| San Diego | 27-0 |
| Kansas City | 30-0 |
| NY Jets | 24-0 |
| at Cleveland | 24-0 |
| Dallas | 31-0 |
| at NY Giants | 17-0 |
| | Oakland Oakland New York at Boston at New England Tampa Bay NY Jets Chicago Pittsburgh Pittsburgh San Diego Kansas City NY Jets at Cleveland Dallas |

| ALL-TIME OPPONENT SHUTOUTS | | | | |
|----------------------------|-----------------|-------|--|--|
| Date | Opponent | Score | | |
| 12/4/60 | at Dallas | 0-24 | | |
| 12/1/63 | at San Diego | 0-27 | | |
| 10/12/69 | at Kansas City | 0-24 | | |
| 11/2/69 | at Boston | 0-24 | | |
| 11/1/70 | at St. Louis | 0-44 | | |
| 9/19/71 | at Cleveland | 0-31 | | |
| 10/9/72 | Oakland | 0-34 | | |
| 11/5/72 | at Cleveland | 0-20 | | |
| 11/25/73 | New England | 0-32 | | |
| 11/24/74 | Dallas | 0-10 | | |
| 12/11/76 | Pittsburgh | 0-21 | | |
| 9/22/85 | at Pittsburgh | 0-20 | | |
| 11/10/85 | at Buffalo | 0-20 | | |
| 12/7/86 | at San Diego | 0-27 | | |
| 11/26/89 | at Kansas City | 0-34 | | |
| 11/7/99 | at Miami | 0-17 | | |
| 12/28/08 | at Indianapolis | 0-23 | | |
| 10/18/09 | at New England | 0-59 | | |
| 11/28/10 | at Houston | 0-20 | | |
| 10/14/18 | Baltimore | 0-21 | | |
| 10/13/19 | at Denver | 0-16 | | |

GAME-WINNING FIELD GOALS

The franchise has totaled 49 game-winning field goals since 1960, including three playoff game winners. **Rob Bironas** leads the franchise with 11 game-winning field goals, followed by the 10 by former Oiler/Titan **AI Del Greco** (1991-00). Bironas' 60-yard field goal vs. Indianapolis (12/3/06) ranks as the longest game-winning field goal in franchise history. A game-winning field goal is defined as one that was the final score of the game and gave the kicker's team the lead at any time in the fourth quarter or overtime.

| Date | Орр. | Kicker | Length | Final Score | Date | Орр. | Kicker | Length | Final Score |
|----------|-----------------|-----------|--------|-------------|-------------|-----------------|------------|--------|-------------|
| 10/24/65 | Kansas City | Spikes | 15 | 38-36 | 10/21/01 | at Detroit | Nedney | 46 | 27-24 |
| 10/31/65 | at Buffalo | Blanda | 8 | 19-17 | 12/22/01 | at Oakland | Nedney | 21 | 13-10 |
| 10/26/69 | Denver | Gerela | 22 | 24-21 | 12/01/02 | at N.Y. Giants | Nedney | 38 | 32-29* |
| 12/1/74 | at Pittsburgh | Butler | 34 | 13-10 | 1/11/03 | Pittsburgh | Nedney | 26 | 34-31* |
| 9/17/78 | San Francisco | Fritsch | 19 | 20-19 | 1/3/04 | at Baltimore | Anderson | 46 | 20-17 |
| 10/1/78 | at Cleveland | Fritsch | 19 | 16-13 | 12/11/05 | Houston | Bironas | 21 | 13-10 |
| 9/23/79 | at Cincinnati | Fritsch | 29 | 30-27* | 10/15/06 | at Washington | Bironas | 30 | 25-22 |
| 10/28/79 | N.Y. Jets | Fritsch | 35 | 27-24* | 11/26/06 | N.Y. Giants | Bironas | 49 | 24-21 |
| 9/28/80 | at Cincinnati | Fritsch | 29 | 13-10 | 12/3/06 | Indianapolis | Bironas | 60 | 20-17 |
| 12/2/84 | Pittsburgh | Cooper | 30 | 23-20* | 12/24/06 | at Buffalo | Bironas | 30 | 30-29 |
| 11/3/85 | Kansas City | Zendejas | 38 | 23-20 | 10/21/07 | at Houston | Bironas | 29 | 38-36 |
| 11/24/85 | San Diego | Zendejas | 51 | 37-35 | 11/2/08 | Green Bay | Bironas | 41 | 19-16* |
| 1/3/88 | Seattle | Zendejas | 42 | 23-20* | 11/23/09 | at Houston | Bironas | 53 | 20-17 |
| 9/4/88 | at Indianapolis | Zendejas | 35 | 17-14* | 12/20/09 | Miami | Bironas | 46 | 27-24* |
| 11/13/89 | Cincinnati | Zendejas | 28 | 26-24 | 9/23/12 | Detroit | Bironas | 26 | 44-41* |
| 11/10/91 | Dallas | Del Greco | 23 | 26-23* | 10/11/12 | Pittsburgh | Bironas | 40 | 26-23 |
| 9/20/92 | Kansas City | Del Greco | 39 | 23-20* | 1218/16 | at Kansas City | Succop | 53 | 19-17 |
| 12/12/93 | Cleveland | Del Greco | 25 | 19-17 | 10/22/17 | at Cleveland | Succop | 47 | 12-9* |
| 10/6/96 | at Cincinnati | Del Greco | 49 | 30-27* | 9/16/18 | Houston | Succop | 31 | 20-17 |
| 8/31/97 | Oakland | Del Greco | 33 | 24-21* | 9/23/18 | at Jacksonville | Succop | 28 | 9-6 |
| 12/13/98 | at Jacksonville | Del Greco | 41 | 16-13 | 9/14/20 | at Denver | Gostkowski | 25 | 16-14 |
| 9/12/99 | Cincinnati | Del Greco | 33 | 36-35 | 9/20/20 | Jacksonville | Gostkowski | 49 | 33-30 |
| 9/10/00 | Kansas City | Del Greco | 36 | 17-14* | 9/27/20 | at Minnesota | Gostkowski | 55 | 31-30 |
| 11/5/00 | Pittsburgh | Del Greco | 29 | 9-7 | | | | | |
| 12/3/00 | at Philadelphia | Del Greco | 50 | 15-13 | *Overtime | games | | | |
| 10/14/01 | Tampa Bay | Nedney | 49 | 31-28* | Playoff gan | | | | |

ALL-TIME RETURN TOUCHDOWNS

INTERCEPTION RETURN TOUCHDOWNS

| Yards | Player | Date | Орр | Result |
|----------|--------------------------------------|--------------------------|----------------|----------------------|
| 99 | Cortland Finnegan | 9/21/2008 | Hou | W, 31-12 |
| 98 | Darryll Lewis | 10/22/1995 | @ Chi | L, 32-35 |
| 97 | Jordan Babineaux | 10/2/2011 | @ Cle | W, 31-13 |
| 95 | Willie Alexander | 9/25/1977 | @ GB | W, 16-10 |
| 95 | Pete Jaquess | 9/19/1964 | Oak | W, 42-28 |
| 90 | Mark Johnston | 10/27/1963 | KC | W, 28-7 |
| 87 83 | Perry Phenix Michael Griffin | 11/12/2000 12/21/2008 | Bal Pit | L, 23-24 |
| 83 | Adam Jones | 12/21/2006 | Jax | W, 31-14 W, 24-17 |
| 81 | Samari Rolle | 10/30/2000 | @ Was | W, 27-21 |
| 79 | Zach Brown | 12/30/2012 | Jax | W, 38-20 |
| 76 | Vincent Fuller | 10/7/2007 | Atl | W, 20-13 |
| 75 | Vernon Perry | 1/6/1980 | @ Pit * | L, 13-27 |
| 73 | Eugene Seale | 10/4/1987 | @ Den | W, 40-10 |
| 66 | Ken Houston | 9/14/1968 | @ Mia | W, 24-10 |
| 62 | Blaine Bishop | 11/5/1995 | @ Cle | W, 37-10 |
| 62 | Miller Farr | 11/26/1967 | NE | W, 27-6 |
| 61 61 | Chris Hope Vincent Fuller | 12/17/2006 9/24/2007 | Jax @ NO | W, 24-17 W, 31-14 |
| 60 | Rocky Boiman | 9/28/2007 | @ Pit | W, 31-14 W, 30-13 |
| 58 | Bubba McDowell | 1/3/1993 | @ Buf * | L, 38-41 |
| 56 | Malcolm Butler | 12/22/2018 | Was | W, 25-16 |
| 52 | Lamar Lathon | 9/8/1991 | @ Cin | W, 30-7 |
| 52 | Miller Farr | 12/7/1968 | Buf | W, 35-6 |
| 52 | Reynaldo Hill | 10/30/2005 | Oak | L, 25-34 |
| 51 | Andre Dyson | 10/12/2003 | Hou | W, 38-17 |
| 51 | Ken Houston | 10/5/1969 | Buf | W, 28-14 |
| 51 | Miller Farr | 10/15/1967 | @ NYJ | T, 28-28 |
| 51 49 | Zeke Moore Eddie Robinson | 10/20/1969 11/12/1995 | @ NYJ Cin | L, 17-26 L, 25-32 |
| 49 | Colin McCarthy | 11/11/2012 | @ Mia | W, 37-3 |
| 48 | Ken Houston | 10/31/1971 | Cin | W, 10-6 |
| 47 | Darryll Lewis | 9/19/1993 | @ SD | L, 17-18 |
| 47 | Darryll Lewis | 11/2/1997 | Jax | L, 24-30 |
| 45 | Benny Nelson | 9/19/1964 | Oak | W, 42-28 |
| 45 | Vincent Fuller | 12/13/2009 | STL | W, 47-7 |
| 44 | Steve Brown | 9/4/1988 | @ Ind | W, 17-14 |
| 43 | Ken Houston | 10/15/1967 | @ NYJ | T, 28-28 |
| 42 41 | Donald Mitchell Cortland Finnegan | 10/17/1999 10/24/2010 | @ NO Phi | W, 24-21 W, 37-19 |
| 40 | Will Witherspoon | 12/9/2012 | @ Ind | L, 23-27 |
| 40 | Larry Carwell | 11/17/1968 | Den | W, 38-17 |
| 40 | Miller Farr | 12/7/1968 | Buf | W, 35-6 |
| 39 | Denard Walker | 10/26/1997 | @ Ari | W, 41-14 |
| 39 | Cortland Finnegan | 11/8/2009 | @ SF | W, 34-27 |
| 39 | Miller Farr | 10/1/1967 | Den | W, 10-6 |
| 38 | Malcolm Butler | 9/8/2019 | @ Cle | W, 43-13 |
| 38 37 | Bo Orlando Lamont Thompson | 12/19/1993 9/11/2004 | @ Pit @ Mia | W, 26-17 W, 17-7 |
| 36 | Cris Dishman | 12/4/1994 | Ari | L, 12-30 |
| 36 | Darryll Lewis | 9/29/1996 | @ Pit | L, 16-30 |
| 36 | Domingo Bryant | 12/18/1988 | @ Cle | L, 23-28 |
| 35 | Ken Houston | 12/19/1971 | SD | W, 49-33 |
| 34 | J.C. Wilson | 9/30/1979 | Cle | W, 31-10 |
| 33 | Darryll Lewis | 10/20/1991 | @ Mia | W, 17-13 |
| 32 | Peter Sirmon | 12/22/2002 | @ Jax | W, 28-10 |
| 31 | Roderick Hood | 11/15/2009 | Buf | W, 41-17 |
| 31 30 | Gene Babb Zach Brown | 11/11/1962 12/30/2012 | @ Oak | W, 28-20 W, 38-20 |
| 30 | Richard Johnson | 10/14/1990 | Jax Cin | w, 36-20 W, 48-17 |
| 30 | Ken Houston | 12/23/1967 | @ Mia | W, 40-17 W, 41-10 |
| 29 | Ken Houston | 12/19/1971 | SD | W, 49-33 |
| 28 | Don Floyd | 12/2/1962 | Den | W, 34-17 |
| 27 | Lonnie Marts | 11/1/1998 | @ Pit | W, 41-31 |
| 26 | Coty Sensabaugh | 9/13/2015 | @ TB | W, 42-14 |
| 26 | Vincent Fuller | 11/15/2009 | Buf | W, 41-17 |
| 26 25 | Bubba McDowell | 12/7/1992 | Chi | W, 24-7 |
| 25 24 | Bob Atkins Randall Godfrey | 12/19/1971 10/22/2000 | SD @ Bal | W, 49-33 W, 14-6 |
| 44 | Manuali Guulley | 1012212000 | w Dai | VV, 1-4-U |

| Yards | Player | Date | Орр | Result |
|-------|------------------|------------|-------|----------|
| 24 | Rich Coady | 12/16/2002 | NE | W, 24-7 |
| 23 | Jim Norton | 10/22/1967 | @ KC | W, 24-19 |
| 23 | Marqueston Huff | 12/7/2014 | NYG | L, 7-36 |
| 23 | Alterraun Verner | 9/15/2013 | @ Hou | L, 24-30 |
| 22 | Ken Houston | 12/15/1968 | NE | W, 45-17 |
| 22 | Zeke Moore | 11/3/1974 | @ NYJ | W, 27-22 |
| 22 | Steve Jackson | 10/17/1993 | @ NE | W, 28-14 |
| 22 | Jayon Brown | 12/30/2018 | Ind | L, 17-33 |
| 21 | Brad Kassell | 9/18/2005 | Bal | W, 25-10 |
| 20 | Chuck Cecil | 10/8/1995 | @ Min | L, 17-23 |
| 17 | Ken Houston | 12/12/1971 | @ Buf | W, 20-14 |
| 17 | Johnny Baker | 9/27/1964 | @ Den | W, 38-17 |
| 16 | Andre Dyson | 9/22/2002 | Cle | L, 28-31 |
| 15 | Fred Glick | 9/14/1963 | Den | W, 20-14 |
| 15 | Dave Ball | 11/27/2008 | @ Det | W, 47-10 |
| 11 | Andre Dyson | 11/9/2003 | Mia | W, 31-7 |
| 9 | Logan Ryan | 1/4/20 | @ NE* | W, 20-14 |
| 8 | Keith Bulluck | 12/25/2000 | Dal | W, 31-0 |
| 1 | Joe Bowden | 11/8/1998 | @ TB | W, 31-22 |
| | | | | |

^{*} Postseason

FUMBLE RETURN TOUCHDOWNS

| Yards | Player | Date | Орр | Result |
|-------|-------------------|------------|-------|----------|
| 96 | C.L. Whittington | 10/3/1976 | @ NO | W, 31-26 |
| 93 | Robert Lyles | 10/19/1986 | @ Cin | L, 28-31 |
| 92 | Cortland Finnegan | 12/17/2006 | Jax | W, 24-17 |
| 83 | Denard Walker | 1/2/2000 | @ Pit | W, 47-36 |
| 80 | Marcus Robertson | 9/5/1993 | @ NO | L, 21-33 |
| 77 | Jason McCourty | 10/13/2013 | @ Sea | L, 13-20 |
| 72 | Alterraun Verner | 9/23/2012 | Det | W, 44-41 |
| 72 | Terry Kinard | 12/9/1990 | Cle | W, 58-14 |
| 70 | Al Smith | 12/8/1991 | Pit | W, 31-6 |
| 68 | Ken Houston | 9/26/1971 | KC | L, 16-20 |
| 66 | Zeke Moore | 11/13/1977 | @ Oak | L, 29-34 |
| 63 | Desmond King II | 11/8/2020 | Chi | W, 24-17 |
| 62 | Jason McCourty | 11/30/2014 | @ Hou | L, 21-45 |
| 61 | Keith Bulluck | 11/3/2002 | @ Ind | W, 23-15 |
| 61 | Samari Rolle | 12/21/2003 | @ Hou | W, 27-24 |
| 58 | Cris Dishman | 9/12/1993 | KC | W, 30-0 |
| 55 | Robert Lyles | 12/6/1987 | SD | W, 33-18 |
| 53 | Rashaan Evans | 11/10/2019 | KC | W, 35-32 |
| 48 | Willie Germany | 9/21/1975 | @ NE | W, 7-0 |
| 46 | Jayon Brown | 12/8/2019 | @ Oak | W, 42-21 |
| 43 | John Corker | 12/14/1980 | @ GB | W, 22-3 |
| 42 | Marcus Robertson | 11/27/1997 | @ Dal | W, 27-14 |
| 41 | Johnny Peacock | 12/20/1970 | @ Dal | L, 10-52 |
| 40 | Tony Brown | 10/29/2006 | Hou | W, 28-22 |
| 39 | Keith Bulluck | 1/2/2005 | Det | W, 24-19 |
| 38 | Curley Culp | 9/28/1975 | SD | W, 33-17 |
| 38 | Elvin Bethea | 10/27/1974 | @ Cin | W, 34-21 |
| 38 | Tom Domres | 11/16/1969 | @ Den | T, 20-20 |
| 34 | Gregg Bingham | 11/6/1977 | Chi | W, 47-0 |
| 32 | Keith Bulluck | 10/19/2003 | @ Car | W, 37-17 |
| 30 | Henry Ford | 12/25/2000 | Dal | W, 31-0 |
| 27 | Marcus Robertson | 11/23/1997 | Buf | W, 31-14 |
| 27 | Antwan Odom | 11/20/2005 | Jax | L, 28-31 |
| 27 | Johnny Peacock | 12/6/1969 | NYJ | L, 26-34 |
| 25 | Antwan Odom | 9/25/2005 | @ STL | L, 27-31 |
| 25 | Keith Bostic | 11/25/1984 | @ Cle | L, 10-27 |
| 20 | Jesse Baker | 10/14/1979 | @ Bal | W, 28-16 |
| 19 | Garland Boyette | 11/28/1971 | Cle | L, 24-37 |
| 19 | Cris Dishman | 10/6/1991 | Den | W, 42-14 |
| 19 | Mike Dumas | 9/1/1991 | Oak | W, 47-17 |
| 16 | Keith Bulluck | 11/19/2006 | @ Phi | W, 31-13 |
| 15 | Johnny Meads | 9/6/1992 | Pit | L, 24-29 |
| 14 | Jevon Kearse | 1/2/2000 | @ Pit | W, 47-36 |
| 14 | Bobby Myers | 9/9/2001 | Mia | L, 23-31 |
| 12 | Doug Cline | 11/12/1961 | NE | W, 27-15 |
| 12 | Joe Bowden | 10/18/1998 | Cin | W, 44-14 |

ALL-TIME RETURN TOUCHDOWNS

| Yards | Player | Date | Орр | Result |
|-------|-----------------|------------|-------|----------|
| 10 | William Fuller | 11/26/1992 | @ Det | W, 24-21 |
| 8# | Mike Munchak | 9/14/1986 | Cle | L, 20-23 |
| 8 | Ray Childress | 11/1/1992 | @ Pit | L, 20-21 |
| 7 | Doug Cline | 9/10/1966 | Oak | W, 31-0 |
| 5 | Greg Stemrick | 10/9/1977 | Pit | W, 27-10 |
| 4 | Wesley Woodyard | 12/24/2017 | LAR | L, 23-27 |
| 3# | MyCole Pruitt | 12/6/2020 | Cle | L, 35-41 |
| 3 | Wesley Woodyard | 12/6/2015 | Jax | W, 42-39 |
| 0 | DaQuan Jones | 1/1/2017 | Hou | W, 24-17 |
| 0 | Karl Klug | 9/29/2013 | NYJ | W, 38-13 |
| 0# | Erron Kinney | 12/28/2003 | TB | W, 33-13 |
| 0 | Michael Roan | 11/15/1998 | Pit | W, 23-14 |
| 0 | Ray Childress | 12/5/1993 | Atl | W, 33-17 |
| 0 | Jeff Donaldson | 9/21/1986 | @ KC | L, 13-27 |
| 0 | Mike Reinfeldt | 9/19/1982 | Sea | W, 23-21 |
| 0 | Doug Cline | 11/26/1961 | Den | W, 45-14 |

Own fumble recovery (all others opponent fumble recoveries)

PUNT RETURN TOUCHDOWNS

| Yards | Player | Date | Орр | Result |
|-------|------------------|------------|-------|----------|
| 90 | Adam Jones | 11/19/2006 | @ Phi | W, 31-13 |
| 87 | Billy Johnson | 10/16/1977 | Cle | L, 23-24 |
| 87 | Marc Mariani | 11/21/2010 | Was | L, 16-19 |
| 83 | Billy Johnson | 11/16/1975 | Mia | W, 20-19 |
| 82 | Bobby Jancik | 12/20/1964 | Den | W, 34-15 |
| 81 | Adam Jones | 12/31/2006 | NE | L, 23-40 |
| 81 | Darius Reynaud | 12/30/2012 | Jax | W, 38-20 |
| 79 | Marc Mariani | 11/13/2011 | @ Car | W, 30-3 |
| 78 | Ernest Givins | 12/11/1994 | Sea | L, 14-16 |
| 72 | Billy Johnson | 12/11/1977 | @ Cle | W, 19-15 |
| 69 | Darius Reynaud | 12/30/2012 | Jax | W, 38-20 |
| 69 | Ronnie Coleman | 10/24/1976 | Cin | L, 7-27 |
| 69 | Derrick Mason | 10/30/2000 | @ Was | W, 27-21 |
| 65 | Tommie Campbell | 9/23/2012 | Det | W, 44-41 |
| 65 | Derrick Mason | 11/28/1999 | @ Cle | W, 33-21 |
| 63 | Billy Johnson | 10/5/1975 | Cin | L, 19-21 |
| 58 | Justin McCareins | 11/23/2003 | @ Atl | W, 38-31 |
| 53 | Adam Jones | 10/29/2006 | Hou | W, 28-22 |
| 52 | Billy Johnson | 10/26/1975 | Det | W, 24-8 |
| 52 | Adam Jones | 12/11/2005 | Hou | W, 13-10 |
| 23 | Don Floyd | 12/13/1964 | NYJ | W, 33-17 |

KICKOFF RETURN TOUCHDOWNS

| Yards | Player | Date | Opp | Result |
|-------|----------------|------------|-------|----------|
| 105 | Darius Reynaud | 9/23/2012 | Det | W, 44-41 |
| 104 | Ken Hall | 10/23/1960 | @ NYJ | W. 42-28 |

| Yards | Player | Date | Орр | Result |
|-------|-----------------|------------|---------|----------|
| 103 | Bob Gresham | 9/23/1973 | @ Cin | L, 10-24 |
| 101 | Derrick Mason | 11/18/2001 | @ Cin | W, 20-7 |
| 98 | Marc Mariani | 10/3/2010 | Den | L, 20-26 |
| 97 | Carl Roaches | 9/18/1983 | Pit | L, 28-40 |
| 96 | Carl Roaches | 10/4/1981 | Cin | W, 17-10 |
| 95 | Willie Tullis | 9/6/1981 | @ LAR | W, 27-20 |
| 94 | Darius Jennings | 9/9/2018 | @ Mia | L, 20-27 |
| 93 | Steve Brown | 12/11/1983 | Cle | W, 34-27 |
| 93 | Ode Burrell | 11/29/1964 | NE | L, 17-34 |
| 92 | Zeke Moore | 10/22/1967 | @ KC | W, 24-19 |
| 90 | Lorenzo White | 12/4/1988 | Pit | L, 34-37 |
| 88 | Billy Cannon | 12/18/1960 | NE | W, 37-21 |
| 84 | Tommie Campbell | 11/27/2011 | TB | W, 23-17 |
| 81 | Billy Johnson | 10/12/1975 | @ Cle | W, 40-10 |
| 80 | Derrick Mason | 1/23/2000 | @ Jax * | W, 33-14 |
| 75 | Billy Johnson | 11/6/1977 | Chi | W, 47-0 |
| 75 | Kevin Dyson | 1/8/2000 | Buf * | W, 22-16 |
| 42 | A.J. Brown | 11/29/2020 | @ Ind | W, 45-26 |

^{*} Postseason

BLOCKED PUNTS RETURNED FOR TOUCHDOWNS

| Yards | Player | Date | Орр | Result |
|-------|-----------------|------------|-------|----------|
| 26 | Donald Mitchell | 10/7/2001 | @ Bal | L, 7-26 |
| 20 | Mike Akiu | 10/27/1985 | @ STL | W, 20-10 |
| 14 | Larry Eaglin | 10/7/1973 | LAR | L, 26-31 |
| 10 | Cris Dishman | 10/2/1988 | @ Phi | L, 23-32 |
| 7 | Cris Dishman | 9/24/1989 | Buf | L, 41-47 |
| 0 | Norm Evans | 11/28/1965 | @ KC | L, 21-52 |
| 0 | Larry Onesti | 12/18/1965 | @ NE | L, 14-42 |
| 0 | Ward Walsh | 10/15/1972 | @ Pit | L, 7-24 |
| 0 | Eugene Seale | 11/13/1989 | Cin | W, 26-24 |
| 0 | Bubba McDowell | 10/6/1991 | Den | W, 42-14 |
| 0 | Keith Bulluck | 9/14/2008 | @ Cin | W, 24-7 |
| 0 | Patrick Bailey | 10/30/2011 | Ind | W, 27-10 |

BLOCKED/MISSED FIELD GOALS RETURNED FOR TOUCHDOWNS

| Yards | Player | Date | Орр | Result |
|-------|-----------------|------------|-------|----------|
| 71 | Ken Houston | 10/15/1967 | @ NYJ | T, 28-28 |
| 69 | Donald Mitchell | 10/21/2001 | @ Det | W, 27-24 |
| 63 | Tye Smith | 12/1/2019 | @ Ind | W, 31-17 |
| 62 | Mark Johnston | 11/26/1961 | Den | W, 45-14 |
| 58 | Tony Banfield | 12/9/1962 | Oak | W, 32-17 |
| | • | | | |

TOP PERFORMANCES: 100-YARD RUSHING GAMES

| Yards | Player | Date | Opp | Att | Avg | TD | Yards | Player | Date | Opp | Att | Avg | TD |
|-------|---------------|----------|-----|-----|------|----|-------|---------------|----------|-----|-----|-----|----|
| 238 | Derrick Henry | 12/06/18 | Jac | 17 | 14.0 | 4 | 190 | Chris Johnson | 11/27/11 | TB | 23 | 8.3 | 0 |
| 228 | Chris Johnson | 11/01/09 | Jac | 24 | 9.5 | 2 | 188 | Derrick Henry | 11/10/19 | KC | 23 | 8.2 | 2 |
| 216 | Billy Cannon | 12/10/61 | NYT | 25 | 8.6 | 3 | 186 | Earl Campbell | 10/11/81 | Sea | 39 | 4.8 | 2 |
| 216 | Eddie George | 08/31/97 | Oak | 35 | 6.2 | 1 | 183 | Hoyle Granger | 12/04/66 | SD | 19 | 9.6 | 0 |
| 215 | Derrick Henry | 12/13/20 | Jax | 26 | 8.3 | 2 | 182 | Earl Campbell | 10/04/81 | Cin | 37 | 4.9 | 1 |
| 212 | Derrick Henry | 10/18/20 | Hou | 22 | 9.6 | 2 | 181 | Earl Campbell | 12/14/80 | GB | 36 | 5.0 | 2 |
| 211 | Derrick Henry | 12/29/19 | Hou | 32 | 6.6 | 3 | 181 | Eddie George | 10/08/00 | Cin | 36 | 5.0 | 1 |
| 206 | Earl Campbell | 11/16/80 | Chi | 31 | 6.6 | 0 | 179 | Sid Blanks | 12/13/64 | NYJ | 21 | 8.5 | 3 |
| 203 | Earl Campbell | 10/19/80 | TB | 33 | 6.2 | 0 | 178 | Earl Campbell | 10/12/80 | KC | 38 | 4.7 | 1 |
| 203 | Earl Campbell | 12/21/80 | Min | 29 | 7.0 | 1 | 178 | Derrick Henry | 11/29/20 | Ind | 27 | 6.6 | 3 |
| 202 | Earl Campbell | 10/26/80 | Cin | 27 | 7.5 | 2 | 178 | Travis Henry | 10/15/06 | Was | 32 | 5.6 | 1 |
| 199 | Earl Campbell | 11/20/78 | Mia | 28 | 7.1 | 4 | 176 | Eddie George | 12/17/00 | Cle | 34 | 5.2 | 3 |
| 199 | Eddie George | 12/09/99 | Oak | 28 | 7.1 | 2 | 175 | Chris Brown | 09/09/07 | Jac | 19 | 9.2 | 0 |
| 197 | Chris Johnson | 09/20/09 | Hou | 16 | 12.3 | 2 | 170 | Derrick Henry | 12/16/18 | NYG | 33 | 5.2 | 2 |
| 195 | Earl Campbell | 11/22/79 | Dal | 33 | 5.9 | 2 | 168 | Chris Johnson | 10/19/08 | KC | 18 | 9.3 | 1 |
| 195 | Chris Johnson | 10/21/12 | Buf | 18 | 10.8 | 2 | 167 | Eddie George | 10/16/00 | Jac | 29 | 5.8 | 1 |
| 194 | Gary Brown | 11/21/93 | Cle | 34 | 5.7 | 1 | 166 | Gary Brown | 11/14/93 | Cin | 26 | 6.4 | 1 |

TOP PERFORMANCES: 100-YARD RUSHING GAMES

| Yards | Player | Date | Орр | Att | Avg | TD | Yards | Player | Date | Орр | Att | Avg | TD |
|------------|--------------------------------|----------------------|------------|----------|-------------|--------|------------|--------------------------------|----------------------|------------|----------|-------------|--------|
| 166 | Earl Campbell | 09/02/79 | Was | 32 | 5.2 | 2 | 126 | Mike Rozier | 12/11/88 | Cin | 22 | 5.7 | 3 |
| 160 | Hoyle Granger | 12/23/67 | Mia | 21 | 7.6 | 1 | 126 | Chris Johnson | 11/11/12 | Mia | 23 | 5.5 | 1 |
| 159 | Derrick Henry | 11/24/19 | Jax | 19 | 8.5 | 2 | 125 | Chris Johnson | 09/26/10 | NYG | 32 | 3.9 | 2 |
| 158 | Earl Campbell | 09/23/79 | Cin | 34 | 4.6 | 1 | 125 | Eddie George | 10/01/00 | NYG | 35 | 3.6 | 1 |
| 157 | Earl Campbell | 11/02/80 | Den | 36 | 4.4 | 2 | 125 | Eddie George | 10/19/97 | Was | 31 | 4.0 | 2 |
| 156 | Lorenzo White | 11/21/94 | NYG | 27 | 5.8 | 0 | 125 | Chris Johnson | 11/27/08 | Det | 16 | 7.8 | 2 |
| 155 | Eddie George | 10/17/99 | NO | 28 | 5.5 | 0 | 125 | Lorenzo White | 11/26/90 | Buf | 18 | 6.9 | 1 |
| 154 | Chris Johnson | 11/29/09 | Ari | 18 | 8.6 | 1 | 124 | Hoyle Granger | 11/26/67 | BPA | 22 | 5.6 | 1 |
| 153 | Eddie George | 11/01/98 | Pit | 34 | 4.5 | 1 | 123 | Earl Campbell | 09/04/83 | GB | 27 | 4.6 | 3 |
| 153 | Chris Johnson | 12/04/11 | Buf | 23 | 6.7 | 2 | 123 | Ronnie Coleman | 09/15/74 | SD | 21 | 5.9 | 0 |
| 152 | Chris Brown | 09/19/04 | Ind | 26 | 5.8 | 1 | 123 | Eddie George | 11/14/99 | Cin | 29 | 4.2 | 2 |
| 152 | Eddie George | 10/06/96 | Cin | 26 | 5.8 | 1 | 123 | Travis Henry | 10/08/06 | Ind | 19 | 6.5 | 0 |
| 151 | Chris Johnson | 11/23/09 | Hou | 29 | 5.2 | 0 | 123 | DeMarco Murray | 10/27/16 | Jax | 21 | 5.9 | 1 |
| 150 | Chris Johnson | 11/03/13 | StL | 23 | 6.5 | 2 | 123 | DeMarco Murray | 11/13/16 | GB | 17 | 7.2 | 1 |
| 150 | Mike Rozier | 09/20/87 | Buf | 29 | 5.2 | 1 | 122 | Earl Campbell | 09/06/81 | LAN | 27 | 4.5 | 0 |
| 149 | Derrick Henry | 12/01/19 | Ind | 26 | 5.7 | 1 | 122 | Earl Campbell | 11/26/78 | Cin | 27 | 4.5 | 0 |
| 149 | Earl Campbell | 10/14/79 | Bal | 22 | 6.8 | 3 | 122 | Eddie George | 11/09/97 | NYG | 32 | 3.8 | 1 |
| 149 | Rob Carpenter | 11/27/77 | KC | 14 | 10.6 | 0 | 122 | Mike Rozier | 11/29/87 | Ind | 26 | 4.7 | 0 |
| 149 | LenDale White | 10/19/08 | KC | 17 | 8.8 | 3 | 122 | Chris Johnson | 12/17/12 | NYJ | 21 | 5.8 | 1 |
| 149 | Lorenzo White | 10/11/92 | Cin | 25 | 6.0 | 0 | 121 | Eddie George | 10/11/98 | Bal | 30 | 4.0 | 0 |
| 148 | Chris Brown | 10/11/04 | GB | 27 | 5.5 | 2 | 121 | Herman Hunter | 10/11/87 | Cle | 28 | 4.3 | 0 |
| 147 | Chris Brown | 10/11/04 | Cin | 32 | 4.6 | 1 | 121 | DeMarco Murray | 10/11/07 | Mia | 27 | 4.5 | 0 |
| 145 | Billy Cannon | 12/17/61 | Oak | 21 | 6.9 | 1 | 120 | Earl Campbell | 11/05/79 | Mia | 32 | 3.8 | 0 |
| 144 | Allen Pinkett | 09/01/91 | LAA | 26 | 5.5 | 1 | 120 | Rob Carpenter | 11/03/79 | Oak | 19 | 6.3 | 0 |
| 144 | Mike Rozier | 10/25/87 | Atl | 29 | 5.0 | 1 | 119 | Derrick Henry | 9/27/20 | Min | 26 | 4.6 | 2 |
| 143 | | 11/22/70 | Cle | 22 | 6.5 | 2 | 119 | • | 11/12/72 | Phi | 21 | 5.7 | 0 |
| 143 | Joe Dawkins | 09/08/96 | Jac | 22 17 | 8.4 | 1 | 118 | Fred Willis | 11/12/72 | Den | 11 | 10.7 | 1 |
| 143 | Eddie George | | Phi | | 7.9 | | | Billy Cannon | | | | | 1 |
| 143 | Travis Henry | 11/19/06 09/19/82 | | 18 30 | 7.9 4.7 | 1 | 117 117 | Chris Johnson | 11/14/10 12/13/09 | Mia StL | 17 28 | 6.9 4.2 | 2 |
| | Earl Campbell | | Sea | | | 1 | 117 | Chris Johnson | | KC | | | |
| 142 | Earl Campbell | 09/25/83 | Buf | 30 | 4.7 | 1 | | Larry Moriarty | 11/11/84 | | 29 | 4.0 | 0 |
| 142 | Ronnie Coleman | 09/12/76 | TB | 25 | 5.7 | 0 | 116 | Eddie George | 10/05/97 | Sea | 26 | 4.5 | 0 |
| 142 | Hoyle Granger | 11/12/67 | Den | 22 | 6.5 | 0 | 116 | Derrick Henry | 09/14/20 | Den | 31 | 3.7 | 0 |
| 142 | Skip Hicks | 12/16/01 | GB | 17 | 8.4 | 1 | 116 | Lorenzo White | 12/09/90 | Cle | 18 | 6.4 | 4 |
| 142 | Chris Johnson | 12/25/09 | SD | 21 | 6.8 | 1 | 116 | Lorenzo White | 12/07/92 | Chi | 21 | 5.5 | 1 |
| 142 | Chris Johnson | 09/12/10 | Oak | 27 | 5.3 | 2 | 115 | Eddie George | 11/23/03 | Atl | 26 | 4.4 | 1 |
| 142 | Charley Tolar | 09/23/62 | SD | 18 | 7.9 | 1 | 115 | DeMarco Murray | 09/24/17 | Sea | 14 | 8.2 | 1 |
| 141 | Woody Campbell | 12/03/67 | Mia | 18 | 7.8 | 1 | 115 | Lorenzo White | 12/03/89 | Pit | 23 | 5.0 | 1 |
| 141 | Eddie George | 12/01/96 | NYJ | 28 | 5.0 5.2 | 2 0 | 114 114 | Gary Brown | 12/25/93 | SF | 19 | 6.0 | 0 1 |
| 141 | Mike Rozier | 10/09/88 | KC | 27 | | | | Rob Carpenter | 09/21/80 | Bal | 24 | 4.8 | |
| 141 | Chris Johnson | 09/30/12 | Hou | 25 | 5.6 | 0 | 114 114 | Ronnie Coleman | 10/23/77 | Pit | 26 | 4.4 | 0 |
| 141 | Chris Johnson | 11/04/12 12/14/69 | Chi BPA | 16 25 | 8.8 5.6 | 1 0 | 114 | DeMarco Murray | 09/25/16 | Oak NYT | 16 20 | 7.1 5.7 | 1 1 |
| 139 138 | Hoyle Granger Earl Campbell | 12/14/09 | Mia | 28 | 4.9 | 1 | 113 | Dave Smith Eddie George | 10/14/62 11/28/99 | Cle | 26 | 4.3 | 2 |
| 138 | | 10/01/67 | _ | 20 | 6.9 | 0 | 113 | 0 | 10/13/02 | Jac | 31 | 3.6 | 1 |
| 138 | Hoyle Granger | | Den NYJ | 23 | 6.0 | 1 | 113 | Eddie George | | | 27 | 4.2 | 0 |
| | Larry Moriarty | 11/18/84 | | | | - | - | Chris Johnson | 12/06/09 | Ind | | | |
| 137 | Earl Campbell | 09/03/78 | Atl | 15 | 9.1 | 1 | 113 | LenDale White | 12/09/07 | SD | 30 | 3.8 | 1 |
| 137 | Eddie George | 10/25/98 12/07/08 | Chi | 21 | 6.5 7.2 | 0 | 112 112 | Ode Burrell | 11/28/65 | KC Cin | 14 | 8.0 | 2 |
| 136 135 | Chris Johnson | 12/07/06 | Cle Buf | 19 25 | 7.2 5.4 | 1 0 | 112 | Earl Campbell | 11/18/79 09/28/75 | Cin SD | 19 16 | 5.9 7.0 | 2 1 |
| 135 | Travis Henry Chris Johnson | 11/08/09 | SF | 25 | 5.4 | | 112 | Ronnie Coleman Derrick Henry | 11/01/20 | Cin | 18 | 6.2 | 1 |
| 134 | Earl Campbell | 12/16/79 | Phi | 16 | 8.4 | 2 1 | 112 | Mike Rozier | 11/01/20 | Pit | 29 | 3.9 | 0 |
| 134 | | | Cle | 36 | 3.7 | 3 | 112 | Marcus Mariota | | Jax | 9 | 3.9 12.4 | 1 |
| 134 | Eddie George Eddie George | 11/19/00 11/08/98 | TB | 27 | 5. <i>1</i> | 1 | 111 | Hoyle Granger | 12/6/15 12/03/67 | Mia | 9 25 | 4.4 | 1 |
| 134 | • | 01/03/10 | Sea | 36 | 3.7 | 2 | 111 | , , | 10/18/10 | | 26 | 4.4 | 1 |
| | Chris Johnson | | | | | | | Chris Johnson Chris Johnson | | Jax | | | |
| 133 | Derrick Henry | 11/22/20 | Bal | 28 | 4.8 5.3 | 1 | 111 | | 12/09/10 | Hou | 22 14 | 5.0 | 1 |
| 133 | LenDale White | 10/28/07 | Oak | 25 | | 0 | 110 | Ronnie Coleman | 10/12/75 | Cle | | 7.9 | 0 |
| 132 | Chris Johnson | 11/15/09 | Buf | 26 | 5.1 | 2 | 110 | Eddie George | 11/27/97 | Dal | 34 | 3.2 | 0 |
| 131 | Derrick Henry | 10/16/17 | Ind | 19 | 6.9 | 1 | 110 | Charley Tolar | 11/04/62 | DLT | 24 | 4.6 | 0 |
| 131 | Chris Johnson | 10/10/10 | Dal | 19 | 6.9 | 2 | 109 | Gary Brown | 12/12/93 | Cle | 23 | 4.7 | 0 |
| 131 | Earl Campbell | 09/16/79 | KC | 32 | 4.1 | 1 | 109 | Earl Campbell | 12/10/79 | Pit | 33 | 3.3 | 0 |
| 130 | Earl Campbell | 11/10/80 | NE | 30 | 4.3 | 2 | 109 | Earl Campbell | 11/30/80 | Cle | 27 | 4.0 | 1 |
| 130 | Earl Campbell | 12/11/83 | Cle | 32 | 4.1 | 1 | 109 | Eddie George | 10/13/96 | Atl | 23 | 4.7 | 0 |
| 130 | Earl Campbell | 10/16/83 | Min | 29 | 4.5 | 1 | 109 | Derrick Henry | 12/03/17 | Hou | 11 | 9.9 | 1 |
| 130 | Eddie George | 12/30/01 | Cle | 26 | 5.0 | 2 | 109 | Chris Johnson | 09/14/08 | Cin | 19 | 5.7 | 0 |
| 130 | Chris Johnson | 11/13/11 | Car | 27 | 4.8 | 1 | 109 | Charley Tolar | 09/09/62 | Buf | 17 | 6.4 | 1 |
| 130 | Chris Johnson | 12/19/10 | Hou | 24 | 5.4 | 1 | 108 | Earl Campbell | 12/02/79 | Cle | 22 | 4.9 | 1 |
| 130 | Chris Johnson | 11/21/10 | Was | 21 | 6.2 | 0 | 108 | Rodney Thomas | 11/05/95 | Cle | 17 | 6.4 | 0 |
| 129 | Eddie George | 12/14/97 | Bal | 26 | 5.0 | 0 | 107 | Earl Campbell | 11/11/79 | Oak | 32 | 3.3 | 1 |
| 128 | Chris Johnson | 10/18/09 | NE | 17 | 7.5 | 0 | 107 | Earl Campbell | 09/10/78 | KC | 22 | 4.9 | 2 |
| 127 | Sid Blanks | 09/19/64 | Oak | 6 | 21.2 | 0 | 107 | Earl Campbell | 11/13/83 | Det | 28 | 3.8 | 0 |
| 127 | Chris Johnson | 12/29/13 | Hou | 27 | 4.7 | 1 | 107 | Eddie George | 10/18/98 | Cin | 25 | 4.3 | 0 |
| | | | | | | | | | | | | | |

TOP PERFORMANCES: 100-YARD RUSHING GAMES

| Yards | Player | Date | Орр | Att | Avg | TD | Yards | Player | Date | Орр | Att | Avg | TD |
|-------|----------------|----------|-----|-----|------|----|-------|----------------|----------|-----|-----|-----|----|
| 107 | Hoyle Granger | 12/16/67 | SD | 27 | 4.0 | 1 | 103 | LenDale White | 12/23/07 | NYJ | 23 | 4.5 | 0 |
| 107 | Don Hardeman | 09/28/75 | SD | 27 | 4.0 | 1 | 102 | Earl Campbell | 10/29/78 | Cin | 18 | 5.7 | 0 |
| 107 | Travis Henry | 11/12/06 | Bal | 27 | 4.0 | 1 | 102 | Eddie George | 12/26/99 | Jac | 26 | 3.9 | 0 |
| 107 | Roy Hopkins | 10/26/69 | Den | 14 | 7.6 | 2 | 102 | Eddie George | 12/29/02 | Hou | 25 | 4.1 | 1 |
| 107 | DeMarco Murray | 10/23/16 | Ind | 25 | 4.3 | 1 | 102 | Travis Henry | 12/31/06 | NE | 21 | 4.9 | 0 |
| 107 | Dave Smith | 10/30/60 | Buf | 12 | 8.9 | 0 | 102 | Larry Moriarty | 12/09/84 | LAN | 24 | 4.3 | 1 |
| 107 | Charley Tolar | 12/15/62 | NYT | 29 | 3.7 | 1 | 101 | Chris Brown | 09/26/04 | Jac | 23 | 4.4 | 1 |
| 106 | Earl Campbell | 09/15/80 | Cle | 18 | 5.9 | 0 | 101 | Gary Brown | 09/03/95 | Jac | 29 | 3.5 | 0 |
| 106 | Eddie George | 10/27/02 | Cin | 21 | 5.0 | 0 | 101 | Earl Campbell | 10/09/83 | Den | 19 | 5.3 | 1 |
| 106 | Eddie George | 09/07/97 | Mia | 23 | 4.6 | 1 | 101 | Woody Campbell | 11/12/67 | Den | 16 | 6.3 | 1 |
| 106 | Eddie George | 10/12/97 | Cin | 30 | 3.5 | 0 | 101 | Ronnie Coleman | 11/27/77 | KC | 15 | 6.7 | 0 |
| 106 | LenDale White | 11/27/08 | Det | 23 | 4.6 | 2 | 101 | Eddie George | 12/03/00 | Phi | 32 | 3.2 | 0 |
| 105 | Earl Campbell | 10/15/78 | Buf | 19 | 5.5 | 0 | 101 | Eddie George | 12/16/02 | NE | 31 | 3.3 | 0 |
| 105 | Billy Cannon | 11/06/60 | Den | 16 | 6.6 | 0 | 101 | Hoyle Granger | 09/09/67 | KC | 13 | 7.8 | 1 |
| 105 | Charley Tolar | 11/11/62 | Oak | 28 | 3.8 | 1 | 101 | Chris Johnson | 10/02/11 | Cle | 23 | 4.4 | 0 |
| 104 | Chris Brown | 12/05/04 | Ind | 19 | 5.5 | 0 | 101 | Allen Pinkett | 09/08/91 | Cin | 21 | 4.8 | 1 |
| 104 | Earl Campbell | 10/08/78 | Oak | 25 | 4.2 | 0 | 101 | Charley Tolar | 09/09/61 | Oak | 18 | 5.6 | 1 |
| 104 | Hoyle Granger | 11/09/69 | Cin | 15 | 6.9 | 0 | 101 | Butch Woolfolk | 11/03/85 | KC | 14 | 7.2 | 1 |
| 104 | Hoyle Granger | 12/15/68 | BPA | 18 | 5.8 | 2 | 100 | Chris Brown | 09/11/04 | Mia | 16 | 6.3 | 0 |
| 104 | Chris Johnson | 12/20/09 | Mia | 29 | 3.6 | 0 | 100 | Gary Brown | 12/19/93 | Pit | 20 | 5.0 | 0 |
| 104 | Dave Smith | 09/11/60 | Oak | 19 | 5.5 | 1 | 100 | Eddie George | 09/21/03 | NO | 29 | 3.4 | 1 |
| 104 | Rodney Thomas | 11/26/95 | Den | 13 | 8.0 | 1 | 100 | Eddie George | 09/20/98 | NE | 23 | 4.3 | 0 |
| 104 | LenDale White | 10/21/07 | Hou | 27 | 3.9 | 1 | 100 | Derrick Henry | 09/29/19 | Atl | 27 | 3.7 | 0 |
| 103 | Derrick Henry | 11/12/20 | Ind | 19 | 5.4 | 0 | 100 | Paul Robinson | 12/16/73 | Cin | 20 | 5.0 | 1 |
| 103 | Derrick Henry | 12/08/19 | Oak | 18 | 5.7 | 2 | 100 | Mike Rozier | 09/04/88 | Ind | 25 | 4.0 | 1 |
| 103 | Billy Cannon | 12/15/62 | NYT | 9 | 11.4 | 1 | 100 | LenDale White | 11/04/07 | Car | 31 | 3.2 | 1 |
| 103 | Mike Rozier | 12/27/87 | Cin | 20 | 5.2 | 0 | 100 | Lorenzo White | 09/06/92 | Pit | 13 | 7.7 | 0 |

TOP PERFORMANCES: 300-YARD PASSING GAMES

| Yards | Player | Date | qqO | Att | Стр | Pct | TD | Int | Rate | Yard | s Player | Date | Орр | Att | Cmp | Pct | TD | Int | Rate |
|------------|---------------------------------|----------|-----|----------|----------|------|----|-----|-------|------|------------------|----------------------|------------|----------|----------|--------------|----|-----|---------------|
| 527 | Warren Moon | 12/16/90 | KC | 45 | 27 | 60.0 | 3 | 0 | 123.1 | 345 | Warren Moon | 11/05/89 | Det | 38 | 30 | 78.9 | 2 | 1 | 111.1 |
| 492 | Billy Volek | 12/19/04 | Oak | 60 | 40 | 66.7 | 4 | 1 | 107.1 | 344 | Marcus Mariota | 09/30/18 | Phi | 43 | 30 | 69.8 | 2 | 1 | 99.4 |
| 464 | George Blanda | 10/29/61 | Buf | 32 | 18 | 56.3 | 4 | 4 | 101.0 | 343 | Steve McNair | 11/27/05 | SF | 41 | 23 | 56.1 | 3 | 1 | 97.9 |
| 457 | Jacky Lee | 10/13/61 | BPA | 41 | 27 | 65.9 | 2 | 2 | 99.3 | 343 | Warren Moon | 11/04/90 | LAN | 43 | 26 | 60.5 | 1 | 2 | 74.1 |
| 432 | Warren Moon | 11/10/91 | Dal | 56 | 41 | 73.2 | 0 | 0 | 95.2 | 342 | George Blanda | 12/22/63 | Oak | 32 | 20 | 62.5 | 5 | 2 | 112.2 |
| 426 | Billy Volek | 12/13/04 | KC | 43 | 29 | 67.4 | 4 | 0 | 130.6 | 342 | Warren Moon | 10/25/92 | Cin | 40 | 27 | 67.5 | 2 | 1 | 100.2 |
| 423 | Warren Moon | 10/13/91 | NYJ | 50 | 35 | 70.0 | 2 | 2 | 92.3 | 342 | Warren Moon | 12/05/93 | Atl | 42 | 24 | 57.1 | 1 | 0 | 91.6 |
| 421 | Steve McNair | 10/12/03 | Hou | 27 | 18 | 66.7 | 3 | 0 | 146.8 | 341 | Steve McNair | 09/12/99 | Cin | 32 | 21 | 65.6 | 3 | 1 | 119.4 |
| 418 | George Blanda | 11/19/61 | NYT | 32 | 20 | 62.5 | 7 | 1 | 132.8 | 340 | Lynn Dickey | 11/04/73 | Bal | 32 | 22 | 68.8 | 3 | 2 | 108.9 |
| 414 | Warren Moon | 12/23/89 | Cle | 51 | 32 | 62.7 | 2 | 1 | 93.1 | 339 | Warren Moon | 12/15/85 | Cle | 48 | 22 | 45.8 | 2 | 2 | 66.2 |
| 413 | Pete Beathard | 09/09/68 | KC | 48 | 23 | 47.9 | 2 | 3 | 65.7 | 338 | Pete Beathard | 11/16/69 | Den | 41 | 20 | 48.8 | 1 | 1 | 75.1 |
| 402 | Ryan Fitzpatrick | 12/15/13 | Ari | 58 | 36 | 62.1 | 4 | 2 | 91.3 | 338 | Cody Carlson | 11/26/92 | Det | 33 | 24 | 72.7 | 1 | 2 | 90.2 |
| 399 | Warren Moon | 11/17/91 | Cle | 44 | 31 | 70.5 | 3 | 1 | 111.8 | 338 | Warren Moon | 09/24/89 | Buf | 42 | 28 | 66.7 | 1 | 2 | 79.3 |
| 398 | Steve McNair | 09/29/02 | Oak | 46 | 32 | 69.6 | 2 | 4 | 74.4 | 334 | Steve McNair | 11/25/01 | Pit | 37 | 23 | 62.2 | 2 | 2 | 87.0 |
| 398 | Warren Moon | 10/05/86 | Det | 38 | 21 | 55.3 | 1 | 3 | 67.7 | 334 | Steve McNair | 12/01/02 | NYG | 43 | 30 | 69.8 | 3 | 0 | 115.8 |
| 397 | Warren Moon | 09/09/90 | Atl | 52 | 31 | 59.6 | 4 | 2 | 93.2 | 334 | Warren Moon | 10/06/91 | Den | 31 | 19 | 61.3 | 2 | 1 | 106.1 |
| 393 | George Blanda | 11/01/64 | Buf | 68 | 37 | 54.4 | 1 | 3 | 58.0 | 334 | Billy Volek | 11/14/04 | Chi | 44 | 27 | 61.4 | 2 | 1 | 90.5 |
| 391 | Ryan Tannehill | 12/08/19 | Oak | 27 | 21 | 77.8 | 3 | 1 | 140.4 | 331 | Jacky Lee | 11/25/60 | BPA | 38 | 21 | 55.3 | 1 | 0 | 93.2 |
| 389 | Ryan Tannehill | 12/06/20 | Cle | 45 | 29 | 64.4 | 3 | 1 | 104.8 | 331 | Ryan Tannehill | 11/03/19 | Car | 39 | 27 | 69.2 | 1 | 2 | 82.3 |
| 388 | Ken Stabler | 11/23/80 | NYJ | 51 | 33 | 64.7 | 4 | 4 | 81.2 | 330 | Cody Carlson | 12/13/92 | GB | 36 | 25 | 69.4 | 0 | 2 | 75.0 |
| 387 | Vince Young | 11/29/09 | Ari | 43 | 27 | 62.8 | 1 | 0 | 99.7 | 330 | Warren Moon | 12/13/32 | NYG | 47 | 26 | 55.3 | 2 | 2 | 73.9 |
| 386 | George Blanda | 09/16/62 | BPA | 36 | 20 | 55.6 | 3 | 4 | 81.3 | 330 | Warren Moon | 09/06/92 | Pit | 45 | 29 | 64.4 | 2 | 5 | 61.6 |
| 381 | Warren Moon | 10/28/90 | NYJ | 43 | 30 | 69.8 | 1 | 0 | 104.9 | 329 | Dan Pastorini | 10/17/76 | SD | 39 | 25 | 64.1 | 3 | 1 | 105.6 |
| 378 | Jake Locker | 09/23/12 | Det | 42 | 29 | 69.0 | 2 | 0 | 113.0 | 329 | Don Trull | 11/13/66 | BPA | 45 | 23 | 51.1 | 3 | 0 | 97.4 |
| 377 | Gifford Nielsen | 12/20/81 | Pit | 37 | 24 | 64.9 | 3 | 2 | 103.1 | 328 | George Blanda | 11/06/64 | BPA | 44 | 20 | 45.5 | 2 | 1 | 76.7 |
| 371 | Marcus Mariota | 11/08/15 | NO | 39 | 28 | 71.8 | 4 | 0 | 135.7 | 327 | Warren Moon | 11/29/87 | Ind | 44 | 24 | 54.5 | 3 | 2 | 82.3 |
| 369 | Warren Moon | 10/14/90 | Cin | 33 | 21 | 63.6 | 5 | 1 | 128.7 | 326 | Jake Locker | 10/20/13 | SF | 41 | 25 | 61.0 | 2 | 1 | 92.1 |
| 369 | Warren Moon | 11/07/93 | Sea | 55 | 36 | 65.5 | 2 | 2 | 81.6 | 324 | Warren Moon | 11/24/91 | Pit | 48 | 24 | 50.0 | 2 | 5 | 46.2 |
| 367 | Marcus Mariota | 09/27/15 | Ind | 44 | 27 | 61.4 | 2 | 2 | 84.2 | 322 | Warren Moon | 11/18/90 | Cle | 32 | 24 | 75.0 | 5 | 0 | 146.1 |
| 366 | George Blanda | 11/13/60 | LAC | 55 | 31 | 56.4 | 3 | 4 | 64.7 | 321 | Warren Moon | 10/18/92 | Den | 39 | 23 | 59.0 | 2 | 1 | 91.9 |
| 366 | Ryan Tannehill | 10/18/20 | Hou | 41 | 30 | 73.2 | 4 | 1 | 122.6 | 321 | Ryan Tannehill | 09/27/20 | Min | 37 | 23 | 62.2 | 0 | 1 | 78.8 |
| 365 | Warren Moon | 09/09/84 | Ind | 43 | 23 | 53.5 | 0 | 0 | 82.0 | 320 | Ryan Fitzpatrick | 11/24/13 | Oak | 42 | 30 | 71.4 | 2 | 0 | 109.2 |
| 364 | Warren Moon | 12/22/85 | Ind | 40 | 22 | 55.0 | 2 | 2 | 81.7 | 317 | Warren Moon | 10/15/89 | Chi | 26 | 16 | 61.5 | 2 | 2 | 97.8 |
| 361 | Warren Moon | 09/13/92 | Ind | 39 | 29 | 74.4 | 2 | 0 | 119.7 | 315 | Warren Moon | 09/08/91 | Cin | 37 | 22 | 59.5 | 1 | 1 | 84.9 |
| 360 | Steve McNair | 10/05/03 | NE | 45 | 23 | 51.1 | 0 | 1 | 68.8 | 315 | Jerry Rhome | 12/13/70 | Cin | 54 | 27 | 50.0 | 2 | 2 | 65.0 |
| 358 | Matt Hasselbeck | 09/18/11 | Bal | 43 | 30 | 71.4 | 1 | 1 | 95.1 | 314 | Pete Beathard | 10/20/69 | NYJ | 47 | 23 | 48.9 | 1 | 3 | 51.2 |
| 356 | Warren Moon | 10/21/84 | SF | 33 | 25 | 75.8 | 2 | 2 | 105.1 | 313 | Marcus Mariota | 11/06/16 | SD | 43 | 27 | 62.8 | 3 | 2 | 88.6 |
| 355 | Warren Moon | 09/30/90 | SD | 46 | 27 | 58.7 | 2 | 1 | 88.6 | 312 | George Blanda | 10/25/64 | SD | 37 | 22 | 59.5 | 1 | 2 | 73.3 |
| 355 | Neil O'Donnell | 10/03/99 | SF | 40 | 20 | 50.7 | 2 | 1 | 87.0 | 312 | Ryan Tannehill | 10/23/04 | LAC | 29 | 23 | 79.3 | 2 | 1 | 120.1 |
| 354 | | 10/03/99 | StL | 40 | 26 | 65.0 | 1 | 0 | 101.5 | 312 | Matt Hasselbeck | | Den | 36 | 23 27 | 75.0 | | 0 | 119.1 |
| 354 352 | Dan Pastorini Chris Chandler | 09/24/95 | Cin | 40 26 | 23 | 88.5 | 4 | 0 | 158.3 | 310 | Steve McNair | 09/25/11 12/18/05 | Den Sea | 36 38 | 23 | 75.0 60.5 | 2 | 0 | 104.1 |
| 352 351 | | 12/03/61 | SD | 33 | 20 | 60.6 | 4 | 1 | 123.9 | 310 | Warren Moon | 12/18/05 | Sea Cin | 38 44 | 25 25 | 56.8 | 1 | 0 | 104.1 86.4 |
| | George Blanda | | | | | | | 2 | | | | | | | 25 19 | | | - | |
| 350 | George Blanda | 12/17/61 | Oak | 31 | 18 24 | 58.1 | 4 | 2 | 110.2 | 310 | Warren Moon | 09/26/93 | LAN LAN | 42 43 | | 45.2 | 1 | 2 | 58.6 |
| 350 | Matt Hasselbeck | 12/24/11 | Jac | 40 | | 60.0 | 1 | | 76.0 | 310 | Warren Moon | 09/13/87 | | | 21 | 48.8 | 2 | 2 | 68.9 |
| 348 | Archie Manning | 09/04/83 | GB | 34 | 22 | 64.7 | 1 | 2 | 83.9 | 310 | Neil O'Donnell | 09/19/99 | Cle | 40 | 31 | 77.5 | 1 | 0 | 107.3 |
| 345 | Zach Mettenberger | 11/23/14 | Phi | 39 | 20 | 51.3 | 2 | Т | 88.1 | 309 | Jake Locker | 12/02/12 | Hou | 45 | 21 | 46.7 | 1 | 3 | 49.2 |

TOP PERFORMANCES: 300-YARD PASSING GAMES

| Yard | s Player | Date | Орр | Att | Cmp | Pct | TD | Int | Rate |
|------|----------------|----------|-----|-----|-----|------|----|-----|-------|
| 308 | George Blanda | 09/22/63 | NYJ | 37 | 25 | 67.6 | 1 | 2 | 79.6 |
| 308 | George Blanda | 11/07/65 | Oak | 60 | 27 | 45.0 | 2 | 3 | 51.3 |
| 308 | Steve McNair | 12/08/96 | Jac | 37 | 24 | 64.9 | 1 | 1 | 88.6 |
| 308 | Warren Moon | 09/23/90 | Ind | 39 | 29 | 74.4 | 3 | 1 | 111.9 |
| 306 | Marcus Mariota | 11/16/17 | Pit | 33 | 22 | 66.7 | 1 | 4 | 8.66 |
| 306 | Marcus Mariota | 10/16/17 | Ind | 32 | 23 | 71.9 | 1 | 1 | 99.2 |
| 306 | Warren Moon | 12/16/84 | Cle | 31 | 19 | 61.3 | 0 | 0 | 94.3 |
| 305 | Vince Young | 11/19/07 | Den | 41 | 26 | 63.4 | 1 | 2 | 73.7 |
| 304 | George Blanda | 10/24/65 | KC | 33 | 19 | 57.6 | 5 | 0 | 128.0 |
| 304 | Marcus Mariota | 09/19/19 | Jax | 40 | 23 | 57.5 | 0 | 0 | 81.7 |
| 304 | Warren Moon | 10/26/86 | LAA | 46 | 18 | 39.1 | 0 | 4 | 26.0 |

| Yard | s Player | Date | Opp | Att | Cmp | Pct | TD | Int | Rate |
|------|----------------|----------|-----|-----|-----|------|----|-----|-------|
| 303 | George Blanda | 09/25/66 | Buf | 54 | 23 | 42.6 | 2 | 5 | 34.7 |
| 303 | Marcus Mariota | 11/26/18 | Hou | 23 | 22 | 95.7 | 2 | 0 | 147.7 |
| 303 | Warren Moon | 12/02/84 | Pit | 45 | 27 | 60.0 | 1 | 3 | 59.8 |
| 302 | Steve McNair | 12/09/01 | Min | 33 | 25 | 75.8 | 2 | 0 | 123.5 |
| 300 | George Blanda | 10/02/66 | Den | 37 | 15 | 40.5 | 5 | 2 | 86.7 |
| 300 | Archie Manning | 09/18/83 | Pit | 35 | 16 | 45.7 | 1 | 4 | 45.8 |
| 300 | Warren Moon | 11/26/90 | Buf | 22 | 16 | 72.7 | 2 | 0 | 145.1 |
| 300 | Kerry Collins | 01/02/11 | Ind | 39 | 28 | 71.8 | 2 | 0 | 111.1 |
| | | | | | | | | | |

TOP PERFORMANCES: 100-YARD RECEIVING GAMES

| Yards | Player | Date | Орр | Rec | Avg | TD | Yards | Player | Date | Орр | Rec | Avg | TD |
|-------|------------------|----------|------------|--------|------|--------|-------|-----------------------|----------|-----|-----|------|----|
| 272 | Charlie Hennigan | 10/13/61 | BPA | 13 | 20.9 | 1 | 143 | Charlie Joiner | 12/13/70 | Cin | 6 | 23.8 | 2 |
| 245 | Haywood Jeffires | 12/16/90 | KC | 9 | 27.2 | 1 | 143 | Yancey Thigpen | 10/03/99 | SF | 6 | 23.8 | 1 |
| 233 | Drew Bennett | 12/13/04 | KC | 12 | 19.4 | 3 | 142 | Delanie Walker | 09/14/14 | Dal | 10 | 14.2 | 1 |
| 232 | Charlie Hennigan | 10/29/61 | Buf | 9 | 25.8 | 2 | 141 | Drew Hill | 12/23/89 | Cle | 10 | 14.1 | 2 |
| 225 | Kenny Britt | 10/24/10 | Phi | 7 | 32.1 | 3 | 140 | Bill Groman | 10/16/60 | DLT | 10 | 14.0 | 1 |
| 214 | Charlie Hennigan | 12/03/61 | SD | 10 | 21.4 | 3 | 139 | Dave Casper (TE) | 12/20/81 | Pit | 6 | 23.2 | 3 |
| 210 | Drew Hill | 12/22/85 | Ind | 9 | 23.3 | 2 | 139 | Willard Dewveall (TE) | 11/25/62 | SD | 3 | 46.3 | 2 |
| 202 | Charlie Hennigan | 09/16/62 | BPA | 8 | 25.3 | 2 | 139 | Drew Hill | 11/13/88 | Sea | 8 | 17.4 | 1 |
| 197 | Tim Smith | 09/04/83 | GB | 8 | 24.6 | 1 | 139 | Haywood Jeffires | 11/28/93 | Pit | 7 | 19.9 | 1 |
| 188 | Charlie Hennigan | 09/27/64 | Den | 11 | 17.1 | 0 | 138 | Charlie Hennigan | 10/17/64 | NYJ | 8 | 17.3 | 1 |
| 186 | Charlie Hennigan | 09/22/63 | NYJ | 9 | 20.7 | 1 | 138 | Drew Hill | 10/26/86 | LAA | 7 | 19.7 | 0 |
| 186 | Haywood Jeffires | 10/13/91 | NYJ | 13 | 14.3 | 0 | 138 | Billy Johnson | 12/18/77 | Cin | 6 | 23.0 | 1 |
| 186 | Derrick Mason | 01/06/02 | Cin | 9 | 20.7 | 2 | 137 | Willard Dewveall (TE) | 12/22/63 | Oak | 7 | 19.6 | 2 |
| 185 | Drew Hill | 11/09/86 | Cin | 10 | 18.5 | 0 | 137 | Derrick Mason \ (| 12/14/03 | Buf | 9 | 15.2 | 0 |
| 182 | Corey Davis | 12/06/20 | Cle | 11 | 16.5 | 1 | 136 | Kenny Britt | 09/11/11 | Jax | 5 | 27.2 | 2 |
| 182 | Charley Frazier | 09/19/65 | BPA | 6 | 30.3 | 2 | 136 | Ken Burrough | 10/17/76 | SD | 5 | 27.2 | 2 |
| 182 | Bill Groman | 11/20/60 | Den | 3 | 60.7 | 2 | 135 | A.J. Brown | 11/24/19 | Jax | 4 | 33.8 | 1 |
| 181 | Charlie Hennigan | 11/29/64 | BPA | 12 | 15.1 | 0 | 135 | Kenny Britt | 09/18/11 | Bal | 9 | 15.0 | 1 |
| 180 | Ken Burrough | 11/06/77 | Chi | 6 | 30.0 | 2 | 135 | Webster Slaughter | 11/07/93 | Sea | 9 | 15.0 | 1 |
| 179 | Mike Montgomery | 10/20/74 | StL | 9 | 19.9 | 1 | 134 | Bill Groman | 11/05/61 | Den | 3 | 44.7 | 2 |
| 177 | Ken Burrough | 11/02/75 | KC | 7 | 25.3 | 2 | 134 | Drew Hill | 11/29/87 | Ind | 7 | 19.1 | 2 |
| 177 | Derrick Mason | 10/12/03 | Hou | 6 | 29.5 | 3 | 133 | Curtis Duncan | 10/18/92 | Den | 5 | 26.6 | 0 |
| 171 | Bill Groman | 11/25/60 | BPA | 9 | 19.0 | 1 | 133 | Charlie Hennigan | 09/14/63 | Den | 4 | 33.3 | 0 |
| 169 | Jared Cook (TE) | 12/24/11 | Jac | 8 | 21.1 | 1 | 133 | Derrick Mason | 12/01/03 | NYJ | 11 | 12.1 | 1 |
| 167 | Tim Smith | 12/16/84 | Cle | 7 | 23.9 | Ö | 132 | Drew Hill | 10/27/85 | StL | 6 | 22.0 | 1 |
| 162 | Kevin Dyson | 09/12/99 | Cin | 9 | 18.0 | 2 | 132 | Alvin Reed (TE) | 10/27/68 | Buf | 4 | 33.0 | 2 |
| 161 | Corey Davis | 09/30/18 | Phi | 9 | 17.9 | 1 | 132 | Kendall Wright | 11/30/14 | Hou | 7 | 18.9 | 1 |
| 160 | Drew Bennett | 12/19/04 | Oak | 13 | 12.3 | 2 | 131 | Sid Blanks (RB) | 09/12/64 | SD | 13 | 10.3 | 0 |
| 160 | Charlie Hennigan | 11/01/64 | Buf | 12 | 13.3 | 0 | 131 | Nate Washington | 09/22/13 | SD | 8 | 16.4 | 0 |
| 159 | Tim Smith | 09/16/84 | SD | 5 | 31.8 | 1 | 130 | Curtis Duncan | 11/18/90 | Cle | 7 | 18.6 | 1 |
| 158 | Charley Frazier | 11/13/66 | BPA | 6 | 26.3 | 2 | 130 | Charlie Hennigan | 10/17/65 | Den | 7 | 18.6 | 0 |
| 156 | Ernest Givins | 11/16/86 | Pit | 8 | 19.5 | 1 | 130 | Butch Woolfolk (RB) | 12/01/85 | Cin | 9 | 14.4 | 1 |
| 155 | Delanie Walker | 11/10/00 | Phi | 5 | 31.0 | 0 | 130 | Nate Washington | 12/01/03 | NO | 6 | 21.7 | 1 |
| 155 | Ernest Givins | 10/05/86 | Det | 5 | 31.0 | 0 | 129 | Ken Burrough | 12/11/11 | Cle | 5 | 25.8 | 1 |
| 155 | Bill Groman | 11/06/60 | Der Den | 7 | 22.1 | 2 | 129 | Mac Haik | 12/21/75 | Buf | 6 | 21.5 | 1 |
| 153 | | 10/02/66 | Den | 5 | 30.8 | 3 | 129 | Drew Hill | 12/07/06 | Cin | 7 | 18.4 | 0 |
| | Charley Frazier | | | | | | | | | | | | 1 |
| 153 | A.J. Brown | 10/25/20 | Pit | 6 5 | 25.5 | 1 2 | 129 | Drew Hill | 10/27/91 | Cin | 6 | 21.5 | 0 |
| 153 | A.J. Brown | 12/08/19 | Oak | | 30.6 | | 128 | Kenny Britt | 12/19/10 | Hou | 6 | 21.3 | |
| 152 | Bill Groman | 11/19/61 | NYT | 5 | 30.4 | 3 | 128 | Kenny Britt | 11/29/09 | Ari | 7 | 18.3 | 1 |
| 151 | Ernest Givins | 10/06/91 | Den | 5 | 30.2 | 0 | 128 | Corey Davis | 11/01/20 | Cin | 8 | 16.0 | 1 |
| 150 | Dave Casper (TE) | 11/30/80 | Cle | 7 | 21.4 | 1 | 128 | Charley Frazier | 09/25/66 | Buf | 6 | 21.3 | 1 |
| 150 | Bill Groman | 12/18/60 | BPA | 7 | 21.4 | 0 | 128 | Ernest Givins | 10/08/89 | NE | 5 | 25.6 | 0 |
| 150 | Jerry LeVias | 11/16/69 | Den | 7 | 21.4 | 1 | 128 | Drew Hill | 10/15/89 | Chi | 5 | 25.6 | 1 |
| 150 | Tim Smith | 12/11/83 | Cle | 7 | 21.4 | 2 | 128 | Mike Holston | 12/20/81 | Pit | 5 | 25.6 | 0 |
| 150 | Kendall Wright | 12/15/13 | Ari | 12 | 12.5 | 0 | 127 | Billy Parks | 11/04/73 | Bal | 5 | 25.4 | 1 |
| 148 | Drew Bennett | 11/14/04 | Chi | 6 | 24.7 | 1 | 127 | Chris Sanders | 12/08/96 | Jac | 7 | 18.1 | 0 |
| 148 | Drew Hill | 10/30/88 | Was | 9 | 16.4 | 3 | 126 | Ernest Givins | 11/22/87 | Cle | 3 | 42.0 | 1 |
| 147 | Justin Gage | 11/16/08 | Jac | 4 | 36.8 | 2 | 125 | Corey Davis | 11/11/18 | NE | 7 | 17.9 | 1 |
| 147 | Chris Sanders | 11/26/95 | Den | 5 | 29.4 | 2 | 125 | Tim Smith | 12/15/85 | Cle | 7 | 17.9 | 1 |
| 147 | Tim Smith | 09/25/83 | Buf | 11 | 13.4 | 0 | 124 | Drew Bennett | 12/05/04 | Ind | 3 | 41.3 | 3 |
| 145 | Ken Burrough | 11/03/74 | NYJ | 7 | 20.7 | 0 | 124 | A.J. Brown | 12/29/19 | Hou | 4 | 31.0 | 1 |
| 145 | Charlie Hennigan | 09/09/62 | Buf | 10 | 14.5 | 2 | 124 | Delanie Walker | 11/13/16 | GB | 9 | 13.8 | 1 |
| 145 | Charlie Hennigan | 10/25/64 | SD | 8 | 18.1 | 2 | 124 | Oliver Williams | 10/18/87 | NE | 9 | 13.8 | 1 |
| 144 | Drew Hill | 11/17/91 | Cle | 11 | 13.1 | 2 | 124 | Roydell Williams | 10/21/07 | Hou | 5 | 24.8 | 0 |
| 143 | Kenny Britt | 12/09/12 | Ind | 8 | 17.9 | 0 | 124 | Butch Woolfolk (RB) | 10/06/85 | Den | 8 | 15.5 | 1 |
| 143 | Charley Frazier | 11/06/64 | BPA | 9 | 15.9 | 1 | 123 | Ken Burrough | 11/18/79 | Cin | 6 | 20.5 | 0 |
| | | | | | | | • | | | | | | |

TOP PERFORMANCES: 100-YARD RECEIVING GAMES

| Yards | Player | Date | Орр | Rec | Avq | TD | Yards | Plaver | Date | Орр | Rec | Avq | TD |
|------------|-----------------------------------|----------------------|------------|--------|--------------|--------|------------|--------------------------------|----------------------|------------|--------|--------------|--------|
| 123 | Bill Groman | 10/22/61 | DLT | 4 | 30.8 | 2 | 109 | Bill Groman | 10/13/61 | BPA | 5 | 21.8 | 1 |
| 123 | Charlie Hennigan | 12/17/61 | Oak | 5 | 24.6 | 0 | 109 | Charlie Hennigan | 09/24/61 | SD | 6 | 18.2 | 0 |
| 123 | Charlie Hennigan | 11/19/61 | NYT | 8 | 15.4 | 1 | 109 | Charlie Hennigan | 10/08/61 | Buf | 4 | 27.3 | 0 |
| 123 | Charlie Hennigan | 09/28/63 | Buf | 8 | 15.4 | 3 | 109 | Drew Hill | 12/20/87 | Pit | 4 | 27.3 | 2 |
| 123 | Drew Hill | 09/23/90 | Ind | 10 | 12.3 | 0 | 109 | Drew Hill | 12/27/87 | Cin | 6 | 18.2 | 0 |
| 123 | Webster Slaughter | 12/24/94 | NYJ | 8 | 15.4 | 0 | 109 | Justin Hunter | 11/24/13 | Oak | 6 | 18.2 | 1 |
| 122 | Ken Burrough | 12/19/71 | SD | 4 | 30.5 | 1 | 109 | Derrick Mason | 09/08/02 | Phi | 7 | 15.6 | 0 |
| 122 | Billy Cannon (RB) | 11/19/61 | NYT | 7 | 17.4 | 3 | 109 | Delanie Walker | 11/19/15 | Jac | 8 | 13.6 | 0 |
| 122 122 | Charlie Hennigan | 12/08/63 | BPA | 9 8 | 13.6 | 2 1 | 108 | Willard Dewveall (TE) | 12/17/61 | Oak LAA | 3 9 | 36.0 | 2 1 |
| 122 | Haywood Jeffires Jerry LeVias | 11/24/91 10/26/69 | Pit Den | o 4 | 15.3 30.5 | 1 | 108 108 | Ernest Givins Ernest Givins | 09/11/88 12/14/86 | Min | 6 | 12.0 18.0 | 1 |
| 122 | Derrick Mason | 12/02/01 | Cle | 3 | 40.7 | 2 | 108 | Ronnie Harmon (RB) | 11/10/96 | NO | 7 | 15.4 | 1 |
| 122 | Rishard Matthews | 11/20/16 | Ind | 9 | 13.6 | 0 | 108 | Charlie Hennigan | 10/22/61 | DLT | 4 | 27.0 | 1 |
| 122 | Alvin Reed (TE) | 09/29/68 | Oak | 8 | 15.3 | 0 | 108 | Webster Slaughter | 12/05/93 | Atl | 8 | 13.5 | 1 |
| 121 | Derrick Mason | 12/19/04 | Oak | 9 | 13.4 | 1 | 108 | Tim Smith | 12/02/84 | Pit | 7 | 15.4 | 0 |
| 120 | Dave Casper (TE) | 12/21/80 | Min | 7 | 17.1 | 1 | 107 | Ken Burrough | 10/10/76 | Den | 5 | 21.4 | 0 |
| 120 | Tim Smith | 12/08/85 | NYG | 7 | 17.1 | 1 | 107 | Billy Cannon (RB) | 12/02/62 | Den | 5 | 21.4 | 2 |
| 120 | Butch Woolfolk (RB) | 09/08/85 | Mia | 3 | 40.0 | 1 | 107 | Ernest Givins | 09/26/93 | LAN | 3 | 35.7 | 1 |
| 119 | Charley Frazier | 11/20/66 | Buf | 4 | 29.8 | 1 | 107 | Drew Hill | 11/15/87 | Pit | 4 | 26.8 | 1 |
| 119 | Ernest Givins | 12/18/88 | Cle | 6 | 19.8 | 0 | 107 | Derrick Mason | 12/16/01 | GB | 8 | 13.4 | 1 |
| 119 | Dorial Green-Beckham | 12/06/15 | Jax | 5 | 23.8 | 1 | 107 | Alvin Reed (TE) | 09/09/68 | KC | 4 | 26.8 | 0 |
| 119 | Charlie Hennigan | 09/19/64 | Oak | 7 | 17.0 | 1 | 107 | Tim Smith | 11/11/84 | KC | 8 | 13.4 | 0 |
| 119 | Alvin Reed (TE) | 10/20/69 | NYJ | 7 | 17.0 | 0 | 107 | Damian Williams | 11/13/11 | Car | 5 | 21.4 | 1 |
| 118 | Ernest Givins | 11/20/88 | Pho | 5 | 23.6 | 2 | 106 | Drew Bennett | 09/10/06 | NYJ | 8 | 13.3 | 0 |
| 118 | Derrick Mason | 09/15/02 | Dal | 7 | 16.9 | 0 | 106 | Ken Burrough | 12/03/72 | Atl | 4 | 26.5 | 0 |
| 118 117 | Kalif Raymond | 09/27/20 | Min | 3 7 | 39.3 | 0 0 | 106 106 | Charley Frazier Bill Groman | 10/20/63 | Buf NYT | 3 6 | 35.3 | 1 0 |
| 117 | Ken Burrough Ernest Givins | 11/04/73 09/13/87 | Bal LAN | 6 | 16.7 19.5 | 1 | 106 | Gary Wellman | 10/09/60 01/02/94 | NYJ | 8 | 17.7 13.3 | 0 |
| 117 | Bill Groman | 11/12/61 | BPA | 6 | 19.5 | 1 | 106 | Lorenzo White (RB) | 09/13/92 | Ind | 4 | 26.5 | 1 |
| 117 | Haywood Jeffires | 09/06/92 | Pit | 7 | 16.7 | 0 | 105 | Mike Barber (TE) | 11/10/80 | NE | 3 | 35.0 | 1 |
| 117 | Nate Washington | 12/22/13 | Jac | 6 | 19.5 | 1 | 105 | Drew Bennett | 09/21/03 | NO | 8 | 13.1 | 1 |
| 117 | Nate Washington | 11/21/10 | Was | 5 | 23.4 | 0 | 105 | Kenny Britt | 10/04/09 | Jac | 7 | 15.0 | 0 |
| 117 | Nate Washington | 10/31/10 | SD | 4 | 29.3 | 1 | 105 | Chris Brown (RB) | 11/27/05 | SF | 3 | 35.0 | 1 |
| 116 | Derrick Mason | 12/01/02 | NYG | 12 | 9.7 | 1 | 105 | Rishard Matthews | 12/18/16 | KC | 4 | 26.3 | 0 |
| 116 | Ben Troupe (TE) | 12/18/05 | Sea | 6 | 19.3 | 0 | 105 | Carl Pickens | 09/24/00 | Pit | 2 | 52.5 | 0 |
| 115 | Drew Bennett | 11/12/06 | Bal | 6 | 19.2 | 0 | 105 | Bo Scaife (TE) | 09/07/08 | Jac | 6 | 17.5 | 0 |
| 115 | Bill Groman | 09/11/60 | Oak | 6 | 19.2 | 1 | 105 | Nate Washington | 09/29/13 | NYJ | 4 | 26.3 | 2 |
| 115 | Nate Washington | 11/20/11 | Atl | 9 | 12.8 | 2 | 105 | Lorenzo White (RB) | 12/20/92 | Cle | 6 | 17.5 | 0 |
| 114 | Jim Beirne | 11/09/69 | Cin | 6 | 19.0 | 2 | 104 | Kevin Dyson | 09/10/00 | KC | 6 | 17.3 | 1 |
| 114 | A.J. Brown | 12/15/19 | Hou | 8 | 14.3 | 1 | 104 | Justin Gage | 12/30/07 | Ind | 7 | 14.9 | 0 |
| 114 | Billy Cannon (RB) | 12/10/61 | NYT | 5 | 22.8 | 2 | 104 | Justin Gage | 12/21/08 | Pit | 5 | 20.8 | 1 |
| 114 | Drew Hill | 12/21/86 | Buf | 5 | 22.8 | 0 | 104 | Ernest Givins | 10/16/88 | Pit | 5 | 20.8 | 1 |
| 114 | Justin Hunter | 12/08/13 | Den | 4 | 28.5 | 1 | 104 | Leonard Harris | 10/11/87 | Cle | 6 | 17.3 | 0 |
| 114 114 | Derrick Mason | 11/25/01 01/01/17 | Pit Hou | 7 9 | 16.3 12.7 | 0 1 | 104 104 | Charlie Hennigan | 11/15/64 11/28/76 | Oak Atl | 6 5 | 17.3 20.8 | 0 1 |
| 114 | Rishard Matthews Rishard Matthews | 11/16/17 | Pit | 5 | 22.6 | 1 | 104 | Billy Johnson Derrick Mason | 09/19/04 | Ind | 8 | 13.0 | 0 |
| 114 | Bob McLeod (TE) | 12/09/62 | Oak | 5 | 22.8 | 1 | 104 | Chris Sanders | 09/19/04 | Cin | 2 | 52.0 | 2 |
| 113 | Drew Bennett | 12/10/06 | Hou | 6 | 18.8 | 0 | 104 | Taywan Taylor | 12/02/18 | NYJ | 3 | 34.7 | 0 |
| 113 | Corey Davis | 11/22/20 | Bal | 5 | 22.6 | 0 | 103 | Jim Beirne | 11/28/68 | KC | 4 | 25.8 | 1 |
| 113 | Anthony Firkser (TE) | 10/18/20 | Hou | 8 | 14.1 | 1 | 103 | Drew Hill | 12/08/85 | NYG | 6 | 17.2 | 0 |
| 113 | Dorial Green-Beckham | | NE | 6 | 18.8 | 0 | 103 | Haywood Jeffires | 09/11/94 | Dal | 6 | 17.2 | 0 |
| 113 | Charlie Hennigan | 09/09/61 | Oak | 4 | 28.3 | 1 | 103 | Derrick Mason | 10/01/00 | NYG | 6 | 17.2 | 1 |
| 113 | Charlie Hennigan | 11/25/60 | BPA | 7 | 16.1 | 0 | 103 | Jared Cook (TE) | 12/18/11 | Ind | 9 | 11.4 | 0 |
| 113 | Drew Hill | 11/24/88 | Dal | 9 | 12.6 | 1 | 103 | Kendall Wright | 11/24/13 | Oak | 6 | 17.2 | 1 |
| 112 | A.J. Brown | 12/13/20 | Jax | 7 | 16.0 | 1 | 102 | Dave Casper (TE) | 12/19/82 | Phi | 5 | 20.4 | 1 |
| 112 | Ken Burrough | 12/14/75 | Oak | 4 | 28.0 | 2 | 102 | Willie Frazier (TE) | 11/06/64 | BPA | 2 | 51.0 | 1 |
| 112 | Pat Coleman | 09/25/94 | Cin | 4 | 28.0 | 0 | 102 | Ernest Givins | 11/23/86 | Ind | 7 | 14.6 | 0 |
| 112 | Kevin Dyson | 11/25/01 | Pit | 4 | 28.0 | 1 | 102 | Bill Groman | 10/23/60 | NYT | 5 | 20.4 | 3 |
| 112 | John White (TE) | 09/24/61 | SD | 6 | 18.7 | 1 | 102 | Drew Hill | 11/26/90 | Buf | 6 | 17.0 | 0 |
| 112 | Nate Washington | 09/23/12 | Det | 3 | 37.3 | 1 | 102 | Drew Hill | 12/13/87 | NO | 4 | 25.5 | 0 |
| 111 111 | Ken Burrough Charlie Hennigan | 10/26/75 11/22/64 | Det KC | 3 8 | 37.0 13.9 | 1 2 | 102 102 | Chris Sanders Tim Smith | 12/01/96 09/09/84 | NYJ Ind | 3 6 | 34.0 17.0 | 1 0 |
| 110 | Kevin Dyson | 12/02/01 | Cle | 6 | 18.3 | 0 | 102 | Yancey Thigpen | 09/09/84 | Jac | 6 | 17.0 | 2 |
| 110 | Charlie Hennigan | 11/13/60 | LAC | 8 | 13.8 | 0 | 102 | Nate Washington | 12/14/14 | NYJ | 6 | 17.0 | 0 |
| 110 | Jerry LeVias | 12/06/69 | NYJ | 9 | 12.2 | 1 | 102 | A.J. Brown | 11/08/20 | Chi | 4 | 25.3 | 1 |
| 110 | Webster Slaughter | 09/18/94 | Buf | 4 | 27.5 | 0 | 101 | Corey Davis | 09/14/20 | Den | 7 | 14.4 | 0 |
| 109 | Drew Bennett | 10/03/04 | SD | 9 | 12.1 | 0 | 101 | Ernest Givins | 10/14/90 | Cin | 6 | 16.8 | 1 |
| 109 | Ken Burrough | 11/11/79 | Oak | 3 | 36.3 | 2 | 101 | Bill Groman | 12/10/61 | NYT | 5 | 20.2 | 0 |
| 109 | Eddie George (RB) | 11/26/00 | Jac | 7 | 15.6 | 0 | 101 | Bill Groman | 12/11/60 | Buf | 3 | 33.7 | 1 |
| 109 | Ernest Givins | 09/09/90 | Atl | 4 | 27.3 | 2 | 101 | Charlie Hennigan | 10/01/61 | DLT | 3 | 33.7 | 1 |
| | | | | | | | | | | | | | |

| | | IUP | PRI | JKIVI: | ANLE | 2: In | |
|-------|------------------|----------|-----|--------|------|-------|--|
| Yards | Player | Date | Орр | Rec | Avg | TD | |
| 101 | Charlie Hennigan | 09/07/63 | Oak | 7 | 14.4 | 1 | |
| 101 | Drew Hill | 11/05/89 | Det | 9 | 11.2 | 1 | |
| 101 | Drew Hill | 11/08/87 | SF | 4 | 25.3 | 0 | |
| 101 | Mike Holston | 11/29/81 | Atl | 8 | 12.6 | 1 | |
| 101 | Roy Hopkins (RB) | 11/08/70 | KC | 6 | 16.8 | 0 | |
| 101 | Brandon Jones | 12/24/06 | Buf | 5 | 20.2 | 1 | |
| 101 | Jerry LeVias | 11/29/70 | Den | 3 | 33.7 | 2 | |
| 101 | Jerry LeVias | 11/23/69 | Mia | 4 | 25.3 | 1 | |
| 101 | Chris Sanders | 10/18/98 | Cin | 3 | 33.7 | 0 | |
| 101 | Tajaé Sharpe | 10/21/18 | LAC | 7 | 14.4 | 0 | |
| 101 | Tim Smith | 10/21/84 | SF | 6 | 16.8 | 1 | |
| 101 | Kendall Wright | 09/13/15 | TB | 4 | 25.3 | 1 | |
| 100 | Dave Casper (TE) | 11/28/82 | NE | 6 | 16.7 | 1 | |
| 100 | Curtis Duncan | 12/13/92 | GB | 6 | 16.7 | 0 | |
| 100 | Charley Frazier | 09/03/66 | Den | 6 | 16.7 | 3 | |
| | | | | | | | |

| Yards | Player | Date | Opp | Rec | Avg | TD |
|-------|--------------------|----------|-----|-----|------|----|
| 100 | A.J. Brown | 09/08/19 | Cle | 3 | 33.3 | 0 |
| 100 | Ernest Givins | 10/25/92 | Cin | 8 | 12.5 | 1 |
| 100 | Ernest Givins | 11/26/92 | Det | 4 | 25.0 | 0 |
| 100 | Bill Groman | 10/29/61 | Buf | 2 | 50.0 | 2 |
| 100 | Drew Hill | 11/20/88 | Pho | 5 | 20.0 | 1 |
| 100 | Chris Johnson (RB) | 11/15/09 | Buf | 9 | 11.1 | 0 |
| 100 | Charlie Joiner | 10/25/70 | SD | 5 | 20.0 | 1 |
| 100 | Chris Sanders | 12/19/99 | Atl | 5 | 20.0 | 1 |
| 100 | Chris Sanders | 12/14/97 | Bal | 7 | 14.3 | 0 |
| 100 | Chris Sanders | 10/13/96 | Atl | 4 | 25.0 | 1 |
| 100 | Frank Wycheck (TE) | 10/21/01 | Det | 7 | 14.3 | 1 |

CAREER 100-YARD RECEIVING GAMES

| ľ | CARLER 100 TA | ND INDICEIV |
|--------|----------------------------|----------------|
| No. | Player | W-L-T |
| 26 | Charlie Hennigan | 12-14-0 |
| 24 | Drew Hill | 15-9-0 |
| 18 | Ernest Givins | 7-11-0 |
| 14 | Ken Burrough | 12-2-0 |
| 13 | Derrick Mason | 7-6-0 |
| 10 | Tim Smith | 3-7-0 |
| 9 | Drew Bennett | 3-6-0 |
| 9 | Nate Washington | 4-5-0 |
| 8 | A.J. Brown | 6-2-0 |
| 8 | Charles Frazier | 3-5-0 |
| 8 | Bill Groman | 8-0-0 |
| 8 | Chris Sanders | 6-2-0 |
| 7 | Kenny Britt | 4-3-0 |
| 6 | Corey Davis | 4-2-0 |
| 6 | Haywood Jeffires | 3-3-0 |
| 5 | Jerry LeVias | 3-1-1 |
| 5 | Kendall Wright | 3-2-0 |
| 4 | Kevin Dyson | 3-1-0 |
| 4 | Rishard Matthews | 2-2-0 |
| 4 | Alvin Reed | 1-3-0 |
| 4 | Webster Slaughter | 2-2-0 |
| 4 | Delanie Walker | 1-3-0 |
| 3 | Curtis Duncan | 1-2-0 |
| 3 | Justin Gage | 3-0-0 |
| 2 | Mike Barber | 2-0-0 |
| 2 | Jim Bierne | 0-1-1 |
| 2 | Jared Cook | 1-1-0 |
| 2 | Willard Dewveall | 1-1-0 |
| 2 | Dorial Green-Beckham | 1-1-0 |
| 2 | Justin Hunter | 1-1-0 |
| 2 | Billy Johnson | 2-0-0 |
| 2 | Charlie Joiner | 0-1-1 |
| 2 | Yancey Thigpen | 0-2-0 |
| 2 | Lorenzo White | 2-0-0 |
| 2 | Butch Woolfolk | 1-1-0 |
| 1 | Sid Blanks | 0-1-0 |
| 1 | Chris Brown | 1-0-0 |
| 1 | Pat Coleman | 1-0-0 |
| 1 | Anthony Firkser | 1-0-0 |
| 1 | Willie Fraizer | 1-0-0 |
| 1 | Eddie George | 0-1-0 |
| 1 | Mac Haik | 1-0-0 |
| 1 | Ronnie Harmon | 1-0-0 |
| 1 | Leonard Harris | 1-0-0 |
| 1 | Mike Holston | 0-1-0 |
| 1 | Roy Hopkins | 0-1-0 |
| 1 | Chris Johnson | 1-0-0 |
| • | Brandon Jones | 1-0-0 |
| 1 1 | Mike Montgomery Dave Parks | 0-1-0 1-0-0 |
| 1 | Carl Pickens | 1-0-0 1-0-0 |
| ' | Call Lionella | 1-0-0 |

CAREER 100-YARD RECEIVING GAMES

| No. | Player | W-L-T | |
|-----|------------------|-------|--|
| 1 | Kalif Raymond | 1-0-0 | |
| 1 | Bo Scaife | 1-0-0 | |
| 1 | Tajaé Sharpe | 0-1-0 | |
| 1 | Taywan Taylor | 1-0-0 | |
| 1 | Ben Troupe | 0-1-0 | |
| 1 | Gary Wellman | 1-0-0 | |
| 1 | John White | 0-1-0 | |
| 1 | Damian Williams | 1-0-0 | |
| 1 | Oliver Williams | 0-1-0 | |
| 1 | Roydell Williams | 1-0-0 | |
| 1 | Frank Wycheck | 1-0-0 | |

CAREER 100-YARD RUSHING GAMES

| No. | Player | W-L-T |
|-----------------------|----------------|---------|
| 39 | Earl Campbell | 28-11-0 |
| 36 | Eddie George | 30-6-0 |
| 35 | Chris Johnson | 26-9-0 |
| 18 | Derrick Henry | 16-2-0 |
| 11 | Hoyle Granger | 8-2-1 |
| 8 | Mike Rozier | 6-2-0 |
| 7 | Chris Brown | 4-3-0 |
| 7 | LenDale White | 6-1-0 |
| 7 | Lorenzo White | 4-3-0 |
| 6 | Gary Brown | 6-0-0 |
| 6 | Ronnie Coleman | 5-1-0 |
| 6 | DeMarco Murray | 4-2-0 |
| 6 | Charlie Tolar | 6-0-0 |
| 6 | Travis Henry | 3-3-0 |
| 5 | Billy Cannon | 5-0-0 |
| 3 | Rob Carpenter | 2-1-0 |
| 3 | Larry Moriarty | 2-1-0 |
| 3 2 2 2 2 | Dave Smith | 3-0-0 |
| 2 | Sid Blanks | 2-0-0 |
| 2 | Woody Campbell | 2-0-0 |
| 2 | Allen Pinkett | 2-0-0 |
| | Rodney Thomas | 2-0-0 |
| 1 | Ode Burrell | 0-1-0 |
| 1 | Joe Dawkins | 0-1-0 |
| 1 | Don Hardeman | 1-0-0 |
| 1 | Skip Hicks | 1-0-0 |
| 1 | Roy Hopkins | 1-0-0 |
| 1 | Marcus Mariota | 1-0-0 |
| 1 | Paul Robinson | 0-1-0 |
| 1 | Fred Willis | 0-1-0 |
| 1 | Butch Woolfolk | 1-0-0 |
| | | |
| | | |

| CAREER | 200 | _VXDN | DACCI | MC | CAMEC |
|------------|--------|-------|-------|----|------------|
| 17:1111111 | -11111 | | | | ·/:\VI-7-1 |

| No. | Player | W-L-T | No. | Player | W-L-T |
|-----|------------------|---------|-----|-------------------|-------|
| 38 | Warren Moon | 20-18-0 | 1 | Pete Beathard | 0-0-1 |
| 15 | George Blanda | 5-10-0 | 1 | Chris Chandler | 1-0-0 |
| 10 | Steve McNair | 4-6-0 | 1 | Kerry Collins | 0-1-0 |
| 8 | Marcus Mariota | 3-5-0 | 1 | Lynn Dickey | 1-0-0 |
| 6 | Ryan Tannehill | 5-1-0 | 1 | Zach Mettenberger | 0-1-0 |
| 3 | Matt Hasselbeck | 3-0-0 | 1 | Gifford Nielsen | 1-0-0 |
| 3 | Jake Locker | 1-2-0 | 1 | Jerry Rhome | 0-1-0 |
| 3 | Billy Volek | 0-3-0 | 1 | Ken Stabler | 0-1-0 |
| 3 | Dan Pastorini | 0-3-0 | 1 | Don Trull | 0-1-0 |
| 2 | Cody Carlson | 1-1-0 | | | |
| 2 | Ryan Fitzpatrick | 1-1-0 | | | |
| 2 | Jacky Lee | 1-0-1 | | | |
| 2 | Archie Manning | 0-2-0 | | | |
| 2 | Neil O'Donnell | 1-1-0 | | | |
| 2 | Vince Young | 1-1-0 | | | |

TOP PERFORMANCES BY TEAMMATES

GAMES WITH MORE THAN ONE 100-YARD RUSHER

| Dec. 15, 1962 | @ New York, Billy Cannon (9-103) and Charlie Tolar (29-107) |
|---------------|---|
| Nov. 12, 1967 | @ Denver, Woody Campbell (16-101) and Hoyle Granger (22-142) |
| Dec. 3, 1967 | vs. Miami, Woody Campbell (18-141) and Hoyle Granger (25-111) |
| Sep. 28, 1975 | vs. San Diego, Ronnie Coleman (16-112) and Don Hardeman (27-107) |
| Nov. 27, 1977 | vs. Kansas City, Rob Carpenter (14-149) and Ronnie Coleman (15-101) |
| Oct. 19, 2008 | @ Kansas City, Chris Johnson (18-168) and LenDale White (17-149) |
| Nov 27 2008 | @ Detroit Chris Johnson (16-125) and LenDale White (23-106) |

GAMES WITH MORE THAN ONE 100-YARD RECEIVER

| Nov. 25, 1960 | @ Boston, Bill Groman (9-171) and Charlie Hennigan (7-113) |
|---------------|---|
| Sep. 24, 1961 | @ San Diego, Charlie Hennigan (6-109) and John White (6-112) |
| Oct. 13, 1961 | @ Boston, Bill Groman (8-148) and Charlie Hennigan (13-272) |
| Oct. 22, 1961 | vs. Dallas, Bill Groman (4-123) and Charlie Hennigan (4-108) |
| Sep. 12, 1964 | @ San Diego, Sid Banks (12-131) and Charlie Hennigan (7-104) |
| Nov. 6, 1964 | @ Boston, Charles Frazier (9-143) and Willie Frazier (2-102) |
| Nov. 4, 1973 | @ Baltimore, Ken Burrough (7-117) and Dave Parks (5-127) |
| Nov. 20, 1978 | vs. Miami, Mike Barber (4-112) and Ken Burrough (6-103) |
| Nov. 20, 1988 | vs. Phoenix, Ernest Givens (5-118) and Drew Hill (5-100) |
| Nov. 25, 2001 | vs. Pittsburgh, Kevin Dyson (4-112) and Derrick Mason (7-114) |
| Dec. 2, 2001 | @ Cleveland, Kevin Dyson (6-110) and Derrick Mason (3-122) |
| Dec. 19, 2004 | @ Oakland, Derrick Mason (9-121) and Drew Bennett (13-160) |
| Nov. 24, 2013 | @ Oakland, Justin Hunter (6-109) and Kendall Wright (6-103) |

GAMES WITH 300-YARD PASSER, TWO 100-YARD RECEIVERS

| Nov. 25, 1960 | at Boston, Jackie Lee (331 yards passing), Bill Groman (171 receiving), Charlie Hennigan (113 receiving) |
|---------------|---|
| Oct. 13, 1961 | at Boston, Jacky Lee (457 yards passing), Charlie Hennigan (272 receiving), Bill Groman (148 receiving) |
| Nov. 6, 1964 | at Boston, George Blanda (328 yards passing), Charles Frazier (143 receiving), Willie Frazier (102 receiving) |
| Nov. 4, 1973 | at Baltimore, Lynn Dickey (340 yards passing), Dave Parks (127 receiving), Ken Burrough (117 receiving) |
| Nov. 25, 2001 | vs. Pittsburgh, Steve McNair (334 yards passing), Derrick Mason (114 receiving), Kevin Dyson (112 receiving) |
| Dec. 19, 2004 | at Oakland, Billy Volek (492 yards passing), Drew Bennett (160 receiving), Derrick Mason (121 receiving) |
| Nov. 24, 2013 | at Oakland, Ryan Fitzpatrick (320 yards passing), Justin Hunter (109 receiving), Kendall Wright (103 receiving) |

TOP PERFORMANCES BY TEAMMATES

GAMES WITH 100-YARD RUSHER, 100-YARD RECEIVER & 300-YARD PASSER

| Dec. 17, 1961 | at Oakland, George Blanda (350 yards passing), Billy Cannon (145 rushing), Charlie Hennigan (123 receiving), Willard Dewveall |
|----------------|---|
| | (108 receiving) |
| Sep. 4, 1983 | vs. Green Bay, Archie Manning (348 yards passing), Earl Campbell (123 rushing), Tim Smith (197 receiving) |
| Nov. 29, 1987 | at Indianapolis, Warren Moon (327 yards passing), Mike Rozier (122 rushing), Drew Hill (134 receiving) |
| Nov. 26, 1990 | vs. Buffalo, Warren Moon (300 yards passing), Lorenzo White (125 rushing), Drew Hill (102 receiving) |
| Sep. 6, 1992 | vs. Pittsburgh, Warren Moon (330 yards passing), Lorenzo White (100 rushing) and Haywood Jeffires (117 receiving) |
| Nov. 29, 2009 | vs. Arizona, Vince Young (387 yards passing), Chris Johnson (154 rushing) and Kenny Britt (128 receiving) |
| Dec. 8, 2019 | at Oakland, Ryan Tannehill (391 yards passing), Derrick Henry (103 rushing) and A.J. Brown (153 receiving) |
| Sept. 27, 2020 | at Minnesota, Ryan Tannehill (321 yards passing), Derrick Henry (119 rushing) and Kalif Raymond (118 receiving) |
| Oct. 18, 2020 | vs. Houston, Ryan Tannehill (366 yards passing), Derrick Henry (212 rushing) and Anthony Firkser (113 receiving) |

LARGEST WIN/LOSS MARGINS LARGEST MARGIN OF DEFEAT LARGEST MARGIN OF VICTORY MARGIN **MARGIN SCORE** DATE **OPPONENT** DATE **OPPONENT SCORE** 55 points 55-0 9/9/61 OAKLAND 59 points 59-0 10/18/09 at New England 2. 47 points 47-0 11/6/77 **CHICAGO** 2. 54 points 61-7 12/17/89 at Cincinnati 3. 44 points 58-14 12/9/90 **CLEVELAND** 3. 48 points 55-7 12/23/12 at Green Bay 4. 42 points 55-13 11/5/61 at Denver 4. 44 points 44-0 11/1/70 at St. Louis 5. 40 points 12/13/09 ST. LOUIS 44 points 12/17/72 CINCINNATI 47-7 61-17 39 points 56-17 10/14/62 N.Y. TITANS 6. 43 points 10/1/17 at Houston 6. 57-14 38 points 45-7 9/3/66 **DENVER** 7. 42 points 45-3 11/1/63 at Boston 8. 37 points 47-10 11/27/08 42 points 52-10 12/20/70 at Detroit at Dallas 9. 36 points 49-13 11/19/61 N.Y. TITANS 42 points 45-3 9/18/88 at N.Y. Jets 10.35 points 41-6 12/11/88 CINCINNATI 10.41 points 55-14 11/6/83 **CINCINNATI** 35 points 41 points 38-3 11/14/93 at Cincinnati 51-10 10/13/74 at Minnesota 12.34 points 37-3 11/11/12 at Miami 12.39 points 52-13 9/18/66 at N.Y. Jets 34 points 44-10 at N.Y. Titans 13.34 points 34-0 10/9/72 OAKLAND 12/15/62 13.32 points 12/10/00 CINCINNATI 34 points 34-0 35-3 11/26/89 at Kansas City 32 points 35-3 10/27/91 CINCINNATI 34 points 41-7 10/23/11 **HOUSTON** 32 points 39-7 10/1/89 16.33 points 11/22/87 CLEVELAND MIAMI 40-7 33 points 9/17/06 at San Diego 40-7