

ASCENSION SAINT THOMAS SPORTS PARK | 460 Great Circle Road | Nashville, TN 37228 | 615-565-4100 | TennesseeTitans.com | @Titans

ROBBIE BOHREN Vice President of Football Communications | DWIGHT SPRADLIN Director of Media Relations JARED PUFFER Media Relations Manager | KIM SMITH Media Relations Coordinator

FOR IMMEDIATE RELEASE



TITANS HOST TEXANS ON CHRISTMAS EVE



DECEMBER 19, 2022

Tennessee Titans (7-7) vs. Houston Texans (1-12-1)

Saturday, Dec. 24, 2022 • Noon CST • Nissan Stadium • Nashville, Tenn. • TV: CBS (WTVF-5)

NASHVILLE — The Tennessee Titans (7-7) host the Houston Texans (1-12-1) this week in a Christmas Eve divisional battle. Kickoff at Nissan Stadium (capacity 69,143) is scheduled for noon CST on Saturday, Dec. 24.

This is the second of two annual games between the AFC South rivals. On Oct. 30, the Titans visited NRG Stadium and defeated the Texans by a final score of 17-10. It was the Titans' fourth win in a five-game span against Houston.

The Titans will be playing their first Saturday game in the regular season since 2018, when they hosted Washington and prevailed 25-16.

THE BROADCAST

The contest will be regionally televised on CBS, including Nashville affiliate WTVF NewsChannel 5. The broadcast team includes play-by-play announcer **Andrew Catalon**, analyst **James Lofton** and reporter **Amanda Renner**.

Fans in Nashville can stream live Titans games with the newly-launched NFL+ subscription service, which offers <u>access to all local games and all primetime games on phones and tablets</u>, live local and national audio for every NFL game, and more.

The Titans Radio Network and Nashville flagship 104.5 The Zone carry all Titans games across the Mid-South with the "Voice of the Titans" **Mike Keith**, analyst **Dave McGinnis**, sideline reporter **Amie Wells** and gameday host **Rhett Bryan**.

TITANS HOLD ONE-GAME DIVISION LEAD WITH THREE WEEKS REMAINING

The Titans traveled to Los Angeles last week to face the Chargers with hopes of preventing their first four-game losing skid since **Mike Vrabel** became head coach in 2018. Trailing by seven points in the final minute of the fourth quarter, quarterback **Ryan Tannehill** engineered a game-tying drive that culminated with his one-yard quarterback sneak for a touchdown. The extra point knotted the score at 14-14 with 48 seconds on the clock, but it left the Chargers just enough time to produce their own late-game heriocs. **Cameron Dicker's** 43-yard field goal sent the Titans home with a 17-14 defeat.

Running back **Derrick Henry**, appearing in his 100th career regular-season game, totaled 163 scrimmage yards at Los Angeles. He rushed for 104 yards and one touchdown and added a team-high 59 receiving yards. It was his third career game in which he totaled at least 100 rushing yards and 50 receiving yards. In the process, he became the seventh player in NFL history to record 8,000 rushing yards (8,100) and 75 rushing touchdowns (77) within his first 100 NFL games, joining **Eric Dickerson**, **Jim Brown, Emmitt Smith, Shaun Alexander, LaDainian Tomlinson** and **Adrian Peterson**.

With three weeks remaining in the regular season, the Titans have a one-game lead in their division, ahead of the 6-8 Jaguars and 4-9-1 Indianapolis Colts. The Texans have already been eliminated from contention. After playing the Texans, the Titans host the Dallas Cowboys (Dec. 29) before finishing the regular season with a rematch against the Jaguars in Jacksonville (Jan. 7 or 8). Prior to hosting the Titans in Week 18, the Jaguars have road games at the New York Jets (Dec. 22) and Houston (Jan. 1). The Colts' final three games are at home against the Chargers (Dec. 26), at the New York Giants (Jan. 1) and at home against the Texans (Jan. 7 or 8).

THE TEXANS

The Texans are in their first season under **Lovie Smith**, who was promoted to head coach after serving as Houston's associate head coach/defensive coordinator in 2021. This is his 12th NFL season as a head coach, having spent nine years with the Chicago Bears (2004-12) and two campaigns with the Tampa Bay Buccaneers (2013-14).

Smith's team hosted the Kansas City Chiefs last week and lost by a final score of 30-24. The Texans pushed the game to overtime before Chiefs running back **Jerick McKinnon** ended the contest with a walk-off rushing touchdown of 26 yards.

Davis Mills has started at quarterback in 12 of Houston's 14 games this season, including the initial Titans-Texans matchup. Last week against the Chiefs, the second-year veteran passed for 121 yards and two touchdowns and added a rushing score.

2022 TITANS SCHEDULE

REGULAR SEASON					
			Kickoff/	TV/	
Day	Date	Opponent	Result	Score	
Sun	9/11	N.Y. GIANTS	L	20-21	
Mon	9/19	at Buffalo	L	7-41	
Sun	9/25	LAS VEGAS	W	24-22	
Sun	10/2	at Indianapolis	W	24-17	
Sun	10/9	at Washington	W	21-17	
Sun	10/16	BYE			
Sun	10/23	INDIANAPOLIS	W	19-10	
Sun	10/30	at Houston	W	17-10	
Sun	11/6	at Kansas City	L (OT)	17-20	
Sun	11/13	DENVER	W	17-10	
Thu	11/17	at Green Bay	W	27-17	
Sun	11/27	CINCINNATI	×L	16-20	
Sun	12/4	at Philadelphia	L	10-35	
Sun	12/11	JACKSONVILLE	L	22-36	
Sun	12/18	at L.A. Chargers	L	14-17	
Sat	12/24	HOUSTON	Noon	CBS	
Thu	12/29	DALLAS	7:15 p.m.	Prime Video	
Sat/Su	n 1/7-1/8	at Jacksonville	TBD	TBD	

All kickoff times Central

All games on Titans Radio Network (flagship 104.5 The Zone)

AFC SOUTH STANDINGS

TEAM	W	L	T	PCT	CONF	DIV
Tennessee Titans	7	7	0	.500	5-5-0	3-1-0
Jacksonville Jaguars	6	8	0	.429	5-4-0	2-2-0
Indianapolis Colts	4	9	1	.321	4-5-1	1-3-1
Houston Texans	1	12	1	.107	1-7-1	1-1-1

LAST WEEK: Ind 36 at Min 39 (OT), KC 30 at Hou 24 (OT), Dal 34 at Jax 40 (OT), Ten 14 at LAC 17

THIS WEEK (central time): Jax at NYJ (Thu 7:15), Hou at Ten (Sat 12:00), LAC at Ind (Mon 7:15)

<u>NEXT WEEK (central time):</u> Dal at Ten (Thu 7:15), Jax at Hou (Sun 12:00), Ind at NYG (Sun 12:00)

GAME INFORMATION

Date of Game	Saturday, Dec. 24, 2022
Kickoff Time	Noon CST
Venue	Nissan Stadium
Location	Nashville, Tenn.
Opened in	
Surface	
Capacity	
Home Team	
Website	
	www.TennesseeTitans.com/Media
	1960 (1960-96 Houston Oilers; 1997-98 Tennessee Oilers)
Ownership	Amy Adams Strunk (Chairman, Board of Directors); Kenneth S. Adams, IV (Board of Directors); Barclay Adams; Susan Lewis
President/CEO	Burke Nihill
Head Coach	Mike Vrabel (since 2018)
Defensive Coordinator	Shane Bowen
Offensive Coordinator	Todd Downing
2022 NFL Offensive Rank	29 (Total), 15 (Rush), 29 (Pass)
2022 NFL Defensive Rank	
Visiting Team	Houston Texans (1-12-1)
Website	
Franchise since	
Co-Founder & Senior Chair	
Chairman & CEO	
General Manager	
Head Coach	
Offensive Coordinator	•
Special Teams Coordinator	
2022 NFL Offensive Rank	
2022 NFL Defensive Rank	30 (Total), 32 (Rush), 19 (Pass)
Referee	. Shawn Smith
Television	.CBS
Nashville Affiliate	
Mobile*	NFL+
* Live local and primetime games	only. Subscription required.
Play-by-Play	
Analyst	
Reporter	
Radio	
Flagship	
Satellite Radio	Sirius 135, XM 232, SiriusXM 232
Diav by Diav	(Internet 830)
	Niko Koith
Play-by-Play	
Analyst	Dave McGinnis
Analyst	Dave McGinnis Rhett Bryan
Analyst	Dave McGinnis Rhett Bryan



Charitable Drive	Book drive for Book'em
Fans Will Receive	Winter gloves with smart fingers (while supplies last)
Honorary 12th Titan	Local Flavor Recipients
Tailgate Stage	Lamont Landers Band
National Anthem	The War and Treaty
Halftime	Titans Cheerleaders and Blue Crew Drumline



SERIES AT A GLANCE

- > Overall series (regular & postseason): Titans lead 23-18
- > Regular season series: Titans lead 23-18
- Postseason series: None
- > Total points: Titans 877, Texans 974
- Current streak: Two wins by Titans
- > Titans at home vs. Texans: 12-8
- Titans on the road vs. Texans: 11-10
- Longest winning streak by Titans: 7 (2005-08)
- Longest losing streak by Titans: 5 (2014-16)
- > Titans vs. Texans at Nissan Stadium: 12-8
- Last time at Nissan Stadium: TEXANS 22 at Titans 13 (11-21-21)
- > Titans vs. Texans at NRG Stadium: 11-10
- Last Time at NRG Stadium: TITANS 17 at Texans 10 (10-30-22)
- > First time: Texans 10 at TITANS 17 (11-10-02)
- > Mike Vrabel's record vs. Texans: 6-3
- Lovie Smith's record vs. Titans: 2-3 (2-1 with Chicago; 0-1 with Tampa Bay; 0-1 with Houston)
- > Mike Vrabel's record vs. Lovie Smith: 1-0

A TITANS VICTORY WOULD

- > Improve Mike Vrabel's career record to 51-34 as a head coach, including regular season and playoffs.
- Improve QB Ryan Tannehill's combined starting record in the regular season and playoffs to 81-68, including a 39-22 record with the Titans.
- Improve the Titans' divisional record to 4-1 in 2022, guaranteeing their third consecutive winning record within the AFC South. They went 5-1 in 2020 and in 2021 against division rivals.
- Improve the Titans' all-time record at Nissan Stadium to 113-85, including the regular season and playoffs.

GAMEDAY CHARITABLE DRIVE

THIS WEEK'S PARTNER: Book'em

ITEMS NEEDED: New, like-new, and very gently-used children's books in great condition – from board books to chapter books (ages 0-18)

Prior to the game, fans are encouraged to participate in the team's drive for <u>Book'em</u>, an organization that places reading volunteers in dozens of classrooms in Nashville's inner city and gives tens of thousands of books to underserved children through partnerships with 160 schools and community organizations. The majority of the books are donated.

Volunteers near stadium entrances will collect donated items before the game up until kickoff. The donation drop site at Gate 1 will remain open through the 1st quarter.

STATISTICS

From Last Week's Game

Postgame Press Conference Video: Mike Vrabel

Jim Wyatt: Six Things That Stood Out

Page 3

TEAM NOTES

PLAYER NOTES

Titans Information The Stadium Project

Titans 2022 Media Guide

Titans Tickets

Game Photos

Game Center

Gamebook (PDF)

Watch Highlights

Titans in the Community

Nissan Stadium Information

Titans Podcasts

WHAT TO LOOK FOR THIS WEEK

QUICK CLICKS

WR TREYLON BURKS

Can record his third consecutive individual game with a touchdown. Prior to being inactive last week, he scored on a fumble recovery in Week 12 against Cincinnati and notched his first career touchdown catch in Week 13 at Philadelphia.

S KEVIN BYARD

With 25 career interceptions, he needs one interception to tie Mike Reinfeldt (26) for seventh place all-time for the franchise. He would surpass Michael Griffin (25) for the most interceptions for the franchise during its "Titans era" (1999-present).

RB DERRICK HENRY

- Can record his 36th career 100-yard rushing game, including regular season (33) and playoffs (three).
- Can register his third consecutive 100-yard rushing game and his eighth such effort of 2022. It would mark the seventh time in franchise history that a player had at least eight 100-yard rushing performances in a season. He accomplished the feat in 2020 with 10 total 100-yard games.
- > Can produce his third consecutive game with 150 or more scrimmage yards. He has engineered such a streak one previous time in his career, a three-game stretch from Weeks 10-13 of 2019.
- Enters the game with a streak of four consecutive games against the > Texans in which he rushed for 200-plus yards.

TE CHIG OKONKWO

- Can become the second rookie tight end in franchise history with at least three touchdown catches, joining Chris Dressel (four in 1983).
- Can record his fifth reception of 30-plus yards. He would join Delanie Walker (six in 2014 and five in 2016) as the team's only tight ends since 1999 with five or more 30-yard catches in a single season.
- Enters the game with a streak of seven consecutive games with at least one catch of 15-plus yards. An eighth consecutive game would match Jared Cook (2011) for the team's second-best streak since 1999 among tight ends, behind only a 19-game streak by Delanie Walker from 2015 to 2016.

DT JEFFERY SIMMONS

Needs one sack to match his career high of 8.5 sacks in a season, set in 2021.

P RYAN STONEHOUSE

> Enters the game with a streak of six consecutive games with a gross punting average of at least 50.0 yards. A seventh consecutive game would break his own NFL record of six consecutive games, set earlier this season from Week 1-7.

QB RYAN TANNEHILL

- Can record his 26th career 300-yard passing game and his 10th such performance since joining the Titans in 2019. Ten 300-yard games with the Titans would put him in a tie with Steve McNair (10) for the thirdmost games in franchise history.
- ≻ With 20 rushing touchdowns for the Titans, he needs one more to tie Warren Moon, Allen Pinkett and Charley Tolar for ninth place in franchise history. He would tie Moon for second all-time for the franchise among quarterbacks, behind only Steve McNair (36).

SERIES HISTORY

The Titans-Texans rivalry is in its 21st year since the expansion Texans began play and the AFC South was formed in 2002. In 40 games, the Titans are 23-18 against the Texans, including a 12-8 mark at Nissan Stadium and an 11-10 record at NRG Stadium.

In the first meeting of 2022, played on Oct. 30, Titans rookie quarterback Malik Willis recorded his first career start. The Titans leaned on Derrick Henry, who rushed for 219 yards and a pair of touchdowns, and the team's 314 rushing yards ranked second in franchise history. The defense allowed only 161 yards, and the Titans won 17-10.

The Texans defeated the Titans in the most recent matchup at Nissan Stadium. On Nov. 21, 2021, the Texans prevailed 22-13 on a rain-soaked afternoon, during which the Titans were victimized by five turnovers, including four interceptions.

Several recent late-season battles with the Texans have had playoff implications for the Titans. On Jan. 9, 2022, they won 28-25 at Houston to clinch the top seed in the AFC playoff field.

In the 2020 season finale (Jan. 3, 2021), the Titans traveled to Houston needing a win to secure their first AFC South title since 2008. They got it when Sam Sloman's 37-yard field goal provided the margin in a 41-38 win, capping an historic afternoon during which Henry established a franchise record with 250 rushing yards and concluded the season with a franchiserecord 2,027 rushing yards.

In the 2019 finale, the two eventual playoff teams met at NRG Stadium. The Texans had already clinched the AFC South, while the Titans went into the day potentially needing a win to secure the wild card berth. The Texans had defended their home turf a series-record seven consecutive times against the Titans, but the Titans came away with a 35-14 win.

The Titans franchise has a rich and storied history with the city of Houston. Under late owner K.S. "Bud" Adams Jr., the Titans existed as the Houston Oilers from 1960-96. In Houston, the Oilers won the first two American Football League Championships and made a total of 15 playoff appearances. The team moved to Tennessee in 1997 and in 1999 adopted the "Titans" moniker.

Ten players who spent a significant portion of their careers in a Houston Oilers uniform are enshrined in the Pro Football Hall of Fame, including former quarterback Warren Moon, outside linebacker Robert Brazile, defensive tackle Curley Culp and offensive lineman Bruce Matthews.

Current Titans Controlling Owner and Chairman Amy Adams Strunk is a graduate of the University of Texas and resides in Waller, Texas.

ALL-TIME SERIES RESULTS

TITANS vs. TEXANS Titans lead 23-18

Date	Site	W/L	Score	Date	Site	W/	L Score
11-10-02	Ten	W	17-10	12-2-12	Ten	L	10-24
12-29-02	Hou	W	13-3	9-15-13	Hou	L	24-30 OT
10-12-03	Ten	W	38-17	12-29-13	Ten	W	16-10
12-21-03	Hou	W	27-24	10-26-14	Ten	L	16-30
10-17-04	Ten	L	10-20	11-30-14	Hou	L	21-45
11-28-04	Hou	L	21-31	11-1-15	Hou	L	6-20
10-9-05	Hou	W	34-20	12-27-15	Ten	L	6-34
12-11-05	Ten	W	13-10	10-2-16	Hou	L	20-27
10-29-06	Ten	W	28-22	1-1-17	Ten	W	24-17
12-10-06	Hou	W	26-20 OT	10-1-17	Hou	L	14-57
10-21-07	Hou	W	38-36	12-3-17	Ten	W	24-13
12-2-07	Ten	W	28-20	9-16-18	Ten	W	20-17
9-21-08	Ten	W	31-12	11-26-18	Hou	L	17-34
12-14-08	Hou	L	12-13	12-15-19	Ten	L	21-24
9-20-09	Ten	L	31-34	12-29-19	Hou	W	35-14
11-23-09	Hou	W	20-17	10-18-20	Ten	W	42-36 OT
11-28-10	Hou	L	0-20	1-3-21	Hou	W	41-38
12-19-10	Ten	W	31-17	11-21-21	Ten	L	13-22
10-23-11	Ten	L	7-41	1-9-22	Hou	W	28-25
1-1-12	Hou	W	23-22	10-30-22	Hou	W	17-10
9-30-12	Hou	L	14-38				

MOST RECENT MATCHUPS

2020 Week 17 • Jan. 3, 2021 • TITANS 41 at Texans 38 The Titans clinch their first AFC South title since 2008 with a victory in the season finale ... Sam Sloman boots the game-winning field goal on a 37-yarder that bounces off the right upright but goes through as time expires in the fourth quarter ... Derrick Henry sets a franchise record with 250 rushing yards, which also gives him a franchise-record 2,027 season rushing yards ... Henry rushes for two touchdowns, as does quarterback Ryan Tannehill ... A.J. Brown collects 10 catches for 151 yards, including a 52-yarder with 10 seconds remaining to set up the game-winning field goal ... Deshaun Watson passes for 365 yards and three touchdowns for the Texans.

2021 Week 11 • Nov. 21, 2021 • TEXANS 22 at Titans 13


The Texans defeat the Titans despite being 1-8 entering the contest against an 8-2 Titans team ... Rain develops in the first half and continues steadily throughout the remainder of the game ... Houston scores the game's first 19 points ... The Texans force five turnovers, led by Desmond King II's two interceptions ... Houston quarterback Tyrod Taylor rushes for 28 yards and two touchdowns on top of his 107 passing yards ... Wide receiver Dez Fitzpatrick notches his first career touchdown reception for the Titans, while tight end Anthony Firkser recovers a fumble in the end zone for the team's other touchdown.

2021 Week 18 • Jan. 9, 2022 • TITANS 28 at Texans 25

With their win in the regular season finale, the Titans clinch the first seed in the AFC playoffs ... They build a 21-0 lead in the second quarter before the Texans score 18 consecutive points in the second half ... With the score 21-18 in the fourth quarter, Ryan Tannehill escapes a near sack to complete a 36-yard pass to Nick Westbrook-Ikhine, leading to the decisive threeyard touchdown catch by Julio Jones ... Tannehill passes for 287 yards and touchdowns to four different receivers, out-dueling Texans rookie Davis Mills (301 yards, three touchdowns) ... The Titans offense totals 405 yards and converts 61.5 percent on third down (8-13).

2022 Week 8 • Oct. 30, 2022 • TITANS 17 at Texans 10

Derrick Henry rushes for 219 yards and two touchdowns on 32 carries, and the team's 314 rushing yards make up the second-best total in franchise history ... Henry records his fourth consecutive game against Houston with 200 rushing yards and multiple touchdowns ... Henry scores his 75th career touchdown to break Eddie George's franchise record (74) ... Rookie quarterback Malik Willis records his first NFL start with Ryan Tannehill inactive ... The Titans defense limits the Texans to 161 total yards, the fewest by a Titans opponent since 2010 ... Texans quarterback Davis Mills is sacked three times and throws one interception (Kristian Fulton).



Click to access the 2022 Titans Media Guide

NOTABLE PERFORMANCES VS. THE TEXANS

DL DENICO AUTRY

- In 10 career games against the Texans, Autry has tallied 5.5 sacks.
- On 9/30/18 against Houston, Autry posted a career-best nine tackles and \geq two sacks while with the Indianapolis Colts.
- On 12/9/18 at Houston, Autry tallied four tackles and two sacks during his time with the Colts.

K RANDY BULLOCK

On 9/14/17 against Houston, Bullock made all three field goal tries while with the Cincinnati Bengals.

S KEVIN BYARD

- On 10/1/17 at Houston, Byard posted his first career interception.
- On 12/29/19 at Houston, Byard registered six tackles and an interception. OLB BUD DUPREE

On 9/27/20 against Houston, Dupree tallied three tackles and 1.5 sacks while with the Steelers. Collected his fourth multi-sack game of his career. DL MARIO EDWARDS JR.

On 12/13/20 against Houston, Edwards Jr. registered a career-high two sacks for a total of 27 yards during his time with the Chicago Bears.

CB KRISTIAN FULTON

On 10/30/22 at Houston, Fulton tallied three tackles and one interception. **RB DERRICK HENRY**

- In 11 career games against the division opponent Texans, Henry has logged 202 carries for 1,254 yards and 11 touchdowns, including rushing scores of 52, 53, 75 and 94 yards, and added six receptions for 83 yards. He has earned AFC Offensive Player of the Week honors four times after performances against Houston and has rushed for over 200 yards each time in his last four consecutive meetings with the Texans.
- On 12/29/19 at Houston, Henry rushed for a season-best 211 yards and three touchdowns.
- > On 10/18/20 against Houston, Henry rushed for 212 yards and two touchdowns. Sealed the 42-36 overtime victory with a game-winning fiveyard touchdown run out of the Wildcat formation. Added two receptions for 53 yards.
- \geq On 1/3/21 at Houston, Henry carried the ball 34 times for a franchise-record 250 rushing yards with two touchdowns in the Titans' division-clinching victory, and in the process, became the eighth player in NFL history to eclipse 2,000 rushing yards in a season.
- On 10/30/22 at Houston, Henry rushed for 219 yards and two touchdowns on 32 carries. He recorded his sixth career 200-yard rushing performance to tie O.J. Simpson and Adrian Peterson for the mort in NFL history.

S AMANI HOOKER

On 1/3/21 at Houston, Hooker tallied an interception.

DT JEFFERY SIMMONS

- On 10/28/20 against Houston, Simmons produced six tackles and one sack.
- On 1/9/22 at Houston, Simmons tallied two tackles and one sack.
- On 10/30/22 at Houston, Simmons registered two tackles and one sack.

TE GEOFF SWAIM

On 10/7/18 at Houston, Swaim totaled a career-high 55 receiving yards on three catches including a career-long 43-yard reception.

QB RYAN TANNEHILL

- On 10/25/15 against Houston, Tannehill completed 18 of 19 passes for 282 yards and four touchdowns for a perfect 158.3 passer rating while with the Miami Dolphins. He was named AFC Offensive Player of the Week.
- On 10/18/20 against Houston, Tannehill completed 30 of 41 passes for 366 yards and four touchdowns with one interception for a passer rating of 122.6. His yardage total was the fifth-highest number of his career and his second-highest figure in a Titans uniform. Registered his 20th career gamewinning drive, his seventh as a Titan, and his fourth in 2020.
- \geq On 1/3/21 at Houston, Tannehill completed 18 of 27 passes for 216 yards and one touchdown with no interceptions for a 103.3 passer rating. Added seven carries for 38 yards and a career-high-tying two touchdowns in the team's division-clinching victory.
- On 1/9/22 at Houston, Tannehill was named AFC Offensive Player of the Week after completing 23 of 32 passes for 287 yards with a career-hightying four touchdowns for a season-best 138.9 passer rating.

DL DEMARCUS WALKER

On 11/4/18 against Houston, Walker tallied a sack while with the Denver Broncos

On 10/30/22 at Houston, Walker registered two tackles and one sack in the fourth quarter.

WR NICK WESTBROOK-IKHINE

On 11/21/21 against Houston, Westbrook-Ikhine led the team with a careerhigh 107 receiving yards on a career-best seven receptions.

WR ROBERT WOODS

On 11/12/17 against Houston, Woods caught eight passes for 171 yards (21.4-yard avg.) and two touchdowns, including a 94-yard receiving score, while with the Los Angeles Rams. His 94-yard catch was the third-longest reception in franchise history.

TennesseeTitans.com/Media

TITANS-TEXANS: THE LAST MEETING



2022 Week 8: Titans 17, Texans 10 Sunday, Oct. 30, 2022 • 3:05 p.m. CT • NRG Stadium

In Week 8 of the 2022 season, the Titans traveled to Houston to face the Texans and won by a score of 17-10, securing their fifth consecutive win on the season. Tennessee rushed for 314 yards on 45 attempts, including RB **Derrick Henry**'s 219 yards and two touchdowns on 32 carries, notching the second-highest rushing yardage total in franchise history. Henry also broke the franchise's all-time career touchdown record, tying **Eddie George** (74) with his first score in the contest before breaking the record on his second touchdown of the day. It was Henry's 75th career score. Meanwhile, the Tennessee defense stifled the Texans, surrendering just 161 total yards of offense (43 rushing, 118 net passing).

Houston got on the board first in the second quarter. Facing a third-and-10 at the Tennessee 11-yard line, Texans QB **Davis Mills** was sacked by OLB **Bud Dupree** for a loss of 13. Houston was forced to settle for a field goal as Texans K **Ka'imi Fairbairn** converted a 43-yard attempt, 3-0 Houston.

Later in the second quarter, Tennessee took the lead on a three-play scoring drive and never relinquished it. Beginning the drive at the Houston 37-yard line, Henry logged an eight-yard carry before taking a handoff and racing 29 yards into the end zone for a 7-3 advantage.

In the third stanza, Tennessee put together a 65-yard scoring drive that was aided by RB **Dontrell Hilliard**'s two carries for 51 yards. Ultimately, Henry found the end zone on a one-yard touchdown, setting the franchise record for career touchdowns (75) and giving the Titans a 14-3 lead.

In the fourth quarter, the Titans added another score as K **Randy Bullock** converted a 29-yard attempt, 17-3. With 21 seconds remaining in regulation, Houston was able to tack on their first touchdown of the day as Mills connected with Texans RB **Dameon Pierce** for a three-yard score, but the Titans were able to preserve the lead and win a road division game by a score of 17-10.



TEAM STATISTICS

	Titans	Texans
TOTAL FIRST DOWNS	16	10
THIRD DOWN EFFICIENCY	4-12-33.3%	2-14-14.3%
FOURTH DOWN EFFICIENCY	1-1-100.0%	2-2-100.0%
TOTAL NET YARDS	354	161
Plays - Avg.	58-6.1	51-3.2
NET YARDS RUSHING	314	43
Rushes - Avg.	45-7.0	18-2.4
NET YARDS PASSING	40	118
Sacks - Yards Lost	3-15	3-34
PASS ATT-COMP-INT	10-6-1	30-17-1
PUNTS - Avg.	5-48.4	8-46.8
Net Punting Average	40.8	41.8
PUNT RETURNS - Yards	4-40	3-18
KICKOFF RETURNS - Yards	1-17	2-39
INTERCEPTIONS - Yards	1-0	1-33
PENALTIES Number and Yards	6-35	6-45
FUMBLES Number and Lost	1-1	0-0
TOUCHDOWNS	2	1
EXTRA POINTS Made-Attempts	2-2	1-1
RED ZONE EFFICIENCY	1-2-50%	1-2-50%
GOAL TO GO EFFICIENCY	1-1-100%	1-1-100%
SAFETIES	0	0
GIVEAWAYS	2	1
TAKEAWAYS	1	2
TIME OF POSSESSION	34:48	25:12

SCORING						
	1	2	3	4	Final	
Tennessee	0	7	7	3	17	
Houston	0	3	0	7	10	

TEAM	SCORING PLAY	TIME
Texans	K.Fairbairn 43 yd. Field Goal	2-10:40
Titans	D.Henry 29 yd. run (R.Bullock kick)	2-4:20
Titans	D.Henry 1 yd. run (R.Bullock kick)	3-6:31
Titans	R.Bullock 29 yd. Field Goal	4-11:08
Texans	D.Pierce 3 yd. pass from D.Mills (K.Fairbairn kick)	4-0:17

Missed FGs: R.Bullock 48WR Attendance: 68,467 Time of Game: 2:51 Weather: 72°, Sunny, Indoors Referee: Clay Martin



MEDIA

STATISTICS

TEAM NOTES

тех	TEXANS STARTERS							
OFF	ENS	E	DEFE	NSE				
WR	4	P.Dorsett	DE	92	R.Green			
LT	78	L.Tunsil	DL	93	K.Hinish			
LG	59	K.Green	DE	56	T.Booker			
С	54	S.Quessenberry	DL	55	J.Hughes			
RG	64	J.McCray	LB	48	C.Harris			
RT	71	T.Howard	LB	58	C.Kirksey			
ΤE	83	O.Howard	CB	21	S.Nelson			
WR	13	B.Cooks	CB	24	D.Stingley			
QB	10	D.Mills	S	36	J.Owens			
FB	34	T.Hairston	S	5	J.Pitre			
RB	31	D.Pierce	DB	25	D.King			

TEXANS INDIVIDUAL STATISTICS

TITANS INDIVIDUAL STATISTICS

DEFENSE

95

51

41

31

37

D Walker

J.Simmons

Z.Cunningham

R.McCreary

B.Dupree

D.Long

D.Cole

K.Byard

K.Fulton

A.Hooker

T.Tart

DF

NT 93

DT 98

OLB 48

IIΒ

II B 53

CB 21

S

CB 26

TITANS STARTERS

C Hollister

D.Daley

A.Brewer

B.Jones

N Davis

R.Woods

G.Swaim

M.Willis

D.Henry

N.Petit-Frere ILB

N.Westbrook-Ikhine S

OFFENSE WR 8 (

LG 55

RG 64

WR 2

WR 15

QB 7

RB 22

FR: None

87

LT 71

C 60

RT 78

TE

Rushing		Att	١	/ds	Avg		Lg	TD
D.Henry		32	:	219	6.8		41	2
D.Hilliard		8		83	10.4		30	0
M.Willis		5		12	2.4		6	0
Total		45	;	314	7.0		41	2
Passing	Att	Cn	۱p	Yds	TD	Lg	IN	Rt
M.Willis	10		6	55	0	16	1	35.4
Total	10		6	55	0	16	1	35.4
Receiving		No)	/ds	Avg		Lg	TD
R.Woods		2		26	13.0		16	0
D.Hilliard		1		12	12.0		12	0
D.Henry		1		9	9.0		9	0
A.Hooper		1		5	5.0		5	0
C.Okonkwo		1		3	3.0		3	0
Total		6		55	9.2		16	0
Interceptions		No)	/ds	Avg		Lg	TD
K.Fulton		1		0	0.0		0	0
Total		1		0	0.0		0	0
Leading Tack								
D.Long 8-6-2;						rt 4	-3-1;	i.
K.Byard 4-3-1;	Z.Cı	unni	ngł	nam 4	-1-3			
Sacks: B.Dup	ree 1	; J.S	Sim	mons	1; D.	Wal	ker 1	1
FF: None								

Rushing		Att	Yds	Avg		Lg	TD
D.Pierce		15	35	2.3		16	0
D.Mills		3	8	2.7		6	0
Total		18	43	2.4		16	0
Passing	Att	Cmp	Yds	TD	Lg	IN	Rt
D.Mills	29	17	152	1	44	1	69.9
R.Burkhead	1	0	0	0	0	0	39.6
Total	30	17	152	1	44	1	67.6
Receiving		No	Yds	Avg		Lg	TD
B.Cooks		4	73	18.3		44	0
D.Pierce		3	16	5.3		7	1
O.Howard		2	24	12.0		24	0
B.Jordan		2	19	9.5		16	0
T.Hairston		2	7	3.5		5	0
P.Dorsett		1	6	6.0		6	0
J.Akins		1	5	5.0		5	0
R.Burkhead		1	2	2.0		2	0
D.Ogunbowale		1	0	0.0		0	0
Total		17	152	8.9		44	1
Interceptions		No	Yds	Avg		Lg	TD
S.Nelson		1	33	33.0		33	0
Total		1	33	33.0		33	0
Leading Tackl						re (3-5-1·

C.Harris 7-5-2; E.Murray 6-5-1; J.Pitre 6-5-1; C.Kirksey 6-4-2

Sacks: J.Johnson 1; R.Lopez 1; J.Hughes 1 FF: None FR: None

TENNESSEE

2022 TALE OF THE TAPE

2022 TAL	OF	THET	APE
OFFENSE	Hou.		NFL/Avg
GAMES (Won-Lost) FIRST DOWNS	1-12-1 231	7-7	 277.4
Rushing	231	225 83	277.4 95.3
Passing	127	124	158.2
Penalty	27	18	23.9
YDS GAINED (tot) Avg per Game	3898 278.4	4144 296.0	4778.6 342.9
RUSHING (net)	1263	1703	1691.0
Avg per Game	90.2	121.6	121.3
Rushes	324 3.9	393	377.8
Yards per Rush PASSING (net)	2635	4.3 2441	4.5 3087.6
Avg per Game	188.2	174.4	221.5
Passes Att.	463	365	468.6
Completed Pct Completed	283 61.1	231 63.3	302.3 64.5
Yards Gained	2902	2717	3310.8
Sacked	34	39	33.6
Yards Lost Had intercepted	267 16	276 7	223.2 10.1
Yards Opp Ret	270	124	123.1
Opp TDs on Int	3	1	0.9
PUNTS	73	76	57.1
Avg Yards PUNT RETURNS	48.8 30	53.6 33	47.0 25.0
Avg Return	9.6	8.6	9.1
Returned for TD	0	0	0.1
KICKOFF RETURNS Avg Return	15 22.9	29 21.1	25.6 22.4
Returned for TD	0	0	0.1
PENALTIES	70	90	80.2
Yards Penalized	523	762	662.6
FUMBLES BY Fumbles Lost	17 7	17 9	17.3 7.5
Opp Fumbles	23	15	17.3
Opp Fum Lost	9	4	7.5
POSS. TIME (avg) TOUCHDOWNS	28:07 23	29:08 30	30:00 34.3
Rushing	7	14	12.9
Passing	16	14	19.5
Returns EXTRA-PT KICKS	0 20/20	2 28/29	1.9 95%
2-PT CONVERSIONS	0/3	1/1	48%
FIELD GOALS/FGA	25/27	15/19	23/27
POINTS SCORED	235	255	307.7
DEFENSE	Hou.	Tenn.	NFL/Avg
POINTS ALLOWED	344	293	307.7
OPP FIRST DOWNS Rushing	311 123	285 79	277.4 95.3
Passing	123	79 181	95.3 158.2
Penalty	19	25	23.9
OPP YARDS GAINED Avg per Game	5445	5110	4778.6 342.9
OPP RUSHING(net)	388.9 2345	365.0 1131	342.9 1691.0
Avg per Game	167.5	80.8	121.3
Rushes	480	314	377.8
Yards per Rush OPP PASSING(net)	4.9 3100	3.6 3979	4.5 3087.6
Avg per Game	221.4	284.2	221.5
Passes Att.	435	566	468.6
Completed Pct Completed	277 63.7	370 65.4	302.3 64.5
Sacked	31	36	33.6
Yards Lost	186	244	223.2
INTERCEPTED BY	10	11	10.1
Yards Returned Returned for TD	169 0	112 1	123.1 0.9
OPP PUNT RETURNS		49	25.0
Avg return	9.1	10.9	9.1
OPP KICKOFF RET Avg return	28 18.2	26 18.2	25.6 22.4
OPP TOUCHDOWNS	38	34	34.3
Rushing	19	8	12.9
Passing	13	25	19.5
Returns	6	1	1.9

2022 SCHEDULE & RESULTS

EXANS

	REGULAR SEA	SON		REGULAR SEASON				
Date	Opponent	W/L	Score	Date	Opponent	W/L		
09/11	N.Y. Giants	L	20-21	09/11	Indianapolis	T (OT)		
09/19	at Buffalo	L	7-41	09/18	at Denver	L		
09/25	Las Vegas	W	24-22	09/25	at Chicago	L		
10/02	at Indianapolis	W	24-17	10/02	L.A. Chargers	L		
10/09	at Washington	W	21-17	10/09	at Jacksonville	W		
10/23	Indianapolis	W	19-10	10/23	at Las Vegas	L		
10/30	at Houston	W	17-10	10/30	Tennessee	L		
11/06	at Kansas City	L (OT)	17-20	11/03	Philadelphia	L		
11/13	Denver	W	17-10	11/13	at N.Y. Giants	L		
11/17	at Green Bay	W	27-17	11/20	Washington	L		
11/27	Cincinnati	L	16-20	11/27	at Miami	L		
12/04	at Philadelphia	L	10-35	12/04	Cleveland	L		
12/11	Jacksonville	L	22-38	12/11	at Dallas	L		
12/18	at L.A. Chargers	L	14-17	12/18	Kansas City	L (OT)		
12/24	Houston			12/24	at Tennessee			
12/29	Dallas			01/01	Jacksonville			
01/07-08	at Jacksonville			01/08	at Indianapolis			

2022 REGULAR SEASON INDIVIDUAL LEADERS

Passing		Att	Cmp	Yds	Pct	Y/Att	TD	Int	Lg	Sack/Lost	Rtg
Titans	R.Tannehill	325	212	2,536	65.2	7.8	13	6	69	33/238	94.6
	M. Willis	38	17	177	44.7	4.7	0	1	48	6/38	47.8
Texans	D. Mills	373	231	2,440	61.9	6.5	13	12	58	28/222	79.2
Rushing		No.	Yds	Avg	Long	TD					
Titans	D. Henry	296	1,303	4.4	56	12					
	D. Hilliard	22	145	6.6	30	0					
	R. Tannehill	34	98	2.9	17	2					
Texans	D. Pierce	220	939	4.3	75t	4					
	R. Burkhead	26	80	3.1	9	0					
Receiving		No.	Yds	Avg	Long	TD					
Titans	R. Woods	40	418	10.5	41	1					
	A. Hooper	34	380	11.2	24	2					
	D. Henry	30	379	12.6	69	0					
	C. Okonkwo	25	374	15.0	48	2					
	T. Burks	25	359	14.4	51	1					
Texans	B. Cooks	44	520	11.8	44	1					
	C. Moore	41	480	11.7	52	2					
	N. Collins	37	481	13.0	58	2					
Interceptio	ons	No.	Yds	Avq	Long	TD					
Titans	K. Byard	2	27	13.5	24	0					
	D. Long Jr.	2	4	2.0	4	0					
Texans	J. Pitre	3	51	17.0	29	0					
Punting		No.	Yds	Avg	Net	тв	In	Lg	в		
Titans	R. Stonehous	se 76	4,075	53.6	44.5	8	28	74	0		
Texans	C. Johnston	73	3,564	48.8	43.1	4	30	67	0		
Punt Retu	ms	No.	FC	Yds	Avg	Lg	TD				
Titans	C. Board	14	5	147	10.5	19	0				
	R. Woods	8	10	72	9.0	21	0				
Texans	D. King	26	15	236	9.1	31	0				
Kickoff Re	turns	No.	Yds	Avg	Lg	TD					
Titans	H. Haskins	19	414	21.8	37	0					
Texans	T. Smith	13	273	21.0	32	0					
Scoring/Ki	ickors	PAT	FG	Pts							
Titans	R. Bullock	24/24	12/15	<u>- FIS</u> 60							
Texans	K. Fairbairn	20/20	25/27	95							
Sacks		Tot									
Titans	J. Simmons	7.5									
Texans	J. Hughes	8.0									
Tackles		Tot	Solo	Asst							
Titans	K. Byard	88	56	32							
Texans	J. Pitre	117	74	43							

Score

20-20

9-16 20-23

24-34 13- 6

20-38

10-17 17-29

16-24 10-23

15-30

14-27

23-27

24-30

GAME PREVIEW

TEAM NOTES

SINCE 1999, THE TITANS **ARE 10-7 IN SATURDAY GAMES, INCLUDING REGULAR SEASON AND PLAYOFFS**

TENNES	SEE TITANS	HOUST	HOUSTON TEXANS					
Total	7 - 7	Total	1 - 12 - 1					
Home	3 - 3	Home	0 - 6 - 1					
Away	4 - 4	Away	1 - 6					
Grass	5 - 5	Grass	1 - 4					
Turf	2 - 2	Turf	0 - 8 - 1					
AFC	5 - 5	AFC	1 - 7 - 1					
NFC	2 - 2	NFC	0 - 5					
In Division	3 - 1	In Division	1 - 1 - 1					
Out Division	4 - 6	Out Division	0 - 11					
Indoor	1 - 1	Indoor	0 - 8 - 1					
Outdoor	6 - 6	Outdoor	1 - 4					
September	1 - 2	September	0 - 2 - 1					
October	4 - 0	October	1 - 3					
November	2 - 2	November	0 - 4					
December	0 - 3	December	0 - 3					
Sunday	6 - 6	Sunday	1 - 11 - 1					
Monday	0 - 1	Thursday	0 - 1					
Thursday	1 - 0							

2022 SITUATIONAL RECORDS

LAST WEEK'S STARTERS

Titans vs. Chargers

	тг	TANS OFFENSE	1
WR	2	Robert Woods	DE
TE	85	Chig Okonkwo	DT
LT	71	Dennis Daley	DT
LG	55	Aaron Brewer	DE
С	60	Ben Jones	LB
RG	64	Nate Davis	LB
RT	78	Nicholas Petit-Frere	LB
TE	87	Geoff Swaim	СВ
WR	15	Nick Westbrook-Ikhine	S
QB	17	Ryan Tannehill	S
RB	22	Derrick Henry	DB
	TI	TANS DEFENSE	
OLB	TI 48	TANS DEFENSE Bud Dupree	QB
OLB DT		Bud Dupree	QB LT
	48 98	Bud Dupree	
DT	48 98 90	Bud Dupree Jeffery Simmons	LT
DT NT	48 98 90 94	Bud Dupree Jeffery Simmons Naquan Jones	LT LG
DT NT DE	48 98 90 94	Bud Dupree Jeffery Simmons Naquan Jones Mario Edwards Jr. Monty Rice	LT LG C
DT NT DE ILB	48 98 90 94 56 53	Bud Dupree Jeffery Simmons Naquan Jones Mario Edwards Jr. Monty Rice	LT LG C RG
DT NT DE ILB ILB	48 98 90 94 56 53	Bud Dupree Jeffery Simmons Naquan Jones Mario Edwards Jr. Monty Rice Dylan Cole Terrance Mitchell	LT LG C RG RT
DT NT DE ILB ILB CB	48 98 90 94 56 53 39 21	Bud Dupree Jeffery Simmons Naquan Jones Mario Edwards Jr. Monty Rice Dylan Cole Terrance Mitchell	LT LG C RG RT TE
DT NT DE ILB ILB CB CB	48 98 90 94 56 53 39 21 23	Bud Dupree Jeffery Simmons Naquan Jones Mario Edwards Jr. Monty Rice Dylan Cole Terrance Mitchell Roger McCreary	LT LG C RG RT TE WR

ວວມ	AR	EKƏ
Texa	ins v	s. Chiefs
	TE	XANS DEFENSE
DE	55	Jerry Hughes
DT	91	Roy Lopez
DT	96	Maliek Collins
DE	45	Ogbonnia Okoronkwo
LB	48	Christian Harris
LB	58	Christian Kirksey
LB	49	Jake Hansen
СВ	25	Desmond King
S	36	Jonathan Owens
S	5	Jalen Pitre
DB	1	Tremon Smith
	TE	XANS OFFENSE
QB	10	Davis Mills
LT	78	Laremy Tunsil
LG	71	Tytus Howard
С	54	Scott Quessenberry
RG	60	A.J. Cann
RT	67	Charlie Heck
TE	84	Teagan Quitoriano
WR	15	Chris Moore
WR		Amari Rodgers
QB	6	Jeff Driskel

33 Dare Ogunbowale

2022 INDIVIDUAL NFL RANKINGS

(qualifiers only, where applicable)

Category	Team	Player	Stat	NFL Rank
Passer Rating	Titans	Ryan Tannehill	94.6	11
	Texans	Davis Mills	79.2	30
Passing Yards	Titans	Ryan Tannehill	2,536	18
	Texans	Davis Mills	2,440	19
Passing TDs	Titans	Ryan Tannehill	13	22t
	Texans	Davis Mills	13	22t
Rushing Yards	Titans	Derrick Henry	1,303	2
	Texans	Dameon Pierce	939	9
Rushing Average	Titans	Derrick Henry	4.40	27
	Texans	Dameon Pierce	4.27	32
Rushing TDs	Titans	Derrick Henry	12	3t
	Texans	Dameon Pierce	4	22t
Receptions	Titans	Robert Woods	40	82t
	Texans	Brandin Cooks	44	66t
Receiving Yards	Titans	Robert Woods	418	83
	Texans	Brandin Cooks	520	57
Receiving TDs	Titans	Dontrell Hilliard	4	34t
	Texans	Jordan Akins	3	52t
Sacks	Titans	Jeffery Simmons	7.5	25t
	Texans	Jerry Hughes	8.0	22t
Interceptions	Titans	D. Long, K. Byard	2	29t
	Texans	Jalen Pitre	3	13t

ROSTERS

THIS WEEK'S NFL SCHEDULE All Times Central

Thursday, Dec	cember 22		
Jacksonville	at N.Y. Jets	Prime Video	7:15
Saturday, Dec	ember 24		
Atlanta	at Baltimore	FOX	12:00
Detroit	at Carolina	FOX	12:00
Buffalo	at Chicago	CBS	12:00
New Orleans	at Cleveland	CBS	12:00
Seattle	at Kansas City	FOX	12:00
N.Y. Giants	at Minnesota	FOX	12:00
Cincinnati	at New England	CBS	12:00
Houston	at Tennessee	CBS	12:00
Washington	at San Francisco	CBS	3:05
Philadelphia	at Dallas	FOX	3:25
Las Vegas	at Pittsburgh	NFLN	7:15
Sunday, Dece	mber 25		
Green Bay	at Miami	FOX	12:00
Denver	at L.A. Rams	CBS	3:30
Tampa Bay	at Arizona	NBC	7:20
Monday Deep	mbor 24		
Monday, Dece		ESPN/ABC	7.45
L.A. Chargers	at Indianapolis	ESPN/ABC	7:15

WHERE THE TEAMS RANK IN 2022

	2022 OFFENSIV	E STATISTICS AND N	FL RANKING	2022 DEFENSIVE STATISTICS AND NFL RANKING					
		TITANS	TEXANS		TITANS	TEXANS			
OF	FENSIVE CATEGORY	STAT (RANK)	STAT (RANK)	DEFENSIVE CATEGORY	STAT (RANK)	STAT (RANK)			
Yar	rds / Game	296.0 (29)	278.4 (32)	Yards / Game	365.0 (25)	388.9 (30)			
Yar	rds / Play	5.20 (22)	4.75 (31)	Yards / Play	5.58 (18)	5.76 (26)			
Rus	shing Yards / Game	121.6 (15)	90.2 (29)	Rushing Yards / Game	80.8 (2)	167.5 (32)			
Rus	shing Yards / Play	4.33 (19)	3.90 (29)	Rushing Yards / Play	3.60 (2)	4.89 (27)			
Pas	ssing Yards / Game	174.4 (29)	188.2 (26)	Passing Yards / Game	284.2 (32)	221.4 (19)			
Pas	ssing Yards / Play	6.69 (12)	5.69 (31)	Passing Yards / Play	7.03 (25)	7.13 (26)			
Inte	erception Rate	1.92% (10)	3.46% (31)	Interception Rate	1.94% (22)	2.30% (16)			
Sac	cks / Pass Attempt	10.68% (30)	7.34% (16)	Sacks / Pass Attempt	6.36% (21)	7.13% (15)			
Firs	st Downs / Game	16.1 (31)	16.5 (30)	First Downs / Game	20.4 (21)	22.2 (31)			
Pur	nt Return Avg	8.6 (17)	9.6 (14)	Punt Return Avg	10.9 (26)	9.1 (17)			
Kic	koff Return Avg	21.1 (23)	22.9 (14)	Kickoff Return Avg	18.2 (1)	18.2 (2)			
🕯 Fiel	ld Goals Made	78.95% (28)	92.59% (4)	3rd Down Pct	31.55% (1)	40.22% (20)			
3rd	I Down Pct	36.21% (24)	28.98% (31)	4th Down Pct	76.00% (32)	62.50% (26)			
4th	Down Pct	50.00% (15t)	57.89% (7)	Red Zone Pct	56.41% (19)	53.19% (9)			
Red	d Zone Pct	67.57% (5)	46.15% (30)	Goal to Go%	78.95% (22)	65.38% (7)			
Go:	al to Go%	93.75% (1)	65.00% (24)	Points / Game	20.9 (12)	24.6 (26t)			
Avg	g Time of Possession	29:08 (24t)	28:07 (30)	Point Differential / Game	-2.7 (23t)	-7.8 (32)			
Poi	ints / Game	18.2 (26)	16.8 (30t)	Yard Differential / Game	-69.0 (31)	-110.5 (32)			
Tur	rnover Ratio	-1 (16t)	-4 (27)			. ,			

TEXANS HEAD COACH LOVIE SMITH

- Regular season record: 90-99-1
- Postseason record: 3-3
- Overall record: 93-102-1
- vs. Titans: 2-3
- on the road vs. Titans: 2-0
 at home vs. Titans: 0-3
- vs. Mike Vrabel: 0-1
- Year as Texans head coach: 1
- Year as NFL head coach: 12

Lovie Smith's Assistant Coaching Staff

vie Silliui S Assis	Stant Coaching Stan.
p Hamilton	Offensive Coordinator
ank Ross	Special Teams Coordinator
an Baker	Assistant Special Teams Coordinator
anny Barrett	Running Backs Coach
n Berbenich	Tight Ends Coach
en Bolling	Defensive Assistant
cques Cesaire	Defensive Line Coach
e Danna	Safeties Coach
Emini	Defensive Assistant/Nickels Coach
ele Harding	Defensive Assistant
al Hunter	Assistant Offensive Line Coach
nyon Jackson	Assistant Defensive Line Coach
rrod James	Offensive Assistant
n McDaniels	Wide Receivers Coach/Pass Game Coordinate
enarius McGhee	Offensive Assistant
obbie Picazo	Offensive Assistant
les Smith	Linebackers Coach
no Vasso	Cornerbacks Coach
eorge Warhop	Offensive Line Coach
d White	Offensive Assistant/Quarterbacks Coach
bijah Hughley	Special Assistant to the Head Coach for
	Football Performance

Lovie Smith was named the fifth head coach of the Houston Texans on February 7, 2022. With 41 total seasons of coaching experience, Smith owns 11 previous seasons of experience as an NFL head coach, having spent nine seasons (2004-12) with the Chicago Bears and two seasons (2013-14) with the Tampa Bay Buccaneers. In 20 total seasons of coaching in the NFL, Smith has taken part in 171 regular season wins, eight playoff appearances, six division titles, three NFC Championship games and two Super Bowls (XXXVI and XLI). Smith received NFL Coach of the Year honors from the Associated Press while with the Bears in 2005 and has coached players to 53 Pro Bowls and 17 AP First-Team All-Pro selections.

As associate head coach and defensive coordinator for the Texans in 2021, Smith led a defense that recorded 25 total takeaways, a total that tied for 10th in the NFL and marked a 16-takeaway improvement from the team's total of nine in 2020. Houston's defense intercepted 3.1 percent of opponent passing attempts, the fifth-highest rate in the NFL, while 11 separate defenders contributed with at least one interception, tied for most in the NFL.

Smith left Chicago ranked third all-time in coaching victories, behind only Pro Football Hall of Famers **George Halas** and **Mike Ditka**. Registering a careerhigh 13 wins in 2006 to tie predecessor **Dick Jauron** for the most victories by a Bears head coach in his third season, Smith led Chicago to home-field advantage in the NFC playoffs and the team's first NFC Championship since its Super Bowl season of 1985. Smith was named the Associated Press NFL Coach of the Year for 2005 after becoming the fastest head coach in Bears history to lead the team to a division title, doing so in his second campaign while setting a franchise record for victories by a sophomore head coach with an 11-5 record.

In Smith's first season as an NFL defensive coordinator with St. Louis in 2001, he helped the Rams return to the Super Bowl after missing the playoffs the previous season as his defense allowed fewer points and total yards per game than the previous year.

Smith began his coaching career at his hometown high school, Big Sandy (Texas) High School in 1980 before moving to Cascia Hall Prep in Tulsa, Okla., in 1981. A native of Big Sandy, Texas, Smith led the Wildcats to three consecutive state championships in high school and was all-state three years as a defensive end and linebacker. Smith was a two-time All-American and three-time All-Missouri Valley Conference defensive back and linebacker at the University of Tulsa.

LOVIE SMITH'S COACHING BACKGROUND:

- **2022:** Houston Texans Head Coach
- 2021: Houston Texans Associate Head Coach/Defensive Coordinator
 2016-20: Illinois Head Coach
 2014-15: Tampa Bay Buccaneers Head Coach
 2004-12: Chicago Bears Head Coach
 2001-03: St. Louis Rams Defensive Coordinator
 1996-00: Tampa Bay Buccaneers Linebackers Coach
- **1995:** Ohio State Defensive Backs Coach
- **1993-94:** Tennessee Defensive Backs Coach
- **1992:** Kentucky Linebackers Coach
- 1988-91: Arizona State Linebackers Coach
- 1987: Wisconsin Linebackers Coach
- 1983-86: Tulsa Linebackers Coach



TEAM NOTES

STATISTICS

MEDIA

Pe

Fra

Se

Da

Tir

Be

Ja

Jo

llir

De

На

Ke

Ja

Be

De

Ro Mil

Di

Ge

Teo

Tol



DB Andrew Adams (2018, 19-21)

TE O.J. Howard (2017-21)

DB M.J. Stewart (2018-19)

RB Dare Ogunbowale (2018-19)

TITANS-TEXANS CONNECTIONS

NFL C		TIONS	COLLEGE CONNECTIONS					
Underlined indicates	a coach or adn	TEXANS as drafted by this team. ninistrative role (c/a).			es a coach or administrative om a current coach's forme			
Bold indicates a connection	from a current c	oach's former playing career.	(A A A A A A A A A A A A A A A A A A A	TEN	RB Derrick Henry	(2013-15)		
WR Rob Moore (1995-01)		(c/a) George Warhop (1998-02)	COT .	HOU	TE O.J. Howard	(2013-16)		
			B.	TEN	(c/a) Bobby King	(2006-07)		
LS Morgan Cox (2010-20)	740	WR Chris Moore (2016-20)	Ľ	HOU	LS Jon Weeks	(2004-07)		
WR Robert Woods (2013-16)			=1=	TEN	(c/a) Tony Dews	(2004-05)		
<u>(c/a) Todd Downing (2014)</u> (c/a) Rob Moore (2014)	100	DL Jerry Hughes (2013-21) DL Mario Addison (2020-21)		HOU	(c/a) Joe Danna	(1999-00, 02-05)		
(c/a) Jim Schwartz (2014)				TEN TEN	S Amani Hooker CB Greg Mabin	(2016-18) (2014-16)		
K Randy Bullock (2016-20)	1F	RB Rex Burkhead (2013-16)	123		-	, , , , , , , , , , , , , , , , , , ,		
(c/a) Mike Sullivan (2001-04, 07-08, 1				HOU TEN	DB Desmond King II CB Kristian Fulton	(2013-16)		
(c/a) Luke Steckel (2009-12) WR C.J. Board (2017-18)		(c/a) George Warhop (2009-13) LB Christian Kirksey (2014-18) DB Eric Murray (2019)	LSU	TEN	WR Racey McMath	(2016-19) (2017-20)		
RB Dontrell Hilliard (2018-20) CB Terrance Mitchell (2018-20)	C CA	DB M.J. Stewart (2020-21)	LSD	HOU HOU	OL Austin Deculus CB Derek Stingley Jr.	(2017-21) (2019-21)		
				HOU	(c/a) Sean Baker	(2020)		
TE Geoff Swaim (2015-18)		DL Maliek Collins (2016-19)		TEN	TE Chig Okonkwo	(2018-21)		
(c/a) Craig Aukerman (2010)				HOU	(c/a) Ted White	(2021)		
DL DeMarcus Walker (2017-20)		<u>(c/a) Ben McDaniels (2009-10)</u>		TEN	RB Hassan Haskins	(2018-21)		
DE Kevin Strong (2019-21)	V	LB Jalen Reeves-Maybin (2017-21)		<u>HOU</u> HOU	(c/a) Pep Hamilton WR Nico Collins	(2017-18) (2017-20)		
,	<u>}</u>	(a/a) Tim Parbaniah (2012-17)		HOU	(c/a) Ben McDaniels	(2018-20)		
T Le'Raven Clark (2016-20) OLB Tarell Basham (2017-18)	25	(c/a) Tim Berbenich (2013-17) WR Phillip Dorsett (2015-16)		TEN	DB Joshua Kalu	(2014-17)		
DL Denico Autry (2018-20)	$\mathbf{\vee}$	(c/a) Frank Ross (2018-20) DB Tremon Smith (2020)		HOU	DL Maliek Collins	(2013-15)		
WR C.J. Board (2018-19) TE Geoff Swaim (2019) WR Chris Conley (2019-20) CB Greg Mabin (2020)	E	OL A.J. Cann (2015-21) (c/a) Joe Danna (2017-21) (c/a) George Warhop (2019-21)	ANOSTATE	TEN	LB Mike Vrabel (c/a) John Streicher	(1993-96) (2012-13)		
		DB Steven Nelson (2015-18)	V	HOU	(c/a) Lovie Smith	(1995)		
CB Terrance Mitchell (2016-17)		DB Eric Murray (2016-18)		HOU TEN	P Cameron Johnston OLB Rashad Weaver	(2013-16) (2017-20)		
			Pitt			(, , , , , , , , , , , , , , , , , , ,		
<u>(c/a) Mike Sullivan (2009-12)</u>		<u>(c/a) Hal Hunter (2006-12)</u>		HOU TEN	C Jimmy Morrissey (c/a) Frank Piraino	(2016-20) (2011-12)		
		WR Brandin Cooks (2018)	"]["		· · ·			
WR Robert Woods (2017-21)	📿 с)L Ogbonnia Okoronkwo (2019-21)		HOU	(c/a) Dino Vasso	(2011)		
QB Ryan Tannehill (2012-18)	1	LB Neville Hewitt (2015-17)		TEN	TE Kevin Rader	(2014-17)		
(c/a) Terrell Williams (2015-17)		OL Laremy Tunsil (2016-18) (c/a) Danny Barrett (2016-17)		HOU	(c/a) Sean Baker	(2017-19)		
DB Andrew Adams (2016-17,18) DE Mario Edwards Jr. (2018)	ny	<u>(c/a) Hal Hunter (2018-19)</u>	TE					
K Randy Bullock (2015)	JETS	<u>(c/a) Joe Danna (2015-16)</u>	FORMER TITA	NS				
<u>(c/a) Jim Schwartz (2016-20)</u> T Le'Raven Clark (2021)	(<u>(c/a) Dino Vasso (2016-20)</u> P Cameron Johnston (2018-20) DB Grayland Arnold (2020) DB Steven Nelson (2021)	Titans trade trade deadlir	d for King from t	King II played for Tenn he Los Angeles Charger n in nine games with five s ses defensed.	s prior to the 2020		
<i>OLB Bud Dupree (2015-20)</i> K Randy Bullock (2016)		DB Steven Nelson (2019-20)	Titans defer	all throughout his c	ECTIONS A Kalu is a Houston nativ hildhood with Texans defe			
CB John Reid (2020-21)		DL Rasheem Green (2018-21) WR Phillip Dorsett (2021)	FORMER TEX					

FORMER TEXANS

- Titans head coach Mike Vrabel coached for the Texans for four total seasons (2014-17). Vrabel began as the Texans' linebackers coach (2014-16) and then was promoted to defensive coordinator (2017) before leaving to become the Titans' head coach in 2018.
- Titans defensive coordinator Shane Bowen coached for the Texans for two \triangleright seasons (2016-17) as a defensive assistant under Mike Vrabel. Bowen then followed Vrabel to Tennessee in 2018 and began as outside linebackers coach.

TEAM AND LOCAL CONNECTIONS

- Titans inside linebackers coach Bobby King coached for the Texans for eight total seasons (2011-13 and 2017-21). In his first stint in Houston, King was a defensive assistant (2011) and assistant linebackers coach (2012-13). In his return, King coached multiple position groups, including linebackers (2017), inside linebackers (2018-20) and defensive line (2021).
- Titans passing game coordinator Tim Kelly coached for the Texans for eight total seasons (2014-21). Kelly began as the Texans offensive quality control coach (2014-15) and then was given assistant offensive line coach responsibilities (2016). He then coached tight ends (2017-18) before being promoted to offensive coordinator (2019-21), while also holding quarterback coach responsibilities for a season (2020).
- Titans defensive backs coach Anthony Midget coached for the Texans for six total seasons (2014-19). Midget began as the Texans assistant secondary coach (2014-17) and earned the secondary coach (2018-19) title before coming to Tennessee.
- Titans assistant strength and conditioning coach Brian Bell held the same role for the Texans for three seasons (2015-17) before coming to Tennessee.
- Titans center Ben Jones was drafted in the fourth round (99th overall) of the 2012 NFL Draft by the Texans. Jones played four seasons with the Texans (2012-15) before signing with the Titans. He played in all 64 games with 43 starts and only allowed 12 sacks over those four seasons in Houston.
- Titans kicker Randy Bullock was drafted in the fifth round (161st overall) of the 2012 NFL Draft by the Texans. In three seasons with the Texans (2013-15), he appeared in 35 games and made 61 of 76 field goals attempted.
- Titans outside linebacker Zach Cunningham was drafted by the Texans in the second round (57th overall) of the 2017 NFL Draft. Cunningham played five seasons in Houston (2017-21). He saw action in 72 games with 66 starts and totaled 350 tackles, 6.5 sacks, one interception and 18 passes defensed. Cunningham led the NFL in tackles in 2020 with 163.
- Titans linebacker Dylan Cole signed with the Texans as an undrafted free agent following the 2017 NFL Draft and played four seasons in Houston (2017-20). He saw action in 37 games with one start and tallied 29 tackles, one sack, two interceptions, one which he returned for a touchdown and three passes defended.

- Titans defensive back Lonnie Johnson Jr. was drafted by the Texans in the second round (54th overall) of the 2019 NFL Draft and played three seasons in Houston (2019-21). He saw action in 44 games with 19 starts and registered 115 tackles, three interceptions and 13 passes defended.
- Titans running back Dontrell Hilliard played one season in Houston (2020). He saw action in two games and returned five kickoffs for 104 yards with a long of 23 yards.
- Titans cornerback Terrance Mitchell played one season in Houston (2021). He saw action in 14 games with 13 starts and totaled 45 tackles, one interception, 10 passes defended and three forced fumbles.
- Titans defensive lineman DeMarcus Walker played one season in Houston (2021). He saw action in 13 games with two starts and totaled 21 tackles, two sacks and one quarterback hit.
- Titans wide reciever Chris Conley played parts of two seasons in Houston (2021-22). He saw action in 18 games with 10 starts and tallied 22 receptions for 323 receiving yards and two touchdowns.

TEXANS WITH NASHVILLE CONNECTIONS

- Texans head coach Lovie Smith served as the University of Tennessee's defensive backs coach for two seasons (1993-94). Smith's 1993 team finished ranked No. 12 in the Associates Press poll with a record of 10-2. The next season (1994) Smith's squad would finish ranked 22nd in the AP poll with a record of 8-4.
- Texans assistant offensive line coach Hal Hunter coached at Vanderbilt University for four seasons (1991-94). Hunter served as the team's tackles and tight ends coach for three season (1991-93) before being promoted to offensive line coach for his final season (1994).
- Texans offensive line coach George Warhop coached the offensive line at Vanderbilt University for three seasons (1987-89).
- Texans linebacker Jalen Reeves-Maybin played at the University of Tennessee for four seasons (2013-17). He saw action in 41 games and recorded 240 tackles, eight sacks, one interceptions and five passes defensed.

CAREER GAME-BY-GAME STATS VS. THE TEXANS: TITANS OFFENSE

QUARTERBACKS

Ryan Tanne	hill (Passi	ng)														
Date	Орр	W-L	G/S	Att	Cmp	Pct	Yds	Yd/A	TD	TD%	Int	Int%	Lg	Sk	Lst	Rate
9/9/12	@ Hou	L	QB	36	20	55.6	219	6.1	0	0.0	3	8.3	34	2	20	39.0
10/25/15	Hou	W	QB	19	18	94.7	282	14.8	4	21.1	0	0.0	54t	4	41	158.3
12/15/19	Hou	L	QB	36	22	61.1	279	7.8	2	5.6	1	2.8	60	2	10	92.2
12/29/19	@ Hou	W	QB	20	13	65.0	198	9.9	2	10.0	0	0.0	51t	0	0	130.8
10/18/20	Hou	W	QB	41	30	73.2	366	8.9	4	9.8	1	2.4	53	2	22	122.6
1/3/21	@ Hou	W	QB	27	18	66.7	216	8.0	1	3.7	0	0.0	52	2	12	103.3
11/21/21	Hou	L	QB	52	35	67.3	323	6.2	1	1.9	4	7.7	46	2	6	58.4
1/9/22	@ Hou	W	QB	32	23	71.9	287	9.0	4	12.5	0	0.0	36	1	6	138.9
Totals	-	5-3	8/8	263	179	68.1	2,170	8.3	18	6.8	9	3.4	60	15	117	101.7
Ryan Tanne	hill (Rush	ina)														
Date	Opp	Ŵ-L	G/S	Att	Yds	Avg	Lg	TD								
9/9/12	@ Hou	L	QB	3	-4	-1.3	0	0								
10/25/15	Hou	W	QB	1	3	3.0	3	0								
12/15/19	Hou	L	QB	3	10	3.3	10	1								
12/29/19	@ Hou	W	QB	5	20	4.0	19	0								
10/18/20	Hou	W	QB	0	0	-	-	0								
1/3/21	@ Hou	W	QB	7	38	5.4	11	2								
11/21/21	Hou	L	QB	2	3	1.5	3	0								
1/9/22	@ Hou	W	QB	2	-2	-1.0	-1	0								
Totals	C	5-3	8/8	23	68	3.0	19	3								
Malik Willis																
Date	Opp	W-L	G/S	Att	Cmp	Pct	Yds	Yd/A	TD	TD%	Int	Int%	Lg	Sk	Lst	Rate
10/30/22	@ Hou	W	QB	10	6	60.0	55	5.5	0	0.0	1	10.0	16	3	15	35.4
Totals	0	1-0	1/1	10	6	60.0	55	5.5	0	0.0	1	10.0	16	3	15	35.4
Malik Willis	(Rushing)															
Date	Opp	W-L	G/S	Att	Yds	Avg	Lg	TD								
10/30/22	@ Hou	W	QB	5	12	2.4	6	0								
Totals	e nou	1-0	1/1	5	12	2.4	ő	ŏ								

CAREER GAME-BY-GAME STATS VS. THE TEXANS: TITANS OFFENSE

RUNNING BACKS

Julius Che	stnut				R	ushing				R	eceiving		
Date	Орр	W-L	G/S	Att	Yds	Avg	Lg	TD	Rec	Yds	Avg	Lg	TD
None													
Totals		0-0	0/0	0	0	-	-	0	0	0	-	-	0
Hassan Ha			R	ushing				R	eceiving				
Date	Орр	W-L	G/S	Att	Yds	Avg	Lg	TD	Rec	Yds	Avg	Lg	TD
10/30/22	@ Hou	W		0	0	-	-	0	0	0	-	-	0
Totals	0	1-0	1/0	0	0	-	-	0	0	0	-	-	0
Derrick He	nry				R	ushing				R	eceiving		
Date	Орр	W-L	G/S	Att	Yds	Avg	Lg	TD	Rec	Yds	Avg	Lg	TD
10/2/16	@ Hou	L		3	9	3.0	6	0	0	0	-	-	0
1/1/17	Hou	W		15	65	4.3	14	1	1	3	3.0	3	0
10/1/17	@ Hou	L		6	7	1.2	3	0	0	0	-	-	0
10/0/17	ŭ				400	~ ~			•	•			•

10/1/17	@ Hou	L		6	7	1.2	3	0	0	0	-	-	0
12/3/17	Hou	W		11	109	9.9	75t	1	0	0	-	-	0
9/16/18	Hou	W	RB	18	56	3.1	9	0	0	0	-	-	0
11/26/18	@ Hou	L		8	30	3.8	8	0	2	19	9.5	11	0
12/15/19	Hou	L	RB	21	86	4.1	23	0	0	0	-	-	0
12/29/19	@ Hou	W	RB	32	211	6.6	53t	3	0	0	-	-	0
10/18/20	Hou	W	RB	22	212	9.6	94t	2	2	52	26.0	53	0
1/3/21	@ Hou	W	RB	34	250	7.4	52t	2	0	0	-	-	0
10/30/22	@ Hou	W	RB	32	219	6.8	41	2	1	9	9.0	9	0
Totals		7-4	11/6	202	1,254	6.2	94t	11	6	83	13.8	53	0

WIDE RECEIVERS

Treylon Bu	rks							
Date	Орр	W-L	G/S	Rec	Yds	Avg	Lg	TD
None								
Totals		0-0	0/0	0	0	-	-	0
Chris Conl	ey							
Date	Орр	W-L	G/S	Rec	Yds	Avg	Lg	TD
9/13/15	@ Hou	W		0	0	-	-	0
9/18/16	@ Hou	L		2	15	7.5	10	0
10/8/17	@ Hou	W	WR	3	46	15.3	19	0
9/15/19	@ Hou	L	WR	4	73	18.3	31	0
11/3/19	Hou	L	WR	2	32	16.0	20	0
10/11/20	@ Hou	L		2	58	29.0	51	0
11/8/20	Hou	L		7	52	7.4	21	0
10/30/22	@ Hou	W		0	0	-	-	0
Totals		3-5	8/3	20	276	13.8	51	0
Playoffs								
1/9/16	@ Hou	W		1	9	9.0	9t	1
Playoff Tot	als	1-0	1/0	1	9	9.0	9t	1
Racey McN	lath							
Date	Орр	W-L	G/S	Rec	Yds	Avg	Lg	TD
1/9/22	@ Hou	W		0	0	-	-	0
Totals		1-0	1/0	0	0	-	-	0

Nick Westb	rook-lkhin	е						
Date	Орр	W-L	G/S	Rec	Yds	Avg	Lg	TD
10/18/20	Hou	W	WR	0	0	-	-	0
1/3/21	@ Hou	W		0	0	-	-	0
11/21/21	Hou	L		7	107	15.3	46	0
1/9/22	@ Hou	W		4	78	19.5	36	1
10/30/22	@ Hou	W	WR	0	0	-	-	0
Totals	-	4-1	5/2	11	185	16.8	46	1
Robert Woo	ods							
Date	-							
Date	Орр	W-L	G/S	Rec	Yds	Avg	Lg	TD
9/28/14	Opp @ Hou	<u>W-L</u>	G/S WR	Rec 3	Yds 17	Avg 5.7	Lg 13	TD 0
						U		
9/28/14	@ Hou	L	WR	3	17	5.7	13	0
9/28/14 12/6/15	@ Hou Hou	L	WR	3	17 19	5.7 9.5	13 17	0 1
9/28/14 12/6/15 11/12/17	@ Hou Hou Hou	L W W	WR WR	3 2 8	17 19 171	5.7 9.5 21.4	13 17 94t	0 1 2

TIGHT ENDS

Austin Hoo	per								Kevin Rade	er							
Date	Орр	W-L	G/S	Rec	Yds	Avg	Lg	TD	Date	Орр	W-L	G/S	Rec	Yds	Avg	Lg	TD
10/6/19	@ Hou	L	TE	6	56	9.3	18	0	10/30/22	@ Hou	W		0	0	-	-	0
11/15/20	Hou	W	TE	1	11	11.0	11	0	Totals	_	1-0	1/0	0	0	-	-	0
9/19/21	Hou	W	TE	5	40	8.0	13	0									
10/30/22	@ Hou	W		1	5	5.0	5	0	Geoff Swai	m							
Totals	-	3-1	4/3	13	112	8.6	18	0	Date	Орр	W-L	G/S	Rec	Yds	Avg	Lg	TD
									10/7/18	@ Hou	L	TE	3	55	18.3	43	0
Chig Okonl	kwo								9/15/19	@ Hou	L		3	14	4.7	9	0
Date	Орр	W-L	G/S	Rec	Yds	Avg	Lg	TD	10/18/20	Hou	W		2	10	5.0	8	0
10/30/22	@ Hou	W		1	3	3.0	3	0	1/3/21	@ Hou	W	TE	0	0	-	-	0
Totals	-	1-0	1/0	1	3	3.0	3	0	1/9/22	@ Hou	W	TE	1	2	2.0	2	0
									10/30/22	@ Hou	W	TE	0	0	-	-	0
									Totals	-	4-2	6/4	9	81	9.0	43	0

GAME PREVIEW

TEAM NOTES

PLAYER NOTES

STATISTICS

MEDIA

CAREER GAME-BY-GAME STATS VS. THE TEXANS: TITANS SPECIALISTS RETURNERS

Julius Che	stnut														
Date	Орр	W-L	PR	FC	Yds	Avg	Lg	TD	KR	Yds	Avg	Lg	TD		
None															
Totals		0-0	0	0	0	-	-	0	0	0	-	-	0		
Hassan Ha	skins														
Date	Орр	W-L	PR	FC	Yds	Avg	Lg	TD	KR	Yds	Avg	Lg	TD		
10/30/22	@ Hou	W	0	0	0	-	-	0	1	17	17.0	17	0		
Totals		1-0	0	0	0	-	-	0	1	17	17.0	17	0		
Robert Wo	ods														
Date	Орр	W-L	PR	FC	Yds	Avg	Lg	TD	KR	Yds	Avg	Lg	TD		
9/28/14	@ Hou	L	0	0	0	-	-	0	0	0	-	-	0		
12/6/15	Hou	W	0	0	0	-	-	0	0	0	-	-	0		
11/12/17	Hou	W	0	0	0	-	-	0	0	0	-	-	0		
10/31/21	@ Hou	W	0	0	0	-	-	0	0	0	-	-	0		
10/30/22	@ Hou	W	4	3	40	10.0	16	0	0	0	-	-	0		
Totals		4-1	4	3	40	10	16	0	0	0	-	-	0		
								PUNTE	ERS						
Ryan Stone	ehouse														
Date	Орр		Num	Blk	Yds	Avg	Lg	TB		NetAvg					
10/30/22	@ Hou	W	5	0	242	48.4	57	1	4	40.8					
Totals		1-0	5	0	242	48.4	57	1	4	40.8					
								KICKE	RS						
Randy Bull	ock														
Date	Орр	W-L	FGM	FGA	Pct	XPM	XPA	1-19	20-29	30-39	40-49	50+	Lg	KO	TB
11/22/15	@ Hou	L	1	1	100.0	2	2	0-0	0-0	0-0	1-1	0-0	40	4	4
12/24/16	@ Hou	L	1	2	50.0	1	1	0-0	0-0	0-0	1-2	0-0	43	2	2
9/14/17	Hou	L	3	3	100.0	0	0	0-0	1-1	2-2	0-0	0-0	39	4	3
11/21/21	Hou	L	0	0	-	1	2	0-0	0-0	0-0	0-0	0-0	-	3	2
1/9/22	@ Hou	W	0	1	0.0	4	4	0-0	0-0	0-0	0-1	0-0	-	5	2
10/30/22	@ Hou	W	1	2	50.0	2	2	0-0	1-1	0-0	0-1	0-0	29	4	2
Totals		2-4	6	9	66.7	10	11	0-0	2-2	2-2	2-5	0-0	43	22	15

CAREER GAME-BY-GAME STATS VS. THE TEXANS: TITANS DEFENSE

Andrew Ad	lams (DB)								Tarell Bash	ham (DE)							
Date	Орр	W-L	G/S	Tackle	Sack	Int	FF	FR	Date	Орр	W-L	G/S	Tackle	Sack	Int	FF	FR
12/21/19	Hou	L	S	2	0.0	0	0	0	11/5/17	@ Hou	W		0	0.0	0	0	0
10/30/22	@ Hou	W		1	0.0	0	0	0	12/31/17	Hou	W		0	0.0	0	0	0
Totals		1-1	2/1	3	0.0	0	0	0	12/15/18	Hou	L		0	0.0	0	0	0
									Totals		2-1	3/0	0	0.0	0	0	0
Denico Aut	try (OLB)																
Date	Орр	W-L	G/S	Tackle	Sack	Int	FF	FR	Kevin Bya	rd (S)							
11/21/16	Hou	W		2	0.0	0	0	0	Date	Орр	W-L	G/S	Tackle	Sack	Int	FF	FR
9/30/18	Hou	L	UT	9	2.0	0	0	0	10/2/16	@ Hou	L		1	0.0	0	0	0
12/9/18	@ Hou	W	UT	4	2.0	0	0	0	1/1/17	Hou	W	FS	5	0.0	0	0	0
10/20/19	Hou	W	UT	1	0.0	0	0	0	10/1/17	@ Hou	L	FS	10	0.0	1	0	0
11/21/19	@ Hou	L	UT	3	0.0	0	0	0	12/3/17	Hou	W	FS	8	0.0	0	0	0
12/6/20	@ Hou	W	DT	1	0.0	0	0	0	9/16/18	Hou	W	FS	4	0.0	0	0	0
12/20/20	Hou	W	DE	4	1.5	0	0	0	11/26/18	@ Hou	L	FS	4	0.0	0	0	0
11/21/21	Hou	L	DE	1	0.0	0	0	0	12/15/19	Hou	L	FS	2	0.0	0	0	0
1/9/22	@ Hou	W		3	0.0	0	0	0	12/29/19	@ Hou	W	FS	6	0.0	1	0	0
10/30/22	@ Hou	W		0	0.0	0	0	0	10/18/20	Hou	W	FS	8	0.0	0	0	0
Totals		7-3	11/8	28	5.5	0	0	0	1/3/17	@ Hou	W	FS	4	0.0	0	0	0
Playoffs									11/21/21	Hou	L	S	7	0.0	0	0	0
1/7/17	@ Hou	L		4	0.0	0	0	0	1/9/22	@ Hou	W	S	5	0.0	0	0	0
1/5/19	@ Hou	W	UT	0	0.0	0	0	0	10/30/22	@ Hou	W	S	4	0.0	0	0	0
Totals		1-1	2/1	4	0.0	0	0	0	Totals		8-5	13/12	68	0.0	2	0	0
Tre Avery (CB)								Dylan Cole	e (LB)							
Date	Ópp	W-L	G/S	Tackle	Sack	Int	FF	FR	Date	Ópp	W-L	G/S	Tackle	Sack	Int	FF	FR
10/30/22	@ Hou	W		0	0.0	0	0	0	11/21/21	Hou	L		4	0.0	0	0	0
Totals	-	1-0	1/0	0	0.0	0	0	0	1/9/22	@ Hou	W		0	0.0	0	0	0
									10/30/22	@ Hou	W	LB	2	0.0	0	0	0
									Totals	-	2-1	3/1	6	0.0	0	0	0
										@ ⊓ou							

CAREER GAME-BY-GAME STATS VS. THE TEXANS: TITANS DEFENSE

	(OLB)		e 15	.	•				Gr
Date	Орр	W-L	G/S	Tackle	Sack	Int		FR	Da
12/25/17	@ Hou	W	OLB	6	0.0	0	0	1	12/
9/27/20	Hou	W	OLB	3	1.5	0	0	0	To
/9/22	@ Hou	W	OLB	3	0.0	0	0	0	
0/30/22	@ Hou	W	OLB	2	1.0	0	0	0	Ro
otals		4-0	4/4	14	2.5	0	0	1	Da
									10/
lario Edwa	•		- 1-						Tot
Date	Орр	W-L	G/S	Tackle	Sack	Int	FF	FR	_
9/23/18	@ Hou	W		1	1.0	0	0	0	Te
2/13/20	Hou	W		2	2.0	0	0	0	Da
0/30/22	@ Hou	W		0	0.0	0	0	0	10/
otals		3-0	3/0	3	3.0	0	0	0	11/
Playoffs									10/
/7/17	@ Hou	L	DE	3	0.0	0	0	0	To
layoff Tota	ls	0-1	1/1	3	0.0	0	0	0	
ristian Ful	ton (CB)								Jo Da
ate	Opp	W-L	G/S	Tackle	Sack	Int	FF	FR	12/
0/18/20	Hou	W	CB	3	0.0	0	0	0	To
/3/21	@ Hou	Ŵ		1	0.0	Õ	Ő	0	
1/21/21	Hou	Ĺ	СВ	3	0.0	Ő	0	0	Mo
/9/22	@ Hou	Ŵ	CB	3	0.0	0	0	0	Da
0/30/22	@ Hou @ Hou	Ŵ	CB	3	0.0	1	0	0	11/
otals	w nou	4-1	5/4	13	0.0	1	Ő	Ő	10
otuio		1	0/7		0.0	'	v	v	To
ack Gibber	. ,			_	_		_		
)ate Ione	Орр	W-L	G/S	Tackle	Sack	Int	FF	FR	Jet Da
otals		0-0	0/0	0	0.0	0	0	0	12/
otais		0-0	0/0	U	0.0	U	U	U	12/
avontao H	arria (CB)								
Davontae Ha	. ,	\A/ I	C/P	Tackle	Sack	le4	EE	ED	10/
0ate	Opp	W-L	G/S	Tackle	Sack	Int		<u></u>	1/3
2/8/19	@ Hou	W	05	0	0.0	0	0	0	11/
2/26/21	@ Hou	L	CB	5	0.0	0	0	0	1/9
otals		1-1	2/1	5	0.0	0	0	0	10/ To
Amani Hook	(S)								10
late	Орр	W-L	G/S	Tackle	Sack	Int	FF	FR	Ke
2/15/19	Hou	L		0	0.0	0	0	0	Da
2/29/19	@ Hou	W		0	0.0	0	0	0	1/9
0/18/20	Hou	W		1	0.0	0	0	0	10/
/3/21	@ Hou	W		2	0.0	1	0	0	To
1/21/21	Hou	L	S	4	0.0	0	0	0	
/9/22	@ Hou	W	S	2	0.0	0	0	0	Теа
0/30/22	@ Hou	W	S	1	0.0	0			1
otals	0		7/3				0	0	Da
		5-2	113	10	0.0	1	0 0	0	
		5-2	113	10	0.0	1			11/
	nson Jr. (D		113	10	0.0	1	0		11/ 10/
onnie Johr Date	Орр	B) W-L	G/S	10 Tackle	Sack	Int	0 FF	0 <u>FR</u>	11/ 10/ To
onnie Johr Date 0/30/22		B) <u>W-L</u> W	G/S	Tackle	Sack 0.0	Int 0	0 FF 0	0 0	11/ 10/ To t
onnie Johr Date 0/30/22	Орр	B) W-L		Tackle	Sack	Int	0 FF	0 <u>FR</u>	11/ 10/ Tot De <u>Da</u>
onnie Johr Date 0/30/22	Орр	B) <u>W-L</u> W	G/S	Tackle	Sack 0.0	Int 0	0 FF 0	0 0	11/ 10/ Tot De <u>Da</u> 11/
onnie Johr Date 0/30/22 Totals	Opp @ Hou	B) <u>W-L</u> W 1-0	G/S 1/0	Tackle 1 1	Sack 0.0 0.0	Int 0 0	0 FF 0 0	0 <u>FR</u> 0 0	11/ 10/ To De <u>Da</u> 11/ 12/
onnie Johr Date 0/30/22 Totals	Opp @ Hou LB) Opp	B) <u>W-L</u> W	G/S	Tackle	Sack 0.0	Int 0	0 FF 0	0 0	11/ 10/ Tot De <u>Da</u> 11/ 12/
onnie Johr Date 0/30/22 Totals loe Jones (Date	Opp @ Hou LB)	B) <u>W-L</u> W 1-0	G/S 1/0	Tackle 1 1	Sack 0.0 0.0	Int 0 0	0 FF 0 0	0 <u>FR</u> 0 0	11/ 10/ Tot De <u>Da</u> 11/ 12/ 10/
Connie Johr Date 0/30/22 Totals loe Jones (1 Date 1/4/18	Opp @ Hou LB) Opp	B) W-L W 1-0 W-L	G/S 1/0	Tackle 1 1 Tackle	Sack 0.0 0.0 Sack	<u>Int</u> 0 0	0 FF 0 0 0 FF	0 FR 0 0 FR	11/ 10/ Tot De <u>Da</u> 11/ 12/ 10/ Tot
Connie Johr Date 0/30/22 Totals loe Jones (1 Date 1/4/18 2/8/19	Opp @ Hou LB) Opp Hou	B) W-L V 1-0 W-L	G/S 1/0	Tackle 1 1 1 Tackle 0	Sack 0.0 0.0 Sack 0.0	Int 0 0 Int 0	0 FF 0 0 0 FF 0	0 FR 0 0 FR 0	11/ 10/ Tot De <u>Da</u> 11/ 12/ 10/ Tot
onnie Johr Date 0/30/22 Totals oe Jones (1 Date 1/4/18 2/8/19 1/21/21	Opp @ Hou LB) Opp Hou @ Hou	B) W-L 1-0 W-L L W	G/S 1/0	Tackle 1 1 Tackle 0 0	Sack 0.0 0.0 Sack 0.0 0.0	Int 0 0 0 1nt 0 0	0 FF 0 0 FF 0 0 0	0 FR 0 0 FR 0 0	11/ 10/ Tot De <u>Da</u> 11/ 12/ 10/ Tot
connie John Date 0/30/22 Totals loe Jones (1 Date 1/4/18 2/8/19 1/21/21 0/30/22	Opp @ Hou Dpp Hou @ Hou @ Hou Hou Weight Hou	B) W-L 1-0 W-L L W L	G/S 1/0	Tackle 1 1 1 0 0 0 0	Sack 0.0 0.0 Sack 0.0 0.0 0.0	Int 0 0 0 0 0 0 0	0 FF 0 0 0 FF 0 0 0 0	0 FR 0 0 0 FR 0 0 0	11/ 10/ Tot De <u>Da</u> 11/ 12/ 10/ Tot Ra <u>Da</u> No
Connie John Date 0/30/22 otals loe Jones (i Date 1/4/18 2/8/19 1/21/21 0/30/22 otals	Opp @ Hou Opp Hou @ Hou @ Hou @ Hou @ Hou	B) W-L 1-0 W-L L W L W	G/S 1/0 G/S	Tackle 1 1 0 0 0 0 0 0	Sack 0.0 0.0 0.0 0.0 0.0 0.0 0.0 0.0 0.0 0.0	Int 0 0 0 0 0 0 0 0 0	0 FF 0 0 0 FF 0 0 0 0 0	0 FR 0 0 0 FR 0 0 0 0 0	11/ 10/ Tot De <u>Da</u> 11/ 12/ 10/ Tot Ra <u>Da</u> No
Connie John Date 0/30/22 otals loe Jones (i Date 1/4/18 2/8/19 1/21/21 0/30/22 otals laquan Jon	Opp @ Hou Opp Hou @ Hou @ Hou @ Hou @ Hou	B) W-L 1-0 W-L L W L W	G/S 1/0 G/S	Tackle 1 1 0 0 0 0 0 0	Sack 0.0 0.0 0.0 0.0 0.0 0.0 0.0 0.0 0.0 0.0	Int 0 0 0 0 0 0 0 0 0	0 FF 0 0 0 FF 0 0 0 0 0	0 FR 0 0 0 FR 0 0 0 0 0	11/ 10/ Tot De <u>Da</u> 11/ 12/ 10/ Tot Ra <u>Da</u> No
onnie John bate 0/30/22 otals oe Jones (f Date 1/4/18 2/8/19 1/21/21 0/30/22 otals laquan Jon Date	Opp @ Hou Dpp Hou @ Hou Hou @ Hou Hou @ Hou	B) W-L V 1-0 W-L W L W 2-2	G/S 1/0 G/S 4/0	Tackle 1 1 0 0 0 0 0 0 0 0 0 0 0	Sack 0.0 0.0 0.0 0.0 0.0 0.0 0.0 0.0 0.0 0.0 0.0 0.0 0.0 0.0 0.0	Int 0 0 0 0 0 0 0 0 0 0	0 FF 0 0 FF 0 0 0 0 0 0 0	0 FR 0 0 0 FR 0 0 0 0 0 0 0	11/ 10/ Tot De <u>Da</u> 11/ 12/ 10/ Tot Ra <u>Da</u> No
onnie Johr <u>bate</u> 0/30/22 otals oe Jones (1 <u>bate</u> 1/4/18 2/8/19 1/21/21 0/30/22 otals laquan Jon <u>bate</u> 1/21/21	Opp @ Hou Dpp Hou @ Hou Hou @ Hou Hou @ Hou Bout Opp	B) W-L V 1-0 W-L W L W 2-2 W-L	G/S 1/0 G/S 4/0	Tackle 1 1 1 0 0 0 0 0 0 0 0 0 0 0 0 0 0 0 0 0 0 0	Sack 0.0	Int 0 0 0 0 0 0 0 0 0 0 0 0	0 FF 0 0 FF 0 0 0 0 0 0 0 0 0	0 FR 0 0 0 0 0 0 0 0 0 0 0 0	11/ 10/ Tot De <u>Da</u> 11/ 12/ 10/ Tot Ra <u>Da</u> No
Connie John Date 0/30/22 Totals to e Jones (1 Date 1/4/18 2/8/19 1/21/21 0/30/22 Totals laquan Jon Date 1/21/21 Totals	Opp @ Hou Opp Hou @ Hou @ Hou weight Hou @ Hou Hou @ Hou Hou @ Hou	B) W-L V 1-0 W L W L V 2-2 W-L L	G/S 1/0 G/S 4/0 G/S	Tackle 1 1 0 0 0 0 0 0 0 0 3	Sack 0.0 0.0 0.0 0.0 0.0 0.0 0.0 0.0 0.0 0.0 0.0 0.0 0.0 0.0 0.0 0.0 0.0 0.0 Sack 0.0	Int 0 0 0 0 0 0 0 0 0 0 0 0 0 0 0 0 0 0 0	0 FF 0 0 0 0 0 0 0 0 0 0 0 0 0	0 FR 0 0 0 0 0 0 0 0 0 0 0 0 0 0	11/ 10/ Tot De <u>Da</u> 11/ 12/ 10/ Tot Ra <u>Da</u> No
Connie John Date 0/30/22 Totals loe Jones (1 Date 1/4/18 2/8/19 1/21/21 0/30/22 Totals laquan Jon Date 1/21/21 Totals loshua Kalu	Opp @ Hou Opp Hou @ Hou @ Hou weight Hou @ Hou Hou @ Hou Hou @ Hou	B) W-L V 1-0 W L W L V 2-2 W-L L	G/S 1/0 G/S 4/0 G/S	Tackle 1 1 0 0 0 0 0 0 0 0 3	Sack 0.0 0.0 0.0 0.0 0.0 0.0 0.0 0.0 0.0 0.0 0.0 0.0 0.0 0.0 0.0 0.0 0.0 0.0 Sack 0.0	Int 0 0 0 0 0 0 0 0 0 0 0 0 0 0 0 0 0 0 0	0 FF 0 0 0 0 0 0 0 0 0 0 0 0 0	0 FR 0 0 0 0 0 0 0 0 0 0 0 0 0	11/ 10/ Tot De <u>Da</u> 11/ 12/ 10/ Tot Ra <u>Da</u> No
Connie John Date 0/30/22 Totals loe Jones (1 Date 1/4/18 2/8/19 1/21/21 0/30/22 Totals laquan Jon Date 1/21/21 Totals loshua Kalu Date	Opp @ Hou Opp Hou @ Hou @ Hou @ Hou wes (DT) Opp Hou u (DB) Opp	B) W-L V L W L W 2-2 W-L L 0-1 W-L	G/S 1/0 G/S 4/0 G/S 1/0	Tackle 1 1 0 0 0 0 0 0 0 3 3 3 Tackle	<u>Sack</u> 0.0 0.0 0.0 0.0 0.0 0.0 0.0 0.0 0.0 0.	Int 0 0 0 0 0 0 0 0 0 0 0 0 0 0 0 0 0 0 0	0 FF 0 0 0 0 0 0 0 0 0 FF 0 0 0 FF	0 FR 0 0 0 0 0 0 0 FR 0 0 0 FR 0 0 0 FR	11/ 10/ Tot De <u>Da</u> 11/ 12/ 10/ Tot Ra <u>Da</u> No
Lonnie Johr Date 0/30/22 Totals loe Jones (1 Date 1/4/18 2/8/19 1/21/21 0/30/22 Totals Naquan Jon Date 1/21/21 Totals Naquan Jon Date 2/15/19	Opp @ Hou Opp Hou @ Hou @ Hou @ Hou wes (DT) Opp Hou u (DB) Opp Hou	B) W-L U U W L W 2-2 W-L U 0-1	G/S 1/0 G/S 4/0 G/S 1/0	Tackle 1 1 0 0 0 0 0 0 0 0 0 0 0 0 0 0 0 0 3 3 Tackle 0	Sack 0.0 0.0 0.0 0.0 0.0 0.0 0.0 0.0 0.0 0.0 0.0 0.0 0.0 0.0 0.0 0.0 0.0 0.0 0.0 Sack 0.0	Int 0 0 0 0 0 0 0 0 0 0 0 0 0 0 0 0 0 0 0	0 FF 0 0 0 0 0 0 0 0 0 0 0 0 0	0 FR 0 0 0 0 0 0 0 0 0 0 0 0 0 0 0 0 0 0	11/ 10/ Tot De <u>Da</u> 11/ 12/ 10/ Tot Ra <u>Da</u> No
Connie John Date 0/30/22 Fotals Loe Jones (Date 1/4/18 2/8/19 1/21/21 0/30/22 Fotals Laquan Jon Date 1/21/21 Fotals Loshua Kalu Date 2/15/19 2/29/19	Opp @ Hou Opp Hou @ Hou @ Hou @ Hou wes (DT) Opp Hou u (DB) Opp Hou @ Hou	B) W-L U U W L W 2-2 W-L L 0-1 W-L U W	G/S 1/0 G/S 4/0 G/S 1/0	Tackle 1 1 0 0 0 0 0 0 0 0 0 0 0 0 0 0 0 0 2	Sack 0.0	Int 0 0 0 0 0 0 0 0 0 0 0 0 0 0 0 0 0 0 0	0 FF 0 0 0 0 0 0 0 0 0 0 FF 0 0 0 0 FF 0 0 0 0 0 0 0 0 0 0 0 0 0	0 FR 0 0 0 0 0 0 0 0 0 0 0 0 0	11/ 10/ Tot De <u>Da</u> 11/ 12/ 10/ Tot Ra <u>Da</u> No
Lonnie John Date 0/30/22 Fotals loe Jones (1) Date 1/4/18 1/21/21 0/30/22 Fotals Naquan Jon Date 1/21/21 Fotals loshua Kalu Date 1/2/15/19 2/29/19 0/18/20 1/3/21	Opp @ Hou Opp Hou @ Hou @ Hou @ Hou wes (DT) Opp Hou u (DB) Opp Hou	B) W-L U U W L W 2-2 W-L U 0-1	G/S 1/0 G/S 4/0 G/S 1/0	Tackle 1 1 0 0 0 0 0 0 0 0 0 0 0 0 0 0 0 0 3 3 Tackle 0	Sack 0.0 0.0 0.0 0.0 0.0 0.0 0.0 0.0 0.0 0.0 0.0 0.0 0.0 0.0 0.0 0.0 0.0 0.0 0.0 Sack 0.0	Int 0 0 0 0 0 0 0 0 0 0 0 0 0 0 0 0 0 0 0	0 FF 0 0 0 0 0 0 0 0 0 0 0 0 0	0 FR 0 0 0 0 0 0 0 0 0 0 0 0 0 0 0 0 0 0	Da 11/ 10/ Tot De Da 11/ 12/ 10/ Tot Ra Da No Tot

Greg Mabi	n (CB)							
Date	Opp	W-L	G/S	Tackle	Sack	Int	FF	FR
12/10/17	@ Hou	W		0	0.0	0	0	0
Totals	C	1-0	1/0	0	0.0	0	0	0
Roger McC	reary (CB)							
Date	Орр	W-L	G/S	Tackle	Sack	Int	FF	FR
10/30/22	@ Hou	W	CB	6	0.0	0	0	0
Totals		1-0	1/1	6	0.0	0	0	0
Terrance M	litchell (DB)							
Date	Орр	W-L	G/S	Tackle	Sack	Int	FF	FR
10/8/17	@ Hou	W	CB	2	0.0	0	0	0
11/15/20	Hou	W	CB	3	0.0	0	0	0
10/30/22	@ Hou	W		1	0.0	0	0	0
Totals		3-0	3/2	6	0.0	0	0	0
John Reid	• •							
Date	Орр	W-L	G/S	Tackle	Sack	Int	FF	FR
12/12/21	@ Hou	W		0	0.0	0	0	0
Totals		1-0	1/0	0	0.0	0	0	0
Monty Rice	. ,		-	_	_		_	_
Date	Орр	W-L	G/S	Tackle	Sack	Int	FF	FR
11/21/21	Hou	L	LB	7	0.0	0	0	0
10/30/22	@ Hou	W		0	0.0	0	0	0
Totals		1-1	2/1	7	0.0	0	0	0
Jeffery Sim								
Date	Орр	W-L	G/S	Tackle	Sack	Int	FF	FR
12/15/19	Hou	L	DE	4	0.0	0	0	0
12/29/19	@ Hou	W		3	0.0	0	0	0
10/18/20	Hou	W	DT	6	1.0	0	0	0
1/3/21	@ Hou	W	DT	0	0.0	0	0	0
11/21/21	Hou	L	DT	5	0.0	0	0	0
1/9/22	@ Hou	W	DT	2	1.0	0	0	0
10/30/22	@ Hou	W	DT	2	1.0	0	0	0
Totals		5-2	7/6	22	3.0	0	0	0
Kevin Stro	ng (DE)							
Date	Орр	W-L	G/S	Tackle	Sack	Int	FF	FR
1/9/22	@ Hou	W		1	0.0	0	0	0
10/30/22	@ Hou	W		1	0.0	0	0	0
Totals		2-0	2/0	2	0.0	0	0	0
Teair Tart (-		_			
Date	Орр	W-L	G/S	Tackle	Sack	Int	<u> </u>	FR
11/21/21	Hou	L	DT	3	0.0	0	0	0
10/30/22	@ Hou	W	NT	4	0.0	0	0	0
Totals		1-1	2/2	7	0.0	0	0	0
	Walker (DL)							
Date	Орр	W-L	G/S	Tackle		Int	FF	FR
11/4/18	Hou	L		3	1.0	0	0	0
12/8/19	@ Hou	W		1	0.0	0	0	0
10/30/22	@ Hou	W		2	1.0	0	0	0
Totals		2-1	3/0	6	2.0	0	0	0
Rashad We	aver (OLB)	1						
Date	Орр	W-L	G/S	Tackle	Sack	Int	FF	FR
None		• •	0/0	-	0.0	-	-	-
Totals		0_0	0/0	0	0.0	0	0	0

0-0

0/0

0

0.0

0

0

0

GAME PREVIEW

TEAM NOTES

PLAYER NOTES

MEDIA

		REGULAR TI	AN	S LINEUP
Ň		OFFENSIVE STARTERS		OFFENSIVE RESERVES
GAME PREVIEW	WR	15-Nick Westbrook-Ikhine (6-2, 211, 3rd Year/3rd with Titans, Indiana) - The former undrafted free agent emerged as a regular on offense in 2021, appearing in 16 games with seven starts. He ranked second on the team in catches (38), receiving yards (476) and receiving touchdowns (four). G GS Rec Yds Avg Lg TD 2022 14 11 22 370 16.8 63t 3 Career 44 19 63 879 14.0 63t 7	WR	16-Treylon Burks (6-2, 225, Rookie, Arkansas) - The 18th overall draft pick played three seasons at Arkansas (2019-21), where he became the sixth all- time leading receiver in Razorbacks history (146 receptions for 2,399 yards) and tied for the fifth-most touchdown catches in school annals (18).G GS Rec Yds Avg Lg TD2022/Career842535914.4511
	TE	81-Austin Hooper (6-4, 254, 7th year/1st with Titans, Stanford) - The two-time Pro Bowl selection amassed 298 receptions for 3,024 yards and 23 touchdowns in six seasons before joining the Titans. A third-round pick by the Falcons in 2016, he spent four seasons in Atlanta before playing the past two campaigns in Cleveland.	WR	19-Chris Conley (6-3, 205, 8th Year/1st with Titans, Georgia) - The former third-round pick joined the Titans from Kansas City's practice squad in Week 8. He totaled 213 receptions for 2,807 yards and 15 touchdowns during his time with the Chiefs (2015-18), Jaguars (2019-20) and Texans (2021-22). G GS Rec Yds Avg Lg TD 2022 6 0 4 46 11.5 27 0 Career 106 62 217 2,853 13.1 70t 15
Ë		2022 14 2 34 380 11.2 24 2 Career 102 59 332 3404 10.3 88t 25	RB	25-Hassan Haskins (6-2, 228, Rookie, Michigan) - The fourth-round pick
TEAM NOT	LT	71-Dennis Daley (6-6, 326, 4th Year/1st with Titans, South Carolina) - The former sixth-round pick was acquired in a trade with Carolina prior to the 2022 regular season. He totaled 34 games played with 21 starts during his first three NFL campaigns with the Panthers. 2022 G/GS: 14/12, Career G/GS: 48/33		appeared in 36 games with 22 starts at Michigan, where he totaled 452carries for 2,324 yards and 30 scores. He was named first-team All-Big Ten in2021 after rushing for 1,327 yards and a school-record 20 touchdowns.GGSAttYdsAvgLgTDRecYdsAvgLgTD'22/Career 12011504.5905142.890
	LG	55- <u>Aaron Brewer</u> (6-1, 295, 3rd Year/3rd with Titans, Texas State) - The former undrafted free agent appeared in 12 games in each of his first two seasons, including five starts in 2021. He has experience at guard and center. 2022 G/GS: 14/14, Career G/GS: 38/20	C/G	 62-<u>Corey Levin</u> (6-4, 307, 4th Year/4th with Titans, Chattanooga) - A sixthround pick in 2017, Levin re-joined the Titans in 2021 after being claimed off waivers from the N.Y. Jets. He has also spent time with the Broncos, Bears and Patriots. 2022 G/GS: 14/0, Career G/GS: 42/1
YEK NOIES	С	60-<u>Ben Jones</u> (6-3, 308, 11th Year/7th with Titans, Georgia) - Added as an unrestricted free agent in 2016, the former fourth-round pick played four previous seasons with the Houston Texans. He started 96 of 97 possible games during his first six seasons in Tennessee. 2022 G/GS: 12/12, Career G/GS: 172/151	WR	13-Racey McMath (6-3, 217, 2nd Year/2nd with Titans, Louisiana State) - The 2021 sixth-round pick appeared in nine games in 2021, contributing two receptions and three special teams tackles. He caught 33 passes for 522 yards and four scores in four collegiate seasons. G GS Rec Yds Avg Lg TD
¥E	RG	64- <u>Nate Davis</u> (6-3, 316, 4th Year/4th with Titans, Charlotte) - The 2019 third-round pick started 12 contests at right guard as a rookie and followed		2022 2 0 1 1 1.0 1 0 Career 11 0 3 9 3.0 9 0
ЫЧ	RT	with 16 starts in his second season and 14 starts in 2021. 2022 G/GS: 12/12, Career G/GS: 55/54 78- <u>Nicholas Petit-Frere</u> (6-5, 316, Rookie, Ohio State) - The third-round draft pick played in 35 games with 20 starts at Ohio State, including 12 starts	TE	85- <u>Chig Okonkwo</u> (6-3, 238, Rookie, Maryland) - The fourth-round pick appeared in 37 games with 20 starts over four seasons (2018-21) at Maryland, totaling 77 receptions for 717 yards and eight touchdowns. His 52 receptions as a senior ranked second in program history by a tight end. G GS Rec Yds Avg Lg TD
		at left tackle as a junior in 2021. 2022 & Career G/GS: 14/14		2022/Career 14 6 25 374 15.0 48 2
AI	ΤE	87-Geoff Swaim (6-4, 260, 8th year/3rd with Titans, Texas) - Swaim was signed as a free agent in 2020 after previous stints with the Cowboys (2015-18) and Jaguars (2019). He was a seventh-round pick with Dallas in 2015. G G& Rec Yds Avg Lg TD	OL	 75-<u>Dillon Radunz</u> (6-6, 301, 2nd Year/2nd with Titans, North Dakota State) - The second-round draft pick in 2021 appeared in 12 games with one start as a rookie. He started 32 games at left tackle in college. 2022 G/GS: 11/4, Career G/GS: 23/5
MEDIA	WR	2022 14 11 9 50 5.6 13 1 Career 83 55 97 744 7.7 43 6 2-Robert Woods (6-0, 195, 10th Year/1st with Titans, Southern California)	OL	70-Jordan Roos (6-3, 302, 3rd Year/1st with Titans, Purdue) - Roos spent the entire 2021 season on the Titans practice squad. The former undrafted free agent has also spent time with Seattle, Las Vegas and New England.
		Acquired in a trade with the Rams in 2022, the former second-round pick of the Bills spent his first four NFL seasons in Buffalo before joining the Rams. He totaled 570 receptions for 7,077 yards and 35 touchdowns in 125 games prior to arriving in Tennessee. G GS Rec Yds Avg Lg TD 2022 14 12 40 418 10.5 41 1	QB	2022 G/GS: 4/0, Career G/GS: 18/0 7- <u>Malik Willis</u> (6-1, 219, Rookie, Liberty) - The third-round pick spent three total years at Liberty after transferring from Auburn. During two seasons as Liberty's starter (2020-21), he directed the Flames to two bowl victories and led the FBS with 74 total passing (47) and rushing (27) touchdowns. G GS Att Cmp Pct Yds TD Int Lg Sk Rate
		Career 139 127 610 7495 12.3 94t 36		'22/Career 7 2 38 17 44.7 177 0 1 48 6 47.8
S	QB	17-Rvan Tannehill (6-4, 217, 11th Year/4th with Titans, Texas A&M) - Acquired via trade from Miami in 2019, he led the Titans to three consecutive		SPECIALISTS
SIAIISIICS		$\begin{array}{c c c c c c c c c c c c c c c c c c c $	LS	46-Morgan Cox (6-4, 233, 13th Year/2nd with Titans, Tennessee) - Cox was signed as an unrestricted free agent in 2021 after playing his first 11 seasons in Baltimore, where he earned four Pro Bowl berths. 2022 G/GS: 14/0, Career G/GS: 196/0
	RB	22- <u>Derrick Henry</u> (6-3, 247, 7th Year/7th with Titans, Alabama) - The former Heisman winner, 2016 second-round pick and two-time NFL rushing champion (2019-20) was limited by injuries to eight games in 2021 after winning AP Offensive Player of the Year honors in 2020. No player had more rushing yards (6,307) or rushing touchdowns (60) from 2017 to 2021.	к	14-Randy Bullock (5-9, 210, 11th Year/2nd with Titans, Texas A&M) - After spending his first nine NFL seasons primarily in Houston (2012-15) and Cincinnati (2016-20), he joined the Titans in 2021. His 120 points in 2021 ranked ninth in franchise history. G FGM FGA Pct Lg XPM XPA Pts 2022 12 12 15 80.0
		G GS Att Yds Avg Lg TD Rec Yds Avg Lg TD 2021 14 14 296 1,303 4.4 5 12 30 379 12.6 69 0		ZOZZ 12 12 13 60.0 46 24 24 60 Career 135 206 248 83.1 57 281 294 899
OSIEKS		Career 100 69 1,697 8,100 4.8 99t 77 124 1,225 9.9 75t 3	Р	 4-<u>Ryan Stonehouse</u> (5-10, 193, Rookie, Colorado State) - The undrafted rookie appeared in 53 games over five seasons at Colorado State (2017-21) and set the NCAA record for career gross punting average (47.8). In 2021, he recorded a 50.9-yard average on 58 punts. G Punt Blk Yds Avg Lg TB I20 NetAvg

	G	Punt	Blk	Yds	Avg	Lg	ΤВ	120	NetAvg
'22/Career	14	76	0	4,075	53.6	74	8	28	44.5

REGULAR TITANS LINEUP DEFENSIVE STARTERS 95-DeMarcus Walker (6-4, 280, 6th Year/1st with Titans, Florida State) DE DB - Signed as a free agent in 2022, the former second-round pick arrived in Tennessee with 49 games of experience with the Denver Broncos (2017-20) and Houston Texans (2021). GP GS Tackle Sack QBP TFL Int PD FF FR 2022 14 5 25 6.5 24 8 0 0 0 0 63 12 107 19.0 47 22 0 2 2 Career 1 СВ 93-Teair Tart (6-2, 304, 3rd Year/3rd with Titans, Florida International) NT Originally an undrafted free agent in 2020, he totaled 18 games in his first two seasons, including 10 starts in 2021. GP GS Tackle Sack QBP PD TFL FF FR Int OL 2022 13 13 21 0.0 15 2 5 0 0 Career 31 24 42 0.0 20 6 0 0 98-Jeffery Simmons (6-4, 305, 4th Year/4th with Titans, Mississippi DT State) - The 19th overall draft pick in 2019 made his first Pro Bowl in 2021 after setting career highs in several categories, including games (17), starts (17), tackles (54), sacks (8.5) and passes defensed (six). He appeared in 29 consecutive games through the end of 2021. DE GP GS Tackle Sack QBP TFL Int PD FF FR 2022 13 13 47 7.5 38 9 0 7 1 0 0 3 Career 54 52 190 21.0 130 26 19 2 OLB 48-Bud Dupree (6-4, 269, 8th Year/2nd with Titans, Kentucky) - The former first-round pick signed in Tennessee in 2021 following six seasons in Pittsburgh, where he totaled 39.5 sacks in 81 games. In his first season with the Titans, he appeared in 11 games and totaled three sacks. GP GS Tackle Sack QBP TFL Int PD FF FR 2022 DL 10 10 18 4.0 30 6 0 1 2 1 Career 102 82 266 46.5 109 61 13 10 5 1 56-Monty Rice (6-0, 233, Rookie, Georgia) - The Huntsville, Ala., native ILB was selected in the third round of the 2021 NFL Draft. At Georgia (2017-20), he appeared in 47 games with 28 starts. GP GS Tackle Sack QBP PD TFL Int FF FR 2022 10 34 0.0 3 0 0 4 1 1 0 DB Career 20 8 0.0 3 0 2 0 0 64 53-Dylan Cole (6-0, 237, 6th Year/2nd with Titans, Missouri State) - Cole ILB joined the Titans during the 2021 campaign and set a career high with 10 special teams tackles. Prior to arriving in Tennessee, he totaled 37 games with the Texans after entering the NFL as a rookie free agent in 2017. Int PD GP GS Tackle Sack QBP TFL FR FF 2022 3 14 8 49 4 0 0 1.0 1 0 CB Career 60 9 122 2.0 6 10 2 9 0 1 OLB 96-Denico Autry (6-5, 285, 9th Year/2nd with Titans, Mississippi State) -Originally a rookie free agent with the Raiders in 2014, he totaled 96 games with the Raiders (2014-17) and Colts (2018-20) before joining the Titans. In 2021, he played in all 17 games and matched a career high with nine sacks. GP GS Tackle Sack QBP TFL Int PD FF FR 2022 7.0 35 6 2 10 6 20 0 0 1 CB 46.5 0 268 132 66 27 Career 123 73 4 3 21-Roger McCreary (5-11, 190, Rookie, Auburn) - The second-round CB pick (35th overall) was a two-year starter at Auburn, where he compiled six interceptions and 35 passes defensed in 42 games (23 starts). GP GS Tackle Sack QBP TFL Int PD FF FR '22/Career 14 14 76 0.0 1 2 6 0 0 S 31-Kevin Byard (5-11, 212, 7th Year/7th with Titans, Middle Tennessee State) - The 2016 third-round pick appeared in all 97 games with 88 starts DE during his first six seasons. He ranked third in the NFL from 2017-21 with 23 total interceptions. His five interceptions in 2021 helped him earn AP All-Pro honors and his second career Pro Bowl. GP GS Tackle Sack QBP TFL Int PD FR FF 2022 14 14 88 0.0 1 0 2 4 0 0 Career 111 102 624 4.0 16 13 25 66 3 3 37-Amani Hooker (5-11, 210, 4th Year/4th with Titans, Iowa) - The fourth-S OL round pick in 2019 played in 44 games in his first three seasons. He made 12 starts in 2021 and set a career high with 62 tackles. GS Tackle Sack QBP GP TFL Int PD FF FR 2022 8 8 41 0.0 4 3 1 Career 160 4 6 15 2 52 23 0.0 3 1 26-Kristian Fulton (5-11, 197, 3rd Year/3rd with Titans, Louisiana State) CB - The 2020 second-rounder had one interception in six games as a rookie. He followed that with 13 starts, two interceptions and a team-high 14 passes defensed

l in his	seco	nd campa	aign.					5	
GP	GS	Tackle	Sack	QBP	TFL	Int	PD	FF	FR
10	10	43	0.0	0	3	1	5	1	1
29	25	99	1.0	1	4	4	20	1	1

2022 Career

			DE	FENS	IVE F	RESE	RVE	<u>S</u>			
3	47- <u>Andre</u> Signed o played p	off Pitts	sburgh	's practio	ce squa	d durin 16-17)	g the 2	2022 s	season	, Adar	ns also
	2022 Career	11 98	9 44	56 231	0.0 0.0	4 8	0 6	1 8	3 26	0 2	0 0
3	30-<u>Tre A</u> in 35 gar				Rutgers	and to					
	'22/Care	-	1	13	0.0	0	1	0	6	0	0
.В	57- <u>Tarell</u> joined th he spent Cowboys	e Tita t five-j s (202	ns in plus s 1-22).	Week 14 easons	. A third with the	d-round Colts	pick v (2017	vith Ir -18),	idianap Jets (2	oolis ir 2018-2	n 2017, 20) and
	2022	<u>GP</u> 4	<u>GS</u> 0	Tackle 3	Sack 0.0	QBP 0	<u>TFL</u>	<u>Int</u> 0	PD 0	0	<u>FR</u> 0
	Career	79	18	115	11.0	34	12	1	7	5	2
=	94- <u>Mario</u> - The fo squad in (2015-17 Chicago	rmer Weel 7), Ne	secon k 4. H w Yo	id-round le also s rk Giant	pick w pent pr	vas sig evious 8), Nev	ned of time w	f Jac /ith th	ksonvi e Oak	lle's p land F	ractice Raiders
	2022	11	5	13	3.0	21	4	0	1	0	0
	Career	97	30	131	19.5	56	23	0	5	5	0
-	90- <u>Naqu</u> - As an 1 13 game tackles a	undraf s. He	ted ro appea	okie in 2 ared in 46	021, he games	e record s in fou	ded fiv	e star	ts and	2.5 s	acks in
	2022	GP 9	GS 1	Tackle 16	Sack 1.0	QBP 3	<u>TFL</u>	<u>Int</u> 0	PD 0	FF	<u>FR</u> 0
	Career	22	6	45	3.5	7	6	0	2	0	0
8	28- <u>Josh</u> former u the Gian	ndrafte ts. He	ed free	e agent r	ejoined	the Tit	ans in	2022	after a	seas	on with
	26 tackle	s, 15 s GP	specia GS	l teams s Tackle		id a blo				FF	<u>FR</u>
	2022	GP 13	GS 2	Tackle 26	Sack 0.0	id a blo QBP 1	cked fi TFL 1	eld go Int 1	al. PD 5	FF	FR 0
3		GP 13 41 Mabin s on N He als and Ja	GS 2 2 1 (6-2, Nov. 18 o has aguars	Tackle 26 36 200, 6th 5 after m spent times.	Sack 0.0 0.0 Year/2 ultiple p ne with	d a blo QBP 1 1 nd with revious the Car	cked fi TFL 1 1 h Titan s stints rdinals,	eld go Int 1 1 s, lov with 1 Bucc	al. PD 5 6 va) - N the tea aneers	FF 1 2 labin r im, be s, Bills	FR 0 0 ejoined ginning , 49ers,
\$	2022 Career 32- <u>Greg</u> the Titan in 2020. Bengals	GP 13 41 Mabir s on N He als and Ja GP	GS 2 2 1 (6-2, Nov. 15 0 has aguars GS	Tackle 26 36 200, 6th 5 after m spent tin 5. Tackle	Sack 0.0 0.0 Year/2 ultiple p ne with Sack	d a blo QBP 1 1 nd with revious the Car QBP	cked fi TFL 1 h Titan s stints dinals, TFL	eld go Int 1 s, lov with 1 Bucc Int	val. 5 6 va) - N the tea aneers PD	FF 1 2 labin r im, be s, Bills FF	FR 0 0 ejoined ginning , 49ers, FR
3	2022 Career 32- <u>Greg</u> the Titan in 2020.	GP 13 41 Mabin s on N He als and Ja	GS 2 2 1 (6-2, Nov. 18 o has aguars	Tackle 26 36 200, 6th 5 after m spent times.	Sack 0.0 0.0 Year/2 ultiple p ne with	d a blo QBP 1 1 nd with revious the Car	cked fi TFL 1 1 h Titan s stints rdinals,	eld go Int 1 1 s, lov with 1 Bucc	al. PD 5 6 va) - N the tea aneers	FF 1 2 labin r im, be s, Bills	FR 0 0 ejoined ginning , 49ers,
-	2022 Career 32- <u>Greg</u> the Titan in 2020. Bengals 2022	GP 13 41 Mabin s on N He als and Ja GP 4 4 3 Mnce M is a free k play (), Clev	GS 2 2 1 (6-2, Nov. 15 to has aguars GS 0 7 <u>Alitche</u> ee age ed pre- veland	Tackle 26 36 200, 6th 5 after m spent tin 3. Tackle 11 55 11 55 11 55 11 55 11 55 11 55 11 55 11 55 11 55	Sack 0.0 0.0 0.0 1 Year/2 ultiple p me with Sack 0.0 0.0 0.0 0.0 0.0 191, 9 eek 3 of with Dall	d a blo <u>QBP</u> 1 1 1 nd with revious the Car <u>QBP</u> 0 0 0 0 0 0 0 0 0 0 0 0 0	cked fi TFL 1 h Titan s stints dinals, TFL 0 0 ar/1st 222 sea 15), Ch	eld go Int 1 as, low with f Bucc Int 0 0 with ason, icago	val. PD 5 6 va) - N the tea aneers PD 0 7 Titans the for (2015)	FF 1 2 labin r im, be s, Bills FF 0 1 s, Ore mer so , Kans	FR 0 0 ejoined ginning , 49ers, FR 0 1 sgon) - eventh- cas City
-	2022 Career 32- <u>Greg</u> the Titan in 2020. Bengals 2022 Career 39- <u>Terra</u> Signed a round pic (2016-17	GP 13 41 Mabin s on N He als and Ja GP 4 4 3 mce M is a fre k play), Clev ions in	GS 2 2 1 (6-2, Nov. 15 to has aguars GS 0 7 <u>Alitche</u> ee age ed pre- veland that t	Tackle 26 26 36 200, 6th 5 5 after m spent tim 5 Tackle 11 55 11 55 11 55 11 55 11 55 11 55 11 (2018-2) 11 55	Sack 0.0 0.0 0.0 Year/2 ultiple p ne with Sack 0.0 0.0 191, 9 eek 3 of with Dall 0) and	d a blo <u>QBP</u> 1 1 1 nd with revious the Car <u>QBP</u> 0 0 0 0 0 0 0 0 0 0 0 0 0	cked fi TFL 1 h Titan s stints rdinals, TFL 0 0 ar/1st 22 sea 15), Ch n (202	eld gc Int 1 1 s, low with Bucc Int 0 0 with ason, icago 1), co	PD 5 6 va) - N the tea aneers PD 0 7 Titans the for (2015) llecting	FF 1 2 labin r m, be s, Bills 5, Bills 0 1 0 1 0 1 5, Ore mer so 1, Kans 5 eight	FR 0 0 ejoined ginning , 49ers, FR 0 1 sgon) - eventh- career
3	2022 Career 32-Greg the Titan in 2020. Bengals 2022 Career 39-Terra Signed a round pic (2016-17 intercept 2022	GP 13 41 Mabin s on N He als and Ja GP 4 43 mcc M rck plays)), Clevions in GP 11 94 Stron -plus s joined	GS 2 2 2 2 1 (6-2, lov. 1! 0 has aguars GS 0 7 7 <i>Alitchee</i> ee agg ed pre- veland veland that t GS 5 56 9 9 9 9 9 9 9 9 9 9 9 9 9 9 9 9 9	Tackle 26 26 36 200, 6th 5 5 after m spent tin 5 5 after m spent tin 5 11 55 11 55 11 55 11 55 11 55 11 55 11 55 11 55 11 55 11 55 11 (2018-2) ime. 39 305 305 4, 295, 4th 15 in Detritions prace	Sack 0.0 0.2 Vear/2 ultiple phe with Sack 0.0 0.0 191, 9 eek 3 of vith Dall 0) and Sack 0.0 10, and Sack 0.0 0.0 191, 9 eek 3 of vith Dall 0) and Sack 0.0 0.0 0.0 0.0 0.0 0.0 0.0 0.0 0.0 0.	d a blo <u>QBP</u> 1 1 nd with revious the Car <u>QBP</u> 0 0 0 0 0 0 0 0 0 0 0 0 0	cked fi TFL 1 h Titan s stints rdinals, TFL 0 0 ar/1st 22 sea 15), Ch n (202 TFL 1 6 th Titaa otal	eld gc Int 1 1 s, low with 1 Bucc Int 0 0 0 with ason, icago 1), co Int 1 9 ns, Te 15 gau	val. PD 5 6 va) - N the tea aneers PD 0 7 Titans the for (2015) Ilecting PD 4 63 xas-Si camps pla	FF 1 2 labin r mm, be s, Bills, FF 0 1 1 0 s, Ore mer sig mer sig mer sig transformer sig tran	FR 0 0 ejoined ginning , 49ers, 49ers, 0 1 eventh- as City career FR 0 1 tonio) - and one
3	2022 Career 32-Greg the Titan in 2020. Bengals 2022 Career 39-Terra Signed a round pic (2016-17 intercept 2022 Career 97-Kevin After two start, he later pro	GP 13 41 Mabin s on N He alsa GP 4 43 nce M rs a from ck play ions in GP 11 94 Stool -plus s joined GP	GS 2 2 2 1 (6-2, lov. 1! o has aguarss GS 0 7 7 Mitche ee age eed pre- veland that t GS 56 56 9 (6-4.	Tackle 26 36 200, 6th 5 after m spent tin a Tackle 11 55 41 (5-11, ent in We evicusly v (2018-2 ime. 39 305 4, 295, 4th ns in Detritans practical space 53-man Tackle	Sack 0.0 0 Year/2 ultiple phe with Sack 0.0 0.0 191, 9 bek 3 of vith Dall 0) and Sack 0.0 10, and Sack 0.0 10, and Sack 0.0 0.0 191, 9 bek 3 of vith Dall 0, and Sack 0.0 0.0 0.0 0.0 191, 9 bek 3 of vith Dall 0, and Sack 0.0 0.0 0.0 0.0 0.0 0.0 0.0 0.0 0.0 0.	d a blo <u>QBP</u> 1 1 nd with revious the Car <u>QBP</u> 0 0 0 0 0 0 0 0 0 0 0 0 0	cked fi TFL 1 1 h Titan s stints rdinals, TFL 0 0 0 ar/1st 022 sea 15), Ch n (202 TFL 1 6 th Titan colored th Titan 0 0 0 TFL 1 6 th Titan 1 1 1 1 1 1 1 1 1 1 1 1 1	eld gc <u>Int</u> 1 1 1 1 1 ss, low with 1 Bucc Int 0 0 0 with ason, icago 1), co <u>Int</u> 15 gau 2 0221 <u>Int</u>	val. PD 5 6 va) - N the tea aneers PD 0 7 Titans the for (2015) Illecting PD 4 63 xas-Si mes pl: camp PD	FF 1 2 labin r m, be s, Bills, FF 0 1 3 , Ore mer ss 1 s, Ore mer ss 1 1 1 0 an Anti 1 0 2 5 7 7 8 8 9 9 9 9 1 1 1 1 1 1 1 1 1 1 1 1 1 1	FR 0 0 ejoined ginning , 49ers, FR 0 1 eventh- cas City career FR 0 1 tonio) - nd was FR
3	2022 Career 32-Greg the Titan in 2020. Bengals 2022 Career 39-Terra Signed a round pic (2016-17 intercept 2022 Career 97-Kevin After two start, he	GP 13 41 Mabin s on N He als and Ja GP 4 43 nce M s a from k plays), Cleven interplus s joined moted	GS 2 2 2 1 (6-2, Jov. 1 4 0 has aguars GS 0 7 7 Mitche ee agg eed pre veland t that t S 5 5 6 9 (6-4 , 9 9 9 7 9 9 9 9 9 9 9 9 9 9 9 9 9 9 9	Tackle 26 36 200, 6th 5 after m spent tin 5. Tackle 11 55 41 (5-11, ent in We eviously v (2018-2 ime. Tackle 39 305 4, 295, 41 ns in Detti tans practistans practis	Sack 0.0 0.2 Vear/2 ultiple phe with Sack 0.0 0.0 191, 9 eek 3 of vith Dall 0) and Sack 0.0 10, and Sack 0.0 0.0 191, 9 eek 3 of vith Dall 0) and Sack 0.0 0.0 0.0 0.0 0.0 0.0 0.0 0.0 0.0 0.	d a blo <u>QBP</u> 1 1 nd with revious the Car <u>QBP</u> 0 0 0 0 0 0 0 0 0 0 0 0 0	cked fi TFL 1 h Titan s stints rdinals, TFL 0 0 0 ar/1st 022 sea 15), Ch n (202 TFL 1 6 th Titan that the the the the the the the the the th	eld gc <u>Int</u> 1 1 1 1 1 ss, low with 1 Bucc <u>Int</u> 0 0 0 with 1 ason, 1, co <u>Int</u> 1 9 ns, Te 2021	val. PD 5 6 va) - N the tea aneers PD 0 7 Titans the for (2015) Ilecting PD 4 63 xas-Si camps pla	FF 1 2 labin r m, be 5, Bills, FF 0 1 1 5, Ore mer so 1, Kanso 9 eight FF 1 10 an Anti ayada a	FR 0 0 ejoined ginning , 49ers, FR 0 1 eventh- sas City career FR 0 1 tonio) - nd one nd was
3	2022 Career 32-Greg the Titan in 2020. Bengals 2022 Career 39-Terra Signed a round pic (2016-17 intercept 2022 Career 97-Kevin After two start, he later pror 2022	GP 13 41 Mabin s on N s on N He als and J& GP 4 43 nce M 43 nce N 64 43 nce N 94 94 11 94 12 13 33 ad We in 202 ne of th	GS 2 2 2 2 1 (6-2, dov. 1! 3 o has aguars GS 0 7 7 <i>Mitchee</i> ee age eed pre veland t that t GS 5 5 6 6 7 7 <i>Mitchee</i> to the to the GS 1 2 2 2 0 7 7 7 <i>Mitchee</i> to the to	Tackle 26 36 200, 6th 5 after m spent tim 5 Tackle 11 55 11 55 11 55 11 55 11 55 11 55 11 57 39 305 4, 295, 4th 73-man Tackle 18 44 (6-4, 258 fourth-roison. At F	Sack 0.0 0.2 Vear/2 ultiple phe with Sack 0.0 191, 9 bek 3 of vith Dall 0) and Sack 0.0 1.0 * Sack 0.0 1.0 * Sack 0.0 1.0 * Sack 0.0 1.0 * Sack 0.0 1.0 * Sack 0.0 0.0 * Sack * Sack 0.0 * Sack 0.0 * Sack 0.0 * Sack * Sack 0.0 * Sack * Sack * Sack * Sack * Sack 0.0 * Sack * Sack * Sack * Sack * Sack * Sack Sack * Sac	d a blo QBP 1 1 nd with revious the Car QBP 0 0 0 0 0 0 0 0 0 0 0 0 0	cked fi TFL 1 1 h Titan s stints dinals, TFL 0 0 ar/1st 22 sea 15), Ch n (202 TFL 1 6 th Titan otaled ing the TFL 0 1 d th Titan s stints 22 sea 15), Ch n (202 TFL 1 6 th Titan s stints 12 sea 15), Ch n (202 TFL 1 6 th Titan s stints 12 sea 15), Ch n (202 TFL 1 6 th Titan s stints 12 sea 15), Ch 1 1 6 th Titan s stints 12 sea 15), Ch 1 1 6 th Titan 1 1 1 1 1 1 1 1 1 1 1 1 1	eld gc <u>Int</u> 1 1 1 1 1 1 1 1 1 1 1 1 0 0 0 with ason, is icago 1), co <u>Int</u> 1 9 ms, Te 15 gau 2 0221 <u>Int</u> 0 0 Titan eason 0 0 0 Titan eason 0 0 0 0 0 0 0 0 0 0 0 0 0	val. PD 5 6 va) - N the teal aneers PD 0 7 Titans the for (2015) Illecting PD 4 63 xas-S: mes pl: camp 1 2 s, Pitt - endin sus All	FF 1 2 labin r m, be 5, Bills. FF 0 1 3, Ore mer ss 1, Kans 9 eight FF 1 10 an Am ayed a aign a FF 0 0 x source 0 x source 0 x source 0 x y source 0 x x x x x x x x x x x x x x x x x x	FR 0 0 ejoined ginning , 49ers, FR 0 1 eventh- career FR 0 1 tonio) - and one nd was FR 0 0 1 tonio) - and one nd was (h) - As y in the
3 3	2022 Career 32-Greg the Titan in 2020. Bengals 2022 Career 39-Terra Signed a Signed a Signed a 2022 Career 97-Kevir After two start, he later pror 2022 Career 99- <u>Rash</u> a rookie third gam	GP 13 41 Mabin s on N He alsa and Jac GP 4 43 nce N ds a free ks a free ks a free ks a free gp 11 94 12 plus s joined moted GP 13 33 ad Was in 2020 he of th after to	GS 2 2 2 2 2 2 2 2 2 2 2 2 2 2 2 2 2 2 2	Tackle 26 36 200, 6th 5 after m 11 55 after m 2018-2 ime. 305 4, 295, 41 18 44 (6-4, 255 fourth-roison. Af F 14.5 tacc	Sack 0.0 0.0 1 Year/2 ultiple p ne with Sack 0.0 0.0 191, 9 eek 3 of vith Dall 0) and Sack 0.0 1.0 th Year/ coit, whe ctice squ roster. Sack 0.0 1.0 th Year/2 vith Dall 0, and Sack 0.0 1.0 th Year/2 vith Sack 0.0 1.0 th Year/2 Vith Sach 0.0 1.0 th Year/2 Vith Sach 0.0 1.0 th Year/2 Vith Sach 0.0 th Year/2 Vith Sach 0.0 th Year/2 Vith Sach 0.0 th Year/2 Vith Sach 0.0 th Year/2 Vith Sach 0.0 th Year/2 Vith Ye	d a blo QBP 1 1 nd with revious the Car QBP 0 0 0 0 0 0 0 0 0 0 0 0 0	cked fi TFL 1 1 h Titan s stints rdinals, TFL 0 0 ar/1st 22 sea 15), Ch n (202 TFL 1 6 th Titan otaled ing the th Titan otaled ing the th a sints th a stints th a	eld gc Int 1 1 1 1 1 1 1 1 1 1 1 0 0 0 with ason, ic ago 1), co Int 1 9 ms, Te 15 gau 2021 Int 0 0 Titan eason by co 0 0 0 0 0 0 0 0 0 0 0 0 0	val. PD 5 6 va) - M the teas aneers PD 0 7 Titans the for (2015) Illecting PD 4 63 xas-S mes pl: camp 1 2 ss, Pitti -endin	FF 1 2 alabin r m, be s, Bills, FF 0 1 1 3, Ore mer so s, Kans g eight fF 1 10 an An ayed a aign a FF 0 0 0 sburg g injur	FR 0 eioined ginning , 49ers, FR 0 1 eventh- as City career FR 0 1 tonio) - and one nd was FR 0 0 1 tonio) - and one nd was (h) - As y in the ican as

Chargers RB Joshua Kelley, 7-0 Los Angeles.

one minute remaining in regulation.

that he took into the end zone on a direct snap to make it 7-7.

In Week 15 of the 2022 season, the Titans traveled to Los Angeles to face the Char-

In the second quarter, the Titans knotted the score at 7-7. RB Derrick Henry accounted for every yard on Tennessee's 63-yard scoring drive, catching a 37-yard recep-

The Chargers pulled ahead in the fourth quarter with a 59-yard scoring drive. Herbert connected with Allen for a 31-yard pass to generate a first down at the Tennessee 15-

However, Tennessee responded later in the fourth quarter with a game-tying touch-

As Los Angeles took possession of the ball, Herbert guided the Chargers down the

field and into field goal range, linking up with Chargers WR Mike Williams twice for 51

tion, and rushing for 26 yards on three carries, including a four-yard rushing touchdown

before Ekeler then found the end zone on a three-yard touchdown rush. Los Angeles

gers and fell by a score of 17-14. Despite the Titans defense limiting the Chargers' of-

fense to four total third-down conversions on 13 attempts, it was Los Angeles' go-ahead field goal with four seconds remaining in regulation that sealed a Tennessee loss. Los Angeles got on the board first on the team's opening possession with a 14-play drive. Chargers QB Justin Herbert connected with Chargers TE Donald Parham Jr. for an 18-yard gain, and with Chargers WR Keenan Allen for a 14-yard pass to help move the chains. Ultimately, the drive culminated in a one-yard rushing touchdown by

Week 15: Titans 14, Chargers 17



STATISTICS

ROSTERS



TEAM STATISTICS

	Titans	Chargers
TOTAL FIRST DOWNS	17	23
THIRD DOWN EFFICIENCY	3-11-27.3%	4-13-30.8%
FOURTH DOWN EFFICIENCY	0-0-0.0% 2	2-2-100.0%
TOTAL NET YARDS	284	365
Plays - Avg.	57-5.0	69-5.3
NET YARDS RUSHING	127	74
Rushes - Avg.	27-4.7	24-3.1
NET YARDS PASSING	157	291
Sacks - Yards Lost	4-28	3-22
PASS ATT-COMP-INT	26-18-1	42-28-2
PUNTS - Avg.	7-56.0	7-41.6
Net Punting Average	45.6	38.7
PUNT RETURNS - Yards	2-0	4-53
KICKOFF RETURNS - Yards	1-6	1-17
INTERCEPTIONS - Yards	2-3	1-0
PENALTIES Number and Yards	6-62	3-20
FUMBLES Number and Lost	2-0	0-0
TOUCHDOWNS	2	2
EXTRA POINTS Made-Attempts	2-2	2-2
RED ZONE EFFICIENCY	2-2-100%	2-2-100%
GOAL TO GO EFFICIENCY	2-2-100%	2-2-100%
SAFETIES	0	0
GIVEAWAYS	1	2
TAKEAWAYS	2	1
TIME OF POSSESSION	30:12	29:48

down drive. QB Ryan Tannehill found TE Chig Okonkwo for a 28-yard pass and a first	Time of Game: 3:02
down at the Chargers' 21-yard line, and then connected with TE Austin Hooper for a	Weather: 64°, Wind NE 9 mph
17-yard gain and a first-and-goal at the four-yard line. The drive culminated in a one-	Referee: Land Clark
yard rushing score by Tannehill on a quarterback sneak to make it 14-14 with less than	

y	-yara nola goar to pat f							
TITANS STARTERS								
	OFF	ENS	E	DEFE	NSE			
	WR	15	N.Westbrook-Ikhine	OLB	48	B.Dupree		
	ΤE	85	C.Okonkwo	DT	98	J.Simmons		
	LT	71	D.Daley	NT	90	N.Jones		
	LG	55	A.Brewer	DE	94	M.Edwards		
	С	60	B.Jones	ILB	53	D.Cole		
	RG	64	N.Davis	ILB	56	M.Rice		
	RT	78	N.Petit-Frere	CB	21	R.McCreary		
	ΤE	87	G.Swaim	DB	23	J.Reid		
	WR	2	R.Woods	CB	39	T.Mitchell		
	QB	17	R.Tannehill	S	47	A.Adams		
	RR	22	D Henry	9	31	K Byard		

TITANS INDIVIDUAL STATISTICS

Rushing		Att	Yd	s	Avg		Lg	TD
D.Henry		21	10	4	5.0		13	1
M.Willis		1		8	8.0		8	0
H.Haskins		1		8	8.0		8	0
C.Okonkwo		1		6	6.0		6	0
R.Tannehill		3		1	0.3		1	1
Total		27	12	7	4.7		13	2
Passing	Att	Cm	рY	′ds	TD	Lg	IN	Rt
R.Tannehill	22	1	5 1	65	0	37	1	71.2
M.Willis	4		3	20	0	7	0	85.4
Total	26	1	8 1	85	0	37	1	73.4
Receiving		No	Yd	s	Avg		Lg	TD
D.Henry		4	5	9	14.8		37	0
C.Okonkwo		4	5	4	13.5		28	0
C.Conley		3	1	9	6.3		7	0
A.Hooper		2	3	3	16.5		17	0
R.Woods		2	1	2	6.0		8	0
H.Haskins		2		7	3.5		9	0
R.McMath		1		1	1.0		1	0
Total		18	18	5	10.3		37	0
Interceptions		No	Yd	s	Avg		Lg	TD
K.Byard		1		3	3.0		3	0
J.Kalu		1		0	0.0		0	0
Total		2		3	1.5		3	0

Leading Tacklers (Press Box Totals) G.Mabin 9-7-2; J.Simmons 6-4-2; A.Adams 6-4-2; M.Rice 6-3-3

Sacks: D.Walker 2; J.Simmons 1 FF: None FR: None

Sunday, Dec. 18, 2022 • 1:25 p.m. PT • SoFi Stadium

Los Angeles ahead 17-14 with four seconds remaining in the game. Tennessee was unable to mount a comeback and fell to Los Angeles on the road.

	1	2	3	4	Final	
Tennessee	0	7	0	7	14	
Los Angele	es 7	0	0	10	17	
TEAM	SCORING PL	AY				TIME
Chargers	J.Kelley 1 yd.	run (C.Di	()		1-4:25	
	D.Henry 4 yd.					2-10:09
Chargers	A.Ekeler 3 yd	run (C.D	icker kic	k)		4-10:28
Titans	R.Tannehill 1	yd. run (F	R.Bullock	kick)		4-0:48
Chargers	C.Dicker 43 y	d. Field G			4-0:04	
	s: R.Bullock 5	1WR				
Attendance	,		к то watch			
Time of Ga						
Weather: 6	4°, Wind NE 9	mph			HI HI	GHLIGHTS
Roforoo I a	and Clark					

CHARGERS STARTERS								
OFF	ENS	E	DEFE	NSE				
WR	81	M.Williams	EDGE	52	K.Mack			
LT	68	J.Salyer	DL	56	M.Fox			
LG	71	M.Feiler	DL	96	B.Fehoko			
С	63	C.Linsley	DL	69	S.Joseph			
RG	77	Z.Johnson	EDGE	8	K.Van Noy			
RT	79	T.Pipkins	LB	49	D.Tranquill			
TE	7	G.Everett	LB	9	K.Murray			
WR	13	K.Allen	CB	43	M.Davis			
QB	10	J.Herbert	S	24	N.Adderley			
RB	25	J.Kelley	S	32	A.Gilman			
RB	30	A.Ekeler	DB	36	J.Taylor			

CHARGERS INDIVIDUAL STATISTICS

Rushing	A	tt	Yds	Avg		Lg	TD
A.Ekeler		12	58	4.8		12	1
J.Kelley		10	24	2.4		4	1
J.Herbert		1	2	2.0		2	0
D.Carter		1	-10	-10.0		-10	0
Total	2	24	74	3.1		12	2
Passing	Att	Cmp		TD	Lg	IN	Rt
J.Herbert	42	28	313	0	35	2	68.8
Total	42	28	313	0	35	2	68.8
Receiving	N	lo	Yds	Avg		Lg	TD
K.Allen		8	86	10.8		31	0
J.Palmer		5	49	9.8		14	0
M.Williams		4	67	16.8		35	0
G.Everett		4	42	10.5		21	0
D.Parham		3	35	11.7		18	0
A.Ekeler		2	12	6.0		7	0
D.Carter		1	15	15.0		15	0
J.Kelley		1	7	7.0		7	0
Total	2	28	313	11.2		35	0
Interceptions	N	lo	Yds	Avg		Lg	TD
N.Adderley		1	0	0.0		0	0
Total		1	0	0.0		0	0

Leading Tacklers (Press Box Totals)

D.Tranquill 10-7-3; A.Gilman 8-4-4; K.Murray 7-4-3

Sacks: D.Tranquill 1; K.Van Noy 1; C.Rumph 1;

J.Gaziano 1

FF: D.Tranquill 1

FR: None

NOTES FROM LAST WEEK'S GAME

TEAM NOTES

- The Titans offense scored touchdowns on both of their red-zone possessions, marking the second consecutive game they were perfect inside the opponent's 20-yard line. They scored touchdowns on all three of their red-zone chances against Jacksonville on Dec. 11. The Titans offense has reached the end zone on 25 of its 37 red-zone possessions in 2022 (67.6 percent).
- With two takeaways on interceptions and one giveaway on an interception, the Titans won the turnover battle for the sixth time in 2022.
- The Titans possessed the ball for 30 minutes and 12 seconds, registering their sixth game in which they had a time of possession of at least 30 minutes.
- The Titans limited the Chargers to 17 points. In 14 games, their opponent has been held to 17 or fewer points on seven occasions.
- The Titans defense limited the Chargers offense to four total thirddown conversions on 13 attempts (30.8 percent). It was the ninth time in 14 games that the Titans kept their opponents under 40 percent on third down.
- The Titans limited the Chargers to 74 rushing yards on 24 attempts (3.1 avg.), marking the 11th time this season—and the 11th time in a 12-game span—that their opponents did not reach the 100-yard rushing mark. The Titans entered the week ranked third in the NFL in rushing defense (81.3 opponent rushing yards per game) and now have allowed an average of 80.8 opponent rushing yards per contest.
- The Titans defense totaled three sacks. It was the eighth game in 2022 in which the unit totaled three or more sacks.
- The Titans defense notched two interceptions to match the team's season high from Oct. 23 against Indianapolis.
- It was the Titans' second game this season with multiple interceptions and three (or more) sacks, matching what they did on Oct. 23 against Indianapolis.

S KEVIN BYARD

- Totaled five tackles and one interception.
- Intercepted a Justin Herbert pass at Tennessee's 17-yard line in the third quarter, recording his second interception of the season.
- With his 25th career interception, he tied Michael Griffin and Ken Houston (25) for eighth place all-time for the franchise. He tied Griffin for the most interceptions for the franchise during its "Titans era" (1999–present).
- Notched his fifth NFL season with multiple interceptions.
- His 25 interceptions since 2017 is the highest total among all safeties and puts him in a tie with cornerback J.C. Jackson for the secondmost interceptions in the NFL in that span. Only cornerback Xavien Howard (28) has more.

WR CHRIS CONLEY

Established a season high with three receptions for 19 yards.

ILB JACK GIBBENS

Logged his first career tackle and finished the game tied for second place on the defense with six total tackles.

RB DERRICK HENRY

- Played in his 100th career regular-season game.
- Rushed for 104 yards and one touchdown on 21 attempts (5.0 avg.). He also tied for the team lead with four receptions and led the squad with 59 receiving yards.
- Registered his third career game in which he totaled at least 100 rushing yards and 50 receiving yards.
- His 163 scrimmage yards gave him 18 career games with at least 150 scrimmage yards.
- Surpassed 8,000 career rushing yards (8,100). He became the seventh player in NFL history to record 8,000 rushing yards and 75 rushing touchdowns (77) within his first 100 NFL games, joining Eric Dickerson, Jim Brown, Emmitt Smith, Shaun Alexander, LaDainian Tomlinson and Adrian Peterson.
- > Extended his franchise record with his 80th total career touchdown

(77 rushing and three receiving). He joined current Las Vegas Raiders wide receiver **Davante Adams** (81) as the only NFL players to reach 80 total touchdowns since the beginning of the 2016 campaign.

- Reached 1,200 rushing yards and 12 rushing touchdowns in the same season for the third time in his career, becoming the 14th player in NFL history to record three such seasons and the first to do so since Marshawn Lynch (2011, 2013, 2014).
- Tallied his 35th total 100-yard rushing game, including 32 games in the regular season and three games in the playoffs.
- Increased his career total to 9,325 scrimmage yards, surpassing Earl Campbell (9,292) for the third-most scrimmage yards in franchise history behind Eddie George (12, 153) and Chris Johnson (9,968).
- Took a pass 37 yards in the second quarter, and four plays later, he rushed for a four-yard touchdown. He accounted for all 63 of the offense's yards on the drive.

TE AUSTIN HOOPER

Totaled 33 yards on a pair of receptions, including a 17-yarder to help set up the game-tying score late in the fourth quarter.

DB JOSHUA KALU

- Totaled two total tackles, one tackle for loss and an interception.
- Dropped wide receiver DeAndre Carter for a 10-yard tackle for loss on a rushing play in the second quarter.
- Registered his first career interception late in the second quarter, picking off Justin Herbert's pass in the end zone to help prevent a Chargers score to end the half.

CB GREG MABIN

Led the defense with nine total tackles.

CB ROGER McCREARY

- > Totaled three tackles and a team-high two passes defensed.
- Helped force a turnover late in the second quarter. While he was in the air going out of bounds in his own end zone, he caught Justin Herbert's pass and lateraled the ball to teammate Joshua Kalu, who secured it for the interception.

TE CHIG OKONKWO

- Tied for the team lead with four receptions and finished second on the squad with 54 receiving yards.
- With 374 receiving yards on 25 catches in 2022, he broke Ben Troupe's franchise rookie tight end record of 329 receiving yards.
- Registered a 28-yard catch late in the fourth quarter to help set up the game-tying score. His fifth reception of 25-plus yards in 2022 put him in a tie for second place among all tight ends behind only Kansas City's **Travis Kelce** (11).

CB JOHN REID

Registered his first start in a Titans uniform (fourth career start).
 Tied his career high with five total tackles, marking the third time in his career he posted five total stops.

ILB MONTY RICE

Tied for second place on the defense with six tackles and added a pass defensed.

DT JEFFERY SIMMONS

Tied for second place on the team with six tackles, including a sack.
 Sacked Justin Herbert for a nine-yard loss in the first quarter. He improved his season total to 7.5 sacks and his career total to 20.1 sacks.

P RYAN STONEHOUSE

- Averaged 56.0 gross yards and 45.6 net yards on seven punts with four punts placed inside the 20.
- Registered his sixth consecutive game with a gross punting average of at least 50.0 yards, matching his own NFL record set earlier this season from Week 1-7.

NOTES FROM LAST WEEK'S GAME

- Helped pin the Chargers inside the 20 with a 66-yard punt in the third quarter.
- Booted a 68-yard punt in the fourth quarter.
- Increased his NFL-leading total to eight punts of at least 65 yards in 2022.

QB RYAN TANNEHILL

- Completed 15 of 22 passes for 165 yards with one interception (71.2 passer rating).
- Exited the game temporarily after the third play due to an ankle injury, but he reentered the contest in the second quarter.
- Rushed for his 26th career touchdown and his second of 2022, scoring on a one-yard quarterback sneak late in the fourth quarter. The ensuing extra point tied the score with 48 seconds remaining.

DL DeMARCUS WALKER

- Totaled five tackles, including a pair of sacks.
- Helped end a Chargers drive in the third quarter with a seven-yard sack of Justin Herbert on third down and repeated the feat with a sixyard sack later in the third quarter.
- Tied his career high with two sacks, marking the third such performance in his career and first since Nov. 29, 2020 against the New Orleans Saints as a member of the Denver Broncos.
- Registered his fifth performance in an eight-game stretch with at least one sack.
- Established a new career high with 6.5 sacks in 2022, topping the 4.5 sacks he had in 2020 with the Broncos. He improved his career total to 18.0 sacks.

QB MALIK WILLIS

- Saw action in the first and second quarters after **Ryan Tannehill** exited temporarily with an injury.
- Completed three of four passes for 20 yards and also contributed an eight-yard rushing attempt.

SELECT TITANS POSTGAME QUOTES

SUNDAY, DEC. 18, 2022

HEAD COACH MIKE VRABEL

(on what clicked on the final offensive drive and why there wasn't more consistency on offense throughout the game)

:I think just mistakes and, obviously, the same stuff — penalties. Critical penalties. I mean, it's the same in all three phases. There's some good stuff and, obviously, some stuff that we have to correct. I don't think anybody can function and certainly us right now, in those long-yardage situations, offensively.

(on losing a tough game late)

Losing late, losing early — I appreciate the way they compete. We did a nice job in the first half in that situation, but we weren't able to keep them inbounds for them to use some clock. That's so critical right there.

(on what he said to the team after the loss)

Nothing I can tell them that's going to make them not be disappointed, upset. We spilled our guts out there, but it's about the same message. It's about figuring out ways to help the guy next to you. Coach them better, understand the details, making sure everybody's prepared to go with that mindset — that they can come in there and play. You see guys that go out there for us, or somebody gets hurt and next guy needs to go in. So, those are situations that we have to be ready to go. There's nothing you really can say to them, other than, 'Get some rest, and we need to spill our guts again and find a way to win on Saturday.'

(on electing to throw on two separate third-and-two plays) Because that's what we chose to do.

(on the decision to call pass plays on third-and-two)

Because that's the play that we called.

(on if still leading the AFC South is the point of emphasis rather than negative feelings from the loss)

Well, the point of emphasis is just we have to put into another week, eliminate some of the mistakes, execute better. When we play complementary, our offense answered back, defense did a nice job at sudden change, things that showed up last week. Roger (McCreary)'s play at the end of half — Roger had an interception at the end of the half last week that turned into a touchdown, that turned into a double-up situation. The game got away from us this week. Roger made a fantastic play. We took some momentum in there into halftime, but then mistakes. We hung around and just came up short.

(on if he was surprised at quarterback Ryan Tannehill's availability after being carted off)

I've told you about Ryan (Tannehill)'s toughness and what I think about

that. He can't get hit as many times as he does, or how he gets hit. We've talked about that. Nothing good happens in this league, especially when your quarterback gets hit. But I'm never going to question his toughness or his willingness to go in there to try and help the team.

(on tackle Dennis Daley being replaced by offensive lineman Dillon Radunz and then Dennis Daley coming back in the game)

We talked — it was a rotation. That he was going to play through the first quarter, then Dillon (Radunz) was going to go in there and then we were going to make a decision. That was something that we had come up with during the week. It was planned out. I didn't want Dennis (Daley) or Dillon (Radunz) to think that if they made a mistake, they were going to get pulled. It was, play the first quarter, play the second quarter, and then we'll decide from there.

(on the offensive line)

We all make it tough. We have to get them the information and we have to get them the gameplan, stay out of some of those situations. Then when we chip, we have to chip better and we have to protect better. There were times where the quarterback had time and nobody was open. There were times when the quarterback did not have time and guys were open. That is how this thing goes and you'll continue to try to pinpoint it on one person. It's not that, it is a cumulative operation and when it is done well, I think we can win good football games. The best offensive lines are ones that work great together, that do that. We've done that this year. We did that, at times, today. One mistake leads to a sack or a negative play. We had plenty of positive plays. I think it's just everybody together trying to get back into that rhythm — avoid first-and-20s, second-and-long, and third-and-25. Run out of stuff to call.

(on increasing the team's physicality)

We'll try, and we'll look at everything. We'll go from there.

(on cornerback Roger McCreary's play to bat the ball inbounds leading to an interception by defensive back Joshua Kalu)

Yeah, a fantastic play. He had an opportunity last week, went through his hands. Great awareness. He challenged on another third down over there on the sticks — getting back up and was able to come up with a stop. So, we competed and just came up short.

(on if Ryan Tannehill came to him wanting to go back in the game or if medical staff cleared him to return)

Once they cleared, I knew Ryan (Tannehill) — that's what he had said. I knew that the whole time.

(on kicker Randy Bullock's missed kick) I guess he just missed a kick.

STATISTICS

WHAT TO LOOK FOR IN 2022

WHAT TO LOOK FOR - TEAM

- The Titans have had a winning record each season since 2016. The Titans went 9-7 each year from 2016 to 2019, achieved an 11-5 finish in 2020, and then earned a 12-5 mark in 2021. A seventh consecutive season above .500 would tie the franchise's all-time best streak. The only previous stretch in which the club achieved seven straight winning records was 1987 to 1993.
- The Titans can earn their fourth consecutive playoff berth. It would be the organization's first time doing so since a franchise-record seven consecutive playoff appearances from 1987 to 1993.
- The Titans can earn their third consecutive division title. The only other three-year streak of division titles in franchise annals was when the Oilers won the AFL Eastern division each season from 1960 to 1962.
- A third consecutive season with 11 or more wins would mark the first time in franchise history the team has accomplished such a streak.
- The Titans can log their fourth consecutive season with at least five road victories, which would be the longest such streak in franchise history (1978–1980 and 1998–2000).
- Entering 2022 with a record of 107-78 in regular season games at Nissan Stadium, the Titans need six wins at home to match the 113 wins the franchise had in regular season contests at the Astrodome (113-103-2). Seven home wins would give the franchise more victories at Nissan Stadium (114) than any other single venue.

HEAD COACH MIKE VRABEL

- With a winning record in 2022, Mike Vrabel would become the only head coach in franchise history to begin his tenure with at least five consecutive winning seasons. Vrabel and Jack Pardee are the organization's only head coaches with as many as three such seasons to begin their tenures.
- Can join Jeff Fisher (six) and Jack Pardee (four) as the only head coaches to lead the franchise to at least four playoff appearances.

S KEVIN BYARD

- With his first interception of 2022 (23 interceptions entering the season), he tied **Zeke Moore** (24) for 10th place on the all-time franchise interception list.
- With his second interception of the season, he tied Michael Griffin and Ken Houston (25) for eighth place all-time for the franchise.
- Needs three interceptions in 2022 to tie Mike Reinfeldt (26) for seventh all-time for the franchise and pass Michael Griffin (25) for the most interceptions for the franchise in its "Titans era" (1999–present).
- Can lead the team in interceptions for the fifth time, which would tie Darryll Lewis' franchise record (1994-98).
- Can become the first player to lead the team in tackles for three consecutive seasons since Keith Bulluck (2002-06).

RB DERRICK HENRY

- Needs 2,000 rushing yards to become the first player in NFL history to reach the mark in two different seasons.
- Needs 1,500 rushing yards and 15 rushing touchdowns to become the first player in NFL history to reach both marks in three different seasons.
- Needs a pair of 200-yard rushing games in 2022 to give him seven for his career, which would set the NFL record. He would surpass O.J. Simpson and Adrian Peterson, who each have six such performances.
- With his seventh total touchdown of 2022, he reached 75 to break Eddie George's career franchise record of 74 total touchdowns.
- With his ninth rushing touchdown of 2022, he reached 74 to break Earl Campbell's career franchise record of 73 rushing touchdowns.
- Entering the season with 6,797 career rushing yards, he will pass Chris Johnson (7,965) for third place on the franchise's all-time career rushing list with 1,169 rushing yards in 2022.
- With his 10th rushing touchdown in 2022, he became the fifth running back in NFL history to reach the mark in five consecutive seasons, joining LaDainian Tomlinson (nine), Adrian Peterson (seven), Shaun Alexander (five) and Michael Turner (five).

DT JEFFERY SIMMONS

Can become the team's only player since 2000 other than Keith Bulluck (2003-05) to record at least three sacks and five passes defensed in three consecutive seasons.

QB RYAN TANNEHILL

- Can produce his seventh career season with at least 3,000 passing yards and his third career season with at least 4,000 passing yards.
- Can join Warren Moon (1987–1993) as the only starting quarterbacks in franchise history to lead the club to the playoffs in four consecutive seasons.
- Entered 2022 with an active streak of 43 consecutive starts. With a start in the season opener, he passed **Steve McNair** (43 consecutive starts from 2001 to 2003) for the most consecutive starts in franchise history by a quarterback.
- Needs 3,500 passing yards to tie Warren Moon (1989–1991) for the most seasons in franchise history with at least 3,500 passing yards. Tannehill reached the mark in each of the past two campaigns.
- Can join Buffalo's Josh Allen (2018–2020) as the NFL's only quarterbacks since the 1970 AFL-NFL merger with at least seven rushing touchdowns in three consecutive seasons. He became the first quarterback in franchise history with at least seven rushing touchdowns in back-to-back seasons from 2020 to 2021.
- Can join George Blanda (1960-63) as the only players in franchise history to throw at least 20 touchdown passes in four consecutive seasons.
- Can become the first player in franchise history with multiple career seasons with at least 30 touchdown passes.

WR ROBERT WOODS

- Can record his 10th consecutive season to begin his career with at least 40 receptions. He and **DeAndre Hopkins** are tied for the secondlongest such active streak in the NFL with nine seasons, behind only **Emmanuel Sanders** (10).
- Needs five touchdown receptions to join Jerry Rice and Tyreek Hill as the NFL's only players since 1970 with at least 40 receiving touchdowns and five rushing touchdowns. Woods enters the campaign with 35 career touchdown catches to go along with five rushing touchdowns.



Rd.

Pick

Player

TITANS FOOTBALL ADMINISTRATION/ PLAYER PERSONNEL STAFF

Ryan Cowden Vice President of Player Personnel
Vin Marino Vice President of Football Administration
Monti Ossenfort Director of Player Personnel
Brian Gardner Director of Pro Scouting
Jon Salge Director of College Scouting
Kevin Turks Assistant Director of Pro Scouting
Jay Thomas Personnel Analyst
Mike Boni National Scout
Dale Thompson National Scout
Blaise Taylor Pro Scout
Brandon Taylor Pro Scout
Casey Callahan College Scout
Patrick Callaway . College Scout
T.J. Earley College Scout
Matt Miller College Scout
Tom Roth College Scout
Wes Slay College Scout
Rob Riederer Pro Scouting Coordinator
Patrick Woo Scouting Coordinator
Corey Cooper Scouting Assistant
Mical Johnson Scouting Assistant
Aaron Sanders Scouting Assistant
Max Curtis Executive Assistant to EVP & General
Manager/Football Administration
Coordinator
Adam Bondi Lead Developer of Football Technology
Matt Iammarino Asst. Developer, Analytical Football
Research

TITANS' RECENT DRAFT CLASSES

Bold = currently on the Titans roster, practice squad or reserve lists * = currently on another NFL roster, practice squad or reserve list

2022 Player Pos. Rd Pick College 18 **Treylon Burks** WR Arkansas 1a 35 **Roger McCreary** СВ Auburn 2a 3a 69 **Nicholas Petit-Frere** OL **Ohio State** 3b 86 Malik Willis QB Liberty 4a 131 Hassan Haskins RB Michigan 4b 143 **Chig Okonkwo** Maryland ΤE 5a 163 **Kyle Philips** WR UCLA 6a 204 Theo Jackson * S Tennessee 219 **Chance Campbell** LB Mississippi 6b 2021 Rd Pick Player Pos. College 22 **Caleb Farley** СВ Virginia Tech 53 **Dillon Radunz** North Dakota State т 92 Monty Rice ILB Georgia 100 Elijah Molden Washington СВ 109 **Dez Fitzpatrick** WR Louisville 135 **Rashad Weaver** OLB Pittsburgh 205 Racey McMath WR Louisiana State 215 Brady Breeze S Oregon 2020 Player Pick Rd Pos. College 29 Isaiah Wilson т Georgia 61 **Kristian Fulton** СВ Louisiana State Darrynton Evans * RB Appalachian State

DL

QB

DB

North Carolina State

Hawaii

Marshall

	i layer	103.	oonege						
19	Jeffery Simmons	DT	Mississippi State						
51	A.J. Brown *	WR	Mississippi						
82	Nate Davis	OL	Charlotte						
116	Amani Hooker	DB	lowa						
168	D'Andre Walker	OLB	Georgia						
188	David Long Jr.	LB	West Virginia						
	-		-						
2018 Rd. Pick Player Pos. College									
-	· · · · · · · · · · · · · · · · · · ·		College						
			Alabama						
			Boston College						
	Dane Cruikshank *		Arizona						
199	Luke Falk	QB	Washington State						
2017									
Pick			College						
			Western Michigan						
18		CB	Southern California						
			Western Kentucky						
	5		Florida International						
			UCLA						
			Chattanooga						
			Texas Christian						
			Villanova						
			California						
241		КD	Galifornia						
	2016	5							
Pick	Player	Pos.	College						
		-	Michigan State						
			Clemson						
	Austin Johnson *	DL	Penn State						
45	Derrick Henry	RB	Alabama						
64	Kevin Byard	S	Middle Tennessee St.						
		WR							
140	Tajaé Sharpe *	VVR	Massachusetts						
140 157	Tajaé Sharpe * LeShaun Sims	CB	Massachusetts Southern Utah						
157	LeShaun Sims	CB	Southern Utah						
	82 116 168 188 22 41 152 199 Pick 5 18 72 100 155 217 227 236 241 Pick 8 33 43	82 Nate Davis 116 Amani Hooker 168 D'Andre Walker 188 David Long Jr. 2018 Pick Player 22 Rashaan Evans * 41 Harold Landry III 152 152 Dane Cruikshank * 199 Luke Falk 2017 Pick Player 5 Corey Davis * 18 Adoree' Jackson * 72 Taywan Taylor 100 Jonnu Smith * 155 Jayon Brown * 217 Corey Levin 227 Josh Carraway 236 Brad Seaton 241 Khalfani Muhammad 2016 Pick Player 8 Jack Conklin * 33 Kevin Dodd 43 Austin Johnson *	82Nate DavisOL116Amani HookerDB168D'Andre WalkerOLB188David Long Jr.LB188David Long Jr.LB2018PlayerPos.22Rashaan Evans *LB41Harold Landry IIIOLB152Dane Cruikshank *DB199Luke FalkQB5Corey Davis *WR18Adoree' Jackson *CB72Taywan TaylorWR100Jonnu Smith *TE155Jayon Brown *LB217Corey LevinOL227Josh CarrawayOLB236Brad SeatonT241Khalfani MuhammadRB8Jack Conklin *T33Kevin DoddOLB43Austin Johnson *DL						

2019

Pos

College



The 2022 Titans draft class: (top row, left to right) OL Nicholas Petit-Frere, LB Chance Campbell, QB Malik Willis, RB Hassan Haskins, WR Treylon Burks, (bottom row, left to right) TE Chig Okonkwo, WR Kyle Philips, S Theo Jackson, CB Roger McCreary

ROSTERS

1 2

3

3

4

4

6

6

1

2

3

5 7

7

93

174

224

243

Larrell Murchison

Cole McDonald

Chris Jackson

RECENT TITANS FREE AGENT ADDITIONS AND LOSSES

	RECENT TITANS FREE AG	ENT ADDITIONS AN	DLOSSES
	2022	WR Tajaé Sharpe	Minnesota
Free Agents Signed	Former Team	CB LeShaun Sims	Cincinnati
RB Trenton Cannon	San Francisco		2040
TE Austin Hooper	Cleveland	Free America Cirmod	2019
OL Jamarco Jones	Seattle	Free Agents Signed DL Frank Herron	Former Team New England
LB Justin Lawler	L.A. Rams	TE Ryan Hewitt	Indianapolis
WR Josh Malone	Green Bay	WR Cody Hollister	New England
DB A.J. Moore	Houston	WR Adam Humphries	Tampa Bay
DL DeMarcus Walker	Houston	G Rodger Saffold	L.A. Rams
Free Agents Lost	New Team	DL Brent Urban	Baltimore
WR Cameron Batson	Atlanta	OLB Cameron Wake	Miami
FB Khari Blasingame	Chicago	Free Agents Lost	New Team
ILB Jayon Brown	Las Vegas	TE Luke Stocker	Atlanta
S Dane Cruikshank	Chicago	G Quinton Spain	Buffalo
ILB Rashaan Evans	Atlanta		
TE Anthony Firkser	Atlanta		2018
RB D'Onta Foreman	Carolina	Free Agents Signed	Former Team
WR Marcus Johnson	San Francisco	CB Malcolm Butler	New England
RB Jeremy McNichols	Atlanta	WR Michael Campanaro	Baltimore
DT Kyle Peko	Las Vegas	LB Will Compton QB Blaine Gabbert	Washington Arizona
OL David Quessenberry	Buffalo	RB Dion Lewis	New England
	2021	S Kendrick Lewis	Baltimore
Free Agents Signed	Former Team	DL Bennie Logan	Kansas City
OLB Ola Adeniyi	Pittsburgh	G Kevin Pamphile	Tampa Bay
DL Denico Autry	Indianapolis	OL Xavier Su'a-Filo	Houston
LB B.J. Bello	L.A. Chargers	S Kenny Vaccaro	New Orleans
WR Fred Brown	Denver	WR Nick Williams	Atlanta
DT Trevon Coley	N.Y. Jets	Free Agents Lost	New Team
LS Morgan Cox	Baltimore	DB Curtis Riley	N.Y. Giants
T Christian DiLauro OLB Bud Dupree	Pittsburgh Pittsburgh	QB Brandon Weeden	Houston
S Matthias Farley	N.Y. Jets	LB Avery Williamson	N.Y. Jets
DT Woodrow Hamilton IV	Carolina	G/C Brian Schwenke	New England
DT Bruce Hector	Carolina	WR Eric Decker	New England
RB Brian Hill	Atlanta		2017
CB Jackrabbit Jenkins	New Orleans	Free Agents Signed	Former Team
CB Kevin Johnson	Cleveland	LB Daren Bates	Oakland
DT Abry Jones CB Chris Jones	Jacksonville Minnesota	S Johnathan Cyprien	Jacksonville
T Kendall Lamm	Cleveland	WR Eric Decker	N.Y. Jets
WR Kalija Lipscomb	Green Bay	CB Demontre Hurst	Chicago
CB Greg Mabin	Jacksonville	OL Tim Lelito	New Orleans
LB Justin March-Lillard	Dallas	CB Logan Ryan	New England
CB Kevin Peterson	Arizona	S Brynden Trawick OLB Erik Walden	Oakland
WR Josh Reynolds	L.A. Rams	KR/WR Eric Weems	Indianapolis Atlanta
Eroo Agonto Loct	New Team	NT Sylvester Williams	Denver
Free Agents Lost OLB Jadeveon Clowney	Cleveland		201101
WR Corey Davis	N.Y. Jets	Free Agents Lost	New Team
DE Matt Dickerson	Las Vegas	T/G Byron Bell	Dallas
G/C Jamil Douglas	Buffalo	CB Valentino Blake	N.Y. Giants
DT DaQuan Jones	Carolina	TE Anthony Fasano	Miami
DB Joshua Kalu	N.Y. Giants	C/G Brian Schwenke LB Sean Spence	Indianapolis (later re-signed in Tennessee) Indianapolis
CB Desmond King CB Chris Milton	Houston N.Y. Giants	G Chance Warmack	Philadelphia
TE MyCole Pruitt	San Francisco	WR Kendall Wright	Chicago
WR Kalif Raymond	Detroit	0	ů
TE Jonnu Smith	New England		2016
CB Tye Smith	Minnesota	Free Agents Signed	Former Team
-		CB Brice McCain	Miami
	2020	C Ben Jones	Houston
Free Agents Signed	Former Team	QB Matt Cassel WR Rishard Matthews	Dallas Miami
OLB Vic Beasley Jr.	Atlanta Croop Boy	LB Sean Spence	Pittsburgh
DB Ibraheim Campbell DL Jack Crawford	Green Bay Atlanta	CB Valentino Blake	Pittsburgh
LB Nick Dzubnar	L.A. Chargers	S Rashad Johnson	Arizona
CB Johnathan Joseph	Houston		
RB Senorise Perry	Buffalo	Free Agents Lost	New Team
T Ty Sambrailo	Atlanta	LB Zach Brown	Buffalo
		LB Steven Johnson OL Joe Looney	Pittsburgh Dallas
Free Agents Lost	New Team	CB Coty Sensabaugh	Los Angeles
T Jack Conklin WR Darius Jennings	Cleveland L.A. Chargers		2007/11/20100
DL Austin Johnson	N.Y. Giants		
QB Marcus Mariota	Las Vegas		
CB Logan Ryan	New York Giants		

RECENT TITANS TRADE HISTORY

2022 TRADES

			<u>2022</u>	TRADES	
Trade Date/Teams 1. March 23, 2022	Compensation		Overal	I Player Selected	Note
Tennessee Receives:	Player:	WR Robert Wood	ls		
L.A. Rams Receive:	Draft Choice:	Round 6, 2023			
2. April 28, 2022 (Draft I	Day Trade)				
Tennessee Receives:	Draft Choice:	Round 1, 2022	#18	WR Treylon Burks	Pick originally from New Orleans
	Draft Choice:	Round 3, 2022	#101	(TE Jeremy Ruckert)	Pick originally a New Orleans compensatory selection; traded to NY Jets
Philadelphia Receives:	Player:	WR A.J. Brown			
3. April 28, 2022 (Draft I	Day Trade)				
Tennessee Receives:	Draft Choice:	Round 2, 2022	#35	CB Roger McCreary	
	Draft Choice:	Round 3, 2022	#69	OL Nicholas Petit-Frere	
	Draft Choice:	Round 5, 2022	#163	WR Kyle Philips	Pick originally from Pittsburgh
N.Y. Jets Receive:	Draft Choice:	Round 1, 2022	#26	OLB Jermaine Johnson	
	Draft Choice:	Round 3, 2022	#101	TE Jeremy Ruckert	Pick originally a New Orleans compensatory selection
4. April 29, 2022 (Draft D	Day Trade)				
Tennessee Receives:	Draft Choice:	Round 3, 2022	#86	QB Malik Willis	
Las Vegas Receives:	Draft Choice:	Round 3, 2022	#90	G Dylan Parham	
	Draft Choice:	Round 5, 2022	#169	(RB Ty Chandler)	Pick traded to Minnesota
5. Aug. 17, 2022					
Tennessee Receives:	Player:	S Tyree Gillespie			
Las Vegas Receives:	Draft Choice:	Round 7, 2024			Conditional draft choice
6. Aug. 24, 2022					
Tennessee Receives:	Player:	DB Ugo Amadi			
	Draft Choice:	Round 7, 2024			
Philadelphia Receives:	Draft Choice:	Round 6, 2024			
7. Aug. 29, 2022					
Tennessee Receives:	Player: Draft Choice:	OL Dennis Daley Round 7, 2024			
Carolina Receives:	Draft Choice:	Round 5, 2024			
			<u>2021</u>	TRADES	
Trade Date/Teams	Compensation		Overal	I Player Selected	Note
1. March 17, 2021	-			-	
Tennessee Receives:	Draft Choice:	Round 7, 2021	#232	(DT Phil Hoskins)	Pick originally from Atlanta; traded to Carolina
Miami Receives:	Player: Draft Choice:	T Isaiah Wilson Round 7, 2022	#247	QB Skylar Thompson	
2 April 30 2021 (Draft [)av Trado)				
2. April 30, 2021 (Draft I Tennessee Receives:	Draft Choice:	Round 3, 2021	#92	ILB Monty Rice	
	Draft Choice:	Round 4, 2021	#92 #135	OLB Rashad Weaver	
Green Bay Receives:	Draft Choice:	Round 3, 2021	#85	WR Amari Rodgers	
3. May 1, 2021 (Draft Da	y Trade)				
Tennessee Receives:	Draft Choice:	Round 4, 2021	#109	WR Dez Fitzpatrick	Pick originally from Houston
Carolina Receives:	Draft Choice:	Round 4, 2021	#126	RB Chuba Hubbard	
	Draft Choice:	Round 5, 2021	#166	DB Keith Taylor	
	Draft Choice:	Round 7, 2021	#232	DT Phil Hoskins	Pick originally from Atlanta through Miami
4. June 6, 2021					
Tennessee Receives:	Player: Draft Choice:	WR Julio Jones Round 6, 2023			
Atlanta Receives:	Draft Choice: Draft Choice:	Round 2, 2022 Round 4, 2023	#58	LB Troy Andersen	Conditional draft choice
			<u>2020</u>	TRADES	
Trade Date/Teams	Compensation			I Player Selected	Note
1. March 19, 2020			2.0141		
Tennessee Receives:	Draft Choice:	Round 7, 2020	#237	(CB Thakarius Keyes)	Pick originally from New England; traded to Kansas 0
Denver Receives:	Player:	DT Jurrell Casey			

Denver Receives:

Player:

DT Jurrell Casey

Draft Choice:

Player:

Baltimore Receives:

Tennessee Receives:

Tennessee Receives:

Baltimore Receives:

4. August 28, 2018 Tennessee Receives:

Baltimore Receives:

Oakland Receives:

2. April 27, 2018 (Draft Day Trade)

3. April 28, 2018 (Draft Day Trade)

RECENT TITANS TRADE HISTORY

2. April 25, 2020 (Draft I	Day Trade)				
Tennessee Receives:	Draft Choice:	Round 6, 2021	#215	S Brady Breeze	
Kansas City Receives:	Draft Choice:	Round 7, 2020	#237	CB Thakarius Keyes	Pick originally from New England through Denve
3. Oct. 14, 2020					
Tennessee Receives:	Draft Choice:	Round 6, 2021	#185	(LB Nick Niemann)	Pick traded to L.A. Chargers
Jacksonville Receives:	Draft Choice: Player:	Round 7, 2021 OLB Kamalei Co	#249 orrea	(WR Ben Skowronek)	Pick traded to L.A. Rams
4. Nov. 2, 2020					
Tennessee Receives:	Player:	CB Desmond Ki	ng II		
L.A. Chargers Receive:	Draft Choice:	Round 6, 2021	#185	LB Nick Niemann	Pick originally from Jacksonville
			<u>2019</u>	TRADES	
Trade Date/Teams	Compensation		Overall	Player Selected	Note
1. March 15, 2019					
Tennessee Receives:	Player:	QB Ryan Tannel			
	Draft Choice:	Round 6, 2019	#188	LB David Long Jr.	
Miami Receives:	Draft Choice:	Round 7, 2019	#233	RB Chandler Cox	
	Draft Choice:	Round 4, 2020	#135	(G Kevin Dotson)	Pick traded to Pittsburgh
2. April 27, 2019 (Draft [Day Trade)				
Tennessee Receives:	Draft Choice:	Round 4, 2019	#116	DB Amani Hooker	Pick originally from Miami through New Orleans
	Draft Choice:	Round 5, 2019	#168	OLB D'Andre Walker	Pick originally from New Orleans
N.Y. Jets Receive:	Draft Choice:	Round 4, 2019	#121	TE Trevon Wesco	
	Draft Choice:	Round 5, 2019	#157	LB Blake Cashman	
3. August 29, 2019					
Tennessee Receives:	Player:	OLB Reggie Gill	pert		
Green Bay Receives:	Draft Choice:	Round 6, 2020	#208	C Jake Hanson	
4. August 31, 2019					
Tennessee Receives:	Draft Choice:	Round 7, 2020	#224	QB Cole McDonald	
Cleveland Receives:	Player:	WR Taywan Tay	lor		
			<u>2018</u>	TRADES	
Trade Date/Teams	Compensation		Overall	Player Selected	Note
1. April 26, 2018 (Draft I	Day Trade)				
Tennessee Receives:	Draft Choice:	Round 1, 2018	#22	LB Rashaan Evans	Pick originally from Kansas City through Buffalo
		D 10 0010	11045		

Pick traded back to Baltimore

Pick traded to Philadelphia

Pick traded to L.A. Rams

Pick originally from Baltimore

Pick traded to Minnesota

ROSTERS

#215

#25

#125

#41

#57

#89

#152

#162

#215

#191

(C Bradley Bozeman)

(DB Avonte Maddox)

OLB Harold Landry III

(T Joseph Noteboom)

DB Dane Cruikshank

WR Jordan Lasley

C Bradley Bozeman

LB Kamalei Correa

(DB Marcus Epps)

DT P.J. Hall

TE Hayden Hurst

Round 6, 2018

Round 1, 2018

Round 4, 2018

Round 2, 2018

Round 2, 2018

Round 3, 2018

Round 5, 2018

Round 5, 2018

Round 6, 2018

Round 6, 2019

Trada Data/Taama	Common cotion		Overall	Diawar Calastad	Nata
Trade Date/Teams	Compensation		Overall	Player Selected	Note
1. April 28, 2017 (Draft D	ay Trade)				
Tennessee Receives:	Draft Choice:	Round 3, 2017	#72	WR Taywan Taylor	Pick originally from Carolina
	Draft Choice:	Round 6, 2017	#200	(T Adam Bisnowaty)	Pick traded to N.Y. Giants; originally from Indianapolis
New England Receives:	Draft Choice:	Round 3, 2017	#83	DE Derek Rivers	
-	Draft Choice:	Round 4, 2017	#124	(LB Jalen Reeves-Maybi	n)Pick traded to Detroit
2. April 29, 2017 (Draft D	ay Trade)				
Tennessee Receives:	Draft Choice:	Round 5, 2017	#155	LB Jayon Brown	
Philadelphia Receives:	Draft Choice:	Round 5, 2017	#164	(G Isaac Asiata)	Pick traded to Miami
·	Draft Choice:	Round 6, 2017	#214	DT Elijah Qualls	Pick originally from Atlanta

GAME PREVIEW

TEAM NOTES

PLAYER NOTES

RECENT TITANS TRADE HISTORY

3. April 29, 2017 (Draft	Day Trade)				
Tennessee Receives:	Draft Choice: Draft Choice:	Round 6, 2017 Round 7, 2017	#207 #241	(DB Brandon Wilson) RB Khalfani Muhammad	Pick traded to Cincinnati
N.Y. Giants Receive:	Draft Choice:	Round 6, 2017	#200	T Adam Bisnowaty	Pick originally from Indianapolis through New England
4. April 29, 2017 (Draft					
Tennessee Receives:	Draft Choice: Draft Choice:	Round 6, 2017 Round 7, 2017	#217 #227	OL Corey Levin OLB Josh Carraway	Compensatory pick
Cincinnati Receives:	Draft Choice:	Round 6, 2017	#207	DB Brandon Wilson	Pick originally from N.Y. Giants
5. Sept. 1, 2017					
Tennessee Receives:	Player:	DE David King			
Kansas City Receives:	Draft Choice:	Round 7, 2018	#243	(DB Keion Crossen)	Conditional draft choice; traded to New England
			<u>2016</u>	TRADES	
Trade Date/Teams	Compensation		Overal	I Player Selected	Note
1. March 9, 2016					
Tennessee Receives:	Player:	RB DeMarco Mu	,		
	Draft Choice:	Round 4, 2016	#113	(LB Nick Kwiatkoski)	Pick traded from Tennessee to Los Angeles to Chicago
Philadelphia Receives:	Draft Choice:	Round 4, 2016	#100	(QB Connor Cook)	Pick traded from Philadelphia to Cleveland to Oakland
2. April 14, 2016					
Tennessee Receives:	Draft Choice:	Round 1, 2016	#15	(WR Corey Coleman)	Pick traded from Tennessee to Cleveland
	Draft Choice:	Round 2, 2016	#43	DL Austin Johnson	Pick originally from Philadelphia
	Draft Choice:	Round 2, 2016	#45	RB Derrick Henry	
	Draft Choice:	Round 3, 2016	#76	(T Shon Coleman)	Pick traded from Tennessee to Cleveland
	Draft Choice:	Round 1, 2017	#5	WR Corey Davis	
	Draft Choice:	Round 3, 2017	#100	TE Jonnu Smith	Compensatory pick
L.A. Rams Receive:	Draft Choice:	Round 1, 2016	#1	QB Jared Goff	······································
	Draft Choice:	Round 4, 2016	#113	(LB Nick Kwiatkoski)	Pick originally from Philadelphia; traded from Los Angeles to Chicago
	Draft Choice:	Round 6, 2016	#177	TE Temarrick Hemingway	
3. April 28, 2016 (Draft	Day Trade)				
Tennessee Receives:	Draft Choice:	Round 1, 2016	#8	T Jack Conklin	Pick originally from Miami through Philadelphia
	Draft Choice:	Round 6, 2016	#176	(RB Andy Janovich)	Pick traded from Tennessee to Denver
Cleveland Receives:	Draft Choice:	Round 1, 2016	#170	WR Corey Coleman	Pick originally from Los Angeles
	Draft Choice:	Round 3, 2016	#13 #76	T Shon Coleman	Pick originally from Los Angeles
	Draft Choice:	Round 2, 2017	#52	QB DeShone Kizer	
4. April 30, 2016 (Draft	Day Trade)				
Tennessee Receives:	Draft Choice:	Round 5, 2016	#157	CB LeShaun Sims	Pick originally from N.Y. Jets
	Draft Choice:	Round 7, 2016	#253	CB Kalan Reed	
Denver Receives:	Draft Choice: Draft Choice:	Round 6, 2016 Round 6, 2017	#176 #203	RB Andy Janovich RB De'Angelo Henderson	Pick originally from Cleveland
5. Aug. 16. 2016					

G/T Dennis Kelly WR Dorial Green-Beckham



Player: Player:

HEAD COACH MIKE VRABEL

Click For Complete Online Bio

Mike Vrabel Named AP 2021 NFL Coach of the Year

Video: Watch "The Mike Vrabel Show"

Video: Watch Mike Vrabel's latest press conference

<u>Video: Introducing Mike Vrabel's Second and Seven</u> Foundation

Video: Igniting the Fire - Who is Mike Vrabel?

Mike Vrabel was named head coach of the Titans on Jan. 20, 2018, becoming the 19th head coach in franchise history.

In his first four seasons as head coach, Vrabel led the Titans to a 43-27 overall record and three postseason appearances. He joined **Jack Pardee** and **Jerry Glanville** as the only head coaches in team annals to preside over at least three playoff squads in their initial four seasons as head coach, and he tied Pardee (43-26) for the most total wins by a head coach in his first four seasons with the organization. The Titans won back-to-back AFC South titles in 2020 and 2021, marking the first time the organization accomplished the feat since the Oilers won the first three AFL Eastern division titles from 1960 to 1962.

Vrabel Honored as NFL's Top Coach in 2021

Vrabel was named the Associated Press NFL Coach of the Year in 2021 after directing the Titans to a 12-5 record during the regular season. The Titans won the AFC South, and they claimed the top seed in the AFC playoff field for the first time since 2008. They did so despite needing to use 91 total players during the season—the most in NFL history in a non-strike year. After the final preseason roster cuts through the end of the season, the team placed 26 different players on injured reserve and 21 different players on the reserve/COVID-19 list, plus additional practice squad players that received those designations.

The 2021 Titans ranked second in rushing defense (84.6 yards allowed per game), 12th in total defense (329.8), sixth on third down (36.7 percent), sixth in scoring defense (20.8 points per game) and ninth in sacks (43). Offensively, the Titans finished fifth in rushing (141.4 yards per game) despite missing **Derrick Henry** for nine games due to injury. The offense

MIKE VRABEL AT A GLANCE

- Year as Titans head coach: 5
- Year as NFL head coach: 5
- Regular season record: 48-31
- Postseason record: 2-3
- Overall record: 50-34
- Regular season home record: 25-14
- Regular season road record: 23-17
- vs. Texans: 6-3
- At home vs. Texans: 2-2
- On the road vs. Texans: 4-1
- vs. Lovie Smith: 1-0

Mike Vrabel's Career Coaching Ledger:

Years	Team	Position
2018-22	Tennessee Titans	Head Coach
2017	Houston Texans	Defensive Coordinator
2014-16	Houston Texans	Linebackers Coach
2012-13	Ohio State University	Defensive Line Coach
2011	Ohio State University	Linebackers Coach

Mike Vrabel's Career Playing Ledger:

Years	Team	Position
2009-10	Kansas City Chiefs	Linebacker
2001-08	New England Patriots	Linebacker
1997-00	Pittsburgh Steelers	Linebacker



also ranked eighth on third down (43.6 percent), fifth in the red zone (63.9 percent) and first in goal-to-go efficiency (87.5 percent).

Situationally, Vrabel's teams fared well among the NFL leaders in his first four seasons as head coach. From 2018 to 2021, their .909 winning percentage (40-4) in regular season games in which they had a fourthquarter lead ranked second in the NFL behind the New Orleans Saints (.939). In the same time period, the Titans had a .714 winning percentage in three-point games (15-6), which led the league. Vrabel's team was 5-1 in overtime games from 2018 through 2021, tying the Saints (5-1) for the most overtime wins.

From 2018 to 2021, the Titans had the NFL's second-best rushing offense, averaging 143.7 rushing yards per game. Only the Baltimore Ravens were better (173.6). On the other side of the ball, the Titans ranked seventh in rushing defense, allowing 106.2 rushing yards per contest. Also from 2018 to 2021, the Titans tied for eighth in scoring defense (22.0 opponent points per game) and tied for the eighth-best turnover margin (+13). The Titans were called for 370 penalties from 2018 through 2021, which was the sixth-fewest total in the NFL.

Titans Take the AFC South in Year 3 Under Vrabel

The Titans won the 2020 AFC South title with an 11-5 record in the regular season, claiming their best record and first division title since going 13-3 in 2008. They finished with a 5-1 record within the division and a 6-2 mark in road games, all while navigating the challenges of the COVID-19 pandemic.

The Titans led the NFL in 2020 with a plus-11 turnover differential. Their 23 takeaways ranked seventh in the NFL, while their 12 turnovers were the second-fewest in the league in 2020 and tied for the ninth-lowest number since the NFL went to a 16-game schedule in 1978.

In 2020, the Titans tied for second place in total offense (396.4 yards per game) and ranked fourth in scoring offense (30.7 points per game). They became the first team in NFL history to generate at least 2,500 rushing yards (2,690) and 3,500 net passing yards (3,653) while surrendering 25 or fewer sacks (25). Their 6,343 total yards and 381 first downs established franchise records, while their 491 points amounted to the organization's second-best total.

The 2020 Titans joined the 1997 Detroit Lions as the only teams in NFL history to feature a 2,000-yard rusher, a 3,000-yard passer and a 1,000-yard receiver. Henry led the NFL in rushing for the second consecutive season, and his 2,027 rushing yards gave him the fifth-best total in league history. Meanwhile, **Ryan Tannehill** passed for 3,819 yards, and his 106.5 passer rating was the fifth-best number in the NFL. **A.J. Brown** was named to the Pro Bowl after recording his second consecutive 1,000-yard season (1,075) and tying for fifth place in the NFL with 11 touchdown catches.

Titans to AFC Championship Game in Vrabel's Second Season

In 2019, Vrabel became the first head coach in the organization's history to win multiple playoff games within his first two seasons. The Titans won a pair of road games—at New England in the wild card round and at Baltimore in the divisional round—to advance to the 2019 AFC championship game, falling at Kansas City to the eventual Super Bowl champion Chiefs.

The Titans began the 2019 campaign with two wins in their first six games but rallied to win seven of their final 10 games in the regular season. From the time the NFL went to its current playoff format in 1990 through 2019, 345 teams went 2-4 or worse in their first six games of a season. From that group, the Titans became only the third team to advance to a conference championship game, joining the 2002 Titans (2-4) and the 1996 Jacksonville Jaguars (2-4).

The 2019 Titans ranked in the NFL's top 10 in scoring margin (eighth, +71), turnover margin (sixth, +6), offensive yards per play (fourth, 6.12), rushing offense (third, 138.9 yards per game), red zone efficiency (first, 75.6 percent), total touchdowns (tied for third, 54) and third-down defense (eighth, 36.3 percent).

In his first season as head coach, Vrabel directed the Titans to a 9-7 record. His nine wins tied for the fourth-highest total in franchise history by a first-year head coach.

With only 82 penalties enforced against the Titans in 2018, Vrabel's team led the NFL and set a franchise record (16-game season) for fewest penalties in a season. The 2018 Titans also placed third in points allowed (18.9 per game), eighth in total defense (333.4 yards per game), sixth in passing defense (216.9), second in red zone defense (44.7 percent

TITANS COACHING STAFF

Mike Vrabel Head Coach
Craig Aukerman Special Teams
Brian Bell Sports Performance Coordinator
Chase Blackburn Assistant Special Teams
Scott Booker Safeties
Shane Bowen Defensive Coordinator
Kylan Butler Offensive Assistant
Keith Carter Offensive Line
Ryan Crow Outside Linebackers
Tony Dews Running Backs
Todd Downing Offensive Coordinator
Erik Frazier Offensive Skill Assistant
Jason Houghtaling Offensive Line Assistant
Tim Kelly Passing Game Coordinator
Bobby King Inside Linebackers
Zak Kuhr Inside Linebackers Assistant
Clinton McMillan Defensive Line Assistant
Anthony Midget Secondary
Rob Moore Wide Receivers
Pat O'Hara Quarterbacks
Frank Piraino Director, Sports Performance
Tyler Rouse Sports Performance Assistant
Jim Schwartz Senior Defensive Assistant
Luke Steckel Tight Ends
John Streicher Football Development Coordinator
Mike Sullivan Assistant Offensive Line
Terrell Williams Defensive Line

touchdown rate) and seventh in rushing offense (126.4) in the league rankings.

Background as a Player and Coach

Vrabel arrived in Tennessee with 18 years of NFL experience, including four seasons as a coach and 14 seasons as a player. His distinguished playing career included three Super Bowl wins (2001, 2003 and 2004), one Pro Bowl selection (2007) and an All-Pro honor (2007). Vrabel played in 206 NFL games and totaled 57 sacks, 496 tackles, 11 interceptions, 20 forced fumbles, nine fumble recoveries and 10 touchdown receptions. Additionally, his teams advanced to the playoffs eight times (20 postseason games), with Vrabel recording eight postseason sacks and two postseason touchdown receptions.

Vrabel joined the Titans after four seasons with the Houston Texans, spending the first three seasons (2014-16) coaching linebackers and one year (2017) as the team's defensive coordinator. During his time in Houston, the Texans built one of the best defenses in the NFL and experienced tremendous success as a team – earning two division titles (2015, 2016).

Between 2014-16, the Texans defense ranked third in the NFL in yards allowed per game (319.9) and net passing yards (218.4). Houston also ranked first in third-down defense (33.6), fourth in opponent completion percentage (59.5) and sixth in points allowed per game (19.8). The 2016 defense ranked number one in the NFL, for the first time in franchise history, in yards allowed (301.3).

In 2017, his first year as a defensive coordinator, the Texans finished the campaign with 19 players on injured reserve. Despite the injuries, Vrabel led the defense to the fifth-best third-down percentage in the NFL and a franchise-record 3.97 yards per carry by opponents. Houston also had 18 different players record at least half a sack last year and 26 players tally at least one tackle for loss.

Vrabel spent his career playing and coaching with accomplished leaders, including **Bill Belichick**, **Bill Cowher**, **Romeo Crennel**, **Urban Meyer**, **Bill O'Brien** and **Todd Haley**.

As the Texans linebackers coach from 2014-16, Vrabel developed several players into top-notch performers, including **Jadeveon Clowney** (Pro Bowl, 2016), **Whitney Mercilus**, **Benardrick McKinney** (second-team All-Pro, 2016) and **Brian Cushing**. The 2015 Texans defense had the top third-down defense in the NFL (28.5 percent), which was the lowest percentage in franchise history and the lowest by any NFL team since the 2003 Titans (27.7 percent). The 2015 defense also set a franchise mark for

sacks in a season with 45 - 22.5 coming from Vrabel's linebacking corps.

Prior to joining the NFL coaching ranks, Vrabel transitioned immediately from an NFL player to college coach. He started as the linebacker coach at Ohio State in 2011 and coached the defensive line from 2012–2013. The 2012 Buckeyes finished the season undefeated at 12-0. He also was named Big Ten Recruiter of the Year by ESPN.com in 2012.

Vrabel was selected by the Pittsburgh Steelers in the third round (91st overall) of the 1997 NFL Draft, after his playing career at Ohio State, where he earned All-America honors and Big Ten Conference Defensive Lineman of the Year in both 1995 and 1996.

A native of Akron, Ohio, Vrabel attended Walsh Jesuit High School. He and his wife, Jennifer, have two sons: Tyler and Carter.

MOST WINS IN FIRST FOUR SEASONS

When the Titans defeated the Houston Texans on Jan. 9, 2022, **Mike Vrabel** won his 43rd game, including postseason, since taking over as Titans head coach in 2018. In doing so, he tied **Jack Pardee** for the most total wins by a head coach in his first four seasons with the organization. In Pardee's first four seasons as head coach from 1990 through 1993, the Oilers were 43-26, including playoffs.

Vrabel, Pardee and **Jerry Glanville** (1986–1989) are the only head coaches in team annals to preside over at least three playoff squads in their initial four seasons. All three of Pardee's first four teams made the postseason, while Glanville's Oilers advanced to the postseason in his second, third and fourth years.

Of all Titans/Oilers head coaches with at least four seasons with the franchise, Vrabel's career winning percentage ranks the highest.

Most total wins in Titans/Oilers history in a head coach's first four seasons, including playoffs*:

		F	Playoff Berths				
Coa	ich	Seasons	Season 1-4	W	L	Т	Pct
1.	Jack Pardee	1990-1993	4	43	26	0	.623
	Mike Vrabel	2018-2021	3	43	27	0	.614
3.	O.A. "Bum" Phillips	1975-1978	1	35	26	0	.574
	Jerry Glanville	1986-1989*	3	35	33	0	.515
5.	Jeff Fisher	1995-1998*	0	31	33	0	.484
6.	Wally Lemm	1966-1969*	2	25	30	3	.457
7.	Mike Munchak	2011-2013	0	22	26	0	.458
8.	Mike Mularkey	2016-2017*	1	19	15	0	.559
9.	Frank "Pop" Ivy	1962-1963	1	17	12	0	.586
10.	Lou Rymkus	1960-1961	1	12	7	1	.625

* Does not include interim seasons

Note: Munchak, Mularkey, Ivy and Rymkus coached fewer than four seasons

When Vrabel was hired in 2018, he joined six other head coaches who joined (or rejoined) their respective clubs in the same offseason: **Jon Gruden** (Oakland/Las Vegas Raiders), **Matt Nagy** (Chicago Bears), **Matt Patricia** (Detroit Lions), **Frank Reich** (Indianapolis Colts), **Pat Shurmur** (New York Giants) and **Steve Wilks** (Arizona Cardinals). Of those seven coaches, Vrabel had the most wins from 2018 to 2021.

Vrabel, Reich and Nagy each led their respective teams to the playoffs twice in their first three seasons, while Vrabel was the only one from the group to go to the playoffs a third time in that span.

Most total wins from 2018 to 2021 by head coaches hired during the 2018 offseason (through 2021):

							Playoff
Coa	ich	Team	Wins	Losses	Ties	Pct.	Appearances
1.	Mike Vrabel	Tennessee	43	27	0	.614	3
2.	Frank Reich	Indianapolis	38	30	0	.559	2
3.	Matt Nagy	Chicago	34	33	0	.507	2
4.	Jon Gruden	Las Vegas	22	31	0	.415	0
5.	Matt Patricia	Detroit	13	29	1	.314	0
6.	Pat Shurmur	N.Y. Giants	9	23	0	.281	0
7.	Steve Wilks	Arizona	3	13	0	.188	0

TITANS TO PLAYOFFS IN YEAR 2 UNDER VRABEL

In 2019, Titans head coach **Mike Vrabel** became the franchise's sixth head coach in franchise annals to have the team in the playoffs within his first two full seasons.

Vrabel was the fourth head coach in Titans/Oilers history to win at least one playoff game in his first two full seasons, joining **Mike Mularkey** (2017 playoff victory), **Jack Pardee** (1991) and **Lou Rymkus** (1960 and 1961). He became the first head coach in the team's history to win multiple playoff games within his first two seasons.

Titans/Oilers head coaches in the playoffs within their first two full seasons:

Head Coach	1st Full Season as Head Coach	Postseason Berths in 1st 2 Seasons	Playoff Wins in 1st 2 Seasons
Mike Vrabel	2018	2019 (Year 2)	2
Mike Mularkey	2016*	2017 (Year 2)	1
Jack Pardee	1990	1990, 1991 (Years 1 & 2)	1
Wally Lemm	1966*	1967 (Year 2)	0
Frank "Pop" Ivy	/ 1962	1962 (Year 1)	0
Lou Rymkus	1960	1960 (Year 1)	1

* Mularkey served as interim head coach for the final nine games of the 2015 season. Lemm was the head coach for the 1961 AFL Champion Oilers after taking over as head coach for the final nine games of the season. He left the team following the season and returned in 1966.

TITANS/OILERS HEAD COACH HISTORY							
COACH	YEARS	WON	LOST	TIED	PCT.		
Lou Rymkus	1960-61	12	7	1	.625		
Wally Lemm	1961, 1966-70	38	40	4	.487		
Frank "Pop" Ivy	1962-63	17	12	0	.586		
Sammy Baugh	1964	4	10	0	.285		
Hugh "Bones" Taylor	1965	4	10	0	.285		
Ed Hughes	1971	4	9	1	.321		
Bill Peterson	1972-73	1	18	0	.052		
Sid Gillman	1973-74	8	15	0	.347		
O.A. "Bum" Phillips	1975-80	59	38	0	.608		
Ed Biles	1981-83	8	23	0	.258		
Chuck Studley	1983	2	8	0	.200		
Hugh Campbell	1984-85	8	22	0	.266		
Jerry Glanville	1985-89	35	35	0	.500		
Jack Pardee	1990-94	44	35	0	.556		
Jeff Fisher	1994-2010	147	126	0	.538		
Mike Munchak	2011-13	22	26	0	.458		
Ken Whisenhunt	2014-15	3	20	0	.130		
Mike Mularkey	2015-17	21	22	0	.488		
Mike Vrabel	2018-22	50	34	0	.595		

Records include postseason



TITANS ASSISTANT COACHES

SHANE BOWEN

DEFENSIVE COORDINATOR Click For Complete Online Bio

- Bowen was promoted to defensive coordinator in 2021 after spending his first three seasons with the Titans as outside linebackers coach.
- In 2021, the Titans ranked second in rushing defense (84.6), 12th in total defense (329.8 per game), sixth on third down (36.7 percent) and sixth in scoring defense (20.8 points per game).

They tied for ninth in sacks (43), while outside linebacker Harold Landry III (12 sacks) and defensive linemen Denico Autry (nine sacks) and Jeffery Simmons (8.5) made the Titans the only NFL team in 2021 to have three players with at least eight sacks. Landry, Simmons and safety Kevin Byard were all named to the Pro Bowl, with Byard adding first-team All-Pro honors.

- In 2020, he added defensive play-caller to his responsibilities as outside linebackers coach. The Titans defense ranked seventh in the NFL with 23 takeaways, which tied for the most by a Titans defense since 2013 (25). The Titans also tallied 15 interceptions, which ranked seventh in the NFL and the most by the Titans since 2012 (19).
- Bowen joined the Titans in 2018 after spending two seasons (2016-17) as a defensive assistant for the Houston Texans. He arrived with nine years of coaching experience.
- In 2016, Bowen was part of a Texans staff that produced the NFL's number one defense (yards allowed) for the first time in franchise history. In 2017, the defense ranked fifth in third-down defense and set a franchise record for yards per carry by opponents (3.97).
- He also served at Kennesaw State as linebackers coach (2013-15), at Ohio State as a defensive graduate assistant (2012). He began his coaching career as an assistant at Georgia Tech (2009-11).
- A native of Pickerington, Ohio, Bowen was a three-year letter winner at Georgia Tech as an outside linebacker.

TODD DOWNING OFFENSIVE COORDINATOR

Click For Complete Online Bio

Downing was promoted to offensive coordinator in 2021 after initially joining the Titans in 2019 as tight ends coach. He came to the team with 18 years of previous NFL coaching experience.



In 2021, the Titans offense ranked fifth in rushing (141.4 yards per game) despite missing Derrick Henry for nine games due to injury. The offense relevant of the set third due to injury. The offense

also ranked eighth on third down (43.6 percent), fifth in the red zone (63.9 percent) and first in goal-to-go efficiency (87.5 percent). Injuries led to the Titans tying for the league high with 39 total players used on offense. They had 25 offensive players with at least one scrimmage touch, which tied for the league's third-highest total.

- From 2019 to 2020, the Titans tight ends' 21 touchdowns tied for the third-highest total in the NFL among tight end groups. Over those two seasons the Titans tight ends also produced the league's seventh-best receiving yardage total (1,915) and tied for the eighth-best reception total (170).
- Among their peers in 2020, the Titans tight end corps ranked second in total touchdowns (14), third in touchdown receptions (12), sixth in receptions (94) and ninth in receiving yards (967). Jonnu Smith tied the franchise single-season record for tight ends with eight touchdown catches, which also tied for third place in the NFL in 2020.
- In his first season with the Titans (2019), Downing helped Smith set then-career highs in receptions (35) and yards (439), while Anthony Firkser (15 games) and MyCole Pruitt (10 starts) emerged as steady contributors.
- He spent 2018 as the tight ends coach for the Minnesota Vikings, helping Pro Bowl tight end Kyle Rudolph post the second-highest reception (64) and yardage totals (634) of his career.
- Downing spent three seasons (2015-17) with the Oakland Raiders, first as quarterbacks coach and then one season as offensive coordinator. In each of his three seasons with the Raiders, quarterback Derek Carr earned a Pro Bowl invitation.
- Downing coached the quarterbacks for one season (2014) in Buffalo and spent five seasons (2009-13) with the Detroit Lions. He originally joined the Lions as an offensive quality control coach and worked his way up to



TITANS ASSISTANT COACHES

- quarterbacks coach for the final three seasons.
- ≻ Downing began his NFL coaching career with the Minnesota Vikings (2001-05) and then the St. Louis Rams (2006-08).
- > The Minneapolis, Minn., native attended the University of Minnesota.

CRAIG AUKERMAN SPECIAL TEAMS

Click For Complete Online Bio

- > Aukerman was promoted to special teams coach in 2018. He joined the Titans in January 2017 as the assistant special teams coach.
- > In 2021, kicker Randy Bullock finished ninth in franchise history with 120 points in a single season, while Brett Kern had the league's thirdbest ratio of punts inside the 20 to touchbacks

(18:1). Chester Rogers ranked fifth in the NFL with a 9.8-yard punt return average, the best by a Titans player since 2012 (13.2 by Darius Reynaud). The kickoff coverage unit ranked eighth in the league (20.3yard average).

- ▶ In 2020, Titans punter Brett Kern's 59.5 percent (22 of 37) of punts placed inside the 20 was the best of any player with at least 30 punts in a season since 1991.
- In 2019, the Titans finished fourth in the NFL in net punting and tied for the NFL lead with four total blocked kicks. Brett Kern was named to his third consecutive Pro Bowl.
- The 2018 Titans set the NFL kickoff return average record (32.0).
- Prior to his arrival in Tennessee, he gained 17 years of coaching experience, including 10 seasons on the college level and seven years in the NFL.
- He spent four seasons (2013-16) with the San Diego Chargers working with their special teams, first as an assistant special teams coach (2013-15) and then as the special teams coordinator (2016).
- He also spent time in the NFL on the coaching staffs with the Jacksonville Jaguars (2011-12) and Denver Broncos (2010).
- ▶ In the college ranks, he coached at Findlay (2000), Miami (Ohio) (2001-02, 2005-08), Western Kentucky (2003-04), and Kent State (2009).
- Aukerman was a two-time NAIA All-American at the University of Findlay (Ohio), where he played defensive back and wide receiver from 1995-98.

BRIAN BELL

SPORTS PERFORMANCE COORDINATOR Click For Complete Online Bio

- Bell joined the Titans in 2018 after spending three seasons with the Houston Texans as assistant strength and conditioning coach. He was a member of back-to-back AFC South Division Championships in his first two campaigns in Houston.
- > Bell was an assistant strength and conditioning coach at Penn State from 2012-13 and the head football strength and conditioning coach at his high school alma mater, DeMatha Catholic, in Hyattsville, Md., from 2011-12.
- Bell was a tight end and fullback at Kent State from 2002-06. In 2007, Bell signed with the Washington Commanders as an undrafted free agent and served on the team's practice squad.

CHASE BLACKBURN **ASSISTANT SPECIAL TEAMS**

Click For Complete Online Bio

- Blackburn joined the Titans in 2022 after six seasons on the Carolina Panthers staff, including four years (2018-21) as special teams coordinator.
- Under Blackburn in 2021, the Panthers ranked eighth in punt return coverage (7.4 yards per opponent return) and eighth in field goal percentage (89.7).
- In 2020, Carolina posted the NFL's seventh-ranked kickoff return average (25.3) and placed seventh in kickoff return average allowed (20.6).
- Panthers rookie kicker Joey Slye set a franchise record in 2019 by connecting on an NFL-best eight field goals of 50 yards or longer.
- In 2018, the Panthers ranked sixth in the league in field goal accuracy (19-of-21) and fifth in the NFL in average starting field position (27.1).
- Graham Gano earned his first Pro Bowl selection in 2017 after setting a franchise record with an NFL-leading 96.7 field goal percentage (29

of 30).

- Blackburn made his coaching debut in 2016 after serving as a coaching \geq intern with the Panthers during the 2016 offseason.
- ۶ As a player, Blackburn played 10 NFL seasons for the New York Giants (2005-12) and Panthers (2013-14). His career totals included 265 tackles, 4.5 sacks and four interceptions in 132 games (45 starts). As a special teams player, he tallied 123 career tackles, two forced fumbles and three fumble recoveries.
- Originally signed as an undrafted rookie free agent by the Giants in 2005, Blackburn led the team in special teams tackles for six consecutive years from 2005 to 2010. In 2008, he was named a Pro Bowl alternate as a cover specialist, and he earned two Super Bowl rings with the Giants (XLII and XLVI).
- ۶ The Marysville, Ohio, native was a three-year starter at linebacker and defensive end for Akron.

SCOTT BOOKER

SAFETIES

Click For Complete Online Bio

Booker joined the Titans in 2018 after spending 15 seasons in the college coaching ranks. After two seasons as a defensive assistant, he was promoted to safeties coach in 2020.



> In 2021, Booker helped Kevin Byard earn firstteam All-Pro and Pro Bowl honors. Byard became the franchise's first player to lead the team in

tackles (88) and interceptions (five) in the same season since the team began tracking individual tackle statistics in 1974. Byard's 13 passes defensed led all NFL safeties. Meanwhile, Amani Hooker was a full-time starter for the first time in his career and totaled a career-best 62 tackles.

- In 2020, the Titans defense ranked seventh in the NFL with 15 interceptions, which was most by the Titans since 2012. Safety Kevin Byard led the defense and set a career high with 111 tackles.
- > He spent the 2017 season as the safeties coach/special teams coordinator at Nebraska.
- \geq Previously, Booker spent seven years (2010-16) at Notre Dame, as a tight ends/special teams coordinator (2012-16) and offensive intern (2010-11). He coached the secondary at Western Kentucky for one season (2009).
- Booker began his coaching career at his alma mater Kent State as a graduate assistant (2003-04) and secondary coach (2005-08).
- The Pittsburgh, Pa., native played collegiately at Kent State.

KYLAN BUTLER OFFENSIVE ASSISTANT

Click For Complete Online Bio

- Butler joined the Titans for 2021 as part of the The NFL Bill Walsh Diversity Coaching Fellowship after seven years coaching at the collegiate level.
- > Before arriving in Tennessee, he spent two seasons coaching wide receivers at Morehead State University. He also served as co-special teams coordinator in 2019 and was promoted



to associate head coach for 2020-21. After the fall 2020 season was postponed due to the COVID-19 pandemic, Butler helped coach the team in its games during the spring of 2021.

- He spent two years at Glenville (W.Va.) State College, first as running backs coach in 2017 and then as offensive coordinator/wide receivers coach in 2018.
- > Butler began his coaching career in 2014 at his alma mater, the University of Arizona, and spent three total seasons as an offensive graduate assistant.
- A native of Antioch, Calif., he appeared in 35 career games as a running back and on special teams for the Arizona Wildcats.

GAME PREVIEW

STATISTICS



GAME PREVIEW

TEAM NOTES

PLAYER NOTES

TITANS ASSISTANT COACHES

KEITH CARTER OFFENSIVE LINE

Click For Complete Online Bio

- Carter joined the Titans in 2018 with 13 years of prior coaching experience, including five seasons in the NFL.
- In 2021, injuries forced the Titans use seven different starting offensive line combinations, including five different starters at left tackle. However, the offense managed to finish fifth in

rushing, averaging 141.4 rushing yards per game. Left guard Rodger Saffold III was named to his first career Pro Bowl.

- In 2020, while using three different starting left tackles, the Titans had the NFL's second-ranked rushing offense (168.1 yards per game), and the unit's 25 sacks allowed was the sixth-best finish in the league. Derrick Henry (2,027 rushing yards) led the NFL in rushing for the second consecutive season and recorded the fifth-highest single-season rushing total in NFL history.
- In 2019, the Titans finished third in the NFL in rushing offense with Henry leading the league in rushing yards (1,540). Rookie Nate Davis started 15 consecutive games (including playoffs) at right guard.
- Prior to arriving in Tennessee, he spent three seasons with the Atlanta Falcons as running backs coach (2017) and assistant offensive line coach (2015-16). The 2016 Falcons offensive line protected NFL MVP Matt Ryan and paved the way for the NFL's fifth-best rushing attack while also winning the NFC Championship.
- He tallied two seasons as the offensive quality control coach for the Seattle Seahawks (2012-13).
- In the college ranks, Carter has experience as the offensive line/run game coach at San Jose State (2014), tight ends (2009) and offensive line coach (2010-11) at the University of San Diego, offensive line coach at University of the Redlands (2007-08), tight ends coach at Wagner College (2006) and as an undergraduate assistant at UCLA (2005).
- The Downington, Pa., native was a tight end, H-back and fullback at UCLA.

RYAN CROW OUTSIDE LINEBACKERS

Click For Complete Online Bio

Crow was promoted to outside linebackers coach in 2021 after initially joining the Titans in 2018. He arrived with seven previous seasons of coaching experience in the college ranks.



- In 2021, Titans outside linebackers accounted for 19 total sacks, including 12 sacks by Harold Landry III, who led the team, set a career high and
- ranked 10th in the NFL. Landry was named to his first career Pro Bowl. \succ After serving as a defensive assistant for his first two seasons with the
- Titans, his title was changed to assistant special teams coach in 2020.
 Crow served as a graduate assistant at Ohio State (2017) and worked primarily with linebackers.
- Crow spent three seasons at Baldwin Wallace University as offensive coordinator/offensive line coach (2015-16) and offensive line coach (2014). He also spent three seasons at Purdue as a graduate assistant working with the offensive line (2012-13) and one season as assistant strength coach (2011).
- A native of Findlay, Ohio, Crow played linebacker at Bowling Green and earned a scholarship after initially walking on.

TONY DEWS RUNNING BACKS

Click For Complete Online

- Click For Complete Online Bio
- Dews joined the Titans in 2018 with 20 previous years of coaching in the college ranks.
- In 2021, the Titans were fifth in rushing offense, averaging 141.4 rushing yards per game. Derrick Henry ranked ninth in the NFL with 937 rushing yards despite missing nine games. With Henry out, D'Onta Foreman (566 rushing yards) and Dentrell Hilligrd (250) aced act across bits in rush.

Dontrell Hilliard (350) each set career highs in rushing yards.

In 2020, the Titans had the NFL's second-ranked rushing offense (168.1 yards per game). Derrick Henry led the NFL in rushing for the second consecutive season and produced the eighth 2,000-yard rushing season in league history. Henry's 2,027 rushing yards ranked fifth in NFL history.

- In 2019, the Titans finished third in the NFL in rushing offense with Henry leading the league with 1,540 rushing yards.
- ➢ In 2018, the Titans finished with the NFL's seventh-ranked rushing offense, as Henry ranked second in the AFC with 1,059 rushing yards.
- Prior to his arrival in Tennessee, Dews coached running backs at West Virginia in 2017.
- Dews had stints coaching wide receivers at Arizona (2012-16), tight ends at Pittsburgh (2011), wide receivers at Michigan (2008-10), wide receivers at West Virginia (2007), linebackers at UNLV (2006), special teams (2005) and tackles/tight ends (2004) at Central Michigan, defensive line at Holy Cross (2002), offensive line at California (Pa.) and defensive line at Millersville (1998). He was a graduate assistant at West Virginia from 1999-2001.
- A native of Clifton, Va., Dews played tight end at Liberty University, where he was the team's leading receiver in both of his final two seasons.

ERIK FRAZIER

OFFENSIVE SKILL ASSISTANT Click For Complete Online Bio

- Frazier joined the Titans in 2021 after two seasons as wide receivers coach/pass game coordinator at Montana State.
- In 2021, Frazier contributed to an offense that ranked fifth in rushing (141.4 yards per game) eighth on third down (43.6 percent), fifth in the red zone (63.9 percent) and first in goal-to-go efficiency (87.5 percent).



- Served as the Bill Walsh Minority Intern with the New York Giants (2019), Minnesota Vikings (2018) and Kansas City Chiefs (2017).
- Also had previous stints coaching at Delaware Valley (wide receivers, 2014; wide receivers/quarterbacks, 2015), Dayton (wide receivers, 2016), Northwestern (graduate assistant, 2017) and Western Illinois (wide receivers, 2018).
- A native of Philadelphia, Pa., he earned Division II All-America honors in 2011 as a wide receiver at Kutztown University.

JASON HOUGHTALING OFFENSIVE LINE ASSISTANT

Click For Complete Online Bio

- Houghtaling (pronounced (HO-tail-ing) joined the Titans in 2021. He spent 2020 as offensive line coach with Colgate.
 - In 2021, injuries forced the Titans to use seven different starting offensive line combinations, including five different starters at left tackle. However, the offense managed to finish fifth in

rushing, averaging 141.4 rushing yards per game. Left guard Rodger Saffold III was named to his first career Pro Bowl.

- Houghtaling spent 12 total seasons over three stints at Wagner College (2006-09, 2011-12, 2014-19), including serving as head coach for the Seahawks from 2015 to 2019.
- He also served as head coach at Hudson Valley Community College in 2010 and as the offensive coordinator at Cornell in 2013.
- A native of Windsor, N.Y., he attended Lafayette College and played defensive line before injuries ended his career. He graduated from the University of Binghamton.



TITANS ASSISTANT COACHES

TIM KELLY PASSING GAME COORDINATOR

Click For Complete Online Bio

Kelly joined the Titans in 2022 after three seasons as the offensive coordinator for the Houston Texans.

Kelly arrived in Tennessee with eight years of NFL experience, all with the Texans. He initially joined the Texans as an offensive quality control coach in 2014 and then was named offensive quality

control/assistant offensive line coach in 2016. He was promoted to tight ends coach in 2017 and then elevated to offensive coordinator in 2019.

- In 2021, he guided quarterback Davis Mills to the second-best passer rating (88.8) among all rookie quarterbacks.
- In 2020, he directed an offense that ranked fourth in passing yards and 13th overall. Quarterback Deshaun Watson led the NFL with a careerbest 4,823 passing yards, while also setting career marks in passing touchdowns (33), passer rating (112.7) and lowest interception total (seven).
- In 2019, his first season as offensive coordinator, Kelly's offense featured a 3,500-yard passer (Watson), a 1,000-yard receiver (DeAndre Hopkins) and a 1,000-yard rusher (Carlos Hyde).
- Kelly also has six years of college coaching experience with stops at Penn State (2012-13), Ball State (2011), Minnesota State–Moorhead (2010) and Illinois Wesleyan (2008-09).
- As a college player, Kelly played 48 games at defensive tackle and served as a team captain for Eastern Illinois.

BOBBY KING INSIDE LINEBACKERS

Click For Complete Online Bio

- King joined the Titans in 2022 after spending the previous five seasons with the Houston Texans.
- King arrived in Tennessee with 12 years of NFL coaching experience, including eight total seasons with the Houston Texans (2017-21, 2011-13). He coached the defensive line in 2021 after leading the inside linebackers from 2017 to 2020.
- In 2020, linebacker Zach Cunningham led the NFL with a career-high 163 tackles on the season.
- In 2018, linebacker Benardrick McKinney earned Pro Bowl honors after posting 105 stops, seven passes defensed, five tackles for loss, 1.5 sacks, a forced fumble and an interception. The Texans 2018 defense led the league in opponent average rushing yards per carry (3.44) and ranked third in rushing yards allowed (1,323).
- Before returning to the Texans in 2017, King spent three seasons (2014-16) with the San Diego Chargers as assistant linebackers coach. His first stint in Houston was as assistant linebackers coach (2012-13) and defensive assistant (2011). He entered the NFL as defensive quality control/assistant linebackers coach for Dallas in 2010.
- King spent seven seasons in the college game with stops at West Texas A&M (2008-09, 2005), Baylor (2006-07) and his alma mater, Texas–El Paso (2002-03), where he previously was a two-year starter on the defensive line.

ZAK KUHR INSIDE LINEBACKERS ASSISTANT Click For Complete Online Bio

- Kuhr joined the Titans in 2020 after a season as offensive analyst at the University of Texas in 2019.
- In 2021, the rotation at inside linebacker included Rashaan Evans, Jayon Brown, David Long Jr. and Zach Cunningham. The quartet accounted for 212 total tackles and five interceptions, including leaves birds of 75 to the send to be interceptions.
- Long's career highs of 75 tackles and two interceptions.
- He spent two seasons at Texas State. In addition to coaching running backs for the Bobcats from 2017-18, he was the co-offensive coordinator in 2017 and the offensive coordinator/assistant head coach in 2018.
 He coached running backs at Butters in 2016.
- He coached running backs at Rutgers in 2016.
- Following the 2013 season as a graduate assistant at Old Dominion, he spent two years at James Madison, where he coached running backs in

2014 and added co-offensive coordinator to his title in 2015.

- > He interned under Urban Meyer at Ohio State from 2011 to 2012 after a
- two-year stint as a special teams coordinator at Edward Waters College.A native of Jacksonville, Fla., he attended the University of Florida.

CLINTON McMILLAN DEFENSIVE LINE ASSISTANT

- Click For Complete Online Bio
- McMillan initially joined the Titans in 2021 as part of the NFL's Bill Walsh Coaching Fellowship.
- In 2021, he primarily worked with the Titans outside linebackers. The group accounted for 19 total sacks, including 12 sacks by Harold Landry III, who led the team, set a career high and ranked 10th in the NFL. Landry was named to his first career Pro Bowl.



- McMillan was a senior analyst at Florida State from 2020 until joining the Titans in 2021.
- McMillan was defensive line coach at the University of Tennessee at Martin from 2017-19 and also held the titles of defensive run game coordinator and co-special teams coordinator in his time with the Skyhawks. He coached four all-conference performers during his tenure and in 2019 helped UTM lead the conference with 25 sacks.
- He began his coaching career at Sanford Seminole High School and Winter Park High School before stints at Weber State (2012-14), Marshall (2014-16) and Ohio Dominican (2017).
- McMillan played four years at defensive tackle for the University of Florida, appearing in 48 games and helping the Gators win the 2006 national championship.

ANTHONY MIDGET SECONDARY

Click For Complete Online Bio

Midget was hired by the Titans in 2020 to coach the Titans secondary. He arrived in Tennessee with 14 years of coaching experience, including six seasons (2014-19) with the Houston Texans.



In 2021, the Titans secondary incorporated new regular starters at cornerback (Kristian Fulton and Jackrabbit Jenkins), safety (Amani Hooker) and

nickel back (Elijah Molden). The defense tied for 10th place in the NFL with 16 interceptions and tied for fourth place in the NFL with 83 passes defensed. Safety Kevin Byard was a first-team All-Pro and Pro Bowl selection with a team-high five interceptions. Fulton tied for 11th place in the NFL with 14 passes defensed.

- In 2020, Titans defense ranked seventh in the NFL with 15 interceptions. Cornerback Malcolm Butler's five combined interceptions in the regular season and postseason tied for fourth in the league. Safety Kevin Byard led the defense and set a career high with 111 tackles.
- From 2018-19, he was the Texans secondary coach. In 2018, the Texans finished ninth in the NFL with 15 interceptions and ranked fourth in points allowed (19.8 per game).
- He joined the Texans in 2014 as the assistant secondary coach and spent four seasons in that role before being promoted.
- Before joining the NFL, he spent one season at Penn State coaching safeties (2013) and five seasons (2008-12) at Georgia State, including his final season there as defensive coordinator.
- His college coaching career started at his alma mater as a graduate assistant at Virginia Tech (2007) after entering coaching at Lake Worth (Fla.) High School from 2003-06.
- A Florida native, Midget was a three-year starter at cornerback for Virginia Tech and was a fifth-round selection by the Atlanta Falcons in 2000.



STATISTICS

TITANS ASSISTANT COACHES

ROB MOORE WIDE RECEIVERS

Click For Complete Online Bio

- Moore joined the Titans in 2018 with 16 years of ≻ NFL experience as a player and coach.
- In 2021, Brown posted a team-best 63 receptions, 869 receiving yards and five touchdown catches, becoming the first player in franchise annals to begin his career with at least 50 receptions and five touchdown receptions in three consecutive

seasons. Nick Westbrook-Ikhine set career highs with 38 receptions, 476 receiving yards and four touchdown catches, helping to make up for significant time lost in 2021 by the receiving corps due to injuries. Brown, Julio Jones, Marcus Johnson, Cameron Batson and Racey McMath all had at least one stint on injured reserve.

- > In 2020. Brown was selected to the Pro Bowl in his second year after posting 70 receptions for 1,075 yards and 11 touchdowns. Corey Davis set career highs with 984 receiving yards and five touchdowns and tied his career high with 65 catches.
- In 2019, Brown led the 2019 NFL rookie class in receiving yards (1,051), tied for the rookie lead in touchdown receptions (eight), ranked fifth among rookies in receptions (52) and ranked second among all NFL players in receiving average (20.2).
- In 2018. Davis, led the offense in his second season with 65 receptions. 891 receiving yards and four touchdowns, seeing dramatic increases from his rookie campaign.
- Moore spent three seasons (2015-17) as the wide receivers coach for \geq the Oakland Raiders and one year (2014) with the Buffalo Bills.
- > During his three years in Oakland, he worked with Amari Cooper and Michael Crabtree, who totaled 435 receptions, 5,556 receiving yards and 43 touchdowns in that time.
- > During his one year in Buffalo, he worked with Sammy Watkins, who set franchise records for a rookie with 65 receptions for 982 yards.
- Moore also spent time coaching at Syracuse (2010-13), Phoenix (Ariz.) Junior College (2009) and Montclair (N.J.) High School (2002-03).
- A native of Hempstead, N.Y., Moore had a 12-year NFL career playing for the New York Jets (1990-94) and Arizona Cardinals (1995-2001).

PAT O'HARA **QUARTERBACKS**

Click For Complete Online Bio

> O'Hara joined the Titans in 2018 after spending three seasons (2015-17) with the Houston Texans as an offensive assistant who helped coach quarterbacks. He arrived in Tennessee with 19 previous seasons of coaching experience.



- > In 2021, Ryan Tannehill placed third on the franchise's single-season passing charts in attempts (531), completions (357) and completion percentage (67.2), and he ranked fourth with 3,734 passing yards. He became the only quarterback other than Moon (1989-1991) to record multiple seasons
- with at least 3,500 passing yards with the franchise. ▶ In 2020, Tannehill ranked fifth in the NFL with a 106.5 passer rating, which was second in franchise history behind Tannehill's own 2019 record of 117.5. Tannehill produced top-five numbers on several other franchise single-season lists in 2020, including 40 total touchdowns (first), 3,819 passing yards (third), 33 touchdown passes (tied for second), 65.5 completion percentage (fourth) and 7.9 yards per attempt (tied for fifth).
- > In 2019, Tannehill led the NFL in passer rating (117.5-fourth in NFL history) and passing average (9.6). Tannehill set franchise records in both categories in addition to the team's completion percentage benchmark (70.3).
- > In 2018, quarterback Marcus Mariota set a then-franchise record with a 68.9 completion percentage. He also finished with a career-best average of 7.64 yards per attempt and a career-low eight interceptions.
- > O'Hara spent 10 years coaching in the Arena Football League, including stints as a head coach for the Los Angeles Avengers (2009), Tri-Cities Fever (AF2, 2009), Orlando Predators (2010-11) and New Orleans Voo-Doo (2012-14).
- > O'Hara was an offensive coordinator for the AFL's Tampa Bay Storm for three seasons (2005, 2007-08).
- A native of Santa Monica, Calif., O'Hara was a 10th round selection for the Tampa Bay Buccaneers in the 1991 NFL Draft.

FRANK PIRAINO

DIRECTOR, SPORTS PERFORMANCE Click For Complete Online Bio

- > Piraino joined the Titans in 2019 after serving as head strength and conditioning coach for football at Boston College, where he spent six total seasons (2013-18).
- Piraino joined head coach Steve Addazio at Boston College after spending two seasons (2011-12) as his head strength and conditioning

coach at Temple and one year as the head strength and conditioning coach for football at Marshall (2010).

- > He served on the strength and conditioning staff at the University of Florida for five years (2005-09), during a stretch when Florida won a pair of national championships (2006 and 2008) under head coach Urban Mever.
- > He also spent time at Notre Dame (2004), Michigan State (2003-04) and Walsh Jesuit (Cuyahoga Falls, Ohio) High School (2000-03), as well as an internship with the Cleveland Indians (2000-01).
- > Piraino graduated from the University of Akron and later earned a master's degree from Michigan State.

TYLER ROUSE SPORTS PERFORMANCE ASSISTANT

Click For Complete Online Bio

> Rouse joined the Titans in 2022 as sports performance assistant after five seasons coaching in the collegiate ranks.



- > In 2021, Rouse was on the staff at Colorado State
- University as assistant strength and conditioning coach. He spent the previous four seasons (2017-20) with the same title at his alma mater, Boston College. > During a four-year playing career as a running back at Boston College, Rouse appeared in 48 games and rushed for 852 yards and
 - 12 touchdowns on 199 attempts. A three-year starter, he added 22 receptions for 284 yards and a score and also returned 24 punts for 313
- ≻ The Baldwinsville, N.Y., native received his bachelor's degree from Boston College in 2017 and added a master's in sport administration in 2019.

JIM SCHWARTZ SENIOR DEFENSIVE ASSISTANT

Click For Complete Online Bio

yards.

Schwartz rejoined the Titans in 2021 as senior defensive assistant. He previously spent 10 seasons with the Titans from 1999 to 2008 and was the team's defensive coordinator from 2001 to 2008.



- > In 2021, he helped the Titans finish second in rushing defense (84.6), 12th in total defense
 - (329.8 per game), sixth on third down (36.7 percent) and sixth in scoring defense (20.8 points per game).
- > He has 14 years of experience as an NFL defensive coordinator and an additional five years as the head coach of the Detroit Lions (2009-13).
- > From 2016 to 2020, Schwartz was the defensive coordinator with the Philadelphia Eagles. During his five seasons in Philadelphia, the Eagles ranked third in third-down defense (35.9 percent), sixth in red-zone defense (52.7 percent), third in rushing defense (99.1 yards per game) and seventh in sacks (208).
- > In 2020, the Eagles defense ranked third in the NFL with 49 sacks, and in 2019, the team led the NFL in forcing three-and-out drives (27.5 percent).
- > In Philadelphia's 2017 Super Bowl winning season, he guided the Eagles to the league's best rushing defense (79.2 yards allowed), the third best third-down defense (32.2 percent) and the fourth best takeaway total (31)
- Schwartz originally joined the Titans as a defensive assistant (1999) and then linebackers/third-down package (2000) before taking the reins as defensive coordinator in 2001.
- > He is a native of Baltimore, Md., and a graduate of Georgetown University.







TennesseeTitans.com/Media

LUKE STECKEL TIGHT ENDS

Click For Complete Online Bio

- > Steckel was promoted to tight ends coach in 2021 following eight previous years with the organization.
- In 2021, Steckel worked with a core group of tight ends that included Geoff Swaim, MyCole Pruitt and Anthony Firkser. Swaim set career highs in starts (16), receptions (31) and touchdowns

(three), while Pruitt established career bests in receptions (14), receiving yards (145) and touchdowns (three). Firkser totaled 34 catches for 291 yards and a career-best two touchdown receptions.

- > Steckel joined the Titans in 2013 as an assistant to the head coach and was promoted to offensive assistant the following season. He also served as assistant wide receivers coach in 2017.
- > In 2020, the Titans offense ranked second overall (396.4 yards per game), second in rushing (168.1) and fourth in scoring (30.7 points per game).
- > The 2019 Titans ranked third in the NFL in rushing, first in red zone efficiency and fourth in yards per play.
- He joined the Titans after spending four seasons (2009-2012) with the Cleveland Browns as the assistant to the head coach.
- He spent three seasons as a linebacker at Princeton (2004-06), where he helped lead the Tigers to an Ivy League Championship.
- > He is the son of former Titans offensive coordinator Les Steckel and attended Brentwood (Tenn.) High School.

JOHN STREICHER **COORDINATOR OF FOOTBALL** DEVELOPMENT

Click For Complete Online Bio

- Streicher was promoted to coordinator of football development in 2020 after previously serving the team as assistant to head coach Mike Vrabel.
- Streicher joined the Titans in 2018 following two years (2016-17) as Texas State's director of football operations. There he managed the day-

to-day operations of the program and oversaw recruiting under Bobcats head coach Everett Withers.

- > From 2014-15, Streicher served on James Madison's football staff. He was promoted to the director of football operations and player personnel in 2015 after originally joining JMU as special assistant to the head coach.
- > A native of Cincinnati, Ohio, Streicher went to James Madison after spending six seasons on the football staff at Ohio State.

MIKE SULLIVAN ASSISTANT OFFENSIVE LINE

Click For Complete Online Bio

Sullivan joined the Titans in 2014 and has worked with the offensive line since that time. > In 2021, Sullivan completed his eighth season with

the team. Injuries forced the Titans to use seven different starting offensive line combinations, including five different starters at left tackle.

However, the offense managed to finish fifth in rushing, averaging 141.4 rushing yards per game. Left guard Rodger Saffold III was named to his first career Pro Bowl.

- In 2020, the Titans had the NFL's second-ranked rushing offense (168.1 yards per game), and the unit's 25 sacks allowed was the sixth-best finish in the league. Derrick Henry led the league and recorded the fifthhighest single-season rushing total in NFL history with 2,027 rushing vards.
- In 2019, the Titans finished third in the NFL in rushing offense with Henry leading the league in rushing yards (1,540). Rookie Nate Davis started 15 consecutive games (including playoffs) at right guard.
- ➢ He joined the Titans in 2014 after one season as offensive line coach for the Cleveland Browns (2013).

- > Sullivan spent four seasons (2009-12) as offensive line coach for the San Diego Chargers. He had two other stints with the Browns as offensive line coach (2007-08) and assistant offensive line coach (2001-04).
- He has three seasons of college experience, as offensive line coach ≻ for Western Michigan (2005-06) and as a graduate assistant for the University of Miami (Fla.) (2000).
- > Sullivan began his coaching career in 1997, spending five seasons coaching in Europe.
- > A native of Chicago, III., Sullivan played in 48 games for the Tampa Bay Buccaneers from 1992-95.

TERRELL WILLIAMS **DEFENSIVE LINE**

Click For Complete Online Bio

> Williams joined the Titans in 2018 with 20 previous years of coaching experience, including six seasons in the NFL.



۶ In 2021, the Titans defensive line accounted for 22 total sacks, including nine sacks by free agent acquisition Denico Autry, who tied his career high. Jeffery Simmons was named to his first career

Pro Bowl after setting career highs in several categories, including sacks (8.5), tackles (54), quarterback pressures (58), tackles for loss (12) and passes defensed (six).

- In 2020, Simmons continued to emerge as one of the NFL's top young talents. Simmons ranked second on the team with 19 quarterback pressures and became the first player in the franchise's "Titans era" (since 1999) to post at least three fumble recoveries, three sacks and five passes defensed in the same season.
- > In 2019, Williams helped acclimate Simmons to the NFL as a first-round rookie, while veteran Jurrell Casey earned his fifth consecutive Pro Bowl berth.
- > In 2018, Casey was named to the Pro Bowl after leading the defense with seven sacks. The Titans defense ranked eighth overall and third in points allowed.
- He spent three seasons coaching the defensive line with the Miami Dolphins (2015-17).
- During Williams' tenure with the Dolphins, Cameron Wake tallied 29 > sacks, the eighth-highest total by a player, and Ndamukong Suh posted 15.5 sacks, the eighth-highest number of sacks among defensive tackles.
- Williams also spent three seasons coaching the defensive line with the Oakland Raiders (2012-14).
- Prior to joining the NFL coaching ranks, Williams spent time at Texas A&M (2010-11), Purdue (2006-09), Akron (2004-05), Youngstown State (2002-03), North Carolina A&T (1999-2001) and Fort Scott Community College (1998).
- A native of Los Angeles, Calif., Williams played collegiately at East \geq Carolina as a nose tackle.

ROSTERS

STATISTICS

TITANS ROSTER BREAKDOWN

Out of the 53 players on the Titans roster (<u>as of Dec. 18</u>), there are 23 offensive players, 27 defensive players and three specialists. Twenty-seven players were added to the roster since the end of the 2021 campaign.

The following is a closer breakdown of the roster (as of Dec. 18, 2022):

The following is a closer	DIEakuowi	Tor the roster (<u>as of Dec. 16, 2022</u>).
10th 9th 8th 7th	2022): 1 0 3 1 2 4 5 5 5	First-Round Draft Picks: WR Treylon Burks (2022) CB Caleb Farley (2021) * DT Jeffery Simmons (2019) OLB Bud Dupree (2015) T Taylor Lewan (2014) * QB Ryan Tannehill (2012) Pro Bowl Seasons:
5th 4th 3rd 2nd 1st Rookie	1 8 6 6 0 11	S Kevin Byard (2017, 2021) LS Morgan Cox (2015-16, 2019-20) RB Derrick Henry (2019-20) TE Austin Hooper (2018-19) T Taylor Lewan (2016-18) * QB Ryan Tannehill (2019)
25-28 29-32		Drafted by the Titans: 17 New players in 2022: 27 Oldest player: LS Morgan Cox (4/26/86)
DL CB S WR ILB TE RB OLB Specialists	9 7 6 5 4 4 3 3 3 2	Youngest player: WR Treylon Burks (3/23/00) Tallest player: T Dennis Daley (6-6) OL Dillon Radunz (6-6) Shortest player: K Randy Bullock (5-9) * Injured Reserve
Second Round Third Round Fourth Round Fifth Round	4 8 10 6 2 3 2 18	
Texas - 10 (Aaron Brewer Jr., Jack Gibbens, Joshua Tannehill, Josh Thompson Georgia - 6 (Andrew Adar Okonkwo, Malik Willis) Florida - 6 (Derrick Henry Walker, Rashad Weaver, N	; Randy Bull Kalu, Jorda) ms, Kevin B <u>y</u> , Greg Mabi Nick Westbro	ent Titans (high school location): lock, Le'Raven Clark, Mario Edwards in Roos, Kevin Strong, Ryan yard, Bud Dupree, Corey Levin, Chig n, Nicholas Petit-Frere, DeMarcus ook-Ikhine) xe Mitchell, Ryan Stonehouse, Geoff

Universities that produced the most current Titans:

Georgia - 3 (Chris Conley, Ben Jones, Monty Rice) Florida State - 2 (Mario Edwards Jr., DeMarcus Walker) Iowa - 2 (Amani Hooker, Greg Mabin) Kentucky - 2 (Bud Dupree, Lonnie Johnson Jr.) Louisiana State - 2 (Kristian Fulton, Racey McMath) Mississippi State - 2 (Denico Autry, Jeffery Simmons) Texas - 2 (Geoff Swaim, Josh Thompson) Texas A&M - 2 (Randy Bullock, Ryan Tannehill)

KEY NUMBERS

6

Consecutive winning seasons for the Titans from 2016 to 2021. It is the second-longest such streak in franchise history trailing only the Oilers' seven consecutive winning records from 1987 through 1993. The Titans and Kansas City Chiefs were the only teams to post winning seasons every year from 2016 to 2021.

7.5

Sacks in 2022 by defensive tackle **Jeffery Simmons**, who is one sack from tying his career high of 8.5 sacks in 2021.

25

Interceptions from 2017 to 2022 by Titans safety **Kevin Byard**, who ranks first among safeties and is tied with **J.C. Jackson** (25) for second in the NFL in that time period behind **Xavien Howard** (27).

27

Number of defensive starters used by the Titans in 2022.

31.6

Third-down percentage allowed by the Titans defense in 2022, which ranks first in the NFL. Opponents have converted 59 third downs on 187 attempts.

50

Total wins, including playoffs, by **Mike Vrabel** as a head coach. He passed **Jack Pardee** (44-35) for the third-highest win total in franchise history.

53.6

Gross punting average in 2022 by Titans rookie **Ryan Stonehouse**, who leads the NFL in the category.

80

Total career touchdowns by **Derrick Henry**, who broke **Eddie George's** previous franchise record (74) in Week 8.

80.8

Rushing yards per game allowed by the Titans defense in 2022. The Titans rank second in the NFL in the category.

100

Games played (regular season) by **Derrick Henry**, who became the seventh player in NFL history to record 8,000 rushing yards (8,100) and 75 rushing touchdowns (77) within his first 100 NFL games

102

Consecutive streak of games started by safety Kevin Byard.

100.7

Passer rating by **Ryan Tannehill** since taking over as the team's starting quarterback in Week 7 of 2019.

114

Total games played in 2022 by Titans rookies, which is tied for the fourthlargest total in the NFL.

374

Receiving yards by rookie tight end **Chig Okonkwo**, who broke **Ben Troupe's** franchise record (329) for receiving yards by a rookie tight end.

8,100

Career rushing yards by **Derrick Henry**, who passed **Chris Johnson** (7,965) in Week 14 for third place on the franchise's all-time rushing list behind **Eddie George** (10,009) and **Earl Campbell** (8,574).

NISSAN STADIUM

In 2015, the Titans and Nissan North America announced the formation of a 20-year, exclusive namingrights partnership that



rebranded Nashville's downtown stadium as Nissan Stadium.

Nissan Stadium hosts all Titans home football games, Tennessee State University football games, the Music City Bowl, the CMA Music Festival and numerous other events.

The procurement of naming rights to Nissan Stadium fit the automotive company's 'Fewer, Bigger, Better' marketing strategy, which has included ongoing sponsorships of NBC's 'The Voice,' the Heisman House college football program and a major advertising presence in this year's Super Bowl. Nissan is also now the official automotive partner of the Tennessee Titans.

Nissan's ever-growing footprint in Tennessee includes vehicle and powertrain manufacturing facilities in Smyrna and Decherd respectively, along with its North American headquarters in Franklin.

The Nissan Smyrna Plant began operations in 1983 and employs more than 8,400 people. In 2014, the Smyrna plant assembled more than 648,000 vehicles, making it the highest volume automotive assembly plant in North America. Nissan also has a major manufacturing presence in Canton, Miss., along with research and development groups in California, Arizona and Michigan. In total, the company employs more than 22,000 employees in the U.S.

One component of the Titans-Nissan partnership is assisting charitable organizations throughout Middle Tennessee in an array of community outreach programs. A centerpiece of this is the annual "Taste of Titans" charitable event, for which Nissan serves as presenting sponsor. During the course of a 20-year relationship, a total of more than \$1 million resulting from these annual events is anticipated to be distributed to local non-profit organizations.

Nissan Stadium is a city-owned venue that has housed the Titans since 1999. The naming rights agreement includes the opportunity for Nissan branding on the exterior of the stadium, as well as stadium signage and other unique displays inside the stadium. LP Building Products held the naming rights to the stadium from 2006 until the Nissan partnership was established in 2015.

Titans/Oilers all-time regular-season record by home venue:

Stadium	Seasons	W-L-T	Pct.
Jeppesen Stadium	1960-1964	25-11-0	.694
Rice Stadium	1965-1967	11-10-0	.524
Astrodome	1968-1996	113-103-2	.523
Liberty Bowl	1997	6-2-0	.750
Dudley Field (Vanderbilt Stadium)	1998	3-5-0	.375
Nissan Stadium	1999-2022	110-81-0	.576



TICKET INFORMATION

Tickets for the 2022 season at Nissan Stadium are now on sale. To find out about ticket options, fans can visit <u>TennesseeTitans.com/tickets</u>, email <u>ticketsales@titans.nfl.com</u> or call (615) 565-4200. Information on season ticket memberships, single-game tickets, flex plans, group tickets, suite sales and "Fireball Fast Passes" is available.

Titans season ticket members receive the best seat locations at the best price, flexible interest-free payment plans and playoff ticket priority. Additional benefits include access to exclusive VIP events year-round, special discounts on concession items, pre-sales to Nissan Stadium events and concerts, and a unique season ticket member gift each season.

NISSAN STADIUM RECORD WHEN ...

The Titans at Nissan Stadium (1999-present):

	Games	Record	Pct.	
Regular Season	191	110-81	.576	
Postseason	6	2-4	.333	
Combined	197	112-85	.569	

Record When	Reg. Season	Playoffs
September	22-17	
October	26-21	
November	25-19	
December	34-23	
January	3-1	2-4
Thursday	5-3	
Friday	0-1	
Saturday	2-1	2-2
Sunday	95-73	0-2
Monday	7-3	
Tuesday	1-0	
Against own division	44-33	0-1
Against AFC	80-63	2-4
Against NFC	30-18	
Overtime games	7-6	1-0
In primetime	14-11	
Temperature 80+	7-6	
Temperature <40	10-10	1-2
Titans score 20 points	91-34	2-0
Titans score 30 points	39-6	1-0
Titans allow <20 points	71-13	1-2
<u>Titans allow <10 points</u>	16-0	
Titans net 300 yards	81-49	1-3
<u>Opponents net <300 yar</u>	ds 52-11	1-2
Titans commit 0 turnover	rs 37-12	
Titans force 2 turnovers	71-24	

WINNING AT HOME

Since the 2016 season, the Titans have been one of the NFL's most successful teams at home. In 2021, they went 7-2 at home. They were one of four teams to win at least seven games at home, along with Green Bay (8-0), Tampa Bay (7-1) and Kansas City (7-2).

Highest winning percentage in home games (regular season) since 2016:

Теа	m	Wins	Losses	Ties	Win Pct
1.	Kansas City Chiefs	42	13	0	.764
2.	Green Bay Packers	40	13	1	.750
3.	Baltimore Ravens	38	17	0	.691
	New England Patriots	38	17	0	.691
5.	Pittsburgh Steelers	37	17	1	.682
6.	Dallas Cowboys	38	18	0	.679
	Minnesota Vikings	38	18	0	.679
8.	Buffalo Bills	37	19	0	.661
9.	Tennessee Titans	36	19	0	.655
10.	Philadelphia Eagles	35	19	1	.645

MEDIA

STATISTICS

TITANS/OILERS ALL-TIME RECORD

	w	L	т
Regular Season:	470	487	6
Home	268	211	2
Road	202	276	4
As Titans (1999-present)	203	180	0
As Oilers (1960-1998)	267	307	6
Postseason:	17	23	0
Home	6	7	0
Road	11	15	0
Super Bowl (XXXIV)	0	1	0
As Titans (1999-present)	8	10	0
As Oilers (1960-1998)	9	13	0

All-time playoff appearances by the Oilers/Titans: 1960, 1961, 1962, 1967, 1969, 1978, 1979, 1980, 1987, 1988, 1989, 1990, 1991, 1992, 1993, 1999, 2000, 2002, 2003, 2007, 2008, 2017, 2019, 2020, 2021

All-time division titles by the Oilers/Titans: 1960, 1961, 1962, 1967, 1991, 1993, 2000, 2002, 2008, 2020, 2021

SIX CONSECUTIVE WINNING SEASONS

With a winning record secured during the 2021 regular season, the Titans recorded their sixth season with a winning record.

In the "Titans era" (1999–present), the team never before had as many as three consecutive winning campaigns.

With their 2021 record, plus their 2020 finish of 11-5 and their 9-7 marks every season from 2016 through 2019, the Titans have built the second-longest active streak of winning seasons in the NFL.

Most current consecutive winning seasons (through 2022):

Team		Total	Seasons
1.	Kansas City Chiefs	10	2013-2022
2.	Tennessee Titans	6	2016-2021
3.	Los Angeles Rams	5	2017-2021
	New Orleans Saints	5	2017-2021
5.	Buffalo Bills	4	2019-2022
6.	Green Bay Packers	3	2019–2021
7.	(four tied)	2	

WINNING IN THE AFC SOUTH

Since the start of the 2017 season, the Titans have built the best division record in the AFC South.

In six divisional games in 2021, the Titans finished with a 5-1 record for the second consecutive season. The mark tied (2017) for their second-best divisional record since the formation of the AFC South in 2002.

Best division winning percentage in the AFC South from 2017–2022:

Теа	ım	Wins	Losses	Ties	Win %
1.	Tennessee Titans	24	10	0	.706
2.	Indianapolis Colts	17	17	1	.500
3.	Houston Texans	15	17	1	.470
4.	Jacksonville Jaguars	11	23	0	.324

Best final division records for the Titans since the AFC South was formed in 2002:

Sea	ison	Wins	Losses	Win %
1.	2002	6	0	1.000
2.	2021	5	1	.833
	2020	5	1	.833
	2017	5	1	.833
3.	2008	4	2	.667
	2003	4	2	.667
	2006	4	2	.667
	2007	4	2	.667
7.	2019	3	3	.500
	2018	3	3	.500
	2011	3	3	.500

WINNING CLOSE GAMES

Since the beginning of the 2018 season, no NFL team has more wins than the Titans in games decided by three points or less.

In 2021, the Titans were 6-1 in games decided by three points or less. Their six such wins led the NFL and were the most in franchise history. Twenty-seven teams in 2021 had no more than three wins of three points or less.

The Titans won their first three games of 2020 by a total of six points—a 16-14 victory at Denver followed by a 33-30 win against the Jaguars and a 31-30 win at Minnesota. They closed the season with a 41-38 win at Houston.

Most wins in games decided by three points or less, 2018–2022:

Tea	m	w	L	т	Win%	
1.	Tennessee Titans	16	9	0	.640	
2.	Los Angeles Chargers	15	13	0	.536	
3.	New Orleans Saints	13	8	0	.619	
4.	Baltimore Ravens	13	10	0	.565	
5.	Kansas City Chiefs	12	8	0	.600	
6.	Green Bay Packers	12	6	1	.658	
7.	Seattle Seahawks	12	9	0	.571	
8.	Las Vegas Raiders	12	9	0	.571	
9.	Cleveland Browns	11	10	1	.523	
10.	Pittsburgh Steelers	11	8	2	.571	

SEVEN-POINT COMEBACKS UNDER VRABEL

The Titans' 34-31 come-from-behind victory over the Buffalo Bills on Oct. 18, 2021 marked the seventh time **Mike Vrabel's** Titans won after trailing by at least seven points in the fourth quarter, and it was the second such occasion in 2021. They were down 30-16 at Seattle (Sept. 19) before rallying to win 33-30 in overtime.

Since Vrabel's tenure began in 2018, the Titans have had among the NFL's most fourth-quarter comebacks of seven or more points.

Most victories since 2018 after trailing by seven or more points in the fourth quarter:

Теа	m	Wins	
1.	Green Bay Packers	8	
2.	Tennessee Titans	7	
	Minnesota Vikings	7	
4.	Kansas City Chiefs	6	
5.	New Orleans Saints	5	
	Washington Commanders	5	
	Las Vegas Raiders	5	
	New York Jets	5	
	Los Angeles Chargers	5	
10.	Tampa Bay Buccaneers	4	
	Pittsburgh Steelers	4	
	New York Giants	4	

Titans wins from 2018 to 2022 after trailing by seven or more points in the fourth quarter:

		Largest 4th	
Date	Opponent	Quarter Deficit	Final Score
Sept. 30, 2018	Philadelphia	10-17	26-23 (OT)
Dec. 2, 2018	N.Y. Jets	13-22	26-22
Nov. 10, 2019	Kansas City	20-29	35-32
Oct. 18, 2020	Houston	29-36	42-36 (OT)
Nov. 22, 2020	at Baltimore	13-21	30-24 (OT)
Sept. 19, 2021	at Seattle	16-30	33-30 (OT)
Oct. 18, 2021	Buffalo	24-31	34-31

TITANS ON LONG REST

Since **Mike Vrabel** became the head coach of the Titans in 2018, the Titans are 5-0 following their bye. That includes a Week 7 win over the Indianapolis Colts following the Titans' bye in 2022.

Additionally, the Titans are 4-1 since 2018 on long rest following Thursday night games. That includes wins in 2018 at the New York Giants, in 2019 at the Atlanta Falcons, in 2020 at the Baltimore Ravens and in 2021 against the Miami Dolphins.

Best winning percentage from 2018 to 2022 with nine or more rest days between games (regular season):

Теа	m	Games	Wins	Losses	Ties	Win Pct
1.	Tennessee Titans	10	9	1	0	.900
	Pittsburgh Steelers	10	9	1	0	.900
3.	Baltimore Ravens	10	8	2	0	.800
4.	Buffalo Bills	9	7	2	0	.778
	New Orleans Saints	9	7	2	0	.778
6.	Atlanta Falcons	11	8	3	0	.727
	Dallas Cowboys	11	8	3	0	.727
8.	Indianapolis Colts	10	7	3	0	.700
	Kansas City Chiefs	10	7	3	0	.700
	New England Patriots	s 10	7	3	0	.700

Note: Does not include season openers; nine-day rest period does not include game days

TOP RUSHING OFFENSES SINCE 2020

Since the beginning of the 2020 campaign, the Titans have been one of the NFL's most productive rushing offenses.

In 2021, the Titans finished with the fifth-ranked rushing offense (141.4 yards per game). That followed a 2020 campaign in which they ranked second in rushing (168.1).

NFL's top-ranked $\underline{rushing \ offenses}$ from 2020 to 2022 (yards per game):

Теа	m R	ush Yards Per Game
1.	Baltimore Ravens	167.1
2.	Philadelphia Eagles	148.1
3.	Cleveland Browns	147.5
4.	Tennessee Titans	144.6
5.	Chicago Bears	133.6
6.	New England Patriots	129.0
7.	Indianapolis Colts	127.9
8.	Dallas Cowboys	126.4
9.	San Francisco 49ers	126.0
10.	Arizona Cardinals	125.1

TIME OF POSSESSION LEADERS, 2021-2022

The Titans have been one of the NFL's best ball-control teams in the NFL since 2021. During the 2021 regular season, their average of 32 minutes and 40 seconds of possession ranked second in the NFL behind only the Green Bay Packers (32:43).

Highest average time of possession from 2021 to 2022:

Теа	m Tim	Time of Possession		
1.	Baltimore Ravens	32:12		
2.	Green Bay Packers	31:48		
3.	Washington Commanders	31:38		
4.	Cleveland Browns	31:23		
5.	San Francisco 49ers	31:20		
6.	Tennessee Titans	31:05		
	Cincinnati Bengals	31:05		
8.	Arizona Cardinals	30:56		
9.	Indianapolis Colts	30:53		
10.	Kansas City Chiefs	30:51		

RED ZONE SUCCESS, 2019-2022

During the past three seasons, the Titans have fielded one of the NFL's most efficient offenses in the red zone. From 2019 to 2021, they had 121 touchdowns in 170 possessions inside their opponent's 20-yard line.

During the 2019 campaign alone, they scored touchdowns on 75.6 percent (34 of 45) of their drives inside the opponent's 20-yard line to lead the league. That was the third-best figure in the NFL since 1991 and the highest since the 2013 Denver Broncos (76.1 percent).

In 2020, their 75.0 percent rate in the red zone (48 of 64) ranked second to the Green Bay Packers (80.0 percent), and in 2021, the Titans offense was fifth with touchdowns on 63.9 percent of trips inside the opponent's 20-yard line (39 of 61).

Top red zone offenses (touchdown percentage) from 2019-2022:

Team		RZ Drives	Touchdowns	TD Pct.
1.	Tennessee Titans	207	146	70.5%
2.	Philadelphia Eagles	210	138	65.7%
3.	Minnesota Vikings	220	142	64.5%
4.	Green Bay Packers	219	141	64.4%
5.	Tampa Bay Buccanee	rs 224	144	64.3%
6.	Seattle Seahawks	208	133	63.9%
7.	Cleveland Browns	201	125	62.2%
8.	New Orleans Saints	223	138	61.9%
9.	Detroit Lions	191	117	61.3%
10.	Kansas City Chiefs	236	143	60.6%

Top red zone offenses (touchdown percentage) in 2022:

Team		RZ Drives	Touchdowns	TD Pct.
1.	Philadelphia Eagles	49	36	73.5%
2.	Dallas Cowboys	46	33	71.7%
3.	Detroit Lions	51	36	70.6%
4.	Cincinnati Bengals	50	34	68.0%
5.	Tennessee Titans	37	25	67.6%
6.	Kansas City Chiefs	59	39	66.1%
7.	Minnesota Vikings	52	33	63.5%
8.	New York Giants	40	25	62.5%
9.	Atlanta Falcons	41	25	61.0%
10.	Arizona Cardinals	38	23	60.5%

GOAL-TO-GO SINCE 2019

Since 2019, the Titans have been one of the most efficient NFL teams in scoring in goal-to-go situations. In 2021, they led the NFL in goal-to-go efficiency for the third consecutive season, scoring touchdowns on 28 of their 32 goal-to-go possessions (87.5 percent).

The 2020 Titans were a league-best 94.1 percent (32 of 34) in goal-togo situations. Their percentage was the best in the NFL since the beginning of 2000.

Best goal-to-go touchdown efficiency from 2019-2022:

Team		Poss	TD	Pct	
1.	Tennessee Titans	107	97	90.7%	
2.	Seattle Seahawks	94	77	81.9%	
3.	Philadelphia Eagles	129	103	79.8%	
4.	Green Bay Packers	116	90	77.6%	
5.	New York Giants	80	62	77.5%	
6.	Tampa Bay Buccaneers	146	112	76.7%	
7.	Dallas Cowboys	105	80	76.2%	
8.	Detroit Lions	109	83	76.1%	
	Kansas City Chiefs	138	105	76.1%	
10.	Cleveland Browns	113	85	75.2%	

TOUCHDOWNS SINCE 2019

Since the beginning of the 2019 season, the Titans rank near the top of the NFL in total touchdowns scored.

In 2020, the Titans finished with 62 total touchdowns, which ranked second in the NFL and second all-time for the franchise (66 in 1961).

Most total touchdowns from 2019 to 2022:

Теа	m	Total Touchdowns
1.	Kansas City Chiefs	214
2.	Dallas Cowboys	202
3.	Tampa Bay Buccaneers	201
4.	Tennessee Titans	195
	Buffalo Bills	195
	Green Bay Packers	195
΄.	Seattle Seahawks	193
	Minnesota Vikings	192
).	Baltimore Ravens	191
	San Francisco 49ers	191
	Philadelphia Eagles	191

THIRD-DOWN DEFENSE SINCE 2021

The Titans have fielded one of the NFL's best third-down defenses since the start of the 2021 season.

They concluded 2021 ranked sixth on third down, allowing opponents to convert on 77 of their 210 chances for a rate of 36.7 percent. Over the final month of the 2021 campaign (Weeks 15-18), the Titans ranked third in the NFL by allowing opponents to convert only 28.6 percent on third down (12 of 42). Only the Buffalo Bills (20.8) and Las Vegas Raiders (26.4) fared better in that span.

The Titans again have one of the top third-down defenses in 2022.

Top third-down defenses in 2022:

		Орро	nents Third-	Down
Теа	m	Att	Conv	Pct
1.	Tennessee Titans	187	59	31.6%
2.	Denver Broncos	187	60	32.1%
3.	Baltimore Ravens	164	53	32.3%
4.	Washington Commanders	170	55	32.4%
5.	New York Giants	166	58	34.9%
6.	Cleveland Browns	169	62	36.7%
7.	Indianapolis Colts	185	68	36.8%
8.	Dallas Cowboys	187	69	36.9%
9.	Philadelphia Eagles	178	67	37.6%
10.	Tampa Bay Buccaneers	191	72	37.7%

Top third-down defenses from 2021–2022:

		Орро	nents Third-	Down
Теа	m	Att	Conv	Pct
1.	Baltimore Ravens	365	123	33.7%
2.	Tennessee Titans	397	136	34.3%
3.	Buffalo Bills	397	138	34.8%
4.	Dallas Cowboys	410	145	35.4%
5.	Minnesota Vikings	397	148	37.3%
6.	Pittsburgh Steelers	412	155	37.6%
7.	New York Giants	392	148	37.8%
	New England Patriots	410	155	37.8%
9.	Tampa Bay Buccaneers	417	159	38.1%
	Cleveland Browns	388	148	38.1%

RUSHING DEFENSE SINCE 2021

Since the beginning of the the 2021 season, the Titans have had one of the NFL's stingiest defenses against the run.

In 2021, the Titans placed second in the NFL in rushing defense. Their opponents rushed for an average of 84.6 yards per contest. Only the Baltimore Ravens (84.5) defense allowed fewer yards on the ground.

The Titans allowed only one individual 100-yard rusher in 2021 and did not allow one after Jacksonville's **James Robinson** had 149 rushing yards in Week 5 (Oct. 10).

In the final five weeks of the 2021 season, no team rushed for more than 83 yards against the Titans defense.

Top rushing defenses in 2022 (yards per game):

Теа	m	Opp Rush Yards	Per Game
1.	San Francisco 49ers	1,046	74.7
2.	Tennessee Titans	1,131	80.8
3.	Baltimore Ravens	1,198	85.6
4.	Los Angeles Rams	1,325	101.9
5.	Kansas City Chiefs	1,474	105.3
6.	Buffalo Bills	1,486	106.1
7.	Pittsburgh Steelers	1,526	109.0
8.	Cincinnati Bengals	1,535	109.6
9.	New England Patriots	1,544	110.3
10.	Miami Dolphins	1,558	111.3

Top rushing defenses from 2021 to 2022 (yards per game):

Теа	m	Opp Rush Yards	Per Game
1.	Tennessee Titans	2,569	82.9
2.	Baltimore Ravens	2,634	85.0
3.	San Francisco 49ers	2,806	90.5
4.	Los Angeles Rams	3,079	102.6
5.	Tampa Bay Buccaneers	3,256	105.0
6.	Cincinnati Bengals	3,277	105.7
7.	Washington Commanders	s 3,338	107.7
8.	Buffalo Bills	3,352	108.1
9.	Miami Dolphins	3,425	110.5
10.	New Orleans Saints	3,445	111.1

LEAST PENALIZED TEAMS FROM 2018-2022

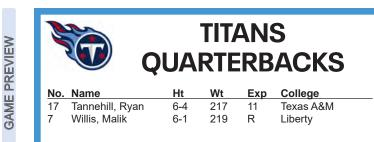
Under head coach **Mike Vrabel**, who was named to his current post in 2018, the Titans have been one of the NFL's least penalized teams.

From 2018-20, the Titans were called for the second-fewest total penalties in the NFL—267 total infractions. Only the New England Patriots (249) fared better.

In 2018, the Titans were called for only 82 penalties, leading the NFL and setting a team record for the lowest number in a 16-game season (since 1978, excluding strike-shortened 1982 and 1987 seasons). They received no more than four penalties in nine of their 16 games. The previous franchise record for fewest penalties in a 16-game season was 84 by the 1983 Oilers.

Fewest total penalties from 2018-2022:

Tear	n	Penalties
1.	Los Angeles Rams	420
2.	New England Patriots	430
3.	Cincinnati Bengals	432
4.	Green Bay Packers	434
5.	Indianapolis Colts	447
6.	Atlanta Falcons	451
7.	Minnesota Vikings	453
8.	Tennessee Titans	460
9.	New York Giants	461
10.	Carolina Panthers	465



#17 • QB RYAN TANNEHILL

6-4, 207, 11th Year (4th with Titans), Texas A&M <u>Click for complete bio</u>

Quarterback **Ryan Tannehill** is in his 11th NFL season and his fourth campaign with the Titans in 2021.

In his first three seasons in Tennessee, Tannehill built a 30-13 record as a starting quarterback and led the team to the postseason three times, becoming the franchise's first starting

quarterback since **Warren Moon** (1987 to 1993) to direct his team to the playoffs in at least three consecutive seasons. After appearing in the AFC championship game as a wild card team in 2019, the Titans won consecutive division titles in 2020 and 2021, a first for the franchise since the Oilers took the first three AFL Eastern Division titles from 1960 to 1962. Tannehill's 30 wins were the most by any starting quarterback in franchise history in the player's first three seasons with the organization, surpassing the 28 by **George Blanda** from 1960 to 1962.

Tannehill started every game from Week 7 of the 2019 campaign through the end of 2021. His 43 consecutive starts in the regular season tied **Steve McNair** (2001-03) for the most in franchise history by a starting quarterback. During that time, Tannehill's 102.3 passer rating ranked sixth in the NFL. Also, Tannehill's 13 total game-winning drives in that span ranked second in the NFL behind only Raiders quarterback **Derek Carr's** 14.

In 2021, he placed third on the franchise's single-season passing charts in attempts (531), completions (357) and completion percentage (67.2), and he ranked fourth with 3,734 passing yards. He became the only quarterback other than Moon (1989–1991) to record multiple seasons with at least 3,500 passing yards with the franchise. Additionally, he rushed for 270 yards, and his seven rushing touchdowns ranked second among NFL signal callers behind **Jalen Hurts'** 10. Tannehill was the first quarterback in franchise annals with at least seven rushing touchdowns in back-to-back seasons.

After receiving a multi-year contract extension during the 2020 offseason, Tannehill responded with 16 starts for the first time since 2015 and produced one of the best seasons of any quarterback in franchise history. A Titans team captain for the first time, his statistics finished in the top five of several of the organization's single-season record lists, including 40 total touchdowns (first), a 106.5 passer rating (second), 3,819 passing yards (third), 33 touchdown passes (tied for second), 65.5 completion percentage (fourth) and 7.9 yards per attempt (tied for fifth). Tannehill became the fourth player in NFL history with a passer rating of at least 106.0 in consecutive seasons, joining **Drew Brees** (2018-20), **Russell Wilson** (2018-19) and **Aaron Rodgers** (2011-12).

Also in 2020, Tannehill and Buffalo's **Josh Allen** became the fourth and fifth quarterbacks in NFL history with at least 3,800 passing yards, 33 passing touchdowns and seven rushing touchdowns in the same season. Only **Cam Newton** (2015), **Daunte Culpepper** (2000) and **Steve Young** (1994) had done so previously.

In 2019, Tannehill set single-season franchise records and led the NFL with a 117.5 passer rating and a passing average of 9.6 yards per attempt. His passer rating was the fourth-highest figure in NFL history among qualifiers. Additionally, he set a club record and placed third in the NFL with a 70.3 completion percentage.

Tannehill was named AFC Offensive Player of the Month for December 2019 and was named to his first career Pro Bowl. He also won the Associated Press Comeback Player of the Year Award.

Originally a first-round selection (eighth overall) by the Miami Dolphins in the 2012 NFL Draft, Tannehill was acquired by the Titans in a trade with

the Dolphins on March 15, 2019. The Titans sent a 2019 seventh-round pick and a 2020 fourth-round selection to Miami in exchange for Tannehill and a 2019 sixth-rounder.

Over his seven seasons in Miami, he started 88 games, threw for 20,434 yards and 123 touchdowns, and rushed for 1,210 yards and six scores. When he left Miami, he ranked second in franchise history behind **Chad Pennington** in both career completion percentage (62.8) and career passer rating (87.0). He authored 13 game-winning drives for the Dolphins.

From 2012 through 2015, Tannehill's passing yardage total—15,460 yards—was the third highest mark in NFL history for a player's first four seasons, behind only **Peyton Manning** and **Dan Marino**. Tannehill's two 4,000-yard passing seasons (2015 and 2014) were the only ones recorded by a Dolphins quarterback other than Marino (six times). The Dolphins reached the playoffs in 2016, breaking an eight-year postseason drought.

A native of Big Spring, Texas, Tannehill attended Texas A&M, where he earned honorable mention All-America honors as a senior. He played both quarterback and wide receiver, passing for 5,450 yards and 42 touchdowns and adding 112 receptions for 1,596 yards and 10 scores.

2022 Game Notes:

Against New York Giants (9/11), completed 20 of 33 passes for 266 yards and two touchdowns for a 106.4 passer rating. His seven-yard touchdown pass to running back Dontrell Hilliard in the first quarter was the 200th touchdown pass of his career, making him the 47th player in NFL history to reach the plateau. He added a 23-yard touchdown pass to Hilliard in the third quarter. By starting his 44th consecutive game with the club, he passed Steve McNair (43 from 2001-03) for the most consecutive starts in Titans/Oilers history by a quarterback. He extended his careerbest streak to 16 consecutive games with at least one passing or rushing touchdown. With his 77th and 78th touchdown passes in a Titans uniform, he took possession of fifth place on the franchise's passing touchdowns list, passing Marcus Mariota (76). Logged his 26th game for the Titans (48th career) with a passer rating of at least 100.0.

> At Buffalo (9/19), completed 11 of 20 passes for 117 yards with two interceptions.

> Against Las Vegas (9/25), completed 19 of 27 passes for 264 yards with one touchdown and one interception (98.4 passer rating). He completed a two-yard touchdown pass to tight end Geoff Swaim in the first quarter and scored his first touchdown of the season on a one-yard rushing attempt in the second quarter. It was his 15th NFL game and his 13th game with the Titans in which he passed for at least one touchdown and rushed for at least one touchdown.

➤ At Indianapolis (10/2), completed 17 of 21 passes for 137 yards with two touchdowns and no interceptions for a 125.6 passer rating. It marked the 14th time in his career he posted a passer rating of at least 125.0 (minimum of 20 attempts). His 81.0 completion percentage was the best of his career in any game with at least 20 attempts, topping his previous high of 79.3 percent (23 of 29) on Oct. 20, 2019 against the Chargers, and it





ranked eighth in franchise history for a single game (minimum 20 attempts). He completed a seven-yard touchdown pass to Robert Woods in the first quarter and an eight-yard touchdown pass to Chig Okonkwo in the second quarter.

> At Washington (10/9), completed 15 of 25 passes for 181 yards with one touchdown and no interceptions. In the first quarter, he tossed a 13yard touchdown pass to Dontrell Hilliard. In the third quarter, he completed a 61-yard pass to Nick Westbrook-Ikhine in the third quarter for his longest completion since a 75-yard touchdown pass against Detroit on Dec. 20, 2020. He played in his 50th game as a member of the Titans. Among franchise quarterbacks in their first 50 games for the team (minimum of 50 games), Tannehill had the most passing yards (11,260) and the highest passer rating (101.3). His 82 touchdown passes with the Titans rank second among Titans/Oilers quarterbacks in their first 50 games with the club behind only the 102 by George Blanda.

> Against Indianapolis (10/23), completed 13 of 20 passes for 132 yards (83.8 passer rating). He added four rushing attempts for six yards, including an eight-yard run to convert a third-and-one.

> At Houston (10/30), ended his streak of 49 consecutive starts when he was deactivated for the contest with an ankle injury. It was the longest consecutive starting streak by a quarterback in franchise history.

> At Kansas City (11/6), he was inactive with an ankle injury.

> Against Denver (11/13), completed 19 of 36 passes for 255 yards with two touchdowns and no interceptions (94.1 passer rating). He added two carries for 12 yards, including an 11-yard scramble to help set up a touchdown in the second quarter. He returned to the lineup after missing two contests due to injury and became the sixth quarterback to register 50 regular-season starts with the organization, joining George Blanda, Dan

Tannehill's 202	Tannehill's 2022 Game-by-Game Statistics:																			
	Passing														Rushing					
Date/Opp W-	-L	G/S	Att	Cmp	Pct	Yds	Yd/Att	TD	TD%	Int	Int%	Lg	Sack	Lost	Rate	Att	Yds	Avg	Lg	TD
9/11 vs. NYG	L	QB	33	20	60.6	266	8.06	2	6.1	0	0.0	31	1	0	106.4	2	7	3.5	9	0
9/19 at Buf	L	QB	20	11	55.0	117	5.85	0	0.0	2	10.0	19	2	16	32.7	1	2	2.0	2	0
9/25 vs. LV	W	QB	27	19	70.4	264	9.78	1	3.7	1	3.7	41	1	12	98.4	4	2	0.5	3	1
10/2 at Ind	W	QB	21	17	81.0	137	6.52	2	9.5	0	0.0	23	3	21	125.6	5	9	1.8	9	0
10/9 at Was	W	QB	25	15	60.0	181	7.24	1	4.0	0	0.0	61	5	45	95.6	3	3	1.0	2	0
10/23 vs. Ind \	W	QB	20	13	65.0	132	6.60	0	0.0	0	0.0	27	2	16	83.8	4	6	1.5	8	0
10/30 at Hou \	W								li	nactiv	е									
11/6 at KC	L								I	nactiv	е									
11/13 vs. Den \	W	QB	36	19	52.8	255	7.08	2	5.6	0	0.0	63t	1	11	94.1	2	12	6.0	11	0
11/17 at GB	W	QB	27	22	81.5	333	12.33	2	7.4	1	3.7	51	3	17	127.3	3	-3	-1.0	-1	0
11/27 vs. Cin	L	QB	34	22	64.7	291	8.56	0	0.0	0	0.0	69	1	10	91.7	2	9	4.5	5	0
12/4 at Phi	L	QB	22	14	63.6	141	6.41	1	4.5	0	0.0	41	6	35	97.0	3	34	11.3	17	0
12/11 vs. Jax	L	QB	38	25	65.8	254	6.68	2	5.3	1	2.6	27	4	27	91.3	2	16	8.0	8	0
12/18 at LAC	L	QB	22	15	68.2	165	7.50	0	0.0	1	4.5	37	4	28	71.2	3	1	0.3	1t	1
12/24 vs. Hou																				
12/29 vs. Dal																				
1/7-1/8 at Jax																				

Tannehill's Career Regular Season Statistics (2012-18 with Miami):

					F	Passing											R	ushing		
Year	G	S	Att	Cmp	Pct	Yds	Yd/Att	TD	TD%	Int	Int%	Lg	Sack	Lost	Rate	Att	Yds	Avg	Lg	TD
2012	16	16	484	282	58.3	3,294	6.8	12	2.5	13	2.7	80	35	234	76.1	49	211	4.3	31	2
2013	16	16	588	355	60.4	3,913	6.7	24	4.1	17	2.9	67	58	399	81.7	40	238	6.0	48	1
2014	16	16	590	392	66.4	4,045	6.9	27	4.6	12	2.0	50	46	337	92.8	56	311	5.6	40	1
2015	16	16	586	363	61.9	4,208	7.2	24	4.1	12	2.0	54	45	420	88.7	32	141	4.4	28	1
2016	13	13	389	261	67.1	2,995	7.7	19	4.9	12	3.1	74	29	216	93.5	39	164	4.2	18	1
2017	0	0						Ir	njured F	leser	/e									
2018	11	11	274	176	64.2	1,979	7.2	17	6.2	9	3.3	75	35	279	92.7	32	145	4.5	20	0
2019	12	10	286	201	70.3	2,742	9.6	22	7.7	6	2.1	91	31	212	117.5	43	185	4.3	25	4
2020	16	16	481	315	65.5	3,819	7.9	33	6.9	7	1.5	75	24	173	106.5	43	266	6.2	45	7
2021	17	17	531	357	67.2	3,734	7.0	21	4.0	14	2.6	57t	47	327	89.6	55	270	4.9	28	7
2022	12	12	325	212	65.2	2,536	7.8	13	4.0	6	1.8	69	33	238	94.6	34	98	2.9	17	2
Totals	145	143	4,534	2,914	64.3	33,265	7.3	212	4.7	108	2.4	91t	383	2,835	91.9	423	2,029	4.8	48	26

Tannehill's Career Postseason Statistics:

					Pa	assing											R	ushing		
Year	G	S	Att	Cmp	Pct	Yds	Yd/Att	TD	TD%	Int	Int%	Lg	Sack	Lost	Rate	Att	Yds	Avg	Lg	TD
2016	0	0	0	0	-	0	-	0	-	0	-	-	0	0	-	0	0	-	-	0
2019	3	3	60	36	60.0	369	6.2	5	8.3	1	1.7	45	5	40	98.5	13	35	2.7	9	1
2020	1	1	26	18	69.2	165	6.3	1	3.8	1	3.8	35	1	7	83.0	2	6	3.0	4	0
2021	1	1	24	15	62.5	220	9.2	1	4.2	3	12.5	41	1	7	66.7	3	12	4.0	8	0
Totals	5	5	110	69	62.7	754	6.9	7	6.4	5	4.5	45t	7	54	85.2	18	53	2.9	9	1

Tannehill's Regular Season Single-Game Highs:

Attempts - 58 at N.Y. Jets (11/29/15) Completions - 35 (Twice, last vs. Houston, 11/21/21)

Passing Yards - 431 at Arizona (9/30/12)

Touchdown Passes - 4 (Five times, last at Houston, 1/9/22) Long Completion - 91t at Oakland (12/8/19)

Completion Percentage - 81.5 at Green Bay (11/17/22)

Passer Rating - 155.3 vs. Oakland (9/23/18)

Rushing Attempts - 8 (Twice, last at N.Y. Jets, 9/16/18) Rushing Yards - 56 (Twice, last vs. Indianapolis, 9/26/21)

Long Rush - 48 at Pittsburgh (12/8/13)

Rushing Touchdowns - 2 (Three times, last at Houston, 1/3/21)

Tannehill's Playoff Single-Game Highs: Attempts - 31 at Kansas City (1/19/20)

Completions - 21 at Kansas City (1/19/20) Passing Yards - 220 vs. Cincinnati (1/22/22) Touchdown Passes - 2 (Twice, last at Kansas City, 1/19/20) Long Completion - 45t at Baltimore (1/11/20) Completion Percentage - 69.2 vs. Baltimore (1/10/21) Passer Rating - 108.1 at Kansas City (1/19/20) Rushing Attempts - 6 at Baltimore (1/11/20) Rushing Yards - 13 at Baltimore (1/11/20) Long Rush - 9 at Baltimore (1/11/20) Rushing Touchdowns - 1 at Baltimore (1/11/20)



Pastorini, Warren Moon, Steve McNair and Marcus Mariota. With the victory, he set the record for the most wins by a Titans/Oilers starting quarterback in the first four seasons of a player's career with the organization (35 wins in the regular season and 37 including playoffs), surpassing George Blanda (34 regular season, 36 total). Tannehill completed both touchdown passes to Nick Westbrook-Ikhine, connecting on a nine-yard score in the second quarter and a 63-yarder on a flea-flicker in the third quarter. It was his longest completion since a 75-yard touchdown pass against Detroit on Dec. 20, 2020. He recorded his fourth consecutive start with no interceptions, which tied for the longest streak of his career in a single season (three times, last in 2016).

> At Green Bay (11/17), completed 22 of 27 passes for 333 yards with two touchdowns and one interception for a passer rating of 127.3. He established a new career high for completion percentage (81.5) in a qualifying game (minimum 20 attempts). His 25th career 300-yard passing game was his ninth such performance since joining the Titans in 2019, moving him ahead of Marcus Mariota (eight) for the fourth-highest total in franchise history. On the opening drive of the game, he completed a 43-yard pass to Treylon Burks to convert a third down and then tossed a 14-yard touchdown pass to Dontrell Hilliard. On the first play of the fourth quarter, he helped cement the outcome with a 51-yard completion to Burks. He reached 1,500 passing attempts as a member of the Titans (1,507), which is the number needed to qualify in the team record books for career passer rating and completion percentage marks, and he moved into first place in both categories.

> Against Cincinnati (11/27), completed 22 of 34 passes for 291 yards with a passer rating of 91.7. He added nine yards on two rushing attempts to give him 300 combined passing and rushing yards. In the first quarter, he completed a 25-yard pass to Nick Westbrook-Ikhine. In the second quarter, he was credited with a 69-yard pass on a screen play to Derrick Henry. The play resulted in a touchdown when Treylon Burks recovered Henry's fumble in the end zone. In the third quarter, he delivered a 51-yard pass to Treylon Burks.

> At Philadelphia (12/4), completed 14 of 22 passes for 141 yards and a touchdown for a passer rating of 97.0. He added three rushing attempts for a team-high 34 yards. In the first quarter, he threw a 25-yard touchdown pass to Treylon Burks, capping a drive in which he had a season-long 17yard rushing attempt and converted a fourth-and-seven with an eight-yard scramble. He produced his fourth consecutive game with a passer rating above 90.0.

> Against Jacksonville (12/11), completed 25 of 38 passes for 254 yards with two touchdowns and one interception. He also rushed for 16 yards on two attempts. His 91.3 passer rating marked his fifth consecutive game with a passer rating above 90.0. In the first quarter, he completed a 10-yard touchdown pass to Chig Okonkwo, and in the fourth quarter, he had a two-yard touchdown pass to Nick Westbrook-Ikhine. He passed to Okonkwo for a two-point conversion in the fourth quarter.

> At Los Angeles Chargers (12/18), completed 15 of 22 passes for 165 yards with one interception (71.2 passer rating). He exited the game temporarily after the third play due to an ankle injury, but he reentered the contest in the second quarter. He rushed for his 26th career touchdown and his second of 2022, scoring on a one-yard quarterback sneak late in the fourth quarter. The ensuing extra point tied the score with 48 seconds remaining.

ALL-TIME FRANCHISE PASSING LEADERS

Ryan Tannehill now ranks among the Titans/Oilers career passing leaders in several categories. He owns the franchise's top passer rating and top completion percentage among all qualifiers (minimum 1,500 attempts).

Franchise career passer rating leaders (min. 1,500 attempts):

ver	Years	Passer Rating	
Ryan Tannehill	2019-2022	100.5	
Marcus Mariota	2015-2019	89.6	
Steve McNair	1995–2005	83.3	
Warren Moon	1984–1993	80.4	
George Blanda	1960-1966	62.5	
Dan Pastorini	1971–1979	61.0	
	Ryan Tannehill Marcus Mariota Steve McNair Warren Moon George Blanda	Ryan Tannehill 2019–2022 Marcus Mariota 2015–2019 Steve McNair 1995–2005 Warren Moon 1984–1993 George Blanda 1960–1966	Ryan Tannehill 2019–2022 100.5 Marcus Mariota 2015–2019 89.6 Steve McNair 1995–2005 83.3 Warren Moon 1984–1993 80.4 George Blanda 1960–1966 62.5

Franchise career completion percentage leaders (min. 1,500 attempts):

Pla	yer	Years	Completion %	
1.	Ryan Tannehill	2019-2022	66.9	
2.	Marcus Mariota	2015–2019	62.9	
3.	Steve McNair	1995–2005	59.5	
4.	Warren Moon	1984–1993	57.9	
5.	Dan Pastorini	1971–1979	51.5	
6.	George Blanda	1960–1966	48.4	

Franchise career passing yardage leaders:

Play	/er	Years	Passing Yards	
1.	Warren Moon	1984–1993	33,685	
2.	Steve McNair	1995–2005	27,141	
3.	George Blanda	1960-1966	19,149	
4.	Dan Pastorini	1971–1979	16,846	
5.	Marcus Mariota	2015-2019	13,207	
6.	Ryan Tannehill	2019–2022	12,831	

Franchise career passing touchdown leaders:

Pla	yer	Years	Passing TDs	
1.	Warren Moon	1984–1993	196	
2.	George Blanda	1960-1966	165	
3.	Steve McNair	1995–2005	156	
4.	Dan Pastorini	1971–1979	96	
5.	Ryan Tannehill	2019-2022	89	
6.	Marcus Mariota	2015-2019	76	

A NEW START

Since **Ryan Tannehill's** first start with the Titans, which took place Oct. 20, 2019 against the Los Angeles Chargers, he has been one of the NFL's passing leaders in several categories. He is in the NFL's top 10 in passer rating in that time period among active players.

Highest passer rating among active players since Ryan Tannehill became the Titans starter in Week 7 of 2019 (minimum 14 attempts per team game):

Play	/er	Att	Cmp	Pct	Yds	TD	Int	Rating
1.	Aaron Rodgers	1,830	1,226	67.0%	13,690	125	20	107.3
2.	Patrick Mahomes	2,052	1,370	66.8%	16,002	122	34	103.1
3.	Deshaun Watson	930	631	67.8%	7,599	49	18	102.2
4.	Joe Burrow	1,436	979	68.2%	11,184	78	29	101.0
5.	Kirk Cousins	1,910	1,275	66.8%	14,533	109	34	101.0
6.	Jimmy Garoppolo	1,219	829	68.0%	10,158	63	29	100.8
7.	Ryan Tannehill	1,607	1,072	66.7%	12,687	89	32	100.7
8.	Dak Prescott	1,484	993	66.9%	11,426	82	30	99.9
9.	Matthew Stafford	1,550	1,030	66.5%	12,169	87	38	98.7
10.	Lamar Jackson	1,290	829	64.3%	9,501	84	30	98.3

Since the time he took over as the starting quarterback for the Titans in Week 7 of the 2019 season, **Ryan Tannehill** built one of the NFL's best records. From 2019 through 2021, his .698 winning percentage ranked fifth in the NFL among all signal callers with at least 25 starts during that time.

Highest winning percentage by starting quarterbacks from 2019 to 2022 (minimum 25 starts):

Qu	arterback	Starts	w	L	т	Win Pct.
1.	Patrick Mahomes	60	48	12	0	.800
2.	Lamar Jackson	54	39	15	0	.722
3.	Aaron Rodgers	61	44	17	0	.721
4.	Josh Allen	63	45	18	0	.714
5.	Jimmy Garoppolo	47	32	15	0	.681
6.	Tom Brady	63	42	21	0	.667
	Jalen Hurts	33	22	11	0	.667
8.	Ryan Tannehill	55	36	19	0	.655
9.	Ben Roethlisberger	33	21	12	0	.636
	Tua Tagovailoa	33	21	12	0	.636

QB WINS, FIRST THREE SEASONS

In leading the Titans to a 12-5 record during the 2021 regular season, Titans quarterback **Ryan Tannehill** improved to 30-13 as a starter since he was traded from the Dolphins to the Titans in 2019. He started every game from Week 7 of his initial season in Tennessee through the 2021 finale.

Tannehill is off to one of the best beginnings to any quarterback's tenure in franchise history. He has more regular season wins—30—than any other starting signal caller in franchise history over the player's first three years with the club, surpassing **George Blanda**, who won 28 regular season starts for the Oilers from 1960 to 1962.

Tannehill moved past **Marcus Mariota** (29 wins) and into a tie with **Vince Young** (30) for fifth place on the team's all-time wins list for starting quarterbacks. He trails only **Steve McNair** (76), **Warren Moon** (70), **Dan Pastorini** (53) and Blanda (44).

Most wins by a starting quarterback in his first three regular seasons with the Titans/Oilers franchise:

			1	Nins in		
Qua	rterback	Years 1-3	Year 1	Year 2	Year 3	Total
1.	Ryan Tannehill	2019-2021	7	11	12	30
2.	George Blanda	1960-1962	8	9	11	28
3.	Marcus Mariota	2015-2017	3	8	9	20
4.	Vince Young	2006-2008	8	9	1	18
5.	Kenny Stabler	1980-1981	11	5	-	16
	Pete Beathard	1967-1969	7	3	6	16
7.	Kerry Collins	2006-2008	0	1	12	13
8.	Steve McNair	1995-1997	2	2	8	12
	Warren Moon	1984-1986	3	4	5	12
10.	Matt Hasselbeck	2011-2012	9	2	-	11
	Chris Chandler	1995-1996	5	6	-	11



RYAN TANNEHILL'S STARTING RECORD WHEN ...

	R	egular Seas	on	Playoff
Record When Tannehill	2022	2019-22	Career	Career
Starts at quarterback	6-6	36-19	78-65	2-3
Starts vs. division opponents	2-1	15-4	28-23	0-0
Passes for 300 or more yards	1-0	6-3	12-13	0-0
Completes 1 or more TD passes	5-3	31-15	68-46	2-3
Completes 2 or more TD passes	3 -2	22-7	49-19	1-1
Completes 3 or more TD passes	5 0-0	9-2	20-5	0-0
Starts and passes for no INTs	4-3	24-7	49-22	1-1
Completes 70.0% of his passes	3-0	19-1	38-6	0-0
Has a passer rating of 80.0+	6-4	33-12	70-32	1-1
Has a passer rating of 90.0+	5-4	31-9	63-17	1-1
Has a passer rating of 100.0+	2-1	24-4	42-8	1-1
Sacked 0 times	0-0	4-0	7-3	0-0
Rushes for 1 or more TDs	1-1	11-6	13-10	1-0
Rushes for 2 or more TDs	0-0	3-0	3-0	0-0
Rushes and Passes for 1 TD	1-0	9-4	10-5	1-0

RUSHING EFFICIENCY AMONG QBs

Titans quarterback **Ryan Tannehill's** ability to rush efficiently has reaped benefits since he arrived in Tennessee. From 2019 through 2021, he had 69 first downs on 106 total non-kneel-down rushing attempts, and in that time period, his 65.1 percent conversion rate was the best in the league among signal callers with 50 such attempts.

Tannehill also ranked third in the NFL from 2019 through 2021 with 18 rushing touchdowns. Only Josh Allen (23) and Kyler Murray (20) had more.

Highest percentage of rushing attempts for first downs by quarterbacks from 2019 to 2022 (kneel-downs excluded; minimum 50 non-kneel-down attempts):

Qua	rterback	Rush Att	Yards	TD	First Down	First Down Pct.
1.	Ryan Tannehill	128	865	20	81	63.3%
2.	Tom Brady	50	160	8	29	58.0%
3.	Jacoby Brissett	119	576	10	65	54.6%
4.	Jimmy Garoppolo	81	207	6	42	51.9%
5.	Justin Herbert	128	716	8	63	49.2%
6.	Kirk Cousins	83	440	5	40	48.2%
7.	Josh Allen	381	2465	29	182	47.8%
8.	Patrick Mahomes	174	1272	9	83	47.7%
9.	Jameis Winston	74	457	2	35	47.3%
10.	Joe Burrow	113	534	10	53	46.9%

Most rushing touchdowns by quarterback from 2019 to 2022:

Qua	rterback	Rush TD
1.	Josh Allen	29
2.	Jalen Hurts	26
3.	Kyler Murray	23
4.	Ryan Tannehill	20
5.	Lamar Jackson	19
6.	Cam Newton	17
7.	Jacoby Brissett	10
	Deshaun Watson	10
	Daniel Jones	10
	Sam Darnold	10
	Joe Burrow	10
	Justin Fields	10

GAME PREVIEW

TEAM NOTES

2020 NFL PASSING LEADERS

Ryan Tannehill finished among the 2020 NFL passing leaders in several categories.

Highest passer rating in 2020 (qualifiers only):

Play	<i>y</i> er	Team	Passer Rating	
1.	Aaron Rodgers	Green Bay Packers	121.5	
2.	Deshaun Watson	Houston Texans	112.4	
3.	Patrick Mahomes	Kansas City Chiefs	108.2	
4.	Josh Allen	Buffalo Bills	107.2	
5.	Ryan Tannehill	Tennessee Titans	106.5	
6.	Drew Brees	New Orleans Saints	106.4	
7.	Russell Wilson	Seattle Seahawks	105.1	
8.	Kirk Cousins	Minnesota Vikings	105.0	
9.	Tom Brady	Tampa Bay Buccanee	rs 102.2	
10.	Derek Carr	Las Vegas Raiders	101.4	

Most touchdown passes in 2020:

Pla	yer	Team	TD Passes	
1.	Aaron Rodgers	Green Bay Packers	48	
2.	Russell Wilson	Seattle Seahawks	40	
	Tom Brady	Tampa Bay Buccaneers	s 40	
4.	Patrick Mahomes	Kansas City Chiefs	38	
5.	Josh Allen	Buffalo Bills	37	
6.	Kirk Cousins	Minnesota Vikings	35	
7.	Ryan Tannehill	Tennessee Titans	33	
	Deshaun Watson	Houston Texans	33	
	Ben Roethlisberger	Pittsburgh Steelers	33	
10.	Justin Herbert	Los Angeles Chargers	31	

Highest passing average in 2020 (yards per attempt):

Pla	yer	Team	Yards/Att	
1.	Deshaun Watson	Houston Texans	8.9	
2.	Kirk Cousins	Minnesota Vikings	8.3	
3.	Aaron Rodgers	Green Bay Packers	8.2	
4.	Patrick Mahomes	Kansas City Chiefs	8.1	
5.	Josh Allen	Buffalo Bills	7.9	
	Ryan Tannehill	Tennessee Titans	7.9	
	Derek Carr	Las Vegas Raiders	7.9	
8.	Ryan Fitzpatrick	Miami Dolphins	7.8	
9.	Matthew Stafford	Detroit Lions	7.7	
	Philip Rivers	Indianapolis Colts	7.7	

Highest touchdown-to-interception ratio in 2020:

Play	/er	Team	TDs per INT
1.	Aaron Rodgers	Green Bay Packers	9.60
2.	Patrick Mahomes	Kansas City Chiefs	6.33
3.	Ryan Tannehill	Tennessee Titans	4.71
	Deshaun Watson	Houston Texans	4.71
5.	Drew Brees	New Orleans Saints	4.00
6.	Josh Allen	Buffalo Bills	3.70
7.	Tom Brady	Tampa Bay Buccaneer	s 3.33
8.	Ben Roethlisberger	Pittsburgh Steelers	3.30
9.	Baker Mayfield	Cleveland Browns	3.25
10.	Gardner Minshew	Jacksonville Jaguars	3.20



SINGLE-SEASON FRANCHISE RECORDS

Ryan Tannehill has enjoyed one of the finest three-year statistical runs of any quarterback in Titans/Oilers franchise history. His performances have ranked among the franchise greats in several passing categories, including his 3,734 passing yards in 2021 (fourth in franchise history) and 67.2 completion percentage (third).

In 2019, Tannehill's passer rating of 117.5 ranked first in the NFL and was one of three major single-season passing records he set for the franchise. He also established new benchmarks for completion percentage (70.3) and passing average (9.6).

Single-season passing yardage leaders, franchise history:

Pla	yer	Season	Pass Yards	
1.	Warren Moon	1991	4,690	
2.	Warren Moon	1990	4,689	
3.	Ryan Tannehill	2020	3,819	
4.	Ryan Tannehill	2021	3,734	
5.	Warren Moon	1989	3,631	

Single-season touchdown pass leaders, franchise history:

Player		Season	TD Passes	
1.	George Blanda	1961	36	
2.	Ryan Tannehill	2020	33	
	Warren Moon	1990	33	
4.	George Blanda	1962	27	
5.	Marcus Mariota	2016	26	

Single-season passer rating leaders, franchise history:

Player		Season	Rating	
1.	Ryan Tannehill	2019	117.5	
2.	Ryan Tannehill	2020	106.5	
3.	Steve McNair	2003	100.4	
4.	Warren Moon	1990	96.8	
5.	Marcus Mariota	2016	95.6	

Single-season completion percentage leaders, franchise history:

Player		Season	Comp Pct	
1.	Ryan Tannehill	2019	70.3	
2.	Marcus Mariota	2018	68.9	
3.	Ryan Tannehill	2021	67.2	
4.	Cody Carlson	1992	65.6	
5.	Ryan Tannehill	2020	65.5	

Single-season passing average leaders (yards per attempt), franchise history:

Player		Season	Yards/Att	
1.	Ryan Tannehill	2019	9.6	
2.	George Blanda	1961	9.2	
3.	Steve McNair	2003	8.0	
	Warren Moon	1990	8.0	
5.	Ryan Tannehill	2020	7.9	
	Warren Moon	1988	7.9	

Single-season combined passing and rushing touchdown leaders, franchise history:

Pla	yer	Season	Pass + Rush TD	
1.	Ryan Tannehill	2020	40	
2.	George Blanda	1961	36	
3.	Warren Moon	1990	35	
4.	Ryan Tannehill	2021	28	
	Steve McNair	2003	28	
	Marcus Mariota	2016	28	
	George Blanda	1960	28	

STATISTICS

MEDIA

TANNEHILL'S CAREER 300-YARD PASSING GAMES

Date	Орр	W/L	Att	Cmp	Pct	Yds	TD	Int	Rtg
9/30/12	at Arizona	L	41	26	63.4	431	1	2	86.5
12/21/14	Minnesota	W	47	35	74.5	396	4	1	118.7
12/8/19	at Oakland	W	27	21	77.8	391	3	1	140.4
12/6/20	Cleveland	L	45	29	64.4	389	3	1	104.8
9/18/16	at New England	L	45	32	71.1	387	2	2	93.5
10/18/20	Houston	W	41	30	73.2	366	4	1	122.6
9/20/15	at Jacksonville	L	44	30	68.2	359	2	0	108.0
11/29/15	at N.Y. Jets	L	58	33	56.9	351	3	1	84.8
1/3/16	New England	W	38	25	65.8	350	2	0	112.8
9/19/21	at Seattle	W	40	27	67.5	347	0	0	94.5
12/14/14	at New England	L	47	29	61.7	346	1	2	73.5
11/17/22	at Green Bay	W	27	22	81.5	333	2	1	127.3
11/3/19	at Carolina	L	39	27	69.2	331	1	2	82.3
12/1/13	at N.Y. Jets	W	43	28	65.1	331	2	1	94.2
12/27/15	Indianapolis	L	38	26	68.4	329	0	1	84.2
11/21/21	Houston	L	52	35	67.3	323	1	4	58.4
9/27/20	at Minnesota	W	37	23	62.2	321	0	1	78.8
9/25/16	Cleveland	W	39	25	64.1	319	3	2	93.9
9/15/13	at Indianapolis	W	34	23	67.6	319	1	0	107.4
10/20/19	L.A. Chargers	W	29	23	79.3	312	2	1	120.1
12/15/13	New England	W	37	25	67.6	312	3	0	120.6
11/24/13	Carolina	L	42	28	66.7	310	1	1	86.4
11/8/15	at Buffalo	L	35	26	74.3	307	0	0	100.5
10/6/13	Baltimore	L	40	21	52.5	307	1	0	86.1
10/29/15	at New England	L	44	28	63.6	300	0	2	64.6

TEAM SINGLE-GAME PASSER RATING

On Dec. 20, 2020, **Ryan Tannehill** recorded a 145.8 passer rating against the Detroit Lions. It qualified as the seventh best single-game passer rating in franchise history (minimum 20 attempts) and was Tannehill's second-highest passer rating in a qualifying game (155.3 vs. Oakland on Sept. 23, 2018).

On Sept. 20, 2020, Tannehill posted a 145.7 passer rating against the Jacksonville Jaguars that at the time ranked seventh in team history.

Highest single-game passer ratings in franchise history (min. 20 attempts):

Play	/er	Орр	Date	Att	Cmp	Yds	TD	Int	Rtg
1.	Chris Chandler	at Cin	9/24/95	26	23	352	4	0	158.3
2.	Marcus Mariota	GB	11/13/16	26	19	295	4	0	149.8
3.	Marcus Mariota	Jax	10/27/16	22	18	270	2	0	148.1
4.	Marcus Mariota	at Hou	11/26/18	23	22	303	2	0	147.7
5.	Steve McNair	Hou	10/12/03	27	18	421	3	0	146.8
6.	Warren Moon	at Cle	11/18/90	32	24	322	5	0	146.1
7.	Ryan Tannehill	Det	12/20/20	27	21	273	3	0	145.8
8.	Ryan Tannehill	Jax	9/20/20	24	18	239	4	0	145.7
9.	Warren Moon	Buf	11/26/90	22	16	300	2	0	145.1
10.	Chris Chandler	Den	11/26/95	26	18	280	3	0	143.1



LEADING VETERAN QBS ON NEW TEAMS

In 2019, **Ryan Tannehill** set a new standard for veteran quarterbacks in their first year with a new team. Tannehill, who was acquired in a trade after seven years with the Miami Dolphins, had a passer rating of 117.5. No quarterback has ever finished with a passer rating that high in his first season with a new team after playing at least one year with another team.

Brett Favre held the distinction until 2019. In 2009, Favre's 107.2 passer rating with the Minnesota Vikings became the best figure in league annals by a veteran in his first campaign with a new club.

Highest passer rating in a veteran's first season with a new team (through 2019):

Play	yer	Season	New Team	Former Team	Rating
1.	Ryan Tannehill	2019	Tennessee	Miami	117.5
2.	Brett Favre	2009	Minnesota	N.Y. Jets	107.2
3.	Peyton Manning	2012	Denver	Indianapolis	105.8
4.	Vinny Testaverde	1998	N.Y. Jets	Baltimore	101.6
5.	Kirk Cousins	2018	Minnesota	Washington	99.7
6.	Tyrod Taylor	2015	Buffalo	Baltimore	99.4
7.	Sam Bradford	2016	Minnesota	Philadelphia	99.3
8.	Len Dawson	1962	Dallas Texans	Cleveland	98.3
	Case Keenum	2017	Minnesota	L.A. Rams	98.3
10.	Brian Griese	2004	Tampa Bay	Miami	97.5

SINGLE-SEASON NFL LEADERS

Ryan Tannehill established the fourth-highest single-season passer rating in NFL history in 2019. His 117.5 passer rating is surpassed in league annals by only **Aaron Rodgers'** 122.5 passer rating in 2011, **Peyton Manning's** 121.1 in 2004 and **Nick Foles'** 119.2 in 2013.

Meanwhile, his 9.6-yard passing average tied for eighth in NFL annals.

NFL all-time single-season passer rating leaders (through 2019):

Player		Team	Season	Rating
1.	Aaron Rodgers	Green Bay Packers	2011	122.5
2.	Peyton Manning	Indianapolis Colts	2004	121.1
3.	Nick Foles	Philadelphia Eagles	2013	119.2
4.	Ryan Tannehill	Tennessee Titans	2019	117.5
5.	Tom Brady	New England Patriots	2007	117.2
6.	Matt Ryan	Atlanta Falcons	2016	117.1
7.	Drew Brees	New Orleans Saints	2019	116.3
8.	Drew Brees	New Orleans Saints	2018	115.7
9.	Peyton Manning	Denver Broncos	2013	115.1
10.	Patrick Mahomes	Kansas City Chiefs	2018	113.8

NFL all-time single-season passing average leaders (through 2019):

		_	-	
Play	yer	Team	Season	Yds/Att
1.	Sid Luckman	Chicago Bears	1943	10.9
2.	Otto Graham	Cleveland Browns	1953	10.6
3.	Otto Graham	Cleveland Browns	1947	10.2
4.	Norm Van Brocklin	Los Angeles Rams	1954	10.1
5.	Ed Brown	Chicago Bears	1956	9.9
	Kurt Warner	St. Louis Rams	2000	9.9
7.	Otto Graham	Cleveland Browns	1949	9.8
8.	Chris Chandler	Atlanta Falcons	1998	9.6
	Ryan Fitzpatrick	Tampa Bay Buccaneers	2018	9.6
	Ryan Tannehill	Tennessee Titans	2019	9.6

2019 NFL PASSING LEADERS

Ryan Tannehill led the NFL in 2019 with a 117.5 passer rating and a 9.6-yard passing average. He also placed third in completion percentage (70.3) and second in touchdown percentage (7.7).

Tannehill became the organization's only quarterback other than **Steve McNair** in 2003 to lead the NFL in passer rating. New Orleans' **Drew Brees** finished in second place behind Tannehill with a 116.3 passer rating.

Highest passer rating in 2019 (qualifiers only):

Player		Team	Passer Rating
1.	Ryan Tannehill	Tennessee Titans	117.5
2.	Drew Brees	New Orleans Saints	116.3
3.	Lamar Jackson	Baltimore Ravens	113.3
4.	Kirk Cousins	Minnesota Vikings	107.4
5.	Russell Wilson	Seattle Seahawks	106.3
б.	Matthew Stafford	Detroit Lions	106.0
7.	Patrick Mahomes	Kansas City Chiefs	105.3
3.	Jimmy Garoppolo	San Francisco 49ers	102.0
9.	Derek Carr	Oakland Raiders	100.8
10.	Dak Prescott	Dallas Cowboys	99.7

Highest completion percentage in 2019 (qualifiers only):

Play	/er	Team	Comp. Pct.	
1.	Drew Brees	New Orleans Saints	74.3	
2.	Derek Carr	Oakland Raiders	70.4	
3.	Ryan Tannehill	Tennessee Titans	70.3	
4.	Kirk Cousins	Minnesota Vikings	69.1	
	Jimmy Garoppolo	San Francisco 49ers	69.1	
6.	Deshaun Watson	Houston Texans	67.3	
7.	Matt Ryan	Atlanta Falcons	66.2	
8.	Russell Wilson	Seattle Seahawks	66.1	
	Lamar Jackson	Baltimore Ravens	66.1	
10.	Philip Rivers	Los Angeles Chargers	66.0	

Highest passing average in 2019 (yards per attempt; qualifiers only):

Pla	yer	Team	Yards/Att.
1.	Ryan Tannehill	Tennessee Titans	9.6
2.	Matthew Stafford	Detroit Lions	8.6
3.	Jimmy Garoppolo	San Francisco 49ers	8.4
4.	Patrick Mahomes	Kansas City Chiefs	8.3
5.	Dak Prescott	Dallas Cowboys	8.2
	Jameis Winston	Tampa Bay Buccaneers	8.2
7.	Kirk Cousins	Minnesota Vikings	8.1
8.	Russell Wilson	Seattle Seahawks	8.0
9.	Derek Carr	Oakland Raiders	7.9
	Drew Brees	New Orleans Saints	7.9

Highest touchdown percentage in 2019 (qualifiers only):

Pla	yer	Team	TD Pct.	
1.	Lamar Jackson	Baltimore Ravens	9.0	
2.	Ryan Tannehill	Tennessee Titans	7.7	
3.	Drew Brees	New Orleans Saints	7.1	
4.	Matthew Stafford	Detroit Lions	6.5	
5.	Russell Wilson	Seattle Seahawks	6.0	
6.	Kirk Cousins	Minnesota Vikings	5.9	
7.	Jimmy Garoppolo	San Francisco 49ers	5.7	
8.	Patrick Mahomes	Kansas City Chiefs	5.4	
9.	Jameis Winston	Tampa Bay Buccaneers	5.3	
	Deshaun Watson	Houston Texans	5.3	

GAMES WITH A 130 PASSER RATING

During the 2019 campaign, **Ryan Tannehill** produced a streak of four consecutive games with a passer rating greater than 130. The run included a 133.9 passer rating against the Kansas City Chiefs (Nov. 10), a 155.8 against the Jacksonville Jaguars (Nov. 24), a 131.2 at the Indianapolis Colts (Dec. 1) and a 140.4 at the Oakland Raiders (Dec. 8).

In franchise history, no quarterback prior to Tannehill had ever produced four consecutive starts with a passer rating of 130 or better (minimum 10 attempts per game). **Marcus Mariota** (2016) was the most recent of six Titans/Oilers signal callers to do so for three games before Tannehill.

Most consecutive games in a single season with a 130 passer rating, franchise history (minimum 10 attempts each game):

Pla	yer	Dates	Games	
1.	Ryan Tannehill	Nov. 10–Dec. 8, 2019	4	
2.	Marcus Mariota	Nov. 13–Nov. 27, 2016	3	
	Ryan Fitzpatrick	Nov. 10–Nov. 24, 2013	3	
	Steve McNair	Dec. 2–Dec. 16, 2001	3	
	Warren Moon	Oct. 22–Nov. 5, 1989	3	
	Dan Pastorini	Nov. 11–Nov. 22, 1979	3	
	George Blanda	Dec. 3–Dec. 17, 1961	3	

Tannehill joined **Russell Wilson** (2015) and **John Hadl** (1973) as the only players in NFL history to register four consecutive games with a minimum of 10 pass attempts and a passer rating of at least 130.

Most consecutive games in a single season with a 130 passer rating, NFL history (through 2019; minimum 10 attempts each game):

Player		Team Dates		Games
1.	Ryan Tannehill	Tennessee	Nov. 10–Dec. 8, 2019	4
	Russell Wilson	Seattle	Nov. 22–Dec. 13, 2015	4
	John Hadl	L.A. Rams	Sept. 16–Oct. 7, 1973	4
4.	(several tied)			3

Tannehill registered a total of six single-game passer ratings of 130 or greater in only 10 starts during the 2019 regular season. He tied Wilson with the most such performances in 2019 and also tied for the most by any NFL starting quarterback in any season since 1960. Green Bay's **Aaron Rodgers** (2011) and Dallas' **Tony Romo** (2014) are the only other quarterbacks to accomplish the feat.

In franchise history, former Oilers quarterback **Chris Chandler** previously had the most season games with a 130-plus passer rating, with four in 1995.

Most starts by a quarterback with a passer rating of 130.0 or greater, 1960–2019:

Pla	yer	Season	Team	Games
1.	Ryan Tannehill	2019	Tennessee Titans	6
	Russell Wilson	2019	Seattle Seahawks	6
	Tony Romo	2014	Dallas Cowboys	6
	Aaron Rodgers	2011	Green Bay Packers	6
5.	(seven tied)		-	5

MOST TD PASSES IN A POSTSEASON

During the 2019 playoffs, **Ryan Tannehill** completed at least one touchdown pass in all three of the team's games and totaled five touchdown passes. Tannehill tied **Warren Moon's** 1991 franchise record for the most touchdown passes in a single postseason.

Most touchdown passes in a single postseason, franchise history:

Pla	yer	Season	TD Passes	
1.	Ryan Tannehill	2019	5	
	Warren Moon	1991	5	
3.	Marcus Mariota	2017	4	
	Warren Moon	1992	4	
	Dan Pastorini	1978	4	
6.	Steve McNair	2002	3	
	George Blanda	1960	3	

RYAN TANNEHILL'S GAME-WINNING DRIVES

In his NFL career, guarterback Ryan Tannehill has led 26 game-winning drives in the fourth guarter or overtime, including the regular season and postseason. That includes 13 total games with the Titans from 2019 to 2021.

Per the Elias Sports Bureau, a game-winning drive is defined as when a quarterback's team scores on an offensive possession to put the team ahead (whether tied or from behind) for good in the fourth quarter or overtime.

Ryan Tannehill's game-winning drives:

<u>Date/Opp.</u> Dolphins Ca	Largest 4th Qtr Deficit/Tie	Score, Sta of Drive		Tannehill's Drive Stats (Att-Cmp-Yds, TD, Rushing)	Drive Totals	Drive End	Game-Winning Scoring Play	Final Score
11/25/12 at S		21-21	1:32	4-3-51, 0 TD, 1 rush for 15 yds	7-65-1:32	0:00	D. Carpenter 43-vard FG	24-21
9/22/13 vs. A		20-23	4:46	12-9-69, 1 TD, 0 rushes	13-75-4:08	0:38	Tannehill 1-yard pass to D. Sims	27-23
12/8/13 at Pi		24-28	4:31	3-3-25, 1 TD, 0 rushes	4-80-1:38	2:53	Tannehill 12-yard pass to C. Clay	34-28
12/15/13 vs.		17-20	4:07	8-6-66, 1 TD, 0 rushes	9-60-2:52	1:15	Tannehill 14-yard pass to M. Thigpen	24-20
12/1/14 at N		13-13	5:42	5-4-43, 0 TD, 0 rushes	9-57-3:45	1:57	C. Sturgis 26-yard FG	16-13
11/15/15 at F		13-16	3:09 (3rd Q)	3-3-62, 1 TD, 0 rushes	7-87-3:14	14:55	Tannehill 4-yard pass to J. Landry	20-19
1/3/16 vs. NI	E 10-10	10-10	9:50	4-4-77, 1 TD, 0 rushes	6-82-2:52	6:58	Tannehill 2-yard pass to J. Cameron	20-10
9/25/16 vs. 0	Cle 24-24	24-24	9:39 (OT)	1-1-32, 0 TD, 0 rushes	3-44-1:13	8:26	J. Ajayi 11-yard run	30-24
10/23/16 vs.	Buf 14-17	14-17	7:45	1-1-18, 0 TD, 0 rushes	6-64-3:49	3:56	D. Williams 12-yard run	28-25
11/20/16 at L	_AR 0-10	7-10	2:11	5-5-53, 1 TD, 0 rushes	7-75-1:35	0:36	Tannehill 9-yard pass to D. Parker	14-10
9/23/18 vs. 0	Dak 14-17	14-17	8:06	0-0-0, 0 TD, 1 rush for 18 yds	2-70-0:48	7:18	A. Wilson end around 52-yard pass to J. Grant	28-20
12/2/18 vs. E	Buf 14-17	14-17	12:00	3-3-25, 1 TD, 0 rushes	6-75-3:18	8:42	Tannehill 13-yard pass to K. Stills	21-17
12/9/18 vs. N	NE 28-33	28-33	0:07	1-1-69, 1 TD, 0 rushes	1-69-0:07	0:00	K. Drake 69-yard pass play by R. Tannehill	34-33
Titans Care	er:							
10/20/19 vs.	LAC 10-10	10-10	5:20 (3rd Q)	8-6-76, 1 TD, 1 rush for 2 yds	14-85-7:09	13:11	Tannehill 5-yard pass to T. Sharpe	23-20
10/27/19 vs.	TB 20-23	20-23	13:49	11-9-85, 1 TD, 0 rushes	12-90-6:54	6:55	Tannehill 8-yard pass to A. Brown	27-23
11/10/19 vs.	KC 20-29	27-32	1:21	3-2-43, 1 TD, 1 rush for 18 yds	4-61-0:58	14:37	Tannehill 23-yard pass to A. Humphries	35-32
9/14/20 at D	en 13-14	13-14	3:05	7-5-40, 0 TD, 0 rushes	12-83-2:48	0:17	Gostkowski 25-yard FG	16-14
9/20/20 vs. J	Jax 30-30	30-30	3:29	4-2-10, 0 TD, 0 rushes	8-29-1:53	1:36	Gostkowski 49-yard FG	33-30
9/27/20 at M	lin 25-30	28-30	3:42	5-4-34, 0 TD, 0 rushes	9-44-1:58	1:44	Gostkowski 55-yard FG	31-30
10/18/20 vs.	Hou 29-36	36-36	10:00 (OT)	2-2-55, 0 TD, 0 rushes	6-82-3:30	6:30	Henry 5-yard run	42-36
11/22/20 at E	3al 13-21	24-24	7:58 (OT)	3-3-36, 0 TD, 0 rushes	6-73-2:37	5:21	Henry 29-yard run	30-24
1/3/21 at Ho	u 31-35	38-38	0:18	1-1-52, 0 TD, 0 rushes	3-56-0:18	0:00	Sloman 37-yard FG	41-38
9/19/21 at S	ea 16-30	30-30	7:19 (OT)	0-0-0, 0 TD, 0 rushes	5-21-2:34	4:45	Bullock 36-yard FG	33-30
10/18/21 vs.	Buf 24-31	27-31	8:01	5-5-58, 0 TD, 0 rushes	8-70-4:56	3:05	Henry 13-yard run	34-31
10/31/21 at I	Ind 21-24	31-31	5:48 (OT)	1-2-13, 0 TD, 0 rushes	4-5-1:45	4:03	Bullock 44-yard FG	34-31
12/23/21 vs.	SF 17-17	17-17	2:16	2-2-10, 0 TD, 2 rushes for 22 yds	8-49-2:16	0:04	Bullock 44-yard FG	20-17

GAME-WINNING DRIVES FROM 2019–2021

From the time Ryan Tannehill joined the Titans in 2019 through the end of the 2021 regular season, he directed 13 total game-winning drives. Only Raiders quarterback Derek Carr (14) has more in that time period.

In 2021, Tannehill was credited with four game-winning drives: at Seattle (Sept. 19), against Buffalo (Oct. 18), at Indianapolis (Oct. 31) and against San Francisco (Dec. 23).

Per the Elias Sports Bureau, a game-winning drive is defined as when a quarterback's team scores on an offensive possession to put the team ahead (whether tied or from behind) for good in the fourth quarter or overtime

Quarterbacks with the most game-winning drives from 2019 to 2021 (regular season):

Play	/er	GW Drives
1.	Derek Carr	14
2.	Ryan Tannehill	13
3.	Ben Roethlisberger	11
4.	Tom Brady	9
	Matthew Stafford	9
	Russell Wilson	9
7.	Josh Allen	8
	Kirk Cousins	8
	Justin Herbert	8
10.	(five tied)	7

BAUGH, MONTANA & TANNEHILL

During the 2019 season, Titans quarterback Ryan Tannehill accomplished a statistical feat only reached previously by a pair of Pro Football Hall of Fame quarterbacks.

Tannehill's season statistics included a 70.3 completion percentage and an average of 9.6 yards per passing attempt.

In the history of the NFL, only two previous qualifying passers have enjoyed a season in which they completed at least 70.0 percent of their passes and averaged at least 9.0 yards per attempt: Sammy Baugh and Joe Montana.

Montana led the San Francisco 49ers to a Super Bowl XXIV title and won the NFL MVP award following a 1989 season in which he completed 70.2 percent of his passes (271 of 386) and averaged 9.1 yards per attempt (3,521 yards).

Baugh directed the Washington Redskins to the NFL Championship game in 1945, while completing 70.3 percent of his passes (128 of 182) and averaging 9.2 yards per attempt (1,669 yards).

Players in NFL history (through 2019) with a completion rate of at least 70.0 percent and a passing average of at least 9.0 yards per attempt (qualifiers only):

Player	Team	Year	Comp %	Yards/Att
Ryan Tannehill	Tennessee	2019	70.3	9.6
Joe Montana	San Francisco	1989	70.2	9.1
Sammy Baugh	Washington	1945	70.3	9.2

TEAM NOTES

PLAYER NOTES

7 - QB MALIK WILLIS 6-1, 219, Rookie, Liberty

> Malik Willis was selected by the Titans in the third round (86th overall) of the 2022 NFL Draft.

> He was the third quarterback drafted in 2022 after the Titans traded up four spots in the third round to select him.

> Willis spent three total years at Liberty, including a 2019 redshirt campaign, after transferring from

Auburn. In four total seasons, he registered 38 games played with 23 starts, completing 388 of 618 passes for 5,186 yards and 48 touchdowns with 18 interceptions. He also rushed for 2,131 yards and 29 touchdowns on 366 career rushing attempts.

> During his two seasons as Liberty's starting signal caller, he directed the Flames to a 17-6 record in 23 starts, including two bowl victories. During those two seasons he led the FBS with 74 total passing (47) and rushing (27) touchdowns.

➢ In his final season at Liberty in 2021, Willis led the Flames to an 8-5 record and a bowl win. He completed 207 of 339 passes for 2,857 yards and 27 touchdowns to go along with 197 rushing attempts for 878 yards and 13 touchdowns.

> Willis was named the 2021 Bobby Bowden Trophy winner. The award is presented annually to "a college football player who epitomizes a student-athlete of faith and conducts himself as an exemplary model in the classroom, on the field, on the campus and in the community."

➢ As a junior in 2020, he started all 10 games in which he played in his first season as Liberty's quarterback after sitting out 2019 due to transfer rules. He won each of his first seven career starts and completed 170 of 265 passes for 2,260 yards, 20 touchdowns and six interceptions during the season. He added 141 rushing attempts for 944 yards and 14 touchdowns, leading all FBS quarterbacks in rushing yards and touchdowns.

He is a native of Atlanta, Ga.

2022 Game Notes:

> At Buffalo (9/19), made his NFL debut in the second half and completed one pass for six yards on four attempts. He added four rushing attempts for 16 yards. He became the first Titans rookie quarterback to appear in a game since Marcus Mariota at New England on Dec. 20, 2015.

> At Houston (10/30), registered his first NFL start, filling in for injured starter Ryan Tannehill. He completed six of 10 passes for 55 yards with one interception, and he added 12 rushing yards on five attempts. He became the sixth rookie quarterback in Titans/Oilers history and the first since Marcus Mariota in 2015 to win his first NFL start.

At Kansas City (11/6), became the 10th rookie in franchise history with at least two starts at quarterback and the first since Marcus Mariota in 2015. He completed five of 16 passes for 80 yards and also rushed for 40 yards on eight attempts. In the first quarter, he completed a 48-yard pass to Chig Okonkwo. During a touchdown drive in the second quarter, he rushed for a 17-yard gain.

At Los Angeles Chargers (12/18), saw action for one drive in the first and second quarters after Ryan Tannehill exited temporarily with an injury. He completed three of four passes for 20 yards and also contributed an eight-yard rushing attempt.





TITANS RUNNING BACKS

Name	Ht	Wt	Ехр	College
Cannon, Trenton (IR)	5-11	185	5	Virginia State
Chestnut, Julius	5-11	228	R	Sacred Heart
Haskins, Hassan	6-2	228	R	Michigan
Henry, Derrick	6-3	247	7	Alabama
Hilliard, Dontrell (IR)	5-11	202	5	Tulane
	Cannon, Trenton (IR) Chestnut, Julius Haskins, Hassan Henry, Derrick	Cannon, Trenton (IR)5-11Chestnut, Julius5-11Haskins, Hassan6-2Henry, Derrick6-3	Cannon, Trenton (IR)5-11185Chestnut, Julius5-11228Haskins, Hassan6-2228Henry, Derrick6-3247	Cannon, Trenton (IR) 5-11 185 5 Chestnut, Julius 5-11 228 R Haskins, Hassan 6-2 228 R Henry, Derrick 6-3 247 7

#22 • RB DERRICK HENRY

6-3, 247, 7th Year, Alabama <u>Click for complete bio</u>

Running back **Derrick Henry** is in his seventh NFL season in 2022. He was selected by the Titans with the 45th overall pick in the second round of the 2016 NFL Draft.



From his rookie season through 2021, Henry ranked second in the NFL with 6,797 rushing yards, trailing only Dallas Cowboys running back **Ezekiel Elliott** (7,386). Henry's 65 rushing touchdowns led the league over the same

period. In franchise history, Henry finished 2021 ranked fourth in career rushing yards behind **Eddie George** (10,009), **Earl Campbell** (8,574) and **Chris Johnson** (7,965), and his rushing touchdowns were second behind only Campbell (73).

In 2021, Henry's season was affected by a foot injury that caused him to be placed on injured reserve for the final nine games of the regular season. Prior to the injury, he was leading the NFL with 937 rushing yards and 10 rushing touchdowns, numbers that still ranked ninth and tied for sixth, respectively, at the conclusion of the regular season. He returned to start in the team's divisional playoff contest and rushed for 62 yards and one score.

Henry was honored in 2021 with his first career nomination for the NFL's Walter Payton Man of the Year Award.

In 2020, Henry was named the Associated Press NFL Offensive Player of the Year after an historic campaign in which he totaled 378 rushing attempts for 2,027 yards and 17 touchdowns. His rushing yardage total established a new franchise record and led the NFL. As the eighth player in NFL annals to hit the 2,000-yard mark, his 2,027 yards finished fifth on the all-time single-season rushing charts. He was recognized with his second consecutive Pro Bowl, named first-team Associated Press All-Pro, and won the FedEx Ground Player of the Year Award for the second consecutive year.

Henry was a first-time team captain in 2020. He started all 16 regular season games for the first time and became the first player since **LaDainian Tomlinson** (2006-07) to lead the NFL in rushing yards in consecutive years. He was the first player in more than 50 years to lead the league in rushing yards, attempts and rushing touchdowns in consecutive seasons and the fifth player ever to do so. The most recent prior to him was Cleveland's **Leroy Kelly** from 1967 to 1968.

Henry's 17 rushing touchdowns in 2020 set a career high and finished as the second-best total in franchise history behind Campbell's 19 rushing touchdowns in 1979.

In 2019, Henry was named to his first Pro Bowl and added secondteam Associated Press All-Pro honors after leading the NFL in rushing. In 15 games, he totaled 1,540 yards on 303 carries (5.1 avg.), joining **Billy Cannon** (AFL, 1961), Campbell (1978-80) and Johnson (2009) as the only running backs in franchise history to lead their respective leagues in rushing. At the time, Henry's single-season total ranked fourth in franchise annals behind Johnson's 2009 total (2,006) and Campbell's 1979 (1,697) and 1980 (1,934) performances.

With 16 rushing touchdowns in 2019, Henry tied for the NFL lead (**Aaron Jones**). Adding his two receiving touchdowns, his 18 total touchdowns were third in the NFL and tied for second in franchise annals (19 by Campbell in 1979; 18 by **Bill Groman** in 1961).

Henry's performance late in the 2019 season was instrumental in the

STATISTICS



team's run to the AFC championship game. Over the final six games of the regular season plus three playoff appearances, Henry registered seven 100-yard games. During a three-game stretch (Dec. 29 at Houston, Jan. 4 at New England and Jan. 11 at Baltimore), he became the first player in NFL history to rush for at least 180 yards in three consecutive regular season and/or postseason games.

Henry authored his first career 1,000-yard season in 2018 and the 28th 1,000-yard rushing season in franchise history, totaling 1,059 yards and 12 touchdowns on 215 carries—all then-career highs.

His 2018 rushing yardage ranked second in the AFC to **Joe Mixon's** 1,168 yards, and he finished seventh in the NFL. Henry's 12 rushing touchdowns tied **James Connor** for third place in the NFL behind **Todd Gurley** (17) and **Alvin Kamara** (14).

Henry was named AFC Offensive Player of the Month for December 2018. His 625 rushing yards in the month were the most by any NFL player in any month during the season.

Against the Jacksonville Jaguars on Dec. 6, 2018, Henry recorded one of the greatest single games in franchise history in front of a national television audience. He broke Johnson's single-game franchise record (228) with 238 rushing yards, including a 99-yard touchdown run—one of his four touchdowns in the contest. He joined **Tony Dorsett** as the only two players in NFL history to rush for a 99-yard score.

In 2017, Henry shared time in the Titans backfield with **DeMarco Murray**. Henry led the team with 744 rushing yards on 176 carries, and he added 11 receptions for 136 yards and a touchdown. His five rushing touchdowns tied for second on the club.

As a rookie in 2016, Henry played in 15 games with one start, splitting reps in the backfield with Murray. He carried the ball 110 times for 490 yards and five touchdowns and added 137 yards on 13 receptions. Henry became the third rookie for the franchise in the "Titans era" to score at least five touchdowns in a season, joining **Vince Young** (seven rushing touchdowns in 2006) and Johnson (nine rushing and one receiving in 2008).

The Heisman Trophy winner played three seasons (2013–2015) at the University of Alabama, where he set numerous school and SEC records while helping his team win a National Championship in 2015. He played in 39 games and totaled 602 carries for 3,591 yards and 42 rushing touchdowns and added 285 yards on 17 career receptions with three receiving scores. During Alabama's victory over Clemson in the 2016 College Football Playoff National Championship, he broke **Shaun Alexander's** record for most career rushing yards in Alabama history.

In his final collegiate season, Henry rushed for an Alabama and Southeastern Conference record 2,219 yards, which led the nation and ranked fifth in FBS history. He recorded 100-yard rushing games 10 times and had four 200-yard games during the season. His 28 rushing touchdowns were a national best and an SEC record, snapping **Tim Tebow** and **Tre Mason's** old mark of 23. In addition to the Heisman, he also won the Doak Walker Award, Walter Camp Award and Maxwell Award, among a multitude of other honors.

Henry is a native of Yulee, Fla.

2022 Game Notes:

> Against New York Giants (9/11), led the team with 21 carries for 82 yards, including an 18-yard run in the second quarter.

> At Buffalo (9/19), rushed for 25 yards and a touchdown on 13 attempts. He scored his first touchdown of the season on a two-yard carry in the first quarter, which converted a fourth-and-one.

> Against Las Vegas (9/25), led the team with 85 yards and one

touchdown on 20 rushing attempts and added a team-high five receptions for 58 yards, giving him a team-best 143 scrimmage yards. His reception total was the second best of his career, and his receiving yardage total ranked third in his career. It was his 18th career game with at least 140 scrimmage yards. His reception total included a 23-yard gain on a screen pass. In the second quarter, he scored his 70th career touchdown (67th rushing touchdown) on a one-yard run, becoming the third Titans/Oilers player to reach the end zone 70 times with the franchise along with Eddie George (74) and Earl Campbell (73).

> At Indianapolis (10/2), led the team with 114 rushing yards and a touchdown on 22 attempts for an average of 5.2 yards per carry. He added three receptions for 33 yards to give him 147 total scrimmage yards. It was his 29th career 100-yard rushing game (first of 2022), including regular season and playoffs. He recorded his second consecutive game and his 19th career game with at least 140 scrimmage yards. In the first quarter, he gained 22 yards on a screen pass on the 100th reception of his career, and two plays later, he reached the end zone on a 19-yard run. It was his third rushing touchdown of the season and his 68th career rushing touchdown. On a 12-yard run in the first quarter, he became the fourth player in franchise history to reach 7,000 career rushing yards, joining Eddie George (10,009), Earl Campbell (8,574) and Chris Johnson (7,965). He became the franchise's second player (Earl Campbell), the 16th NFL player, and the first player since Adrian Peterson in 2013 to reach 70 total touchdowns and 7,000 rushing yards within his first seven NFL seasons. Henry rushed for 99 yards in the first half, which was the sixth-highest total of his career in the first half of a game.

> At Washington (10/9), led the team with 102 yards and a pair of touchdowns on 28 rushing attempts and added 30 yards on two catches to give him 132 scrimmage yards. He became the fourth player in franchise history to reach 30 total 100-yard rushing games in the regular season and playoffs, joining Earl Campbell (40), Eddie George (38) and Chris Johnson (35). In the first half, he totaled 83 yards and a touchdown on 18 carries. In the first quarter, he took a screen pass 24 yards to set up a touchdown on the next play. He scored on a one-yard run in the second quarter, giving him at least one rushing touchdown in four consecutive games, and he added a second one-yard touchdown in the third quarter to join Earl Campbell as the franchise's only players to reach 70 career rushing touchdowns. His second touchdown was the 73rd overall touchdown of his career, putting him in a tie with Earl Campbell (73) for second place on the franchise's all-time touchdowns list behind Eddie George (74).

> Against Indianapolis (10/23), rushed for 128 yards on 30 carries and added three receptions for 10 yards. He logged his third consecutive 100yard rushing game and his 31st career 100-yard rushing game, including regular season (28) and playoffs (three). In the second quarter, he recorded a 23-yard run. Late in the fourth quarter, he helped seal the victory with a pair of first downs—first on an 11-yard carry and then a 21-yarder. His 67 rushing yards in the fourth quarter made up the eighth-highest total of his career. He increased his career total to 8,310 scrimmage yards to move past Ernest Givins (8,280) for fourth place on the franchise's all-time career scrimmage yards list. It was his ninth career game with 30 or more rushing attempts, including seven such performances in the regular season and two in the playoffs.

> At Houston (10/30), named AFC Offensive Player of the Week after rushing for 219 yards and two touchdowns on 32 carries for an average of 6.8 yards per attempt. In the third quarter, on fourth-and-goal, he reached the end zone on a one-yard run to score his 75th career touchdown (72 rushing and three receiving), breaking Eddie George's franchise touchdown mark (74). In the second quarter, he scored on a 29-yard run to tie George's record and move ahead of Earl Campbell (73). Henry recorded the sixth 200-yard rushing performance of his career to tie O.J. Simpson and Adrian Peterson for the most in NFL history, and it was his fourth consecutive 200yard rushing game against the Texans. His sixth career game with at least 200 rushing yards and at least two rushing touchdowns leads the NFL since 1950, ahead of LaDainian Tomlinson (three), Barry Sanders (three) and Jim Brown (three). His 12th career game with 150 or more rushing yards tied Tomlinson for the third-most in NFL history behind only Barry Sanders (25) and Jim Brown (13), and his 11th career game with 150-plus rushing yards and two or more rushing touchdowns moved him past Sanders (10) for the third-highest total in NFL history behind only Brown (13) and Tomlinson (12). Henry's 219 rushing yards gave him the fourth-highest single-game rushing yardage total in franchise history and the third-best total of his career. His fourth consecutive 100-yard rushing game tied the second-best streak of his career (five games in 2021 and four games in 2019). He accounted for 238 scrimmage yards (219 rushing and nine receiving) for the fifth-best total of his career and the 14th-highest total in franchise history. It was his fifth consecutive game with at least 130 scrimmage yards, tying his career-

Page 47

Page 48

best streak (2021). It was his 100th combined game in the regular season (93) and playoffs (seven). In the first quarter, he rushed for a seasonlong 41-yard gain. He registered his fourth consecutive game against the Texans with at least two touchdowns, tying for the most consecutive multitouchdown performances by any player against a single opponent in NFL history. In addition to becoming the first Titans/Oilers player to score 75 touchdowns, Henry cracked the NFL's top 10 for the fewest career games needed to reach 75 touchdowns since the 1970 NFL-AFL merger. Henry did so in his 93rd career game, surpassing wide receiver Randy Moss (94 games needed) for 10th place on the list.

> Named AFC Offensive Player of the Month for October after rushing for 563 yards (140.8 per game) with five touchdowns in four games during the month. He added nine receptions for 82 yards. It was the third Offensive Player of the Month award for Henry (December 2018 and October 2020), the most in franchise history. He became the first running back since Todd Gurley to win the award three times.

At Kansas City (11/6), rushed for 115 yards and two touchdowns on 17 attempts for an average of 6.8 yards per carry. He scored his 73rd career rushing touchdown on a four-yard carry in the second quarter and his 74th career rushing touchdown on a one-yard run in the second quarter. In doing so, he passed Earl Campbell (73) for the most rushing touchdowns in franchise history. Henry produced his 17th career game in the regular season with at least 100 rushing yards and two rushing touchdowns, tying Adrian Peterson, Barry Sanders and Eric Dickerson for the fifth-most such performances during the Super Bowl era (1966-present)-only LaDainian Tomlinson (25), Emmitt Smith (21), Shaun Alexander (19) and Walter Payton (18) accomplished the feat more times than Henry in that span. It was Henry's 20th career game with two or more rushing touchdowns. Henry reached the 1,000-yard scrimmage mark (1,010) for the fifth consecutive season, joining Eddie George (eight consecutive seasons) and Chris Johnson (six) as the organization's only players to do so. He hit the 100-yard rushing mark on the final play of the third quarter to tally his fifth consecutive 100-yard rushing game, which tied for the best streak of his career (five games in 2021). His totals at Kansas City included 24-yard and 56-yard runs during separate touchdown drives in the second quarter. The latter gave him 12 career rushing attempts of 50 yards or more.

> Against Denver (11/13), led the team with 53 rushing yards on 19 carries and added two receptions for 14 yards. He reached 1,000 career receiving yards, joining Eddie George and Chris Johnson as the franchise's only players with 7,000 rushing yards and 1,000 receiving yards with the organization.

> At Green Bay (11/17), led the team with 87 rushing yards and a touchdown on 28 carries. He also had two receptions for 45 yards to give him 132 scrimmage yards. Additionally, he completed two passes for four yards, including a three-yard touchdown pass. He became the first player since Walter Payton on Sept. 18, 1983 to have at least 20 rushing attempts, two completed passes, one rushing touchdown and one passing touchdown in the same game. He scored on a four-yard run in the second quarter to join LaDainian Tomlinson (nine), Adrian Peterson (seven), Shaun Alexander (five) and Michael Turner (five) as the only players in NFL history to rush for at least 10 touchdowns in five consecutive seasons. He turned a screen pass into a 42-yard gain in the third quarter, and two plays later, he completed a three-yard touchdown pass to tight end Austin Hooper. It was the second touchdown pass of his career (first of 2022) in addition to one postseason touchdown pass. He joined Christian McCaffrey as the NFL's only active running backs with at least two career touchdown passes, and Henry joined Woody Campbell as only running backs in franchise history



with multiple touchdown passes. Henry also completed a one-yard pass to Treylon Burks in the second quarter. He went over the 1,000-yard rushing mark for the season to join Eddie George (seven seasons), Chris Johnson (six) and Earl Campbell (five) as the franchise's only players with at least four 1,000-yard rushing seasons.

> Against Cincinnati (11/27), had a team-high 38 rushing yards on 17 attempts and established a new career high with 79 receiving yards on three catches. He was credited with 69 yards on a screen pass in the second quarter, and the play resulted in a touchdown. After losing control of the football at the six-yard line, teammate Treylon Burks recovered the fumble in the end zone for the score. The reception was the second-longest of Henry's career. He established career highs for receptions and receiving yards in a season, surpassing his previous highs of 19 catches in 2020 and 206 receiving yards in 2019.

> At Philadelphia (12/4), rushed for 30 yards on 11 carries and added two receptions for eight yards. He joined Eddie George (12,153), Chris Johnson (9,968) and Earl Campbell (9,292) as the franchise's only players to reach 9,000 scrimmage yards with the franchise.

Against Jacksonville (12/11), rushed for 121 yards and one touchdown on 17 attempts (7.1 avg.) and added 34 yards on three receptions. He passed Chris Johnson (7,965) for third place on the franchise's all-time career rushing list. In the first quarter, he found the end zone on a threeyard run and rushed for a 50-yard gain to help set up another touchdown. It gave him 13 career rushing attempts of 50 yards or more. His 96 rushing yards in the first quarter set a career high for rushing yards in the opening quarter (63 at Houston, Oct. 30, 2022). On a 21-yard run in the second quarter, he went over the 100-yard mark. His 119 rushing yards in the first half gave him seven career games to hit the 100-yard rushing mark within the first two quarters. His 155 scrimmage yards increased his season total to 1,519 scrimmage yards, as he joined Eddie George (four seasons) and Earl Campbell (four) as the franchise's only players to reach 1,500 scrimmage yards in three different seasons, having already done so in 2019 and 2020.

> At Los Angeles Chargers (12/18), played in his 100th career regularseason game and rushed for 104 yards and one touchdown on 21 attempts (5.0 avg.). He also tied for the team lead with four receptions and led the squad with 59 receiving yards. It was his third career game in which he totaled at least 100 rushing yards and 50 receiving yards, and it was his 18th career game with at least 150 scrimmage yards (163). He became the seventh player in NFL history to record 8,000 rushing yards (8,100) and 75 rushing touchdowns (77) within his first 100 NFL games, joining Eric Dickerson, Jim Brown, Emmitt Smith, Shaun Alexander, LaDainian Tomlinson and Adrian Peterson. He reached 1,200 rushing yards and 12 rushing touchdowns in the same season for the third time in his career, becoming the 14th player in NFL history to record three such seasons and the first to do so since Marshawn Lynch (2011, 2013, 2014). He tallied his 35th total 100-yard rushing game, including 32 games in the regular season and three games in the playoffs. Finished the game with 9,325 scrimmage yards, surpassing Earl Campbell (9,292) for the third-most scrimmage yards in franchise history behind Eddie George (12, 153) and Chris Johnson (9,968). He took a pass 37 yards in the second quarter, and four plays later, he rushed for a four-yard touchdown. He accounted for all 63 of the offense's yards on the drive.

Henry's Career	Regular Season	Statistics:
----------------	----------------	-------------

Year	GP	GS	Att	Yds	Avg	Lg	TD	Rec	Yds	Avg	Lg	TD
2016	15	2	110	490	4.5	22	5	13	137	10.5	29	0
2017	16	2	176	744	4.2	75t	5	11	136	12.4	66t	1
2018	16	12	215	1,059	4.9	99t	12	15	99	6.6	21	0
2019	15	15	303	1,540	5.1	74t	16	18	206	11.4	75t	2
2020	16	16	378	2,027	5.4	94t	17	19	114	6.0	53	0
2021	8	8	219	937	4.3	76t	10	18	154	8.6	16	0
2022	14	14	296	1,303	4.4	56	12	30	379	12.6	69	0
Totals	100	69	1,697	8,100	4.8	99t	77	124	1,225	9.9	75t	3

Henry's Career Postseason Statistics:

Year	GP	GS	Att	Yds	Avg	Lg	TD	Rec	Yds	Avg	Lg	TD
2017	2	2	35	184	5.3	35t	1	5	56	11.2	29	0
2019	3	3	83	446	5.4	66	2	5	21	4.2	22	0
2020	1	1	18	40	2.2	8	0	3	11	3.7	7	0
2021	1	1	20	62	3.1	9	1	0	0	-	-	0
Totals	7	7	156	732	4.7	66	4	13	88	6.8	29	0

ROSTERS

Player

1.

2.

3. 4.

5.

6

7.

8.

9.

10.

Campbell (8,574) on the list.

Eddie Georae

Earl Campbell

Derrick Henry

Chris Johnson

Lorenzo White

Hoyle Granger

Mike Rozier

Charles Tolar

Ronnie Coleman

Steve McNair (QB)

Franchise all-time rushing leaders:



TEAM NOTES

On Nov. 6, 2022, Henry moved into first place in franchise history for career rushing touchdowns. With his 74th rushing touchdown, he passed Campbell (73 career rushing touchdowns) for the franchise lead.

FRANCHISE ALL-TIME LEADERS On Dec. 11, 2022, Titans running back Derrick Henry passed Chris

Johnson (7,965 career rushing yards) for third place on the franchise's all-time rushing list. Henry trails only Eddie George (10,009) and Earl

Seasons

1996-2003

1978-1984

2016-2022

2008-2013

1988-1994

1995-2005

1985-1990

1960-1966

1974-1981

1966-1970,1972

Rushing Yards

10.009

8,574

8,100

7,965

4,079

3,514

3,439

3,426

3.277

2,769

Most career rushing touchdowns in franchise history:

Player		Seasons	Rushing TDs
1.	Derrick Henry	2016-2022	77
2.	Earl Campbell	1978–1984	73
3.	Eddie George	1996-2003	64
4.	Chris Johnson	2008-2013	50
5.	Steve McNair	1995–2005	36
6.	Lorenzo White	1988–1994	29
7.	Mike Rozier	1985–1990	27
8.	LenDale White	2006-2009	24
9.	(three tied)		21

On Oct. 30, 2022, Henry scored two touchdowns at Houston to establish the franchise's all-time career touchdown record. His 75th career touchdown broke George's mark of 74 (64 rushing, 10 receiving), followed Campbell (73 rushing) with 73.

Most total touchdowns in franchise history:

Play	/er	Seasons	Rush TDs	Rec TDs	Ret TDs	Total TDs
1.	Derrick Henry	2016-2022	77	3	0	80
2.	Eddie George	1996–2003	64	10	0	74
3.	Earl Campbell	1978–1984	73	0	0	73
4.	Chris Johnson	2008–2013	50	8	0	58
5.	Charlie Hennigan	1960–1966	0	51	0	51
6.	Ken Burrough	1971–1981	1	47	0	48
	Ernest Givins	1986–1994	1	46	1	48
8.	Drew Hill	1985–1991	0	47	0	47
	Haywood Jeffires	1987–1995	0	47	0	47
10.	Derrick Mason	1997–2004	0	37	3	40

On Dec. 18, 2022, Henry surpassed Campbell (9,292 scrimmage yards) for third place on the franchise's all-time scrimmage yards list. Only George (12,153) and Johnson (9,968) have more than Henry.

Most scrimmage yards in franchise history:

Play	ver	Seasons	Rushing Yards	Receiving Yards	Scrimmage Yards
1.	Eddie George	1996–2003	10,009	2,144	12,153
2.	Chris Johnson	2008–2013	7,965	2,003	9,968
3.	Derrick Henry	2016-2022	8,100	1,225	9,325
4.	Earl Campbell	1978–1984	8,574	718	9,292
5.	Ernest Givins	1986–1994	345	7,935	8,280
6.	Drew Hill	1985–1991	1	7,477	7,478
7.	Ken Burrough	1971–1981	59	6,906	6,965
8.	Charlie Hennigan	1960–1966	0	6,823	6,823
9.	Haywood Jeffires	1987–1995	0	6,119	6,119
10.	Derrick Mason	1997–2004	2	6,114	6,116

Henry's Regular Season Single-Game Highs: Rushing Attempts - 35 at Seattle (9/19/21) Rushing Yards - 250 at Houston (1/3/21) Long Rush - 99t vs. Jacksonville (12/6/18) Rushing Touchdowns - 4 vs. Jacksonville (12/6/18) Receptions - 6 at Seattle (9/19/21) Receiving Yards - 79 vs. Cincinnati (11/27/22) Long Reception - 75t at Cleveland (9/8/19) Receiving Touchdowns - 1 (Three times, last at Carolina, 11/3/19)

Henry's Playoff Single-Game Highs:

Rushing Attempts - 34 at New England (1/4/20) Rushing Yards - 195 at Baltimore (1/11/20) Long Rush - 66 at Baltimore (1/11/20) Rushing Touchdowns - 1 (Four times, last vs. Cincinnati, 1/22/22) Receptions - 3 (Twice, last vs. Baltimore, 1/10/21) Receiving Yards - 35 at Kansas City (1/6/18) Long Reception - 29 at Kansas City (1/6/18) Receiving Touchdowns - (none)

LEADERS SINCE HENRY'S ROOKIE YEAR

Since he entered the NFL as a second-round draft pick in 2016, Derrick Henry ranks second in the NFL in rushing yards. He trails only Dallas Cowboys running back Ezekiel Elliott in that time period, despite not being the Titans' regular starter until 2018.

NFL rushing yards leaders since 2016:

Pla	yer	Rushing Yards	
1.	Ezekiel Elliott	8,160	
2.	Derrick Henry	8,100	
3.	Nick Chubb	6,068	
4.	Dalvin Cook	5,865	
5.	Melvin Gordon	5,821	
6.	Joe Mixon	5,286	
7.	Aaron Jones	5,010	
8.	Todd Gurley	4,976	
9.	Mark Ingram	4,916	
10.	Alvin Kamara	4,879	

Henry leads the NFL in rushing touchdowns since entering the league. From 2016 to 2021, his 65 rushing touchdowns were eight more than the next-closest rusher on the list, Todd Gurley (57).

NFL rushing touchdown leaders since 2016:

Pla	yer	Rushing TDs	
1.	Derrick Henry	77	
2.	Ezekiel Elliott	66	
3.	Todd Gurley	57	
4.	Melvin Gordon	55	
5.	Alvin Kamara	48	
	Nick Chubb	48	
7.	Dalvin Cook	47	
8.	Latavius Murray	46	
9.	Aaron Jones	43	
	James Conner	43	



PLAYER NOTES

HENRY'S FIRST 100 GAMES

On Dec. 18, 2022, **Derrick Henry** participated in his 100th career regular season contest when the Titans visited the Los Angeles Chargers. In that game, Henry became the seventh player in NFL history to record 8,000 rushing yards and 75 rushing touchdowns within his first 100 NFL games. He joined **Eric Dickerson**, **Jim Brown**, **Emmitt Smith**, **Shaun Alexander**, **LaDainian Tomlinson** and **Adrian Peterson** as the league's only players to accomplish the feat.

Henry, who played in 31 games during his first two NFL seasons but started only four of them, had the fewest number of carries (1,697) of any of the seven players on the list in their first 100 contests.

Players in NFL history with 8,000 rushing yards and 75 rushing touchdowns in their first 100 career games:

Player	Attempts	Yards	Rush TDs
Jim Brown	1,993	10,403	88
Eric Dickerson	2,346	10,818	80
Emmitt Smith	2,148	9,488	103
Shaun Alexander	1,799	8,041	91
LaDainian Tomlinson	2,148	9,505	102
Adrian Peterson	1,980	9,846	86
Derrick Henry	1,697	8,100	77

65+ YARD SCRIMMAGE TOUCHDOWNS

Since the beginning of the 2017 campaign, **Derrick Henry** has scored nine total touchdowns—seven rushing and two receiving—that went for 65 yards or more. He leads the NFL in that time period.

Most scrimmage touchdowns of 65-plus yards, 2017-22:

Play		65+ Yard Scrimmage Touchdowns	
1.	Derrick Henry	9	
2.	Tyreek Hill	7	
3.	Robbie Anderson	5	
4.	Saquon Barkley	4	
	A.J. Brown	4	
	Ja'Marr Chase	4	
	Kenyan Drake	4	
	Cooper Kupp	4	
	JuJu Smith-Schuster	4	
	Marquez Valdes-Scantl	ing 4	
	Jonathan Taylor	4	

Derrick Henry's career scrimmage touchdowns of 65-plus yards:

Date	Opponent	Rush/Rec	Yards	
Dec. 6, 2018	Jacksonville	Rushing	99	
Oct. 18, 2020	Houston	Rushing	94	
Oct. 18, 2021	Buffalo	Rushing	76	
Sept. 9, 2019	at Cleveland	Receiving	75	
Dec. 3, 2017	Houston	Rushing	75	
Nov. 24, 2019	Jacksonville	Rushing	74	
Oct. 16, 2017	Indianapolis	Rushing	72	
Nov. 10, 2019	Kansas City	Rushing	68	
Dec. 31, 2017	Jacksonville	Receiving	66	

HENRY'S CAREER 100-YARD RUSHING GAMES

Date	Орр	<u>W/L</u>	No.	Yds.	Avg.	Lg	TD
1/3/21	at Houston	W	34	250	7.4	52t	2
12/6/18	Jacksonville	W	17	238	14.0	99t	4
10/30/22	at Houston	W	32	219	6.8	41	2
12/13/20	at Jacksonville	W	26	215	8.3	47	2
10/18/20	Houston	W	22	212	9.6	94t	2
12/29/19	at Houston	W	32	211	6.6	53t	3
1/11/20	at Baltimore*	W	30	195	6.5	66	0
11/10/19	Kansas City	W	23	188	8.2	68t	2
9/19/21	at Seattle	W	35	182	5.2	60t	3
1/4/20	at New England	* W	34	182	5.4	29	1
11/29/20	at Indianapolis	W	27	178	6.6	31	3
12/16/18	at N.Y. Giants	W	33	170	5.2	22	2
11/24/19	Jacksonville	W	19	159	8.4	74t	2
10/3/21	at N.Y. Jets	L	33	157	4.8	22	1
1/6/18	at Kansas City*	W	23	156	6.8	35t	1
12/1/19	at Indianapolis	W	26	149	5.7	34	1
12/20/20	Detroit	W	24	147	6.1	33	1
10/18/21	Buffalo	W	20	143	7.2	76t	3
11/22/20	at Baltimore	w	28	133	4.8	29t	1
10/16/17	Indianapolis	w	19	131	6.9	72t	1
10/10/21	at Jacksonville	w	29	130	4.5	15	3
10/23/22	Indianapolis	W	30	128	4.3	23	0
12/11/22	Jacksonville	L	17	121	7.1	50	1
9/27/20	at Minnesota	W	26	119	4.6	16	2
9/14/20	at Denver	w	31	116	3.7	13	0
11/6/22	at Kansas City	V L	17	115	6.8	56	2
10/2/22	at Indianapoli		22	114	5.2	19t	1
9/26/21	Indianapolis	W	28	113	4.0	19	0
11/1/20	at Cincinnati	L	18	112	6.2	21	1
12/3/17	Houston	w	11	109	9.9	75t	1
12/18/22	at L.A. Charge		21	104	5.0	13	1
11/12/20	Indianapolis	L	19	103	5.4	20	0
12/8/19	at Oakland	w	18	103	5.7	24	2
10/9/22	at Washington		28	102	3.6	15	2
9/29/19	at Atlanta	W	20	102	3.7	16	0
5125115	arAtlanta		21	100	- 5.7	- 10	





RUSHING TDS OF 50+ YARDS

Since he entered the NFL as a second-round draft pick in 2016, **Derrick Henry** has had a league-high 11 touchdown runs of at least 50 yards.

Chris Johnson (11) and **DeMarco Murray** (two) are the only other Tennessee players in the "Titans era" (1999–present) with more than one total rushing touchdown of at least 50 yards.

Most rushing touchdowns of 50 yards or more from 2016-2022:

Pla	yer	Rushing TDs	
1.	Derrick Henry	11	
2.	Saquon Barkley	6	
3.	Nick Chubb	5	
4.	Kenyan Drake	4	
	Jonathan Taylor	4	
	Dalvin Cook	4	
7.	Isaiah Crowell	3	
	Justin Fields	3	
	Aaron Jones	3	
	Christian McCaffrey	3	
	Tony Pollard	3	
	Miles Sanders	3	

RUSHING YARDS SINCE WEEK 14 OF 2018

Since Dec. 6, 2018, when **Derrick Henry** set a then-franchise record with 238 rushing yards in a game against Jacksonville, he has been the NFL's rushing leader. He has over 1,000 more yards than any other player since that time.

NFL rushing yards leaders since Week 14 of 2018:

Play	/er	Rushing Yards	
1.	Derrick Henry	6,392	
2.	Nick Chubb	5,374	
3.	Dalvin Cook	5,199	
4.	Josh Jacobs	4,582	
5.	Ezekiel Elliott	4,397	
6.	Lamar Jackson	4,033	
7.	Aaron Jones	3,920	
8.	Joe Mixon	3,905	
9.	Jonathan Taylor	3,841	
10.	Miles Sanders	3,549	

RUSHING IN THE FOURTH QUARTER

Since 2017, running back **Derrick Henry** has accumulated more rushing yards in the fourth quarter than any other NFL running back, including a league-high 523 fourth-quarter rushing yards in 2020.

Most fourth-quarter rushing yards from 2017–2022:

Play	/er	Att	Yards	Avg	TD	
1.	Derrick Henry	407	2,057	5.05	16	_
2.	Nick Chubb	286	1,749	6.12	17	
3.	Kareem Hunt	300	1,360	4.53	13	
4.	Ezekiel Elliott	324	1,359	4.19	14	
5.	Dalvin Cook	270	1,217	4.51	11	
6.	Melvin Gordon	262	1,183	4.52	9	
7.	Kenyan Drake	240	1,151	4.80	11	
8.	Joe Mixon	288	1,136	3.94	12	
9.	Alvin Kamara	276	1,126	4.08	12	
10.	Leonard Fournette	229	1,049	4.58	7	

ACTIVE RUSHING AVERAGE LEADERS BY RBS

Among active NFL running backs, **Derrick Henry** ranks among the career leaders in rushing average (min. 750 career rushing attempts).

Best career rushing average among all active NFL running backs (minimum 750 career attempts):

Play	er	Rushing Average
1.	Nick Chubb	5.23
2.	Aaron Jones	5.08
	Jonathan Taylor	5.08
4.	Derrick Henry	4.77
5.	Dalvin Cook	4.70
6.	Christian McCaffrey	4.60
7.	Kareem Hunt	4.54
	Austin Ekeler	4.54
9.	Alvin Kamara	4.53
10.	Josh Jacobs	4.48

2021 NFL RUSHING LEADERS

Despite having not played from Week 9 to Week 18 due to injury, Titans running back **Derrick Henry** ranked ninth in the NFL in rushing in 2021 after taking the league's rushing crown for the 2019 and 2020 seasons.

Henry also tied for sixth place in the NFL in 2021 with 10 rushing touchdowns.

NFL rushing leaders in 2021:

				Rushing
Player Team		Team	Games	Yards
1.	Jonathan Taylor	Indianapolis Colts	17	1,811
2.	Nick Chubb	Cleveland Browns	14	1,259
3.	Joe Mixon	Cincinnati Bengals	16	1,205
4.	Najee Harris	Pittsburgh Steelers	17	1,200
5.	Dalvin Cook	Minnesota Vikings	13	1,159
6.	Antonio Gibson	Washington Football Team	16	1,037
7.	Ezekiel Elliott	Dallas Cowboys	17	1,002
8.	Elijah Mitchell	San Francisco 49ers	11	963
9.	Derrick Henry	Tennessee Titans	8	937
10.	Damien Harris	New England Patriots	15	929

SINGLE-GAME FRANCHISE RUSHING

On Jan. 3, 2021, **Derrick Henry** rushed for 250 yards to break his own franchise single-game record. He now owns six of the top nine single-game rushing totals in team annals.

Most rushing yards in a game, franchise history:

				Rushing
Play	yer	Date	Opponent	Yards
1.	Derrick Henry	1/3/21	at Houston	250
2.	Derrick Henry	12/6/18	Jacksonville	238
3.	Chris Johnson	11/1/09	Jacksonville	228
4.	Derrick Henry	10/30/22	at Houston	219
5.	Eddie George	8/31/97	Oakland	216
	Billy Cannon	12/10/61	at New York	216
7.	Derrick Henry	12/13/20	at Jacksonville	215
8.	Derrick Henry	10/18/20	Houston	212
9.	Derrick Henry	12/29/19	at Houston	211
10.	Earl Campbell	11/16/80	at Chicago	203
	Earl Campbell	10/19/80	Tampa Bay	203
			and the second s	



SINGLE-SEASON FRANCHISE RUSHING

Derrick Henry recorded the top rushing season in franchise history with 2,027 rushing yards in 2020. He now owns two of the top five rushing seasons in franchise annals.

In 2019, Henry led the NFL with 1,540 yards, which at the time ranked fourth for a single Titans/Oilers season.

Most rushing yards in a season, franchise history:

Pla	yer	Season	Att	Yds	Avg	Long	TD
1.	Derrick Henry	2020	378	2,027	5.4	94t	17
2.	Chris Johnson	2009	358	2,006	5.6	91	14
3.	Earl Campbell	1980	373	1,934	5.2	55	13
4.	Earl Campbell	1979	368	1,697	4.6	61	19
5.	Derrick Henry	2019	303	1,540	5.1	74	16
6.	Eddie George	2000	403	1,509	3.7	35	14
7.	Earl Campbell	1978	302	1,450	4.8	81	13
8.	Eddie George	1997	357	1,399	3.9	30	6
9.	Earl Campbell	1981	361	1,376	3.8	43	10
10.	Eddie George	1996	335	1,368	4.1	76	8

SINGLE-SEASON RUSHING TDS, TEAM HISTORY

Derrick Henry's 17 rushing touchdowns in 2020 gave him the secondhighest single-season total in team history. Only **Earl Campbell**—with 19 rushing touchdowns in 1979—had more.

Most rushing touchdowns in a season, franchise history:

Pla	yer	Season	Rushing TDs
1.	Earl Campbell	1979	19
2.	Derrick Henry	2020	17
3.	Derrick Henry	2019	16
4.	LenDale White	2008	15
5.	Eddie George	2000	14
	Chris Johnson	2009	14
7.	Earl Campbell	1978	13
	Earl Campbell	1980	13
9.	Derrick Henry	2022	12
	Derrick Henry	2018	12
	Earl Campbell	1983	12
	Eddie George	2002	12

1,000 RUSH YARDS/12 TOUCHDOWNS

Titans running back **Derrick Henry** rushed for 2,027 yards and 17 touchdowns in 2020. The performance came after he produced 1,059 rushing yards and 12 rushing touchdowns in 2018, followed by 1,540 rushing yards and 16 rushing touchdowns in 2019.

Henry became the first NFL player since **LaDainian Tomlinson** (2002-07) and the ninth player in NFL history to record at least three consecutive seasons in which he rushed for at least 1,000 yards and 12 touchdowns.

Players in NFL history with 1,000 rushing yards and 12 rushing touchdowns in three consecutive seasons:

Player	Team	Seasons	Total	
Derrick Henry	Tennessee	2018-2020	3	
LaDainian Tomlinson	San Diego	2002-2007	6	
Rudi Johnson	Cincinnati	2004-2006	3	
Shaun Alexander	Seattle	2001-2005	5	
Terrell Davis	Denver	1996–1998	3	
Emmitt Smith	Dallas	1994–1996	3	
Barry Sanders	Detroit	1989–1991	3	
Eric Dickerson	L.A. Rams	1983–1985	3	
Earl Campbell	Houston	1978–1980	3	

2020 NFL RUSHING LEADERS

Titans running back **Derrick Henry** won the NFL's 2020 rushing title with 2,027 yards in 2020, outdistancing the next-closest competitor by 470 yards (1,557 by **Dalvin Cook**).

Henry became the first player to lead the NFL in rushing in consecutive seasons since LaDainian Tomlinson in 2006 and 2007. Since the 1970 AFL-NFL merger, Henry is the eighth different player to lead the league in rushing in back-to-back seasons. The list includes Tomlinson, O.J. Simpson (1972-73, 1975-76), Earl Campbell (1978-80), Eric Dickerson (1983-84), Emmitt Smith (1991-93), Barry Sanders (1996-97) and Edgerrin James (1999–2000).

NFL rushing vardage leaders in 2020:

Pla	ver Team		Rushing Yards
1.	Derrick Henry	Tennessee Titans	2,027
2.	Dalvin Cook	Minnesota Vikings	1,557
3.	Jonathan Taylor	Indianapolis Colts	1,169
4.	Aaron Jones	Green Bay Packers	1,104
5.	James Robinson	Jacksonville Jaguars	1,070
6.	David Montgomery	Chicago Bears	1,070
7.	Nick Chubb	Cleveland Browns	1,067
8.	Josh Jacobs	Las Vegas Raiders	1,065
9.	Lamar Jackson	Baltimore Ravens	1,005
10.	Melvin Gordon	Denver Broncos	986

Henry also led the NFL with 17 rushing touchdowns in 2020. The total was tied for the second most in the NFL in a 10-year span (2011-20). In that time, only **LeGarrette Blount** (18 in 2016) had more than Henry, **Todd Gurley** (17 in 2018) and **LeSean McCoy** (17 in 2011).

NFL rushing touchdown leaders in 2020:

Play	yer	Team	Rushing TDs
1.	Derrick Henry	Tennessee Titans	17
2.	Alvin Kamara	New Orleans Saints	16
	Dalvin Cook	Minnesota Vikings	16
4.	Josh Jacobs	Las Vegas Raiders	12
	Cam Newton	New England Patriots	12
	Nick Chubb	Cleveland Browns	12
7.	Jonathan Taylor	Indianapolis Colts	11
	Antonio Gibson	Washington Football Te	eam 11
	Kyler Murray	Arizona Cardinals	11
10.	Kenyan Drake	Arizona Cardinals	10

THE 2,000-YARD CLUB

Derrick Henry was the eighth player in NFL history to reach the 2,000yard rushing mark in a season. His 2,027 yards rank fifth all-time.

All-time NFL single-season rushing leaders:

				Rushing
Play	/er	Team	Season	Yards
1.	Eric Dickerson	Los Angeles Rams	1984	2,105
2.	Adrian Peterson	Minnesota Vikings	2012	2,097
3.	Jamal Lewis	Baltimore Ravens	2003	2,066
4.	Barry Sanders	Detroit Lions	1997	2,053
5.	Derrick Henry	Tennessee Titans	2020	2,027
6.	Terrell Davis	Denver Broncos	1998	2,008
7.	Chris Johnson	Tennessee Titans	2009	2,006
8.	O.J. Simpson	Buffalo Bills	1973	2,003



GAME PREVIEW

DERRICK HENRY IN 2020

- Led the NFL and set a franchise record with 2,027 rushing yards in 2020, becoming the <u>eighth player in league annals to rush for at</u> <u>least 2,000 yards in a season</u>. His 2,027 rushing yards gave him the fifth-highest total in NFL history behind **Eric Dickerson's** 2,105 (1984), **Adrian Peterson's** 2,097 (2012), **Jamal Lewis'** 2,066 (2003) and **Barry Sanders'** 2,053 (1997). Henry broke **Chris Johnson's** franchise mark of 2,006 rushing yards in 2009.
- Named the <u>Associated Press NFL Offensive Player of the Year</u> and was named to his second consecutive Pro Bowl. He won his second consecutive FedEx Ground Player of the Year Award and added firstteam AP All-Pro honors. Additionally, he earned first-team All-Pro honors from Pro Football Focus, Pro Football Writers of America and Sporting News and was the 101 Awards AFC Offensive Player of the Year.
- Became the first player since LaDainian Tomlinson (2006-07) to lead the NFL in rushing yards in consecutive seasons. Henry previously led the league in 2019 with 1,540 rushing yards.
- Became the <u>fifth all-time NFL player to lead the NFL in rushing yards, attempts and rushing touchdowns in consecutive seasons</u>. It is a feat that had not been attained since Cleveland's Leroy Kelly did it from 1967 to 1968. The only other players to achieve it are Jim Brown (1958-59), Steve Van Buren (1947-49) and Bill Paschal (1943-44).
- Established a <u>single-game franchise record with 250 rushing yards</u> on Jan. 3 at Houston. He broke his own club record of 238 rushing yards, established against the Jacksonville Jaguars on Dec. 6, 2018. Henry's 250 rushing yards tied for the 13th-best single-game total in the NFL since 1948.
- Became the first player in NFL history with five career games with at least 200 rushing yards and two rushing touchdowns.
- Became the fourth player in NFL history with at least <u>five career 200-yard rushing games</u>, joining **O.J. Simpson** (six), **Adrian Peterson** (six) and **Tiki Barber** (five).
- Set a career high with <u>17 rushing touchdowns in 2020</u>, finishing with the second-best total in franchise history behind **Earl Campbell's** 19 rushing touchdowns in 1979.
- Finished the 2020 season with <u>1.221 rushing yards in road games, the most by any NFL running back since 1948</u>. The previous high was held by **Eric Dickerson**, who had 1,087 rushing yards in road games for the Los Angeles Rams in 1984.
- Dating back to 2019, he had a streak of <u>nine consecutive road games</u> with at least 100 rushing yards, passing Chris Johnson (eight games from 2009-10) for the second-longest such streak in NFL history behind only Barry Sanders' 10-game road streak from 1996-97).
- Became the fifth player in NFL history with <u>three 200-yard rushing</u> <u>games in a season</u>, joining **Earl Campbell** (four in 1980), **O.J.** Simpson (1973), **Tiki Barber** (2005) and Jay Ajayi (2016).
- Became the first NFL player since LaDainian Tomlinson (2002-07) and the ninth player in NFL history to record <u>at least three consecutive</u> seasons in which he rushed for at least 1,000 yards and 12 touchdowns.
- Finished the season with <u>2.141 scrimmage yards</u> (2,027 rushing and 114 receiving), which ranks second in franchise history behind **Chris** Johnson's 2,509 scrimmage yards in 2009.
- Registered <u>10 games in 2020 with at least 100 rushing yards</u> to tie Earl Campbell (1980) for the third-most in franchise history. Only Campbell in 1979 (11) and Chris Johnson in 2009 (12) had more 100-yard rushing games in a Titans/Oilers season than Henry. Henry's 10 100-yard games in 2020 were the most in the NFL since Dallas running back DeMarco Murray had 12 in 2014.
- Became the NFL's <u>first player to rush for at least 175 and two</u> touchdowns four times in a season.
- Joined Terrell Davis (1997-98), Shaun Alexander (2004-05) and Larry Johnson (2005-06) as the <u>only players in NFL history to rush</u> for 1,500 yards and 15 touchdowns in two consecutive seasons.
- Established a streak of <u>20 consecutive games in the regular season</u> and playoffs with at least <u>18 rushing attempts</u>, the second-longest streak of its kind in the NFL since <u>1948</u>. The only player with more consecutive <u>18-carry</u> games in the regular season and postseason



GAME PREVIEW

was **Emmitt Smith**, whose streak was 23 games with the Dallas Cowboys from 1995 to 1996.

- Became the first player in NFL history to produce more than one overtime touchdown run in a season. He joined LaDainian Tomlinson as the NFL's only players with multiple career touchdown runs in overtime. Tomlinson had three during his career.
- Joined Bo Jackson, Ahman Green, Chris Johnson and Lamar Miller as the only NFL players to record two career rushing touchdowns of at least 90 yards. Henry joined Miller (two 97-yard touchdown runs) as the only players to ever record multiple touchdown runs of at least 94 yards.

300 CARRIES/15 TOUCHDOWNS/5.0 AVG

Derrick Henry won the NFL's rushing title with 303 carries for 1,540 yards and 16 touchdowns in 2019. He followed in 2020 with 378 carries for 2,027 yards and 17 touchdowns.

He became the first player in NFL history to produce multiple seasons with a minimum of 300 rushing attempts, a rushing average of at least 5.0 yards per carry and a minimum of 15 rushing touchdowns

The only other players to do so once in their careers are **O.J. Simpson** (1975), **Terrell Davis** (1998), **Priest Holmes** (2002), **Ahman Green** (2003), **Larry Johnson** (2005), **Shaun Alexander** (2005), **LaDainian Tomlinson** (2016), **Ezekiel Elliott** (2016) and **Dalvin Cook** (2020).

Individual seasons in NFL history with a minimum of 300 rushing attempts, 15 rushing touchdowns and a 5.0 rushing average in a single season:

Player	Team	Season	Att	Yards	Avg	TD
Derrick Henry	Tennessee	2020	378	2,027	5.4	17
Dalvin Cook	Minnesota	2020	312	1,557	5.0	16
Derrick Henry	Tennessee	2019	303	1,540	5.1	16
Ezekiel Elliott	Dallas	2016	322	1,631	5.1	15
LaDainian Tomlinson	San Diego	2006	348	1,815	5.2	28
Shaun Alexander	Seattle	2005	370	1,880	5.1	27
Larry Johnson	Kansas City	2005	336	1,750	5.2	20
Ahman Green	Green Bay	2003	355	1,883	5.3	15
Priest Holmes	Kansas City	2002	313	1,615	5.2	21
Terrell Davis	Denver	1998	392	2,008	5.1	21
O.J. Simpson	Buffalo	1975	329	1,817	5.5	16

STATISTICS

MEDIA

CONSECUTIVE 100-YARD ROAD GAMES

Titans running back **Derrick Henry** recorded 149 rushing yards at Indianapolis on Dec. 1, 2019. Over the course of the next year, he registered at least 100 rushing yards in eight more consecutive regular season road games, increasing his streak to nine games before it ended with a 98-yard effort at Green Bay on Dec. 27, 2020.

In NFL history, Henry's streak is the second-longest continuous stretch of its kind. Detroit's **Barry Sanders** had 10 road games in a row with 100-plus yards from 1996 to 1997.

Most consecutive road games with at least 100 rushing yards in NFL history:

Pla	yer	Team	Dates	Games
1.	Barry Sanders	Detroit	11/24/1996–12/14/1997	10
2.	Derrick Henry	Tennessee	12/1/2019–12/13/2020	9
3.	Chris Johnson	Tennessee	10/18/2009-10/18/2010	8
4.	Marcus Allen	L.A. Raiders	11/3/1985–9/14/1986	7
5.	Arian Foster	Houston	12/22/2011-11/22/2012	6
	Gerald Riggs	Atlanta	10/13/1985–12/22/1985	6
	DeMarco Murray	Dallas	9/14/2014-12/4/2014	6

FIVE CONSEC. TEAM GAMES WITH RUSHING TD

Derrick Henry recorded a streak in 2020 of at least one rushing touchdown in five consecutive team games. It was his second such streak in as many seasons and tied for the longest such streak in franchise history. **DeMarco Murray** (2016) and **Earl Campbell** (twice—1979 and 1983) are the only other franchise players with five consecutive team games with a rushing touchdown.

Most consecutive team games with a rushing touchdown, franchise history:

Pla	ver	Season	Consec. Team Games with a Rushing TD
1.	Derrick Henry	2020	5
	Derrick Henry	2019	5
	DeMarco Murray	2016	5
	Earl Campbell	1983	5
	Earl Campbell	1979	5
6.	(eight tied)		4

2019 NFL RUSHING LEADERS

Titans running back **Derrick Henry** claimed the NFL's 2019 rushing title with 1,540 yards on 303 carries (5.1 avg.). The next-closest finisher was Cleveland's **Nick Chubb**, who had 1,494 rushing yards.

Henry joined **Billy Cannon** (AFL, 1961), **Earl Campbell** (1978-80) and **Chris Johnson** (2009) as the only running backs in franchise history to lead their respective leagues in rushing.

NFL rushing leaders in 2019:

Play	/er	Team	Rushing Yards	
1.	Derrick Henry	Tennessee Titans	1,540	
2.	Nick Chubb	Cleveland Browns	1,494	
3.	Christian McCaffrey	Carolina Panthers	1,387	
4.	Ezekiel Elliott	Dallas Cowboys	1,357	
5.	Chris Carson	Seattle Seahawks	1,230	
6.	Lamar Jackson	Baltimore Ravens	1,206	
7.	Leonard Fournette	Jacksonville Jaguars	1,152	
8.	Josh Jacobs	Oakland Raiders	1,150	
9.	Joe Mixon	Cincinnati Bengals	1,137	
10.	Dalvin Cook	Minnesota Vikings	1,135	

2019 TOUCHDOWN LEADERS

Titans running back **Derrick Henry** tied Green Bay's **Aaron Jones** for the NFL lead with 16 rushing touchdowns in 2019.

Additionally, Henry ranked third in the NFL with 18 total touchdowns behind Carolina's **Christian McCaffrey** and Jones, who each scored 19 total touchdowns.

NFL leaders in rushing touchdowns in 2019:

Pla	yer	Team	Rushing TDs
1.	Derrick Henry	Tennessee Titans	16
	Aaron Jones	Green Bay Packers	16
3.	Christian McCaffrey	Carolina Panthers	15
4.	Dalvin Cook	Minnesota Vikings	13
5.	Todd Gurley	Los Angeles Rams	12
	Ezekiel Elliott	Dallas Cowboys	12

NFL leaders in total touchdowns in 2019:

Player		Team	Total TDs
1.	Christian McCaffrey	Carolina Panthers	19
	Aaron Jones	Green Bay Packers	19
3.	Derrick Henry	Tennessee Titans	18
4.	Mark Ingram	Baltimore Ravens	15
5.	Ezekiel Elliott	Dallas Cowboys	14
	Todd Gurley	Los Angeles Rams	14

3 CONSEC. GAMES W/ 200 SCRIMMAGE YDS

From the final week of the 2019 regular season (Dec. 29 at Houston) through the Titans' first two playoff games (Jan. 4 at New England and Jan. 11 at Baltimore), Derrick Henry became the first player in NFL history to rush for at least 180 yards in three consecutive regular season or postseason games.

He also became only the third player since the 1970 NFL-AFL merger to have 200 scrimmage yards in three consecutive games. The other two players to accomplish the feat were Chicago Bears running back **Walter Payton** (1977) and Pittsburgh Steelers running back **Le'Veon Bell** (2014).

During the 2019 regular season and playoffs, Henry and Carolina Panthers running back **Christian McCaffrey** (two) were the only two players with multiple 200-yard scrimmage games. Together they accounted for five of the 14 such individual performances.

Most consecutive games with at least 200 scrimmage yards in the regular season and/or postseason, 1970-present:

Play	yer	Team	Dates	Games
1.	Derrick Henry	Tennessee	Dec. 29, 2019–Jan. 11, 2020	3
	Le'Veon Bell	Pittsburgh	Nov. 17–Dec. 7, 2014	3
	Walter Payton	Chicago	Nov. 13–Nov. 24, 1977	3
4.	(several tied)	-		2

2018 NFL RUSHING LEADERS

Derrick Henry recorded 215 carries in 2018 for 1,059 yards. He ranked second in the AFC in rushing yardage behind Cincinnati's **Joe Mixon** (1,168) and ranked seventh overall in the NFL.

NFL rushing leaders in 2018 (rushing yards):

Player		Team	Rushing Yards
1.	Ezekiel Elliott	Dallas Cowboys	1,434
2.	Saquon Barkley	New York Giants	1,307
3.	Todd Gurley	Los Angeles Rams	1,251
4.	Joe Mixon	Cincinnati Bengals	1,168
5.	Chris Carson	Seattle Seahawks	1,151
6.	Christian McCaffrey	Carolina Panthers	1,098
7.	Derrick Henry	Tennessee Titans	1,059
8.	Adrian Peterson	Washington Redskins	1,042
9.	Phillip Lindsay	Denver Broncos	1,037
10.	Nick Chubb	Cleveland Browns	996

2018 RUSHING TOUCHDOWN LEADERS

Derrick Henry's scored a career-high 12 rushing touchdowns in 2018. He tied for the third-highest rushing touchdown total in the NFL.

Henry became the first Titans player with 12 rushing touchdowns in a season since **Chris Johnson** had 14 rushing touchdowns in 2009.

Most rushing touchdowns in 2018:

Player		Team	Rushing TDs
1.	Todd Gurley	Los Angeles Rams	17
2.	Alvin Kamara	New Orleans Saints	14
3.	Derrick Henry	Tennessee Titans	12
4.	James Conner	Pittsburgh Steelers	12
5.	Saquon Barkley	New York Giants	11
6.	Melvin Gordon	Los Angeles Chargers	10
7.	Phillip Lindsay	Denver Broncos	9
8.	Chris Carson	Seattle Seahawks	9
9.	Marlon Mack	Indianapolis Colts	9
10.	Jordan Howard	Chicago Bears	9

DECEMBER TO REMEMBER

In five games in the month of December 2018, **Derrick Henry's** rushing totals included 97 carries for 625 yards and eight touchdowns. His 625 yards were the most by any NFL player in any calendar month in 2018.

Additionally, Henry authored one of only four calendar months for the franchise since 1970 in which a player rushed for at least 600 yards. **Chris Johnson** (800 rushing yards in November 2009) and **Earl Campbell** (633 in October 1980; 662 in November 1980) were the organization's only other players to accomplish the feat in that timespan.

Henry's December rushing totals included 40 yards against the New York Jets (Dec. 2), a franchise-record 238 yards against the Jacksonville Jaguars (Dec. 6), 170 yards at the New York Giants (Dec. 16), 84 yards against the Washington Redskins (Dec. 22) and 93 yards against the Indianapolis Colts (Dec. 30).

For his efforts, Henry was named AFC Offensive Player of the Month.

Titans/Oilers with 500 rushing yards in any calendar month from 1970-2021 (includes playoffs):

Play	/er	Season	Month	Rushing Yards
1.	Chris Johnson	2009	November	800
2.	Earl Campbell	1980	November	662
3.	Earl Campbell	1980	October	633
4.	Derrick Henry	2018	December	625
5.	Derrick Henry	2020	November	594
6.	Derrick Henry	2021	October	584
7.	Earl Campbell	1979	September	569
8.	Derrick Henry	2019	December	549
9.	Eddie George	2000	October	548
10.	Earl Campbell	1979	November	534
11.	Derrick Henry	2020	December	520
12.	DeMarco Murray	2016	October	511
13.	Earl Campbell	1981	October	510

RUSHING YARDS IN A TWO-GAME SPAN

Following a franchise-record 238 rushing yards against the Jacksonville Jaguars on Dec. 6, 2018, **Derrick Henry** then totaled 170 rushing yards at the New York Giants on Dec. 16 to give him a franchise record of 408 rushing yards in a two-game span.

The previous record of 405 rushing yards in two games was set by **Earl Campbell** in 1980, when Campbell posted 203 yards against Tampa Bay (Oct. 19) and 202 yards against Cincinnati (Oct. 26).

Most total rushing yards in two consecutive games, franchise history:

Player	Game 1	Yds	Game 2	Yds	Total
Derrick Henry	/ 12/6/18 vs. Jax	238	12/16/18 at NYG	170	408
Earl Campbell	10/19/80 vs. TB	203	10/26/80 vs. Cin	202	405

RECORD-SETTING NIGHT

On Dec. 6, 2018, **Derrick Henry** had one of the most memorable rushing performances in NFL history on Thursday Night Football. He rushed for a then-team-record 238 yards and four touchdowns (tied franchise record), including a 99-yard touchdown run.

WATCH: Highlights from Derrick Henry's performance on 12/6/18

Henry's 238 rushing yards set a new franchise record, breaking **Chris Johnson's** mark of 228 yards against the Jaguars on Nov. 1, 2009. It was the highest single-game rushing total in the NFL in 2018 and the league's highest total since **Doug Martin's** 251 rushing yards for the Tampa Bay Buccaneers against the Oakland Raiders on Nov. 4, 2012.

Henry later broke his own record with 250 rushing yard at Houston on Jan. 3, 2021 to take possession of five of the top eight single-game rushing totals in team annals.

Most rushing yards in a game, franchise history:

			R	lushing
Play	yer	Date	Opponent	Yards
1.	Derrick Henry	1/3/21	at Houston	250
2.	Derrick Henry	12/6/18	Jacksonville	238
3.	Chris Johnson	11/1/09	Jacksonville	228
4.	Eddie George	8/31/97	Oakland	216
	Billy Cannon	12/10/61	at New York	216
6.	Derrick Henry	12/13/20	at Jacksonville	215
7.	Derrick Henry	10/18/20	Houston	212
8.	Derrick Henry	12/29/19	at Houston	211
9.	Earl Campbell	11/16/80	at Chicago	203
	Earl Campbell	10/19/80	Tampa Bay	203

In the second quarter, Henry took a handoff from **Marcus Mariota** inside his own one-yard line and raced 99 yards for a touchdown. It was the second 99-yard run in NFL history, tying **Tony Dorsett's** record-setting touchdown run for the Dallas Cowboys against the Minnesota Vikings on Jan. 3, 1983. It was also the team record, topping Johnson's 94-yard touchdown run against the New York Jets on Dec. 17, 2012. The only other runs in franchise history of at least 90 yards were Johnson's 91-yard rush against the Houston Texans on Sept. 20, 2009 and a 91-yarder by Sid Blanks against the Jets on Dec. 13, 1964.

Henry's 99-yard touchdown run tied for the longest scrimmage play in NFL history. It was the 15th such play, including his and Dorsett's runs and 13 passing plays. The last 99-yard scrimmage play before Henry's was New York Giants wide receiver **Victor Cruz's** 99-yard reception from **Eli Manning** against the New York Jets on Dec. 24, 2011.

Longest runs from scrimmage in NFL history:

					Rushing
Play	/er	Team	Date	Opponent	Yards
1.	Derrick Henry	Tennessee	12/6/18	Jacksonville	99t
	Tony Dorsett	Dallas	1/3/83	Minnesota	99t
3.	Ronald Jones	Tampa Bay	11/15/20	Carolina	98t
	Ahman Green	Green Bay	12/28/03	Denver	98t
5.	Lamar Miller	Houston	11/26/18	Tennessee	97t
	Lamar Miller	Miami	12/28/14	N.Y. Jets	97t
	Andy Uram	Green Bay	10/8/39	Chi. Cardinals	97t
	Bob Gage	Pittsburgh	12/4/49	Chi. Bears	97t

Henry scored on a three-yard run in the first quarter, a 99-yard run in the second quarter, a 16-yard run in the third quarter, and finally a 54-yard run in the third quarter. He tied the franchise record and became the third player in franchise history to rush for four touchdowns in a game, joining Earl Campbell (against Miami on Nov. 20, 1978) and Lorenzo White (against Cleveland on Dec. 9, 1990).

The only franchise player with more overall touchdowns in a game than Henry was Oilers running back **Billy Cannon**, who had five total touchdowns (three rushing, two receiving) at the New York Titans on Dec. 10, 1961. Henry became the first NFL player with four rushing touchdowns in a game since New England Patriots running back **Jonas Gray** at Indianapolis on Nov. 16, 2014.

Most rushing touchdowns in a game, franchise history:

Additionally, Henry's rushing performance against the Jaguars accomplished the following:

- He became the ninth NFL player since 1975 with at least one 90-yard run and at least one 60-yard reception in his career. The others were Tony Dorsett, Garrison Hearst, Tiki Barber, Chris Johnson, Jamaal Charles, Herschel Walker, Warrick Dunn and Adrian Peterson.
- Henry became the seventh NFL player since the 1970 AFL-NFL merger with at least four rushing touchdowns and at least 200 rushing yards in a game, joining Clinton Portis, Barry Sanders, Doug Martin, Jonas Gray, Mike Anderson and Corey Dillon. Henry became the first to accomplish the feat in fewer than 20 carries (17).
- He matched former Titans running back Chris Johnson as the only players in NFL history with a rushing touchdown of at least 90 yards and a rushing touchdown of at least 50 yards in the same game. Johnson accomplished the feat against the Houston Texans on Sept. 20, 2009.
- His 24 points tied for the fourth-highest single-game total in franchise history, trailing only **Billy Cannon** (30 on Dec. 10, 1961), **Rob Bironas** (26 on Oct. 21, 2007) and **George Blanda** (26 on Sept. 18, 1960). **Earl Campbell** (Nov. 20, 1978) and **Lorenzo White** (Dec. 9, 1990) also had 24 points on four touchdowns in a single game.
- His 238 rushing yards and four rushing touchdowns were each the most in any Thursday Night Football game in history.

RUSHING YARDS IN A SINGLE POSTSEASON

Derrick Henry accumulated 446 rushing yards during the 2019 playoffs. He had 182 yards on 34 carries in the wild card round at New England, followed by 195 yards on 30 attempts in the divisional round at Baltimore. In the AFC championship game, he had 69 yards on 19 rushing attempts.

Henry's average of 148.7 rushing yards per game ranked fourth in NFL history for players with at least two games played. Only a trio of Pro Football Hall of Fame members—Denver Broncos running back **Terrell Davis** (156.0 in 1998), Los Angeles Raiders running back **Marcus Allen** (155.3 in 1983) and Washington Redskins running back **John Riggins** (152.5 in 1982) have averaged more rushing yards in a single postseason than Henry.

In Titans/Oilers history, **Eddie George** established the previous record for average rushing yards in a single postseason during the 1999 playoffs. In four games, George carried the ball 108 times for 449 yards, or an average of 112.3 yards per contest.

Most rushing yards per game in a single NFL postseason (minimum two games):

					Rush	Per
Play	yer	Team	Season	Games	Yards	Game
1.	Terrell Davis	Denver	1998	3	468	156.0
2.	Marcus Allen	L.A. Raiders	1983	3	466	155.3
3.	John Riggins	Washington	1982	4	610	152.5
4.	Derrick Henry	Tennessee	2019	3	446	148.7
5.	Eric Dickerson	L.A. Rams	1985	2	294	147.0
6.	Terrell Davis	Denver	1997	4	581	145.3
7.	Arian Foster	Houston	2011	2	285	142.5
8.	Thurman Thomas	Buffalo	1990	3	390	130.0
9.	Brian Westbrook	Philadelphia	2006	2	257	128.5
10.	Fred Taylor	Jacksonville	1998	2	248	124.0

George's 449 yards during the team's run to Super Bowl XXXIV also established the franchise benchmark for most total rushing yards in a single postseason. Henry came within three yards of the mark in one fewer game.

Most rushing yards in a single postseason, franchise history:

Pla	yer	Season	Games	Rush Yards
1.	Eddie George	1999	4	449
2.	Derrick Henry	2019	3	446
3.	Earl Campbell	1978	3	264
4.	Steve McNair	1999	4	209
5.	Derrick Henry	2017	2	184

Henry's 2019 playoff rushing yardage total ranked sixth in NFL history. It was the most by any NFL player since George's 1999 postseason.

Most total rushing yards in a single NFL postseason:

					Rush	
Player		Team	Season	Games	Yards	
1.	John Riggins	Washington	1982	4	610	
2.	Terrell Davis	Denver	1997	4	581	
3.	Terrell Davis	Denver	1998	3	468	
4.	Marcus Allen	L.A. Raiders	1983	3	466	
5.	Eddie George	Tennessee	1999	4	449	
6.	Derrick Henry	Tennessee	2019	3	446	
7.	Thurman Thomas	Buffalo	1990	3	390	
8.	Natrone Means	Jacksonville	1996	3	358	
9.	Le'Veon Bell	Pittsburgh	2016	3	357	
10.	Freeman McNeil	N.Y. Jets	1982	3	349	

FRANCHISE PLAYOFF RUSHING LEADERS

In the 2021 postseason, **Derrick Henry** increased his career playoff totals to 732 rushing yards on 156 attempts. He is second on the franchise's all-time postseason rushing list behind only **Eddie George** (776).

Henry is tied with **Earl Campbell** for third place on the franchise's alltime postseason leaderboard with four rushing touchdowns, trailing **Steve McNair** (six) and George (five).

Franchise career postseason rushing leaders:

Play	/er	Games	Att	Yards	Avg	TD	
1.	Eddie George	9	206	776	3.8	5	
2.	Derrick Henry	7	156	732	4.7	4	
3.	Earl Campbell	6	135	420	3.1	4	
4.	Steve McNair	9	54	349	6.5	6	
5.	Lorenzo White	7	76	264	3.5	1	





RUSHING YARDS IN A TITANS PLAYOFF GAME

On Jan. 4, 2020, **Derrick Henry** rushed for 182 yards and one touchdown on 34 attempts in a wild card playoff victory at New England. In doing so, he set a new franchise single-game postseason record for rushing yards in a game, surpassing **Eddie George's** 162 yards at Indianapolis on Jan. 16, 2000.

One week later, on Jan. 11, 2020, Henry broke his own record, going for 195 rushing yards on 30 carries at Baltimore.

Henry now owns two of the top three rushing games in franchise postseason history.

Most single-game rushing yards in franchise postseason history:

Pla	yer	Date	Орр	Att	Yds	Avg	TD
1.	Derrick Henry	1/11/20	at Bal	30	195	6.5	0
2.	Derrick Henry	1/4/20	at NE	34	182	5.4	1
3.	Eddie George	1/16/00	at Ind	26	162	6.2	1
4.	Derrick Henry	1/6/18	at KC	23	156	6.8	1
5.	Earl Campbell	12/31/78	at NE	27	118	4.4	1
6.	Eddie George	1/8/00	Buf	29	106	3.7	0
7.	Eddie George	1/30/00	StL (SB)	28	95	3.4	2

SCRIMMAGE YARDS IN A TITANS PLAYOFF GAME

Derrick Henry's 182 rushing yards and 22 receiving yards in the team's wild card playoff victory at New England on Jan. 4, 2020 gave him a franchise-record 204 scrimmage yards.

Henry broke his own record of 191 scrimmage yards in a wild card playoff contest at Kansas City on Jan. 6, 2018 (156 rushing, 35 receiving).

On Jan. 11, 2020, one week after establishing the current record, Henry had 202 scrimmage yards (195 rushing, seven receiving) at Baltimore, giving him the three biggest scrimmage yards totals in franchise postseason history.

Prior to Henry, the organization record stood for 57 years. It was set on Jan. 1, 1961, when **Billy Cannon** had 178 scrimmage yards against the Los Angeles Chargers.

Most single-game scrimmage yards in franchise postseason history:

Play	yer	Date	Орр	Rush Yards	Rec Yards	Scrim Yards
1.	Derrick Henry	1/4/20	at NE	182	22	204
2.	Derrick Henry	1/11/20	at Bal	195	7	202
3.	Derrick Henry	1/6/18	at KC	156	35	191
4.	Billy Cannon	1/1/61	LAC	50	128	178
5.	Eddie George	1/16/00	at Ind	162	14	176
6.	Eddie George	1/7/01	Bal	91	52	143
7.	Ernest Givins	12/31/89	at Pit	0	136	136

MORE TITANS RUNNING BACKS

23 - RB TRENTON CANNON

5-11, 185, 5th Year, Virginia State

➢ Trenton Cannon was signed by the Titans as an unrestricted free agent on March 16, 2022.

➢ Prior to his arrival in Tennessee, Cannon appeared in 46 NFL games with the New York Jets (2018-19), Carolina Panthers (2020), Baltimore Ravens (2021) and San Francisco 49ers (2021). His totals during those four NFL seasons included 38



Page 57

special teams tackles, including a team-best 16 special teams stops during his rookie campaign with the Jets. As a kickoff returner, he averaged 23.2 yards on 32 returns, including a 98-yard return for the Panthers in 2020. His rushing totals included 51 attempts for 150 yards and a touchdown, and he added 20 receptions for 160 yards.

➢ In 2021, he played in 11 games with San Francisco and ranked second on the team with 10 special teams tackles.

 \succ Cannon entered the league as sixth-round selection (204th overall) by the Jets in 2018.

> As a college player, he totaled 4,035 rushing yards and 44 touchdowns during a three-year career at Virginia State.

2022 Game Notes:

Placed on injured reserve on Sept. 21, 2022.

36 - RB JULIUS CHESTNUT

5-11, 228, Rookie, Sacred Heart

> Julius Chestnut was signed by the Titans as an undrafted free agent on May 13, 2022. He spent the first three games of his rookie season on the 53-man roster before being added to the practice squad on Oct. 4, 2022.



PLAYER NOTES

In four seasons at Sacred Heart (2018-21), he saw action in 32 games and logged 593 carries for

3,467 yards (5.8 avg.) and 29 touchdowns. He added 28 receptions for 412 yards (14.7 avg.) and five scores, plus 10 kickoff returns for 108 yards and two punt returns for 10 yards.

> As a senior in 2021, played in five games and posted 91 rushes for 542 yards (6.0 avg.) and three touchdowns.

> As a junior in 2020, appeared in four games and rushed 93 times for 717 yards (7.7 avg.) and eight scores.

> He is a native of Bowie, Md.

2022 Game Notes:

> At Philadelphia (12/4), made his NFL debut and rushed for 13 yards on five attempts.

25 - RB HASSAN HASKINS 6-2, 228, Rookie, Michigan

➢ Hassan Haskins was selected by the Titans in the fourth round (131st overall) of the 2022 NFL Draft.

> During four seasons at Michigan (2018-21), Haskins appeared in 36 career games with 22 starts and carried the ball 452 times for 2,324 yards (5.1 avg.) and 30 touchdowns.



Named 2021 first-team All-Big Ten and earned honorable mention all-conference in 2019 and 2020. Registered 10 career 100-yard rushing games.

Had only 26 negative rushing yards his entire career and did not fumble in 452 rushing attempts.

> As a senior in 2021, started all 14 games and carried the ball 270 times for 1,327 yards and a school-record 20 rushing touchdowns. Added 18 receptions for 131 yards. Posted four 150-yard rushing efforts and six

overall games with more than 100 rushing yards. > Tied a Michigan single-game record with five rushing touchdowns and registered a career-best 169 rushing yards against Ohio State on Nov. 27,

2021. ➤ He is a native of St. Louis, Mo.

2022 Game Notes:

Against New York Giants (9/11), made his NFL debut.

At Buffalo (9/19), led the team with 37 rushing yards on nine attempts. He added a reception for no gain and a team-high two kickoff returns for 40 yards (long of 20).

> At Indianapolis (10/2), averaged 26.3 yards on four kickoff returns, including a 37-yard kickoff return in the second quarter.

> At Houston (10/30), led the team with three special teams tackles and added a 17-yard kickoff return.

At Kansas City (11/6), returned four kickoffs 72 yards (18.0 avg.), had one rushing attempt for five yards, and led the team with four special teams tackles. He became the first Titans player with four total special teams tackles in a game since Matthias Farley against New Orleans on Nov. 14, 2021. He was the first offensive player for the Titans with four special teams tackles in a game since tight end Craig Stevens had four against the Buffalo Bills on Nov. 15, 2009.

40 - RB DONTRELL HILLIARD 5-11, 202, 5th Year, Tulane

5-11, 202, 5th feat, fulane

Dontrell Hilliard was originally signed to the Titans practice squad on Oct. 27, 2021 and was signed to the 53-man roster on Nov. 23, 2021.



➢ In 2021, he appeared in eight games with five starts. He set career highs with 56 rushing attempts and 350 rushing yards and tied a career high with a pair of rushing touchdowns. He added 87 yards on a career-high 19 receptions and added eight kickoff

a career-high 19 receptions and added eight kickoff returns for 177 yards (22.1 avg.). In the team's divisional playoff game, he had three receptions for 13 yards and one kickoff return for 26 yards.

> Prior to joining the Titans, Hilliard appeared in 32 games over three seasons with stops in Cleveland (2018-20) and Houston (2020). He rushed 22 times for 97 yards and two touchdowns, also registering 22 receptions for 199 yards. As a returner, he posted a 7.1-yard average on 15 punt returns and 23.1-yard average on 23 kickoff returns.

➢ In 2020, Hilliard recorded nine rushes for 48 yards and returned seven kickoffs for 125 yards while with the Brown and Texans.

➢ He originally signed with the Cleveland Browns as a rookie free agent on May 4, 2018.

> As a college player at Tulane, Hilliard played in 47 games and rushed for 2,948 yards and 30 touchdowns.

2022 Game Notes:

Against New York Giants (9/11), totaled three receptions and set career highs with 61 receiving yards and two touchdowns. He added two carries for eight yards. He notched his first career touchdown reception in the first quarter on a seven-yard pass from Ryan Tannehill, and added his second touchdown in the third quarter on a 23-yard catch. He became the first Titans running back with two or more touchdown receptions in a game since DeMarco Murray had two touchdown catches against the Minnesota Vikings on Sept. 11, 2016. He also had a 31-yard reception to convert a third down in the second quarter. It was the longest reception of his career.
At Indianapolis (10/2), tied for the team lead with four receptions for 18 yards.

> At Washington (10/9), tied for the team lead with four receptions for 23 yards, including a touchdown. He scored the game's first points with a 13-yard touchdown reception in the first quarter.

> Against Indianapolis (10/23), started with Derrick Henry in a two-back set and had one rushing attempt for four yards.

> At Houston (10/30), carried the ball eight times for 83 yards, the secondbest rushing yardage total of his career. He added one reception for 12 yards to give him 95 scrimmage yards, the second-highest amount of his career. He posted rushing attempts of 21 yards and 30 yards during the same drive in the third quarter to help set up a Titans touchdown.

 At Green Bay (11/17), reached the end zone on a 14-yard pass from Ryan Tannehill in the first quarter, registering his fourth touchdown reception of the season (fourth career). He added one rushing attempt for four yards.
 Placed on injured reserve on Dec. 17.

TITANS TIGHT ENDS

No.	Name	Ht	Wt	Exp	College
81	Hooper, Austin	6-4	254	7	Stanford
85	Okonkwo, Chig	6-3	238	R	Maryland
86	Rader, Kevin	6-4	250	2	Youngstown State
87	Swaim, Geoff	6-4	260	8	Texas

#81 • TE AUSTIN HOOPER

6-4, 254, 7th Year, Stanford Click for complete bio

Tight end **Austin Hooper** is in his seventh NFL season and his first campaign with the Titans in 2022. He was signed by the Titans as a free agent during the 2022 offseason.

Prior to his arrival in Tennessee, Hooper accumulated 298 receptions for 3,024 yards with 23 touchdowns during his time with the Atlanta Falcons

(2016-19) and Cleveland Browns (2020-21), registering at least three touchdowns in each of his first six seasons.

The two-time Pro Bowl selection was originally selected by the Falcons in the third round (81st overall) of the 2016 NFL Draft. After his rookie season in 2016, he ranked first among his team's tight ends in receptions each season from 2017 to 2021.

In 2021, Hooper started a career-high 16 games and collected 38 receptions for 345 yards with three touchdowns. The only game he missed was due to time on the reserve/COVID-19 list.

Hooper's first season in Cleveland was 2020. He started 13 games and hauled in 46 passes for 435 yards with four touchdowns during the regular season. In the postseason, he started both contests and registered nine receptions for 62 yards and a score.

In 2019, Hooper enjoyed the most productive season of his career in his final campaign with the Falcons. He generated career-bests of 75 receptions, 787 receiving yards and six touchdown catches.

The San Mateo, Calif., native appeared in 27 games in his two seasons playing at Stanford, where he caught 74 passes for 937 yards and eight touchdowns during his career. As a sophomore in 2015, he was a Mackey Award finalist and was selected to the All-Pac-12 first team after recording 34 catches for 438 yards and six touchdowns.

2022 Game Notes:

> Against New York Giants (9/11), posted one reception for six yards in his first game with the Titans.

> At Buffalo (9/19), registered his 300th career reception, a 19-yard catch in the first quarter. He became the 26th tight end since the 1970 NFL-AFL merger to reach the 300-catch and 3,000-yard receiving marks within his first 90 career games. Additionally, he joined Travis Kelce, Zach Ertz and George Kittle as the only NFL tight ends with a minimum of 300 receptions and 3,000 receiving yards since the beginning of the 2016 season.

> Against Las Vegas (9/25), caught two passes for 19 yards and also recovered an onside kick late in the fourth quarter to cement the team's victory.

> At Indianapolis (10/2), registered one catch for four yards on third down to extend a touchdown drive.

> At Washington (10/9), converted a third down with a seven-yard catch in the third quarter, leading to the go-ahead touchdown two plays later.

> Against Indianapolis (10/23), led the team with 56 receiving yards and tied for the team lead with three receptions. During a drive in the second half that ended with a field goal, he registered a 14-yard catch to convert a third-and-10 and made a 23-yard grab in traffic four plays later. He added a juggling 19-yard reception to convert a third-and-six in the fourth quarter, leading to a Titans field goal.

> At Houston (10/30), caught one pass for five yards.

At Kansas City (11/6), led the team with two receptions for 34 yards. He contributed a 16-yard reception and an 18-yard reception during separate touchdown drives in the second quarter.



GAME PREVIEW

TEAM NOTES

> Against Denver (11/13), tied for the team lead with five receptions for 41 yards. He converted a third-and-11 with a 17-yard catch in the fourth quarter.

> At Green Bay (11/17), totaled 36 yards and two touchdowns on four receptions. He caught a three-yard touchdown pass from running back Derrick Henry in the third quarter and a 16-yard touchdown pass from Ryan Tannehill in the fourth quarter. It was his second career game with multiple touchdown receptions and his first since Sept. 22, 2019 at Indianapolis as a member of the Atlanta Falcons.

> Against Cincinnati (11/27), caught three passes for 30 yards, including an eight-yard reception on third-and-five in the first quarter.

> At Philadelphia (12/4), appeared in his 100th NFL game (regular season). He caught three passes for 22 yards, including a nine-yard grab on third-and-five during a scoring drive in the second quarter.

> Against Jacksonville (12/11), led the team with 68 receiving yards on five catches, including a 24-yard reception during a touchdown drive in the fourth quarter.

> At Los Angeles Chargers (12/18), totaled 33 yards on a pair of receptions, including a 17-yarder to help set up the game-tying score late in the fourth quarter.

Hooper's Career Regular Season Statistics:

Year	Team	GP	GS	Rec	Yds	Avg	Lg	TD
2016	Atl	14	3	19	271	14.3	44	3
2017	Atl	16	8	49	526	10.7	88t	3
2018	Atl	16	7	71	660	9.3	36	4
2019	Atl	13	10	75	787	10.5	35	6
2020	Cle	13	13	46	435	9.5	36	4
2021	Cle	16	16	38	345	9.1	34	3
2022	Ten	14	2	34	380	11.2	24	2
Totals		102	59	332	3,404	10.3	88t	25

Hooper's Career Postseason Statistics:

noope	nooper 3 oareer <u>rostseason</u> otatisties.								
Year	Team	GP	GS	Rec	Yds	Avg	Lg	TD	
2016	Atl	3	1	6	65	10.8	19t	1	
2017	Atl	2	2	4	18	4.5	5	0	
2020	Cle	2	2	9	62	6.9	11	1	
Playof	f Totals	7	5	19	145	7.6	19t	2	

Hooper's Regular Season Single-Game Highs:

Receptions - 10 at Cleveland (11/11/18) Receiving Yards - 130 vs. Tennessee (9/29/19) Long Reception - 88t at Chicago (9/10/17) Touchdowns - 2 (Twice, last at Green Bay, 11/17/22)

Hooper's Playoff Single-Game Highs:

Receptions - 7 at Pittsburgh (1/10/21) Receiving Yards - 46 at Pittsburgh (1/10/21) Long Reception - 19t vs. New England (2/5/17) Touchdowns - 1 (Twice, last at Pittsburgh, 1/10/21)

RECEPTIONS BY TIGHT ENDS SINCE 2016

Since entering the NFL as a third-round pick in 2016, Austin Hooper has been one of the league's most productive tight ends. Since 2016, only three tight ends—Travis Kelce, Zach Ertz and George Kittle—have more catches than him.

Most receptions by a tight end since 2016:

Play	/er	Receptions
1.	Travis Kelce	656
2.	Zach Ertz	513
3.	George Kittle	381
4.	Austin Hooper	332
5.	Mark Andrews	324
6.	Evan Engram	323
7.	Kyle Rudolph	299
8.	Darren Waller	287
9.	Tyler Higbee	286
10.	Jared Cook	280

STREAKS OF 3+ RECEIVING TOUCHDOWNS

Tight end **Austin Hooper** has had a minimum of three touchdown receptions in every season since entering the NFL in 2016. Among tight ends, only **Travis Kelce** (eight seasons) holds a longer active streak.

Most consecutive seasons by tight ends with at least three touchdown receptions entering 2022:

Pla	yer	Consecutive Seasons
1.	Travis Kelce	8
2.	Austin Hooper	6
3.	Jared Cook	4
	Mark Andrews	4
	Dallas Goedert	4
6.	(five tied)	3

#85 • TE CHIG OKONKWO

6-3, 238, Rookie, Maryland <u>Click for complete bio</u>

Tight end **Chig Okonkwo** (pronounced "CHIGG oh-KAHN-kwoh") was selected by the Titans in the fourth round (143rd overall) of the 2022 NFL Draft. The Powder Springs, Ga., native appeared in

37 games with 20 starts over four seasons (2018-21) at Maryland and caught 77 passes for 717 yards and eight touchdowns. He added three carries for 72



PLAYER NOTES

yards and three touchdowns, including a career-long rush of 54 yards. As a senior in 2021, he started all 13 games and posted career-high marks with 52 catches for 447 yards and a team-leading five touchdowns. His 52 receptions ranked second in Terrapins history for a single season by a tight end, behind only former Titans tight end **Frank Wycheck** (58 in 1990). Okonkwo's 447 receiving yards were the most by a Terps tight end in a season since **Vernon Davis** (871 in 2005).

He sat out the 2020 season with myocarditis due to COVID-19. Prior to then, he saw action in 12 games (four starts) as a freshman and 12 games (three starts) as a sophomore.

2022 Game Notes:

> Against New York Giants (9/11), made his NFL debut and recorded his first career reception in the fourth quarter, picking up 11 yards on a pass from Ryan Tannehill.

> At Indianapolis (10/2), registered his first career start and caught three passes for 38 yards and a touchdown. He picked up 23 yards in the first quarter on his second career reception and scored his first career touchdown in the second quarter on an eight-yard pass from Ryan Tannehill. With less than two minutes remaining in the fourth quarter, he helped seal the victory with a seven-yard catch on third-and-four. It allowed the Titans to kneel on the ball to close out the win.

> At Kansas City (11/6), had a 48-yard reception in the first quarter, his longest reception through eight career games. It was the longest reception by a Titans tight end since Jonnu Smith's 63-yard catch against Jacksonville on Sept. 20, 2020. He made an athletic play and helped flip field position by keeping a Ryan Stonehouse 57-yard punt out of the end zone that was then downed at the Chiefs' three-yard line in the second quarter.

> Against Denver (11/13), posted a 41-yard reception to convert a thirdand-four in the fourth quarter. He joined A.J. Brown (three times) as the only Titans players since the beginning of 2011 to have a reception of at least 40 yards in back-to-back games, and he became the Titans' first tight end to accomplish the feat since at least the beginning of the 2000 campaign.

> At Green Bay (11/17), caught a 31-yard pass in the third quarter to become the Titans' only tight end since the start of the 2000 season to have a reception of at least 30 yards in three consecutive games.

> Against Cincinnati (11/27), caught three passes for 35 yards, including a 17-yard grab to convert a third-and-one during a scoring drive in the fourth quarter.

At Philadelphia (12/4), led the team and established career highs through 12 games with four receptions and 68 receiving yards. With a 41-yard reception in the second quarter, he became the second NFL tight end in 2022 to record his fourth catch of at least 30 yards, joining Kansas City's Travis Kelce (five). It was Okonkwo's fourth such play in a five-game span. He added two tackles on special teams.

> Against Jacksonville (12/11), posted 45 yards and a touchdown on a team-high six receptions. He scored his second career touchdown on a 10-yard pass from Ryan Tannehill in the first quarter. In the fourth quarter, he caught a pass from Tannehill to score the team's first two-point conversion of the season.

Okonkwo's 2022/Career Re	egular Season Statistics:
--------------------------	---------------------------

Year	Team	GP	GS	Rec	Yds	Avg	Lg	TD
2022	Ten	14	6	25	374	15.0	48	2

Okonkwo's Regular Season Single-Game Highs: Receptions - 6 vs. Jacksonville (12/11/22) Receiving Yards - 68 at Philadelphia (12/4/22) Long Reception - 48 at Kansas City (11/6/22) Receiving Touchdowns - 1 (Twice, last vs. Jacksonville, 12/11/22)

Okonkwo's Career College Statistics:

Year	Team GP	GS	Rec	Yds	Avg	Lg	TD
2018	Maryland 12	4	6	69	11.5	25	1
2019	Maryland 12	3	19	201	10.6	23	2
2020	Maryland 0	0	0	0	-	-	0
2021	Maryland 13	13	52	447	8.6	32t	5
Totals	37	20	77	717	9.3	32t	8

MORE TITANS TIGHT ENDS

86 - TE KEVIN RADER

6-4, 250, 2nd Year, Youngstown State

> Kevin Rader was signed by the Titans to the practice squad on Sept. 1, 2022 and signed to the 53-man roster on Sept. 22, 2022.

➢ Prior to joining the Titans, Rader appeared in seven career NFL games, all with the Pittsburgh Steelers. His totals included two receptions for eight yards and three special teams tackles.



In 2021, Rader registered six games played, one start and two receptions for eight yards with the Steelers.

> After originally entering the NFL as an undrafted free agent with the Green Bay Packers in 2018, Rader spent the majority of 2019 and 2020 on the Steelers practice squad.

> A native of Pittsburgh, Pa., Rader played 42 games for Youngstown State University, totaling 44 receptions for 601 yards and four touchdowns during his college career.

2022 Game Notes:

> Against Las Vegas (9/25), made his Titans debut.

> At Washington (10/9), led the team with a career-high three special teams tackles.

87 - TE GEOFF SWAIM

6-4, 260, 7th Year, Texas

> Swaim was signed by the Titans prior to the start of the 2020 season.

➢ In 2021, he established career highs with 16 games played, 16 starts, 31 receptions and three touchdown catches. His 210 receiving yards ranked second in his career. He also started the team's divisional playoff contest.



Originally a seventh-round pick by the Cowboys in the 2015 NFL Draft, Swaim played in 43 total games over five seasons with the Cowboys (2015-18) and the Jaguars (2019). His career totals in that time included 48 catches for 401 yards and a touchdown in his career.

➢ In 2020, he appeared in 10 games (eight starts) in his first season in Tennessee. He produced nine receptions for 83 yards and one touchdown and helped block for Derrick Henry's 2,027-yard rushing season. Swaim started one playoff game with one reception for five yards.

> As a senior at the University of Texas, he started all 13 games, spending most of his time helping block for a running game that rushed for 1,786 yards and seven touchdowns. He totaled 13 catches for 84 yards.

> A native of Chico, Calif., Swaim played at Butte College in Oroville, Calif., for two years prior to transferring to Texas.

2022 Game Notes:

> Against New York Giants (9/11), tied for second on the team with three receptions, totaling 19 yards.

> Against Las Vegas (9/25), totaled 19 yards and a touchdown on three receptions. He registered his first touchdown catch of the season on a twoyard pass from Ryan Tannehill in the first quarter.



TITANS WIDE RECEIVERS

No.	Name	Ht	Wt	Ехр	College
80	Board, C.J. (IR)	6-1	181	4	Chattanooga
16	Burks, Treylon	6-2	225	R	Arkansas
19	Conley, Chris	6-3	205	8	Georgia
8	Hollister, Cody (IR)	6-4	220	3	Arkansas
13	McMath, Racey	6-3	217	2	Louisiana State
18	Philips, Kyle (IR)	5-11	189	R	UCLA
15	Westbrook-Ikhine, Nick	6-2	211	3	Indiana
2	Woods, Robert	6-0	195	10	Southern California

#16 • WR TREYLON BURKS

6-2, 225, Rookie, Arkansas <u>Click for complete bio</u>

Wide receiver **TreyIon Burks** was selected by the Titans in the first round (18th overall) of the 2022 NFL Draft.

In three seasons (2019-21) at the University of Arkansas, Burks appeared in 32 career games with 30 starts. He totaled 146 receptions for 2,399 yards and 18 touchdowns to go along with 32 rushing



attempts for 222 yards and one score. He returned 13 punts for 134 yards (10.3-yard average) and returned 11 kickoff returns for 226 yards (20.5 avg.).

At the conclusion of his collegiate career, he ranked sixth in Razorbacks history in career receptions and receiving yards, and his touchdown reception total tied for fifth all-time. He set an Arkansas record with 10 career 100-yard receiving games, including a school-record six 100-yard receiving performances in his final year.

Burks earned All-SEC honors in each of his three seasons: in 2019, second-team All-SEC as a returner and All-Freshman as a receiver; second-team All-SEC in 2020; and first-team All-SEC in 2021.

The Warren, Ark., native was drafted with the highest pick of any Arkansas player since **Darren McFadden** was taken fourth overall in 2008, and Burks was the first Arkansas wide receiver to be selected in the first round since **Matt Jones** was taken 21st overall by Jacksonville in 2006.

As a junior in 2021, Burks was named first-team All-SEC after totaling 66 receptions (seventh in the SEC) for 1,104 yards (fourth) and 11 touchdowns (fourth). His 92.0 receiving yards per game ranked third in the SEC behind only **Jameson Williams** (104.8) and **Wan'Dale Robinson** (102.6).

As a sophomore in 2020, he was named second-team All-SEC after contributing 51 receptions for 820 yards and seven touchdowns. His 91.1 receiving yards per game ranked third in the SEC behind only **Elijah Moore** (149.1) and **DeVonta Smith** (142.8).

2022 Game Notes:

➤ Against New York Giants (9/11), made his NFL debut and caught three passes for 55 yards. He tied for second place on the team in receptions. Since 1970, his 55 receiving yards ranked sixth among Titans/Oilers rookies and first-year players in a Week 1 game. He picked up 20 yards and a first down on his first NFL reception in the first quarter. The catch led to a Titans touchdown on the next play. He also recorded a 27-yard catch in the third quarter.

> At Buffalo (9/19), registered his first career start. He led the team with 47 receiving yards and tied for the team lead with four receptions.

> Against Las Vegas (9/25), caught one pass for 13 yards and added eight yards on a rushing attempt.

> At Indianapolis (10/2), caught two passes for 14 yards and added a four-yard rushing attempt for a first down before exiting the contest with an injury in the fourth quarter.

Placed on injured reserve on Oct. 8, 2022.

> Activated from injured reserve on Nov. 12, 2022.

> Against Denver (11/13), returned to action after missing four games on injured reserve. He totaled 24 yards on three receptions, including a 15-yard grab.



> At Green Bay (11/17), led the team and established career highs with seven receptions and 111 receiving yards to notch his first career 100-yard receiving game. He posted a 43-yard reception to convert a third down in the first quarter. Late in the fourth quarter, he helped cement the outcome with a career-long 51-yard catch, allowing the offense to run out the clock on the ensuing set of downs. He became the team's first rookie since A.J. Brown in 2019 to record a 100-yard receiving game.

➤ Against Cincinnati (11/27), tied for the team lead with four receptions and finished second on the team with 70 receiving yards. In the second quarter, he scored his first NFL touchdown by recovering the ball in the end zone after it was fumbled by Derrick Henry. Burks was the first Titans offensive player to recover a fumble in the end zone for a touchdown since tight end Anthony Firkser against Houston on Nov. 21, 2021. He caught a 51-yard pass from Ryan Tannehill in the third quarter to tie his career long and give him consecutive games with a 51-yard catch. He became the team's first player since A.J. Brown in 2019 (Dec. 8-15) and the NFL's fourth player in 2022 to have a catch of at least 50 yards in back-to-back games.

> At Philadelphia (12/4), started and recorded his first NFL touchdown reception on a 25-yard pass from Ryan Tannehill in the first quarter. It was his second consecutive week to score a touchdown after recovering a fumble in the end zone the previous week against Cincinnati. Burks was forced to exit the game after the play with an injury.

> Against Jacksonville (12/11) and at Los Angeles Chargers (12/18), he was inactive with a concussion.

Burks' 2022/Career Regular Season Statistics:

Year	Team	GP	GS	Rec	Yds	Avg	Lg	TD
2022	Ten	8	4	25	359	14.4	51	1

Burks' Regular Season Single-Game Highs:

Receptions - 7 at Green Bay (11/17/22) Receiving Yards - 111 at Green Bay (11/17/22) Long Reception - 51 (Twice, last vs. Cincinnati, 11/27/22) Receiving Touchdowns - 1 at Philadelphia (12/4/22)

Burks' Career College Statistics:

Year	Team	GP	GS	Rec	Yds	Avg	Lg	TD
2019	Ark	11	9	29	475	16.4	38	0
2020	Ark	9	9	51	820	16.1	68t	7
2021	Ark	12	12	66	1,104	16.7	91t	11
Totals		32	30	146	2,399	16.4	91t	18

#15 • WR NICK WESTBROOK-IKHINE

6-2, 211, 3rd Year, Indiana <u>Click for complete bio</u>

Wide receiver **Nick Westbrook-Ikhine** is in his third NFL season in 2022. He was originally signed by the Titans as a rookie free agent on May 7, 2020.

In 2021, Westbrook-Ikhine appeared in 16 games with seven starts. He ranked second on the team and set career highs with 38 receptions, 476 receiving yards and four touchdown catches, and he

added three tackles on special teams. Westbrook-Ikhine was named the team's 2021 recipient of the Ed Block Courage Award.

As a rookie in 2020, he appeared in 14 games with one start and totaled three receptions for 33 yards, two special teams tackles and one reception for a two-point conversion. In one playoff game, he registered two catches for 17 yards and a special teams tackle.

A native of Lake Mary, Fla., he appeared in 52 games with 36 starts at Indiana University, where he totaled 144 receptions for 2,226 yards with 16 touchdowns over four seasons. He ranked sixth in school history in catches, seventh in yardage and touchdowns, and tied for seventh in 100-yard receiving games (six). He became the seventh Hoosier to reach 125 receptions and 2,000 yards. As a senior in 2019, he caught 42 passes for 572 yards and five touchdowns.

2022 Game Notes:

- Against New York Giants (9/11), caught one pass for 13 yards.
 At Buffalo (9/19), registered one reception for 13 yards to help set up a
- Titans touchdown on the following play.
- Against Las Vegas (9/25), caught three passes for 40 yards (long of 15), earning a first down on each of his receptions.

> At Washington (10/9), led the team with 72 receiving yards on a pair of receptions. He helped set up the go-ahead touchdown with a 61-yard reception in the third quarter, tallying the longest catch of his career.

> Against Denver (11/13), led the team and set career highs with 119 yards and two touchdowns on five receptions (tied for team lead). It was his second career 100-yard receiving game. In the first quarter, he gained 25 yards on a catch. In the second quarter, he caught a nine-yard touchdown pass from Ryan Tannehill to cap a drive in which he totaled three catches for 31 yards. In the third quarter, he recorded a career-long 63-yard touchdown pass on a flea-flicker, topping his previous long of 61 yards at Washington on Oct. 9, 2022. It was the team's longest reception since Corey Davis' 75-yard touchdown against Detroit on Dec. 20, 2020.

> At Green Bay (11/17), caught two passes for 28 yards, including a 19-yarder.

> Against Cincinnati (11/27), tied for the team lead with four receptions for 58 yards, including a 25-yard catch in the first quarter and a 20-yard reception in the second quarter.

> At Philadelphia (12/4), caught one pass for four yards.

> Against Jacksonville (12/11), totaled 23 yards and a touchdown on three receptions. He caught a two-yard touchdown pass from Ryan Tannehill in the fourth quarter. It was his third touchdown catch of 2022 and his seventh career touchdown reception.





Westbr	Westbrook-Ikhine's Career Regular Season Statistics:									
Year	Team	GP	GS	Rec	Yds	Avg	Lg	TD		
2020	Ten	14	1	3	33	11.0	19	C		
2021	Ten	16	7	38	476	12.5	46	4		
2022	Ten	14	11	22	370	16.8	63t	3		
Totals		44	19	63	879	14.0	63t	7		

Westbrook-Ikhine's Career Postseason Statistics:

Year	Team	GP	GS	Rec	Yds	Avg	Lg	TD
2020	Ten	1	0	2	17	8.5	12	0
2021	Ten	1	0	0	0	-	0	0
Totals		2	0	2	17	8.5	12	0

Westbrook-Ikhine's Regular Season Single-Game Highs: Receptions - 7 vs. Houston (11/21/21) Receiving Yards - 119 vs. Denver (11/13/22) Long Reception - 63t vs. Denver (11/13/22) Receiving Touchdowns - 2 vs. Denver (11/13/22)

Westbrook-Ikhine's Playoff Single-Game Highs:

Receptions - 2 vs. Baltimore (1/10/21) Receiving Yards - 17 vs. Baltimore (1/10/21) Long Reception - 12 vs. Baltimore (1/10/21)

#2 • WR ROBERT WOODS

6-0, 195, 10th Year, Southern California Click for complete bio

NOT

Wide receiver Robert Woods is in his 10th NFL season and his first campaign with the Titans in 2022. He was acquired in a March 2022 trade in which the Titans sent a 2023 sixth-round draft pick to the Los Angeles Rams in exchange for Woods.



Prior to arriving in Tennessee, Woods produced 570 receptions for 7,077 yards with 35 touchdown

catches in 125 career games. He added 74 rushing attempts for 507 yards and five scores

Woods entered the league as a second-round pick of the Buffalo Bills in the 2013 NFL Draft out of Southern California and spent his first four NFL seasons with the club. In 57 games with the Bills, he caught 203 passes for 2,451 yards and 12 touchdowns.

In 2017, he went to Los Angeles as an unrestricted free agent and in the next five years totaled 367 receptions for 4,626 yards and 23 receiving for the Rams, culminating with the Rams' Super Bowl LVI championship to conclude the 2021 season.

Woods missed the final eight games of the 2021 regular season and the entire postseason due to a knee injury, but prior to being placed on injured reserve he registered 45 catches for 556 yards and four touchdowns.

In 2020, Woods tied a career-best with 90 receptions for 936 yards with six touchdowns. It was his second consecutive season with 90 catches after reaching the mark in 2019.

In 2018, Woods posted 86 receptions for a career-high 1,219 yards with six touchdowns in his first season with the Rams. His six touchdown catches also established a career high.

The Gardena, Calif., native started all 38 games in his three-year career at the University of Southern California and finished his career as the Trojans' all-time leader with 252 receptions. He placed eighth in program history with 2,930 receiving yards and second with 32 receiving touchdowns.

2022 Game Notes:

> Against New York Giants (9/11), made his Titans debut and caught one pass for 13 yards in the first quarter.

> At Buffalo (9/19), tied for the team lead with four receptions for 39 yards, including a 17-yard catch.

> Against Las Vegas (9/25), led the team with 85 receiving yards on four catches, including a 41-yard reception in the first quarter. He also handled punt returns, totaling 21 yards on one attempt. His 85 receiving yards made up his highest total since a 98-yard outing against the Titans as a member of the Los Angeles Rams on Nov. 7, 2021.

> At Indianapolis (10/2), tied for the team lead with four receptions for 30 yards, including a touchdown catch. He scored his first touchdown in a Titans uniform on a seven-yard pass from Ryan Tannehill in the first quarter.



> At Washington (10/9), tied for the team lead with four receptions for 37 yards, producing his fourth consecutive game with at least four receptions. Against Indianapolis (10/23), tied for the team lead with three receptions ≻ for 26 yards.

> At Houston (10/30), led the team with two receptions and 26 receiving yards, and he totaled 40 yards on four punt returns, including a 16-yarder that was the second-longest punt return of his career. Late in the fourth quarter, he recovered an onside kick late to seal the victory.

- > At Kansas City (11/6), returned two punts for 11 yards.
- Against Denver (11/13), caught two passes for 10 yards. \geq

> At Green Bay (11/17), registered six receptions for 69 yards, including a 32-yard catch in the third quarter that was the 600th reception of his NFL career. The catch led to a Titans touchdown three plays later. It was his 37th career game with at least six catches.

- > Against Cincinnati (11/27), posted two receptions for 16 yards.
- At Philadelphia (12/4), caught one pass for six yards.

Against Jacksonville (12/11), caught five passes for 49 yards, including an 18-yard catch on the team's opening drive that led to a touchdown three plays later.

At Los Angeles Chargers (12/18), posted two catches for 12 yards.

Woods' Career Regular Season Statistics:

Year	Team	GP	GS	Rec	Yds	Avg	Lg	TD
2013	Buf	14	14	40	587	14.7	57	3
2014	Buf	16	15	65	699	10.8	37	5
2015	Buf	14	9	47	552	11.7	37	3
2016	Buf	13	10	51	613	12.0	34	1
2017	LAR	12	11	56	781	13.9	94t	5
2018	LAR	16	16	86	1,219	14.2	39t	6
2019	LAR	15	15	90	1,134	12.6	48	2
2020	LAR	16	16	90	936	10.4	56t	6
2021	LAR	9	9	45	556	12.4	28	4
2022	Ten	14	12	40	418	10.5	41	1
Totals		139	127	610	7,495	12.3	94t	36

Woods' Career Postseason Statistics:

Year	Team	GP	GS	Rec	Yds	Avg	Lg	TD
2017	LAR	1	1	9	142	15.8	38	0
2018	LAR	3	3	17	172	10.1	18	0
2020	LAR	2	2	12	96	8	20	1
2021	LAR	0	0	In	jured Re	eserve		
Playoff	Totals	6	6	38	410	10.8	38	1

Woods' Regular Season Single-Game Highs:

Receptions - 13 (Twice, last at Arizona 12/1/19)

Receiving Yards - 172 at Arizona (12/1/19)

Long Reception - 94t vs. Houston (11/12/17)

Receiving Touchdowns - 2 (Three times, last vs. L.A. Chargers, 9/23/18) Rushes - 4 (Twice, last vs. Chicago, 10/26/20)

Rushing Yards - 53 at Seattle (10/7/18)

Long Rush - 56 at Seattle (10/7/18)

Rushing Touchdowns - 1 (Five times, last at Houston, 10/31/21)

EAM NOTES



2021 RECAP

DRAFI

Woods' Playoff Single-Game Highs:

Receptions - 9 vs. Atlanta (1/6/18) Receiving Yards - 142 vs. Atlanta (1/6/18) Long Reception - 38 vs. Atlanta (1/6/18) Receiving Touchdowns - 1 at Seattle (1/9/21) Rushes - 2 at New Orleans (1/20/19) Rushing Yards - 9 vs. Dallas (1/12/19) Long Rush - 9 vs. Dallas (1/12/19)

RECEPTIONS PER GAME, 2017–2021

During his five-year tenure with the Los Angeles Rams, Robert Woods registered 367 catches for 4,626 yards and 23 touchdowns in 68 games. His 5.4 receptions per game tied for the 11th-best figure in the NFL among qualifiers during that time (minimum 50 games).

Most receptions per game, 2017-2021 (minimum 50 games):

				Receptions	
Play	yer	Games	Receptions	per Game	
1.	Michael Thomas	55	418	7.6	
2.	Davante Adams	71	506	7.1	
3.	DeAndre Hopkins	72	472	6.6	
4.	Keenan Allen	78	509	6.5	
5.	Christian McCaffre	y 58	357	6.2	
	Travis Kelce	78	480	6.2	
7.	Cooper Kupp	71	433	6.1	
8.	Stefon Diggs	77	459	6.0	
9.	Julio Jones	66	382	5.8	
10.	Tyreek Hill	75	418	5.6	
11.	Robert Woods	68	367	5.4	
	Adam Thielen	70	375	5.4	

7,000 RECEIVING/500 RUSHING YARDS

In 2021, Robert Woods moved past the 7,000-yard career receiving mark and the 500-yard career rushing mark. In doing so, he joined Jerry Rice and Andre Reed as the only wide receivers since the 1970 NFL-AFL merger to reach both numbers in a career.

Wide receivers from 1970 to 2021 with 7,000 receiving yards and 500 rushing yards:

	Receiving	Rushing	
Years	Yards	Yards	
1985–2004	22,895	645	
1985–2000	13,198	500	
2013–2021	7,077	507	
	1985–2004 1985–2000	YearsYards1985–200422,8951985–200013,198	YearsYardsYards1985–200422,8956451985–200013,198500

MORE TITANS WIDE RECEIVERS

80 - WR C.J. BOARD

6-1, 181, 4th Year, Chattanooga

> The Titans signed C.J. Board to the team's practice squad during Week 7 of the 2022 season and promoted him to the 53-man roster in Week 11. > Board was originally signed by the Baltimore Ravens as an undrafted free agent after the 2017 NFL Draft.



> Prior to joining the Titans, he totaled 17 career receptions for 183 yards, three punt returns for 39

yards (13.0 avg.), and 13 kickoff returns for 127 yards (9.8).

> From 2020 to 2021, he played in 20 games for the New York Giants, recording 15 receptions for 152 yards with four special teams tackles.

> He has also spent time with the Cleveland Browns (2018) and Jacksonville Jaguars (2019).

> A native of Clarksville, Tenn., he appeared in 47 games over four seasons at Chattanooga (2013-16), where he totaled 146 receptions for 2,032 yards and 10 touchdowns. As a senior (2016), he caught 46 passes for 725 yards and five touchdowns.

> 2022 Game Notes:

> Against Denver (11/13), saw action for the first time in a Titans uniform and returned four punts for 51 yards (12.8 avg.), including a 17-yard return in the first quarter. He also caught a Ryan Stonehouse punt on the coverage unit to down the ball at Denver's six-yard line in the first quarter.

> At Philadelphia (12/4), averaged 10.5 yards on four punt returns and 20.7 yards on three kickoff returns. He also caught one pass for six yards and downed a Titans punt at Philadelphia's four-yard line.

Placed on injured reserve on Dec. 17.

19 - WR CHRIS CONLEY

6-3, 205, 8th Year, Georgia

> Chris Conley initially joined the Titans off the Kansas City Chiefs' practice squad on Oct. 25, 2022. He was released by the Titans on Nov. 16, re-signed to the practice squad on Nov. 21, and then re-signed to the 53-man roster on Dec. 10.



Prior to joining the Titans, he totaled 102 games and 62 starts during his time with the Chiefs (2015-18), Jacksonville Jaguars (2019-20) and

Houston Texans (2021-22), totaling 213 receptions for 2,807 yards and 15 touchdowns.

He also appeared in five total playoff games before arriving in Tennessee (two starts), totaling eight receptions

> In 2021, he appeared in 16 games for the Texans with 10 starts and tallied 22 catches for 323 yards and a pair of touchdowns.

> With the Jaguars in 2019, he set career highs with 47 receptions and 775 receiving yards and matched his career high of five touchdowns.

> A native of Dallas, Ga., he played four seasons at the University of Georgia and totaled 177 receptions for 1,938 yards and 20 touchdowns. 2022 Game Notes:

> Against Jacksonville (12/11), registered a 27-yard reception during a touchdown drive in the fourth guarter.

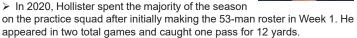
> At Los Angeles Chargers (12/18), established a season high with three receptions for 19 yards.

8 - WR CODY HOLLISTER

6-4, 216, 3rd Year, Arkansas

Cody Hollister joined the Titans in 2019 and has spent most of his time since then on the team's practice squad and active roster.

> In 2021, he spent the final seven games of the regular season and the postseason on the Titans practice squad. He appeared in three games with one start, totaling 33 yards on four receptions.



He initially signed with the Titans as a free agent following a tryout during 2019 rookie minicamp. During the 2019 season he appeared in five games and posted two catches for 13 yards on the season.

> Originally signed by the New England Patriots as an undrafted free agent following the 2017 NFL Draft.

> The Bend, Ore., native played in 29 games with 12 starts at Arkansas and caught 27 passes for 342 yards and a touchdown. Also rushed twice for 48 yards and one score.

2022 Game Notes:

> Against Indianapolis (10/23), tied his career high with two receptions and set a new career high with 32 receiving yards. It was his third career game with a pair of receptions (last at New England on Nov. 28, 2021). His previous single-game high for receiving yards was 22 at New England on Nov. 28, 2021. He recorded the longest catch of his career on a 27-yard pass from Ryan Tannehill in the first quarter, leading to a Titans field goal. His previous long reception was a 22-yarder at New England on Nov. 28, 2021.

Placed on injured reserve on Dec. 5, 2022.

13 - WR RACEY McMATH

6-3, 217, 2nd Year, Louisiana State

> The Titans selected Racey McMath with the 205th overall pick in the sixth round of the 2021 NFL Draft. In 2021, he caught two passes for eight yards and added four special teams tackles in nine games.

> A native of New Orleans, La., he spent four seasons at LSU, appearing in 34 total games with six starts, 33 receptions for 522 yards and four touchdowns. He was a key contributor during the Tigers' 2019 national championship campaign.

> As a senior (2020), started all six games in which he appeared and caught 14 passes for 195 yards and one touchdown. Added a pair of special teams tackles and a forced fumble.







TennesseeTitans.com/Media

In 2019, he appeared in 14 games producing career highs with 17 receptions, 285 receiving yards and three touchdowns during a national championship season.

He is a native of New Orleans, La.

2022 Game Notes:

- Placed on injured reserve on Aug. 31, 2022.
- Activated from injured reserve on Dec. 10, 2022.

18 - WR KYLE PHILIPS

5-11, 189, Rookie, UCLA

The Titans selected Kyle Philips with the 163rd overall pick in the fifth round of the 2022 NFL Draft.
 Started 23 of his 34 games during a four-year career at UCLA, where he totaled 163 receptions for 1,821 yards and 17 touchdowns. He added 25 punt returns for 496 yards (19.8 avg.) with two touchdowns.



 \succ He registered at least one reception in 32 of his 34 college games, including a streak of 29 consecutive games with at least one catch to end his career.

> At the end of his UCLA career, he ranked fourth on the school's all-time career receptions list. He was the first Bruin to lead the team in receptions in three straight seasons since Craig Bragg from 2001 to 2004.

> As a junior in 2021, he led the Bruins in receptions (59), receiving yards (739) and receiving touchdowns (10). He also led the team in punt returns (nine) and punt return average (22.6).

> As a redshirt freshman in 2019, he posted a career-high 60 receptions for 681 yards and five touchdowns.

> He is a native of San Marcos, Calif.

2022 Game Notes:

Against New York Giants (9/11), made his NFL debut and led the team with six receptions and 66 receiving yards. He added four punt returns for 62 yards and a 15.5-yard average. On the first punt return of his career in the first quarter, he gained 46 yards. In the third quarter, he registered his first career reception for 20 yards, and he added a 21-yard catch in the fourth quarter. Among all Titans/Oilers rookies since 1970, his six receptions tied Corey Davis (six receptions against Oakland on Sept. 10, 2017) for the second-best total in a Week 1 game, behind only Tajaé Sharpe's seven receptions against Minnesota on Sept. 11, 2016. Also since 1970, Philips' 66 receiving yards ranked fifth among franchise rookies in a Week 1 game. Placed on injured reserve on Oct. 25, 2022.

T

TITANS OFFENSIVE LINEMEN

CENTERS

	CENTERS						
No.	Name	Ht	Wt	Exp	College		
60	Jones, Ben	6-3	308	11	Georgia		
62	Levin, Corey	6-4	307	4	Chattanooga		
GU/	ARDS						
No.	Name	Ht	Wt	Exp	College		
55	Brewer, Aaron	6-1	295	3	Texas State		
64	Davis, Nate	6-3	316	4	Charlotte		
73	Jones, Jamarco (IR)	6-4	293	5	Ohio State		
75	Radunz, Dillon	6-6	301	2	North Dakota State		
70	Roos, Jordan	6-3	302	3	Purdue		
TAC	KLES						
No.	Name	Ht	Wt	Exp	College		
61	Clark, Le'Raven	6-5	319	7	Texas Tech		
71	Daley, Dennis	6-6	326	4	South Carolina		
77	Lewan, Taylor (IR)	6-7	309	9	Michigan		
78	Petit-Frere, Nicholas	6-5	316	R	Ohio State		

#55 • G/C AARON BREWER

6-1, 295, 3rd Year, Texas State <u>Click for complete bio</u>

Aaron Brewer is in his third NFL season in 2022. He was signed by the Titans as an undrafted free agent on May 7, 2020.

In 2021, he appeared in 12 games with a career-high five starts, including three starts at right guard and two starts at left guard. As a rookie in 2020, he appeared in 12 games



with one start at left guard (Nov. 22 at Baltimore) before landing on reserve/ COVID-19 for the postseason.

The Dallas, Texas, native appeared in 48 games with 47 consecutive starts in four seasons at Texas State. During his college career, he started at least five games at every position on the offensive line. He totaled eight starts at left tackle, seven starts at left guard, 15 starts at center, five starts at right guard and 12 starts at right tackle.

As a senior, he started all 12 contests at right tackle and earned All-Sun Belt second-team recognition. He was the highest-graded offensive lineman in the Sun Belt Conference (82.8) by Pro Football Focus, surrendering just three combined sacks and hits in 496 snaps in pass protection.

Brewer's Career Regular Season Games Played/Games Started:

Year	Team	GP	GS	Starts by Position
2020	Ten	12	1	LG-1
2021	Ten	12	5	LG-2, RG-3
2022	Ten	14	14	LG-12, C-2
NFL To	tals	38	20	LG-15, RG-3, C-2

Brewer's Career Postseason Games Played/Games Started:

Year	Team	GP	GS	Starts by Position
2020	Ten	0	0	-
2021	Ten	1	0	
Playof	f Totals	1	0	

#64 • G NATE DAVIS

6-3, 316, 4th Year, Charlotte Click for complete bio

Nate Davis is in his fourth NFL season in 2022. He was selected by the Titans in the third round (82nd overall) of the 2019 NFL Draft.

Davis started 14 games at right guard in 2021, giving him 42 starts in his first three NFL seasons. Additionally, he started each of the club's five playoff games from 2019 to 2021. He helped the Titans

finish fifth in the NFL in rushing in 2021 (141.4 rushing yards per game), marking the third consecutive season the Titans ranked in the top five in rushing.

Davis was a part of a 2020 offense that tied for the second-overall ranking in the NFL (396.4 yards per game), finished second in rushing (168.1), and allowed the sixth-fewest sacks (25). Davis helped pave the way for Derrick Henry to produce the NFL's eighth all-time 2,000-yard rushing season (2,027).

As a rookie in 2019, Davis played in 13 games with 12 starts at right guard. It was the highest number of starts at guard by a Titans rookie since Chance Warmack's 16 starts in 2013. He also started all three of the team's postseason games.

In four seasons at Charlotte (2015-18), Davis appeared in 41 career games with 37 starts. A four-year starter on the offensive line, Davis started at guard from 2015-17 before switching to right tackle for his senior season in 2018.

He is a native of Ashburn, Va.

Davis' Career Regular Season Games Played/Games Started:

Year	Team	GP	GS	Starts by Position	
2019	Ten	13	12	RG-12	
2020	Ten	16	16	RG-16	
2021	Ten	14	14	RG-14	
2022	Ten	12	12	RG-12	
NFL To	tals	55	54	RG-54	

Davis' Career Postseason Games Played/Games Started:

Year	Team	GP	GS	Starts by Position	
2019	Ten	3	3	RG-3	
2020	Ten	1	1	RG-1	
2021	Ten	1	1	RG-1	
Playof	f Totals	5	5	RG-5	

#60 • C BEN JONES

6-3, 303, 11th Year, Georgia Click for complete bio

Center Ben Jones is in his 11th NFL season and his seventh campaign with the Titans in 2022. He was signed as an unrestricted free agent on March 10, 2016.

From 2012 through 2021, Jones appeared in 160 of 161 possible regular season games, including starts in all but one game during his first

six seasons in Tennessee. During those six seasons in Tennessee (2016-21), he was one of only eight offensive linemen to start at least 96 of a possible 97 games. He finished the 2021 campaign with an active streak of 40 consecutive starts, ranking third among centers.

Jones started all 17 games in 2021 and helped the Titans finish fifth in the NFL in rushing (141.4 rushing yards per game), marking the fifth time in his six seasons in Tennessee that he helped the offense rank in the top five in rushina.

From 2016 through 2021, the Titans averaged 137.7 rushing vards per game, posting the second-highest average in the NFL behind only the Baltimore Ravens (150.6). The Titans joined the Dallas Cowboys and Indianapolis Colts as the only teams in those six seasons to produce four individual 1,000-yard rushing seasons—three by **Derrick Henry** and one by DeMarco Murray.

In 2020, Jones started every game at center and was a part of an offense that tied for the second-overall ranking in the NFL (396.4 yards per game), finished second in rushing (168.1), and allowed the sixth-fewest



TEAM NOTES sacks (25). He helped pave the way for Henry to produce the NFL's eighth

GAME PREVIEW

all-time 2,000-yard rushing season (2,027). In 2019, Jones captained an offensive line that helped Henry win the

NFL's rushing title (1,540 yards). He started all three playoff games en route to an AFC Championship Game appearance. On Dec. 12, 2019, Jones was named the Titans nominee for the Walter Payton NFL Man of the Year Award. Considered one of the league's most

prestigious honors, the award recognizes an NFL player for outstanding community service activities off the field, as well as excellence on the field. On Nov. 3, 2019, Jones' streak of 120 consecutive games played

and 88 consecutive starts came to an end when he was deactivated with a concussion. At the time, Jones' consecutive games streak tied Kansas City's Mitchell Schwartz for the longest active streak in the NFL among offensive linemen, and his starting streak ranked first in the NFL among all centers.

Jones started all 16 games at center in 2018, registering a start in every contest for the fifth consecutive season, dating back to his third year in Houston (2014).

In his first year in Tennessee, Jones played a key role in an offensive turnaround. He was a key cog in helping the Titans finish 11th overall in offense, third in rushing and tied for seventh in fewest sacks allowed.

Jones was originally selected by the Houston Texans in the fourth round (99th overall) of the 2012 NFL Draft. Over the following four seasons, he started contests at center and both guard spots. He was a starter on two playoff teams in Houston (2012 and 2015).

In 2015, Jones started every game at center, extending his streak of consecutive regular season games played to 64, which was the secondlongest active streak among NFL centers at the conclusion of the season.

A native of Centreville, Ala., Jones attended the University of Georgia, where his 49 total starts ranked third in school annals. He was a two-time All-SEC selection by the league's coaches and was named to Georgia's Team of the Decade. As a senior (2011), the team captain earned All-SEC first-team honors.

Jones' Career Regular Season Games Played/Games Started:

301163	Galeel I	<u>vegula</u>	i Jeas	<u>m</u> Games Flayeu/Games Start
Year	Team	GP	GS	Starts by Position
2012	Hou	16	10	RG-10
2013	Hou	16	1	RG-1
2014	Hou	16	16	LG-16
2015	Hou	16	16	C-16
2016	Ten	16	16	C-16
2017	Ten	16	16	C-16
2018	Ten	16	16	C-16
2019	Ten	15	15	C-15
2020	Ten	16	16	C-16
2021	Ten	17	17	C-17
2022	Ten	12	12	C-12
NFL To	otals	172	151	C-124, LG-16, RG-11
2020 2021 <u>2022</u>	Ten Ten Ten	16 17 12	16 17 12	C-16 C-17 C-12

Jones' Career Postseason Games Played/Games Started:

001100	<u>-</u>	00100	<u>accii</u> 00	
Year	Team	GP	GS	Starts by Position
2012	Hou	2	2	RG-2
2015	Hou	1	1	C-1
2017	Ten	2	2	C-2
2019	Ten	3	3	C-3
2020	Ten	1	1	C-1
2021	Ten	1	1	C-1
Playof	f Totals	10	10	C-8, RG-2



ROSTERS

STATISTICS

PLAYER NOTES

Year

2017

2019

2020

2021

#77 • T TAYLOR LEWAN

6-7, 309, 9th Year, Michigan Click for complete bio

Tackle Taylor Lewan is in his ninth NFL season in 2022. He was selected by the Titans with the 11th overall pick of the 2014 NFL Draft.

Lewan was placed on injured reserve on Sept. 24, 2022, two games into the season.

In 2021, Lewan returned from a season-ending injury in 2020 to start in 13 games. He helped the

Titans finish fifth in the NFL in rushing (141.4 rushing yards per game), marking the fifth time during his career in Tennessee that the offense ranked in the top five in rushing.

During the franchise's "Titans era," beginning in 1999, Lewan's 98 starts at the conclusion of 2021 ranked ninth for the club. Among Titans offensive linemen, only Michael Roos (148), Benji Olson (139), David Stewart (116) and Brad Hopkins (101) had more starts than Lewan from 1999 through 2021.

Lewan's 2020 season was cut short after he was placed on injured reserve on Oct. 19, 2020, one day after suffering a knee injury against the Houston Texans. He started each of the team's first five games of the season.

In 2019, Lewan registered 12 starts during the regular season, anchoring an offensive line that helped running back Derrick Henry win the NFL's rushing title (1,540 yards). He started all three playoff games, including the AFC Championship Game.

Lewan was named to the Pro Bowl for the third consecutive season in 2018. He played and started in 15 of the team's 16 games at left tackle, marking his fourth consecutive season with at least 15 starts.

In 2017, Lewan became the team's first offensive lineman to make multiple Pro Bowls since center Kevin Mawae from 2008-2009. Lewan started all 16 games for the second consecutive season in 2017 and added starts in both postseason contests.

In 2016, Lewan started all 16 games for the first time. The left tackle was the anchor a line that helped the Titans finish 11th overall in offense, third in rushing and tied for seventh in fewest sacks allowed.

In 2015, Lewan started the first 15 games of the season at left tackle before missing the finale with a concussion.

As a rookie in 2014, Lewan played in 11 games with six starts before suffering an ankle injury. He played as a reserve for the first five games and then started in six consecutive contests before the injury caused him to be inactive the final five weeks. For his efforts, Lewan was named to the Pro Football Writers of America All-Rookie Team.

In four seasons at Michigan, Lewan appeared in 50 games with 48 starts at left tackle. He started the final 41 games of his career and was named the Big Ten Conference Offensive Lineman of the Year in 2012 and 2013. As a senior in 2013, he started all 13 games at left tackle for the third consecutive season and was named second-team Associated Press All-American

At the 2014 NFL Scouting Combine, he ran the 40-yard dash in 4.87 seconds, beating all other offensive linemen in his class and clocking the fourth-fastest time among offensive linemen in the last five years (2010-14). He also ranked among the top offensive linemen at the 2014 combine in the broad jump (first at nine feet, nine inches), vertical jump (tied for third at 30.5 inches) and three-cone drill (fourth at 7.39 seconds).

A native of Cave Creek, Ariz., Lewan became the first offensive tackle selected by the Titans/Oilers in the first round since tackle Brad Hopkins (13th overall) in 1993.

Lewan's Career Regular Season Games Played/Games Started:

Year	Team	GP	GS	Starts by Position
2014	Ten	11	6	LT-6
2015	Ten	15	15	LT-15
2016	Ten	16	16	LT-16
2017	Ten	16	16	LT-16
2018	Ten	15	15	LT-15
2019	Ten	12	12	LT-12
2020	Ten	5	5	LT-5
2021	Ten	13	13	LT-13
2022 Ten		2	2	LT-2
NFL Totals		105	100	LT-100



#78 • T NICHOLAS PETIT-FRERE

LT-2

IT-3

I T-1

LT-6

Starts by Position

Lewan's Career Postseason Games Played/Games Started:

GS

2

3

0

1

6

6-5, 316, Rookie, Ohio State Click for complete bio

Team

Ten

Ten

Ten

Ten

Playoff Totals

GP

2

3

0

6

Nicholas Petit-Frere (pronounced "puh-TEET FRAIR") was selected by the Titans with the 69th overall pick in the third round of the 2022 NFL Draft.

In four seasons at Ohio State, Petit-Frere saw action in 35 career games with 20 starts. He was a member of three consecutive Big Ten Conference championship teams (2018-20) and was a part of



two Ohio State teams that qualified for the College Football Playoffs (2019-2020).

As a junior in 2021, he was named first team All-Big Ten by both the coaches and media after starting all 12 games at left tackle, helping Ohio State lead the nation in total offense and scoring offense. He added firstteam All-American honors by the Football Writers Association of America and CBS Sports.

As a sophomore in 2020, he received second-team All-Big Ten honors after starting seven games at right tackle for the eighth-ranked rushing attack in the country. He was an Academic All-Big Ten selection.

Petit-Frere is a native of Tampa, Fla.

Petit-Frere's 2022/Career Regular Season Games Played/Games Started:

Year	Team	GP	GS	Starts by Position
2022	Ten	14	14	RT-14

Petit-Frere's College Games Played/Games Started:

Year	Team	GP	GS	Starts by Position	
2018	Ohio St	3	0	-	
2019	Ohio St	13	1	LT-1	
2020	Ohio St	7	7	RT-7	
2021	Ohio St	12	12	LT-12	
Playoff	Totals	35	20	LT-13, RT-7	



STATISTICS

MORE TITANS OFFENSIVE LINEMEN

61 - T Le'RAVEN CLARK

6-5, 319, 7th year, Texas Tech > Le'Raven Clark was signed by the Titans as a free agent off the Philadelphia Eagles practice squad on > Prior to 2022, Clark spent five seasons with the Indianapolis Colts (2016-20) and one campaign with the Eagles (2021). During that time, he played in 51 games with 16 starts-six starts at left tackle, six at right guard and four at right tackle.

> In 2021, Clark played in four games with one start at right tackle for the Eagles.

> Clark was originally selected by the Indianapolis Colts in the third round (82nd overall) of the 2016 NFL Draft.

> At Texas Tech, he started 51 games for the Red Raiders and was a team captain as a senior.

71 - OL DENNIS DALEY

6-6, 326, 4th year, South Carolina

> Dennis Daley was acquired by the Titans in a trade with the Carolina Panthers on Aug. 29, 2022. The Titans received Daley and a 2024 seventh-round draft pick in exchange for a fifth-rounder in 2024. > Prior to joining the Titans, Daley played in a total

of 34 games with the Panthers, including 21 starts on the offensive line. He started 13 games at left tackle, seven at left guard and one at right guard.

In 2021, he played in 15 games for Carolina, logging four starts at left guard, four starts at left tackle and one start at right guard.

> A native of Columbia, S.C., Daley entered the NFL as a sixth-round selection (212th overall) by the Panthers in the 2019 NFL Draft.

> After beginning his college career at Georgia Military College, Daley played his final two seasons at the University of South Carolina. For the Gamecocks, he started 23 of the last 24 games of his career, registering starts at both left tackle and guard, and earning SEC Academic honors.

73 - OL JAMARCO JONES

6-4, 293, 5th year, Ohio State

> Jamarco Jones was signed by the Titans as an unrestricted free agent on March 17, 2022.

> He was placed on injured reserve on Sept. 22, 2022.

Prior to joining the Titans, Jones appeared in 36 games with seven starts over three seasons with the Seahawks (2019-21) after missing his entire rookie campaign while on injured reserve. His seven starts

came at four different positions: right guard (3), right tackle (2), left guard (1) and left tackle (1).

▶ In 2021, he saw action in 10 games with two starts (one at right tackle, one at left guard). He was placed on injured reserve on Nov. 29 and missed five games before returning to the roster on Jan. 1.

➢ In 2019, he set career highs with 15 games played and three starts. He also started both postseason games at left guard.

> A native of Chicago, III., Jones was a two-year starter at Ohio State, where he appeared in 50 total games and started 27 consecutive contests at left tackle. He was a two-time All-Big Ten honoree. He was a part of Ohio State's national championship squad as a freshman in 2014.

62 - C/G COREY LEVIN 6-4, 307, 3rd year, Chattanooga

Corey Levin was claimed by the Titans off waivers from the New York Jets on Sept. 1, 2021, rejoining the team that selected him in the sixth round (217th overall) of the 2017 NFL Draft. After spending the first four games of 2021 on the practice squad, he was signed to the 53-man roster on Oct. 8.



> In 2021, he appeared in 12 games as a reserve. > He played in 16 games during his previous stint

with the Titans (2017-18) before spending time with Denver and Chicago in 2019 and New England in 2020. He signed with the Jets during the 2021 offseason and was there through the 2021 preseason.

> In 2018, he appeared in all 16 games for the Titans with one start (Oct. 21 vs. the Chargers in London).

> As a rookie in 2017, Levin spent the entire season on the 53-man roster but did not see game action. He was inactive 14 times and did not play in two other contests.

> A native of Dacula. Ga., he appeared in 52 career games with 51 starts at Chattanooga, 45 of which were consecutive. He developed versatility over his four-year collegiate career, making starts at left guard, and both tackle spots.

75 - OL DILLON RADUNZ

> The Titans selected Dillon Radunz with the 53rd overall pick in the second round of the 2021 NFL Draft.

> As a rookie in 2021, he appeared in 12 games with one start at left tackle.

> A native of Becker, Minn., Radunz declared for the NFL Draft after North Dakota State's lone fall game his senior season, choosing to forego the Bisons' spring football schedule.



PLAYER NOTES

MEDIA

TEAM NOTES

> He started 32 collegiate games at NDSU and was a member of four Missouri Valley Football Conference championship teams and three NCAA Division I football national championships.

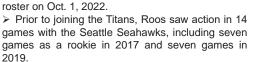
In 2020, he made his 32nd consecutive and final start at left tackle for the Bison in the Oct. 3 season opener against Central Arkansas and helped the Bison rush for 276 yards in the 39-28 victory.

> As a junior in 2019, he started all 16 games at left tackle. In 12 regular season games, he played 682 snaps with 63 knockdowns and zero sacks allowed. NDSU rushed for a school-record 4,601 yards.

> He is a native of Becker, Minn.

70 - G JORDAN ROOS 6-3, 302, 3rd Year, Purdue

> Jordan Roos was signed by the Titans on Aug. 7, 2021 and spent the entire 2021 season on the Titans practice squad. He began the 2022 campaign on the practice squad before being signed to the 53-man



> He also spent time with the Las Vegas Raiders and New England Patriots in 2020.

> The Celina, Texas, native appeared in 47 games and registered 24 consecutive starts his final two years at Purdue University.



Page 67

6-6, 301, 2nd Year, North Dakota State



No.	Name	Ht	Wt	Exp	College
94	Edwards Jr., Mario	6-3	277	8	Florida State
94	Hand, Da'Shawn (IR)	6-3	297	5	Alabama
90	Jones, Naquan	6-3	313	2	Michigan State
98	Simmons, Jeffery	6-4	305	4	Mississippi State
97	Strong, Kevin	6-4	295	4	Texas-San Antonio
93	Tart, Teair	6-2	304	3	Florida International
95	Walker, DeMarcus	6-4	280	6	Florida State

#98 • DT JEFFERY SIMMONS

6-4, 305, 4th Year, Mississippi State Click for complete bio

Defensive lineman Jeffery Simmons is in his fourth NFL season in 2022. He was selected by the Titans in the first round (19th overall) of the 2019 NFL Draft.



Before the start of the 2021 season, Simmons was named a team captain for the first time in his career, and he went on to become one of six players

on the roster to start all 17 games. He was named to his first career Pro Bowl and added Associated Press second-team All-Pro honors after setting career highs in several categories, including sacks (8.5), tackles (54), quarterback pressures (58), tackles for loss (12) and passes defensed (six). He led the squad in pressures and placed third in sacks. Among all defensive tackles in the NFL, his 8.5 sacks ranked sixth. In the divisional playoffs, he set a franchise postseason record with three sacks.

In 2020, Simmons appeared and started in 15 games. With three defensive fumble recoveries, he tied Chase Young for the most in the NFL in 2020 and was the first Titans defender with three fumble recoveries in a season since 2005, when linebacker Brad Kassell accomplished the feat. Simmons ranked second on the team with 19 quarterback pressures and added 49 tackles, three sacks, three tackles for loss, five passes defensed and one forced fumble. In the franchise's "Titans era" (since 1999), he became the first player to post at least three fumble recoveries, three sacks and five passes defensed in the same season. He also had three tackles and a tackle for loss in one playoff contest.

Simmons began his rookie season on the non-football injury list due to a knee injury he suffered during training in February 2019. He missed the first six games of the season before joining the 53-man roster in Week 7.

His rookie totals included 40 tackles, two sacks, two tackles for loss, 14 quarterback pressures and one pass defensed in nine games (seven starts). He added four tackles, three quarterback pressures and a fumble recovery in three playoff contests.

During a three-year career as a defensive tackle at Mississippi State,



Simmons appeared in 38 contests with 28 starts. He finished his career ranked sixth in school history with 32.5 in tackles for loss. He also tied for sixth in MSU annals with five forced fumbles and tied for fourth with three blocked kicks. His totals also included 163 tackles, seven sacks, seven passes defensed and two defensive touchdowns.

He was a first-team All-SEC selection as a sophomore and junior and was one of two players in the nation to be named a Bednarik Award Semifinalist in both 2017 and 2018.

As a junior in 2018, Simmons was named second-team All-American after totaling 63 tackles, 17 tackles for loss and two sacks. His 17 tackles for loss led the team, ranked fourth in the SEC and were the third-most in single-season school history.

During his sophomore season (2017), he set a career high with five sacks and added 12 tackles for loss. With three total blocked kicks and punts, he became the first SEC player since 2004 to lead the nation in the category.

Simmons is a native of Macon, Miss.

2022 Game Notes:

> Against New York Giants (9/11), totaled six tackles, two sacks, six quarterback pressures (tied for team lead) and one forced fumble. In the first quarter, he recorded a five-yard sack, taking down Giants quarterback Daniel Jones. In the second quarter, he registered the first strip-sack of his career, forcing Jones to fumble. The ball was recovered by outside linebacker Bud Dupree. It was the second forced fumble of Simmons' career. The takeaway led to a Titans field goal. It was his third career regular-season game with multiple sacks, in addition to one multi-sack performance in the postseason. Including the 2021 regular-season finale at Houston (one sack on Jan. 9) and the team's postseason game against Cincinnati (three sacks on Jan. 22), he notched a total of six sacks in a three-game span. He also tackled Saguon Barkley for a six-yard loss in the fourth quarter.

> At Buffalo (9/19), registered a pass defensed and two quarterback pressures.

Against Las Vegas (9/25), posted two tackles, one pass defensed and a team-high five quarterback pressures.

> At Indianapolis (10/2), credited with five tackles and helped limit the Colts to 38 rushing yards on 23 attempts.

> At Washington (10/9), totaled a team-high seven quarterback pressures, five tackles, 1.5 sacks and a pass defensed. He was credited with a sack when he dropped Carson Wentz for no gain in the second quarter and combined with Sam Okuayinonu for an eight-yard sack of Wentz during the fourth quarter.

> Against Indianapolis (10/23), totaled six tackles, one sack, four quarterback pressures and two tackles for loss. In the second quarter, he ended a Colts drive with a nine-yard sack of Matt Ryan on third down. It was his second consecutive game with at least one sack.

> At Houston (10/30), led the defense with five quarterback pressures and tied for the team lead with two tackles for loss, including a sack. In the third quarter, he sacked Davis Mills for a 12-yard loss to give him his first career streak of three consecutive games with at least one sack.

> At Kansas City (11/6), credited with four tackles, two quarterback pressures and one pass defensed.

> Against Denver (11/13), he was inactive with an ankle injury.

> At Green Bay (11/17), played his 50th career game and registered four tackles, including a 12-yard sack of Aaron Rodgers in the fourth quarter. He joined Jevon Kearse (35) and Harold Landry III (20.5) as the franchise's only players since 1982, when individual sacks became an official statistic, to reach the 20-sack mark within their first 50 NFL games. Simmons was the club's first interior lineman to do so.

> Against Cincinnati (11/27), totaled five tackles, including a tackle for loss.

At Philadelphia (12/4), posted one tackle and one pass defensed.

Against Jacksonville (12/11), tied for the team lead with two passes defensed and three quarterback pressures.

> At Los Angeles Chargers (12/18), tied for second place on the team with six tackles, including a sack, and also totaled three quarterback pressures. He sacked Justin Herbert for a nine-yard loss in the first quarter.

Simmons' Career Regular Season Statistics:

Year	GP	GS	Tackle	Sack	QBP	TFL	Int	PD	FF	FR
2019	9	7	40	2.0	14	2	0	1	0	0
2020	15	15	49	3.0	20	3	0	5	1	3
2021	17	17	54	8.5	58	12	0	6	0	0
2022	13	13	47	7.5	38	9	0	7	1	0
Totals	54	52	190	21.0	130	26	0	19	2	3



TennesseeTitans.com/Media

Simmons' Career Postseason Statistics:

Year	GP	GS	Tackle	Sack	QBP	TFL	Int	PD	FF	FR
2019	3	0	4	0.0	3	0	0	0	0	1
2020	1	1	3	0.0	0	1	0	0	0	0
2021	1	1	8	3.0	3	3	0	0	0	0
Totals	5	2	15	3.0	6	4	0	0	0	1

Simmons' Regular Season Single-Game Highs:

Tackles - 7 vs. Cleveland (12/6/20) Sacks - 3 at Los Angeles Rams (11/7/21) Forced Fumbles - 1 (Twice, last vs. N.Y. Giants, 9/11/22) Fumble Recoveries - 1 (Three times, last vs. Detroit, 12/20/20)

Simmons' Playoff Single-Game Highs:

Tackles - 8 vs. Cincinnati (1/22/22) Sacks - 3 vs. Cincinnati (1/22/22) Forced Fumbles - 1 (Twice, last vs. N.Y. Giants, 9/11/22) Fumble Recoveries - 1 at Baltimore (1/11/20)

TACKLES, SACKS & PASSES DEFENSED IN '21

In 2021, Jeffery Simmons was named to his first Pro Bowl after setting career highs with 54 tackles, 8.5 sacks and six passes defensed. He was one of only five NFL players to produce at least 50 tackles, eight sacks and six passes defensed during the season, joining Maxx Crosby, Cameron Jordan, Cameron Heyward and T.J. Watt. Simmons and Heyward were the only interior defensive linemen in the league to accomplish the feat.

NFL players in 2021 with a minimum of 50 tackles, eight sacks and five passes defensed:

		Total		Passes
Player	Team	Tackles	Sacks	Defensed
Cameron Heyward	Pittsburgh	89	10.0	9
Maxx Crosby	Las Vegas	56	8.0	7
T.J. Watt	Pittsburgh	64	22.5	7
Cameron Jordan	New Orleans	59	12.5	6
Jeffery Simmons	Tennessee	54	8.5	6

MORE TITANS DEFENSIVE LINEMEN

94 - DL MARIO EDWARDS JR.

6-3, 277, 8th Year, Florida State > Mario Edwards Jr. was signed by the Titans off the Jacksonville Jaguars practice squad on Sept. 26, 2022

Prior to joining the Titans, Edwards played seven totals seasons with the Oakland Raiders (2015-17), New York Giants (2018), New Orleans Saints (2019) and Chicago Bears (2020-21). During that time, he totaled 16.5 sacks, 118 tackles, three forced fumbles

and 19 tackles for loss in 86 games.

> In 2021, Edwards tallied two sacks and eight tackles in 12 games with the Bears.

> He was originally selected by the Raiders in the second round (35th overall) of the 2015 NFL Draft.

> A native of Denton, Texas, he played three seasons at Florida State (2012-14), appearing in 36 games with 26 starts, primarily at defensive end. He totaled 89 tackles, 23 tackles for loss, eight sacks, seven passes defensed, three forced fumbles and two fumble recoveries in his collegiate career. As a junior, he started all 13 games and helped Florida State win the National Championship.

> His father, Mario Edwards Sr., was also a former Florida State player and played five NFL seasons in the NFL as a cornerback with the Dallas Cowboys (2000-03) and Tampa Bay Buccaneers (2004).

2022 Game Notes:

> At Kansas City (11/6), tallied a pair of tackles, including a six-yard sack of Patrick Mahomes in the third quarter. It was his first sack as a member of the Titans. He also tied for the team lead with five quarterback pressures.

> Against Denver (11/13), registered his first start of the season and his first start as a member of the Titans. He totaled four tackles, one sack, three quarterback pressures and two tackles for loss. He recorded a sack for the second consecutive game, dropping Russell Wilson for a nine-yard loss in the first quarter.

> At Philadelphia (12/4), started and tallied three tackles and sacked Jalen Hurts for a three-yard loss in the second quarter. He improved his

2022 total to three sacks and his career total to 19.5 sacks. He also tied for the team lead with two quarterback pressures.

94 - DE Da'SHAWN HAND

6-3, 297, 5th Year, Alabama

> The Titans initially signed defensive end Da'Shawn Hand to the team's practice squad on Jan. 5, 2022.

> In 2021, he played in three games with the Lions before concluding the season with the Titans. He played for the Titans in the regular season finale.

> Prior to arriving in Tennessee, he recorded 54 tackles, three sacks, three forced fumbles and one

fumble recovery over four seasons (2018-21) with the Detroit Lions. He also spent time on the Indianapolis Colts practice squad.

> In 2020, he played in 10 games with one start for the Lions and totaled 19 tackles, one tackle for loss and one forced fumble.

During his rookie campaign in 2018, he appeared in 13 games with eight starts and recorded career highs in tackles (27), sacks (three), tackles for loss (four) and forced fumbles (two).

> The Woodbridge, Va., native appeared in 50 games at the University of Alabama (2015-17) and recorded 64 career tackles, eight sacks, 13.5 tackles for loss, one forced fumble and one fumble recovery.

78 tackles, 12.5 tackles for loss, three sacks, three passes defensed, one

> As a senior (2020), Jones saw action in all seven games and made four starts. He recorded 24 tackles, a career-high five stops for loss, one pass

> Against Denver (11/13), totaled three tackles, one sack and two tackles

for loss. He registered his first sack of the season, dropping Russell Wilson

2022 Game Notes:

Placed on injured reserve on Sept. 13, 2022.

90 - DL NAQUAN JONES

6-3, 313, 2nd Year, Michigan State

defensed and one fumble recovery.

for a one-yard loss in the third quarter.

6-4, 295, 4th Year, Texas-San Antonio

2022 Game Notes:

defensed.

97 - DE KEVIN STRONG

> Naquan Jones was signed by the Titans as an undrafted free agent on May 14, 2021.

> In 2021, he appeared in 13 games as a rookie and registered five starts. He totaled 29 tackles, 2.5 sacks, four quarterback pressures, four tackles for loss and two passes defensed. He also started the team's divisional playoff contest and totaled two tackles and a half sack.

forced fumble and one fumble recovery over his career



A native of Evanston, III., he appeared in 46 games with five starts on the defensive line over four seasons at Michigan State (2017-20) and totaled

MEDIA

STATISTICS



as well as his first career sack. The Cleveland, Texas, product saw action in 47 career games with 40 starts for the University of Texas-San Antonio and totaled 106 tackles, 26.5 tackles for loss, 7.5 sacks, two forced fumbles and two blocked field goals.

ROSTERS

GAME PREVIEW

TEAM NOTES



promoted to the 53-man roster on Jan. 8, 2022. > In 2021, he appeared in five games for the Titans during the regular season after playing one contest with the Detroit Lions. His combined season totals included six tackles. He also played in the Titans' divisional playoff game.

> The Titans initially signed free agent Kevin Strong

to the practice squad on Nov. 23, 2021. He was

<u>93 - DT TEAIR TART</u>

6-2, 304, 3rd year, Florida International

> Teair Tart was signed by the Titans as an undrafted free agent on May 7, 2020.

Free agent on May 7, 2020. ➢ In 2021, he appeared in 11 games with 10 starts. His totals included 16 tackles, three quarterback pressures and two tackles for loss, giving him career highs in each category. ➢ In 2020, he appeared in seven games with

In 2020, he appeared in seven games with one start as a rookie and totaled five tackles, two

quarterback pressures, one tackle for loss, one pass defensed.

> The Philadelphia, Pa., native appeared in 23 games with 10 starts over two seasons at Florida International, totaling 51 tackles, 19.0 tackles for loss, six sacks, one pass defensed, five quarterback pressures and two forced fumbles.

Tart also played at Ellsworth (Iowa) Community College in 2017 and ASA (N.Y.) College in 2016.

His first name is pronounced "tee-AIR."

2022 Game Notes:

> At Indianapolis (10/2), registered his first career interception in the first quarter, first batting Matt Ryan's pass into the air and then collecting it for the interception. He became the first Titans defensive lineman with an interception since Sen'Derrick Marks at the New York Giants on Sept. 26, 2010. He totaled three tackles and a team-high two passes defensed in the contest.

> At Washington (10/9), tallied three tackles and led the team with two passes defensed, including a pass breakup during the defense's gamewinning goal-line stand late in the fourth quarter. He added a quarterback pressure.

95 - DL DeMARCUS WALKER

6-4, 280, 6th Year, Florida State
DeMarcus Walker was signed by the Titans as a free agent on May 16, 2022.
Prior to joining the Titans, Walker played in a

total of 49 games in five seasons with the Denver

Broncos (2017-20) and Houston Texans (2021).

His totals during that time included 52 tackles, 12.5 sacks, 23 quarterback hits and two forced fumbles. > In 2021, he saw action in 13 games with two starts

for the Texans and registered a career-high 31 tackles to go along with two sacks, seven quarterback hits, four tackles for loss, one pass defensed and one forced fumble.

 \succ In 2020, he played in 13 games during his final season in Denver and established a career high with four starts.

➢ In four seasons at Florida State (2013-16), he played in 52 games with 40 starts, totaling 182 tackles, 28.5 sacks, 45 tackles for loss, seven passes defensed, one interception, eight forced fumbles, two fumble recoveries and two blocked kicks.

As a senior in 2016, Walker earned ACC Defensive Player of the Year honors and was a consensus All-American, totaling 16 sacks, 21.5 tackles for loss, and 68 stops. His sack total was the second-highest in the nation and third-most recorded by a Seminole in a season.

 \succ The Jacksonville, Fla., native entered the NFL as a second-round selection (51st overall) by the Broncos in the 2017 NFL Draft.

2022 Game Notes:

> At Houston (10/30), recorded two tackles, including a nine-yard sack of Davis Mills in the fourth quarter. It was his first sack as a member of the Titans and gave him 13.5 career sacks.

> At Kansas City (11/6), tallied a pair of tackles, including a seven-yard sack of Patrick Mahomes in the fourth quarter that gave him consecutive games with a sack. He added three quarterback pressures.

> Against Denver (11/13), produced three tackles, 1.5 sacks and a career-best six quarterback pressures. In the fourth quarter, he took down Russell Wilson for a nine-yard sack and split a two-yard sack with Rashad Weaver. He registered his third consecutive game with at least one sack, marking the first three-game sack streak of his career.

> Against Cincinnati (11/27), posted two tackles and led the team with one sack and two tackles for loss. He also tied for the team lead with three quarterback pressures. In the first quarter, he dropped Joe Burrow for a four-yard sack. He improved his season total to 4.5 sacks, which tied his career high for a season (4.5 in 2020 with Denver).

At Los Angeles Chargers (12/18), totaled five tackles, a pair of sacks and four quarterback pressures. He helped end a Chargers drive in the third quarter with a seven-yard sack of Justin Herbert on third down and repeated the feat with a six-yard sack later in the third quarter. He tied his career high with two sacks, marking the third such performance in his career and first since Nov. 29, 2020 against the New Orleans Saints as a member of the Denver Broncos. It was his fifth performance in an eight-game stretch with at least one sack. In growing his season total to 6.5 sacks in 2022, he established a new career high, topping the 4.5 sacks he had in 2020 with the Broncos.

TITANS INSIDE LINEBACKERS

No.	Name	Ht	Wt	Exp	College
45	Campbell, Chance (IR)	6-2	232	R	Mississippi
53	Cole, Dylan	6-0	237	6	Missouri State
41	Cunningham, Zach (IR)	6-3	238	6	Vanderbilt
50	Gibbens, Jack	6-3	242	R	Minnesota
42	Jones, Joe	6-0	240	6	Northwestern
51	Long Jr., David (IR)	5-11	227	4	West Virginia
56	Rice, Monty	6-0	233	2	Georgia

#41 • ILB ZACH CUNNINGHAM

6-3, 238, 6th Year, Vanderbilt <u>Click for complete bio</u>

Inside linebacker **Zach Cunningham** is in his sixth NFL season and his second season with the Titans in 2022. He was claimed off waivers from the Houston Texans on Dec. 9, 2021.



After joining the Titans, Cunningham started the final four games of the 2021 regular season and led the defense over that stretch with 25 tackles. His

totals also included three tackles for loss and one stop on special teams. In the team's divisional playoff contest, he led the defense with 10 tackles.

Cunningham joined the Titans after four-plus seasons (2017-21) in Houston, where he appeared in 72 games with 66 starts. During his time with the Texans, he tallied 570 tackles, 26 tackles for loss, 6.5 sacks, five forced fumbles, thee fumble recoveries and one interception.

In 2020, he started all 16 games and led the NFL with 163 total tackles while also notching a single-season career high with three sacks. He tallied 14 tackles (nine solo) in Week 16 against Cincinnati. He also joined **J.J. Watt** as the only players in Texans history with at least 10 total tackles, one tackle for loss and one forced fumble in a single game in Week 17 vs. Tennessee.

In 2019, Cunningham started in all 16 regular season games and both postseason contests. He finished the season with 137 total tackles, seven tackles for loss, two sacks, three quarterback hits, two passes defensed and two fumble recoveries, while tallying five tackles on special teams. His 137 tackles led the AFC and ranked seventh in the NFL, and he was the only player in the NFL to record over 100 tackles on defense and at least five tackles on special teams.

In 2018, he tied for the Texans team lead with a then-career-high 105 total tackles, five passes defensed, one interception returned for a touchdown, three tackles for loss, two forced fumbles and one fumble recovery.

As a rookie in 2017, Cunningham finished second on the team with 82 total tackles to go along with six passes defensed, five tackles for loss, two quarterback hits, 1.5 sacks and one forced fumble in 16 games. He tied for second among all NFL rookies in total tackles and fourth in franchise history among Houston rookies. He was the first player in franchise history to record 80 total tackles and eight special teams tackles in a single season.

The Pinson, Ala., native played three seasons (2014-16) at Vanderbilt University after redshirting the 2013 campaign. He finished his Commodores career ranked third in program history with 39.5 tackles for loss and totaled 295 career tackles.

Cunningham was originally selected by the Texans in the second round (57th overall) of the 2017 NFL Draft.

E S E



Page 71

2022 Game Notes:

> Against New York Giants (9/11), posted six tackles.

> At Buffalo (9/19), recorded five tackles, one pass defensed and one quarterback pressure.

Against Las Vegas (9/25), credited with five tackles before leaving the game with an injury in the third quarter.

At Indianapolis (10/2), at Washington (10/9) and against Indianapolis (10/23), he was inactive with an elbow injury.

> At Houston (10/30), returned from an injury to start and register four tackles against his former team.

> At Kansas City (11/6), posted four tackles.

Placed on injured reserve on Nov. 12, 2022.

Cunningham's Career Regular Season Statistics:

Year	Team	GP	GS	Tackle	Sack	QBP	TFL	Int	PD	FF	FR
2017	Hou	16	13	82	1.5	2	5	0	6	1	0
2018	Hou	14	14	105	0.0	2	3	1	5	2	1
2019	Hou	16	16	137	2.0	3	7	0	2	0	2
2020	Hou	16	16	163	3.0	4	7	0	2	1	0
2021	Hou/Te	en 14	11	92	0.0	1	7	0	3	1	0
2022	Ten	5	5	23	0.0	1	0	0	1	0	0
Totals		81	75	602	6.5	13	29	1	19	5	3

Cunningham's Career Postseason Statistics:

Year	Team	GP	GS	Tackle	Sack	QBP	TFL	Int	PD	FF	FR
2018	Hou	1	1	7	0.0	1	0	0	1	0	0
2019	Hou	2	2	16	0.0	1	2	0	2	0	0
2021	Ten	1	1	10	0.0	0	1	0	0	0	0
Totals		4	4	22	0.0	2	3	0	3	0	0

Cunningham's Regular Season Single-Game Highs:

Tackles - 16 (Twice, last vs. Denver 12/8/19) Sacks - 1 (Five times, last at Jacksonville 11/8/20) Interceptions - 1 vs. Cleveland (12/2/18) Passes Defensed - 3 vs. Pittsburgh (12/25/17) Forced Fumble - 1 (Five times, last at Tennessee 11/21/21) Fumble Recovery - 1 (Three times, last at Jacksonville 11/3/19)

Cunningham's Playoff Single-Game Highs:

Tackles - 10 vs. Cincinnati (1/22/22) Passes Defensed - 1 (Three times, last at Kansas City 1/12/20)

TACKLES FROM 2019 TO 2021

From 2019 to 2021, Titans inside linebacker Zach Cunningham had the third-highest tackle total in the NFL, according to press box tackle statistics. During that time, most of it spent with the Houston Texans, Cunningham tallied 392 total stops, trailing only Seattle's Bobby Wagner (467) and Chicago's Roquan Smith (402).

Most total tackles from 2019 to 2021 (press box statistics):

Play	/er	Total Tackles	
1.	Bobby Wagner	467	
2.	Roquan Smith	402	
3.	Zach Cunningham	392	
4.	Joe Schobert	386	
5.	Jordan Hicks	384	
6.	Fred Warner	380	
7.	Darius Leonard	375	
8.	De'Vondre Campbel	373	
9.	Foye Oluokun	365	
10.	Budda Baker	363	

#51 • ILB DAVID LONG JR.

5-11, 227, 4th Year, West Virginia Click for complete bio

Linebacker David Long Jr. is in his fourth NFL season in 2022. He was selected by the Titans in the sixth round (188th overall) of the 2019 NFL Draft.

In 2021, Long was limited to 10 total games due to injuries but nevertheless set a career high with nine starts. He also established career bests in tackles (75), quarterback pressures (six), tackles for

loss (four), interceptions (two) and passes defensed (six). His average of 7.5 tackles per game led the team.

In 2020, Long appeared in 14 games with five starts at inside linebacker. He totaled 50 tackles, one quarterback pressure, two tackles for loss, two passes defensed and four stops on special teams. He recorded a start in the playoffs and tallied five tackles and one quarterback pressure.

As a rookie in 2019, Long appeared in 14 games during the regular season. He also played in all three playoff contests with one start.

During a three-year career at West Virginia, he played in 34 games with 31 starts and totaled 252 tackles, 14 sacks and 40 career tackles for loss which tied for third place on West Virginia's all-time list. In his final campaign in 2018, tied for the single-season program record with 19 tackles for loss.

As a junior at West Virginia in 2018, he was selected Big 12 Defensive Player of the Year by the coaches and the Associated Press. He also received second-team All-America honors by the Associated Press and first-team All-Big 12 accolades by the Associated Press.

Long is a native of Cincinnati, Ohio.

2022 Game Notes:

Against New York Giants (9/11), totaled eight tackles, two quarterback pressures and one tackle for loss.

- > At Buffalo (9/19), registered two tackles.
- Against Las Vegas (9/25), posted seven tackles.

> At Indianapolis (10/2), tied for the team lead with seven tackles, including a tackle for loss. He added a pass defensed.

At Washington (10/9), led the defense with 12 total tackles and produced the game-winning interception in the closing seconds of the fourth guarter. With the Commanders facing a third-and-goal from the two-yard line with nine seconds on the clock, Long stepped in front of Carson Wentz's pass to running back J.D. McKissic for an interception at the one-yard line. It was his third career interception and his first of the season.

> Against Indianapolis (10/23), finished third on the defense with eight tackles and added an interception and two passes defensed. In the second quarter, he picked off a Matt Ryan pass on third down for his fourth career interception. It gave him two consecutive games with an interception.

> At Houston (10/30), led the team with eight tackles, including two tackles for loss, which tied for the team lead.

> At Kansas City (11/6), ranked second on the team with 10 total tackles and added a quarterback pressure.





GAME PREVIEW



> Against Denver (11/13), tied for second on the team with seven tackles and added a quarterback pressure.

> At Green Bay (11/17), led the defense with nine tackles, including a team-high three tackles for loss. He was credited with a stop for no gain on Aaron Jones' rushing attempt on fourth-and-one in the fourth quarter. The Titans offense was able to run out the clock on the ensuing possession.

> Against Cincinnati (11/27), tied for third place on the defense with six tackles and added a pass defensed.

> At Philadelphia (12/4), registered one tackle before leaving the game with an injury in the second quarter.

> Placed on injured reserve on Dec. 10, 2022.

Long's Career Regular Season Statistics:

Year	GP	GS	Tackle	Sack	QBP	TFL	Int	PD	FF	FR	
2019	14	0	15	0.0	0	2	0	1	1	0	
2020	14	5	50	0.0	1	2	0	2	0	0	
2021	10	9	75	0.0	6	4	2	6	0	0	
2022	12	12	86	0.0	5	7	2	5	0	0	
Totals	50	26	226	0.0	12	15	4	14	1	0	

Long's Career Postseason Statistics:

Year	GP	GS	Tackle	Sack	QBP	TFL	Int	PD	FF	FR
2019	3	1	16	0.0	0	2	0	0	0	0
2020	1	1	5	0.0	1	0	0	0	0	0
2021	1	1	8	1.0	1	1	0	0	0	0
Totals	5	3	29	1.0	2	3	0	0	0	0

Long's Regular Season Single-Game Highs:

Tackles - 14 vs. Buffalo (10/18/21) Interceptions - 1 (Four times, last vs. Indianapolis, 10/23/22) Forced Fumbles - 1 vs. Kansas City (11/10/19)

Long's Playoff Single-Game Highs:

Tackles - 8 (Twice, last vs. Cincinnati, 1/22/22) Sacks - 1 vs. Cincinnati (1/22/22) Tackle For Loss - 2 at Kansas City (1/19/20)

MORE TITANS INSIDE LINEBACKERS

45 - LB CHANCE CAMPBELL 6-2, 232, Rookie, Mississippi

> The Titans selected Chance Campbell in the sixth

round (219th overall) of the 2022 NFL Draft. > In one season at Mississippi (2021), Campbell started all 13 games and led the team with 109 tackles. He added six sacks, 11 quarterback pressures, 12.5 tackles for loss, two passes defensed, three forced fumbles and led the SEC with three fumble recoveries while with the Rebels.



> A native of Ellicott City, Md., he transferred to Mississippi following three seasons (2018-20) the University of Maryland, where he amassed 107 tackles, 1.5 sacks, 10 tackles for loss, one interception, four passes defensed, one forced fumble and one fumble recovery in 25 games.

> As a junior in 2020, he saw action in five games and made four starts for the Terrapins, leading the squad with 43 tackles. He earned All-Big Ten honorable mention.

2022 Game Notes:

Placed on injured reserve on Sept. 9.

<u>53 - LB DYLAN COLE</u> 6-0, 237, 6th Year, Missouri State

> Dylan Cole was signed to the Titans practice squad on Oct. 13, 2021 and promoted to the 53-man roster on Nov. 16.

In 2021, he appeared in nine games and tied for third on the team with a career-high 10 special teams tackles. He added a forced fumble on special teams and also contributed six tackles, one quarterback pressure, one tackle for loss and one pass defense on defense.

Cole played four years with the Houston Texans (2017-20) after originally signing as an undrafted free agent. He played in 37 games for the Texans and totaled 67 tackles, two interceptions, one fumble recovery and 19 special teams stops. > In 2020, Cole saw action in six games and recorded six tackles.

> In his rookie season in 2017, he played in 12 games with one start, and tallied career highs in tackles (32), interceptions (two), sacks (one) and tackles for loss (four).

> A native of Springfield, Mo., Cole earned All-American honors as a senior at Missouri State after he led all FCS players in total tackles per game (12.9) and was second nationally in solo tackles per game (7.7).

2022 Game Notes:

> Against Las Vegas (9/25), saw extensive action at inside linebacker in the second half after Zach Cunningham exited with an injury. He totaled two tackles and a pass defensed. Late in the fourth quarter, he broke up a pass on the Raiders' two-point conversion attempt. The play preserved the Titans' two-point victory.

> At Indianapolis (10/2), recorded his second career start and his first start as a member of the Titans. He tied for the team lead with a career-high seven tackles, including a tackle for loss. He helped limit the Colts to 38 rushing yards on 23 attempts.

> Against Indianapolis (10/23), started and totaled four tackles, one quarterback pressure and one special teams stop.

> Against Denver (11/13), tallied four tackles, a sack and two tackles for loss. He notched his second career sack, taking down Russell Wilson for a nine-yard loss in the fourth quarter. The sack was on third down to end a Broncos drive. It was his first sack since Oct. 1, 2017 as a member of the Houston Texans.

> At Green Bay (11/17), posted three tackles on defense and led the team with three total special teams tackles.

> Against Cincinnati (11/27), started and tied for third place on the defense with six tackles, including a tackle for loss.

At Philadelphia (12/4), started and contributed three tackles on defense. He tied for the team lead with two special teams tackles.

50 - LB JACK GIBBENS

6-3, 242, Rookie, Minnesota

➢ Jack Gibbens was originally signed by the Titans as an undrafted free agent on May 13, 2022. He rejoined the team on the practice squad on Sept. 12 after being waived in the final roster cutdown.



➢ Prior to reaching the NFL, he appeared in 13 games with 13 starts in one season at Minnesota (2021), totaling 92 tackles, 4.5 tackles for loss, three passes defensed and one forced fumble.

➤ Transferred to Minnesota after playing four seasons at Abilene Christian (2017-20) where he saw action in 39 games and recorded 257 tackles, 22 tackles for loss, seven sacks, five interceptions, 11 passes defensed, one forced fumble, three fumble recoveries and one blocked kick.

> Gibbens is a native of Bulverde, Texas.

2022 Game Notes:

Against Jacksonville (12/11), made his NFL debut.

> At Los Angeles Chargers (12/18), logged his first career tackle and finished the game tied for second place on the defense with six total tackles.

42 - LB JOE JONES

6-0, 240, 6th Year, Northwestern

> Jones initially joined the Titans practice squad on Sept. 13, 2021 and was promoted to the 53-man roster later in the season.



➢ In 2021, he appeared in nine games in his first season with the Titans and totaled five special teams tackles in addition to posting one tackle and two quarterback pressures in limited snaps on defense.

Prior to joining the Titans, he totaled 49 games of experience over four seasons (2017-20) with the Denver Broncos, recording 26 career special teams stops.

➢ He has also spent time with the Dallas Cowboys (2017), Los Angeles Chargers (2017), Seattle Seahawks (2017) and Tampa Bay Buccaneers (2021).

➢ He originally signed with the Cowboys as a rookie free agent on May 12, 2017.

> The Plano, III., native tallied 70 tackles, three sacks, two passes defensed and one fumble recovery in 27 games at Northwestern (2013-16).

2022 Game Notes:

> At Buffalo (9/19), led the team with three special teams tackles.

MEDI

GAME PREVIEW

TEAM NOTES

56 - LB MONTY RICE 6-0, 233, 2nd Year, Georgia

> The Titans selected Monty Rice in the third round (92nd overall) of the 2021 NFL Draft.

> In 2021, he appeared in 10 games with four starts before finishing the season on injured reserve. He registered 30 tackles and one pass defensed.

The Huntsville, Ala., native played four seasons at Georgia (2017-20) where he appeared in 47 games with 28 starts and tallied 219 tackles, 10.5 tackles

for loss, two sacks, 21 quarterback pressures, five passes defensed, three forced fumbles and one fumble recovery returned for a touchdown for the Bulldogs.

➢ In 2020, Rice was named a finalist for the Butkus Award, which recognizes the nation's best linebacker, after amassing 49 tackles, four tackles for loss, one sack, one pass defensed, two forced fumbles and one fumble recovery returned for a score.

 \succ As a junior in 2019, Rice was Georgia's leading tackler with 89 total stops.

 \succ In 2018, he played in nine games and made five starts. Finished as Georgia's third-leading tackler with 59 stops. Also posted 1.5 tackles for loss, one sack, two quarterback pressures, one pass defensed and one forced fumble.

2022 Game Notes:

Placed on reserve/physically unable to perform on Aug. 24.

> Activated from reserve/physically unable to perform on Oct. 8.

Against Denver (11/13), notched his first start of the season and tied for third place on the defense with seven tackles, including a tackle for loss.
 Against Jacksonville (12/11), started at inside linebacker. He led the

team and set a career high with 12 tackles, including a tackle for loss.
At Los Angeles Chargers (12/18), tied for second place on the defense with six tackles and added a pass defensed and a quarterback pressure.





NO.	Name	Ht	VVt	Ехр	College
96	Autry, Denico	6-5	285	9	Mississippi State
57	Basham, Tarell	6-4	266	6	Ohio
48	Dupree, Bud	6-4	269	8	Kentucky
58	Landry III, Harold (IR)	6-2	252	5	Boston College
99	Weaver, Rashad	6-4	259	2	Pittsburgh

#96 • OLB DENICO AUTRY

6-5, 285, 9th Year, Mississippi State <u>Click for complete bio</u>

Defensive lineman **Denico Autry** is in his ninth NFL season and his second season with the Titans in 2022. He was signed by the Titans as an unrestricted free agent on March 19, 2021.

In 2021, Autry appeared in all 17 games with 11 starts and finished second on the team with nine sacks. His sack total tied his career high, matching

the nine sacks he had in 2018 as a member of the Indianapolis Colts. He added 32 tackles, 44 quarterback pressures, 10 tackles for loss and six passes defensed.

Over a four-season stretch from 2018 to 2021, Autry posted 29 sacks, ranking fifth among all NFL defensive tackles. Only **Aaron Donald** (59), **Chris Jones** (41), **DeForest Buckner** (36) and **Cameron Heyward** (31) had more during that time.

Autry also has been one of the NFL's best in blocking opponent kicks and punts. From 2014 to 2021, he recorded a league-high total of nine blocks, getting a hand on five extra point attempts, one punt and three field goals, including a blocked field goal in 2021.

After entering the NFL as a rookie free agent with the Oakland Raiders in 2014, Autry played four seasons with the Raiders (2014-17) and then three seasons with the Indianapolis Colts (2018-20). During that time he appeared in 96 games with 56 starts and amassed 200 tackles, 30.5 sacks, 53 quarterback hits, 17 passes defensed, three forced fumbles and three fumble recoveries.

In 2020, Autry collected 33 tackles, 7.5 sacks, 10 quarterback pressures and nine tackles for loss in 14 games with the Colts. His 13 starts were the second-highest total of his career (14 in 2019).

In 2018, Autry led the Colts with a career-best nine sacks in his first season in Indianapolis. He also posted career highs with 13 tackles for loss and two forced fumbles.

The Albemarle, N.C., native played in 26 games (23 starts) in two seasons at Mississippi State University, totaling 73 tackles, 16 tackles for loss, six sacks and three forced fumbles. He spent his first two collegiate seasons at East Mississippi Community College where he was an NJCAA All-American and national champion.

2022 Game Notes:

> Against New York Giants (9/11), posted four tackles and two quarterback pressures.

> At Buffalo (9/19), sacked Josh Allen for a four-yard loss in the third quarter. His first sack of 2022 gave him 40.5 career sacks. He added a pass defensed and a team-high three quarterback pressures.

> At Indianapolis (10/2), led the team with two sacks and added a forced fumble and a team-high five quarterback pressures. It was his ninth career game with at least two sacks and second with the Titans. In the first quarter, he was credited with a 17-yard sack of Matt Ryan and forced a fumble on the play. The ball was recovered by outside linebacker Bud Dupree and led to a Titans touchdown. It was Autry's third career strip-sack. He added an eight-yard sack in the fourth quarter that helped the Titans preserve a seven-point lead. The third-down play began on the Tennessee 25-yard line, and the Colts missed a field goal on the ensuing play.

PLAYER NOTES

 \succ At Washington (10/9), tallied four tackles, including a nine-yard sack of Carson Wentz in the fourth quarter. The play came on third down, forcing

a Washington punt. It was his second consecutive game with at least one sack. He added four quarterback pressures.

> Against Indianapolis (10/23), totaled three tackles, including a sack, and added two quarterback pressures and a pass defensed. Recorded his fifth sack of the season on a four-yard takedown of Matt Ryan in the fourth quarter. He registered his third consecutive game with at least one sack and secured his fifth career season with at least five sacks.

> At Houston (10/30), credited with four quarterback pressures.

> At Kansas City (11/6), totaled three tackles, four quarterback pressures and a team-high two sacks. His two sacks of Patrick Mahomes in the second quarter each came on third down to end Chiefs drives, first for a five-yard loss and then for a six-yard loss. It was his 10th career game with at least two sacks. He posted his third consecutive season with at least seven sacks and his fourth total seasons with at least seven sacks.

> Against Denver (11/13), tallied a pair of tackles and finished second on the squad with seven quarterback pressures.

> At Green Bay (11/17), blocked an extra point attempt in the first quarter. It was his NFL-best 10th total block since his rookie season in 2014. He left the contest with an injury in the third quarter.

> Against Cincinnati (11/27), at Philadelphia (12/4), against Jacksonville (12/11) and at Los Angeles Chargers (12/18), he was inactive with a knee injury.

Autry's Career Regular Season Statistics:

Year	Team	GP	GS	Tackle	Sack	QBP	TFL	Int	PD	FF	FR
2014	Oak	10	0	13	0.0	1	3	0	0	0	0
2015	Oak	14	8	29	3.0	7	6	0	4	0	0
2017	Oak	16	3	35	5.0	9	9	0	7	0	0
2018	Ind	12	11	37	9.0	11	13	0	1	2	1
2019	Ind	14	14	32	3.5	11	4	0	4	1	0
2020	Ind	14	13	33	7.5	10	9	0	0	0	0
2021	Ten	17	11	32	9.0	44	10	0	6	0	0
2022	Ten	10	6	20	7.0	35	6	0	2	1	0
Totals		123	73	268	46.5	132	66	0	27	4	3

Autry's Career Postseason Statistics:

Year	Team	GP	GS	Tackle	Sack	QBP	TFL	Int	PD	FF	FR	
2016	Oak	1	0	3	0.0	0	2	0	1	0	0	
2018	Ind	2	2	4	1.0	3	2	0	0	0	0	
2020	Ind	1	1	4	1.5	2	1	0	0	1	0	
2021	Ten	1	1	3	1.5	2	0	0	1	0	0	
Totals		1	1	3	1.5	2	0	0	1	0	0	

Autry's Regular Season Single-Game Highs:

Tackles - 9 vs. Houston (9/30/18)

Sacks - 3 at Jacksonville (12/2/18)

Forced Fumbles - 2 at Jacksonville (12/2/18) Fumble Recovery - 1 (Three times, last vs. Miami, 11/25/18) Pass Defensed - 2 (Three times, last at L.A. Rams, 11/7/21) Tackles for Loss - 4 vs. Houston (9/30/18)

Autry's Playoff Single-Game Highs:

Tackles - 4 (Three times, last at Buffalo, 1/9/21) Sacks - 1.5 (Twice, last vs. Cincinnati, 1/22/22) Forced Fumbles - 1 at Buffalo (1/9/21) Passes Defensed - 1 (Twice, last vs. Cincinnati, 1/22/22) Tackles for Loss - 2 (Twice, last at Kansas City, 1/12/19)



MOST TOTAL BLOCKS FROM 2014-2022

Since entering the NFL in 2014, **Denico Autry** has recorded a total of 10 blocks, getting a hand on six extra point attempts, three field goals and one punt. Autry leads the NFL in total blocks during that time.

In 2021, Autry's first season in Tennessee, he was credited with a field goal block against the Miami Dolphins on Jan. 2.

In 2022, he has a blocked extra point at Green Bay on Nov. 17.

Most total blocked field goals, extra points and punts from 2014 to 2022:

			Block			
Play	yer	FG	PAT	Punt	Total	
1.	Denico Autry	3	6	1	10	
2.	Henry Anderson	3	1	1	5	
	Margus Hunt	2	3	0	5	
	Ra'Shede Hageman	1	4	0	5	
5.	William Gholston	2	2	0	4	
	Vincent Taylor	3	1	0	4	
	Shelby Harris	4	0	0	4	
	Cory Littleton	0	0	4	4	
	Derek Barnett	2	2	0	4	
10.	(several tied)				3	

#48 • OLB BUD DUPREE

6-4, 269, 8th Year, Kentucky Click for complete bio

Outside linebacker **Bud Dupree** is in his eighth NFL season and his second campaign with the Titans in 2022. He was signed by the Titans as an unrestricted free agent on March 19, 2021.



Dupree returned from a season-ending injury with the Steelers in 2020 to play in 11 games with six starts for the Titans in 2021. He totaled 17 tackles,

three sacks, 15 quarterback pressures, two tackles for loss, one pass defensed and one forced fumble. In the team's divisional playoff game, he added two tackles, a sack and two quarterback pressures.

Dupree spent his first six NFL seasons in Pittsburgh after the Steelers chose him with the 22nd overall draft choice in the 2015 NFL Draft. His totals with the Steelers included 231 tackles, 39.5 sacks, 64 quarterback pressures, 53 tackles for loss, one interception, eight forced fumbles and three fumble recoveries in 81 games.

From 2019 to 2020, Dupree totaled 19.5 sacks, ranking eighth in the NFL despite missing five games. His six strip-sacks tied for fourth in the same period. In his final 17 games in Pittsburgh, he registered at least half a sack on 12 occasions.

In 2020, Dupree started the first 11 games but missed the final five contests due to injury. He totaled eight sacks, 15 quarterback hits, 31 tackles, eight tackles for loss, two forced fumbles and two passes defensed.

In 2019, Dupree posted a career-best 11.5 sacks, 68 tackles, 16 tackles for loss, 17 quarterback hits, four forced fumbles, two fumble recoveries and three passes defensed in a career-high 16 starts. His 16 tackles for loss ranked fourth in the NFL, while his sack total was the ninthbest in the league.

A native of Irwinton, Ga., Dupree played in 47 games with 38 starts at the University of Kentucky (2011-14) and finished with 247 tackles, 23.5 sacks, 38.0 tackles for loss and four forced fumbles. At the time he left school for the NFL, he ranked second in Wildcat history in career sacks.

2022 Game Notes:

> Against New York Giants (9/11), recorded a six-yard sack in the first quarter. In the second quarter, he registered his fourth career fumble recovery, gaining control of the ball after it was fumbled by Daniel Jones on a sack by Jeffery Simmons. The takeaway led to a Titans field goal. He added six quarterback pressures to tie for the team lead.

> At Buffalo (9/19), posted a quarterback pressure before leaving the game in the second quarter with an injury.

Against Las Vegas (9/25), he was inactive with a hip injury.

> At Indianapolis (10/2), posted a tackle and a fumble recovery before exiting the game with an injury in the first quarter. He registered a fumble recovery in the first quarter, recovering the ball after it was lost by Matt Ryan. The takeaway led to a Titans touchdown. It was his second fumble recovery of 2022, which matched his career high for a season (2019), and

STATISTICS



the play gave him five career fumble recoveries.

> At Washington (10/9), he was inactive with a hip injury.

Against Indianapolis (10/23), totaled three tackles, including a sack, and added a team-high eight quarterback pressures. In the fourth quarter, he ended a Colts drive with a three-yard sack of Matt Ryan on third down.

> At Houston (10/30), finished with two tackles, one sack and three quarterback pressures. He dropped quarterback Davis Mills for a 13-yard loss in the second quarter. The sack came on third down, forcing the Texans to settle for a field goal.

> At Kansas City (11/6), contributed one tackle and one quarterback pressure before exiting the contest with a hip injury.

> Against Denver (11/13) and at Green Bay (11/17), he was inactive with a hip injury.

> Against Cincinnati (11/27), returned to action after missing two games with an injury and tied for the team lead with three quarterback pressures. He added two tackles.

> At Philadelphia (12/4), appeared in his 100th NFL game (regular season) and totaled two tackles, a sack and a forced fumble. He tied for the team lead with two quarterback pressures. In the second quarter, he recorded a strip-sack against Jalen Hurts on third down, but the ball was recovered by the Eagles. It was also his 10th career strip-sack and 10th career forced fumble.

> Against Jacksonville (12/11), finished with six tackles, including a team-high three tackles for loss. He dropped running back Travis Etienne Jr. for a six-yard tackle for loss in the first quarter. He added two passes defensed.

> At Los Angeles Chargers (12/18), recorded four quarterback pressures.

Dupree's Career Regular Season Statistics:

Year	Team	GP	GS	Tackle	Sack	QBP	TFL	Int	PD	FF	FR
2015	Pit	16	5	26	4.0	6	4	0	1	0	0
2016	Pit	7	4	24	4.5	6	5	0	1	1	0
2017	Pit	15	15	40	6.0	7	12	0	1	0	1
2018	Pit	16	15	42	5.5	13	8	1	3	1	0
2019	Pit	16	16	68	11.5	17	16	0	3	4	2
2020	Pit	11	11	31	8.0	15	8	0	2	2	0
2021	Ten	11	6	17	3.0	15	2	0	1	1	0
2022	Ten	10	10	18	4.0	30	6	0	1	1	2
NFL T	otals	102	82	266	46.5	109	61	1	13	10	5

Dupree's Career Postseason Statistics:

Year	Team	GP	GS	Tackle	Sack	QBP	TFL	Int	PD	FF	FR
2015	Pit	2	2	6	0.0	0	2	0	0	0	0
2016	Pit	3	3	15	0.5	3	1	0	1	0	0
2017	Pit	1	1	4	0.0	0	0	0	0	0	0
2021	Ten	1	0	2	1.0	2	1	0	0	0	0
Plavof	f Totals	7	6	27	1.5	5	4	0	1	0	Ō

Dupree's Regular Season Single-Game Highs:

Tackles - 7 vs. Cleveland (1/1/17) Sacks - 2.5 at Buffalo (12/11/16) Interceptions - 1 at Tampa Bay (9/24/18) Forced Fumbles - 1 (10 times, last at Philadelphia, 12/4/22) Fumble Recovery - 1 (Five times, last at Indianapolis, 10/2/22) Passes Defensed - 2 at Cleveland (9/9/18) Dupree's Playoff Single-Game Highs:

Tackles - 6 vs. Miami (1/8/17) Sacks - 1 vs. Cincinnati (1/22/22) Passes Defensed - 1 at Kansas City (1/15/17)

SACKS FROM 2019 TO 2020

In **Bud Dupree's** final two seasons in Pittsburgh, he ranked eighth in the NFL with 19.5 total sacks despite missing the final five games of the 2020 campaign. He posted 11.5 sacks in 2019 and eight sacks in 2020.

Dupree also ranked ninth in the NFL from 2019 to 2020 with 24 tackles for loss.

Most sacks in the NFL from 2019 to 2020:

Pla	yer	Sacks	
1.	T.J. Watt	29.5	
2.	Shaquil Barrett	27.5	
3.	Aaron Donald	26.0	
	Za'Darius Smith	26.0	
5.	Cameron Jordan	23.0	
6.	Myles Garrett	22.0	
7.	Chandler Jones	20.0	
8.	Bud Dupree	19.5	
9.	Joey Bosa	19.0	
	Justin Houston	19.0	

Out of Dupree's 19.5 sacks from 2019 to 2020, he forced a fumble on six of those plays. His six strip-sacks tied for fourth place in that period.

Most strip-sacks in the NFL from 2019 to 2020:

Pla	yer	Strip-Sacks	
1.	Shaquil Barrett	8	
2.	Yannick Ngakoue	7	
	Chandler Jones	7	
4.	Bud Dupree	6	
	Jason Pierre-Paul	6	
	Myles Garrett	6	
	T.J. Watt	6	
	Khalil Mack	6	
9.	Aaron Donald	5	
	Benson Mayowa	5	
	Haason Reddick	5	

#58 • OLB HAROLD LANDRY III

6-2, 252, 5th Year, Boston College <u>Click for complete bio</u>

Outside linebacker **Harold Landry III** is in his fifth NFL season in 2022. He was selected by the Titans in the second round (41st overall) of the 2018 NFL Draft after the Titans traded up 16 spots in the second round (57 to 41) in order to take the former Boston College standout.



Landry was placed on injured reserve on Sept. 2, 2022.

From the start of his rookie season through 2021, Landry's 31 total sacks led the Titans. Other than **Jevon Kearse** (37), Landry produced the highest sack total by a Titans/Oilers player in his first four NFL seasons since individual sacks became an official NFL statistic in 1982.

From 2018 to 2021, Landry joined Pittsburgh's **Cameron Heyward** as the NFL's only players to be credited with at least 250 tackles (press box statistics), 30 sacks and two interceptions.

In 2021, Landry was named to his first Pro Bowl after starting all 17 games. He registered his third consecutive season to start every contest, extending his streaks to 64 consecutive games played and 52 consecutive starts. At the conclusion of 2021, his starting streak was the sixth-longest active streak in the NFL among all defensive players.

Landry's 12 sacks in 2021 led the Titans, ranked 10th in the NFL and established a career high. He became the first Titans player to record double-digit sacks in a season since **Brian Orakpo** (10.5) in 2016 and the STATISTICS

first Titans player with 12 sacks in a season since **Jason Babin** (12.5) in 2010. Landry tied for second on the squad with 75 tackles, ranked second with a career-high 49 quarterback pressures, led the team with 14 tackles for loss, and added a forced fumble. He joined **Micah Parsons**, **Aaron Donald** and Heyward as the only NFL players in 2021 to post at least 75 tackles and 10 sacks.

Then, in the team's 2021 divisional playoff contest, he recorded 1.5 sacks. He improved his postseason career total to 4.5 sacks, becoming the organization's first player with at least four career postseason sacks since individual sacks became an official statistic in 1982.

In 2020, Landry recorded 16 starts for the second consecutive season. He led the team with 5.5 sacks, a then-career-high 32 quarterback pressures and a then-career-high 10 tackles for loss. He totaled 69 tackles and added one interception and a career-high five passes defensed. In one playoff contest, he led the team with 10 tackles and two sacks.

Landry started all 16 games in 2019 and led the Titans with nine sacks. His 28 quarterback pressures ranked second, and he added 81 tackles, four tackles for loss, one pass defensed, one forced fumble and two fumble recoveries. He also started all three postseason games and registered a sack and a team-high eight quarterback pressures.

As a rookie in 2018, he played in 15 games with three starts. His 4.5 sacks tied for third place on the team, and he also tied for second on the defense with 18 quarterback pressures.

In 46 career games playing defensive end for Boston College, Landry totaled 160 tackles, 26 sacks, 47.5 tackles for loss, seven passes defensed, 10 forced fumbles, one fumble recovery and one interception. His 26 career sacks were exceeded in school history by only **Mathias Kiwanuka** (37.5 from 2002-05).

As a senior in 2017, Landry played and started eight games before a season-ending ankle injury ended his year. He finished second on the team with five sacks and totaled 38 tackles, 8.5 tackles for loss and two passes defensed.

In 2016, Landry set the school's single-season record with 16.5 sacks, which led the nation. He added seven forced fumbles, which also led the country, while his 22 tackles for loss ranked fifth nationally and ranked second all-time for the Eagles. His numerous honors included Walter Camp second-team All-America, AP second-team All-America and second-team All-ACC by the Atlantic Coast Sports Media Association and the league's head coaches.

He is a native of Spring Lake, N.C.

2022 Game Notes:

Placed on injured reserve on Sept. 2.

Landry	/'s	Career	Regular	Season	Statistics:	

Eanary 5 Garcer <u>riegular Geason</u> Glatistics.										
Year	GP	GS	Tackle	Sack	QBP	TFL	Int	PD	FF	FR
2018	15	3	46	4.5	18	2	0	2	1	0
2019	16	16	81	9.0	28	4	1	1	1	2
2020	16	16	69	5.5	29	10	1	5	0	0
2021	17	17	75	12.0	49	14	0	0	1	0
2022	0	0	0	0.0	0	0	0	0	0	0
Totals	64	52	271	31.0	127	30	2	8	3	2

Landry's Career Postseason Statistics:

Year	GP	GS	Tackle	Sack	QBP	TFL	Int	PD	FF	FR
2019	3	3	8	1.0	8	1	0	1	0	0
2020	1	1	10	2.0	4	1	0	0	0	0
2021	1	1	6	1.5	5	1	0	0	0	0
Totals	5	5	24	4.5	17	3	0	1	0	0

Landry's Regular Season Single-Game Highs: Tackles - 8 (Three times, last vs. Buffalo, 10/18/21) Sacks - 2 (Three times, last vs. Buffalo, 10/18/21) Quarterback Pressures - 9 at N.Y. Giants (12/16/18) Interceptions - 1 (Twice, last vs. Jacksonville, 9/20/20) Forced Fumbles - 1 (Three times, last at Indianapolis, 10/31/21) Fumble Recovery - 1 (Twice, last vs. Tampa Bay, 10/27/19)

Landry's Playoff Single-Game Highs:

Tackles - 10 vs. Baltimore (1/10/21) Sacks - 2 vs. Baltimore (1/10/21) Quarterback Pressures - 5 vs. Cincinnati (1/22/22)

2021 NFL SACK LEADERS

With a career-high 12 sacks in 2021, Titans outside linebacker **Harold** Landry III ranked fifth in the AFC and 10th in the NFL.

In the franchise's "Titans era" (1999–present), his 12 sacks tied for the fourth-highest single-season total and were the most since **Jason Babin** produced 12.5 sacks in 2010.

Most sacks in 2021:

Play	yer	Team	Sacks
1.	T.J. Watt	Pittsburgh Steelers	22.5
2.	Robert Quinn	Chicago Bears	18.5
3.	Myles Garrett	Cleveland Browns	16.0
4.	Nick Bosa	San Francisco 49ers	15.5
5.	Trey Hendrickson	Cincinnati Bengals	14.0
6.	Micah Parsons	Dallas Cowboys	13.0
7.	Cameron Jordan	New Orleans Saints	12.5
	Matt Judon	New England Patriots	12.5
	Aaron Donald	Los Angeles Rams	12.5
10.	Harold Landry III	Tennessee Titans	12.0

FRANCHISE SACK LEADERS

At the conclusion of the 2021 season, his fourth NFL season, **Harold** Landry III had 31 career sacks, a total that tied for 12th in franchise history. In the franchise's "Titans era" (1999–present), his sack total ranks behind only Jevon Kearse (52), Jurrell Casey (51), Derrick Morgan (44.5) and Kyle Vanden Bosch (38.5).

Franchise career sack leaders*:

Play	/er	Seasons	Sacks
1.	Elvin Bethea	1968–1983	105.0
2.	Ray Childress	1985–1995	75.5
3.	Jesse Baker	1979–1987	66.0
4.	William Fuller	1986–1993	59.0
5.	Sean Jones	1988–1993	57.5
6.	Jevon Kearse	1999–2003, 2008–2009	52.0
7.	Jurrell Casey	2011–2019	51.0
8.	Robert Brazile	1975–1984	48.0
9.	Ted Washington	1973–1982	45.0
10.	Derrick Morgan	2010–2018	44.5
11.	Kyle Vanden Bosch	2005–2009	38.5
12.	Harold Landry III	2018–2021	31.0
	Curley Culp	1974–1980	31.0

* Individual sacks did not become an official NFL statistic until 1982.



ROSTERS

MEDIA

SACKS IN FIRST FOUR SEASONS

From the start of his rookie season in 2018 through 2021, Harold Landry III's 31 total sacks led the Titans. Other than Jevon Kearse (37.0 sacks from 1999 through 2001), Landry produced the highest sack total by a Titans/Oilers player in his first four NFL seasons since individual sacks became an official NFL statistic in 1982.

Most sacks for the Titans/Oilers in a player's first three NFL seasons, 1982-2020:

Play	/er	Seasons	Sacks
1.	Jevon Kearse	1999–2002	37.0
2.	Harold Landry III	2018–2021	31.0
3.	Ray Childress	1985–1988	23.0
4.	Kenny Holmes	1997–2000	22.5
5.	Jurrell Casey	2011–2014	21.0
6.	Travis LaBoy	2004–2007	19.5
7.	Derrick Morgan	2010–2013	16.5
8.	Gary Walker	1995–1998	16.0
9.	(two tied)		15.5

CONSECUTIVE GAMES WITH A HALF SACK

When Harold Landry III registered a sack against the New Orleans Saints on Nov. 14, he joined Jevon Kearse as the only Titans/Oilers players since individual sacks became an official NFL statistic in 1982 to produce at least a half sack in eight consecutive games. Kearse had a half sack or more in each of the final 10 games of his 1999 NFL Defensive Rookie of the Year campaign and in the first two games of his second season.

In 2019, Landry recorded five consecutive games with at least a half sack.

Most consecutive games with at least a half sack for the Titans/Oilers (1982-present):

Pla	yer	Dates	Consecutive Games
1.	Jevon Kearse	Oct. 31, 1999–Sept. 10, 2000	12
2.	Harold Landry III	Sept. 26, 2021–Nov. 14, 2021	8
3.	Sean Jones	Nov. 4, 1990–Dec. 23, 1990	7
	Kevin Carter	Dec. 16, 2002–Sept. 28, 2003	7
5.	Jevon Kearse	Sept. 28, 2003–Nov. 9, 2003	6
	William Fuller	Sept. 8, 1991–Oct. 20, 1991	6
7.	Harold Landry III	Oct. 27, 2019–Dec. 1, 2019	5
	Brian Orakpo	Sept. 18, 2016–Oct. 16, 2016	5
	Sean Jones	Nov. 1, 1992–Nov. 26, 1992	5
	Lee Williams	Sept. 13, 1992–Oct. 18, 1992	5

MORE TITANS OUTSIDE LINEBACKERS

57 - DE TARELL BASHAM

6-4, 266, 6th Year, Ohio

> Tarell Basham was signed by the Titans as a free agent on Dec. 5, 2022.

Prior to joining the Titans, Basham appeared in 77 games over five-plus seasons with the Indianapolis Colts (2017-18), New York Jets (2018-20) and Dallas Cowboys (2021-22). During that time, he tallied 11.0 sacks. 123 tackles. 12 tackles for loss. five forced fumbles, two fumble recoveries and one interception.



> He appeared in two games for the Cowboys in 2022 before he was released and signed with the Titans.

In 2021, Basham played in all 17 games for the Cowboys with six starts. He totaled 39 tackles, 3.5 sacks, three tackles for loss, one forced fumble and one fumble recovery.

> A native of Rocky Mount, Va., he entered the NFL as a third-round pick by the Colts in 2017, after a four-year career at Ohio University, where he played 51 games and recorded a school-record 29.5 sacks.

99 - OLB RASHAD WEAVER

6-4, 259, 2nd Year, Pittsburgh

> Rashad Weaver was selected by the Titans in the fourth round (135th overall) of the 2021 NFL Draft. > As a rookie in 2021, Weaver totaled two tackles in two games before being placed on injured reserve on Sept. 28.



> In four seasons at the University of Pittsburgh (2017-20), Weaver appeared in 35 games with 28 starts. He tallied 110 tackles, 34.5 tackles for loss,

17.0 sacks, nine passes defensed, 28 quarterback pressures, five forced fumbles and four fumble recoveries.

> As a senior in 2020, he started nine games and totaled 35 tackles, 14.5 tackles for loss, 7.5 sacks, 12 guarterback pressures, two passes defensed, three forced fumbles and one fumble recovery. Weaver was also Awarded first team All-ACC honors and was a semifinalist for the Bednarik Award. He is a native of Fort Lauderdale, Fla.

2022 Game Notes:

> Against New York Giants (9/11), totaled four tackles, three quarterback pressures and his first two career sacks. In the first quarter, he recorded his first career sack, dropping Daniel Jones for a five-yard loss. In the third quarter, he notched a two-yard sack on third down to end a Giants drive.

> Against Las Vegas (9/25), totaled two tackles, one sack and four quarterback pressures. He recorded his third sack of the season, dropping Derek Carr for a seven-yard loss in the second quarter. The sack came on third down to help force a punt.

> At Indianapolis (10/2), totaled two tackles and three quarterback pressures and was credited with a three-yard sack and forced fumble in the third quarter. He knocked the ball out of Matt Ryan's hands, but it was recovered by the Colts. It was Weaver's team-leading fourth sack of 2022 (fourth career) and his first career forced fumble.

> At Washington (10/9), helped force a turnover on downs in the third guarter, deflecting a Carson Wentz pass that bounced incomplete. He was also credited with a tackle and a quarterback pressure in the contest.

> At Kansas City (11/6), tied for the team lead with five quarterback pressures.

Against Denver (11/13), produced two tackles, 1.5 sacks, one pass defensed, one forced fumble and a team-high eight quarterback pressures. He tallied 1.5 sacks on the final defensive series of the game to help seal the victory. He split a two-yard sack of Russell Wilson with DeMarcus Walker, and later in the same drive, he registered his second career stripsack (ball recovered by Denver).

> At Green Bay (11/17), led the team with three quarterback pressures.

> At Philadelphia (12/4), contributed three tackles, one tackle for loss and one quarterback pressure.

Against Jacksonville (12/11), posted a tackle for loss and tied for the team lead with two passes defensed.

> At Los Angeles Chargers (12/18), led the defense with five quarterback pressures and added a pair of tackles.



Page 77

TITANS CORNERBACKS

No.	Name	Ht	Wt	Exp	College
30	Avery, Tre	5-11	181	R	Rutgers
3	Farley, Caleb (IR)	6-2	197	2	Virginia Tech
26	Fulton, Kristian	5-11	197	3	Louisiana State
38	Harris, Davontae	5-11	205	5	Illinois State
35	Jackson, Chris (IR)	5-10	193	3	Marshall
32	Mabin, Greg	6-2	200	6	lowa
21	McCreary, Roger	5-11	190	R	Auburn
39	Mitchell, Terrance	5-11	191	9	Oregon
24	Molden, Elijah (IR)	5-10	192	2	Washington
23	Reid, John	5-10	187	3	Penn State

ER NOTES

GAME PREVIEW

#3 • CB CALEB FARLEY

6-2, 197, 2nd Year, Virginia Tech Click for complete bio

Cornerback **Caleb Farley** is in his second NFL season in 2022. He was selected by the Titans in the first round (22nd overall) of the 2021 NFL Draft.



Farley appeared in three games with one start during his rookie season. He finished with four tackles and one pass defensed before his season came to a premature end due to a knee injury. He spent the remainder of the season on injured reserve.

Farley played two seasons at Virginia Tech, appearing in 24 games with 23 starts. His career totals included six interceptions, 25 passes defensed, 56 tackles, one sack, two quarterback hits and seven kickoff returns for 152 yards (21.7 avg.).

Farley redshirted as a wide receiver in 2017 and then began playing cornerback for the first time in his redshirt freshman campaign in 2018. He continued playing for the Hokies in 2019 and then opted out of the 2020 campaign due to COVID-19 concerns.

In 2019, he started all 11 games in which he appeared and was named first team All-ACC after leading the conference with 16 passes defensed. His four interceptions tied for second place in the conference. He also totaled 20 tackles and a guarterback hit.

In 2018, he earned honorable mention for the Mayo Clinic Comeback Player of the Year Award after registering 36 tackles, one tackle for loss, one sack, two interceptions and nine passes defensed. He also added seven kickoff returns for 152 total yards (21.7 avg.).

Farley is a native of Maiden, N.C.

2022 Game Notes:

- > At Buffalo (9/19), registered a career-high four tackles.
- > At Indianapolis (10/2), tied his career high with four tackles.
- Placed on injured reserve on Nov. 15, 2022.

Farley's Career Regular Season Statistics:

Year	GP	GS	Tackle	Sack	QBP	TFL	Int	PD	FF	FR
2021	3	1	4	0.0	0	0	0	1	0	0
2022	9	1	10	0.0	0	0	0	0	0	0
Totals	12	2	14	0.0	0	0	0	1	0	0

Farley's Regular Season Single-Game Highs: Tackles - 4 (Twice, last at Indianapolis, 10/2/22) Passes Defensed - 1 at Jacksonville (10/10/21)

#26 • CB KRISTIAN FULTON

5-11, 197, 3rd Year, Louisiana State Click for complete bio

Cornerback **Kristian Fulton** is in his third NFL season in 2022. He was selected by the Titans in the second round (61st overall) of the 2020 NFL Draft.

In 2021, Fulton became a mainstay in the Titans lineup, starting all 13 games in which he played. He contributed two interceptions and tied for 11th in the NFL with a team-high 14 passes defensed. Among



all players in their first two NFL seasons, his 14 passes defensed in 2021 tied for the league's fourth-highest total. He also contributed 40 tackles during the regular season and added six stops in the team's divisional playoff contest.

In 2020, Fulton appeared in six games with two starts as a rookie. He totaled 16 tackles, one interception, one pass defensed, one sack, one quarterback pressure and one tackle for loss. He also played in one postseason contest.

Prior to entering the NFL, the New Orleans, La., native was a twoyear starter at Louisiana State. He appeared in 28 games with 25 starts and finished his career with 65 tackles, 25 passes defensed and two interceptions.

As a senior in 2019, he started all 15 games and posted 38 tackles, one tackle for loss, 15 passes defensed and one interception. He was recognized with second-team All-SEC honors from the Associated Press. In his final collegiate game, Fulton helped LSU secure a National Championship victory over Clemson with a career-high six tackles and one pass defensed.

2022 Game Notes:

> Against New York Giants (9/11), set a career high and tied for third on the team with six total tackles. He was also credited with his first career forced fumble in the fourth quarter when he knocked the ball out of Saquon Barkley's hands, but the ball went out of bounds.

At Buffalo (9/19), he was inactive with a hamstring injury.

> Against Las Vegas (9/25), returned to the starting lineup and tied his career high with six tackles, including a team-high two tackles for loss. He added a pass defensed.

> At Indianapolis (10/2), recorded his first career fumble recovery, pouncing on the ball after it was fumbled by Jonathan Taylor in the fourth quarter. The takeaway, which occurred in Titans territory, helped the Titans preserve their seven-point lead. He added three tackles and one pass defensed.

> Against Indianapolis (10/23), tied a career high with six tackles.

> At Houston (10/30), tallied an interception, three tackles and a teamhigh two passes defensed. He produced his first interception of the season and the fourth interception of his career, picking off a Davis Mills pass in the first quarter.

> At Kansas City (11/6), led the team with two passes defensed and added four tackles.

> Against Denver (11/13), he was inactive with a hamstring injury.

At Green Bay (11/17), registered four tackles.



STATISTICS



> Against Cincinnati (11/27), tied for third place on the defense and tied his career high with six tackles.

> At Philadelphia (12/4), registered one tackle before leaving the game with an injury in the second quarter.

> Against Jacksonville (12/11) and at Los Angeles Chargers (12/18), he was inactive with a groin injury.

Fulton's Career Regular Season Statistics:

Year	GP	GS	Tackle	Sack	QBP	TFL	Int	PD	FF	FR
2020	6	2	16	1.0	1	1	1	1	0	0
2021	13	13	40	0.0	0	0	2	14	0	0
2022	10	10	43	0.0	0	3	1	5	1	1
Totals	29	25	99	1.0	1	4	4	20	1	1

Fulton's Career Postseason Statistics:

Year	GP	GS	Tackle	Sack	QBP	TFL	Int	PD	FF	FR
2020	1	0	0	0.0	0	0	0	0	0	0
2021	1	1	6	0.0	0	0	0	0	0	0
Totals	2	1	6	0.0	0	0	0	0	0	0

Fulton's Regular Season Single-Game Highs:

Tackles - 6 (Four times, last vs. Cincinnati, 11/27/22) Sacks - 1 at Minnesota (9/27/20) Interceptions - 1 (Four times, last at Houston, 10/30/22) Fumble Recoveries - 1 at Indianapolis (10/2/22)

Fulton's Playoff Single-Game Highs:

Tackles - 6 vs. Cincinnati (1/22/22)

MOST PASSES DEFENSED IN 2021

In his second NFL season, cornerback **Kristian Fulton** tied for 11th place in the NFL and led the Titans defense with 14 passes defensed. Among all players in their first two NFL seasons in 2021, he tied for the fourth-highest total behind only **Trevon Diggs** (21), **A.J. Terrell** (16) and **Bryce Hall** (16).

Most passes defensed in 2021:

Play	/er	Team I	Passes Defensed
1.	J.C. Jackson	New England Patriots	23
2.	Trevon Diggs *	Dallas Cowboys	21
3.	Marshon Lattimore	New Orleans Saints	19
4.	James Bradberry	New York Giants	17
	Anthony Brown	Dallas Cowboys	17
6.	Jalen Ramsey	Los Angeles Rams	16
	Kendall Fuller	Washington Football Tea	am 16
	A.J. Terrell *	Atlanta Falcons	16
	Bryce Hall *	New York Jets	16
	Xavien Howard	Miami Dolphins	16
11.	Kristian Fulton *	Tennessee Titans	14
	Chidobe Awuzie	Cincinnati Bengals	14
	Pat Surtain II *	Denver Broncos	14
	Eric Stokes *	Green Bav Packers	14

* Rookie, first-year or second-year player in 2021

#21 • CB ROGER McCREARY

5-11, 190, Rookie, Auburn <u>Click for complete bio</u>

Cornerback **Roger McCreary** was selected by the Titans in the second round (35th overall) of the 2022 NFL Draft.



Page 79

During four seasons at Auburn (2018-21), McCreary appeared in 43 games with 23 starts and posted 135 tackles, five interceptions, 35 passes defensed, 10 stops for loss, a forced fumble and two fumble recoveries. As a senior in 2021, McCreary started 12 games at

As a senior in 2021, McCreary started 12 games at cornerback for the Tigers and collected a career-best 49 tackles, an interception, a sack, two stops for loss and a team-best 16 passes defensed. He was a first-team All-America selection by The Athletic, Associated Press, ESPN and Reese's Senior Bowl.

As a junior in 2020, he established career highs with three interceptions and seven tackles for loss.

McCreary is a native of Mobile, Ala.

2022 Game Notes:

➤ Against New York Giants (9/11), recorded a start in his NFL debut and posted two tackles. He and right tackle Nicholas Petit-Frere became the 20th and 21st rookies for the Titans since 1999 to start a season opener. Since head coach Mike Vrabel arrived in 2018, McCreary and Petit-Frere became the third and fourth rookies to start in Week 1, joining wide receiver A.J. Brown (2019) and defensive back Chris Jackson (2020).

> At Buffalo (9/19), started for the second consecutive week and led the defense with 11 tackles.

> Against Las Vegas (9/25), led the team in tackles for the second consecutive game and added a pass defensed. He posted 10 tackles one week after leading the defense with 11 stops.

> At Indianapolis (10/2), tied for the team lead with seven tackles, including a tackle for loss.

- Against Indianapolis (10/23), totaled five tackles and a pass defensed.
- At Houston (10/30), finished second on the defense with six tackles.
 At Kansas City (11/6), recorded his first career interception on a

deflected pass from Patrick Mahomes to Travis Kelce in the third quarter. He added eight tackles.

- > Against Denver (11/13), notched five tackles.
- At Green Bay (11/17), posted five tackles.
- > Against Cincinnati (11/27), posted two tackles and one pass defensed.
- At Philadelphia (12/4), registered four tackles.
- Against Jacksonville (12/11), tallied five tackles.

> At Los Angeles Chargers (12/18), totaled three tackles and a teamhigh two passes defensed while also helping to force a turnover late in the second quarter. While he was in the air going out of bounds in his own end zone, he caught Justin Herbert's pass and lateraled the ball to teammate Joshua Kalu, who secured it for the interception.

McCreary's 2022/Career <u>Regular Season</u> Statistics:

Year	GP	GS	Tackle	Sack	QBP	TFL	Int	PD	FF	FR	
2022	14	14	76	0.0	1	2	1	6	0	0	



ROSTERS

McCreary's Regular Season Single-Game Highs:

Tackles - 11 at Buffalo (9/19/22) Interceptions - 1 at Kansas City (11/6/22)

McCreary's College Statistics (Auburn):

	.,									
Year	GP	GS	Tackle	Sack	TFL	Int	PD	FF	FR	
2018	7	0	5	0.0	0	0	1	0	0	
2019	13	1	36	0.0	1	1	12	0	1	
2020	10	10	45	0.0	7	3	6	1	0	
2021	12	12	49	1.0	2	2	16	0	1	
Totals	42	23	135	1.0	10	6	35	1	2	

Cornerback Elijah Molden is in his second NFL

As a rookie in 2021, Molden appeared in 16

season in 2022. He was selected by the Titans in the

games with seven starts. He ranked fifth on the team

and first among Titans rookies with 60 tackles and

registered one interception for a touchdown. He

third round (100th overall) of the 2021 NFL Draft.

#24 • CB ELIJAH MOLDEN

5-10, 192, 2nd Year, Washington Click for complete bio

GAME PREVIEW

STATISTICS

ROSTERS

Prior to arriving in Tennessee, Molden totaled 153 tackles, five interceptions, 25 passes defensed, four forced fumbles and two fumble

contest, he started and registered two tackles.

recoveries in 44 games at the University of Washington. He earned first team All-Pac-12 honors on defense as a junior and senior and was named second team All-Pac-12 as an all-purpose/special teams player as a sophomore.

was one of six rookie defensive backs with at least 60 tackles and one

interception. Additionally, he contributed six quarterback pressures, three

tackles for loss, four passes defensed, one forced fumble, one fumble

recovery and two stops on special teams. In the team's divisional playoff

In 2020, Washington's football season was limited to four games due to the COVID-19 pandemic. Molden started all four contests and finished third on the squad with 26 tackles to go with one interception and two passes defensed.

In 2019, Molden set career highs with a team-high 79 tackles, four interceptions and three forced fumbles with the Huskies.

He is a native of West Linn, Oregon.

2022 Game Notes:

Placed on injured reserve on Sept. 9, 2022.

Activated from injured reserve to the 53-man roster on Nov. 12, 2022. > Against Denver (11/13), started in his first appearance of 2022. He recorded three tackles, including a tackle for loss, before leaving the game

in the second half with an injury.

- > At Green Bay (11/17), he was inactive with a groin injury.
- Against Cincinnati (11/27), he posted two tackles. >
- At Philadelphia (12/4), he was inactive with a groin injury.
- Placed on injured reserve on Dec. 7, 2022.

Molden's Career Regular Season Statistics:

Year	GP	GS	Tackle	Sack	QBP	TFL	Int	PD	FF	FR
2021	16	7	60	0.0	6	3	1	4	1	1
2022	2	1	5	0.0	1	1	0	0	0	0
Totals	18	8	65	0.0	7	4	1	4	1	1

Molden's Career Postseason Statistics:

Year	GP	GS	Tackle	Sack	QBP	TFL	Int	PD	FF	FR
2021	1	1	2	0.0	0	0	0	0	0	0
Totals	1	1	2	0.0	0	0	0	0	0	0

Molden's Regular Season Single-Game Highs:

Tackles - 8 (Three times, last at L.A. Rams, 11/7/21) Interceptions - 1 at Indianapolis (10/31/21) Passes Defensed - 2 at Indianapolis (10/31/21) Forced Fumbles - 1 at Jacksonville (10/10/21) Fumble Recoveries - 1 vs. Miami (1/2/22)

Molden's Playoff Single-Game Highs:

Tackles - 2 vs. Cincinnati (1/22/22)

MORE TITANS CORNERBACKS

30 - CB TRE AVERY 5-11, 181, Rookie, Rutgers

> Tre Avery was signed by the Titans as a rookie free agent on May 13, 2022.

> In four seasons at Rutgers (2018-21), Avery appeared in 35 games with 22 starts. He totaled 92 career tackles, 4.5 tackles for loss, one sack, four interceptions, 17 passes defensed and one forced fumble. He added eight kick returns for 169 yards. > As a senior in 2021, he appeared in 12 games



with nine starts and tallied a career-high-tying 37 tackles to go along with 1.5 tackles for loss, one interception and six passes defensed.

> As a junior in 2020, he started all nine games and recorded career-bests with 37 tackles, two tackles for loss and a team-high-tying eight passes defensed. He also had an interception and was named third-team All-Big Ten by the league's coaches and media.

Transferred to Rutgers in 2017 from Toledo, where he did not appear in a game.

> He is a native of Baltimore, Md.

2022 Game Notes:

> Against New York Giants (9/11), led the team with three total special teams tackles in his NFL debut.

> At Buffalo (9/19), registered his first career start and totaled three tackles. He also recovered a Titans fumble on special teams.

> Against Denver (11/13), led the team with two special teams tackles.

> At Green Bay (11/17), led the team with two passes defensed and added a stop for loss.

> Against Cincinnati (11/27), registered two tackles and a team-high two passes defensed.

> At Philadelphia (12/4), tied for the team lead and established a career high with seven tackles. He also led the team with two passes defensed.

38 - DB DAVONTAE HARRIS

5-11, 200, 5th year, Illinois State

> The Titans signed Davontae Harris to the team's practice squad during Week 11 of the 2022 season and signed him to the 53-man roster on Dec. 17, 2022.

> Prior to joining the Titans, Harris played in 37 games with nine starts over four NFL seasons with Cincinnati (2018), Denver (2019-20), Baltimore (2020), San Francisco (2021) and the Los Angeles

Chargers (2021). His totals during that time included 42 tackles, four pass deflections and one forced fumble.

➤ He was selected by the Bengals in the fifth round (151st overall) of the 2018 NFL Draft.

> Harris played four college seasons at Illinois State (2014-17), where he appeared in 49 games totaling 208 tackles, three sacks, four interceptions, 39 passes defensed and one forced fumble.

35 - DB CHRIS JACKSON

5-10, 193, 3rd Year, Marshall

> Chris Jackson was selected by the Titans in the seventh round (243rd overall) of the 2020 NFL Draft. > In 2021, Jackson participated in 12 games with three starts. He finished with 33 tackles, two quarterback pressures, one tackle for loss, four passes defensed and one stop on special teams. He also played in the team's divisional playoff contest. > In 2020, he appeared in 11 games with three



starts as a rookie. He totaled 21 tackles, one tackle for loss, one pass defensed and three special teams stops.

> Jackson started and registered a tackle in his NFL debut on Monday Night Football at Denver on Sept. 14, 2020. He became the franchise's first rookie drafted in the seventh round or later to start a Week 1 game since Sept. 10, 1989, when Oilers ninth-round rookie tight end Bob Mrosko started at Minnesota.

> A native of Tallahassee, Fla., he started 48 games during a four-year career at Marshall. He posted 189 tackles, 6.5 tackles for loss, two sacks, seven interceptions with one returned for a touchdown, 45 passes defensed and two fumble recoveries with one returned for a score for the Thundering



Herd. His 45 passes defensed ranked first in Marshall history, and he earned all-conference recognition in all four of his collegiate seasons. 2022 Game Notes:

Placed on injured reserve on Sept. 21, 2022.

32 - CB GREG MABIN

6-2, 200, 6th Year, Iowa

> Mabin was re-signed by the Titans to the practice squad on Nov. 15, 2022 and then promoted to the 53-man roster on Dec. 10, 2022.

> He has had multiple stints with the Titans, originally joining Tennessee's practice squad in 2020, then spending 2021 training camp with the organization and re-joining the club later in 2021.

> During the 2021 season, he was re-signed by the

Titans off Arizona's practice squad on Oct. 20. He appeared in five games with two starts for the Titans, finishing the campaign with 10 tackles and one pass defensed.

> He originally signed with the Tampa Bay Buccaneers as a rookie free agent following the 2017 NFL Draft and has also spent time with the Buffalo Bills, San Francisco 49ers, Cincinnati Bengals and Jacksonville Jaguars. His career totals prior to his re-signing in 2021 with the Titans included 34 tackles, six passes defensed, one forced fumble and one fumble recovery in 34 games (five starts).

> In the final five games of the 2020 season with the Jaguars, he started four games at cornerback.

> The Fort Lauderdale, Fla., native initially accepted a scholarship to Iowa to play wide receiver before switching to cornerback following his freshman season.

2022 Game Notes:

> At Los Angeles Chargers (12/18), led the team with nine total tackles.

39 - CB TERRANCE MITCHELL

5-11, 191, 9th Year, Oregon

> Terrance Mitchell was signed by the Titans off the New England Patriots practice squad on Sept. 21, 2022.

> Prior to arriving in Tennessee, Mitchell appeared in 83 career games with 51 total starts during his time with the Dallas Cowboys (2015), Chicago Bears (2015), Kansas City Chiefs (2016-17), Cleveland Browns (2018-20) and Houston Texans (2021).

During that time he totaled eight interceptions, nine forced fumbles, one fumble recovery, one sack and 269 tackles.

> In 2021, played in 14 games with 13 starts for the Texans and recorded 60 tackles, one interception and three forced fumbles.

> A seventh-round selection by the Cowboys in the 2014 NFL Draft, he played three seasons at the University of Oregon (2011-13). In his final season with the Ducks, he led the team and ranked fifth in the Pac-12 Conference with a career-high five interceptions.

He is a native of Sacramento, Calif.

2022 Game Notes:

> Against Las Vegas (9/25), finished second on the team with eight tackles in his first game in a Titans uniform. His total included a tackle for loss.

> Against Indianapolis (10/23), credited with three tackles and a forced fumble. In the fourth quarter, he helped seal the victory with a forced fumble. On a reception by Michael Pittman Jr., he knocked the ball loose, and it was recovered by safety Amani Hooker. Following the takeaway, the Titans offense was able to run out the final 3 minutes and 22 seconds of the clock. > Against Denver (11/13), helped seal the victory with an interception at the goal line in the final 20 seconds of the fourth quarter. It was his first interception in a Titans uniform and the ninth interception of his career. He tied for the team lead with three passes defensed and led the defense with eight tackles.





TITANS SAFETIES

No.	Name	Ht	Wt	Exp	College
47	Adams, Andrew	5-11	202	7	Connecticut
31	Byard, Kevin	5-11	212	7	Middle Tennessee State
37	Hooker, Amani	5-11	210	4	Iowa
20	Johnson Jr., Lonnie (IR)	6-2	213	4	Kentucky
28	Kalu, Joshua	6-0	203	4	Nebraska
33	Moore Jr., A.J. (IR)	5-11	200	5	Mississippi
29	Thompson, Josh	6-0	194	R	Texas

#31 • S KEVIN BYARD

5-11, 212, 7th Year, Middle Tennessee State Click for complete bio

Safety Kevin Byard is in his seventh NFL season in 2022. He was selected by the Titans in the third round (64th overall) of the 2016 NFL Draft.

Byard is one of the team's most accomplished defenders and is among the NFL's most successful safeties in recent years. He finished the 2021 campaign as a three-time team captain, two-time

Pro Bowl selection and a two-time Associated Press first-team All-Pro. Since entering the league, he has been a part of six consecutive winning seasons and four playoff berths.

Byard did not miss a game from 2016 through 2021, totaling 97 games in the regular season and seven postseason games. At the conclusion of 2021, his 88 consecutive starts in the regular season was the leading current streak among all Titans players, ranked first in the NFL among defenders, and was the sixth-longest active streak among all players.

Over a five-year period from 2017 through 2021, Byard led all safeties with 23 interceptions. The only players with more interceptions in that time were cornerbacks Xavien Howard (27) and J.C. Jackson (25). His interception total was 11th on the franchise's all-time list and sixth among all Titans/Oilers safeties.

In 2021, Byard was announced as a starter to his second career Pro Bowl and earned first-team Associated Press All-Pro honors for the second time in his career. He joined Bruce Matthews (1999-2000) and Albert Haynesworth (2007-2008) as the franchise's only players in its "Titans era" (since 1999) to earn multiple first-team AP All-Pro honors.

Byard led the Titans in 2021 with five interceptions and 88 tackles, becoming the franchise's first player to lead the team in tackles and interceptions in the same season since the team began tracking individual tackle statistics in 1974. It was his second consecutive season to lead the club in tackles and the fourth time in his career he was the interceptions leader. Additionally, his 13 passes defensed ranked second on the team and made up the highest total among NFL safeties. He also was credited with one sack, two quarterback pressures, one tackle for loss, two forced fumbles, one fumble recovery and his first two career touchdowns-one on a fumble return and one on an interception return. He was the first Titans player with two defensive touchdowns in the same season since linebacker Zach Brown in 2012.

In 2020, Byard was a defensive team captain for the second consecutive season and the team's Walter Payton NFL Man of the Year nominee. His 111 tackles led the team and established a career high. Additionally, he registered one interception, seven passes defensed, two quarterback pressures, one tackle for loss and one forced fumble. In one playoff game he produced five tackles, one pass defensed and a guarterback pressure.

From 2017 through 2019, no NFL player had more interceptions than Byard, who had 17. His 2019 totals included a team-leading five interceptions, 10 passes defensed, 91 tackles, one quarterback pressure and two tackles for loss. In three postseason games, he added 20 tackles and one interception.

In 2018, Byard finished with a team-leading four interceptions, 10 passes defensed, 96 tackles and two sacks. He also completed a touchdown pass on a memorable fake punt to help defeat the Houston Texans (Sept. 16).

ROSTERS

TEAM NOTES

Page 81



Byard experienced a breakthrough second-year season in 2017. He was named to the Pro Bowl and earned first-team Associated Press All-Pro honors after tying Detroit's **Darius Slay** for the NFL lead with eight interceptions. He added a pair of fumble recoveries to pace the league with 10 total takeaways.

As a rookie in 2016, Byard played in every game, starting the final seven contests at free safety. His 63 tackles were the most by a Titans rookie safety since **Tank Williams'** 69 tackles in 2002. He also ranked second on the squad with 10 special teams tackles.

During a four-year career at Middle Tennessee State University, he appeared in 49 games and notched 46 starts at safety while becoming one of the most prolific defenders in school history. He set school records with 19 career interceptions, 377 interception return yards and four interception returns for touchdowns, and he finished sixth in MTSU history with 312 career tackles. In total, he had a hand in 25 turnovers (19 interceptions, five forced fumbles and one fumble recovery) during his career and added 17 career passes defensed and five tackles for loss. He was twice named first-team All-Conference USA.

As a senior in 2015, Byard appeared in 12 games with nine starts as a permanent team captain and was named first-team All-Conference USA for the second consecutive year. He ranked fourth on the team with 66 tackles and led the squad with four interceptions and six additional pass breakups.

The Lithonia, Ga., native set a career high in college with six interceptions as a junior and forced to fumbles the same season.

2022 Game Notes:

> Against New York Giants (9/11), led the team with 12 tackles.


At Buffalo (9/19), finished second on the team with seven tackles.

> Against Las Vegas (9/25), credited with four tackles and one interception in his 100th regular-season game in the NFL. Recorded his first interception of 2022 in the fourth quarter, picking off a Derek Carr pass in the end zone and racing 24 yards on the return. With his 24th career interception, he tied Zeke Moore (24) for 10th place on the all-time franchise interception list. With 24 interceptions in his first 100 career games, he recorded the thirdhighest total among Titans/Oilers players since 1970 in a player's first 100 career games. Only Cris Dishman (26) and Mike Reinfeldt (25) had more.

> At Indianapolis (10/2), posted six tackles and helped limit the Colts to 38 rushing yards.

- > At Washington (10/9), finished second on the team with eight tackles.
- > Against Indianapolis (10/23), tallied four tackles.
- At Houston (10/30), tied for third place on the team with four tackles.
- At Kansas City (11/6), led the team with 12 total tackles.
- Against Denver (11/13), posted three tackles.
- At Green Bay (11/17), tied for second on the team with six total tackles.

Against Cincinnati (11/27), finished second on the defense with seven tackles.



> At Philadelphia (12/4), tied for the team lead with seven total tackles. He registered his 100th consecutive start at safety, joining five other NFL players who entered the week with active streaks of 100 or more starts (Jake Matthews, Jason Kelce, Charles Leno Jr., Devin McCourty and quarterback Tom Brady). Byard joined linebacker Keith Bulluck (127 consecutive starts) and tackle Michael Roos (119) as the franchise's only players to start 100 consecutive games in the team's "Titans era," which began in 1999.

> Against Jacksonville (12/11), posted three tackles and tied for the team lead with two passes defensed.

> At Los Angeles Chargers (12/18), totaled five tackles and one interception. He picked off a Justin Herbert pass at Tennessee's 17-yard line in the third quarter, recording his second interception of the season. With his 25th career interception, he tied Michael Griffin and Ken Houston (25) for eighth place all-time for the franchise. He tied Griffin for the most interceptions for the franchise during its "Titans era" (1999–present). It provided his fifth NFL season with multiple interceptions.

Byard's Career Regular Season Statistics:

Year	GP	GS	Tackle	Sack	QBP	TFL	Int	PD	FF	FR
2016	16	7	63	1.0	3	5	0	4	0	0
2017	16	16	87	0.0	3	4	8	18	0	2
2018	16	16	96	2.0	4	0	4	10	0	0
2019	16	16	91	0.0	1	2	5	10	0	0
2020	16	16	111	0.0	2	1	1	7	1	0
2021	17	17	88	1.0	2	1	5	13	2	1
2022	14	14	88	0.0	1	0	2	4	0	0
Totals	111	102	624	4.0	16	13	25	66	3	3

Byard's Career Postseason Statistics:

Year	GP	GS	Tackle	Sack	QBP	TFL	Int	PD	FF	FR
2017	2	2	16	0.0	0	0	0	0	0	0
2019	3	3	20	0.0	0	0	1	1	0	0
2020	1	1	5	0.0	1	0	0	1	0	0
2021	1	1	3	0.0	0	0	0	0	0	0
Totals	7	7	44	0.0	1	0	1	2	0	0

Byard's Regular Season Single-Game Highs:

Tackles - 16 vs. Washington (12/22/18) Sacks - 1 (Four times, last at New England, 11/28/21) Tackles For Loss - 2 (Twice, last at Miami, 10/8/17) Interceptions - 3 at Cleveland (10/22/17) Passes Defensed - 3 (Twice, last vs. Baltimore, 11/5/17) Forced Fumbles - 1 (Twice, last vs. Kansas City, 10/24/21) Fumble Recoveries - 1 (Three times, last at Jacksonville, 10/10/21)

Byard's Playoff Single-Game Highs:

Tackles - 11 at Baltimore (1/11/20) Interceptions - 1 at Baltimore (1/11/20)

MOST INTERCEPTIONS FROM 2017–2022

Since the beginning of the 2017 campaign, Titans safety **Kevin Byard** leads all safeties and is tied for second in the NFL with 25 interceptions.

Most interceptions from 2017-2022:

Pla	yer	Interceptions
1.	Xavien Howard	28
2.	Kevin Byard	25
	J.C. Jackson	25
4.	Justin Simmons	24
5.	Jordan Poyer	22
	Harrison Smith	22
7.	Quandre Diggs	21
8.	Darius Slay	20
9.	Tyrann Mathieu	19
	Marcus Williams	19

ROSTERS

MEDIA

FRANCHISE INTERCEPTION LEADERS

Titans safety **Kevin Byard** is tied with **Michael Griffin** and **Ken Houston** for eighth place on the franchise's all-time interceptions list. He is tied for fourth place among all franchise safeties and is tied with Griffin for the most by any player in the organization's "Titans era" (1999 to present).

Most career interceptions in franchise history:

Dist	(Desition)	Veene	Int	Vala	A	1	TD
	ver (Position)	Years	Int	Yds	Avg	Lg	TD
1.	Jim Norton (S)	1960-68	45	592	13.2	56	1
2.	Cris Dishman (CB)	1988-96	31	348	11.2	43	1
3.	Fred Glick (S)	1961-66	30	390	13.0	45	1
4.	Tony Banfield (CB)	1960-65	27	224	8.3	58	0
	W.K. Hicks (CB)	1964-69	27	457	16.9	62	0
	Darryll Lewis (CB)	1991-98	27	540	20.0	98t	5
7.	Mike Reinfeldt (S)	1976-83	26	375	14.4	39	0
8.	Kevin Byard (S)	2016-22	25	303	12.1	33	1
	Michael Griffin (S)	2007-15	25	328	13.1	83t	1
	Ken Houston (S)	1967-72	25	650	26.0	78	9
11.	Zeke Moore (CB)	1967-77	24	444	18.5	74	2
12.	Willie Alexander (CB)	1971-79	23	379	16.5	95t	1
	Samari Rolle (CB)	1998-04	23	349	15.2	81t	1
14.	Marcus Robertson (S)	1991-00	22	428	19.5	69	0
15.	Gregg Bingham (LB)	1973-84	21	279	13.3	54	0

CONSECUTIVE STARTS

Titans safety **Kevin Byard** has never missed a game in his NFL career and has started every game since the 10th game of his rookie season in 2016.

Among all current defensive players, Byard's active consecutive starting streak ranks second in the NFL behind only New England's **Devin McCourty**.

Longest current starting streak among active NFL defensive players:


Play	/er	Pos		tive Consecutive Starting Streak
1.	Devin McCourty	DB	New England Patriots	112
2.	Kevin Byard	DB	Tennessee Titans	102
3.	Adrian Amos	DB	Green Bay Packers	80
4.	DaQuan Jones	DL	Buffalo Bills	78
5.	Leonard Floyd	LB	Los Angeles Rams	79
6.	Grady Jarrett	DL	Atlanta Falcons	73
7.	Jordan Hicks	LB	Minnesota Vikings	65
8.	Jonathan Allen	DL	Washington Commande	rs 61
9.	Grover Stewart	DL	Indianapolis Colts	60
10.	Maxx Crosby	DL	Las Vegas Raiders	56

2021 TITANS TACKLE LEADERS

In addition to leading the Titans with five interceptions in 2021, safety **Kevin Byard** also led the defense with 88 total tackles. It was the second conscutive season in which Byard led the Titans in tackles after totaling 111 stops in 2020.

Titans tackle leaders in 2021:

Play	/er	Position	Total	Solo	Assist	
1.	Kevin Byard	S	88	57	31	
2.	Harold Landry III	OLB	75	51	24	
	David Long Jr.	ILB	75	46	29	
4.	Amani Hooker	S	62	38	24	
5.	Elijah Molden	CB	60	42	18	
6.	Rashaan Evans	ILB	57	35	22	
7.	Jayon Brown	ILB	55	35	20	
8.	Jackrabbit Jenkins	s CB	54	38	16	
	Jeffery Simmons	DT	54	42	12	
10.	Kristian Fulton	CB	40	30	10	



2021 NFL INTERCEPTION LEADERS

Titans safety **Kevin Byard** led the Titans and tied for fourth place in the NFL in 2021 with five interceptions. Only Cowboys cornerback **Trevon Diggs**, Patriots cornerback **J.C. Jackson** and Lions cornerback **Amani Oruwariye** had more.

Most interceptions in 2021:

Play	/er	Team	Interceptions
1.	Trevon Diggs	Dallas Cowboys	11
2.	J.C. Jackson	New England Patriots	8
3.	Amani Oruwariye	Detroit Lions	6
4.	Kevin Byard	Tennessee Titans	5
	Micah Hyde	Buffalo Bills	5
	Jordan Poyer	Buffalo Bills	5
	Quandre Diggs	Seattle Seahawks	5
	Justin Simmons	Denver Broncos	5
	Xavier McKinney	New York Giants	5
	Rasul Douglas	Green Bay Packers	5
	Xavien Howard	Miami Dolphins	5

INTERCEPTIONS IN FIRST SIX SEASONS

Titans safety **Kevin Byard** totaled 23 interceptions from the time he entered the NFL in 2016 as a third-round draft pick through 2021. Since the 1970 NFL-AFL merger, his total tied for first among all franchise players in their first six seasons.

Most interceptions in a Titans/Oilers player's first six seasons, 1970–2021:

		First Four		
Pla	yer (Position)	Seasons	Interceptions	
1.	Kevin Byard (S)	2016-2021	23	
	Mike Reinfeldt (S)	1976-1981	23	
	Cris Dishman (CB)	1988-1993	23	
4.	Samari Rolle (CB)	1998-2003	22	
5.	Michael Griffin (S)	2007-2012	21	

Among all active NFL players in 2021, only four had more interceptions than Byard in their first six NFL seasons. No other safety had more than Byard's 23 interceptions in the first six seasons of his career.

Active NFL players with the most interceptions their first six NFL seasons (through 2021):

		First Six	
Pla	yer (Position)	Seasons	Interceptions
1.	Marcus Peters (CB)	2015-2020	31
2.	Richard Sherman (CB)	2011–2016	30
3.	Xavien Howard (CB)	2016-2021	27
4.	J.C. Jackson (CB)	2018-2021	25
5.	Kevin Byard (S)	2016–2021	23

PLAYER NOTES

Page 84

2019 NFL INTERCEPTION LEADERS

Titans safety **Kevin Byard** tied for fourth place in the NFL with five interceptions in 2019.

Most interceptions in 2019:

Pla	yer	Interceptions	
1.	Stephon Gilmore	6	
	Anthony Harris	6	
	Tre'Davious White	6	
4.	Kevin Byard	5	
	J.C. Jackson	5	
	Devin McCourty	5	
	Janoris Jenkins	5	
	Marcus Peters	5	
	Minkah Fitzpatrick	5	
	Darius Leonard	5	
	Kevin King	5	
	Joe Haden	5	

SEASON INTERCEPTIONS, TEAM HISTORY

Kevin Byard recorded a team-high eight interceptions in 2017. His total tied for seventh in franchise history and was the highest by any franchise player since Oilers cornerback **Rishard Johnson** picked off eight passes in 1990.

Most interceptions in a season, franchise history:

Pla	yer	Season	Position	Interceptions
1.	Mike Reinfeldt	1979	S	12
	Fred Glick	1963	S	12
3.	Miller Farr	1967	CB	10
4.	Ken Houston	1971	S	9
	W.K. Hicks	1965	CB	9
	Jim Norton	1961	S	9
7.	Kevin Byard	2017	S	8
	Richard Johnson	1990	CB	8
	Pete Jaquess	1964	CB	8
	Jim Norton	1962	S	8
	Tony Banfield	1961	CB	8

2017 NFL LEADERS

Titans safety **Kevin Byard** tied for the NFL lead with eight interceptions in 2017, his second NFL season. He shared the top of the leaderboard with Detroit Lions cornerback **Darius Slay**.

Most interceptions in 2017:

Player		Team	Position	Interceptions	
1.	Kevin Byard	Tennessee	S	8	
	Darius Slay	Detroit	CB	8	
3.	Eric Weddle	Baltimore	S	6	
	A.J. Bouye	Jacksonville	CB	6	
5.	(five tied)			5	

STATISTICS

MEDIA

Additionally, Byard recorded two fumble recoveries on defense. His 10 total defensive takeaways were the most in the NFL.

Slay ranked second with nine takeaways, while Kansas City cornerback **Marcus Peters** tied Baltimore safety **Eric Weddle** for third place with seven takeaways.

Most total defensive takeaways in 2017:

				Def. Fumble	Total
Player		Team	Interceptions	Recoveries	Takeaways
1.	Kevin Byard	Ten	8	2	10
2.	Darius Slay	Det	8	1	9
3.	Marcus Peters	KC	5	2	7
	Eric Weddle	Bal	6	1	7
5.	(four tied)				6

INTERCEPTIONS IN A GAME, TEAM HISTORY

With three interceptions at Cleveland on Oct. 22, 2017, safety **Kevin Byard** tied a franchise record and became the ninth player in franchise history to record three interceptions in a regular season game.

Byard became the first NFL player in 2017 to record three interceptions in a game and the first NFL player to do so since Philadelphia Eagles safety **Kurt Coleman** at Washington on Oct. 16, 2011. He was the first Titans player to record three interceptions in a game since linebacker **Keith Bulluck** accomplished the feat at New Orleans on Monday night, Sept. 24, 2007.

Most interceptions in a game, franchise history:

_		_					
Play	ver (Pos)	Date	Орр	Int	Yds	Avg	TD
1.	Kevin Byard (S)	10/22/17	Cle	3	60	20.0	0
	Keith Bulluck (LB)	9/24/07	NO	3	51	17.0	0
	Samari Rolle (CB)	12/26/99	Jac	3	66	22.0	0
	Marcus Robertson (S)) 11/21/93	Cle	3	69	23.0	0
	Willie Alexander (CB)	11/14/71	Oak	3	40	13.3	0
	Ken Houston (S)	10/24/71	Pit	3	28	9.3	0
	Miller Farr (CB)	10/15/67	NYJ	3	128	42.7	1
	W.K. Hicks (CB)	10/31/65	Buf	3	50	16.7	0
	Jim Norton (S)	12/2/62	Den	3	22	7.3	0

PLAYERS WITH INTERCEPTION & TD PASS

In a victory over the Houston Texans on Sept. 16, 2018, **Kevin Byard** completed a 66-yard touchdown pass to defensive back **Dane Cruikshank**.

Byard became the first defensive player in franchise history to record a touchdown pass. Additionally, Byard's touchdown pass was the longest by a defensive player in the Super Bowl era. The previous long was held by Los Angeles Rams defensive back **Ed Meador**, who had an 18-yard touchdown pass at Atlanta on Nov. 19, 1967.

Byard, who tied for the NFL lead in 2017 with eight interceptions, also became only the fifth player in the Super Bowl era to throw at least one touchdown pass and record at least one career interception.

NFL players in the Super Bowl era with at least one career interception and one career touchdown pass (1966 through 2018):

Player Kevin Byard Randy Moss Tom Myers Eddie Meador Baul Krauso	NFL Seasons 2016–2018 1998–2012 1972–1981 1966*–1970 1966* 1970	Career Pass TDs 1 2 1 1	Career Interceptions 12 1 36 26 63
Paul Krause	1966*–1979	1	63

* Meador played from 1959–1970; Krause played from 1964–1979

#37 • S AMANI HOOKER

5-11, 210, 4th Year, Iowa Click for complete bio

Safety **Amani Hooker** is in his fourth NFL season in 2022. He was selected by the Titans in the fourth round (116th overall) of the 2019 NFL Draft.

Hooker appeared in 12 games in 2021 with a career-high 12 starts. He totaled a career-best 62 tackles, one tackle for loss, one interception, four passes defensed and one forced fumble. He added



seven tackles and an interception in the team's divisional playoff contest. In 2020, Hooker played 16 games with three starts. He tied **Malcolm Butler** for the team lead with four interceptions and ranked fourth on the team with seven special teams tackles. Additionally, he totaled one tackle

for loss and eight passes defensed. As a rookie in 2019, Hooker played as a reserve safety in all 16 games and collected 13 tackles while ranking third on the team with eight special teams tackles.

During a three-year career at Iowa, Hooker played in 36 games with 19 starts and totaled 125 tackles, six interceptions, a sack, 3.5 tackles for loss and nine passes defensed. He declared for the NFL Draft following his junior campaign.

Hooker is a native of Minneapolis, Minn.

GAME PREVIEW



2022 Game Notes:

> Against New York Giants (9/11), notched an interception in the end zone in the fourth quarter. On a play from Tennessee's eight-yard line, he stepped in front of Daniel Jones' pass to Saquon Barkley to record his sixth career interception. He added four tackles in the contest.

> At Buffalo (9/19), tallied a pair of tackles and a pass defensed.

> Against Las Vegas (9/25), credited with six tackles and one forced fumble. He recorded his second career forced fumble when he knocked the ball out of the hands of Josh Jacobs in the fourth quarter, but the ball went out of bounds.

> At Indianapolis (10/2) and at Washington (10/9), he was inactive with a concussion.

> Against Indianapolis (10/23), returned from injury to start and tie for the team lead with 10 tackles. He also notched a tackle for loss and a fumble recovery. In the fourth quarter, he helped clinch the victory with a takeaway, when he was credited with his first career fumble recovery on a forced fumble by Terrance Mitchell in Titans territory. Following the fumble recovery, the Titans offense was able to run out the final 3 minutes and 22 seconds of the clock. His 10 tackles were his most in a game since a career-high 12 at the L.A. Rams on Nov. 7, 2021.

> At Houston (10/30), recorded one tackle before exiting the contest due to injury.

> At Kansas City (11/6), against Denver (11/13) and at Green Bay (11/17), he was inactive with a shoulder injury.

> Against Cincinnati (11/27), returned to the field after missing three games with an injury and led the team with eight tackles.

> At Philadelphia (12/4), tied for third on the team with six tackles.

> Against Jacksonville (12/11), Tied for the team lead with three quarterback pressures and added four tackles and one pass defensed.

At Los Angeles Chargers (12/18), he was inactive with a knee injury.

Hooker's Career Regular Season Statistics:

Year	GP	GS	Tackle	Sack	QBP	TFL	Int	PD	FF	FR
2019	16	0	13	0.0	0	0	0	0	0	0
2020	16	3	44	0.0	0	1	4	8	0	0
2021	12	12	62	0.0	0	1	1	4	1	0
2022	8	8	41	0.0	4	1	1	3	1	1
Totals	52	23	160	0.0	4	3	6	15	2	1

Hooker's Career Postseason Statistics:

Year	GP	GS	Tackle	Sack	QBP	TFL	Int	PD	FF	FR
2019	3	0	3	0.0	0	0	0	0	0	0
2020	1	0	0	0.0	0	0	0	0	0	0
2021	1	1	7	0.0	0	0	1	2	0	0
Totals	5	1	10	0.0	0	0	1	2	0	0

Hooker's Regular Season Single-Game Highs:

Tackles - 12 at L.A. Rams (11/7/21) Interceptions - 1 (Six times, last vs. N.Y. Giants, 9/11/22) Passes Defensed - 2 (Twice, last at Baltimore, 11/22/20)

Hooker's Playoff Single-Game Highs:

Tackles - 7 vs. Cincinnati (1/22/22) Interceptions - 1 vs. Cincinnati (1/22/22) Passes Defensed - 2 vs. Cincinnati (1/22/22)

MORE TITANS SAFETIES

47 - DB ANDREW ADAMS 5-11, 202, 7th Year, Connecticut

> Andrew Adams was signed by the Titans off the Pittsburgh Steelers practice squad on Sept. 21, 2022.

> Prior to joining the Titans, Adams appeared in 87 games with 35 starts) during his time with the New York Giants (2016-17) and Tampa Bay Buccaneers (2018-21). His career totals during that time included seven interceptions, two forced fumbles, 190 tackles and 12 special teams stops.



Page 85

> In 2021, Adams played in 14 games with three starts for Tampa Bay, registering 24 tackles and one interception.

> In 2018, Adams set career highs with four interceptions and nine passes defensed with the Buccaneers.

He originally entered the NFL in 2016 as an undrafted free agent with the Giants

> A native of Fayetteville, Ga., he played four seasons at Connecticut, appearing in 45 games with 33 starts. His college statistics included 263 tackles, nine interceptions and 24 passes defensed.

2022 Game Notes:

> At Indianapolis (10/2), registered his first start in a Titans uniform and his 36th career start. He totaled five tackles and a guarterback pressure.

> Against Indianapolis (10/23), started at safety, tied for the team lead with a career-high 10 tackles and notched his first career interception return for a touchdown. In the second guarter, he recorded a 76-yard interception for a touchdown on a pass from Matt Ryan to Parris Campbell. It was his eighth career interception. Adams registered the Titans' longest interception return since linebacker Zach Brown's 79-yard touchdown against Jacksonville on Dec. 30, 2012.

- > At Kansas City (11/6), totaled seven tackles.
- Against Denver (11/13), tied for third on the team with seven tackles.

> Against Jacksonville (12/11), finished second on the team and tied his career high with 10 tackles. He added a pass defensed.

20 - DB LONNIE JOHNSON JR.

(54th overall) of the 2019 NFL Draft.

Placed on injured reserve on Nov. 17, 2022. Activated from injured reserve on Dec. 17, 2022.

> Joshua Kalu re-signed with the Titans as a free

> He spent the entire 2021 season on injured reserve with the New York Giants after sustaining an

> Kalu previously played three seasons with the

Titans (2018-20) after signing as an undrafted college

2022 Game Notes:

28 - DB JOSHUA KALU 6-0, 203, 4th Year, Nebraska

agent on July 23, 2022.

injury during preseason.

6-2, 213, 4th Year, Kentucky

> The Titans claimed Lonnie Johnson Jr. off waivers from the Kansas City Chiefs on Aug. 16, 2022.

Prior to joining the Titans, Johnson appeared in 44 games with 19 starts for the Houston Texans from 2019 to 2021. He recorded 159 tackles, three interceptions, 13 passes defensed and 13 special teams stops before being traded from the Texans to the Chiefs on May 2, 2022. > In 2021, he played in 14 games for the Texans



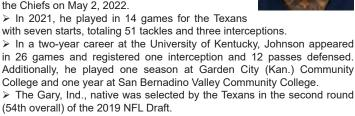
STATISTICS



free agent in 2018. Over those three seasons, he played in 28 games and totaled 26 tackles, one passed defensed, 15 special teams stops and one blocked field goal.

> In Week 10 of 2019 against Kansas City, Kalu secured a victory by coming off the edge and blocking Harrison Butker's potential game-tying 52-yard field goal as time expired.

> In 2018, he made his NFL debut and appeared in five games during his



rookie season.

> The Houston, Texas, native played in 48 games with 37 starts at cornerback and safety over four seasons at the University of Nebraska. He totaled 215 tackles, two sacks, 27 passes defensed, seven interceptions for 78 yards and a score, three forced fumbles and one fumble recovery. At the conclusion of his career, his 27 passes defensed tied for seventh in Cornhusker history, and his 215 career tackles ranked fifth all-time among Nebraska defensive backs and among the top 30 overall tacklers in Cornhusker history.

2022 Game Notes:

> At Washington (10/9), recorded his first career start at safety and recorded two tackles.

> At Kansas City (11/6), started and ranked third on the defense with a career-high nine tackles.

> Against Denver (11/13), tied for the team lead with a career-high three passes defensed.

> At Green Bay (11/17), tied for second on the team with six tackles and added a pass defensed, a quarterback pressure and a forced fumble. He was credited with his second career forced fumble in the first quarter, but the ball was recovered by the Packers.

At Los Angeles Chargers (12/18), totaled two total tackles, one tackle for loss and an interception. He dropped wide receiver DeAndre Carter for a 10-yard tackle for loss on a rushing play in the second quarter. Later in the second quarter, he registered his first career interception, picking off Justin Herbert's pass in the end zone to help prevent a Chargers score to end the half.

33 - S A.J. MOORE JR. 5-11, 200, 5th Year, Mississippi

> A.J. Moore Jr. was signed by the Titans as an unrestricted free agent on March 21, 2022.

> Prior to arriving in Tennessee, Moore spent his first four NFL seasons (2018-21) with the Houston Texans, amassing 35 tackles, a sack, two stops for loss, two forced fumbles, a fumble recovery and 34 special teams tackles.



> In 2021, he played in 12 games and posted two

tackles with a forced fumble on defense to go along with seven special teams tackles. He missed the first three games of the season before being activated from injured reserve designated to return on Oct. 2.

> The Bassfield, Miss., native was originally signed by the New England Patriots as a rookie free agent in 2018. The Texans claimed him off waivers from the Patriots on Sept. 1, 2018.


Moore played four seasons (2014-17) at Mississippi and appeared in 37 career games over four seasons for the Rebels, recording 132 total tackles, two sacks, five passes defensed, three fumble recoveries and two forced fumbles.

2022 Game Notes:

> Placed on injured reserve on Sept. 13, 2022.

29 - DB JOSH THOMPSON 6-0, 194, Rookie, Texas

squad on Oct. 17, 2022.



> Thompson originally signed with the Jaguars as a rookie free agent on May 2, 2022. He spent the first six weeks of his rookie season on the team's practice squad.

> A native of Nacogdoches, Texas, Thompson

played in 43 games with 22 starts at the University of Texas, where he totaled 109 tackles, two interceptions, eight passes defensed and one fumble recovery.

▶ In 2021, he played in and started nine games for the Longhorns and recorded 34 tackles, one tackle for loss, one fumble recovery, one interception (returned for a touchdown), one quarterback hurry and two passes defensed

2022 Game Notes:

> Against Indianapolis (10/23), made his NFL debut and led the team with two total special teams tackles.

- Placed on injured reserve on Nov. 12.
- Activated from injured reserve on Dec. 10, 2022.



TITANS SPECIALISTS

DIINTEDS

FUN	TERS								
No.	Name	Ht	Wt	Exp	College				
4	Stonehouse, Ryan	5-10	193	R	Colorado State				
KICKERS									
No.	Name	Ht	Wt	Exp	College				
14	Bullock, Randy	5-9	210	11	Texas A&M				
LON	IG SNAPPERS								
No.	Name	Ht	Wt	Exp	College				
46	Cox, Morgan	6-4	233	12	Tennessee				
	-								

#46 • LS MORGAN COX

6-4, 233, 13th Year, Tennessee Click for complete bio

Long snapper Morgan Cox is in his 13th NFL season and his second campaign with the Titans in 2022. He was signed by the Titans as an unrestricted free agent on March 19, 2021.



In 2021, Cox handled all of the team's long snapping duties in all 17 regular season games and one postseason game. He helped kicker Randy

Bullock finish ninth in franchise history with 120 points in a single season, including three game-winning field goals (Sept. 19 at Seattle, Oct. 31 at Indianapolis and Dec. 23 against San Francisco). He also snapped for punter Brett Kern, who had the league's third-best ratio of punts inside the 20 to touchbacks (18:1).

In his first 11 seasons, Cox appeared in 165 regular season games for the Baltimore Ravens, serving as the team's primary long snapper after entering the NFL as an undrafted free agent in 2010. He was selected to four Pro Bowls and was a part of five playoff teams in Baltimore, totaling 10 postseason games played.

In 2020, he earned his fourth career Pro Bowl selection. He helped kicker Justin Tucker record his fifth consecutive season with at least 130 points, tying the NFL record of consecutive seasons with 130-plus points. Tucker connected on 26 of 29 field goals (89.7 percent) and was 52 of 53 on extra points (98.1 percent). Cox also snapped on all 51 of Sam Koch's 51 punts, as Koch was the NFL's only punter to place at least 20 punts (22) inside in the 20-yard line and have no more than one touchback.

A native of Collierville, Tenn., Cox played 38 games in three seasons (2007-09) as the primary long snapper at the University of Tennessee.

Cox's Career Regular Season Statistics:

CUX 3	Career I	<u>eguiai</u> o	eason c	nausuus.
Year	Team	GP	GS	SpT Tackles
2010	Bal	15	0	1
2011	Bal	16	0	0
2012	Bal	16	0	2
2013	Bal	16	0	2
2014	Bal	7	0	0
2015	Bal	16	0	0
2016	Bal	16	0	2
2017	Bal	16	0	1
2018	Bal	16	0	1
2019	Bal	16	0	0
2020	Bal	15	0	2
2021	Ten	17	0	1
2022	Ten	14	0	0
NFL T	otals	196	0	12

ROSTERS

TennesseeTitans.com/Media

TEAM NOTES

Cox's	Cox's Career Postseason Statistics:										
Year	Team	GP	GS	SpT Tackles							
2011	Bal	2	0	0							
2012	Bal	4	0	0							
2018	Bal	1	0	0							
2019	Bal	1	0	0							
2020	Bal	2	0	0							
2021	Ten	1	0	0							
Playof	ff Totals	11	0	0							

#14 • K RANDY BULLOCK

5-9, 210, 11th Year, Texas A&M Click for complete bio

Kicker **Randy Bullock** is in his 11th NFL season and his second campaign with the Titans in 2022. He was added to the practice squad on Sept. 11, 2021 and promoted to the 53-man roster four days later.

Bullock appeared in 16 games during the 2021 regular season. He made 26 field goals on 31 attempts (83.9 percent) and added 42 extra points

on 45 attempts (93.3 percent). His 120 points ranked ninth in franchise history and were the most by a Titans player since **Ryan Succop** scored 136 points in 2017. He totaled a career-high three game-winning field goals: Sept. 19 at Seattle, Oct. 31 at Indianapolis and Dec. 23 against San Francisco. Bullock's 42 extra points tied for seventh in franchise annals. Additionally, he made one field goal and one extra point in the team's divisional playoff contest.

Prior to joining the Titans, Bullock appeared in 107 games over nine seasons with the Houston Texans (2012-15), New York Jets (2015), New York Giants (2016), Pittsburgh Steelers (2016 and Cincinnati Bengals (2016-20). He also had a stint with the Detroit Lions during the 2021 offseason.

Through his first nine seasons, he connected on 168 of 202 field goal attempts (83.2 percent) and 215 of 225 extra points (95.6 percent).

In 2020, he played in 12 games for the Bengals and made 21 of 26 field goal attempts and 24 of 25 extra point attempts.

In 2017, he registered a career-best rate of 90 percent on field goals (18 of 20) and also was 31 of 33 on extra point chances.

In four seasons at Texas A&M (2008-11), he set school records for total points (365), field goals (63) and extra points (176). As a senior in 2011, he was named first-team All-American and won the Lou Groza Award for college football's best placekicker.

2022 Game Notes:

> Against N.Y. Giants (9/11), made field goals in the second quarter of 46 yards and 23 yards and missed in the fourth quarter from 47 yards. He made each of his extra point attempts.

> At Buffalo (9/19), made his only extra point attempt.

> Against Las Vegas (9/25), made a 48-yard field goal as time expired in the first half and also made all three of his extra point attempts.

At Indianapolis (10/2), made his only field goal attempt, a 44-yarder in the second quarter, and made all three of his extra point attempts.

At Washington (10/9), made all three of his extra point attempts.

➢ Against Indianapolis (10/23), made all four field goal attempts and his only extra point attempt. He made field goals from 27, 28, 38 and 48 yards. The four field goals tied his high since joining the Titans in 2021 (four at Seattle on Sept. 19, 2021). It was his sixth career game with four or more field goals. On his second field goal of the game, he reached 200 career field goals, becoming the 10th active NFL kicker to reach the mark. He was named AFC Special Teams Player of the Week.

> At Houston (10/30), made one of his two field goal attempts, connecting from 29 yards in the fourth quarter. He also made both of his extra point attempts.

> At Kansas City (11/6), made his only field goal attempt—a 44-yarder in the third quarter—as well as both of his extra point attempts.

> Against Denver (11/13), made a 35-yard field goal in the fourth quarter and connected on both of his extra point attempts.

> At Green Bay (11/17) and against Cincinnati (11/27), he was inactive with a calf injury.

> At Philadelphia (12/4), returned to action after missing two games with an injury. He made a 36-yard field goal in the second quarter and was successful on his only extra point attempt in the first quarter.



Against Jacksonville (12/11), made his two extra point attempts.
 At Los Angeles Chargers (12/18), missed his only field goal (51 yards) and made both extra points.

Bullock's Career Regular Season Statistics:

Year	Team	GP	FGM	FGA	Pct	Lg	XPM	XPA	Pts
2013	Hou	16	26	35	74.3	51	26	26	104
2014	Hou	16	30	35	85.7	55	40	40	130
2015	Hou/NYJ	11	19	23	82.6	49	22	25	79
2016	NYG/Pit/C	in 5	8	9	88.9	44	9	10	33
2017	Cin	15	18	20	90.0	51	31	33	85
2018	Cin	16	19	23	82.6	51	39	41	96
2019	Cin	16	27	31	87.1	57	24	25	105
2020	Cin	12	21	26	80.8	55	24	25	87
2021	Ten	16	26	31	83.9	51	42	45	120
2022	Ten	12	12	15	80.0	48	24	24	60
NFL T	otals	135	206	248	83.1	57	281	294	899

XPM

Bullock's Career Postseason Statistics:

 Year
 Team
 GP
 FGM
 FGA
 Pct
 Lg

 2021
 Ten
 1
 1
 1
 100.0
 34

Bullock's Regular Season Single-Game Highs: Field Goals Made - 6 vs. Baltimore (12/21/14)

Field Goal Attempts - 6 vs. Baltimore (12/21/14) Longest Field Goal - 57 at Miami (12/22/19) PATs Made - 6 vs. Tennessee (11/30/14) PATs Attempted - 6 vs. Tennessee (11/30/14) Points - 19 vs. Baltimore (12/21/14)

Bullock's Playoff Single-Game Highs:

Field Goals Made - 1 vs. Cincinnati (1/22/22) Field Goal Attempts - 1 vs. Cincinnati (1/22/22) Longest Field Goal - 34 vs. Cincinnati (1/22/22) PATs Made - 1 vs. Cincinnati (1/22/22) PATs Attempted - 1 vs. Cincinnati (1/22/22) Points - 4 vs. Cincinnati (1/22/22)

FRANCHISE SINGLE-SEASON SCORING

During his first season with the Titans, kicker **Randy Bullock** made 26 field goals on 31 attempts and added 42 extra points on 45 attempts. Bullock's total of 120 points ranked ninth in franchise history and was the highest number by a Titans player since **Ryan Succop's** franchise-record-tying 136 points in 2017.

Most points in a season, franchise history:

Play	/er	Season	TD	XPM	FGM	2PT	Points
1.	Ryan Succop	2017	0	31	35	0	136
	Al Del Greco	1998	0	28	36	0	136
3.	Rob Bironas	2007	0	28	35	0	133
4.	Al Del Greco	1996	0	35	32	0	131
5.	Rob Bironas	2008	0	40	29	0	127
6.	Al Del Greco	1993	0	39	29	0	126
7.	Gary Anderson	2003	0	42	27	0	123
8.	Rob Bironas	2011	0	34	29	0	121
9.	Randy Bullock	2021	0	42	26	0	120
10.	Rob Bironas	2009	0	37	27	0	118
	Al Del Greco	2000	0	37	27	0	118

#4 • P RYAN STONEHOUSE

5-10, 193, Rookie, Colorado State

Click for complete bio

Punter **Ryan Stonehouse** was signed by the Titans as a rookie free agent on May 13, 2022.

Stonehouse appeared in 53 games over five seasons at Colorado State (2017-21) and set an NCAA career record with a 47.8-yard gross punting average. His career totals included 244 punts for 11,656 yards with 91 punts inside the 20. He totaled



106 punts of 50-plus yards and became the first player in Colorado State history to log 11,000 punting yards in a career.

During his final college season in 2021, Stonehouse appeared in 12 games and averaged 50.9 yards per attempt on 58 punts, including a careerlong 81-yard punt. He placed 27 punts inside the 20-yard line and totaled 32 punts of 50-plus yards en route to being named a second-team All-Mountain West selection and a Ray Guy Award semifinalist.

He is a native of La Verne, Calif.

2022 Game Notes:

> Against New York Giants (9/11), made his NFL debut and punted six times for a 57.0-yard gross average and a 46.7-yard net average. He placed three of his punts inside the 20. In franchise history, his 57.0-yard gross punting average ranked fifth for a single game (minimum four punts). In the fourth quarter, he posted a 66-yard punt, which was the longest punt for the Titans since Brett Kern booted a 66-yarder at Denver on Sept. 14, 2020. Stonehouse also registered a 54-yard punt on his first career attempt in the first quarter and launched a 62-yard punt in the third quarter to help pin the Giants on their 10-yard line.

> At Buffalo (9/19), totaled six punts for a 55.5-yard average and a 45.3yard net average with two punts placed inside the 20. He registered a 64yard punt in the fourth quarter. For the second consecutive week to begin his career, he delivered one of the organization's top-10 single-game gross punting averages (minimum four punts). His 55.5-yard gross average at Buffalo was the franchise's eighth-best number in a single contest.

➤ Against Las Vegas (9/25), punted three times for a 60.3-yard average and a 49.3-yard net average. He did not meet the minimum of four attempts required to qualify for single-game records. His 70-yard punt in the fourth quarter was the Titans' first punt of 70-plus yards since Brett Kern's 70-yarder at Cleveland on Sept. 8, 2019. In his first three NFL games, he became the first punter in NFL history to record three consecutive games with a punting average of at least 55.0 yards in each game and at least two punts in each game. Twelve previous players had reached the mark in two consecutive contests.

At Indianapolis (10/2), punted four times for a 52.8-yard average and a 47.8-yard net average, including a long punt of 57 yards.

> At Washington (10/9), punted eight times for a 52.0-yard gross average and a 48.4-yard net average with four punts placed inside the 20. His 48.4yard net average ranked 11th in franchise history for a single game and ranked third in team annals for a player who attempted at least eight punts in a game. He booted a 66-yard punt to Washington's 15-yard line during the second quarter.

> Against Indianapolis (10/23), punted three times for a 54.7-yard average and a 39.0-yard net average. He logged his sixth consecutive game to begin his career with a punting average of at least 52.0 yards.

> At Houston (10/30), averaged 48.8 yards (40.8 net) on five punts with four punts placed inside the 20.

> At Kansas City (11/6), punted eight times for a 48.8-yard gross average (41.4 net) with two punts placed inside the 20. In the second quarter, he booted a 57-yard punt to the Chiefs' three-yard line. In the fourth quarter, he helped flip the field in the fourth quarter with a 63-yard punt.

> Against Denver (11/13), punted eight times for a 54.0-yard gross average and a 47.3-yard net average with three punts placed inside the 20. He pinned the Broncos inside their own 10-yard line three times in the first quarter: first on the four-yard line with a 64-yard punt, then on the sixyard line with a 38-yard punt, and finally on the eight-yard line with a 42yard punt. In the second quarter, he booted a 74-yard punt, his longest punt through nine NFL games. It was the Titans' longest punt since Brett Kern's 74-yarder against Cincinnati on Nov. 12, 2017. He was named AFC Offensive Player of the Week, becoming the franchise's first rookie punter to earn the honor.

> At Green Bay (11/17), averaged 50.7 yards (36.7 net average) on three punts with one punt placed inside the 20.

➤ Against Cincinnati (11/27), averaged 53.8 gross yards (43.8 net) on five punts with two punts placed inside the 20. In the third quarter, he booted a 71-yard punt for a touchback, which was his third punt of the season that went at least 70 yards. He recorded his ninth performance of the season with an average of at least 50.0 yards per punt, which surpassed Brett Kern's eight such games in 2012 for the franchise's most total games in a single season with a 50.0-yard gross punting average.

> At Philadelphia (12/4), punted seven times for a 57.3-yard gross average and a 42.3-yard net average with one punt placed inside the 20. His 57.3-yard gross average established a career high through 12 games and qualified as the fifth-best single-game punting average in franchise history. It also ranked second in NFL history by a player with at least seven punts in a game behind only Houston's Shane Lechler at Arizona on Nov. 10, 2013 (58.9-yard average on seven punts). In the fourth quarter, he pinned the Eagles on their four-yard line with a 61-yard punt.

Against Jacksonville (12/11), averaged 50.0 yards (43.3 net) on three punts and added a tackle on special teams. He registered his 11th game of 2022 in which he averaged 50.0 yards per punt, surpassing Shane Lechler (10 games in 2009), Thomas Morstead (2012), Corey Bojorquez (2020) and A.J. Cole III (2021) for the most games with a 50.0-yard average in a season in NFL history.



ROSTERS



At Los Angeles Chargers (12/18), averaged 56.0 gross yards and 45.6 net yards on seven punts with four punts placed inside the 20. He registered his sixth consecutive game with a gross punting average of at least 50.0 yards, matching his own NFL record set earlier this season from Week 1-7. In the third quarter, he helped pin the Chargers inside the 20 with a 66-yard punt. In the fourth quarter, he booted a 68-yard punt, notching his eighth punt of at least 65 yards in 2022.

Stonehouse's 2022/Career Regular Season Statistics:

Year	Team	GP	No	Blk	Yds	Avg	Lg	TB	In20	Net
2022	Ten	14	76	0	4,075	53.6	74	8	28	44.5

Stonehouse's Regular Season Single-Game Highs:

Punts - 8 (Three times, last vs. Denver 11/13/22) Gross Avg. - 57.3 at Philadelphia (12/4/22) Net Avg. - 48.4 at Washington (10/9/22) Long Punt - 74 vs. Denver (11/13/22) In20 - 4 (Three times, last at L.A. Chargers, 12/18/22)

Stonehouse's College Statistics:

Year	Team	GP	No	Blk	Yds	Avg	Lg	TB	In20	
2017	Colo St	13	46	0	2,111	45.9	65	7	24	
2018	Colo St	12	65	1	3,140	48.3	70	8	18	
2019	Colo St	12	49	0	2,274	46.4	64	5	13	
2020	Colo St	4	26	0	1,178	45.3	58	1	8	
2021	Colo St	12	58	0	2,953	50.9	81	11	28	
Totals		53	244	1	11,656	47.8	81	32	91	

NFL PUNTING LEADERS

Despite being a rookie, Titans punter Ryan Stonehouse leads the NFL in punting average in 2022 and ranks among the leaders in net punting average.

NFL gross punting average leaders in 2022:

Play	<i>y</i> er	Team	Gross Punt Avg.
1.	Ryan Stonehouse	Tennessee Titans	53.62
2.	Tommy Townsend	Kansas City Chiefs	51.76
3.	Logan Cooke	Jacksonville Jaguars	50.57
4.	Riley Dixon	Los Angeles Rams	49.55
5.	AJ Cole	Las Vegas Raiders	49.46
6.	Corey Bojorquez	Cleveland Browns	49.27
7.	Michael Dickson	Seattle Seahawks	49.21
8.	Jake Camarda	Tampa Bay Buccanee	rs 48.98
9.	Johnny Hekker	Carolina Panthers	48.90
10.	Cameron Johnston	Houston Texans	48.82

NFL net punting average leaders in 2022:

Play	<i>y</i> er	Team	Net Punt Avg.
1.	Tommy Townsend	Kansas City Chiefs	46.53
2.	Michael Dickson	Seattle Seahawks	45.00
3.	Ryan Stonehouse	Tennessee Titans	44.50
4.	Johnny Hekker	Carolina Panthers	44.25
5.	Logan Cooke	Jacksonville Jaguars	44.09
6.	AJ Cole	Las Vegas Raiders	43.86
7.	Cameron Johnston	Houston Texans	43.12
8.	Tress Way	Washington Commande	rs 43.06
9.	Bryan Anger	Dallas Cowboys	42.81
10.	Ryan Wright	Minnesota Vikings	42.79

TITANS PRACTICE SQUAD CAPSULES

TITANS **PRACTICE SQUAD**

No.	Name	Pos	Ht	Wt	Exp	College
45	Brown, Kyron	CB	6-1	195	2	Akron
10	Fitzpatrick, Dez	WR	6-2	208	2	Louisville
5	Hogan, Kevin	QB	6-3	218	4	Stanford
12	Kinsey, Mason	WR	5-10	202	1	Berry College
52	McCloud, Zach	LB	6-2	235	R	Miami (Fla.)
67	Newman, Xavier	C/G	6-2	297	R	Baylor
59	Okuayinonu, Sam	DE	6-1	269	R	Maryland
72	Peevy, Jayden	DE	6-5	308	R	Texas A&M
88	Roberson Jr., Reggie	WR	5-11	193	R	Southern Methodist
76	Rupcich, Andrew	Т	6-6	318	R	Culver-Stockton
11	Shudak, Caleb	K	5-7	177	R	lowa
54	Smith, Andre	LB	6-0	240	5	North Carolina
33	Ward, Jonathan	RB	6-0	202	3	Central Michigan

NFL International Allocation:

49 Odukoya, Thomas TE 6-6 253 R Eastern Michigan

45 - DB KYRON BROWN

6-1, 195, 3rd year, Akron

> The Titans signed Kyron Brown to the team's practice squad during Week 7 of the 2022 season.

Brown originally entered the NFL as an undrafted college free agent with the New York Jets in 2019, appearing in three games with one start and registering five tackes.

> In 2021, he appeared in one game with the Dallas Cowboys.

> The Boynton Beach, Fla., native played his collegiate career at Akron, where he appeared in 51 games with 26 starts and recorded 121 tackles, six interceptions, one forced fumble and 25 passes defensed.

10 - WR DEZ FITZPATRICK

6-2, 208, 2nd Year, Louisville

> The Titans selected Dez Fitzpatrick in the fourth round (109th overall) of the 2021 NFL Draft.

> In 2021, Fitzpatrick spent the first nine games of his rookie season on the practice squad before being signed to the 53-man roster on Nov. 13, 2021. He appeared in four games as a rookie and caught five passes for 49 yards and one touchdown.

> A native of Farmington Hills, Mich., he played four seasons at Louisville (2017-20) and recorded 154 receptions for 2,589 yards with 21 touchdowns during his career. His 154 receptions ranked ninth in Louisville annals, and his 2,589 receiving yards ranked sixth in Cardinals history.

> He tied for fifth in program history with 21 career touchdown catches and tied for 10th in team annals with eight 100-yard receiving games.

> In 2020, he appeared in 11 games with nine starts and finished the season with 43 catches for 833 yards and three touchdowns.

5 - QB KEVIN HOGAN

6-3, 218, 4th Year, Stanford

> The Titans signed Kevin Hogan to the team's practice squad during Week 15 of the 2022 season.

In 2021, the Titans signed Kevin Hogan to the practice squad during Week 10, and he spent seven weeks with the club. He was activated for their Week 12 game in New England but did not see action.

> He also spent time from 2016 to 2017 on the Cleveland Browns' roster, playing in eight games and completing 60 of 101 passes for 621 passing yards and four touchdowns.

> Hogan was drafted in the fifth round (152nd overall) of the 2016 NFL Draft by the Kansas City Chiefs.

Page 89

GAME PREVIEW **TEAM NOTES**

ROSTERS

TennesseeTitans.com/Media

Page 90

> A native of McLean, Va., he appeared in 51 games over four seasons (2012-15) at Stanford and set multiple school records, including most career offensive yards (10,664), most career wins by a quarterback (36), and most career rushing yards by a quarterback (1,279). He completed 727 of 1,103 passes for 9,385 yards and 75 touchdowns and rushed 315 times for 1,279 vards and 15 touchdowns. He was a team captain in 2014 and 2015.

12 - WR MASON KINSEY

5-10, 198, 1st Year, Berry College

> Mason Kinsey rejoined the Titans during the 2021 offseason after previously signing with the team as a rookie free agent following the 2020 NFL Draft.

> In 2021, he spent the entire season on the Titans practice squad. He saw action in one contest (Oct. 24 against Kansas City).

> He also spent time in 2020 on the New England Patriots' practice squad.

> A native of Demorest, Ga., he appeared in 43 games with 35 starts over four seasons at Berry College (2016-19). Totaled 203 receptions for 3,343 yards and 50 touchdowns, all of which rank first in program history. His career receiving yardage and touchdowns set Southern Athletic Association records.

> As a senior (2019), he started all 11 games and caught 65 passes for 1,221 yards and 16 touchdowns. Returned 13 kicks for 375 yards and one touchdown and returned 17 punts for 181 yards. Earned All-SAA first team recognition.

52 - LB ZACH McCLOUD

6-2, 235, Rookie, Miami (Fla.)

> The Titans signed Zach McCloud to the team's practice squad on Dec. 13, 2022.

> McCloud originally entered the NFL as a rookie free agent with the Minnesota Vikings following the 2022 NFL Draft. He was waived at the end of training camp and then spent time on the Denver practice squad.

> Over six seasons at the University of Miami, McCloud appeared in 59 games and totaled 100 tackles, 11 sacks, 22.5 tackles for loss, three forced fumbles, one fumble recovery and four passes defensed.

In 2021, he tallied 28 total tackles, 7.5 tackles for loss and a career-high 5.5 sacks in 11 games.

He is a native of Lake Worth, Fla.

67 - C/G XAVIER NEWMAN

6-2, 297, Rookie, Baylor

Xavier Newman was signed by the Titans as a rookie free agent on May 13, 2022.

▶ In five seasons at Baylor (2017-21), Newman appeared in 47 games with 37 starts. His starts included 28 games at left guard, eight games at right guard and one contest at center.

> As a graduate in 2021, he started all 14 games at left guard and helped pave the way for Baylor to average 219.3 rushing yards per game, ranking 10th nationally. He earned All-Big 12 honorable mention.

Newman is a native of Desoto, Texas.

49 - TE THOMAS ODUKOYA

6-6, 253, Rookie, Eastern Michigan

Thomas Odukoya joined the Titans on May 13, 2022 as part of the NFL's International Player Pathway program, which allows participating teams a practice squad roster exemption.

> A native of Almere, Netherlands, Odukoya played four seasons at Eastern Michigan University (2018-21), where he saw action in 40 games with 30 starts. His career totals included 21 catches for 194 yards and four touchdowns.

> As a graduate in 2021, he started all 13 games and tallied career-best marks in receptions (13) and receiving yards (130) and tied his career-high mark with two touchdowns.

He earned a scholarship to Eastern Michigan after competing at Garden City (Kan.) and West Hills-Coalinga (Calif.) junior colleges.

59 - DE SAM OKUAYINONU

6-1, 269, Rookie, Maryland

> Sam Okuayinonu (last name pronounced "oh-KWAHN-new") was signed by the Titans as a rookie free agent on May 13, 2022. After spending the first four games of his rookie campaign on the practice squad, he was signed to the 53-man roster on Oct. 4, 2022.

▶ In three seasons at Maryland (2019-21), he appeared in 28 games with 17 starts over totaled 103 tackles, 14.5 tackles for loss and 7.5 sacks.

> As a redshirt senior in 2021, he started all 12 games at Maryland and posted 55 tackles, 8.5 tackles for loss, and a team-leading six sacks. He earned third-team All-Big Ten recognition.

> Okuayinonu transferred to Maryland from Mesabi Range Community College (Minn.), where he played one season (2018) and tallied 62 tackles, 21.5 tackles for loss, 17.5 sacks, one forced fumble and one fumble recovery.

> He transferred to Mesabi Range in 2017 from Coahoma Community College (Miss.), where he did not appear in a game.

> Born in Monrovia, Liberia, he moved to the United States at age 12 and attended Lowell (Mass.) High School.

2022 Game Notes:

> At Washington (10/9), made his NFL debut and was credited with a half sack. He combined with Jeffery Simmons on an eight-yard sack in the fourth guarter.

72 - DE JAYDEN PEEVY

6-5, 308, Rookie, Texas A&M

> Jayden Peevy was signed by the Titans as a rookie free agent on May 13. 2022.

▶ In five seasons at Texas A&M (2017-21), he appeared in 58 games with 24 starts and totaled 137 career tackles, 19 tackles for loss, 7.5 sacks, one interception, eight passes defensed, one forced fumble, one fumble recovery and four blocked kicks.

> As a redshirt senior in 2021, he started all 11 games and posted a career-high 43 tackles and six tackles for loss. He added two sacks, one interception, a career-best four passes defensed and one forced fumble.

He is a native of Bellaire, Texas.

88 - WR REGGIE ROBERSON JR.

5-11, 193, Rookie, Southern Methodist

> Re-signed to the Titans practice squad on Nov. 29, 2022 after spending training camp with the team. He originally signed with the Titans as a rookie free agent on May 13, 2022.

He also spent time on the Chicago Bears practice squad from Sept. 28 to Oct. 27, 2022.

> Appeared in 34 games with 31 starts over four seasons at Southern Methodist (2018-21), where he tallied 168 catches for 2,704 yards (16.1yard avg.) and 23 touchdowns for the Mustangs. He added nine kick returns for 301 yards with one score and three punt returns for 21 yards.

> As a redshirt senior in 2021, he started all 12 games and amassed 51 catches for 625 yards and six touchdowns.

76 - T ANDREW RUPCICH

6-6, 318, Rookie, Culver-Stockton

> Andrew Rupcich (last name pronounced "RUPP-sitch") was signed by the Titans as a rookie free agent on May 13, 2022.

> During his college career, Rupcich appeared in 48 games, registering 48 consecutive starts at left tackle. He became the first three-time All-American at the same position in the NAIA.

As a fifth-year senior in 2021, he started all 11 games at left tackle and earned first-team All-American honors from the Associated Press, NAIA, and the American Football Coaches Association.

> He is a native of Wonder Lake, III.

STATISTICS

GAME PREVIEW

TEAM NOTES

PLAYER NOTES

MEDIA

11 - K CALEB SHUDAK

5-7, 177, Rookie, Iowa

> Caleb Shudak (last name pronounced SHOE-dak) was signed by the Titans as a rookie free agent on May 13, 2022.

> He spent the first 10 games of the 2022 campaign on the physically unable to perform list before being added to the 53-man roster on Nov. 26, 2022.

> In four seasons at Iowa (2018-21), he appeared in 36 games and converted 24 of 29 field goals for a program-record 82.8 percent (min. 25 attempts). He also made all 37 extra point tries and added 199 kickoffs for a 60.9-yard average with 106 touchbacks.

➢ As a graduate in 2021, he saw action in 14 games and converted 24 of 28 field goals (85.7 percent), including a long of 51. His field goal percentage ranked fourth-best for a single season in school history. He made all 36 extra point attempts. His 108 points which ranked as the fifth-best single-season scoring total in program history. He earned first-team All-Big Ten recognition by the league's media, second team All-Big Ten by league coaches, and third team All-America by Associated Press.

> He is a native of Council Bluffs, Iowa.

2022 Game Notes:

> Against Cincinnati (11/27), made his NFL debut and connected on three of his four field goal attempts as well as his only extra point attempt. He made a 33-yard field goal on the first attempt of his career and added a 24-yard field goal in the third quarter and a 38-yarder in the fourth quarter. He became the first Titans rookie or first-year player to make three field goals in a game since Rob Bironas (four) against the San Francisco 49ers on Nov. 27, 2005.

54 - LB ANDRE SMITH

6-0, 240, 5th Year, North Carolina

 \succ Andre Smith was signed by the Titans to the team's practice squad during Week 11 of the 2022 season.

➢ Prior to joining the Titans, Smith played in 46 games and totaled seven tackles, one tackle for loss, one forced fumble and one fumble recovery over four NFL seasons with Carolina (2018-19) and Buffalo (2020-21).

 \succ He was selected by the Panthers in the seventh round (234th overall) of the 2018 NFL Draft.

➢ The Jacksonville, Fla., native played three college seasons at North Carolina (2015-17), where he appeared in 29 games totaling 187 tackles, two sacks, two interceptions and two forced fumbles.

33 - RB JONATHAN WARD

6-0, 202, 3rd Year, Central Michigan

> Jonathan Ward was signed to the Titans practice squad during Week 15 of the 2022 NFL season.

➢ Prior to joining the Titans, Ward was with the Arizona Cardinals (2020-22), signing with them as an undrafted free agent following the 2020 NFL Draft. He appeared in 32 games with Arizona and tallied nine rushes for 33 yards, along with four receptions for 45 yards.

> A native of Kankakee, Ill., he appeared in 42 games in four seasons at Central Michigan (2016-19), where he totaled 473 rushing attempts for 2,539 yards and 28 touchdowns. He also recorded 98 receptions for 909 receiving yards and four touchdowns. Ward also completed three of six passing attempts for 69 yards and one touchdown.

> As a senior (2019), he started all 12 games and ran 183 times for 1,108 rushing yards and 15 touchdowns. Ward caught 34 passes for 329 yards and one touchdown. He finished the season 13th in the nation in rushing touchdowns and 34th in rushing yards and all-purpose average.

TITANS CONTACT INFORMATION

Titans Practice Facility/Training Camp Site: Ascension Saint Thomas Sports Park 460 Great Circle Road Nashville, TN 37228

Nissan Stadium: One Titans Way Nashville, TN 37213

Media Resources: www.TennesseeTitans.com/media

Phone:

(615) 565-4000 (main) (615) 565-4100 (media relations) (615) 565-4200 (ticket office)

Titans Football Communications:

Robbie Bohren | V.P. of Football Communications rbohren@titans.nfl.com

- Jim Wyatt | Senior Writer/Editor
- jwyatt@titans.nfl.com Dwight Spradlin | Director of Media Relations dspradlin@titans.nfl.com
- Jared Puffer | Media Relations Manager jpuffer@titans.nfl.com
- Kim Smith | Media Relations Coordinator ksmith@titans.nfl.com
- Micah Banks | Media Relations Seasonal Assistant mbanks@titans.nfl.com

TV RATINGS

2022 Titans television ratings in the Nashville market:

			Rating/	HH	
Date/Opp	Day/Time	Network	Share	(000)	Rank
9/11 vs. NYG	Sun. 3:25 p.m.	FOX	23.4/49	262	1
9/19 at Buf	Mon. 6:15 p.m.	ESPN/WZTV	18.5/41	207	1
9/25 vs. LV	Sun. noon	FOX	22.2/55	249	1
10/2 at Ind	Sun. noon	FOX	18.1/45	203	1
10/9 at Was	Sun. noon	CBS	20.4/53	229	1
10/23 vs. Ind	Sun. noon	CBS	21.4/54	240	1
10/30 at Hou	Sun. 3:05 p.m.	CBS	21.3/49	249	1
11/6 at KC	Sun. 7:20 p.m.	NBC	23.1/50	270	2
11/13 vs. Den	Sun. noon	CBS	22.4/54	262	1
11/17 at GB	Thu. 7:15 p.m.	Prime Video *	19.8/41	232	1
11/27 vs. Cin	Sun. noon	CBS	23.6/55	276	1
12/4 at Phi	Sun. noon	FOX	18.2/44	212	1
12/11 vs. Jax	Sun. noon	CBS	21.7/53	254	1
12/18 at LAC	Sun. 3:25 p.m.	CBS	TBA	TBA	
12/24 vs. Hou	Sun. noon	CBS			
12/29 vs. Dal	Thu. 7:15 p.m.	Prime Video			
1/7-8 at Jax	TBA	TBA			
2022 Regular S	eason Average		21.1/50	242	

* Prime Video numbers are for local over-the-air broadcasts only (WTVF-5)

Previous yearly Titans television ratings in the Nashville market (regular season only):

Season R	tg/Shr/(000)	Season	Rtg/Shr/(000)	Season	Rtg/Shr
2021 2	7.1/50/239	2013	25.0/41/259	2005	21.8/42
2020 2	5.8/47/239	2012	23.5/39/239	2004	26.5/48
2019 2	4.1/44/238	2011	27.7/46/285	2003	33.4/57
2018 2	2.7/39/232	2010	30.2/50/313	2002	26.8/49
2017 1	9.9/35/204	2009	30.9/50/315	2001	24.5/42
2016 2	2.0/38/221	2008	32.4/55/327	2000	29.1/50
2015 2	1.3/37/211	2007	28.6/49/276	1999	19.8/35
2014 2	0.7/36/209	2006	23.0/42/217		

TITANS TV PROGRAMMING



Titans All Access

Airs locally throughout the season on Nashville's FOX 17 on Friday nights at 10:35 p.m.

It also airs Saturdays in Nashville on MyTV 30 at 11 a.m. Titans All Access also has affiliates in Chattanooga, Knoxville, Memphis, Jackson, Huntsville, Ala., and Paducah, Ky.



The Mike Vrabel Show

Airs throughout the season on Tuesday nights at 6:30 p.m. CT on WKRN Channel 2.



Titans Gameday

Chris Harris, Dave McGinnis and Mike Keith get you the last word before kickoff on Titans Gameday, Sundays at 10:30am on WSMV4.



TITANS PODCASTS

The OTP: Official Titans Podcast

Hosted by Mike Keith and Amie Wells, The OTP features contributions from TennesseeTitans.com senior writer/editor Jim Wyatt, Titans Radio analyst Dave McGinnis and various Titans players and guests each week.



Titans Amie and Coach Mac Podcast

Amie Wells and Dave McGinnis talk all things football, with a perspective and roster of special guests only Coach Mac can bring following 30+ years of coaching in the NFL. New episodes every Friday.



Titans Talk with Cason

"Hey Kids... Titans Talk with Cason" originally began in 2019 as "Sports Talk with Cason," when then 11-year old die-hard Titans fan, Cason Romero, began his own podcast, with the help of his mom, Carrie. In 2021, Cason's podcast became a member of the Official Titans Podcast Network. New episodes every Wednesday.

TITANS ON YOUTUBE



Mic'd Up | Tennessee Titans





Mic'd Up

nnessee Titans 🥥

5.3K views + 1 month ago



Robert Woods at Training Camp | Mic'd Up nessee Titans 🥥 3.5K views + 13 days ago

Camp | Mic'd Up nessee Titans 🥥 3.4K views + 2 w

Mic'd Up 7.4K view



TITANS RADIO



Titans Radio brings football to fans across the Mid-South in one of the NFL's largest radio networks, including Nashville flagship 104.5 The Zone. Play-by-play announcer Mike Keith connection with pro football across the Mid-South dates back to 1996, a year before the Oilers arrived in Tennessee, and he became the "Voice of the Titans" in 1999. Former Titans assistant coach and NFL head coach Dave McGinnis began serving as Titans Radio's color analyst in 2017, while Titans Radio gameday host Rhett Bryan's involvement with the broadcast dates back to 1997. Amie Wells has been reporting on the sidelines since 2018.

TITANS RADIO WEEKLY PROGRAMMING

Monday:

"The Mike Vrabel Show" | 6-7 p.m. | Titans Radio/104.5 The Zone

Tuesday:

"Mac Talk" with Dave McGinnis & Rhett Bryan | 6-7 p.m. | 104.5 The Zone

Wednesday:

"Titans Tonight" with Keith Bulluck | 6-7 p.m. | Titans Radio/104.5 The Zone

Sunday (Noon Kickoff):

"Countdown to Kickoff" | 10-11 a.m. | 104.5 The Zone "Titans Countdown" | 11 a.m.-12 p.m. | Titans Radio/104.5 The Zone

"Titans Talkback" | 3-5 p.m. | 104.5 The Zone

TITANS RADIO AFFILIATES

FΜ

AM

AM

FM

AM

FΜ

AM

FM

AM

FΜ

AM

AM

FM

FΜ

FΜ

AM

AM

FM

FΜ

FΜ

AM

FΜ

AM

93.5

1060

1340

94.5

1480

107.3

103.9

730

770

92.5

1050

1290

105.3

106.5

101.9 1270

860

96.5

97.7

92.9 1420

99.5

1560

Flagship				Tennessee	
Nashville	WGFX	FΜ	104.5	Waverly	WQMV
_					
Tennessee				Winchester	WCDT
Camden	WRJB	FΜ	95.9		
	WFWL	AM	1220	<u>Alabama</u>	
Chattanooga	WGOW	FΜ	102.3	Birmingham	WJOX
		AM	1150	Bridgeport	WJTW
Clarksville	WKFN	AM	540	Florence	WQLT
		FΜ	104.1	Huntsville	WUMP
Cleveland	WCLE	FM	104.1		
Columbia	WMCP	AM	1280	Huntsville	WVNN
Cookeville	WKXD	FM	106.9		
Dickson	WDKN	AM	1260	Scottsboro	WWIC
Fayetteville	WYTM	FM	105.5		
Franklin	WAKM	AM	950	Kentucky	
Greeneville	WIKQ	FM	103.1	Benton	WCBL
Jackson	WZDQ	FM	102.3	Bowling Gree	n WPTQ
Knoxville	WOKI	FM	98.7	Cadiz	WKDZ
Lebanon	WANT	FM	98.9	Columbia	WAIN
Lebanon	WCOR	AM	1490		
Lewisburg			1400		
	WJJM	FM	94.3	Henderson	WSON
Manchester	WJJM WMSR	FM FM		Henderson	WSON
0			94.3	Henderson Madisonville	WSON WWKY
0		FM	94.3 107.9		
Manchester	WMSR	FM AM	94.3 107.9 1320	Madisonville	WWKY
Manchester Memphis	WMSR	FM AM FM	94.3 107.9 1320 98.9	Madisonville	WWKY
Manchester Memphis Morristown	WMSR WKIM WCRK	FM AM FM FM	94.3 107.9 1320 98.9 105.7	Madisonville Owensboro	WWKY WVJS
Manchester Memphis Morristown Nashville	WMSR WKIM WCRK WGFX	FM AM FM FM FM	94.3 107.9 1320 98.9 105.7 104.5	Madisonville Owensboro	WWKY WVJS
Manchester Memphis Morristown Nashville	WMSR WKIM WCRK WGFX	FM AM FM FM FM FM	94.3 107.9 1320 98.9 105.7 104.5 100.9	Madisonville Owensboro	WWKY WVJS
Manchester Memphis Morristown Nashville Shelbyville	WMSR WKIM WCRK WGFX WZNG	FM AM FM FM FM FM AM	94.3 107.9 1320 98.9 105.7 104.5 100.9 1400	Madisonville Owensboro	WWKY WVJS

PLAYER NOTES

ROSTERS

GAME PREVIEW

TEAM NOTES

NISSAN STADIUM GAMEDAY MEDIA INFORMATION

MEDIA RELATIONS CONTACTS

Titans Media Relations (Press Box Seats 1-7): (615) 565-4450

Robbie Bohren, Vice President, Football Communications Dwight Spradlin, Director of Media Relations

Jared Puffer, Media Relations Manager (Field Contact)

Kim Smith, Media Relations Coordinator

Micah Banks, Media Relations Seasonal Assistant (Media Will Call)

Visiting Team Media Relations (Press Box Seats 29-32): (615) 565-4452

DIRECTIONS TO NISSAN STADIUM

FROM AIRPORT TO NISSAN STADIUM (APPROXIMATELY 15 MINUTES): Take I-40 West toward Nashville/Memphis to I-24 West (before downtown). Exit at James Robertson Parkway (Exit 48). Turn left at first light (Interstate Drive). Turn right on Woodland Street. Nissan Stadium will be on the left. Follow signs to parking lot ("M" lot on northwest corner/river side of stadium).

NISSAN STADIUM MEDIA WILL CALL/MEDIA ENTRANCE

The media will call window and media entrance are located in the northwest corner of Nissan Stadium near Gate 6. The media will call window opens three hours prior to kickoff.

FIELD MEDIA VESTS

All members of the media with field access during the game must wear a media vest. Still and video photographers will be issued tan vests, while team-affiliated video photographers (coaches' shows, etc.) will be issued gray vests. Additionally, media with in-game field access will be issued an armband. All vests and armbands must be obtained prior to each game at the check-in table. All vests must be returned at the conclusion of the game to Titans personnel or a designated vest receptacle.

NISSAN STADIUM PRESS BOX INTERNET ACCESS

Wireless internet access is available free of charge in the Nissan Stadium press box. The login information will be available upon arrival in the press box. A limited number of ethernet lines also are available. Accessing the wireless network works the same in the Nissan Stadium press box as it does in most areas with free connectivity. Titans staff may be able to assist in a limited manner, but you should first contact your company's I.T. department with any questions.

FROM NISSAN STADIUM PRESS BOX TO INTERVIEW ROOMS

Take the press box elevator (Level 3) to field level (Level 1). The Titans interview room is immediately on the right. Turn left and continue straight along the concourse to reach the visiting team's interview room (white line).

POSTGAME POLICIES

Reporters with press box credentials will not be allowed on the field during pre-game activities or during the game itself. Press box credentials do NOT provide access to the field at the two-minute warning in the fourth quarter. Media will be allowed to gather in the Titans interview room to watch the end of the game or remain in the press box to make the short walk down to the field level at the conclusion of the game. Interviews with Titans players are not permitted on the field following the game. The press conference will begin approximately 10 minutes following the conclusion of the game and will be held in the interview room across from the Titans locker room. Key players also will be brought to the interview room. Simultaneously, the locker room will open to credentialed media members with a working function. The press conference audio will be played live over the press box speakers.

POSTGAME QUOTES

Quotes from each team's head coach and key players will be transcribed and distributed throughout the Nissan Stadium press box following the game. The quotes also will be available at www.TennesseeTitans.com/media.

POOL REPORTS

Pool reporters are assigned by the Pro Football Writers of America. Requests for pool reports with game officials must be made in advance through the home team's media relations. Interviews will be conducted virtually. Pool reports will be recorded, transcribed and then distributed in the press box.

EXITING NISSAN STADIUM

FROM NISSAN STADIUM PRESS BOX TO STADIUM EXIT: Cross the press box catwalk to the third floor lobby. Take the stairs or elevator one floor down to Level 2. Exit through the doors and walk right to get to the "M" lot.

FROM NISSAN STADIUM TO AIRPORT (APPROXIMATELY 15 MINUTES): Take I-24 East toward Chattanooga to I-40 East toward Knoxville. The airport is at Exit 216A.

NISSAN STADIUM PARKING AND MEDIA ENTRANCE

The media will call window and media entrance are located in the northwest corner of Nissan Stadium near Gate 6. The media will call window opens three hours prior to kickoff.

MEDIA	
STATISTICS	SOUTH ** STREET
ROSTERS	Media Entrance

GAME PREVIEW

EAM NOTES

Denver Broncos

4 10 0

					202	22 N	FL D	IVISIC	ONAL STANDINGS								
AFC East	w	L	т	Pct	Home	Road	Conf	Div	NFC East	W	L	т	Pct	Home	Road	Conf	Div
x-Buffalo Bills	11	3	0	.786	6-1-0	5-2-0	8-2-0	3-2-0	x-Philadelphia Eagles	13	1	0	.929	6-1-0	7-0-0	8-1-0	3-1-0
Miami Dolphins	8	6	0	.571	5-1-0	3-5-0	6-4-0	2-2-0	x-Dallas Cowboys	10	4	0	.714	7-1-0	3-3-0	7-3-0	3-1-0
New England Patriots	7	7	0	.500	3-3-0	4-4-0	5-4-0	2-2-0	New York Giants	8	5	1	.607	4-3-1	4-2-0	4-5-1	1-3-1
New York Jets	7	7	0	.500	3-4-0	4-3-0	5-5-0	2-3-0	Washington Commanders	7	6	1	.536	3-4-0	4-2-1	4-5-1	1-3-1
AFC North	w	L	т	Pct	Home	Road	Conf	Div	NFC North	w	L	т	Pct	Home	Road	Conf	Div
Cincinnati Bengals	10	4	0	.714	5-1-0	5-3-0	6-3-0	2-3-0	y-Minnesota Vikings	11	3	0	.786	7-1-0	4-2-0	6-3-0	3-1-0
Baltimore Ravens	9	5	0	.643	4-2-0	5-3-0	6-4-0	3-1-0	Detroit Lions	7	7	0	.500	4-4-0	3-3-0	5-4-0	3-1-0
Cleveland Browns	6	8	0	.429	4-3-0	2-5-0	4-7-0	3-2-0	Green Bay Packers	5	8	0	.385	3-3-0	2-5-0	4-5-0	2-2-0
Pittsburgh Steelers	6	8	0	.429	2-4-0	4-4-0	2-7-0	1-3-0	Chicago Bears	3	11	0	.214	2-5-0	1-6-0	1-9-0	0-4-0
AFC South	w	L	т	Pct	Home	Road	Conf	Div	NFC South	w	L	т	Pct	Home	Road	Conf	Div
Tennessee Titans	7	7	0	.500	3-3-0	4-4-0	5-5-0	3-1-0	Tampa Bay Buccaneers	6	8	0	.429	4-4-0	2-4-0	6-3-0	3-1-0
Jacksonville Jaguars	6	8	0	.429	4-3-0	2-5-0	5-4-0	2-2-0	Carolina Panthers	5	9	0	.357	4-4-0	1-5-0	4-5-0	3-1-0
Indianapolis Colts	4	9	1	.321	2-4-0	2-5-1	4-5-1	1-3-1	New Orleans Saints	5	9	0	.357	4-4-0	1-5-0	4-6-0	2-3-0
Houston Texans	1	12	1	.107	0-6-1	1-6-0	1-7-1	1-1-1	Atlanta Falcons	5	9	0	.357	4-3-0	1-6-0	4-6-0	1-4-0
AFC West	w	L	т	Pct	Home	Road	Conf	Div	NFC West	w	L	т	Pct	Home	Road	Conf	Div
y-Kansas City Chiefs	11	3	0	.786	5-1-0	6-2-0	7-3-0	4-0-0	y-San Francisco 49ers	10	4	0	.714	6-1-0	4-3-0	8-2-0	5-0-0
Los Angeles Chargers	8	6	0	.571	4-3-0	4-3-0	6-4-0	2-3-0	Seattle Seahawks	7	7	0	.500	3-4-0	4-3-0	5-6-0	3-2-0
Las Vegas Raiders	6	8	0	.429	4-2-0	2-6-0	5-5-0	3-2-0	Los Angeles Rams	4	9	0	.308	3-5-0	1-4-0	3-7-0	1-4-0
			-														

.286 3-4-0 1-6-0 2-8-0 0-4-0

x - Clinched Playoffs; y - Clinched Division; z - Clinched Home Field

10 0 .286

4

	TITAN	IS OF	FENȘI	VE A <u>N</u>	D DEF	ENSIV	/E RAN	KING	5 BY <u>T</u> I	HE WE			THE <u>S</u>	EASO	N _
2022 S	eason	NF	L OFFEN	SE	AF	C OFFEN	ISE	2022 S	eason	NF	L DEFEN	SE	AF	C DEFEN	ISE
Week	Opp.	Tot	Rush	Pass	Tot	Rush	Pass	Week	Opp.	Tot	Rush	Pass	Tot	Rush	Pass
1	NYG	14	18	9	7	7	7	1	NYG	23	30	4	13	15	1
2	at Buf	27	24T	25	14	11	14	2	at Buf	25T	31	17T	13T	16	7T
3	LV	25	20	23	14	9	13	3	LV	26	29	24	13	15	13
4	at Ind	29	20	26	15	9	15	4	at Ind	26	19	28T	13	13	14
5	at Was	30	20	29	16	9	16	5	at Was	26	8	30T	13	6	14T
6	Bye	31	21	28	16	10	16	6	Bye	28	5T	32	14	4T	16
7	Ind	31	20	29	16	9	16	7	Ind	26	4	31	14	3	16
8	at Hou	32	9	31	16	4	16	8	at Hou	14	2	24	6	1	11
9	at KC	32	8	31	16	4	16	9	at KC	21	2	30	11	1	15
10	Den	32	9	31	16	4	16	10	Den	23	2	31	12	1	16
11	at GB	29	16	21	15	5	16	11	at GB	18	1	30	8	1	15
12	Cin	29	12	29	15	5	16	12	Cin	21	3	30	11	2	15
13	at Phi	29t	15	30	15	6	16	13	at Phi	22	3	31	11	2	16
14	Jax	29	16	29	15	6	16	14	Jax	24T	3	31	13T	2	16
15	at LAC	29	15	29	15	6	16	15	at LAC	25	2	32	14	1	16
16	Hou							16	Hou						
17	Dal							17	Dal						
18	at Jax							18	at Jax						
	egular sea								egular se			-			
Titans i		17	5	24	9	4	13		in 2021	12	2	25	5	2	12
	in 2020	2T	2	23	2T	2	10		in 2020	28	19	29	14	9	16
	in 2019	12	3	21	5	2	9		in 2019	21	12	24	11	7	13
	in 2018	25	7	29	11	3	14		in 2018	8	18	6	5	8	4
	in 2017	23	15	23	9	8	11		in 2017	13	4	25	5	1	12
	in 2016	11	3	25	5	2	11		in 2016	20	2	30	11	1	16
	in 2015	30	25	25T	16	10	14		in 2015	12	18	7	8	12	3
	in 2014	29	26	22	14	14	11		in 2014	27	31	15	16	15	9
	in 2013	22	14	21	11	7	11		in 2013	14	20	11	8	8	6
	in 2012	26	21	22	12	10	11		in 2012	27	24	26	15	11	14
	in 2011	17	31	12	8	16	5		in 2011	18T	24	14	11	11	10
	in 2010	27	17	25	15	10	13		in 2010	26	20	29	13	10	14
	in 2009	12	2	23	6	2	10		in 2009	28	11T	31	14	5T	16
	in 2008	21	7	27	10	3	12		in 2008	7	6	9	3	3	4
	in 2007	21	5	27	10	3	14		in 2007	5	5	10	4	3	9
	in 2006	27	5	30	12	3	15		in 2006	32	30	27	16	15	15
	in 2005	17	23	9	10	12	5		in 2005	19	22	17	10	11	7
	in 2004	11	14	10	6	10	5		in 2004	27	18	26	13	11	12
	in 2003	8	26	5	4	14	3		in 2003	12	1	30	9	1	15
	in 2002	17	11	20	9	7	11		in 2002	10	2	25	5	2	13
	in 2001	8	12	8T	5	8	4		in 2001	25	5	31	15	3	16
	in 2000	14	7	16	8	6	8		in 2000	1	3	1	1	2	1
Titans i	in 1999	13	13	13T	6	9	5T	Titans	in 1999	17	10	25	12	6	15

Arizona Cardinals

GAME PREVIEW

1-7-0 3-3-0 3-6-0 1-4-0

ROSTERS

2021

12-5

362

134

194

34

342.5 396.4

2,404

551

4.4

11-5

381

142

203

36

2,690

521

5.2

5.822 6.343

141.4 168.1

2020 2019 2018

9-7

317

104

177

36

5.805

362.8

2,223

138.9

445

5.0

9-7

289

106

156

27

4.998

312.4

2,023

126.4 114.6

454

4.5

2017

9-7

290

97

157

36

5.024

314.0

1,833

443

4.1

2016

9-7

322

115

175

32

5.728

358.0

2,187

136.7

476

4.6

2015 | 2014

2-14

258

75

159

24

4.859 5.390

303.7

1,447

90.4

356

4.1

3-13

298

66

195

37

4.988

311.8

1,485

92.8

371

4.0

TENNESSEE TITANS OFFENSIVE AND DEFENSIVE STATS, 1999-2021 (REGULAR SEASON) 1999-2021 TITANS - OFFENSE

2011 | 2010

6-10

252

73

155

24

4.834

302.1

1,727

107.9

406

4.3

9-7

281

71

185

25

5.361

335.1

1,438

89.9

376

3.8

2009

8-8

288

115

154

19

5.623

351.4

2,592

162.0

499

5.2

2008

13-3

268

108

143

17

5.018

313.6

2,199

137.4

508

4.3

2007 | 2006

261

105

133

23

4.810

300.6

2,214

138.4

469

4.7

10-6 8-8

306

118

171

17

4.987

311.7

2,109

131.8

543

3.9

2005

4-12

279

72

191

16

5.122 5.487

320.1

1,525

95.3

397

3.8

2004

5-11

308

85

200

23

342.9

1,871

116.9 101.4

420

4.5

2003 | 2002

11-5

312

112

182

18

5.272

329.5 334.5

1,952

122.0 112.1

511

3.8

12-4

310

84

211

15

5.501

343.8

1,623

486

3.3

2001

7-9

288

87

179

22

5.352

1,794

468

3.8

2000

13-3

299

107

167

25

5.350

334.4

2,085

130.3

546

3.8

2013 2012

6-10

260

70

166

24

5.010

313.1

1,687

378

4.5

7-9

311

103

172

36

336.9

1,894

118.4 105.4

462

4.1

OFFENSE

GAMES (Won-Lost)

YDS GAINED (tot)

Avg per Game

Avg per Game

Yards per Rush

RUSHING (net)

Rushes

FIRST DOWNS

Rushina

Passing

Penalty

	4.4	0.2	5.0	4.5		4.0	4.0	4.1		4.5	3.0	4.3	J.2	4.5	3.9	4.7	3.0	4.0	3.3	3.0	3.0	0.0	3.9
PASSING (net)	3,418	3,653	3,582	2,975	3,191	3,541	3,503	3,412	3,496	3,323	3,923	3,107	3,031	2,819	2,878	2,596	3,597	3,616	3,878	3,320	3,558	3,265	3,485
Avg per Game	201.1	228.3	223.9	185.9	199.4	221.3	218.9	213.3	218.5	207.7	245.2	194.2	189.4	176.2	179.9	162.3	224.8	226.0	242.4	207.5	222.4	204.1	217.8
Passes Att.	535	485	448	437	496	504	551	513	533	540	584	474	476	453	464	447	594	589	502	500	515	462	527
Completed	359	316	297	293	306	307	342	299	328	318	353	273	271	265	288	226	358	356	315	306	307	286	304
Pct Completed	67.1	65.2	66.3	67.0	61.7	60.9	62.1	58.3	61.5	58.9	60.4	57.6	56.9	58.5	62.1	50.6	60.3	60.4	62.7	61.2	59.6	61.9	57.7
Yards Gained	3745	3826	3956	3,255	3,394	3,720	3,893	3,738	3,710	3,577	4,113	3,278	3,104	2,902	3,077	2,748	3,797	3,933	4,031	3,441	3,867	3,430	3,622
Sacked	47	25	56	47	35	28	54	50	37	39	24	27	15	12	30	29	31	44	25	21	43	28	25
Yards Lost	327	173	374	280	203	179	390	326	214	254	190	171	73	83	199	152	200	317	153	121	309	165	137
Had intercepted	14	7	8	12	17	11	17	16	16	16		15	15	9	17	19	14	19	9	15	17	16	13
											14												
Yards Opp Ret	252	81	204	219	262	203	263	214	132	260	167	120	121	88	116	250	293	306	264	179	163	236	227
Opp TDs on Int	0	0	0	1	2	3	3	1	1	4	3	1	0	0	0	2	4	2	3	2	2	3	2
PUNTS	58	50	78	75	75	77	88	89	79	83	86	77	69	87	73	88	78	79	71	66	85	76	90
Avg Yards	44.3	45.1	47.1	46.4	49.7	44.2	47.4	46.3	42.9	46.4	43.6	42.9	43.4	42.8	41.9	42.7	43.2	42.9	43.9	41.3	42.0	40.8	42.5
	30	23	22	27	36	30	38	30	31	31	47	27	33	34	42	37	45	40	37	28	36	53	40
Avg Return	9.8	9.0	7.7	8.8	8.5	7.9	8.1	6.9	7.7	15.3	10.4	12.2	6.7	9.7	8.7	12.6	9.3	4.3	11.6	7.8	7.8	12.7	9.0
Returned for TD	0	0	0	0	0	0	0	0	0	3	1	1	0	0	0	3	1	0	1	0	0	1	1
KICKOFF RETURNS	40	38	30	23	28	33	33	48	44	63	32	64	69	52	52	79	70	79	68	50	71	47	56
Avg Return	19.5	20.2	21.3	32.0	22.1	19.1	20.6	23.4	24.9	23.6	26.0	24.3	20.5	25.4	21.1	23.2	24.2	19.7	19.1	19.6	19.9	26.1	18.6
•																							
Returned for TD	0	1	0	1	0	0	0	0	0	1	1	1	0	0	0	0	0	0	0	0	1	0	0
PENALTIES	103	86	99	82	85	110	93	111	101	106	104	128	98	108	101	94	125	110	110	112	119	107	114
Yards Penalized	973	783	932	727	785	1,012	779	961	900	847	960	1,040	821	855	773	803	1,002	923	887	891	1,025	870	1,069
FUMBLES BY	25	15	21	18	10	17	25	23	27	21	17	22	27	18	32	29	27	33	24	20	18	24	17
Fumbles Lost	11	5	9	6	8	7	16	10	9	12	8	14	16	8	17	7	12	12	12	10	11	14	9
Opp Fumbles	21	21	16	14	23	12	16	7	24	15	20	25	20	28	26	19	20	22	21	22	21	39	39
Opp Fum Lost	6	8	9	6	9	6	8	4	12	5	12	8	7	11	12	11	11	12	13	11	11	13	24
POSS. TIME (avg)	32:40	28:28	28:31	29:28	29:51	30:32	29:25	27:31	30:00	27:18	27:52	25:54	28:27	29:09	31:38	27:17	31:13	31:40	32:52	32:47	31:29	33:48	31:30
TOUCHDOWNS	49	62	54	34	33	46	37	28	41	36	34	40	39	41	28	36	33	41	48	42	39	38	46
Rushing	23	26	21	15	18	16	10	6	16	10	8	13	19	24	17	15	8	12	11	16	12	14	19
Passing	22	33	29	16	14	29	25	20	22	17	22	24	16	13	9	13	20	27	30	22	23	18	23
Returns	4	3	4	3	1	1	2	2	3	9	4	3	4	4	2	8	5	2	7	4	4	6	4
EXTRA-PT KICKS	43/47	51/53	50/52	28/31	31/33	39/41	29/31	27/27	41/41	35/35	34/34	38/38	37/37	40/40	28/28	32/32	30/32	39/39	43/44	36/36	34/35	37/38	43/43
2-PT CONVERSIONS		4/7	1/2	0/1	0/0	0/5	3/5	0/1	0/0	1/1	0/0	1/2	1/2	1/1	0/0	3/3	0/1	1/2	3/4	2/6	3/4	0/0	1/3
FIELD GOALS/FGA	26/32	20/28	8/18	26/30	35/42	22/24	14/16	19/22	25/29	25/31	29/32	24/26	27/32	29/33	35/39	22/28	23/29	19/27	32/37	25/31	20/28	27/33	21/25
POINTS SCORED	419	491	402	310	334	381	299	254	362	330	325	356	354	375	301	324	299	344	435	367	336	346	392
TURNOVER DIFF.	-3	+11				-		1.0	-						•		•	-1	142	+4	-4	0	+19
	-3	+11	+6	-1	-4	0	-14	-10	0	-4	+1	-4	-4	+14	0	+2	-6	-1	+13	74	-4	U	+19
	-5	+11	+6	-1	-4	0	-14	-10	0	-4	+1	-4	-4	+14	0	+2	-6	-1	+13	74	-4	U	+19
	-5	+11	+6	-1	-4	0	-14	1	-			I		+14	0	+2	-6	-1	+13	74	-4	U	+19
				Ι	-4		-14	1	-	-4 021 TIT	ANS - <u>D</u>	EFENS	E			I				I			
DEFENSE	-3 2021	+11 2020	+6 2019	-1 2018	-4 2017	0 2016	-14 2015	1	-			I		+14	2007	+2	-6 2005	-1 2004	2003	2002	-4 2001	2000	1999
				Ι					1999–2	021 TIT	ANS - <u>D</u>	EFENS	E			I				I			
DEFENSE POINTS ALLOWED	2021 354	2020 439	2019 331	2018 303	2017 356	2016 378	2015 423	2014 438	1999–2 2013 381	021 TIT 2012 471	ANS - <u>D</u> 2011 317	EFENS 2010 339	E 2009 402	2008 234	2007 297	2006 400	2005 421	2004 439	2003 324	2002 324	2001 388	2000 191	<u>1999</u> 324
DEFENSE POINTS ALLOWED OPP FIRST DOWNS	2021 354 331	2020 439 391	2019 331 335	2018 303 298	2017 356 323	2016 378 324	2015 423 317	2014 438 357	1999–2 2013 381 329	021 TIT 2012 471 358	ANS - <u>D</u> 2011 317 324	EFENS 2010 339 356	E 2009 402 323	2008 234 276	2007 297 268	2006 400 329	2005 421 294	2004 439 318	2003 324 275	2002 324 297	2001 388 300	2000 191 215	1999 324 300
DEFENSE POINTS ALLOWED OPP FIRST DOWNS Rushing	2021 354 331 90	2020 439 391 113	2019 331 335 95	2018 303 298 98	2017 356 323 68	2016 378 324 70	2015 423 317 101	2014 438 357 119	1999–2 2013 381 329 108	021 TIT. 2012 471 358 122	ANS - <u>D</u> 2011 317 324 111	EFENS 2010 339 356 107	E 2009 402 323 89	2008 234 276 81	2007 297 268 80	2006 400 329 121	2005 421 294 89	2004 439 318 99	2003 324 275 79	2002 324 297 75	2001 388 300 79	2000 191 215 62	1999 324 300 81
DEFENSE POINTS ALLOWED OPP FIRST DOWNS	2021 354 331	2020 439 391	2019 331 335	2018 303 298	2017 356 323	2016 378 324	2015 423 317	2014 438 357	1999–2 2013 381 329	021 TIT 2012 471 358	ANS - <u>D</u> 2011 317 324	EFENS 2010 339 356	E 2009 402 323	2008 234 276	2007 297 268	2006 400 329	2005 421 294	2004 439 318	2003 324 275	2002 324 297	2001 388 300	2000 191 215	1999 324 300
DEFENSE POINTS ALLOWED OPP FIRST DOWNS Rushing	2021 354 331 90	2020 439 391 113	2019 331 335 95	2018 303 298 98	2017 356 323 68	2016 378 324 70	2015 423 317 101	2014 438 357 119	1999–2 2013 381 329 108	021 TIT. 2012 471 358 122	ANS - <u>D</u> 2011 317 324 111	EFENS 2010 339 356 107	E 2009 402 323 89	2008 234 276 81	2007 297 268 80	2006 400 329 121	2005 421 294 89	2004 439 318 99	2003 324 275 79	2002 324 297 75	2001 388 300 79	2000 191 215 62	1999 324 300 81
DEFENSE POINTS ALLOWED OPP FIRST DOWNS Rushing Passing Penalty	2021 354 331 90 204 37	2020 439 391 113 247 31	2019 331 335 95 213 27	2018 303 298 98 182 18	2017 356 323 68 231 24	2016 378 324 70 227 27	2015 423 317 101 192 24	2014 438 357 119 211 27	1999–2 2013 381 329 108 191 30	021 TIT 2012 471 358 122 210 26	ANS - D 2011 317 324 111 187 26	EFENS 2010 339 356 107 214 35	E 2009 402 323 89 210 24	2008 234 276 81 166 29	2007 297 268 80 165 23	2006 400 329 121 181 27	2005 421 294 89 180 25	2004 439 318 99 189 30	2003 324 275 79 167 29	2002 324 297 75 197 25	2001 388 300 79 192 29	2000 191 215 62 134 19	1999 324 300 81 193 26
DEFENSE POINTS ALLOWED OPP FIRST DOWNS Rushing Passing Penalty OPP YARDS GAINED	2021 354 331 90 204 37 205,607	2020 439 391 113 247 31 6,372	2019 331 335 95 213 27 5,752	2018 303 298 98 182 18 5,334	2017 356 323 68 231 24 5,248	2016 378 324 70 227 27 5,720	2015 423 317 101 192 24 5,475	2014 438 357 119 211 27 5,968	1999–2 2013 381 329 108 191 30 5,407	021 TIT 2012 471 358 122 210 26 5,999	ANS - <u>D</u> 2011 317 324 111 187 26 5,682	EFENS 2010 339 356 107 214 35 5,883	E 2009 402 323 89 210 24 5,850	2008 234 276 81 166 29 4,698	2007 297 268 80 165 23 4,665	2006 400 329 121 181 27 5,915	2005 421 294 89 180 25 5,110	2004 439 318 99 189 30 5,724	2003 324 275 79 167 29 4,901	2002 324 297 75 197 25 4,964	2001 388 300 79 192 29 5,515	2000 191 215 62 134 19 3,814	1999 324 300 81 193 26 5,245
DEFENSE POINTS ALLOWED OPP FIRST DOWNS Rushing Passing Penalty OPP YARDS GAINED Avg per Game	2021 354 331 90 204 37 5,607 329.8	2020 439 391 113 247 31 6,372 398.3	2019 331 335 95 213 27 5,752 359.5	2018 303 298 98 182 18 5,334 333.4	2017 356 323 68 231 24 5,248 328.0	2016 378 324 70 227 27 5,720 357.5	2015 423 317 101 192 24 5,475 342.2	2014 438 357 119 211 27 5,968 373.0	1999–2 2013 381 329 108 191 30 5,407 337.9	021 TIT 2012 471 358 122 210 26 5,999 374.9	ANS - <u>D</u> 2011 317 324 111 187 26 5,682 355.1	EFENS 2010 339 356 107 214 35 5,883 367.7	2009 402 323 89 210 24 5,850 365.6	2008 234 276 81 166 29 4,698 293.6	2007 297 268 80 165 23 4,665 291.6	2006 400 329 121 181 27 5,915 369.7	2005 421 294 89 180 25 5,110 319.4	2004 439 318 99 189 30 5,724 357.8	2003 324 275 79 167 29 4,901 306.3	2002 324 297 75 197 25 4,964 310.3	2001 388 300 79 192 29 5,515 344.7	2000 191 215 62 134 19 3,814 238.4	1999 324 300 81 193 26 5,245 327.8
DEFENSE POINTS ALLOWED OPP FIRST DOWNS Rushing Passing Penalty OPP YARDS GAINED	2021 354 331 90 204 37 205,607	2020 439 391 113 247 31 6,372	2019 331 335 95 213 27 5,752	2018 303 298 98 182 18 5,334	2017 356 323 68 231 24 5,248	2016 378 324 70 227 27 5,720	2015 423 317 101 192 24 5,475	2014 438 357 119 211 27 5,968	1999–2 2013 381 329 108 191 30 5,407	021 TIT 2012 471 358 122 210 26 5,999	ANS - <u>D</u> 2011 317 324 111 187 26 5,682	EFENS 2010 339 356 107 214 35 5,883	E 2009 402 323 89 210 24 5,850	2008 234 276 81 166 29 4,698	2007 297 268 80 165 23 4,665	2006 400 329 121 181 27 5,915	2005 421 294 89 180 25 5,110	2004 439 318 99 189 30 5,724	2003 324 275 79 167 29 4,901	2002 324 297 75 197 25 4,964	2001 388 300 79 192 29 5,515	2000 191 215 62 134 19 3,814	1999 324 300 81 193 26 5,245
DEFENSE POINTS ALLOWED OPP FIRST DOWNS Rushing Passing Penalty OPP YARDS GAINED Avg per Game	2021 354 331 90 204 37 5,607 329.8	2020 439 391 113 247 31 6,372 398.3	2019 331 335 95 213 27 5,752 359.5	2018 303 298 98 182 18 5,334 333.4	2017 356 323 68 231 24 5,248 328.0	2016 378 324 70 227 27 5,720 357.5	2015 423 317 101 192 24 5,475 342.2	2014 438 357 119 211 27 5,968 373.0	1999–2 2013 381 329 108 191 30 5,407 337.9	021 TIT 2012 471 358 122 210 26 5,999 374.9	ANS - <u>D</u> 2011 317 324 111 187 26 5,682 355.1	EFENS 2010 339 356 107 214 35 5,883 367.7	2009 402 323 89 210 24 5,850 365.6	2008 234 276 81 166 29 4,698 293.6	2007 297 268 80 165 23 4,665 291.6	2006 400 329 121 181 27 5,915 369.7	2005 421 294 89 180 25 5,110 319.4	2004 439 318 99 189 30 5,724 357.8	2003 324 275 79 167 29 4,901 306.3	2002 324 297 75 197 25 4,964 310.3	2001 388 300 79 192 29 5,515 344.7	2000 191 215 62 134 19 3,814 238.4	1999 324 300 81 193 26 5,245 327.8
DEFENSE POINTS ALLOWED OPP FIRST DOWNS Rushing Passing Penalty OPP YARDS GAINED Avg per Game OPP RUSHING(net) Avg per Game	2021 354 331 90 204 37 5,607 329.8 1,438 84.6	2020 439 391 113 247 31 6,372 398.3 1,933 120.8	2019 331 335 95 213 27 5,752 359.5 1,672 104.5	2018 303 298 98 182 18 5,334 333.4 1,863 116.4	2017 356 323 68 231 24 5,248 328.0 1,420 88.8	2016 378 324 70 227 27 5,720 357.5 1,413 88.3	2015 423 317 101 192 24 5,475 342.2 1,797 112.3	2014 438 357 119 211 27 5,968 373.0 2,195 137.2	1999–2 2013 381 329 108 191 30 5,407 337.9 1,795 112.2	021 TIT 2012 471 358 122 210 26 5,999 374.9 2,035 127.2	ANS - <u>D</u> 2011 317 324 111 187 26 5,682 355.1 2,053 128.3	EFENS 2010 339 356 107 214 35 5,883 367.7 1,851 115.7	E 2009 402 323 89 210 24 5,850 365.6 1,711 106.9	2008 234 276 81 166 29 4,698 293.6 1,502 93.9	2007 297 268 80 165 23 4,665 291.6 1,478 92.4	2006 400 329 121 181 27 5,915 369.7 2,313 144.6	2005 421 294 89 180 25 5,110 319.4 1,894 118.4	2004 439 318 99 189 30 5,724 357.8 1,917 119.8	2003 324 275 79 167 29 4,901 306.3 1,295 80.9	2002 324 297 75 197 25 4,964 310.3 1,424 89.0	2001 388 300 79 192 29 5,515 344.7 1,431 89.4	2000 191 215 62 134 19 3,814 238.4 1,390 86.9	1999 324 300 81 193 26 5,245 327.8 1,550 96.9
DEFENSE POINTS ALLOWED OPP FIRST DOWNS Rushing Passing Penalty OPP YARDS GAINED Avg per Game OPP RUSHING(net) Avg per Game Rushes	2021 354 331 90 204 37 5,607 329.8 1,438 84.6 368	2020 439 391 113 247 31 6,372 398.3 1,933 120.8 427	2019 331 335 95 213 27 5,752 359.5 1,672 104.5 415	2018 303 298 98 182 18 5,334 333.4 1,863 116.4 429	2017 356 323 68 231 24 5,248 328.0 1,420 88.8 398	2016 378 324 70 227 27 5,720 357.5 1,413 88.3 356	2015 423 317 101 192 24 5,475 342.2 1,797 112.3 462	2014 438 357 119 211 27 5,968 373.0 2,195 137.2 515	1999–2 2013 381 329 108 191 30 5,407 337.9 1,795 112.2 446	021 TIT 2012 471 358 122 210 26 5,999 374.9 2,035 127.2 483	ANS - <u>D</u> 2011 317 324 111 187 26 5,682 355.1 2,053 128.3 461	EFENS 2010 339 356 107 214 35 5,883 367.7 1,851 115.7 474	E 2009 402 323 89 210 24 5,850 365.6 1,711 106.9 402	2008 234 276 81 166 29 4,698 293.6 1,502 93.9 403	2007 297 268 80 165 23 4,665 291.6 1,478 92.4 369	2006 400 329 121 181 27 5,915 369.7 2,313 144.6 506	2005 421 294 89 180 25 5,110 319.4 1,894 118.4 449	2004 439 318 99 189 30 5,724 357.8 1,917 119.8 421	2003 324 275 79 167 29 4,901 306.3 1,295 80.9 342	2002 324 297 75 197 25 4,964 310.3 1,424 89.0 372	2001 388 300 79 192 29 5,515 344.7 1,431 89.4 405	2000 191 215 62 134 19 3,814 238.4 1,390 86.9 387	1999 324 300 81 193 26 5,245 327.8 1,550 96.9 383
DEFENSE POINTS ALLOWED OPP FIRST DOWNS Rushing Passing Penalty OPP YARDS GAINED Avg per Game OPP RUSHING(net) Avg per Game Rushes Yards per Rush	2021 354 331 90 204 37 29.8 1,438 84.6 368 3.9	2020 439 391 113 247 31 6,372 398.3 1,933 120.8 427 4.5	2019 331 335 95 213 27 5,752 359.5 1,672 104.5 415 4.0	2018 303 298 98 182 18 5,334 333.4 1,863 116.4 429 4.3	2017 356 323 68 231 24 5,248 328.0 1,420 88.8 398 3.6	2016 378 324 70 227 27 5,720 357.5 1,413 88.3 356 4.0	2015 423 317 101 192 24 5,475 342.2 1,797 112.3 462 3.9	2014 438 357 119 211 27 5,968 373.0 2,195 137.2 515 4.3	1999–2 2013 381 329 108 191 30 5,407 337.9 1,795 112.2 446 4.0	021 TIT. 2012 471 358 122 210 26 5,999 374.9 2,035 127.2 483 4.2	ANS - D 2011 317 324 111 187 26 5,682 355.1 2,053 128.3 461 4.5	EFENS 2010 339 356 107 214 35 5,883 367.7 1,851 115.7 474 3.9	E 2009 402 323 89 210 24 5,850 365.6 1,711 106.9 402 4.3	2008 234 276 81 166 29 4,698 293.6 1,502 93.9 403 3.7	2007 297 268 80 165 23 4,665 291.6 1,478 92.4 369 4.0	2006 400 329 121 181 27 5,915 369.7 2,313 144.6 506 4.6	2005 421 294 89 180 25 5,110 319.4 1,894 118.4 449 4.2	2004 439 318 99 189 30 5,724 357.8 1,917 119.8 421 4.6	2003 324 275 79 167 29 4,901 306.3 1,295 80.9 342 3.8	2002 324 297 75 197 25 4,964 310.3 1,424 89.0 372 3.8	2001 388 300 79 192 29 5,515 344.7 1,431 89.4 405 3.5	2000 191 215 62 134 19 3,814 238,4 1,390 86.9 387 3.6	1999 324 300 81 193 26 5,245 327.8 1,550 96.9 383 4.0
DEFENSE POINTS ALLOWED OPP FIRST DOWNS Rushing Passing Penalty OPP YARDS GAINED Avg per Game OPP RUSHING(net) Avg per Game Rushes Yards per Rush OPP PASSING(net)	2021 354 331 90 204 37 25,607 329.8 1,438 84.6 368 3.9 4,169	2020 439 391 113 247 31 6,372 398.3 120.8 427 4.5 4 ,439	2019 331 335 213 27 5,752 359.5 1,672 104.5 415 4.0 4,080	2018 303 298 98 182 18 5,334 333.4 1,863 116.4 429 4.3 3,471	2017 356 323 68 231 24 5,248 328.0 1,420 88.8 398 3.6 3,828	2016 378 324 70 227 27 5,720 357.5 1,413 88.3 356 4.0 4,307	2015 423 317 101 192 24 5,475 342.2 1,797 112.3 462 3.9 3,678	2014 438 357 119 211 27 5,968 373.0 2,195 137.2 515 4.3 3,773	1999–2 2013 381 329 108 191 30 5,407 337.9 1,795 112.2 446 4.0 3,612	021 TIT. 2012 471 358 122 210 26 5,999 374.9 2,035 127.2 483 4.2 3,964	ANS - D 2011 317 324 111 187 26 5,682 355.1 2,053 128.3 461 4.5 3,629	EFENS 2010 339 356 107 214 35 5,883 367.7 1,851 115.7 474 3.9 4,032	E 2009 402 323 89 210 24 5,850 365.6 1,711 106.9 402 4.3 4,139	2008 234 276 81 166 29 4,698 293.6 1,502 93.9 403 3.7 3,196	2007 297 268 80 165 23 4,665 291.6 1,478 92.4 369 4.0 3,187	2006 400 329 121 181 27 5,915 369.7 2,313 144.6 506 4.6 3,602	2005 421 294 89 180 25 5,110 319.4 1,894 118.4 449 4.2 3,216	2004 439 318 99 189 30 5,724 357.8 1,917 119.8 421 4.6 3,807	2003 324 275 79 167 29 4,901 306.3 1,295 80.9 342 3.8 3,606	2002 324 297 75 197 25 4,964 310.3 1,424 89.0 372 3.8 3,540	2001 388 300 79 192 29 5,515 344.7 1,431 89.4 405 3.5 4,084	2000 191 215 62 134 19 3,814 238.4 1,390 86.9 387 3.6 2,424	1999 324 300 81 193 26 5,245 327.8 1,550 96.9 383 4.0 3,695
DEFENSE POINTS ALLOWED OPP FIRST DOWNS Rushing Passing Penalty OPP YARDS GAINED Avg per Game OPP RUSHING(net) Avg per Game Rushes Yards per Rush	2021 354 331 90 204 37 29.8 1,438 84.6 368 3.9	2020 439 391 113 247 31 6,372 398.3 1,933 120.8 427 4.5	2019 331 335 95 213 27 5,752 359.5 1,672 104.5 415 4.0	2018 303 298 98 182 18 5,334 333.4 1,863 116.4 429 4.3	2017 356 323 68 231 24 5,248 328.0 1,420 88.8 398 3.6	2016 378 324 70 227 27 5,720 357.5 1,413 88.3 356 4.0	2015 423 317 101 192 24 5,475 342.2 1,797 112.3 462 3.9	2014 438 357 119 211 27 5,968 373.0 2,195 137.2 515 4.3	1999–2 2013 381 329 108 191 30 5,407 337.9 1,795 112.2 446 4.0	021 TIT. 2012 471 358 122 210 26 5,999 374.9 2,035 127.2 483 4.2	ANS - D 2011 317 324 111 187 26 5,682 355.1 2,053 128.3 461 4.5	EFENS 2010 339 356 107 214 35 5,883 367.7 1,851 115.7 474 3.9	E 2009 402 323 89 210 24 5,850 365.6 1,711 106.9 402 4.3	2008 234 276 81 166 29 4,698 293.6 1,502 93.9 403 3.7	2007 297 268 80 165 23 4,665 291.6 1,478 92.4 369 4.0	2006 400 329 121 181 27 5,915 369.7 2,313 144.6 506 4.6	2005 421 294 89 180 25 5,110 319.4 1,894 118.4 449 4.2	2004 439 318 99 189 30 5,724 357.8 1,917 119.8 421 4.6	2003 324 275 79 167 29 4,901 306.3 1,295 80.9 342 3.8	2002 324 297 75 197 25 4,964 310.3 1,424 89.0 372 3.8	2001 388 300 79 192 29 5,515 344.7 1,431 89.4 405 3.5	2000 191 215 62 134 19 3,814 238,4 1,390 86.9 387 3.6	1999 324 300 81 193 26 5,245 327.8 1,550 96.9 383 4.0
DEFENSE POINTS ALLOWED OPP FIRST DOWNS Rushing Passing Penalty OPP YARDS GAINED Avg per Game OPP RUSHING(net) Avg per Game Rushes Yards per Rush OPP PASSING(net)	2021 354 331 90 204 37 25,607 329.8 1,438 84.6 368 3.9 4,169	2020 439 391 113 247 31 6,372 398.3 120.8 427 4.5 4 ,439	2019 331 335 213 27 5,752 359.5 1,672 104.5 415 4.0 4,080	2018 303 298 98 182 18 5,334 333.4 1,863 116.4 429 4.3 3,471	2017 356 323 68 231 24 5,248 328.0 1,420 88.8 398 3.6 3,828	2016 378 324 70 227 27 5,720 357.5 1,413 88.3 356 4.0 4,307	2015 423 317 101 192 24 5,475 342.2 1,797 112.3 462 3.9 3,678	2014 438 357 119 211 27 5,968 373.0 2,195 137.2 515 4.3 3,773	1999–2 2013 381 329 108 191 30 5,407 337.9 1,795 112.2 446 4.0 3,612	021 TIT. 2012 471 358 122 210 26 5,999 374.9 2,035 127.2 483 4.2 3,964	ANS - D 2011 317 324 111 187 26 5,682 355.1 2,053 128.3 461 4.5 3,629	EFENS 2010 339 356 107 214 35 5,883 367.7 1,851 115.7 474 3.9 4,032	E 2009 402 323 89 210 24 5,850 365.6 1,711 106.9 402 4.3 4,139	2008 234 276 81 166 29 4,698 293.6 1,502 93.9 403 3.7 3,196	2007 297 268 80 165 23 4,665 291.6 1,478 92.4 369 4.0 3,187	2006 400 329 121 181 27 5,915 369.7 2,313 144.6 506 4.6 3,602	2005 421 294 89 180 25 5,110 319.4 1,894 118.4 449 4.2 3,216	2004 439 318 99 189 30 5,724 357.8 1,917 119.8 421 4.6 3,807	2003 324 275 79 167 29 4,901 306.3 1,295 80.9 342 3.8 3,606	2002 324 297 75 197 25 4,964 310.3 1,424 89.0 372 3.8 3,540	2001 388 300 79 192 29 5,515 344.7 1,431 89.4 405 3.5 4,084	2000 191 215 62 134 19 3,814 238.4 1,390 86.9 387 3.6 2,424	1999 324 300 81 193 26 5,245 327.8 1,550 96.9 383 4.0 3,695
DEFENSE POINTS ALLOWED OPP FIRST DOWNS Rushing Passing Penalty OPP YARDS GAINED Avg per Game Rushes Yards per Rush OPP PASSING(net) Avg per Game Passes Att.	2021 354 331 90 204 37 25,607 329.8 1,438 84.6 368 3.9 4,169 245.2 628	2020 439 391 113 247 31 6,372 398.3 1,933 120.8 427 4.5 4,439 277.4 630	2019 331 335 95 213 27 5,752 359.5 1,672 104.5 415 4.03 4,080 255.0 598	2018 303 298 98 182 18 5,334 333.4 1,863 116.4 429 4.3 3,471 216.9 533	2017 356 323 68 231 24 5,248 328.0 1,420 88.8 398 3.6 3,828 239.3 605	2016 378 324 70 227 27 5,720 357.5 1,413 88.3 356 4.0 4,307 269.2 635	2015 423 317 101 192 24 5,475 342.2 1,797 112.3 462 3.9 3,678 229.9 502	2014 438 357 119 211 27 5,968 373.0 2,195 137.2 515 4.3 3,773 235.8 545	1999–2 2013 381 329 108 191 30 5,407 337.9 1,795 112.2 446 4.0 3,612 225.8 545	021 TIT. 2012 471 358 122 210 26 5,999 374.9 2,035 127.2 483 4.2 3,964 247.8 564	ANS - D 2011 317 324 111 187 26 5,682 355.1 2,053 128.3 461 4.5 3,629 226.8 591	EFENS 2010 339 356 107 214 35 5,883 367.7 1,851 115.7 474 3.9 4,032 252.0 625	E 2009 402 323 89 210 24 5,850 365.6 1,711 106.9 402 4.3 4,139 258.7 604	2008 234 276 81 166 29 4,698 293.6 1,502 93.9 403 3.7 403 3.7 199.8 575	2007 297 268 80 165 23 4,665 291.6 1,478 92.4 369 4.0 3,187 199.2 569	2006 400 329 121 181 27 5,915 369.7 2,313 144.6 506 4.6 3,602 225.1 530	2005 421 294 89 180 25 5,110 319.4 1,894 118.4 449 4.2 3,216 201.0 470	2004 439 99 189 30 5,724 357.8 1,917 119.8 421 4.6 3,807 237.9 524	2003 324 275 79 167 29 4,901 306.3 1,295 80.9 342 3.8 3.606 225.4 546	2002 324 297 75 197 25 4,964 310.3 1,424 89.0 372 3.8 3,540 221.3 562	2001 388 300 79 192 29 5,515 344.7 1,431 89.4 405 3.5 4,084 255.3 559	2000 191 215 62 134 19 3,814 238.4 1,390 86.9 387 3.6 2,424 151.5 466	1999 324 300 81 193 26 5,245 327.8 1,550 96.9 383 4.0 3,695 230.9 557
DEFENSE POINTS ALLOWED OPP FIRST DOWNS Rushing Passing Penalty OPP YARDS GAINED Avg per Game Rushes Yards per Rush OPP PASSING(net) Avg per Game Passes Att. Completed	2021 354 331 90 204 37 329.8 1,438 84.6 368 3.9 4,169 245.2 628 395	2020 439 391 113 247 31 6,372 398.3 190.8 427 4.5 4,439 277.4 630 423	2019 331 335 95 213 27 5,752 359.5 1,672 104.5 415 4.00 255.0 598 386	2018 303 298 98 182 18 5,334 333.4 1,863 116.4 429 4.3 3,471 216.9 533 337	2017 356 323 68 231 24 5,248 328.0 1,420 88.8 398 3.6 3,828 239.3 605 369	2016 378 324 70 227 27 5,720 357.5 1,413 88.3 356 4.0 4,307 269.2 635 388	2015 423 317 101 192 24 5,475 342.2 1,797 112.3 462 3.9 3,678 229.9 502 319	2014 438 357 119 211 27 5,968 373.0 2,195 137.2 515 4.3 3,773 235.8 545 347	1999–2 2013 381 329 108 191 30 5,407 337.9 1,795 112.2 446 4.0 3,612 225.8 545 344	021 TIT. 2012 471 358 122 210 26 5,999 374.9 2,075 127.2 483 4.2 3,964 247.8 564 374	ANS - D 2011 317 324 111 187 26 5,682 355.1 2,053 128.3 461 4.5 3,629 226.8 591 369	EFENS 2010 339 356 107 214 35 5,883 367.7 1,851 115.7 474 3.9 4,032 252.0 625 410	E 2009 402 323 89 210 24 5,850 365.6 1,711 106.9 402 4.3 4,139 258.7 604 404	2008 234 276 81 166 29 4,698 293.6 1,502 93.9 403 3.7 3,196 199.8 575 342	2007 297 268 80 165 23 291.6 1,478 92.4 369 4.0 3,187 199.2 569 349	2006 400 329 121 181 27 5,915 369.7 2,313 144.6 506 4.6 3,602 225.1 530 335	2005 421 294 89 180 25 5,110 319.4 1,894 118.4 449 4.2 3,216 201.0 470 296	2004 439 99 189 30 5,724 357.8 1,917 119.8 421 4.6 3,807 237.9 524 333	2003 324 79 167 29 4,901 3063 1,295 80.9 342 3.8 3,606 225.4 546 332	2002 324 297 75 197 25 4,964 310.3 1,424 89.0 372 3.8 3,540 221.3 562 339	2001 388 300 79 192 29 5,515 344.7 1,431 89.4 405 3.5 3.5 559 328	2000 191 215 62 134 19 3,814 238.4 1,389 86.9 387 3.6 2,424 151.5 466 242	1999 324 300 81 193 26 5,245 327.8 327.8 327.8 96.9 96.9 383 4.0 3,695 230.9 557 312
DEFENSE POINTS ALLOWED OPP FIRST DOWNS Rushing Passing Penalty OPP YARDS GAINED Avg per Game Rushes Yards per Rush OPP PASSING(net) Avg per Game Passes Att. Completed Pct Completed	2021 354 331 90 204 37 5607 329.8 1,438 84.6 368 84.6 368 3.9 245.2 628 395 62.9	2020 439 391 113 247 31 6,372 398.3 1,933 1,933 1,20.8 4,27 4,55 4,439 277.4 630 423 67.1	2019 331 335 95 213 27 5,752 359.5 1,672 104.5 4.15 4.00 255.0 598 386 64.5	2018 303 298 98 182 18 5,334 33.4 1,863 116.4 429 4.3 3,471 216.9 533 337 63.2	2017 356 323 68 231 24 5,248 328.0 1,420 88.8 398 3.6 3,828 239.3 605 369 61.0	2016 378 324 70 227 5,720 357.5 1,413 88.3 356 4.00 4,307 269.2 635 388 61.1	2015 423 317 101 192 24 5,475 342.2 1,797 112.3 462 3.9 3,678 229.9 502 319 63.5	2014 438 357 119 211 27 5,968 373.0 2,195 137.2 515 4.3 3,773 235.8 545 347 63.7	1999–2 2013 381 329 108 191 30 5,407 337.9 1,795 112.2 446 4.0 3,612 225.8 545 344 63.1	021 TIT. 2012 471 358 122 210 26 5,999 374.9 2,035 127.2 483 4.2 3,964 247.8 564 374 66.3	ANS - D 2011 317 324 111 187 26 5,682 355.1 2,053 128.3 461 4.5 3,629 226.8 591 369 62.4	EFENS 2010 339 356 107 214 35 5,883 367.7 1,851 115.7 474 3.9 4,032 252.0 625 410 65.6	E 2009 402 323 89 210 24 5,850 365.6 1,711 106.9 402 4.3 4,139 258.7 604 404 66.9	2008 234 276 81 166 29 4,698 293.6 1,502 93.9 403 3.7 3,196 199.8 575 342 59.5	2007 297 268 80 165 23 2916 1,478 92.4 369 4.0 3,187 199.2 569 349 61.3	2006 400 329 121 181 27 5,915 369.7 2,313 144.6 506 4.6 3,602 225.1 530 335 63.2	2005 421 294 89 180 25 5,110 319.4 1,894 118.4 449 4.2 3,216 201.0 470 296 63.0	2004 439 99 189 30 5,724 357.8 1,917 119.8 421 4.6 3,807 237.9 524 333 63.5	2003 324 79 167 29 4,901 3063 1,295 80.9 342 3.8 3,606 225.4 546 332 60.8	2002 324 297 75 197 25 4,964 310.3 1,424 89.0 372 3.8 3,540 221.3 562 339 60.3	2001 388 300 79 192 29 5,515 344.7 1,431 89.4 405 3.5 3.5 5 559 328 559 328 55.7	2000 191 215 62 134 19 3,814 238.4 1,390 86.9 387 3.6 2,424 151.5 466 242 51.9	1999 324 300 81 193 26 5,245 327.8 1,550 96.9 383 4.0 3,695 230.9 557 312 557 312
DEFENSE POINTS ALLOWED OPP FIRST DOWNS Rushing Passing Penalty OPP YARDS GAINED Avg per Game Rushes Yards per Rush OPP PASSING(net) Avg per Game Passes Att. Completed	2021 354 331 90 204 37 329.8 1,438 84.6 368 3.9 4,169 245.2 628 395	2020 439 391 113 247 31 6,372 398.3 190.8 427 4.5 4,439 277.4 630 423	2019 331 335 95 213 27 5,752 359.5 1,672 104.5 415 4.00 255.0 598 386	2018 303 298 98 182 18 5,334 333.4 1,863 116.4 429 4.3 3,471 216.9 533 337	2017 356 323 68 231 24 5,248 328.0 1,420 88.8 398 3.6 3,828 239.3 605 369	2016 378 324 70 227 27 5,720 357.5 1,413 88.3 356 4.0 4,307 269.2 635 388	2015 423 317 101 192 24 5,475 342.2 1,797 112.3 462 3.9 3,678 229.9 502 319	2014 438 357 119 211 27 5,968 373.0 2,195 137.2 515 4.3 3,773 235.8 545 347	1999–2 2013 381 329 108 191 30 5,407 337.9 1,795 112.2 446 4.0 3,612 225.8 545 344	021 TIT. 2012 471 358 122 210 26 5,999 374.9 2,075 127.2 483 4.2 3,964 247.8 564 374	ANS - D 2011 317 324 111 187 26 5,682 355.1 2,053 128.3 461 4.5 3,629 226.8 591 369	EFENS 2010 339 356 107 214 35 5,883 367.7 1,851 115.7 4,74 3.9 4,032 252.0 625 410	E 2009 402 323 89 210 24 5,850 365.6 1,711 106.9 402 4.3 4,139 258.7 604 404	2008 234 276 81 166 29 4,698 293.6 1,502 93.9 403 3.7 3,196 199.8 575 342	2007 297 268 80 165 23 291.6 1,478 92.4 369 4.0 3,187 199.2 569 349	2006 400 329 121 181 27 5,915 369.7 2,313 144.6 506 4.6 3,602 225.1 530 335	2005 421 294 89 180 25 5,110 319.4 1,894 118.4 449 4.2 3,216 201.0 470 296	2004 439 99 189 30 5,724 357.8 1,917 119.8 421 4.6 3,807 237.9 524 333	2003 324 79 167 29 4,901 3063 1,295 80.9 342 3.8 3,606 225.4 546 332	2002 324 297 75 197 25 4,964 310.3 1,424 89.0 372 3.8 3,540 221.3 562 339	2001 388 300 79 192 29 5,515 344.7 1,431 89.4 405 3.5 3.5 559 328	2000 191 215 62 134 19 3,814 238.4 1,389 86.9 387 3.6 2,424 151.5 466 242	1999 324 300 81 193 26 5,245 327.8 327.8 327.8 96.9 96.9 383 4.0 3,695 230.9 557 312
DEFENSE POINTS ALLOWED OPP FIRST DOWNS Rushing Passing Penalty OPP YARDS GAINED Avg per Game Rushes Yards per Rush OPP PASSING(net) Avg per Game Passes Att. Completed Pct Completed	2021 354 331 90 204 37 5607 329.8 1,438 84.6 368 84.6 368 3.9 245.2 628 395 62.9	2020 439 391 113 247 31 6,372 398.3 1,933 1,933 1,20.8 4,27 4,55 4,439 277.4 630 423 67.1	2019 331 335 95 213 27 5,752 359.5 1,672 104.5 4.15 4.00 255.0 598 386 64.5	2018 303 298 98 182 18 5,334 33.4 1,863 116.4 429 4.3 3,471 216.9 533 337 63.2	2017 356 323 68 231 24 5,248 328.0 1,420 88.8 398 3.6 3,828 239.3 605 369 61.0	2016 378 324 70 227 5,720 357.5 1,413 88.3 356 4.00 4,307 269.2 635 388 61.1	2015 423 317 101 192 24 5,475 342.2 1,797 112.3 462 3.9 3,678 229.9 502 319 63.5	2014 438 357 119 211 27 5,968 373.0 2,195 137.2 515 4.3 3,773 235.8 545 347 63.7	1999–2 2013 381 329 108 191 30 5,407 337.9 1,795 112.2 446 4.0 3,612 225.8 545 344 63.1	021 TIT. 2012 471 358 122 210 26 5,999 374.9 2,035 127.2 483 4.2 3,964 247.8 564 374 66.3	ANS - D 2011 317 324 111 187 26 5,682 355.1 2,053 128.3 461 4.5 3,629 226.8 591 369 62.4	EFENS 2010 339 356 107 214 35 5,883 367.7 1,851 115.7 474 3.9 4,032 252.0 625 410 65.6	E 2009 402 323 89 210 24 5,850 365.6 1,711 106.9 402 4.3 4,139 258.7 604 404 66.9	2008 234 276 81 166 29 4,698 293.6 1,502 93.9 403 3.7 3,196 199.8 575 342 59.5	2007 297 268 80 165 23 2916 1,478 92.4 369 4.0 3,187 199.2 569 349 61.3	2006 400 329 121 181 27 5,915 369.7 2,313 144.6 506 4.6 3,602 225.1 530 335 63.2	2005 421 294 89 180 25 5,110 319.4 1,894 118.4 449 4.2 3,216 201.0 470 296 63.0	2004 439 99 189 30 5,724 357.8 1,917 119.8 421 4.6 3,807 237.9 524 333 63.5	2003 324 79 167 29 4,901 3063 1,295 80.9 342 3.8 3,606 225.4 546 332 60.8	2002 324 297 75 197 25 4,964 310.3 1,424 89.0 372 3.8 3,540 221.3 562 339 60.3	2001 388 300 79 192 29 5,515 344.7 1,431 89.4 405 3.5 3.5 5 559 328 559 328 55.7	2000 191 215 62 134 19 3,814 238.4 1,390 86.9 387 3.6 2,424 151.5 466 242 51.9	1999 324 300 81 193 26 5,245 327.8 1,550 96.9 383 4.0 3,695 230.9 557 312 557 312
DEFENSE POINTS ALLOWED OPP FIRST DOWNS Rushing Passing Penalty OPP YARDS GAINED Avg per Game OPP RUSHING(net) Avg per Game Rushes Yards per Rush OPP PASSING(net) Avg per Game Passes Att. Completed Pct Completed Sacked Yards Lost	2021 354 331 90 204 5,607 329.8 84.6 368 3.9 4,169 245.2 628 628 62.9 43 336	2020 439 391 113 247 31 6,372 398.3 120.8 427 4.5 4,439 277.4 630 423 67.1 19 154	2019 331 335 95 213 27 359.5 1,672 104.5 415 4.00 255.0 598 386 64.5 43 276	2018 303 298 98 182 18 5,334 333.4 1,863 116.4 429 4.3 3,471 216.9 533 337 63.2 39 248	2017 356 323 68 231 24 5,248 328.0 1,420 88.8 398 3.6 3,828 239.3 605 369 61.0 43 272	2016 378 324 70 227 5,720 357.5 1,413 88.3 356 4.0 4,307 269.2 635 388 61.1 40 278	2015 423 317 101 224 5,475 342.2 1,797 112.3 462 3.9 3,678 229.9 502 319 63.5 39 271	2014 438 357 119 211 27 5,968 373.0 2,195 137.2 515 4.3 3,773 235.8 545 545 545 347 63.7 39 222	1999–2 2013 381 329 108 191 30 5,407 3,37.9 1,795 112.2 446 4.0 3,612 225.8 545 344 63.1 36 227	2021 TIT. 2012 471 358 122 210 26 5,999 374.9 2,035 127.2 483 4.2 3,964 247.8 564 374 66.3 39 241	ANS - D 2011 317 324 111 187 26 5,682 355.1 2,053 128.3 461 4.5 3,629 226.8 591 369 62.4 28 180	EFENS 2010 339 366 107 214 35 5,883 367.7 1,851 115.7 474 3.9 4,032 252.0 625 410 625 410 625 625 410 625 40 272	E 2009 402 323 89 210 365.6 5,850 365.6 1,711 106.9 402 4.3 258.7 604 4,139 258.7 604 4,44 66.9 32	2008 234 276 81 166 29 29 4,698 293.6 1,502 93.9 403 3.7 3,196 199.8 575 542 59.5 342 59.5 44	2007 297 268 80 165 23 291.6 1,478 92.4 369 4.0 3,187 199.2 569 349 61.3 40 241	2006 400 329 121 181 27 5,915 369.7 2,313 144.6 506 4.6 3,602 225.1 530 335 63.2 26 148	2005 421 294 89 180 25 5,110 319.4 1,894 118.4 449 4.2 3,216 201.0 470 296 63.0 41 246	2004 439 318 99 30 5,724 357.8 421 4.6 3,807 237.9 524 333 63.5 32 220	2003 324 275 79 167 29 4,901 306.3 1,295 80.9 342 3.8 3,606 225.4 546 332 60.8 38 223	2002 324 297 75 197 25 4,964 310.3 1,424 89.0 372 3,8 3,540 221.3 3562 60.3 40 213	2001 388 300 79 192 29 3515 344.7 1,431 89.4 405 3.5 3.5 4,084 255.3 559 328 559 328 559 328 559 328	2000 191 215 62 134 19 3,814 238.4 1,390 86.9 387 3.6 2,424 151.5 466 242 51.9 55 337	1999 324 300 81 193 26 5,245 327.8 1,550 96.9 383 4.0 3,695 230.9 557 312 56.0 54 305
DEFENSE POINTS ALLOWED OPP FIRST DOWNS Rushing Passing Penalty OPP YARDS GAINED Avg per Game Rushes Yards per Rush OPP PASSING(net) Avg per Game Passes Att. Completed Pct Completed Sacked Yards Lost INTERCEPTED BY	2021 354 331 90 204 37 25,607 329.8 84.6 368 84.6 368 84.6 3.9 245.2 62.8 395 62.9 243 395 62.9 395 62.9 395 62.9 316 16	2020 439 391 113 247 31 6,372 398.3 1,933 120.8 427 4.5 4,439 277.4 630 423 67.1 9 154 15	2019 331 335 95 213 27 5,752 359.5 1,672 104.5 415 4.00 255.0 598 386 64.5 43 276 14	2018 303 298 182 18 5,334 333.4 1,863 116.4 429 4.3 3,471 216.9 533 337 63.2 39 248 11	2017 356 323 68 231 24 5,248 328.0 1,420 88.8 398 3.66 3,828 239.3 605 369 61.0 43 272 12	2016 378 324 70 227 27 5,720 357.5 1,413 88.3 356 4.0 4,307 269.2 635 388 61.1 40 278 12	2015 423 317 101 22 5,475 342.2 1,797 112.3 462 3.9 3,678 229.9 502 319 63.5 39 271 11	2014 438 357 119 211 27 5,968 373.0 2,195 515 515 515 347 3,773 235.8 545 347 63.7 39 222 222 12	1999–2 2013 381 329 108 191 30 5,407 3,37.9 1,795 112.2 446 4.0 3,612 225.8 545 344 63.1 36 227 13	021 TIT. 2012 471 358 122 210 26 5,999 374.9 2,035 127.2 483 4.2 3,964 247.8 564 374 66.3 39 241 19	ANS - D 2011 317 324 111 187 26 5,682 355.1 2,053 128.3 461 4.5 3,629 226.8 591 369 62.4 28 180 428 180 11	EFENS 2010 339 356 107 214 35 5,883 367.7 1,851 115.7 474 3.9 252.0 625 410 65.6 410 65.6 40 272 272	E 2009 402 323 89 210 24 5,650 365.6 1,711 106.9 4.02 4.3 4.3 4.3 258.7 604 4.04 66.9 224 224	2008 234 276 81 166 29 4,698 293.6 1,502 93.9 403 3.7 3,70 3,70 3,71 3,71 5,55 342 5,54 4 262 20	2007 297 268 80 165 23 4,665 291.6 1,478 92.4 369 4.0 3,187 199.2 569 349 61.3 40 241 22	2006 400 329 121 181 27 5,915 369.7 2,313 144.6 506 3,602 225.1 530 335 63.2 26 148 148	2005 421 294 89 180 25 5,110 319.4 1,894 118.4 449 4.2 3,216 201.0 470 296 63.0 41 246 9	2004 439 318 99 30 5,724 357.8 1,917 119.8 421 4.6 3,807 237.9 524 333 63.5 63.5 532 220 220	2003 324 79 167 29 4,901 306.3 1,295 80.9 342 3.8 3,606 225.4 546 332 60.8 38 223 21	2002 324 297 157 197 25 4,964 310.3 1,424 89.0 372 3.8 3,540 221.3 562 339 60.3 40 213 18	2001 388 300 79 192 29 5,515 344.7 1,431 89.4 405 3.5 4,084 255.3 559 328 58.7 328 58.7 32 175 13	2000 191 215 62 134 19 3,814 238.4 1,390 86.9 387 3.6 2,424 151.5 466 2422 51.55 466 2422 51.55 337 17	1999 324 300 81 193 26 5,245 327.8 1,550 96.9 3,695 230.9 557 312 56.0 54 305 16
DEFENSE POINTS ALLOWED OPP FIRST DOWNS Rushing Passing Penalty OPP YARDS GAINED Avg per Game Rushes Yards per Rush OPP PASSING(net) Avg per Game Passes Att. Completed Passes Att. Completed Pascked Yards Lost INTERCEPTED BY Yards Returned	2021 354 331 90 204 37 25,607 329.8 84.6 368 84.6 368 3.9 4,169 245.2 62.8 395 62.9 43 316 16 128	2020 439 391 113 247 398.3 1,933 120.8 427 4.5 427 4.5 423 67.1 630 423 67.1 19 154 154 189	2019 331 335 95 213 27 5,752 359.5 1,672 104.5 415 4.00 255.0 598 386 64.5 276 4.3 276 158	2018 303 298 182 18 5,334 333.4 116.4 429 533 337 63.2 3471 216.9 533 337 63.2 9 8 248 11	2017 356 323 68 231 24 5,248 328.0 1,420 88.8 398 3.6 3,828 239.3 605 369 61.0 43 272 124 154	2016 378 324 70 227 5,720 357.5 1,413 88.3 356 4.0 4,307 269.2 635 388 61.1 40 278 12 68	2015 423 317 101 22 5,475 342.2 1,797 112.3 462 3.9 3,678 229.9 502 319 63.5 39 63.5 39 271 164	2014 438 357 119 211 27 5,968 373.0 2,195 137.2 515 515 545 347 63.7 39 2222 12 122	1999–2 2013 381 329 108 191 30 5,407 337.9 1,795 112.2 446 3,612 225.8 545 344 63.1 36 227 7 3 3 113	021 TIT. 2012 471 358 122 210 26 5,999 374.9 2,035 127.2 483 4.2 3,964 247.8 564 374 66.3 39 241 19 358	ANS - D 2011 317 324 111 187 26 5,682 355.1 2,053 128.3 461 4.5 3,629 226.8 591 369 62.4 28 180 62.4 180 11 179	EFENS 2010 336 107 214 35 5,883 367.7 1,851 115.7 474 3.9 252.0 625 410 65.6 40 272 272 198	E 2009 402 323 89 210 24 5,650 365.6 1,711 106.9 402 4.3 4,39 258.7 604 4,39 258.7 604 404 66.9 222 224 224	2008 234 276 81 166 29 23.6 1,502 93.9 403 3.7 3,70 59.5 59.5 342 59.5 59.5 44 262 20 351	2007 297 268 80 165 23 4,665 291.6 1,478 92.4 369 4.0 3,187 199.2 569 349 61.3 40 61.3 40 241 22 358	2006 400 329 121 181 27 5,915 369.7 2,313 144.6 506 3,602 225.1 530 335 63.2 26 63.2 26 148 17 282	2005 421 294 89 180 25 5,110 319.4 1,894 118.4 449 4.2 3,216 201.0 470 296 63.0 470 296 63.0 41 246 9 129	2004 439 318 99 30 5,724 357.8 1,917 119.8 421 421 4.6 3,807 237.9 524 333 63.5 220 220 18	2003 324 79 167 29 4,901 306.3 1,295 80.9 342 3.8 3.606 225.4 546 332 60.8 332 60.8 332 60.8 322 3.8 223	2002 324 297 75 197 25 4,964 310.3 1,424 89.0 372 3.8 3,540 221.3 562 339 60.3 40 2213 18 198	2001 388 300 79 192 29 5,515 344.7 1,431 89.4 405 3.5 4,084 255.3 559 328 559 328 559 328 58.7 59.7 58.7 58.7 58.7 58.7 58.7 58.7 58.7 58.7 58.7 58.7 58.7 58.7 58.7 58.7 59.7 58.7 57.7	2000 191 215 62 134 19 3,814 2,38,4 1,390 86.9 3,87 466 242 51.5 466 2422 51.5 55 337 17 285	1999 324 300 81 193 26 5,245 327.8 1,550 96.9 383 4.0 3,695 230.9 557 312 56.0 54 305 16 257
DEFENSE POINTS ALLOWED OPP FIRST DOWNS Rushing Passing Penalty OPP YARDS GAINED Avg per Game Rushes Yards per Rush OPP PASSING(net) Avg per Game Passes Att. Completed Pct Completed Sacked Yards Lost INTERCEPTED BY Yards Returned Returned for TD	2021 354 331 90 204 37 5,607 329.8 84.6 368 84.6 368 3.9 245.2 628 395 62.9 43 316 128 245	2020 439 391 113 247 31 6,372 398.3 120.8 427 4.5 4,439 277.4 630 423 67.1 19 154 155 189 0	2019 331 335 95 213 27 5,752 359.5 1,672 104.5 4.10 4.080 255.0 598 386 64.5 43 276 158 158 1	2018 303 298 98 182 18 333.4 116.4 4.3 3,471 216.9 533 337 63.2 39 248 11 120 2	2017 356 323 68 231 24 5,248 328.0 1,420 88.8 398 3.6 3,828 239.3 605 369 61.0 43 272 154 0	2016 378 324 70 227 5,720 357.5 1,413 88.3 356 4.0 4.307 269.2 635 388 61.1 40 278 635 388 61.1 40 278 635 388 61.1 40 278 635 0 7 635 635 635 635 635 635 635 635	2015 423 317 101 22 5,475 342.2 1,797 112.3 462 3.9 3,678 229.9 502 319 63.5 39 271 164 164 1	2014 438 357 119 211 27 5,968 373.0 2,195 137.2 515 545 347 63.7 39 222 222 12 122 122 1	1999–2 2013 381 329 108 191 30 5,407 337.9 1,795 112.2 446 4.0 3,612 225.8 545 344 63.1 36 227 13 113 1	021 TIT. 2012 471 358 122 210 26 5,999 374.9 2,035 127.2 483 4.2 3,964 247.8 564 374 66.3 39 241 19 358 4	ANS - D 2011 317 324 111 187 26 5,682 355.1 2,053 128.3 461 4.5 3,629 226.8 591 369 62.4 28 180 62.4 28 180 11 179 1	EFENS 2010 336 356 107 214 35 5,883 367.7 1,851 115.7 474 3.9 4,032 252.0 625 410 65.6 40 272 272 17 198 1	E 2009 402 323 89 210 24 5,650 365.6 1,711 106.9 402 4.3 4.3 4.3 258.7 604 404 66.9 32 224 224 224 224	2008 234 276 81 166 29 293.6 1,502 93.9 403 3.7 3,79 6 199.8 575 342 59.5 342 59.5 342 259.5 44 262 20 351 351 3	2007 297 268 80 165 23 4,665 291.6 1,478 92.4 369 4.0 3,187 199.2 569 349 61.3 40 241 22 358 2	2006 400 329 121 181 27 5,915 369.7 2,313 144.6 506 3,602 225.1 530 335 63.2 26 148 148 17 282 2	2005 421 294 89 180 25 5,110 319.4 118.4 4.2 3,216 201.0 4.70 296 63.0 470 296 63.0 41 246 9 129 2	2004 439 318 99 189 30 5,724 357.8 1,917 119.8 421 421 4.6 3,807 237.9 524 333 63.5 32 63.5 32 220 18 225 1	2003 324 275 79 167 29 4,901 306.3 1,295 80.9 342 3.8 0.9 342 3.8 0.9 342 3.8 0.9 342 3.8 0.9 342 3.8 0.9 342 3.2 60.8 32 4 225.4 546 332 60.8 32 32 21 312 312 312 312 312	2002 324 297 75 197 25 4,964 310.3 1,424 89.0 372 3.8 3,540 221.3 562 339 60.3 40 213 18 198 3	2001 388 300 79 192 29 5,515 344.7 1,431 89.4 405 3.55 4,084 255.3 559 328 559 328 559 328 559 328 559 328 559 328 559 328 559 328 559 328 57 328 57 328 58.7 328 57 328 57 328 57 328 57 328 57 328 57 328 57 328 57 328 57 328 57 328 57 328 57 57 328 57 328 57 57 328 57 57 57 57 57 57 57 57 57 57	2000 191 215 62 134 19 3,814 2,384 4,390 86.9 387 3.6 2,424 151.5 466 2422 51.9 55 337 17 285 4	1999 324 300 81 193 26 5,245 327.8 1,550 96.9 383 4.0 3,695 230.9 557 312 56.0 54 305 16 257 1
DEFENSE POINTS ALLOWED OPP FIRST DOWNS Rushing Passing Penalty OPP YARDS GAINED Avg per Game Rushes Yards per Rush OPP PASSING(net) Avg per Game Passes Att. Completed Passes Att. Completed Pascked Yards Lost INTERCEPTED BY Yards Returned	2021 354 331 90 204 37 5,607 329.8 84.6 368 84.6 368 3.9 245.2 628 395 62.9 43 316 128 245	2020 439 391 113 247 398.3 1,933 120.8 427 4.5 427 4.5 4,439 277.4 630 423 67.1 19 154 154 189	2019 331 335 95 213 27 5,752 359.5 1,672 104.5 415 255.0 598 386 64.5 255.0 598 386 64.3 276 158	2018 303 298 182 18 5,334 333.4 116.4 429 533 337 63.2 3471 216.9 533 337 63.2 9 8 248 11	2017 356 323 68 231 24 5,248 328.0 1,420 88.8 398 3.6 3,828 239.3 605 369 61.0 43 272 124 154	2016 378 324 70 227 5,720 357.5 1,413 88.3 356 4.0 4,307 269.2 635 388 61.1 40 278 12 68	2015 423 317 101 22 5,475 342.2 1,797 112.3 462 3.9 3,678 229.9 502 319 63.5 39 502 319 63.5 39 2271 164	2014 438 357 119 211 27 5,968 373.0 2,195 137.2 515 515 545 347 63.7 39 2222 12 122	1999–2 2013 381 329 108 191 30 5,407 337.9 1,795 112.2 446 3,612 225.8 545 344 63.1 36 227 7 3 3 113	021 TIT. 2012 471 358 122 210 26 5,999 374.9 2,035 127.2 483 4.2 3,964 247.8 564 374 66.3 39 241 19 358	ANS - D 2011 317 324 111 187 26 5,682 355.1 2,053 128.3 461 4.5 3,629 226.8 591 369 62.4 28 180 62.4 180 11 179	EFENS 2010 336 107 214 35 5,883 367.7 1,851 115.7 474 3.9 252.0 625 410 65.6 40 272 272 198	E 2009 402 323 89 210 24 5,650 365.6 1,711 106.9 402 4.3 4,39 258.7 604 4,39 258.7 604 404 66.9 222 224 224	2008 234 276 81 166 29 293.6 1,502 93.9 403 3.7 3,70 59.5 59.5 342 59.5 59.5 44 262 20 351	2007 297 268 80 165 23 4,665 291.6 1,478 92.4 369 4.0 3,187 199.2 569 349 61.3 40 61.3 40 241 22 358	2006 400 329 121 181 27 5,915 369.7 2,313 144.6 506 3,602 225.1 530 335 63.2 26 63.2 26 148 17 282	2005 421 294 89 180 25 5,110 319.4 1,894 118.4 449 4.2 3,216 201.0 470 296 63.0 470 296 63.0 41 246 9 129	2004 439 318 99 30 5,724 357.8 1,917 119.8 421 421 4.6 3,807 237.9 524 333 63.5 220 220 18	2003 324 79 167 29 4,901 306.3 1,295 80.9 342 3.8 3.606 225.4 546 332 60.8 332 60.8 332 60.8 322 3.8 223	2002 324 297 75 197 25 4,964 310.3 1,424 89.0 372 3.8 3,540 221.3 562 339 60.3 40 213 18 198	2001 388 300 79 192 29 5,515 344.7 1,431 89.4 405 3.5 4,084 255.3 559 328 559 328 559 328 58.7 59.7 58.7 58.7 58.7 58.7 58.7 58.7 58.7 58.7 58.7 58.7 58.7 58.7 58.7 58.7 59.7 58.7 57.7	2000 191 215 62 134 19 3,814 2,38,4 1,390 86.9 3,87 466 242 51.5 466 2422 51.5 55 337 17 285	1999 324 300 81 193 26 5,245 327.8 1,550 96.9 383 4.0 3,695 230.9 557 312 56.0 54 305 16 257
DEFENSE POINTS ALLOWED OPP FIRST DOWNS Rushing Passing Penalty OPP YARDS GAINED Avg per Game OPP RUSHING(net) Avg per Game Rushes Yards per Rush OPP PASSING(net) Avg per Game Passes Att. Completed Pct Completed Sacked Yards Lost INTERCEPTED BY Yards Returned Returned for TD	2021 354 331 90 204 37 5,607 329.8 84.6 368 84.6 368 84.6 368 84.6 368 84.6 368 84.6 369 4,169 245.2 628 395 62.9 43 316 16 16 128 2 2 5 5 2 2 2 2 2 2 2 2 2 2 2 2 2	2020 439 391 113 247 398.3 120.8 427 4.5 4.439 277.4 630 423 67.1 19 154 189 0 20	2019 331 335 95 213 27 5,752 359.5 1,672 104.5 4.10 255.0 598 386 64.5 43 276 1588 158 158 158 158 158 158 15	2018 303 298 98 182 18 182 18 333.4 1.64 4.3 3.34 1.16.4 4.3 3.37 63.2 39 248 11 120 2 33	2017 356 323 68 231 24 5,248 328.0 1,420 88.8 398 3.66 3,828 239.3 605 369 61.0 43 272 154 0 154 0	2016 378 324 70 227 5,720 357.5 1,413 88.3 356 4.00 269.2 635 388 61.1 40 278 635 388 61.1 40 278 12 635 388 61.1 40 278 388 61.1 40 278 388 61.1 40 278 388 61.1 40 278 388 61.1 40 278 388 61.1 40 278 388 61.1 40 278 388 61.1 40 278 388 61.1 40 278 388 61.1 40 278 388 61.1 40 278 388 61.1 40 278 278 278 278 269 269 269 269 269 269 278 269 269 269 269 269 269 269 269	2015 423 317 101 192 24 5,475 342.2 1,797 112.3 462 3.9 3,678 229.9 502 319 63.5 39 271 164 164 1 164 1 47	2014 438 357 119 211 27 5,968 373.0 2,195 137.2 515 515 343 235.8 545 347 63.7 39 222 12 122 122 1	1999-2 2013 381 329 108 191 30 5,407 337.9 1,795 112.2 446 4.0 3,612 225.8 545 344 63.1 3612 225.8 545 344 63.1 3612 13 1 3 5	021 TIT. 2012 471 358 122 210 26 5,999 374.9 2,035 127.2 483 4.2 3,964 247.8 564 374 66.3 39 241 19 358 4 3958 4 39	ANS - D 2011 317 324 111 187 26 5,682 355.1 2,053 128.3 461 4.5 3,629 226.8 591 369 62.4 28 180 62.4 28 180 11 179 1 36	EFENS 2010 339 356 107 214 35 5,883 367.7 1,851 115.7 474 474 3.9 2,52.0 625 410 65.6 400 272 272 17 198 1 198 1	E 2009 402 323 89 210 24 5,850 365.6 1,711 106.9 402 4.3 4,139 258.7 604 404 66.9 32 224 204 433 4 3 220	2008 234 276 81 166 29 93.9 403 3.7 3.196 199.8 575 342 55.5 44 262 20 351 3 3 13	2007 297 268 80 165 23 291.6 1,478 92.4 369 4.0 3,187 199.2 569 349 61.3 40 241 22 358 2 2 358 2 31	2006 400 329 121 181 27 5,915 369.7 2,313 144.6 506 3,602 225.1 530 335 63.2 26 63.2 26 148 17 282 2 2 33	2005 421 294 89 180 25 5,110 319.4 118.4 4.49 4.2 201.0 4.70 296 63.0 41 246 63.0 41 246 9 9 129 2 2 2 32	2004 439 318 99 30 35,724 357.8 1,917 119.8 421 4.6 3,807 5,24 3,33 63.5 32 220 18 225 1 18 225 1 1	2003 324 275 79 167 29 4,901 306.3 1,295 80.9 342 3.8 3.606 225.4 546 332 60.8 332 60.8 332 60.8 332 21 312 312 30	2002 324 297 75 197 25 4,964 310.3 1,424 89.0 372 3.8 3,540 221.3 562 339 60.3 40 213 18 188 3 28	2001 388 300 79 192 29 5,515 344.7 1,431 89.4 405 3.5 4,084 255.3 559 328 559 358 559 358 559 358 559 358 559 358 559 358 559 358 559 358 559 358 559 358 559 358 559 358 559 358 559 559 559 559 559 559 559 5	2000 191 215 62 134 19 3,814 2,384 4,390 86.9 387 2,424 151.5 466 2,424 55 337 17 2,85 4 2,85 2,85 4 2,85 2,85 4 2,85 2,	1999 324 300 81 96 327.8 1,550 96.9 383 4.0 3,695 230.9 557 312 56.0 54 305 16 257 1 45
DEFENSE POINTS ALLOWED OPP FIRST DOWNS Rushing Passing Penalty OPP YARDS GAINED Avg per Game Rushes Yards per Rush OPP PASSING(net) Avg per Game Passes Att. Completed Passes Att. Completed Pat Completed Sacked Yards Lost INTERCEPTED BY Yards Returned Returned for TD OPP PUNT RETURNS Avg return	2021 354 331 90 204 37 329.8 84.6 339 4,169 245.2 628 395 62.9 43 316 16 128 2 5 22 1.1	2020 439 391 113 247 31 6,372 398.3 120.8 427 4.53 4,439 277.4 630 423 67.1 19 154 159 189 0 0 20 8.6	2019 331 335 95 213 27 5,752 359.5 1,672 104.5 415 4080 255.0 598 386 64.5 43 276 14 158 14 158 14 158 10 10 10 10 10 10 10 10 10 10	2018 303 298 98 182 18 182 18 333.4 116.4 429 4.3 3,471 216.9 533 337 63.2 39 248 11 120 2 2 33 9.0	2017 356 323 68 231 24 5,248 328.0 1,420 88.8 398 3.60 3,828 239.3 605 369 61.0 43 272 154 43 272 12 10 43 272	2016 378 324 70 227 5,720 357.5 1,413 88.3 356 4.00 4,307 269.2 635 388 61.1 40 278 635 388 61.1 40 278 12 635 388 61.1 40 278 12 635 388 61.1 40 278 12 635 388 61.1 40 278 12 635 388 61.1 40 278 12 635 388 61.1 40 278 12 635 388 61.1 40 278 278 288 388 61.1 40 278 278 278 288 288 388 61.1 40 278 278 278 278 288 209 207 207 207 207 207 207 207 207	2015 423 317 101 192 24 5,475 342.2 1,797 112.3 462 3.9 3,678 229.9 502 319 63.5 39 271 164 1 164 1 164 1 12.9	2014 438 357 119 211 27 5,968 373.0 2,195 137.2 515 4.3 3,773 235.8 545 347 63.7 39 222 122 122 1 22 1 22 1 22 1	1999–2 2013 381 329 108 191 30 5,407 337.9 112.2 446 4.0 3,612 225.8 545 344 63.1 36 227 13 113 1 13 1 135 6.0	2021 TIT. 2012 471 358 122 210 26 5,999 374.9 2,035 127.2 483 4.2 3,964 247.8 564 374 66.3 39 241 19 358 4 241 19 358 4 241 19 358 4 20 39 241 10 20 20 20 20 20 20 20 20 20 2	ANS - D 2011 317 324 111 187 26 5,682 355.1 2,053 128.3 461 4.5 3,629 226.8 591 369 62.4 28 180 11 179 1 179 1 36 6.1	EFENS 2010 339 356 107 214 35 5,883 367.7 1,851 115.7 4,032 252.0 625 410 65.6 40 272 198 1 35 6.1	E 2009 402 323 89 210 24 5,850 365.6 1,711 106.9 402 4.139 258.7 604 404 66.9 322 224 200 433 4 220 224 200 224 200	2008 234 276 81 166 29 29 403 3.7 3.79 3.196 3.7 59.5 342 59.5 44 262 59.5 44 262 351 3 3 51 3 3 20 9.1	2007 297 268 80 165 23 4,665 291.6 1,478 92.4 369 4.0 3,187 199.2 569 349 61.3 40 241 29 358 2 2 358 2 31 8.8	2006 400 329 121 181 27 5,915 369.7 2,313 144.6 506 4.6 3,602 225.1 530 335 63.2 26 148 17 282 2 2 33 8.4	2005 421 294 89 180 25 5,110 319.4 118.4 449 4.2 3,216 201.0 470 296 63.0 41 246 9 129 2 2 2 2 32 4.5	2004 439 318 99 30 35,724 357.8 1,917 119.8 421 4.6 3,807 237.9 524 333 63.5 32 220 18 285 1 285 1 1 8,81 1 6,3	2003 324 79 167 29 4,901 306.3 1,295 80.9 342 3.8 3,606 225.4 546 332 60.8 32 38 223 60.8 38 223 11 312 30 30 9.2	2002 324 297 75 197 25 4,964 310.3 1,424 89.0 372 3.8 3,540 221.3 562 339 60.3 40 213 18 8 98 3 3 28 13.9	2001 388 300 79 192 29 5,515 344.7 1,431 89.4 405 3.59 328 559 328 559 328 559 328 58.7 32 175 13 78 0 36 7.3 175 13 78 0 36 79 192 192 192 192 192 192 192 19	2000 191 215 62 134 19 3,814 238.4 1,390 86.9 387 3.6 2,424 51.5 446 242 51.9 55 337 17 285 4 2 4 2 3 3 7 2 8 4 2 3 3 7 19 19 19 19 19 19 19 19 19 19	1999 324 300 81 193 326 5,245 327.8 1,550 96.9 383 4.0 3,695 230.9 557 312 56.0 54 305 16 257 1 45 7.4
DEFENSE POINTS ALLOWED OPP FIRST DOWNS Rushing Passing Penalty OPP YARDS GAINED Avg per Game Rushes Yards per Rush OPP RUSHING(net) Avg per Game Passes Att. Completed Passes Att. Completed Sacked Yards Lost INTERCEPTED BY Yards Returned Returned for TD OPP PUNT RETURNS Avg return OPP KICKOFF RET	2021 354 331 90 204 37 329.8 84.6 368 3.9 4,169 245.2 628 395 62.9 43 316 16 128 2 5 22 10.1 40 40 40 40 40 40 40 40 40 40	2020 439 391 113 247 398.3 120.8 427 4.53 277.4 630 423 67.1 19 154 159 154 159 0 0 20 8.6 37	2019 331 335 95 213 27 5,752 359.5 1,672 104.5 415 4080 255.0 598 386 64.5 43 276 14 158 14 158 10 30 9.0 37 30 30 30 30 30 30 30 30 30 30	2018 303 298 98 182 18 182 18 333.4 116.4 429 4.3 3,471 216.9 533 337 63.2 39 248 11 120 2 33 9.0 25	2017 356 323 68 231 24 5,248 328.0 1,420 88.8 398 3.60 3.828 239.3 605 3.69 61.0 43 272 154 43 272 12 154 0 0 41 7.0 32	2016 378 324 70 227 27 5,720 357.5 1,413 88.3 356 4.00 4,307 269.2 635 388 61.1 40 278 635 388 61.1 40 278 12 635 388 61.1 40 278 12 635 388 61.1 40 278 12 635 388 61.1 40 278 12 635 388 61.1 40 278 12 635 388 61.1 40 278 12 635 388 61.1 40 278 278 288 288 288 61.1 40 278 278 278 289 288 388 61.1 40 278 278 278 278 278 269 2 388 61.1 40 278 278 388 61.1 40 278 278 388 61.1 40 278 278 388 61.1 40 278 278 278 278 278 278 278 278	2015 423 317 101 224 5,475 342.2 1,797 112.3 462 3.9 3,678 229.9 502 319 63.5 39 271 163.5 39 271 11 164 1 1 229 271 21 21 21 21 22	2014 438 357 119 211 27 5,968 373.0 2,195 137.2 515 4.3 3,773 235.8 545 347 63.7 39 222 122 122 122 1 43 8.1 3,1	1999–2 2013 381 329 108 191 30 5,407 337.9 1,795 112.2 446 4.0 3,612 225.8 545 344 63.1 36 227 13 113 6 227 13 113 1 135 6.0 0	021 TIT. 2012 471 358 122 210 26 5,999 374.9 2,035 127.2 483 4.2 3,964 247.8 564 374 66.3 39 241 19 358 4 39 10.4 33	ANS - D 2011 317 324 111 187 26 5,682 355.1 2,053 128.3 461 4.5 3,629 226.8 591 369 62.4 28 180 11 179 1 36 6.1 30	EFENS 2010 339 356 107 214 35 3667.7 1,851 115.7 4,932 252.0 625 410 252.0 625 410 625 410 56.6 1 35 6.1 56	E 2009 402 323 89 210 24 5,850 365.6 1,711 106.9 402 4.33 258.7 604 404 66.9 32 224 204 433 224 20 433 4 229 7.2 7.2	2008 234 276 81 29 29 3.7 3.79 3.196 3.79 3.498 555 342 555 342 555 44 262 20 351 351 351 351 351 351 351 351 351 351	2007 297 268 80 165 23 4,665 291.6 1,478 92.4 369 4.0 3,187 199.2 569 349 61.3 40 241 22 358 2 349 61.3 40 241 22 358 58	2006 400 329 121 181 27 5,915 369.7 2,313 144.6 506 4.6 3,602 225.1 530 335 63.2 26 148 17 282 2 33 8.4 58	2005 421 294 89 180 25 5,110 319.4 1,894 118.4 449 4.2 3,216 201.0 470 296 63.0 41 246 63.0 41 246 9 129 2 2 32 4.5 57	2004 439 318 99 30 5,724 357.8 1,917 119.8 421 4.6 3,807 237.9 5,24 333 63.5 32 220 18 285 1 1 6.3 63 63	2003 324 275 79 167 29 4,901 306.3 1,295 80.9 342 3.8 3,606 225.4 546 332 60.8 332 60.8 332 60.8 332 223 21 312 31 312 30 30 9.2	2002 324 297 75 197 25 4,964 310.3 1,424 89.0 372 3.8 3,540 221.3 3562 339 60.3 40 213 18 198 3 28 13.9 74	2001 388 300 79 192 29 5,515 344.7 1,431 89.4 405 3.5 4,084 255.3 559 328 559 328 559 328 559 328 559 328 557 32 175 13 78 0 7.3 78 0 7.3 75 13 78 75 75 75 75 75 75 75 75 75 75 75 75 75	2000 191 215 62 134 19 3,814 238.4 1,390 86.9 387 3.6 2,424 15.15 466 242 51.9 55 337 17 285 4 28 5 337 7 285 4 2 4 5 5 3 37 7 36 4 5 5 3 37 37 36 4 4 5 5 3 37 37 36 4 4 5 5 5 337 37 37 37 36 4 4 4 4 4 4 4 4 4 4 4 4 4	1999 324 300 81 193 327.8 327.8 1,550 96.9 383 4.0 3,695 230.9 557 312 56.0 54 305 16 257 1 45 7.4 76
DEFENSE POINTS ALLOWED OPP FIRST DOWNS Rushing Passing Penalty OPP YARDS GAINED Avg per Game OPP RUSHING(net) Avg per Game Rushes Yards per Rush OPP PASSING(net) Avg per Game Passes Att. Completed Pact Completed Sacked Yards Lost INTERCEPTED BY Yards Returned Returned for TD OPP PUNT RETURNS Avg return	2021 354 331 90 204 5,607 329.8 84.6 368 3.9 4,169 245.2 62.9 43 316 16 128 335 62.9 43 316 16 128 5 22 5 22 10.1 40 20.3	2020 439 391 113 247 31 6,372 398.3 120.8 427 4.5 4,439 277.4 630 423 67.1 19 154 67.1 19 154 159 154 189 0 0 20 8.6 37 22.2	2019 331 335 95 213 27 5,752 359.5 1,672 104.5 415 4.0 255.0 598 386 64.5 43 276 14 158 130 9.0 37 23.7	2018 303 288 98 182 18 5,334 333.4 1,863 116.4 429 4.3 3,471 216.9 533 337 63.2 39 248 11 120 2 33 9,0 25 27.8	2017 356 323 68 231 5,248 328.0 1,420 88.8 398 3.6 3,828 239.3 605 369 61.0 43 272 154 0 41 7.0 32 23.4	2016 378 324 70 227 5,720 357.5 1,413 88.3 356 4.0 4,307 2635 388 61.1 40 278 635 388 61.1 40 278 12 635 388 61.1 40 278 12 635 388 61.1 40 278 12 635 388 61.1 40 278 12 635 388 61.1 40 278 12 635 388 61.1 40 278 12 635 388 61.1 40 278 12 635 388 61.1 40 278 12 635 388 61.1 40 278 12 635 388 61.1 40 278 12 635 388 61.1 40 278 12 366 278 278 278 278 278 278 278 278	2015 423 317 101 224 5,475 342.2 1,797 112.3 462 3.9 502 319 63.5 39 271 11 164 11 164 12.9 22 27.2	2014 438 357 119 211 27 5,968 373.0 2,195 137.2 515 4.3 3,773 235.8 347 63.7 39 222 122 122 122 122 1 43 8.1 31 27.6	1999–2 2013 381 329 108 191 30 5,407 337.9 1,795 112.2 446 4.0 3,612 225.8 545 545 545 545 344 63.1 36 227 13 113 6 227 13 113 5 6.0 45 24.4	021 TIT. 2012 471 358 122 210 26 5,999 374.9 2,035 127.2 483 4.2 3,964 247.8 564 374 66.3 39 241 19 358 4 39 10.4 39 10.4 33 26.1	ANS - D 2011 317 324 111 187 26 5,682 355.1 2,053 128.3 461 4.5 3,629 226.8 591 369 62.4 28 180 11 179 1 36 6.1 30 22.7	EFENS 2010 339 356 107 214 35 5,883 367.7 1,851 115.7 474 3.9 4,032 252.0 625 410 65.6 40 272 272 17 198 1 35 6.1 56 24.8	E 2009 402 323 89 210 365.6 1,711 106.9 402 4.3 258.7 604 4,139 258.7 604 4,44 66.9 32 224 224 20 403 32 224 20 7.2 2 9 7.2 2 9 7.2 1 24.1	2008 234 276 81 29 29 4,698 293.6 3.7 3.7 3,190 199.8 575 575 342 59.5 44 262 20 351 342 259.5 44 262 20 351 3 32 9.1 32	2007 297 268 80 165 23 4,665 291.6 1,478 92.4 369 4.0 3,187 199.2 569 349 61.3 40 241 22 358 241 2 31 8.8	2006 400 329 121 181 27 5,915 369.7 2,313 144.6 506 4.6 3,602 225.1 530 335 63.2 26 148 17 282 2 33 8.4 58 21.8	2005 421 294 89 180 319.4 1,894 118.4 449 4.2 3,216 201.0 470 296 63.0 470 296 63.0 41 246 9 129 2 2 4.5 57 22.6	2004 439 318 99 30 5,724 357.8 1,917 119.8 421 4.6 3,807 237.9 524 333 63.5 32 220 18 220 18 225 1 31 6.3 6.3	2003 324 79 167 29 4,901 306.3 1,295 80.9 342 3.8 342 3.8 225.4 546 332 60.8 38 225.4 546 332 60.8 38 225.4 546 332 60.8 38 223 21 312 312 312 312 312 312 312 312	2002 324 297 75 197 25 4,964 310.3 1,424 89.0 372 3.8 3,540 221.3 35 562 339 60.3 40 213 18 198 3 3 28 13.9 74 20.0	2001 388 300 79 192 29 5,515 344.7 1,431 89.4 405 3.5 4,084 255.3 559 328 58.7 32 175 13 78 0 36 7.3 78 0 36 7.3 57 24.9	2000 191 215 62 134 19 3,814 238.4 1,390 86.9 387 3.6 2,424 151.5 4 6 242 51.9 55 337 17 285 4 28 55 337 17 285 4 28 55 337 17 285 4 28 4 28 4 24 24 51.9 55 337 17 28 55 337 17 28 55 337 17 28 55 337 17 28 55 337 17 28 55 337 17 28 55 337 18 18 18 18 18 18 18 18 18 18	1999 324 300 81 193 26 5,245 327.8 1,550 96.9 383 4.0 3,695 230.9 557 312 56.0 54 305 54 305 16 257 1 6 257 1 45 7,4 76 21.0
DEFENSE POINTS ALLOWED OPP FIRST DOWNS Rushing Passing Penalty OPP YARDS GAINED Avg per Game Rushes Yards per Rush OPP RUSHING(net) Avg per Game Passes Att. Completed Passes Att. Completed Sacked Yards Lost INTERCEPTED BY Yards Returned Returned for TD OPP PUNT RETURNS Avg return OPP KICKOFF RET	2021 354 331 90 204 5,607 329.8 84.6 368 3.9 4,169 245.2 62.9 43 316 16 128 335 62.9 43 316 16 128 5 22 5 22 10.1 40 20.3	2020 439 391 113 247 398.3 120.8 427 4.53 277.4 630 423 67.1 19 154 159 154 159 0 0 20 8.6 37	2019 331 335 95 213 27 5,752 359.5 1,672 104.5 415 4080 255.0 598 386 64.5 43 276 14 158 14 158 10 30 9.0 37 30 30 30 30 30 30 30 30 30 30	2018 303 298 98 182 18 182 18 333.4 116.4 429 4.3 3,471 216.9 533 337 63.2 39 248 11 120 2 33 9.0 25	2017 356 323 68 231 24 5,248 328.0 1,420 88.8 398 3.60 3.828 239.3 605 3.69 61.0 43 272 154 43 272 12 154 0 0 41 7.0 32	2016 378 324 70 227 27 5,720 357.5 1,413 88.3 356 4.00 4,307 269.2 635 388 61.1 40 278 635 388 61.1 40 278 12 635 388 61.1 40 278 12 635 388 61.1 40 278 12 635 388 61.1 40 278 12 635 388 61.1 40 278 12 635 388 61.1 40 278 12 635 388 61.1 40 278 278 288 288 288 61.1 40 278 278 278 289 288 388 61.1 40 278 278 278 278 278 269 2 388 61.1 40 278 278 388 61.1 40 278 278 388 61.1 40 278 278 388 61.1 40 278 278 278 278 278 278 278 278	2015 423 317 101 224 5,475 342.2 1,797 112.3 462 3.9 3,678 229.9 502 319 63.5 39 271 163.5 39 271 11 164 1 1 229 271 21 21 21 21 22	2014 438 357 119 211 27 5,968 373.0 2,195 137.2 515 4.3 3,773 235.8 545 347 63.7 39 222 122 122 122 1 43 8.1 3,1	1999–2 2013 381 329 108 191 30 5,407 337.9 1,795 112.2 446 4.0 3,612 225.8 545 344 63.1 36 227 13 113 6 227 13 113 1 135 6.0 0	021 TIT. 2012 471 358 122 210 26 5,999 374.9 2,035 127.2 483 4.2 3,964 247.8 564 374 66.3 39 241 19 358 4 39 10.4 33	ANS - D 2011 317 324 111 187 26 5,682 355.1 2,053 128.3 461 4.5 3,629 226.8 591 369 62.4 28 180 11 179 1 36 6.1 30	EFENS 2010 339 356 107 214 35 3667.7 1,851 115.7 4,932 252.0 625 410 252.0 625 410 625 410 56.6 1 35 6.1 56	E 2009 402 323 89 210 24 5,850 365.6 1,711 106.9 402 4.33 258.7 604 404 66.9 32 224 204 433 224 20 433 4 229 7.2 7.2	2008 234 276 81 29 29 3.7 3.79 3.196 3.79 3.498 555 342 555 342 555 44 262 20 351 351 351 351 351 351 351 351 351 351	2007 297 268 80 165 23 4,665 291.6 1,478 92.4 369 4.0 3,187 199.2 569 349 61.3 40 241 22 358 2 349 61.3 40 241 22 358 58	2006 400 329 121 181 27 5,915 369.7 2,313 144.6 506 4.6 3,602 225.1 530 335 63.2 26 148 17 282 2 33 8.4 58	2005 421 294 89 180 25 5,110 319.4 1,894 118.4 449 4.2 3,216 201.0 470 296 63.0 41 246 63.0 41 246 9 129 2 2 32 4.5 57	2004 439 318 99 30 5,724 357.8 1,917 119.8 421 4.6 3,807 237.9 5,24 333 63.5 32 220 18 285 1 1 6.3 63 63	2003 324 275 79 167 29 4,901 306.3 1,295 80.9 342 3.8 3,606 225.4 546 332 60.8 332 60.8 332 60.8 332 223 21 312 31 312 30 30 9.2	2002 324 297 75 197 25 4,964 310.3 1,424 89.0 372 3.8 3,540 221.3 3562 339 60.3 40 213 18 198 3 28 13.9 74	2001 388 300 79 192 29 5,515 344.7 1,431 89.4 405 3.5 4,084 255.3 559 328 559 328 559 328 559 328 559 328 557 32 175 13 78 0 7.3 78 0 7.3 75 13 78 75 73 75 75 75 75 75 75 75 75 75 75 75 75 75	2000 191 215 62 134 19 3,814 2,38,4 4,390 86.9 387 3.6 2,424 51.5 466 242 51.9 55 337 17 285 4 28 5 337 7 285 4 2 4 5 5 3 37 7 36 4 5 5 3 37 37 36 4 4 5 5 3 37 37 36 4 4 5 5 5 337 37 37 37 36 4 4 4 5 5 5 337 37 37 37 36 4 4 4 4 4 4 4 4 4 4 4 4 4	1999 324 300 81 193 327.8 327.8 1,550 96.9 383 4.0 3,695 230.9 557 312 56.0 54 305 16 257 1 45 7.4 76
DEFENSE POINTS ALLOWED OPP FIRST DOWNS Rushing Passing Penalty OPP YARDS GAINED Avg per Game OPP RUSHING(net) Avg per Game Rushes Yards per Rush OPP PASSING(net) Avg per Game Passes Att. Completed Pact Completed Sacked Yards Lost INTERCEPTED BY Yards Returned Returned for TD OPP PUNT RETURNS Avg returm OPP KICKOFF RET Avg returm	2021 354 331 90 204 37 224 37 25,607 329.8 84.6 368 84.6 368 84.6 368 84.6 368 84.6 369 4,169 245.2 62.9 395 62.9 395 62.9 395 62.9 331 1438 84.6 309 245.2 62.8 395 62.9 331 1438 84.6 309 245.2 62.8 395 62.9 335 146 245.2 62.8 335 146 245.2 62.8 335 166 166 166 166 166 166 166 16	2020 439 391 113 247 398.3 1,933 120.8 427 4.5 4,439 277.4 630 423 67.1 19 154 15 189 0 20 8.6 37 22.2 55	2019 331 335 95 213 27 5,752 359.5 1,672 104.5 415 4.00 255.0 598 386 64.5 255.0 598 386 64.3 276 14 158 1 30 9.0 9.0 37 23.7 39	2018 303 298 98 182 18 5,334 1,863 116.4 429 533 3,471 216.9 533 337 63.2 248 11 120 2 33 9.0 25 27.8 32	2017 356 323 68 231 24 5,248 328.0 1,420 88.8 398 3.6 3,828 239.3 605 369 61.0 43 272 154 0 43 272 154 0 43 272 154 0 43 272 154 0 43 272 154 0 43 272 154 0 43 272 154 0 43 272 154 0 43 272 154 0 43 272 154 0 43 272 154 154 154 154 154 154 154 154	2016 378 324 70 227 27 5,720 357.5 1,413 88.3 356 4.0 4,307 269.2 635 388 61.1 40 278 635 388 61.1 40 278 122 68 0 36 9.6 9.6 21 22.0 43	2015 423 317 101 192 24 5,475 342.2 1,797 112.3 462 3.9 3,678 229.9 502 319 63.5 39 271 164 1 164 1 462 27.2 27.2 51	2014 438 357 119 211 27 5,968 373.0 2,195 137.2 515 515 545 347 63.7 39 222 12 122 1 43 8.1 43 8.1 43 43 43 43 43 43 43 43 43 43	1999–2 2013 381 329 108 191 30 5,407 337.9 1,795 112.2 446 3.1 225.8 545 344 63.1 3.6 1227 13 113 1 35 6.0 45 24.4 40	021 TIT. 2012 471 358 122 210 26 5,999 374.9 2,035 127.2 483 4.2 3,964 247.8 564 374 66.3 39 241 19 358 4 39 104 33 26.1 55	ANS - D 2011 317 324 111 187 26 5,682 355.1 2,053 128.3 461 4.5 3,629 226.8 591 369 62.4 28 8591 369 62.4 180 11 179 1 369 6.1 30 22.7 34	EFENS 2010 339 356 107 214 35 5,883 367.7 1,851 115.7 474 4,032 252.0 625 410 65.6 24.0 272 17 198 1 35 6.1 56 24.8 32	E 2009 402 323 89 210 24 5,850 365.6 1,711 106.9 402 4.3 402 4.3 402 258.7 604 404 66.9 224 204 403 402 224 204 205 7 20 224 20 20 20 20 20 20 20 20 20 20	2008 234 276 81 166 29 93.9 403 3.7 3.7 3.7 3.7 59.5 342 59.5 44 262 20 351 3 32 20 351 3 20 59.5 4 4 262 20 59.5	2007 297 268 80 165 23 291.6 1,478 92.4 369 4.0 3,187 199.2 569 349 61.3 40 241 22 358 2 4.0 241 2358 2 348 2 358 2 348 2 358 359 359 359 359 359 359 359 359 359 359	2006 400 329 121 181 27 5,915 369.7 2,313 144.6 506 3,602 225.1 530 335 63.2 226 148 17 282 2 3 3 8.4 58 8.4 58 8.4 58 8.4	2005 421 294 89 180 25 5,110 319.4 1,894 118.4 449 4.2 3,216 201.0 470 296 63.0 470 296 63.0 41 296 63.0 41 246 9 129 2 32 4.5 57 22.6 51	2004 439 318 99 30 5,724 357.8 1,917 119.8 421 237.9 524 333 63.5 220 524 333 524 333 63.5 220 18 285 1 31 63.5 63.5 20 1 63.5 20 1 63.5 63.5 20 1 63.5 1 63.5 63.5 20 1 63.5 63.5 1 63.5 63.5 63.5 63.5 63.5 63.5 63.5 63.5	2003 324 79 167 29 4,901 306.3 1,295 80.9 342 3.8 3.606 225.4 546 332 60.8 32 60.8 32 3.606 225.4 546 332 60.8 32 30 60.8 32 30 60.8 32 30 60.8 32 8 1 312 30 9.2 8 1 312 30 30 30 30 30 30 30 30 30 30 30 30 30	2002 324 297 75 197 25 4,964 310.3 1,424 89.0 372 3.8 3,540 221.3 562 339 60.3 540 221.3 562 339 60.3 18 198 3 213 198 3 74 20.0 40 40	2001 388 300 79 192 29 5,515 344.7 1,431 89.4 405 3.5 4,084 255.3 559 328 58.7 328 58.7 328 58.7 328 58.7 328 58.9 328 58.7 328 57.7 328 58.7 328 57.7 328 57.7 328 57.7 328 57.7 328 57.7 328 57.7 328 57.7 328 57.7 328 57.7 24.9 46	2000 191 215 62 134 19 3,814 2,38,4 1,390 86.9 3,87 466 2422 51.5 466 2422 51.5 466 2422 51.5 466 2424 55 337 17 285 4 285 4 5,7 76 20.9	1999 324 300 81 193 26 5,245 327.8 1,550 96.9 383 4.0 3,695 230.9 557 312 564 305 16 257 1 45 7.4 76 21.0 39
DEFENSE POINTS ALLOWED OPP FIRST DOWNS Rushing Passing Penalty OPP YARDS GAINED Avg per Game Rushes Yards per Rush OPP PASSING(net) Avg per Game Passes Att. Completed Passes Att. Completed Pato Completed Sacked Yards Lost INTERCEPTED BY Yards Returned Returned for TD OPP PUNT RETURNS Avg return OPP KICKOFF RET Avg return OPP TOUCHDOWNS Rushing	2021 354 331 90 204 37 329.8 84.6 368 84.6 368 84.6 368 343 39 4,169 245.2 62.8 395 62.9 43 305 16 128 2 5 22 10.1 40 40 43 10 10 10 10 10 10 10 10 10 10	2020 439 391 113 247 31 6,372 398.3 120.8 427 4.5 4,439 277.4 630 423 67.1 19 277.4 630 423 67.1 19 154 154 189 0 20 8.6 37 22.2 55 18	2019 331 335 95 213 27 5,752 359.5 1,672 104.5 415 4.00 255.0 598 386 64.5 255.0 598 386 64.5 158 158 1 30 9.0 37 23.7 39 14	2018 303 298 98 182 18 5,334 116.4 429 533 337 63.2 3471 216.9 533 337 63.2 248 11 120 2 33 9.0 25 27.8 32 9	2017 356 323 68 231 24 5,248 328.0 1,420 88.8 398 3.6 3,828 239.3 605 369 61.0 43 272 154 0 41 7.0 23.4 36 5	2016 378 324 70 227 5,720 357.5 1,413 88.3 356 4.0 4,307 269.2 635 388 61.1 40 278 635 388 61.1 40 278 12 68 0 36 9.6 21 22.0 43 10	2015 423 317 101 192 24 5,475 342.2 1,797 112.3 462 3.9 3,678 229.9 502 319 63.5 39 502 319 63.5 39 2711 164 1 47 12.9 27.1 164 1 47 12.9 27.1 164 1 164 1 47 12.9 27 112.3 109 109 109 109 109 109 109 109	2014 438 357 119 211 27 5,968 373.0 2,195 137.2 515 54.3 3,773 235.8 545 347 63.7 39 222 12 122 1 43 8.1 31 227.6 43 3,7 39 222 12 12 12 12 12 13 13 13 13 13 13 13 13 13 13	1999–2 2013 381 329 108 191 337.9 1,795 112.2 446 3,612 225.8 545 344 63.1 36 227 13 113 1 35 6.0 0 45 22.4 4 40 221	021 TIT. 2012 471 358 122 210 26 5,999 374.9 2,035 127.2 483 4.2 3,964 247.8 564 374 66.3 39 241 19 358 4 39 10.4 39 10.4 326.1 55 16	ANS - D 2011 317 324 111 187 26 5,682 355.1 2,053 128.3 461 4.5 3,629 226.8 591 369 62.4 28 180 62.4 180 11 179 1 36 6.1 30 22.7 34 10	EFENS 2010 336 107 214 35 5,883 367.7 1,851 115.7 474 4,39 252.0 625 410 65.6 272 272 17 198 1 35 6.1 1 56 24.8 32 7	E 2009 402 323 89 210 24 5,850 365.6 1,711 106.9 402 4.3 4,33 4,39 258.7 604 404 466.9 224 204 224 224 224 224 224 224	2008 234 276 81 166 29 93.9 403 3.7 3,7 3,7 6 199.8 575 342 59.5 342 59.5 342 59.5 342 262 20 351 3 3 2 6 1 9.1 1 9.2 5 9.5 1 2 6 1 2 6 1 2 6 1 9 2 9 3 9 3 9 3 9 3 9 3 9 3 9 3 9 3 9 3	2007 297 268 80 165 23 4,665 291.6 1,478 92.4 369 4.0 3,187 199.2 569 349 61.3 40 61.3 40 241 22 358 2 4.2 358 2 4.2 358 2 4.2 35 8 58 24.2 35 11	2006 400 329 121 181 27 5,915 369.7 2,313 144.6 506 3,602 225.1 530 335 63.2 26 63.2 26 148 17 282 2 33 8.4 58 21.8 58 59 59 59 5 5 5 5 5 5 5 	2005 421 294 89 180 25 5,110 319.4 1,894 118.4 449 4.2 3,216 201.0 470 296 63.0 470 296 63.0 470 296 63.0 41 246 9 129 2 2 32 4.5 57 22.6 57 22.6	2004 439 318 99 30 5,724 357.8 1,917 119.8 421 421 421 4.6 3,807 237.9 524 333 63.5 220 220 18 285 1 32 220 18 63.5 1 32 220 18 63.5 1 32 220 10 52 10 31 63 52 10 31 63 52 10 32 220 10 52 10 31 63 52 10 32 20 10 52 10 52 10 52 10 52 10 52 10 52 52 52 52 52 52 52 52 52 52 52 52 52	2003 324 79 167 29 4,901 306.3 1,295 80.9 342 3.8 3.606 225.4 546 332 60.8 33 225.4 546 332 60.8 33 225.4 546 332 60.8 33 225.4 546 332 60.8 33 225.4 546 332 60.8 33 20 30 9.2 30 9.2 81 18.8 18.8	2002 324 297 75 197 25 4,964 310.3 1,424 89.0 372 3.8 3,540 221.3 562 339 60.3 40 221.3 562 339 60.3 40 213 18 198 3 213 74 20.0 74 20.0 7	2001 388 300 79 192 29 5,515 344.7 1,431 89.4 405 3.5 4,084 255.3 559 328 559 328 559 328 559 328 559 328 559 328 559 328 559 328 559 328 559 328 559 328 557 328 557 328 559 328 559 328 559 328 559 328 559 328 557 328 559 328 557 328 557 328 557 328 559 328 557 328 559 328 557 328 559 328 559 328 557 328 559 328 577 328 577 328 577 328 577 328 577 328 577 328 577 328 577 328 577 328 577 328 577 328 577 328 577 328 577 328 577 328 577 328 577 328 577 328 577 328 578 328 577 328 578 328 577 24.99 46 177 577 24.99 577 577 577 577 577 577 577 5	2000 191 215 62 134 19 3,814 2,38,4 1,390 86.9 3,87 151.5 466 242 51.9 55 53 337 17 285 4 28 5,7 76 20.9 20 7 20 7 20 20 20 20 20 20 20 20 20 20	1999 324 300 81 193 26 5,245 327.8 1,550 96.9 383 3,695 230.9 557 312 56.0 305 16 257 1 45 7.4 76 21.0 39 8
DEFENSE POINTS ALLOWED OPP FIRST DOWNS Rushing Passing Penalty OPP YARDS GAINED Avg per Game OPP RUSHING(net) Avg per Game Rushes Yards per Rush OPP PASSING(net) Avg per Game Passes Att. Completed Patter Completed Sacked Yards Lost INTERCEPTED BY Yards Returned Returned for TD OPP PUNT RETURNS Avg returm OPP KICKOFF RET Avg returm OPP TOUCHDOWNS Rushing Passing	2021 354 331 90 204 37 329.8 84.6 368 84.6 368 3.9 245.2 628 395 62.9 43 316 128 22 10.1 40 20.3 316 16 128 2 38 14 24 20 38 14 24 24 38 39 31 30 30 30 30 30 30 30 30 30 30	2020 439 391 113 247 31 6,372 398.3 120.8 427 4.5 4,439 277.4 630 423 67.1 19 154 15 189 0 20 8.6 37 222 55 18 36	2019 331 335 95 213 27 5,752 359.5 1,672 104.5 415 4.00 255.0 598 386 64.5 43 276 14 158 1 30 9.0 37 39 14 25	2018 303 298 98 182 18 182 18 333.4 1,663 116.4 429 533 337 63.2 39 248 11 120 2 33 9.0 25 27.8 32 9 21	2017 356 323 68 231 24 5,248 328.0 1,420 88.8 398 3.6 3,828 239.3 605 369 61.0 43 272 154 0 41 7.0 32 23.4 36 5 27	2016 378 324 70 227 5,720 357.5 1,413 88.3 356 4.0 4.307 269.2 635 388 61.1 40 278 12 68 0 278 12 68 0 36 9.6 21 22.0 43 10 25 5 25 25 25 25 25 25 25 25	2015 423 317 101 192 24 5,475 342.2 1,797 112.3 462 3.9 3,678 229.9 502 319 63.5 39 271 11 164 1 47 12.9 27.2 51 11 34	2014 438 357 119 211 27 5,968 373.0 2,195 137.2 515 545 347 63.7 39 222 12 122 12 122 12 122 12 122 12 122 12 1	1999–2 2013 381 329 108 191 30 5,407 337.9 1,795 112.2 446 3,612 225.8 545 344 63.1 36 227 113 113 1 35 6.0 0 45 24.4 40 21 15	021 TIT. 2012 471 358 122 210 26 5,999 374.9 2,035 127.2 483 4.2 3,964 247.8 564 374 66.3 374 66.3 374 66.3 374 241 19 358 4 39 10.4 33 26 10.2	ANS - D 2011 317 324 111 187 26 5,682 355.1 2,053 128.3 461 4.5 3,629 226.8 591 369 62.4 28 8 09 62.4 28 180 11 179 1 36 6.1 36 6.1 30 22.7 34 10 21	EFENS 2010 339 356 107 214 35 5,883 367.7 1,851 115.7 474 474 3.9 252.0 625 410 65.6 40 0 272 252.0 625 410 65.6 40 272 272 17 198 1 35 6.1 35 6.1 35 6.2 4.8 32 7 23	E 2009 402 323 89 210 24 5,850 365.6 1,711 106.9 402 4.3 4.3 258.7 604 4.3 258.7 604 4.3 224 224 224 224 224 224 224 20 433 4 7.2 71 24.1 24.1 24.1 25,1 29 7.2 20 20 20 20 20 20 20 20 20 20 20 20 20	2008 234 276 81 166 29 93.9 403 3.7 3,796 199.8 575 342 59.5 342 59.5 342 259.5 342 262 20 351 3 3 20 351 3 3 2 9.1 4 4 262 20 351 3 2 5 9.5 4 4 262 20 20 351 3 20 21 20 351 3 20 351 3 20 351 3 20 351 3 3 20 351 3 3 20 351 3 3 20 351 3 3 20 351 3 3 20 351 3 3 20 351 3 3 20 3 3 3 3 3 3 3 3 3 3 3 3 3 3 3 3	2007 297 268 80 165 23 291.6 1,478 92.4 369 4.0 3,187 199.2 569 349 61.3 40 241 22 358 2 4.0 241 22 358 2 4.0 241 8.8 8 58 24.2 35 8.2 31 8.8	2006 400 329 121 181 27 5,915 369.7 2,313 144.6 506 3,602 225.1 530 335 63.2 26 148 17 282 2 33 8.4 58 21.8 46 20 24	2005 421 294 89 180 25 5,110 319.4 1,894 118.4 4.9 4.2 3,216 201.0 470 296 63.0 470 296 63.0 470 296 63.0 41 246 9 129 2 2 32 4.5 57 22.6 51 12 33	2004 439 318 99 30 5,724 357.8 1,917 119.8 421 421 237.9 524 333 63.5 32 220 524 333 63.5 32 220 18 220 1 8 20 1 8 20 1 8 20 1 8 20 1 8 20 1 8 20 1 8 20 1 8 20 1 20 1	2003 324 275 79 167 29 4,901 306.3 1,295 80.9 342 3.8 3.606 225.4 546 332 60.8 33 225.4 546 332 60.8 33 225.4 546 332 60.8 33 225.4 546 332 60.8 33 225.4 546 332 60.8 33 20 21 312 312 312 312 312 312 312 312 312	2002 324 297 75 197 25 4,964 310.3 1,424 89.0 372 3.8 3,540 221.3 562 339 60.3 40 213 18 198 3 28 13.9 74 20.0 7 7 27	2001 388 300 79 192 29 5,515 344.7 1,431 89.4 405 3.5 4,084 255.3 559 328 577 329 175 137 78 0 36 7.3 57 24.9 36 7.3 57 24.9 36 7.3 57 24.9 36 7.3 57 24.9 36 7.3 57 24.9 36 7.3 57 24.9 36 7.3 57 24.9 36 7.3 57 24.9 57 24.9 57 24.9 57 24.9 57 24.9 57 24.9 57 24.9 57 24.9 57 24.9 57 24.9 57 24.9 57 24.9 57 24.9 57 24.9 57 24.9 57 24.9 57 24.9 57 24.9 57 57 24.9 57 57 57 57 57 57 57 57 57 57	2000 191 215 62 134 19 3,814 2,384 1,390 86.9 3,87 466 242 51.5 466 242 51.9 55 337 17 285 4 28 5.7 7 6 20.9 20 7 10 10 10 10 10 10 10 10 10 10	1999 324 300 81 193 26 5,245 327.8 1,550 96.9 383 4.0 3,695 230.9 557 312 56.0 54 305 16 257 1 45 7.4 21.0 39 8 26
DEFENSE POINTS ALLOWED OPP FIRST DOWNS Rushing Passing Penalty OPP YARDS GAINED Avg per Game Rushes Yards per Rush OPP PASSING(net) Avg per Game Passes Att. Completed Passes Att. Completed Pato Completed Sacked Yards Lost INTERCEPTED BY Yards Returned Returned for TD OPP PUNT RETURNS Avg return OPP KICKOFF RET Avg return OPP TOUCHDOWNS Rushing	2021 354 331 90 204 37 329.8 84.6 368 84.6 368 84.6 368 343 39 4,169 245.2 62.8 395 62.9 43 305 16 128 2 5 22 10.1 40 40 43 10 10 10 10 10 10 10 10 10 10	2020 439 391 113 247 31 6,372 398.3 120.8 427 4.5 4,439 277.4 630 423 67.1 19 277.4 630 423 67.1 19 154 154 189 0 20 8.6 37 22.2 55 18	2019 331 335 95 213 27 5,752 359.5 1,672 104.5 415 4.00 255.0 598 386 64.5 255.0 598 386 64.5 158 158 1 30 9.0 37 23.7 39 14	2018 303 298 98 182 18 5,334 116.4 429 533 337 63.2 3471 216.9 533 337 63.2 248 11 120 2 33 9.0 25 27.8 32 9	2017 356 323 68 231 24 5,248 328.0 1,420 88.8 398 3.6 3,828 239.3 605 369 61.0 43 272 154 0 41 7.0 23.4 36 5	2016 378 324 70 227 5,720 357.5 1,413 88.3 356 4.0 4,307 269.2 635 388 61.1 40 278 635 388 61.1 40 278 12 68 0 36 9.6 21 22.0 43 10	2015 423 317 101 192 24 5,475 342.2 1,797 112.3 462 3.9 3,678 229.9 502 319 63.5 39 502 319 63.5 39 2711 164 1 47 12.9 27.1 164 1 47 12.9 27.1 164 1 164 1 47 12.9 27 112.3 109 109 109 109 109 109 109 109	2014 438 357 119 211 27 5,968 373.0 2,195 137.2 515 515 34.3 3,773 235.8 545 347 63.7 39 222 12 122 1 43 8.1 31 227.6 43 37 37 37 37 37 37 37 37 37 3	1999–2 2013 381 329 108 191 337.9 1,795 112.2 446 3,612 225.8 545 344 63.1 36 227 13 113 1 35 6.0 0 45 22.4 4 40 221	021 TIT. 2012 471 358 122 210 26 5,999 374.9 2,035 127.2 483 4.2 3,964 247.8 564 374 66.3 39 241 19 358 4 39 10.4 39 10.4 326.1 55 16	ANS - D 2011 317 324 111 187 26 5,682 355.1 2,053 128.3 461 4.5 3,629 226.8 591 369 62.4 28 180 62.4 180 11 179 1 36 6.1 30 22.7 34 10	EFENS 2010 336 107 214 35 5,883 367.7 1,851 115.7 474 4,39 252.0 625 410 65.6 272 272 17 198 1 35 6.1 1 56 24.8 32 7	E 2009 402 323 89 210 24 5,850 365.6 1,711 106.9 402 4.3 4,33 4,39 258.7 604 404 466.9 224 204 224 224 224 224 224 224	2008 234 276 81 166 29 93.9 403 3.7 3,7 3,7 6 199.8 575 342 59.5 342 59.5 342 59.5 342 262 20 351 3 3 2 6 1 9.1 1 9.2 5 9.5 1 2 6 1 2 6 1 2 6 1 9 2 9 3 9 3 9 3 9 3 9 3 9 3 9 3 9 3 9 3	2007 297 268 80 165 23 4,665 291.6 1,478 92.4 369 4.0 3,187 199.2 569 349 61.3 40 61.3 40 241 22 358 2 4.2 358 2 4.2 358 2 4.2 35 8 58 24.2 35 11	2006 400 329 121 181 27 5,915 369.7 2,313 144.6 506 3,602 225.1 530 335 63.2 26 63.2 26 148 17 282 2 33 8.4 58 21.8 58 59 59 59 5 5 5 5 5 5 5 	2005 421 294 89 180 25 5,110 319.4 1,894 118.4 449 4.2 3,216 201.0 470 296 63.0 470 296 63.0 470 296 63.0 41 246 9 129 2 2 32 4.5 57 22.6 57 22.6	2004 439 318 99 30 5,724 357.8 1,917 119.8 421 421 4.6 3,807 237.9 524 333 63.5 220 220 18 285 1 31 6.3 5 220 18 285 1 31 6.3 5 220 18 31 69 20.1 1 52 18	2003 324 79 167 29 4,901 306.3 1,295 80.9 342 3.8 3.606 225.4 546 332 60.8 33 225.4 546 332 60.8 33 225.4 546 332 60.8 33 225.4 546 332 60.8 33 225.4 546 332 60.8 33 20 30 9.2 30 9.2 81 18.8 18.8	2002 324 297 75 197 25 4,964 310.3 1,424 89.0 372 3.8 3,540 221.3 562 339 60.3 40 221.3 562 339 60.3 40 213 18 198 3 213 74 20.0 74 20.0 7	2001 388 300 79 192 29 5,515 344.7 1,431 89.4 405 3.5 4,084 255.3 559 328 559 328 559 328 559 328 559 328 559 328 559 328 559 328 559 328 559 328 559 328 557 328 557 328 559 328 559 328 559 328 559 328 559 328 557 328 559 328 557 328 557 328 557 328 559 328 557 328 559 328 557 328 559 328 559 328 557 328 559 328 577 328 577 328 577 328 577 328 577 328 577 328 577 328 577 328 577 328 577 328 577 328 577 328 577 328 577 328 577 328 577 328 577 328 577 328 577 328 578 328 577 328 578 328 577 24.99 46 177 577 24.99 577 577 577 577 577 577 577 5	2000 191 215 62 134 19 3,814 2,38,4 1,390 86.9 3,87 151.5 466 242 51.9 55 53 337 17 285 4 28 5,7 76 20.9 20 7 20 7 20 20 20 20 20 20 20 20 20 20	1999 324 300 81 193 26 5,245 327.8 1,550 96.9 383 3,695 230.9 557 312 56.0 305 16 257 1 45 7.4 76 21.0 39 8
DEFENSE POINTS ALLOWED OPP FIRST DOWNS Rushing Passing Penalty OPP YARDS GAINED Avg per Game OPP RUSHING(net) Avg per Game Rushes Yards per Rush OPP PASSING(net) Avg per Game Passes Att. Completed Patter Completed Sacked Yards Lost INTERCEPTED BY Yards Returned Returned for TD OPP PUNT RETURNS Avg returm OPP KICKOFF RET Avg returm OPP TOUCHDOWNS Rushing Passing	2021 354 331 90 204 37 329.8 84.6 368 84.6 368 3.9 245.2 628 395 62.9 43 316 128 22 10.1 40 20.3 316 16 128 2 38 14 24 20 38 31 14 24 20 38 39 30 30 30 30 30 30 30 30 30 30	2020 439 391 113 247 31 6,372 398.3 120.8 427 4.5 4,439 277.4 630 423 67.1 19 154 15 189 0 20 8.6 37 222 55 18 36	2019 331 335 95 213 27 5,752 359.5 1,672 104.5 415 4.00 255.0 598 386 64.5 43 276 14 158 1 30 9.0 37 39 14 25	2018 303 298 98 182 18 182 18 333.4 116.4 429 533 337 63.2 39 248 11 120 2 33 9.0 22 8 9.0 27.8 32 9.0 21	2017 356 323 68 231 24 5,248 328.0 1,420 88.8 398 3.6 3,828 239.3 605 369 61.0 43 272 154 0 41 7.0 32 23.4 36 5 27	2016 378 324 70 227 5,720 357.5 1,413 88.3 356 4.0 4.307 269.2 635 388 61.1 40 278 12 68 0 278 12 68 0 36 9.6 21 22.0 43 10 25 5 25 25 25 25 25 25 25 25	2015 423 317 101 192 24 5,475 342.2 1,797 112.3 462 3.9 3,678 229.9 502 319 63.5 39 271 11 164 1 47 12.9 27.2 51 11 34	2014 438 357 119 211 27 5,968 373.0 2,195 137.2 515 545 347 63.7 39 222 12 122 12 122 12 122 12 122 12 122 12 1	1999–2 2013 381 329 108 191 30 5,407 337.9 1,795 112.2 446 3,612 225.8 545 344 63.1 36 227 113 113 1 35 6.0 0 45 24.4 40 21 15	021 TIT. 2012 471 358 122 210 26 5,999 374.9 2,035 127.2 483 4.2 3,964 247.8 564 374 66.3 374 66.3 374 66.3 374 241 19 358 4 39 10.4 33 26 10.2	ANS - D 2011 317 324 111 187 26 5,682 355.1 2,053 128.3 461 4.5 3,629 226.8 591 369 62.4 28 8 09 62.4 28 180 11 179 1 36 6.1 36 6.1 30 22.7 34 10 21	EFENS 2010 339 356 107 214 35 5,883 367.7 1,851 115.7 474 474 3.9 252.0 625 410 65.6 40 0 272 252.0 625 410 65.6 40 272 272 17 198 1 35 6.1 35 6.1 35 6.2 4.8 32 7 23	E 2009 402 323 89 210 24 5,850 365.6 1,711 106.9 402 4.3 4.3 258.7 604 4.3 258.7 604 4.3 224 224 224 224 224 224 224 20 433 4 7.2 71 24.1 24.1 24.1 25,1 29 7.2 20 20 20 20 20 20 20 20 20 20 20 20 20	2008 234 276 81 166 29 93.9 403 3.7 3,796 199.8 575 342 59.5 342 59.5 342 259.5 342 262 20 351 3 3 20 351 3 3 2 9.1 4 4 262 20 351 3 2 5 9.5 4 4 262 20 20 351 3 20 21 20 21 21 21 21 21 21 21 21 21 21 21 21 21	2007 297 268 80 165 23 291.6 1,478 92.4 369 4.0 3,187 199.2 569 349 61.3 40 241 22 358 2 4.0 241 22 358 2 4.0 241 8.8 8 58 24.2 35 8.2 31 8.8	2006 400 329 121 181 27 5,915 369.7 2,313 144.6 506 3,602 225.1 530 335 63.2 26 148 17 282 2 33 8.4 58 21.8 46 20 24	2005 421 294 89 180 25 5,110 319.4 1,894 118.4 4.9 4.2 3,216 201.0 470 296 63.0 470 296 63.0 470 296 63.0 41 246 9 129 2 2 32 4.5 57 22.6 51 12 33	2004 439 318 99 30 5,724 357.8 1,917 119.8 421 421 237.9 524 333 63.5 32 220 524 333 63.5 32 220 18 220 1 8 20 1 8 20 1 8 20 1 8 20 1 8 20 1 8 20 1 8 20 1 8 20 1 20 1	2003 324 275 79 167 29 4,901 306.3 1,295 80.9 342 3.8 3.606 225.4 546 332 60.8 33 225.4 546 332 60.8 33 225.4 546 332 60.8 33 225.4 546 332 60.8 33 225.4 546 332 60.8 33 20 21 312 312 312 312 312 312 312 312 312	2002 324 297 75 197 25 4,964 310.3 1,424 89.0 372 3.8 3,540 221.3 562 339 60.3 40 213 18 198 3 28 13.9 74 20.0 7 7 27	2001 388 300 79 192 29 5,515 344.7 1,431 89.4 405 3.5 4,084 255.3 559 328 573 175 137 175 137 137 78 0 36 7.3 36 7.3 37 24.9 36 7.3 37 24.9 36 7.3 37 24.9 36 7.3 37 24.9 36 7.3 37 24.9 36 7.3 37 24.9 36 7.3 37 24.9 36 7.3 24.9 37 37 37 37 37 37 37 37 37 37	2000 191 215 62 134 19 3,814 2,384 1,390 86.9 3,87 466 242 51.5 466 242 51.9 55 337 17 285 4 28 5.7 7 6 20.9 20 7 10 10 10 10 10 10 10 10 10 10	1999 324 300 81 193 26 5,245 327.8 1,550 96.9 383 4.0 3,695 230.9 557 312 56.0 54 305 16 257 1 45 7.4 21.0 39 8 26
DEFENSE POINTS ALLOWED OPP FIRST DOWNS Rushing Passing Penalty OPP YARDS GAINED Avg per Game OPP RUSHING(net) Avg per Game Rushes Yards per Rush OPP PASSING(net) Avg per Game Passes Att. Completed Patter Completed Sacked Yards Lost INTERCEPTED BY Yards Returned Returned for TD OPP PUNT RETURNS Avg returm OPP KICKOFF RET Avg returm OPP TOUCHDOWNS Rushing Passing	2021 354 331 90 204 37 329.8 84.6 368 84.6 368 3.9 245.2 628 395 62.9 43 316 128 22 10.1 40 20.3 316 16 128 2 38 14 24 20 38 14 24 24 38 39 31 30 30 30 30 30 30 30 30 30 30	2020 439 391 113 247 31 6,372 398.3 120.8 427 4.5 4,439 277.4 630 423 67.1 19 154 15 189 0 20 8.6 37 222 55 18 36	2019 331 335 95 213 27 5,752 359.5 1,672 104.5 415 4.00 255.0 598 386 64.5 43 276 14 158 1 30 9.0 37 39 14 25	2018 303 298 98 182 18 182 18 333.4 116.4 429 533 337 63.2 39 248 11 120 2 33 9.0 22 533 337 63.2 39 248 11 22 33 9.0 22 33 9.0 27.8 32 9.9 21	2017 356 323 68 231 24 5,248 328.0 1,420 88.8 398 3.6 3,828 239.3 605 369 61.0 43 272 154 0 41 7.0 32 23.4 36 5 27	2016 378 324 70 227 5,720 357.5 1,413 88.3 356 4.0 4.307 269.2 635 388 61.1 40 278 12 68 0 278 12 68 0 36 9.6 21 22.0 43 10 25 5 25 25 25 25 25 25 25 25	2015 423 317 101 192 24 5,475 342.2 1,797 112.3 462 3.9 3,678 229.9 502 319 63.5 39 271 11 164 1 47 12.9 27.2 51 11 34	2014 438 357 119 211 27 5,968 373.0 2,195 137.2 515 545 347 63.7 39 222 12 122 12 122 12 122 12 122 12 122 12 1	1999–2 2013 381 329 108 191 30 5,407 337.9 1,795 112.2 446 3,612 225.8 545 344 63.1 36 227 113 113 1 35 6.0 0 45 24.4 40 21 15	021 TIT. 2012 471 358 122 210 26 5,999 374.9 2,035 127.2 483 4.2 3,964 247.8 564 374 66.3 374 66.3 374 66.3 374 241 19 358 4 39 10.4 33 26 10.2	ANS - D 2011 317 324 111 187 26 5,682 355.1 2,053 128.3 461 4.5 3,629 226.8 591 369 62.4 28 8 09 62.4 28 180 11 179 1 36 6.1 36 6.1 30 22.7 34 10 21	EFENS 2010 339 356 107 214 35 5,883 367.7 1,851 115.7 474 474 3.9 252.0 625 410 65.6 40 0 272 252.0 625 410 65.6 40 272 272 17 198 1 35 6.1 35 6.1 35 6.2 4.8 32 7 23	E 2009 402 323 89 210 24 5,850 365.6 1,711 106.9 402 4.3 4.3 258.7 604 4.3 258.7 604 4.3 224 224 224 224 224 224 224 20 433 4 7.2 71 24.1 24.1 24.1 25,1 29 7.2 20 20 20 20 20 20 20 20 20 20 20 20 20	2008 234 276 81 166 29 93.9 403 3.7 3,796 199.8 575 342 59.5 342 59.5 342 259.5 342 262 20 351 3 3 20 351 3 3 2 9.1 4 4 262 20 351 3 2 5 9.5 4 4 262 20 20 351 3 20 21 20 21 21 21 21 21 21 21 21 21 21 21 21 21	2007 297 268 80 165 23 291.6 1,478 92.4 369 4.0 3,187 199.2 569 349 61.3 40 241 22 358 2 4.0 241 22 358 2 4.0 241 8.8 8 58 24.2 35 8.2 31 8.8	2006 400 329 121 181 27 5,915 369.7 2,313 144.6 506 3,602 225.1 530 335 63.2 26 148 17 282 2 33 8.4 58 21.8 46 20 24	2005 421 294 89 180 25 5,110 319.4 1,894 118.4 4.9 4.2 3,216 201.0 470 296 63.0 470 296 63.0 470 296 63.0 41 246 9 129 2 2 32 4.5 57 22.6 51 12 33	2004 439 318 99 30 5,724 357.8 1,917 119.8 421 421 237.9 524 333 63.5 32 220 524 333 63.5 32 220 18 220 1 8 20 1 8 20 1 8 20 1 8 20 1 8 20 1 8 20 1 8 20 1 8 20 1 20 1	2003 324 275 79 167 29 4,901 306.3 1,295 80.9 342 3.8 3.606 225.4 546 332 60.8 33 225.4 546 332 60.8 33 225.4 546 332 60.8 33 225.4 546 332 60.8 33 225.4 546 332 60.8 33 20 21 312 312 312 312 312 312 312 312 312	2002 324 297 75 197 25 4,964 310.3 1,424 89.0 372 3.8 3,540 221.3 562 339 60.3 40 213 18 198 3 28 13.9 74 20.0 7 7 27	2001 388 300 79 192 29 5,515 344.7 1,431 89.4 405 3.5 4,084 255.3 559 328 573 175 137 175 137 137 78 0 36 7.3 36 7.3 37 24.9 36 7.3 37 24.9 36 7.3 37 24.9 36 7.3 37 24.9 36 7.3 37 24.9 36 7.3 37 24.9 36 7.3 37 24.9 36 7.3 24.9 37 37 37 37 37 37 37 37 37 37	2000 191 215 62 134 19 3,814 2,384 1,390 86.9 3,87 466 242 51.5 466 242 51.9 55 337 17 285 4 28 5.7 7 6 20.9 20 7 10 10 10 10 10 10 10 10 10 10	1999 324 300 81 193 26 5,245 327.8 1,550 96.9 383 4.0 3,695 230.9 557 312 56.0 54 305 16 257 1 45 7.4 21.0 39 8 26

1999

13-3

294

109

167

18

5.296

331.0

1,811

113.2

459

3.9

2022 TENNESSEE TITANS REGULAR SEASON STATISTICS

Rushing Henry

Hilliard Tannehill Willis Haskins Chestnut Burks Okonkwo Team Opponents Receiving Woods Hooper Henry Okonkwo

Burks Westbrook-Ikhine Hilliard Swaim Philips Haskins Conley Hollister Chestnut Board Kinsey McMath **Team Opponents**

Interceptions Byard Long Adams McCreary Mitchell Fulton Hooker Kalu Tart Team Opponents **Punting** Stonehouse Team Opponents

Punt Returns

Board

Woods

Philips

Hilliard

Kinsey

Hooker

Team

Haskins Board Chestnut

Cannon Hilliard **Team Opponents Field Goals** Bullock Shudak

Team

Opponents

Thompson

Opponents

Kickoff Returns No.

Ret

14

8

5

2

2

1

1

33

49

0/0

0/0

0/0

1/1

5/5

4/4

Won 7, Lost	t 7							
Date	W-L	Score	ОТ	Oppone			Atte	ndance
09/11	L	20-21		N.Y. Gia			67,80	
09/19	L	7-41		at Buffa			70,68	
09/25	W	24-22		Las Veg			68,64	
10/02 10/09	W	24-17 21-17		at Indiar at Wash			65,78	
10/09	W	19-10		Indiana			51,83 69,43	
10/20	Ŵ	17-10		at Hous			68,40	
11/06	L	17-20	ОТ	at Kans			73,4	
11/13	W	17-10		Denver	- ,		69,24	
11/17	W	27-17		at Gree	n Bay		77,50	06
11/27	L	16-20		Cincinna	ati		69,44	41
12/04	L	10-35		at Phila			69,8	
12/11	L	22-36		Jacksor			68,40	
12/18	L	14-17			Chargers		70,24	40
12/24				Houstor	1			
12/29 01/08				Dallas at Jacks	sonville			
			-					
Statistic Total First D	owns		<u>Te</u> 22	nn. 5	<u> </u>	<u>op.</u> 5		
Rushing			83		79			
Passing			12		18	1		
Penalty			18		25			
3rd Dowr	n: Made/A	\tt	63	/174	59	/187		
3rd Dowr			36		31			
4th Down		tt	5/1			/25		
4th Down			50		76			
Possession Total Net Ya			29 41	:08		:52 10		
Avg. Per				6 .0		5.0		
Total Play			79		91			
Avg. Per			5.2		5.6			
Net Yards R			17			31		
Avg. Per			12	1.6	80	.8		
Total Rus			39		31			
Net Yards P	-		24			79		
Avg. Per				4.4		4.2		
Sacked/Y		t		/276		/244		
Gross Ya	rds		27			23		
			30	5/231	00	6/370		
Att./Com	pletions		63		65	1		
Att./Com Completi	pletions on Pct.		63 7		65 11			
Att./Comp Completie Had Inter	pletions on Pct. cepted		7	.3	11			
Att./Comp Completion Had Inter Punts/Avera	pletions on Pct. cepted age		7 76		11 72			
Att./Comp Completie Had Inter	pletions on Pct. cepted age ing Avg.		7 76 76	.3 / 53.6	11 72 72	/45.0		
Att./Comp Completion Had Inter Punts/Avera Net Punti	pletions on Pct. cepted age ing Avg. ards		7 76 76	.3 /53.6 /44.5 /762	11 72 72	/ 45.0 /40.0 4/741		
Att./Comp Completion Had Inter Punts/Avera Net Punti Penalties/Ya	pletions on Pct. rcepted age ing Avg. ards all Lost		7 76 76 90 17 30	.3 / 53.6 /44.5 / 762 /9	11 72 72 10	/ 45.0 /40.0 4/741 / 4		
Att./Completii Completii Had Inter Punts/Avera Net Puntii Penalties/Ya Fumbles/Ba Touchdown Rushing	pletions on Pct. rcepted age ing Avg. ards all Lost		7 76 90 17 30 14	.3 / 53.6 /44.5 / 762 /9	11 72 72 10 15 34 8	/ 45.0 /40.0 4/741 / 4		
Att./Completie Completie Had Inter Punts/Avera Net Punti Penalties/Ya Fumbles/Ba Touchdown Rushing Passing	pletions on Pct. rcepted age ing Avg. ards all Lost		7 76 90 17 30 14 14	.3 / 53.6 /44.5 / 762 /9	11 72 72 10 15 34 8 25	/ 45.0 /40.0 4/741 / 4		
Att./Comj Completie Had Inter Punts/Avera Net Punti Penalties/Ya Fumbles/Ba Touchdown Rushing Passing Returns	pletions on Pct. rcepted age ing Avg. ards all Lost s		7 76 90 17 30 14 14 2	.3 / 53.6 /44.5 / 762 /9	11 72 70 10 15 34 8 25 1	/45.0 /40.0 4/741 /4		
Att./Comp Completie Had Inter Punts/Averaz Net Punti Penalties/Ya Fumbles/Ba Touchdown Rushing Passing Returns Score By Pe	pletions on Pct. rcepted age ing Avg. ards all Lost s	<u>Q1</u>	7 76 90 17 30 14 14 2 Q2	.3 /53.6 /44.5 /762 /9 Q3	11 72 70 10 15 34 8 25 1 25 1	/ 45.0 /40.0 4/741 / 4		PTS 255
Att./Comj Completie Had Inter Punts/Avera Net Punti Penalties/Ya Fumbles/Ba Touchdown Rushing Passing Returns	pletions on Pct. rcepted age ing Avg. ards all Lost s		7 76 90 17 30 14 14 2	.3 / 53.6 /44.5 / 762 /9	11 72 70 10 15 34 8 25 1	/45.0 /40.0 4/741 /4 OT	:	
Att./Comp Completii Had Inter Punts/Avera Net Punti Penalties/Ya Fumbles/Ba Touchdown Rushing Passing Returns Score By Pe Team	pletions on Pct. rcepted age ing Avg. ards all Lost s	73 43	7 76 90 17 30 14 14 2 <u>Q2</u> 105	.3 /53.6 /44.5 /762 /9 	11 72 72 10 15 34 8 25 1 2 2 1 Q4 37 62	/45.0 /40.0 4/741 /4 	:	255 293
Att./Comp Completii Had Inter Punts/Avera Net Punti Penalties/Ya Fumbles/Ba Touchdown Rushing Passing Returns Score By Pe Team Opponents Scoring Henry	pletions on Pct. rcepted age ing Avg. ards ill Lost s eriods <u>TD</u> 12	73 43 Rush 12	7 76 76 90 17 30 14 14 2 Q2 105 90 Rec 0	.3 /53.6 /44.5 /762 /9 <u>Q3</u> 40 95 <u>Ret</u> 0	11 72 72 10 15 34 8 25 1 2 4 37 62 <u>K-PAT</u>	/45.0 /40.0 4/741 /4 OT 0 3 FG	S 0	255 293 PTS 72
Att./Comj Completii Had Inter Punts/Avera Net Punti Penalties/Ya Fumbles/Ba Touchdown Rushing Passing Returns <u>Score By Pe</u> Team Opponents <u>Scoring</u> Henry Bullock	pletions on Pct. ccepted age ing Avg. ards ill Lost s eriods 12 0	73 43 Rush 12 0	7 76 90 17 30 14 14 2 Q2 90 Rec 0 0	.3 /53.6 /44.5 /762 /9 	11 72 72 10 15 34 8 25 1 2 2 1 Q4 37 62	/45.0 /40.0 4/741 /4 	s	255 293 PTS 72 60
Att./Comj Completii Had Inter Punts/Avera Net Punti Penalties/Ya Fumbles/Ba Touchdown Rushing Passing Returns Score By Pe Team Opponents Scoring Henry Bullock Hilliard	pletions on Pct. cepted age ing Avg. ards ill Lost s eriods 12 0 4	73 43 12 0 0	7 76 90 17 30 14 14 2 Q2 105 90 Rec 0 0	.3 /53.6 /44.5 /762 /9 Q3 40 95 Ret 0 0	11 72 72 10 15 34 8 25 1 2 4 37 62 <u>K-PAT</u>	/45.0 /40.0 4/741 /4 OT 0 3 FG	s 0 0	255 293 PTS 72 60 24
Att./Comp Completie Had Inter Punts/Avera Net Punti Penalties/Ya Fumbles/Ba Touchdown Rushing Passing Returns Score By Pe Team Opponents Scoring Henry Bullock Hilliard Westbrook-Ikf	pletions on Pct. rcepted age ing Avg. ards ill Lost s eriods TD 12 0 4 hine 3	73 43 Rush 12 0 0 0 0	7 76 76 90 17 30 14 14 2 Q2 105 90 Rec 0 4 3	.3 / 53.6 /44.5 /762 /9 Q3 40 95 Ret 0 0 0 0 0	11 72 72 10 15 34 8 25 1 2 4 37 62 <u>K-PAT</u>	/45.0 /40.0 4/741 /4 OT 0 3 FG	S 0 0 0 0	255 293 PTS 72 60 24 18
Att./Comp Completie Had Inter Punts/Averaz Net Punti Penalties/Ya Fumbles/Ba Touchdown Rushing Passing Returns Score By Pe Team Opponents Scoring Henry Bullock Hilliard Westbrook-Ikt Okonkwo	pletions on Pct. rcepted age ing Avg. ards ill Lost s eriods TD 12 0 4 4 ine 3 2	73 43 12 0 0 0 0 0	7 76 90 17 300 14 14 2 Q2 90 Rec 0 0 4 3 2	.3 / 53.6 /44.5 /762 /9 <u>Q3</u> 40 95 <u>Ret</u> 0 0 0 0 0 0	11 72 72 10 15 34 8 25 1 2 4 37 62 <u>K-PAT</u>	/45.0 /40.0 4/741 /4 OT 0 3 FG	S 0 0 0 0 0	255 293 PTS 72 60 24 18 14
Att./Comp Completii Had Inter Punts/Avera Net Punti Penalties/Ya Fumbles/Ba Touchdown Rushing Passing Returns Score By Pe Team Opponents Scoring Henry Bullock Hilliard Westbrook-Ikt Okonkwo Burks	pletions on Pct. rcepted age ing Avg. ards ill Lost s eriods TD 12 0 4 ine 3 2 2	73 43 12 0 0 0 0 0 0 0	7 76 90 17 30 14 14 2 Q2 105 90 Rec 0 4 3 2 1	.3 / 53.6 /44.5 /762 /9 <u>Q3</u> 40 95 <u>Ret</u> 0 0 0 0 0 1	11 72 72 10 15 34 8 25 1 2 4 37 62 <u>K-PAT</u>	/45.0 /40.0 4/741 /4 OT 0 3 FG	S 0 0 0 0 0 0 0	255 293 72 60 24 18 14 12
Att./Com Completi Had Inter Punts/Avera Net Punti Penalties/Ya Fumbles/Ba Touchdown Rushing Passing Returns Score By Pe Team Opponents Scoring Henry Bullock Hilliard Westbrook-Ikt Okonkwo Burks Hooper	pletions on Pct. cepted age ing Avg. ards ill Lost s eriods 12 0 4 ine 3 2 2 2	73 43 Rush 12 0 0 0 0 0 0 0 0 0	7 76 90 17 30 14 14 2 Q2 105 90 Rec 0 4 3 2 1 2	.3 /53.6 /44.5 /762 /9 /9 8 8 8 8 8 9 5 8 8 0 0 0 0 0 0 0 0 0 0 0 0 0 0 0 0 0	11 72 72 10 15 34 8 25 1 2 4 37 62 <u>K-PAT</u>	/45.0 /40.0 4/741 /4 OT 0 3 FG	S 0 0 0 0 0 0 0 0	255 293 72 60 24 18 14 12 12
Att./Comp Completie Had Inter Punts/Averaz Net Punti Penalties/Ya Fumbles/Ba Touchdown Rushing Passing Returns Score By Pe Team Opponents Scoring Henry Bullock Hilliard Westbrook-Ikt Okonkwo Burks Hooper Tannehill	pletions on Pct. cepted age ing Avg. ards ill Lost s Priods TD 12 0 4 ine 3 2 2 2 2 2	73 43 Rush 12 0 0 0 0 0 0 0 0 2	7 76 90 17 30 14 14 2 02 02 0 Rec 0 4 3 2 1 2 0	.3 /53.6 /44.5 /762 /9 Q3 40 95 Ret 0 0 0 0 0 0 0 0 0 0 0 0 0 0 0 0 0 0 0	11 72 100 15 34 8 25 1 0 4 37 62 K-PAT 24/24	/45.0 /40.0 4/741 /4 0 0 3 FG 12/15	S 0 0 0 0 0 0 0 0 0 0	255 293 72 60 24 18 14 12 12 12 12
Att./Comp Completie Had Inter Punts/Averaz Net Punti Penalties/Ya Fumbles/Ba Touchdown Rushing Passing Returns Score By Pe Team Opponents Scoring Henry Bullock Hilliard Westbrook-Ikf Okonkwo Burks Hooper Tannehill Shudak	pletions on Pct. rcepted age ing Avg. ards ill Lost s eriods TD 12 0 4 hine 3 2 2 2 2 0	73 43 12 0 0 0 0 0 0 0 0 2 0	7 76 90 17 30 14 14 2 Q2 105 90 Rec 0 4 3 2 1 2 0 0 0	.3 / 53.6 /44.5 /762 /9 Q3 40 95 Ret 0 0 0 0 0 0 0 0 1 1 0 0 0 0 0 0 0 0 0	11 72 72 10 15 34 8 25 1 2 4 37 62 <u>K-PAT</u>	/45.0 /40.0 4/741 /4 OT 0 3 FG	S 0 0 0 0 0 0 0 0 0 0	2255 293 72 60 24 18 14 12 12 12 12 10
Att./Com Completii Had Inter Punts/Avera Net Punti Penalties/Ya Fumbles/Ba Touchdown Rushing Passing Returns Score By Pe Team Opponents Scoring Henry Bullock Hilliard Westbrook-Ikf Okonkwo Burks Hooper Tannehill Shudak Adams	pletions on Pct. rcepted age ing Avg. ards ill Lost s eriods to 2 2 2 2 2 2 2 0 1	73 43 12 0 0 0 0 0 0 0 0 2 0 0 0	7 76 90 17 30 14 14 2 Q2 105 90 Rec 0 4 3 2 1 2 1 2 0 0 0 0 0 0	.3 / 53.6 /44.5 / 762 / 9 Q3 40 95 Ret 0 0 0 0 0 0 0 0 1 0 0 0 1	11 72 100 15 34 8 25 1 0 4 37 62 K-PAT 24/24	/45.0 /40.0 4/741 /4 0 0 3 FG 12/15	S 0 0 0 0 0 0 0 0 0 0 0 0	2255 293 72 60 24 18 14 12 12 12 12 12 10 6
Att./Comp Completie Had Inter Punts/Averaz Net Punti Penalties/Ya Fumbles/Ba Touchdown Rushing Passing Returns Score By Pe Team Opponents Scoring Henry Bullock Hilliard Westbrook-Ikt Okonkwo Burks Hooper Tannehill Shudak	pletions on Pct. rcepted age ing Avg. ards ill Lost s eriods TD 12 0 4 hine 3 2 2 2 2 0	73 43 12 0 0 0 0 0 0 0 0 2 0	7 76 90 17 30 14 14 2 Q2 105 90 Rec 0 4 3 2 1 2 0 0 0	.3 / 53.6 /44.5 /762 /9 Q3 40 95 Ret 0 0 0 0 0 0 0 0 1 1 0 0 0 0 0 0 0 0 0	11 72 100 15 34 8 25 1 0 4 37 62 K-PAT 24/24	/45.0 /40.0 4/741 /4 0 0 3 FG 12/15	S 0 0 0 0 0 0 0 0 0 0	2255 293 72 60 24 18 14 12 12 12 12 10
Att./Com Completii Had Inter Punts/Avera Net Punti Penalties/Ya Fumbles/Ba Touchdown Rushing Passing Returns Score By Pe Team Opponents Scoring Henry Bullock Hilliard Westbrook-Ikt Okonkwo Burks Hooper Tannehill Shudak Adams Swaim	pletions on Pct. rcepted age ing Avg. ards ill Lost s eriods 12 0 4 12 0 4 inine 3 2 2 2 2 2 0 1 1	73 43 12 0 0 0 0 0 0 0 0 0 0 0 0 0 0 0 0 0 0	7 76 90 17 30 14 14 2 Q2 105 90 Rec 0 4 3 2 1 2 0 0 4 3 2 1 2 0 0 1	.3 /53.6 /762 /9 20 8 40 95 8 8 40 95 8 8 0 0 0 0 0 0 0 0 0 0 0 0 0 0 0 0 0	11 72 100 15 34 8 25 1 0 4 37 62 K-PAT 24/24	/45.0 /40.0 4/741 /4 0 0 3 FG 12/15	S 0 0 0 0 0 0 0 0 0 0 0 0 0 0 0 0 0 0 0	2255 293 72 60 24 18 14 12 12 12 12 10 6 6
Att./Com Completii Had Inter Punts/Avera Net Punti Penalties/Ya Fumbles/Ba Touchdown Rushing Passing Returns Score By Pe Team Opponents Scoring Henry Bullock Hilliard Westbrook-Ikt Okonkwo Burks Hooper Tannehill Shudak Adams Swaim Woods	pletions on Pct. cepted age ing Avg. ards ill Lost s eriods 12 0 4 ine 3 2 2 2 2 0 1 1 1	73 43 12 0 0 0 0 0 0 0 0 0 0 0 0 0 0 0 0 0 0	7 76 90 17 30 14 14 2 00 Rec 0 0 4 3 2 1 2 0 0 4 3 2 1 2 0 0 0 1 1 1	.3 /53.6 /44.5 /762 /9 Q3 40 95 Ret 0 0 0 0 0 0 0 0 1 0 0 0 1 0 0 0 0 1 0	11 72 72 10 15 34 8 25 1 0 4 62 K-PAT 24/24	/45.0 /40.0 4/741 /4 0 3 FG 12/15	S 0 0 0 0 0 0 0 0 0 0 0 0 0 0 0 0 0 0 0	255 293 72 60 24 18 14 12 12 12 10 6 6 6 6
Att./Comp Completie Had Inter Punts/Averaz Net Punti Penalties/Ya Fumbles/Ba Touchdowm Rushing Passing Returns Score By Pe Team Opponents Scoring Henry Bullock Hilliard Westbrook-Ikt Okonkwo Burks Hooper Tannehill Shudak Adams Swaim Woods Lambo	pletions on Pct. rcepted age ing Avg. ards ill Lost s eriods 12 0 4 12 0 4 3 2 2 2 0 1 1 1 1 0 30 34	73 43 12 0 0 0 0 0 0 0 0 0 0 0 0 0 0 0 0 0 0	7 76 90 17 30 14 14 2 Q2 105 90 Rec 0 0 4 3 2 1 2 0 0 0 1 1 2 0 0 1 1 2 0 0 1 1 2 2 1 2 0 0 1 7 4 90 17 30 14 14 2 90 17 10 90 17 10 90 17 10 90 17 10 90 17 10 90 17 10 90 17 10 90 17 10 90 17 10 90 17 10 90 17 10 90 17 10 90 17 10 90 17 10 90 17 10 90 17 10 90 17 10 90 17 10 90 17 10 10 10 10 10 10 10 10 10 10 10 10 10	.3 / /53.6 //44.5 / 762 /9 95 <u>Ret</u> 0 0 0 0 0 0 0 0 0 1 0 0 0 0 1 0 0 0 0	11 72 72 10 15 34 8 25 1 0 4 62 K-PAT 24/24	/45.0 /40.0 4/741 /4 0 3 FG 12/15 3/4 0/0	S 0 0 0 0 0 0 0 0 0 0 0 0 0 0 0 0 0 0 0	255 293 72 60 24 18 14 12 12 12 12 10 6 6 6 3

Sacks: Simmons 7.5, Autry 7, Walker 6.5, Weaver 5.5, Dupree 4, Edwards 3, Cole 1, N. Jones 1, Okuayinonu 0.5, TM 36, OPP 39

FUM/Lost: Henry 5/2, Tannehill 3/2, Philips 2/2, Willis 2/2, Board 1/0, Hooker 1/0, Kinsey 1/0, Thompson 1/0, Woods 1/1

Passing	Att	Cmp	Yds	Cmp%	Yds/Att	TD	TD%	Int	Int%	Long	Sack/Lost	Rating
Tannehill	325	212	2536	65.2	7.80	13	4.0	6	1.8	69	33/238	94.6
Willis	38	17	177	44.7	4.66	0	0.0	1	2.6	48	6/38	47.8
Henry	2	2	4	100.0	2.00	1	50.0	0	0.0	3t	0/0	118.8
Team	365	231	2717	63.3	7.44	14	3.8	7	1.9	69	39/276	90.6
Opponents	566	370	4223	65.4	7.46	25	4.4	11	1.9	75t	36/244	94.3

No.	Yds	Avg	Long	TD			
296	1303	4.4	56	12			
22	145	6.6	30	0			
34	98	2.9	17	2			
20	80	4.0	17	0			
11	50	4.5	9	0			
5	13	2.6	5	0			
2	12	6.0	8	0			
3	2	0.7	6	0			
393	1703	4.3	56	14			
314	1131	3.6	68	8			
No.	Yds	Avg	Long	TD			
40	418	10.5	41	1			
34	380	11.2	24	2			
30	379	12.6	69	0			
25	374	15.0	48	2			
25	359	14.4	51	1			
22	370	16.8	63t	3			
21	177	8.4	31	4			
9	50	5.6	13	1			
8	78	9.8	21	0			
5	14	2.8	9	0			
4	46	11.5	27	0			
3	54	18.0	27	0			
2	8	4.0	4	0			
1	6	6.0	6	0			
1	3	3.0	3	0			
1	1	1.0	1	0			
231	2717	11.8	69	14			
370	4223	11.4	75t	25			
No.	Yds	Avg	Long	TD			
2	27	13.5	24	0			
2	4	2.0	4	0			
1	76	76.0	76t	1			
1	4	4.0	4	0			
1	1	1.0	1	0			
1	0	0.0	0	0			
1	0	0.0	0	0			
1	0	0.0	0	0			
1	0	0.0	0	0			
11	112	10.2	76t	1			
7	124	17.7	43t	1			
<u>No.</u>	Yds	Avg	Net	TB	In	Lg	B
76	4075	53.6	44.5	8	28	74	0
76 72	4075 3243	53.6 45.0	44.5 40.0	8 4	28 23	74 69	0 0
12	0240	40.0	40.0	-	20	00	v
FC	Yds	Avg	Long	TD			
5	147	10.5	19	0			
10	72	9.0	21	0			
2	62	12.4	46	0			
0	4	2.0	4	0			
3	0	0.0	0	0			
0	0	0.0	0	0			
0	0	0.0	0	0			
20	285	8.6	46	0			
10	533	10.9	27	0			
Yds	Avg	Long	TD				
19	414	21.8	37	0			
4	82	20.5	22	0			
3	59	19.7	33	0			
2	33	16.5	19	0			
1	23	23.0	23	0			
29	611	21.1	37	0			
26	472	18.2	32	0			
1-19	20-29	30-39	40-49	50+			
0/0	4/4	3/3	5/7	0/1			
0/0	1/1	2/3	0/0	Ω/Ω			

0/0

5/7

5/6

0/0

0/1

2/3

(47G,38G) () (37G,43G,33G) (43G)

2/3

5/6

8/8

GAME PREVIEW

TEAM NOTES

PLAYER NOTES

MEDIA

STATISTICS

GAME PREVIEW

TEAM NOTES

PLAYER NOTES

MEDIA

						NLOC		JLAU				STAT	10110	5	
TACKLES				SAC	скs	1				١S			FUM	BLES	
PLAYER	Tot	Solo	Asst	Sk	Yds	QBP	TFL	No	Yds	Lg	TD	PD	FF	FR	Yds
Byard, Kevin	88	57	31	0.0	0.0	1	0	2	27	24	0	4	0	0	0
Long Jr., David	86	52	34	0.0	0.0	5	7	2	4	4	0	5	0	0	0
McCreary, Roger	76	62	14	0.0	0.0	1	2	1	4	4	0	6	0	0	0
Adams, Andrew	56	40	16	0.0	0.0	4	0	1	76	76t	1	3	0	0	0
Cole, Dylan	49	32	17	1.0	9.0	3	4	0	0	0	0	1	0	0	0
Simmons, Jeffery	47	24	23	7.5	65.0	38	9	0	0	0	0	7	1	0	0
Fulton, Kristian	43	31	12	0.0	0.0	0	3	1	0	0	0	5	1	1	0
Hooker, Amani	41	34	7	0.0	0.0	4	1	1	0	0	0	3	1	1	0
Mitchell, Terrance	39	31	8	0.0	0.0	0	1	1	1	1	Õ	4	1	0	Õ
Rice, Monty	34	18	16	0.0	0.0	1	3	0	0	0	Õ	1	0	Õ	Õ
Kalu, Joshua	26	16	10	0.0	0.0	1	1	1	0	0	0	5	1	0	0
Walker. DeMarcus	25	18	7	6.5	43.0	24	8	0	Õ	Õ	Õ	0	0	Õ	Õ
Cunningham, Zach	23	14	9	0.0	0.0	1	0	0	Õ	Õ	0	1	0	0	Õ
Weaver, Rashad	21	15	6	5.5	27.0	36	6	0	0	0	0	4	2	0	0
Tart. Teair	21	13	8	0.0	0.0	15	2	1	0	0	0	5	0	0	0
Autry, Denico	20	12	8	7.0	53.0	35	6	0	0	0	0	2	1	0	0
Dupree, Bud	18	14	4	4.0	24.0	30	6	0	0	0	0	1	1	2	0
Strona. Kevin	18	10	8	0.0	0.0	12	0	0	0	0	0	1	0	0	0
Schobert, Joe	16	12	4	0.0	0.0	0	0	0	0	0	0	0	1	0	0
Jones, Naguan	16	6	10	1.0	1.0	3	2	0	0	0	0	0	0	0	0
Averv. Tre	13	11	2	0.0	0.0	0	1	0	0	0	0	6	0	0	0
Edwards Jr., Mario	13	9	2	3.0	18.0	21	4	0	0	0	0	0		0	0
			-				4	0	-	0	0	0	u v	0	-
Mabin, Greg	11	8	3	0.0	0.0	0	-	-	0	-	-	-	0	-	0
Farley, Caleb	10 10	9 2	1 8	0.0	0.0 4.0	0	0 0	0	0	0 0	0 0	0 0	0	0	0
Okuayinonu, Sam				0.5		2	-	-	-	-	-	-	u u	0	•
Gibbens, Jack	6	3	3	0.0	0.0	0	0	0	0	0	0	0	0	0	0
Reid, John	5	5	0	0.0	0.0	0	0	0	0	0	0	0	0	0	0
Amadi, Ugo	5	4	1	0.0	0.0	0	0	0	0	0	0	0	0	0	0
Molden, Elijah	5	4	1	0.0	0.0	1	1	0	0	0	0	0	0	0	0
Adeniyi, Ola	3	2	1	0.0	0.0	3	0	0	0	0	0	0	0	0	0
Johnson Jr., Lonnie	3	2	1	0.0	0.0	0	0	0	0	0	0	0	0	0	0
Basham, Tarell	3	0	3	0.0	0.0	0	0	0	0	0	0	0	0	0	0
Murchison, Larrell	2	1	1	0.0	0.0	1	0	0	0	0	0	0	0	0	0
Tuszka, Derrek	2	1	1	0.0	0.0	0	0	0	0	0	0	0	0	0	0
Jackson, Chris	1	1	0	0.0	0.0	0	0	0	0	0	0	0	0	0	0
Ray, Wyatt	1	1	0	0.0	0.0	1	0	0	0	0	0	0	0	0	0
Hand, Da'Shawn	0	0	0	0.0	0.0	1	0	0	0	0	0	0	0	0	0
Total	856	574	282	36.0	244.0	244	67	11	112	76t	1	65	10	4	0

TITANS SPECIAL TEAMS STATISTICS

		TACKLE	S	FUM	BLES	В	BLOCKS			
PLAYER	Tot	Solo	Asst	FF	FR	PAT	FG	PUNT		
Haskins, Hassan	13	9	4	0	0	0	0	0		
Cole, Dylan	13	8	5	0	0	0	0	0		
Jones, Joe	11	9	2	0	0	0	0	0		
Rader, Kevin	9	7	2	0	0	0	0	0		
Hilliard, Dontrell	7	4	3	0	0	0	0	0		
Avery, Tre	6	3	3	0	1	0	0	0		
Okonkwo, Chig	5	4	1	0	0	0	0	0		
Thompson, Josh	4	2	2	0	0	0	0	0		
Hollister, Cody	4	1	3	0	0	0	0	0		
Kalu, Joshua	3	3	0	0	0	0	0	0		
Rice, Monty	3	3	0	0	0	0	0	0		
Smith, Andre	3	2	1	0	0	0	0	0		
Stonehouse, Ryan	2	2	0	0	0	0	0	0		
Johnson Jr., Lonnie	2	1	1	0	0	0	0	0		
Cannon, Trenton	2	0	2	0	0	0	0	0		
Adams, Andrew	1	1	0	0	0	0	0	0		
Cunningham, Zach	1	1	0	0	0	0	0	0		
Harris, Davontae	1	1	0	0	0	0	0	0		
Lambo, Josh	1	1	0	0	0	0	0	0		
Autry, Denico	0	0	0	0	0	1	0	0		
Board, C.J.	0	0	0	0	1	0	0	0		
Kinsey, Mason	0	0	0	0	1	0	0	0		
TEAM TOTALS:	91	62	29	0	3	1	0	0		

MISCELLANEOUS STATISTICS

		TACKL	ES	FUM	IBLES
PLAYER	Tot	Solo	Asst	FF	FR
Tannehill, Ryan	2	2	0	0	0
Daley, Dennis	1	1	0	0	0
Hooper, Austin	1	1	0	0	0
McMath, Racey	1	1	0	0	0
Petit-Frere, Nicholas	s 1	1	0	0	0
Westbrook-Ikhine, Ni	ck 1	1	0	0	1
Willis, Malik	1	1	0	0	0
Burks, Treylon	0	0	0	0	1
Henry, Derrick	0	0	0	0	1
Jones, Ben	0	0	0	0	1
TEAM TOTALS:	8	8	0	0	4

STATISTICS

)		
j		
)		
)		

Legend:
Tot Total Tackles
Solo Unassisted Tackles
Asst Assisted Tackles
Sk Quarterback Sacks
Yds Yards Lost on Sack
QBP Quarterback Pressure
TFL Tackle for Loss

Int	Interceptions
Yds	Interception Return Yards
TD	Interceptions Return Touchdowns
PD	Passes Defensed
FF	Forced Fumble
FR	Fumble Recoveries

Yds Yards on Fumble Returns

2022 HOUSTON TEXANS REGULAR SEASON STATISTICS

39.6

76.3

87.0

	2022	2 HOUSI	JN TEXANS R	EGULAR SEAS	UN STATISTICS	
WON 1, LOST 12, TIED	1		* RUSHING	No. Yds Av	g Long TD	
09/11 T 20-20 OT India	-	69,415	Pierce	220 939 4.		1
	enver	76,191	Burkhead	26 80 3.		
	hicago Chargers	60,592 69,071	Mills Driskel	23 61 2. 13 59 4.		
	acksonville	60,018	Freeman	11 51 4.		
	as Vegas	61,228	Ogunbowale	16 41 2.	691	
10/30 L 10-17 Tenno	essee	68,467	Allen	6 13 2.	2 5 0	
	adelphia	68,831	Cooks	2 7 3.		
	.Y. Giants	71,615	Ch. Moore	2 5 2.		
11/20 L 10-23 Wash 11/27 L 15-30 at M	ington	65,865 66,205	Rodgers LG Rodgers TM	1 3 3. 1 3 3.		
	eland	66,523	Stewart	1 3 3.		
	allas	93,843	Benjamin TM	3 1 0.		
12/18 L 24-30 OT Kans	as City	70,541	TEAM	324 1263 3.	9 75t 7	
12/24 at T	ennessee		OPPONENTS	480 2345 4.	9 52 19	
	sonville		* RECEIVING		g Long TD	
01/08 at I:	ndianapolis	077	Cooks Ch. Moore	44 520 11. 41 480 11.		
TOTAL FIRST DOWNS	Hou. 231	Opp. 311	N. Collins	41 480 11. 37 481 13.		
Rushing	77	123	Burkhead	31 186 6.		
Passing	127	169	Pierce	30 165 5.		
Penalty	27	19	Akins	28 348 12.	4 46 3	
3rd Down: Made/Att	51/176	74/184	Dorsett	14 198 14.		
3rd Down Pct.	29.0	40.2	Ogunbowale	13 95 7.		
4th Down: Made/Att 4th Down Pct.	11/19 57.9	10/16 62.5	Jordan Rodgers LG	11 87 7. 10 133 13.		
POSSESSION AVG.	28:07	62.5 31:53	Rodgers LG Rodgers TM	6 83 13.		
TOTAL NET YARDS	3898	5445	0. Howard	9 119 13.		
Avg. Per Game	278.4	388.9	Brown TM	7 72 10.		
Total Plays	821	946	Quitoriano	4 30 7.		
Avg. Per Play	4.7	5.8	Hairston	3 12 4.		
NET YARDS RUSHING Avg. Per Game	1263 90.2	2345 167.5	Schreck Tyr. Johnson TM	2 6 3. 1 8 8.		
Total Rushes	324	480	Camp	1 7 7.		
NET YARDS PASSING	2635	3100	Freeman	1 5 5.		
Avg. Per Game	188.2	221.4	TEAM	283 2902 10.	3 58 16	
Sacked/Yards Lost	34/267	31/186	OPPONENTS	277 3286 11.	9 54t 13	
Gross Yards	2902	3286	* INTERCEPTIONS	No. Yds Avg	Long TD	
Att./Completions	463/283	435/277	Pitre Smith	3 51 17.0 2 33 16.5	29 0 26 0	
Completion Pct. Had Intercepted	61.1 16	63.7 10	Nelson	2 33 16.5 1 33 33.0	26 U 33 O	
PUNTS/AVERAGE	73/48.8	60/47.1	King	1 29 29.0	29 0	
NET PUNTING AVG.	73/43.1	60/40.2	Hughes	1 14 14.0	14 0	
PENALTIES/YARDS	70/523	86/703	Stingley	1 9 9.0	9 0	
FUMBLES/BALL LOST TOUCHDOWNS	17/7 23	23/9 38	Kirksey TEAM	1 0 0.0 10 169 16.9	0 0 33 0	
Rushing	23	19	OPPONENTS	16 270 16.9	73t 3	
Passing	16	13	* PUNTING		B In Lg B	
Returns	0	6	Johnston	73 3564 48.8 43.1	4 30 67 0	
* SCORE BY PERIODS	Q1 Q2 Q3	Q4 OT PTS	TEAM		4 30 67 0	
TEAM	37 75 68	55 0 235	OPPONENTS		6 22 70 0	
OPPONENTS <u>* SCORING</u> TD-Ru-3	67 113 52 Pa-Rt K-PAT	106 6 344 FG S PTS	* PUNT RETURNS King	Ret FC Yds Av 26 15 236 9	.1 31 0	
Fairbairn 0 0	0 0 20/20		Rodgers LG		.0 20 0	
Pierce 5 4	1 0	0 30	Smith	4 0 53 13		
Akins 3 0	3 0	0 18	TEAM		.6 31 0	
N. Collins 2 0	2 0	0 12	OPPONENTS		.1 76t 1	
O. Howard 2 0 Mills 2 2	2 0 0 0	0 12 0 12	* KICKOFF RETURNS Smith	<u>No. Yds Avg</u> 13 273 21.0	Long TD 32 0	
Ch. Moore 2 0	2 0	0 12	Rodgers LG	6 122 20.3	34 0	
Quitoriano 20	2 0	0 12	King	1 50 50.0	50 0	
Burkhead 1 0	1 0	0 6	Ogunbowale	1 21 21.0	21 0	
Cooks 1 0	1 0	06	TEAM	15 344 22.9		
Dorsett 1 0	1 0	0 6	OPPONENTS	28 510 18.2	27 0	
Ogunbowale 1 1 Rodgers LG 1 0	0 0 1 0	0 6 0 6	<u>* FIELD GOALS</u> Fairbairn	1-19 20-29 30-39 40 0/0 5/5 6/7 9	<u>-49 50+</u> /10 5/ 5	
Rodgers TM 1 0	1 0	0 6	TEAM		/10 5/ 5	
Lopez 0 0	0 0	1 2	OPPONENTS	0/010/104/48		
TEAM 23 7	16 0 20/20	25/27 1 235	Fairbairn: (45G,4	3G)(40G,44G,24G)(39G,	23G)(46N,	
		26/30 0 344		,55G,35G)(43G)(30G)(3		
2-Pt Conv: TM 0-3, OP		.1		3,35G)(43G,50G,54G)(2		
SACKS: Hughes 8, R. G. M. Collins 2.5, Cashma		-		(20G,24G,50G)(47G,50)(50G)(48N,29G)(54N)		
Greenard 1.5, Addison)(50G)(48N,29G)(54N)(35G)(43G,42G)(33G,53G		
Ja. Johnson TM 1, Lop				, (,, ())00,000	, , , -,,	
Stingley 1, Booker 0.						
FUM/LOST: Mills 5/2, 1	Rodgers(LG)	5/2, Allen 4	/1, Pierce 4/2, Ak	ins 1/1, King 1/1, Pi	tre 1/0, S. Quessenberry	7 1/0
* DACCING		vda and		+ Toto Tana (1-/T	t Pating	
<u>* PASSING</u> Mills	Att Cmr 373 23	<u>yds Cmp%</u> 31 2440 61.9		nt Int% Long Sack/Los 2 3.2 58 28/ 222	79.2	
Allen		416 416 59.0			60.6	
Driskel	10	6 46 60.0	4.60 1 10.0	0.0 28t 1/ 4	104.6	
Burkhead	1		0.00 0 0.0		39.6	
Dorsett	1	0 0 0.0	0.00 0.0	0, 0, 0/0	39.6	

0.0

61.1

63.7

0.00

6.27

7.55

0.0

3.5 16

3.0 10

54t

0.0 ---

3.5

2.3

0/

34/ 267

31/ 186

283 2902

277 3286

OPPONENTS

Dorsett

TEAM



Page 99

REGULAR SEASON: THE LAST TIME THE TENNESSEE TITANS ...

GAMES WON

WON BY SCORING IN THE LAST TWO MINUTES OF REGULATION

By Titans—Randy Bullock 44-yard FG (0:04 remaining) vs. San Francisco, 12/23/21 (W) By Opponents—Cameron Dicker 43-yard field goal (0:04 remaining), at Los Angeles Chargers, 12/18/22 (L)

WON OVERTIME GAME

By Titans—Tennessee 34, at Indianapolis 31, 10/31/21 (W)

By Opponents—at Kansas City 20, Tennessee 17, 11/6/22 (L)

WON BY 20 OR MORE POINTS

By Titans—at Tennessee 34, Miami 3, 1/2/22 (W) By Opponents—Tennessee 10, at Philadelphia

35, 12/4/22 (L)

WON BY SHUTOUT

By Titans—at Tennessee 20, Jacksonville 0, 12/12/21 (W) By Opponents—at Denver 16, Tennessee 0,

10/13/19 (L)

TEAM SCORING

SCORED 50 POINTS

By Titans—Never in Titans era (since 1999) **By Oilers**—Houston 58, vs. Cleveland 14, 12/9/90 (W) By Opponents—at Houston 57, Tennessee 14,

10/1/17 (L)

SCORED 40 POINTS

By Titans—at Houston 38, Tennessee 41, 1/3/21 (W) By Opponents—Tennessee 7, at Buffalo 41, 9/19/22 (L)

SCORED 20 POINTS IN A QUARTER

By Titans—21 points in second quarter, at Houston, 1/9/22 (W) By Opponents—24 points in third quarter, at Buffalo, 9/19/22 (L)

SCORED 30 POINTS IN A HALF

By Titans—35 points in first half, at Indianapolis, 11/29/20 (W)

By Opponents—38 points in first half, vs. Cleveland, 12/6/20 (L)

SCORED TOUCHDOWNS ON OFFENSE, DEFENSE AND SPECIAL TEAMS

By Titans—One rushing, two interception returns, two punt returns, vs. Jacksonville, 12/30/12 (W)

By Opponents—Four passing, one interception return, two punt returns, at Oakland, 9/29/02 (L)

SCORED A TOUCHDOWN ON FIRST OFFENSIVE POSSESSION

By Titans—Derrick Henry 3-yard run, vs. Jacksonville, 12/11/22 (L)

By Opponents—Joshua Kelley 1-yard run, at Los Angeles Chargers, 12/18/22 (L)

TEAM YARDAGE TOTALS

500 TOTAL NET YARDS

By Titans—at Seattle (532 yards), 9/19/21 (W) By Opponents—vs. Kansas City (530 yards), 11/10/19 (W)

400 TOTAL NET YARDS

By Titans—at Green Bay (408 yards), 11/17/22 (W)

By Opponents—vs. Jacksonville (428 yards), 12/11/22 (L)

TEAM DEFENSE

HELD OPPONENT WITHOUT A TOUCHDOWN

By Titans—at Tennessee 34, Miami 3, 1/2/22 (W)

By Opponents—at Denver 16, Tennessee 0, 10/13/19 (L)

HELD OPPONENT TO 200 OR FEWER NET YARDS OF OFFENSE

By Titans—at Houston (161 yards), 10/30/22 (W)

By Opponents—at Buffalo (187 net yards), 9/19/22 (L)

HELD OPPONENT TO 50 OR FEWER YARDS RUSHING

By Titans—at Houston (43 yards), 10/30/22 (W) By Opponents—at Denver (39 yards), 10/13/19 (L)

HELD OPPONENT TO 100 OR FEWER NET YARDS PASSING

By Titans—at Miami (78 net yards), 10/8/17 (L) By Opponents—at Kansas City (57 net yards), 11/6/22 (L)

SEVEN OR MORE SACKS BY TEAM

By Titans—at Arizona (8 sacks), 12/10/17 (L) By Opponents—at N.Y. Jets (7 sacks), 10/3/21 (L)

SIX OR MORE SACKS BY TEAM

By Titans—vs. Denver (6 sacks), 11/13/22 (W) By Opponents—at Philadelphia (6 sacks), 12/4/22 (L)

FIVE OR MORE SACKS BY TEAM

By Titans—vs. Denver (6 sacks), 11/13/22 (W) By Opponents—at Philadelphia (6 sacks), 12/4/22 (L)

FORCED FIVE OR MORE OPPONENT TURNOVERS

By Titans—vs. N.Y. Jets (4 interceptions, 1 fumble), 12/17/12 (W)

By Opponents—vs. Houston (4 interceptions, 1 fumble), 11/21/21 (L)

FORCED FOUR OR MORE OPPONENT TURNOVERS

By Titans—vs. Jacksonville (4 interceptions, 0 fumbles), 12/12/21 (W)

By Opponents—vs. Jacksonville (1 interception, 3 fumbles), 12/11/22 (L)

SPECIAL TEAMS

KICKOFF RETURNED FOR TOUCHDOWN

By Titans—A.J. Brown (42 yards) at Indianapolis, 11/29/20 (W) By Opponents—Jakeem Grant (102 yards) at Miami, 9/9/18 (L)

OPENING KICKOFF RETURNED FOR TOUCHDOWN

By Titans—Derrick Mason (101 yards) at Cincinnati, 11/18/01 (W) By Opponents—Josh Huff (107 yards) at Philadelphia, 11/23/14 (L)

PUNT RETURNED FOR TOUCHDOWN

By Titans—Darius Reynaud (twice—69 yards and 81 yards) vs. Jacksonville, 12/30/12 (W) By Opponents—Jakeem Grant (74 yards) at Miami, 10/9/16 (W)

FIELD GOAL BLOCKED

By Titans—Denico Autry vs. Miami (Jason Sanders), 1/2/22 (W) By Opponents—Justin Reid, vs. Houston

(Stephen Gostkowski), 10/18/20 (W)

FIELD GOAL BLOCKED, RETURNED FOR TD

By Titans—Tye Smith (63 yards) at Indianapolis (Adam Vinatieri's FG blocked by Dane Cruikshank), 12/1/19 (W)

By Opponents—Rob Morris (68 yards) at Indianapolis (Gary Anderson's FG blocked by Montae Reagor), 12/5/04 (L)

PUNT BLOCKED

By Titans—Tim Shaw vs. Pittsburgh (Drew Butler), 10/11/12 (W)

By Opponents—E.J. Speed, vs. Indianapolis (Trevor Daniel), 11/12/20 (L)

PUNT BLOCKED AND RETURNED FOR TD

By Titans—Jason McCourty vs. Indianapolis (Pat McAfee's punt blocked by Patrick Bailey and recovered in end zone by McCourty), 10/30/11 (W)

By Opponents—T.J. Carrie (6 yards), vs. Indianapolis (Trevor Daniel's punt blocked by E.J. Speed), 11/12/20 (L)

FIVE FIELD GOALS

By Titans—Stephen Gostkowski (6) at Minnesota, 9/27/20 (W)

By Opponents—Nick Folk (5), at New England, 11/28/21 (L)

FOUR FIELD GOALS

By Titans—Randy Bullock vs. Indianapolis, 10/23/22 (W)

By Opponents—Chris Boswell, at Pittsburgh, 12/19/21 (L)

THREE FIELD GOALS

- By Titans—Caleb Shudak (3) vs. Cincinnati, 11/27/22 (L)
- By Opponents—Riley Patterson (3), vs. Jacksonville, 12/11/22 (L)

MEDIA

ROSTERS

REGULAR SEASON: THE LAST TIME THE TENNESSEE TITANS ...

SUCCESSFUL ONSIDE KICK

By Titans—Rob Bironas kicks and Daimion Stafford recovers, vs. Arizona, 12/15/13 (L) **By Opponents**—Connar Barth kicks and Adrian Amos recovers, at Chicago, 11/27/16 (W)

MISSED PAT

By Titans—Josh Lambo, at Green Bay, 11/17/22 (W)

By Opponents— Mason Crosby (kick blocked), at Green Bay, 11/17/22 (W)

TWO-POINT CONVERSIONS

TWO-POINT CONVERSION MADE

By Titans—Chig Okonkwo (pass from Ryan Tannehill) vs. Jacksonville, 12/11/22 (L) **By Opponents**—Aaron Jones (pass from Aaron Rodgers), at Green Bay, 11/17/22 (W)

TWO-POINT CONVERSION FAILED

By Titans—vs. Cleveland (run failed), 12/6/20 (L)

By Opponents—vs. Jacksonville (pass failed, 12/11/22 (L)

INDIVIDUAL OFFENSIVE PERFORMANCES

INDIVIDUAL WITH 200 SCRIMMAGE YARDS

By Titans—Derrick Henry (228 yards) at Houston, 10/30/22 (W) By Opponents—Todd Gurley (276 yards), vs. Los Angeles Rams, 12/24/17 (L)

RUSHING TOUCHDOWN AND RECEIVING TOUCHDOWN

By Titans—Derrick Henry (1 rushing, 1 receiving) at Carolina, 11/3/19 (L) **By Opponents**—Nyheim Hines (1 rushing, 1 receiving), vs. Indianapolis, 11/12/20 (L)

RUSHING TOUCHDOWN AND PASSING TOUCHDOWN

By Titans—Derrick Henry (1 passing, 1 rushing) at Green Bay, 11/17/22 (W)

By Opponents—Trevor Lawrence (3 passing, 1 rushing), vs. Jacksonville, 12/11/22 (L)

INDIVIDUAL RUSHING

200 YARDS RUSHING

By Titans—Derrick Henry (219 yards) at Houston, 10/30/22 (W)

By Opponents—Le'Veon Bell (204 yards) vs. Pittsburgh, 11/17/14 (L)

150 YARDS RUSHING

By Titans—Derrick Henry (219 yards) at Houston, 10/30/22 (W)

By Opponents—Saquon Barkley (164 yards), vs. N.Y. Giants, 9/11/22 (L)

100 YARDS RUSHING

- **By Titans**—Derrick Henry (104 yards) at Los Angeles Chargers, 12/18/22 (L)
- By Opponents—Saquon Barkley (164 yards), vs. N.Y. Giants, 9/11/22 (L)

CONSECUTIVE 100-YARD RUSHING GAMES

By Titans— Derrick Henry vs. Jacksonville, 12/11/22 (L); at Los Angeles Chargers, 12/18/22 (L)

30 OR MORE CARRIES

By Titans—Derrick Henry (32 carries) at Houston, 10/30/22 (W)

By Opponents—Melvin Gordon (32 carries) at San Diego, 11/6/16 (L)

RUSHING PLAY OF 80 OR MORE YARDS

By Titans—Derrick Henry (94 yards) vs. Houston, 10/18/20 (W) By Opponents—Lamar Miller (97 yards), at

Houston, 11/26/18 (L)

RUSHING PLAY OF 50 OR MORE YARDS

By Titans—Derrick Henry (50 yards) vs. Jacksonville, 12/11/22 (L) By Opponents—Saquon Barkley (68 yards), vs. N.Y. Giants, 9/11/22 (L)

THREE TOUCHDOWNS RUSHING

By Titans—Derrick Henry (3) vs. Buffalo, 10/18/21 (W)

By Opponents—Corey Dillon (4) at Cincinnati, 12/4/97 (L)

TWO TOUCHDOWNS RUSHING

By Titans—Derrick Henry (2) at Kansas City, 11/6/22 (L)

By Opponents—Tyrod Taylor (2), vs. Houston, 11/21/21 (L)

INDIVIDUAL PASSING

400 YARDS PASSING

By Titans—Ryan Fitzpatrick (402 yards) vs. Arizona, 12/15/13 (L)

By Opponents—Patrick Mahomes (446 yards), at Kansas City, 11/6/22 (L)

300 YARDS PASSING

By Titans—Ryan Tannehill (333 yards) at Green Bay, 11/17/22 (W)

By Opponents—Justin Herbert (313 yards), at Los Angeles Chargers, 12/18/22 (L)

CONSECUTIVE 300-YARD PASSING GAMES

By Titans—Matt Hasselbeck vs. Baltimore (358 yards), 9/18/11 (W), vs. Denver (311 yards), 9/25/11 (W)

FIVE TOUCHDOWN PASSES

By Titans—Steve McNair vs. Jacksonville, 12/26/99 (W)

By Opponents—Blake Bortles vs. Jacksonville, 12/6/15 (W)

FOUR TOUCHDOWN PASSES

By Titans—Ryan Tannehill at Houston, 1/9/22 (W) **By Opponents**—Josh Allen, at Buffalo, 9/19/22 (L)

50 OR MORE PASS ATTEMPTS

By Titans—Ryan Tannehill (52 att) vs. Houston, 11/21/21 (L)

By Opponents—Patrick Mahomes (68), at Kansas City, 11/6/22 (L)

40 OR MORE PASS ATTEMPTS

By Titans—Ryan Tannehill (52 att) vs. Houston, 11/21/21 (L)

By Opponents—Justin Herbert (42), at Los Angeles Chargers, 12/18/22 (L)

30 OR MORE COMPLETIONS

By Titans—Ryan Tannehill (35 comp) vs. Houston, 11/21/21 (L) By Opponents—Trevor Lawrence (30 comp), vs. Jacksonville, 12/11/22 (L)

NO SACKS ALLOWED

- By Titans—vs. Buffalo, 10/18/21 (W)
- By Opponents-vs. Jacksonville, 12/11/22 (L)

COMPLETION OF 80 OR MORE YARDS

By Titans—Ryan Tannehill (91 yards) at Oakland, 12/8/19 (W) By Opponents—Jared Goff (80 yards), vs. Los Angeles Rams, 12/24/17 (L)

COMPLETION OF 50 OR MORE YARDS

By Titans—Ryan Tannehill (69 and 51 yards) vs. Cincinnati, 11/27/22 (L)

By Opponents—Russell Wilson (66 yards), vs. Denver, 11/13/22 (W)

INDIVIDUAL RECEIVING

200 YARDS RECEIVING

By Titans—Kenny Britt (225 yards) vs. Philadelphia, 10/24/10 (W)

By Opponents—DeAndre Hopkins (238 yards) at Houston, 11/30/14 (L)

150 YARDS RECEIVING

By Titans—A.J. Brown (155 yards) at Indianapolis, 10/31/21 (W) By Opponents—Evan Engram (162 yards), vs. Jacksonville, 12/11/22 (L)

100 YARDS RECEIVING

- **By Titans**—Treylon Burks (111 yards) at Green Bay, 11/17/22 (W)
 - **By Opponents**—Evan Engram (162 yards), vs. Jacksonville, 12/11/22 (L)

CONSECUTIVE 100-YARD RECEIVING GAMES

By Titans—A.J. Brown vs. Kansas City (133 yards), 10/24/21 (W), at Indianapolis (155 yards), 10/31/21 (W)

10 OR MORE RECEPTIONS

- **By Titans**—A.J. Brown (11 rec.) vs. San Francisco, 12/23/21 (W)
- By Opponents—Evan Engram (11 rec.), vs. Jacksonville, 12/11/22 (L)

GAME PREVIEW

Jacksonville, 12/11/22 (

REGULAR SEASON: THE LAST TIME THE TENNESSEE TITANS ...

RECEPTION OF 80 OR MORE YARDS

By Titans—A.J. Brown (91 yards) at Oakland, 12/8/19 (W) By Opponents—Todd Gurley (80 yards), vs.

Los Angeles Rams, 12/24/17 (L)

RECEPTION OF 50 OR MORE YARDS

By Titans—Treylon Burks (51 yards); Derrick Henry (69 yards) vs. Cincinnati, 11/27/22 (L) By Opponents—Jalen Virgil (66 yards), vs. Denver, 11/13/22 (W)

THREE TOUCHDOWN RECEPTIONS

By Titans—Kenny Britt vs. Philadelphia, 10/24/10 (W)

By Opponents—Stefon Diggs, at Buffalo, 9/19/22 (L)

TWO TOUCHDOWN RECEPTIONS

By Titans—Austin Hooper at Green Bay, 11/17/22 (W)

By Opponents—Evan Engram, vs. Jacksonville, 12/11/22 (L)

COMBINED OFFENSIVE PERFORMANCES BY TEAMMATES

100-YARD RUSHER AND 100-YARD RECEIVER IN A GAME

By Titans—Derrick Henry (182 rush.) and Julio Jones (128 rec.) at Seattle, 9/19/21 (W)

By Opponents—AJ Dillon (124 rush.) and Davante Adams (142 rec.), at Green Bay, 12/27/20 (L)

By One Player (Opponent)—Todd Gurley (118 rush. and 158 receiving), vs. Los Angeles Rams, 12/24/17 (L)

100-YARD RUSHER, 100-YARD RECEIVER AND 300-YARD PASSER IN A GAME

By Titans—Derrick Henry (182 rush.), Julio Jones (128 rec.) and Ryan Tannehill (347 pass.) at Seattle, 9/19/21 (W)

By Opponents—Todd Gurley (118 rush. and 158 rec.) and Jared Goff (301 pass.), vs. Los Angeles Rams, 12/24/17 (L)

300-YARD PASSER AND 100-YARD RECEIVER IN A GAME

By Titans— Ryan Tannehill (333 pass.) and Treylon Burks (111 rec.) at Green Bay, 11/17/22 (W)

By Opponents—Trevor Lawrence (368 pass.) and Evan Engram (162 rec.), vs. Jacksonville, 12/11/22 (L)

100-YARD RUSHER AND 300-YARD PASSER IN A GAME

By Titans—Derrick Henry (182 rush.) and Ryan Tannehill (347 pass.) at Seattle, 9/19/21 (W)

By Opponents— Gardner Minshew II (339 pass.) and James Robinson (102 rush.), vs. Jacksonville, 9/20/20 (W)

TWO 100-YARD RUSHERS IN A GAME

By Titans—Dontrell Hilliard (131 yards) and D'Onta Foreman (109), at New England, 11/28/21 (L)

By Opponents—Arian Foster (115 yards) and Ben Tate (104 yards) vs. Houston, 10/23/11 (L)

TWO 100-YARD RECEIVERS IN A GAME

By Titans—Justin Hunter (109 yards) and Kendall Wright (103 yards) at Oakland, 11/24/13 (W)

By Opponents—A.J. Brown (119 rec.) and DeVonta Smith (102 rec.), at Philadelphia, 12/4/22 (L)

INDIVIDUAL DEFENSE

INTERCEPTION RETURNED FOR TOUCHDOWN

By Titans— Andrew Adams (76 yards) against Indianapolis, 10/23/22 (W)

By Opponents—Matt Milano (43 yards), at Buffalo, 9/19/22 (L)

FUMBLE RETURNED FOR TOUCHDOWN

By Titans—Kevin Byard (30 yards) at Jacksonville, 10/10/21 (W)

By Opponents—Yannick Ngakoue (67 yards) vs. Jacksonville, 12/31/17 (W)

SAFETY SCORED

By Titans—Browns quarterback Baker Mayfield sacked in end zone by Cameron Wake, at Cleveland, 9/8/19 (W)

By Opponents—Ryan Tannehill sacked in end zone by Romeo Okwara vs. Detroit, 12/20/20 (W)

THREE INTERCEPTIONS

By Titans—Kevin Byard (3) at Cleveland, 10/22/17 (W)

By Opponents—Glover Quin (3) at Houston, 11/28/10 (L)

TWO INTERCEPTIONS

By Titans—Malcolm Butler (2) vs. Buffalo, 10/13/20 (W) By Opponents—Desmond King (2), vs. Houston, 11/21/21 (L)

THREE SACKS

By Titans—Jeffery Simmons (3.0) at L.A. Rams, 11/7/21 (W)

By Opponents—Chandler Jones (5.0), vs. Arizona, 9/12/21 (L)

POSTSEASON: THE LAST TIME THE TENNESSEE TITANS ...

GAMES WON (PLAYOFFS)

WON BY SCORING IN THE LAST TWO MINUTES

OF REGULATION By Titans—Gary Anderson 46-yard field goal with 0:29 remaining, at Baltimore, 1/3/04 (W)

By Opponents—Evan McPherson 52-yard field goal with 0:00 remaining, vs. Cincinnati, 1/22/22 (L)

WON OVERTIME GAME

By Titans—Tennessee 34, vs. Pittsburgh 31, 1/11/03 (W)

By Opponents—at Buffalo 41, Houston 38, 1/3/93 (L)

WON BY 20 OR MORE POINTS

By Titans/Oilers—Never Happened By Opponents—at New England 35, Tennessee 14, 1/13/18 (L)

WON BY SHUTOUT

By Titans/Oilers—Never Happened By Opponents—Never Happened

TEAM SCORING (PLAYOFFS)

SCORED 50 POINTS

By Titans/Oilers—Never Happened By Opponents—at Oakland 56, Houston 7, 12/21/69 (L)

SCORED 40 POINTS

By Titans/Oilers-Never Happened

By Opponents—at Oakland 41, Tennessee 24, 1/19/03 (L)

SCORED 20 POINTS IN A QUARTER

By Titans—Never in Titans era (since 1999) **By Oilers**—21 points in second quarter, at Buffalo, 1/3/93 (L)

By Opponents—21 points in second quarter, at New England, 1/13/18 (L)

SCORED 30 POINTS IN A HALF

By Titans/Oilers—Never Happened

By Opponents—35 points in second half, at Buffalo, 1/3/93 (L)

SCORED TOUCHDOWNS ON OFFENSE, DEFENSE AND SPECIAL TEAMS

By Titans/Oilers—Never Happened By Opponents—Never Happened

SCORED A TOUCHDOWN ON FIRST OFFENSIVE POSSESSION

By Titans—Anthony Firkser 12-yard pass from Ryan Tannehill, at New England, 1/4/20 (W) **By Opponents**—Bethel Johnson 41-yard pass from Tom Brady, at New England, 1/10/04 (L)

TEAM YARDAGE TOTALS (PLAYOFFS)

500 TOTAL NET YARDS

By Titans/Oilers—Never Happened By Opponents—at Baltimore (530 yards), 1/11/20 (W)

400 TOTAL NET YARDS

By Titans—vs. Pittsburgh (430 yards), 1/11/03 (W)

By Opponents—vs Baltimore (401 yards), 1/10/21 (L)

GAME PREVIEW

MEDIA

POSTSEASON: THE LAST TIME THE TENNESSEE TITANS ...

TEAM DEFENSE (PLAYOFFS)

HELD OPPONENT WITHOUT A TOUCHDOWN

By Titans—Never in Titans era (since 1999) By Oilers—Houston 10, at San Diego 3, 12/24/61 (W) By Opponents—at San Diego 17, Tennessee 6, 1/6/08 (L)

HELD OPPONENT TO 200 OR FEWER NET YARDS OF OFFENSE

By Titans—vs. Baltimore (134 net yards), 1/7/01 (L)

By Opponents—vs. Buffalo (194 net yards), 1/8/00 (W)

HELD OPPONENT TO 50 OR FEWER YARDS RUSHING

By Titans—vs. Baltimore (50 yards), 1/10/09 (L) By Opponents—vs. Kansas City (39 yards), 1/16/94 (L)

HELD OPPONENT TO 100 OR FEWER NET YARDS PASSING

By Titans—vs. Buffalo (97 net yards), 1/8/00 (W)

By Opponents—at Baltimore (83 net yards), 1/11/20 (W)

SEVEN OR MORE SACKS BY TEAM

By Titans/Oilers—vs. Cincinnati (9 sacks), 1/22/22 (L) By Opponents—at New England (8 sacks), 1/13/18 (L)

SPECIAL TEAMS (PLAYOFFS)

KICKOFF RETURNED FOR TOUCHDOWN

By Titans—Derrick Mason (80 yards) at Jacksonville, 1/23/00 (W) By Opponents—Never Happened

RETURNED OPENING KICKOFF FOR TOUCHDOWN

By Titans/Oilers—Never Happened

By Opponents—Never Happened

PUNT RETURNED FOR TOUCHDOWN

By Titans/Oilers—Never Happened

By Opponents—Never Happened

FIELD GOAL BLOCKED

By Titans/Oilers—Never Happened By Opponents—Richard Seymour at New England (Gary Anderson), 1/10/04 (L)

FIELD GOAL BLOCKED, RETURNED FOR TD

By Titans/Oilers—Never Happened

By Opponents—Anthony Mitchell (90 yards) vs. Baltimore (Al Del Greco's FG blocked by Keith Washington), 1/7/01 (L)

PUNT BLOCKED

By Titans—Chris Coleman vs. Baltimore (Kyle Richardson, twice), 1/7/01 (L) By Opponents—Jerry Olsavsky vs. Pittsburgh (Greg Montgomery), 12/31/89 (L)

PUNT BLOCKED AND RETURNED FOR TD By Titans/Oilers—Never Happened

By Opponents-Never Happened

FIVE FIELD GOALS

By Titans/Oilers—Never Happened By Opponents—Never Happened

FOUR FIELD GOALS

By Titans—Al Del Greco at Indianapolis, 1/16/00 (W) By Opponents—Evan McPherson, vs. Cincinnati, 1/22/22 (L)

THREE FIELD GOALS

By Titans—Al Del Greco (4) at Indianapolis, 1/16/00 (W)

By Opponents—Evan McPherson (4), vs. Cincinnati, 1/22/22 (L)

MISSED PAT (KICK)

By Titans/Oilers—Never Happened By Opponents—David Treadwell (Wide Left) at Denver, 1/4/92 (L)

TWO-POINT CONVERSIONS (PLAYOFFS)

TWO-POINT CONVERSION MADE

By Titans/Oilers—Never Happened By Opponents—Plaxico Burress (pass from Hines Ward) vs. Pittsburgh, 1/11/03 (W)

TWO-POINT CONVERSION FAILED

By Titans—vs. Cincinnati (run failed), 1/22/22 (L)

By Opponents—at Baltimore (pass failed), 1/11/20 (W)

INDIVIDUAL OFFENSIVE PERFORMANCES (PLAYOFFS)

INDIVIDUAL WITH 200 SCRIMMAGE YARDS

By Titans—Derrick Henry (202 yards) at Baltimore, 1/11/20 (W)

By Opponents-Never Happened

RUSHING TOUCHDOWN AND RECEIVING TOUCHDOWN

By Titans—Never in Titans era (since 1999) By Oilers—Allen Pinkett at Cleveland, 12/24/88 (W)

By Opponents—James White at New England, 1/13/18 (L)

RUSHING TOUCHDOWN AND PASSING TOUCHDOWN

By Titans—Ryan Tannehill at Baltimore, 1/11/20 (W)

By Opponents—Patrick Mahomes at Kansas City, 1/19/20 (L)

INDIVIDUAL RUSHING (PLAYOFFS)

200 YARDS RUSHING

By Titans/Oilers—Never Happened By Opponents—Never Happened

150 YARDS RUSHING

By Titans—Derrick Henry (195 yards) at Baltimore, 1/11/20 (W)

By Opponents—Paul Lowe (165 yards) vs. Los Angeles Chargers, 1/1/61 (W)

100 YARDS RUSHING

By Titans—Derrick Henry (195 yards) at Baltimore, 1/11/20 (W)

By Opponents—Lamar Jackson (136 yards), vs. Baltimore, 1/10/21 (L)

CONSECUTIVE 100-YARD RUSHING GAMES

By Titans—Derrick Henry at New England (182 yards), 1/4/20 (W), at Baltimore (195 yards), 1/11/20 (W)

30 OR MORE CARRIES

By Titans—Derrick Henry (30) at Baltimore, 1/11/20 (W) By Opponents—Never Happened

RUSHING PLAY OF 80 OR MORE YARDS

By Titans/Oilers—Never Happened By Opponents—Never Happened

RUSHING PLAY OF 50 OR MORE YARDS

By Titans—Derrick Henry (66 yards) at Baltimore, 1/11/20 (W) By Opponents—Never Happened

THREE TOUCHDOWNS RUSHING

By Titans/Oilers—Never Happened By Opponents—Never Happened

TWO TOUCHDOWNS RUSHING

- By Titans—Steve McNair at Oakland, 1/19/03 (L)
- **By Opponents**—Antowain Smith vs. Buffalo, 1/8/00 (W)

INDIVIDUAL PASSING (PLAYOFFS)

400 YARDS PASSING

By Titans/Oilers—Never Happened By Opponents—Kurt Warner (414 yards) vs. St. Louis, 1/30/00 (L)

300 YARDS PASSING

- **By Titans**—Steve McNair (338 yards) vs. Pittsburgh, 1/11/03 (W)
 - **By Opponents**—Joe Burrow (348 yards), vs. Cincinnati, 1/22/22 (L)

CONSECUTIVE 300-YARD PASSING GAMES Playoffs:

By Titans/Oilers—Never Happened

STATISTICS

POSTSEASON: THE LAST TIME THE TENNESSEE TITANS ...

FIVE TOUCHDOWN PASSES

By Titans/Oilers—Never Happened By Opponents—Daryle Lamonica (6) at Oakland, 12/21/69 (L)

FOUR TOUCHDOWN PASSES

- By Titans—Never in Titans era (since 1999) By Oilers—Warren Moon at Buffalo, 1/3/93 (L)
- **By Opponents**—Frank Reich at Buffalo, 1/3/93 (L)

50 OR MORE PASS ATTEMPTS

By Titans—Never in Titans era (since 1999) **By Oilers**—Warren Moon (50 att) at Buffalo, 1/3/93 (L)

By Opponents—Lamar Jackson (59 att), at Baltimore, 1/11/20 (W)

40 OR MORE PASS ATTEMPTS

By Titans—Kerry Collins (42 att) vs. Baltimore, 1/10/09 (L) **By Opponents**—Lamar Jackson (59 att), at Baltimore, 1/11/20 (W)

30 OR MORE COMPLETIONS

By Titans—Never in Titans era (since 1999) **By Oilers**— Warren Moon (32 comp) vs. Kansas City, 1/16/94 (L)

By Opponents—Lamar Jackson (31 comp), at Baltimore, 1/11/20 (W)

NO SACKS ALLOWED

By Titans—at Baltimore, 1/3/04 (W) By Opponents—at New England, 1/4/20 (W)

COMPLETION OF 80 OR MORE YARDS

- By Titans/Oilers—Never Happened
- By Opponents—Never Happened

COMPLETION OF 50 OR MORE YARDS

By Titans—Never in Titans era (since 1999) **By Oilers**— Dan Pastorini (71 yards) at New England, 12/31/78 (L)

By Opponents—Joe Burrow (57 yards), vs. Cincinnati, 1/22/22 (L)

INDIVIDUAL RECEIVING (PLAYOFFS)

200 YARDS RECEIVING

By Titans/Oilers—Never Happened By Opponents—Never Happened

150 YARDS RECEIVING

By Titans/Oilers—Never Happened By Opponents—Isaac Bruce (162 yards) vs. St. Louis, 1/30/00 (L)

100 YARDS RECEIVING

By Titans—A.J. Brown (142 yards) vs. Cincinnati, 1/22/22 (L) **By Opponents**—Ja'Marr Chase (109 yards), vs. Cincinnati, 1/22/22 (L)

CONSECUTIVE 100-YARD RECEIVING GAMES

By Titans—Never in Titans era (since 1999) By Oilers—Ernest Givins at Denver (111 yards), 1/4/92 (L), at Buffalo (117 yards), 1/3/93 (L)

10 OR MORE RECEPTIONS

By Titans—Justin Gage (11 rec.) vs. Baltimore, 1/10/09 (L)

By Opponents—Danny Amendola (11 rec.) at New England, 1/13/18 (L)

RECEPTION OF 80 OR MORE YARDS

By Titans/Oilers—Never Happened By Opponents—Never Happened

RECEPTION OF 50 OR MORE YARDS

By Titans—Never in Titans era (since 1999) By Oilers—Ken Burrough (71 yards) at New England, 12/31/78 (L)

By Opponents—Ja'Marr Chase (57 yards), vs. Cincinnati, 1/22/22 (L)

THREE TOUCHDOWN RECEPTIONS

By Titans/Oilers—Never Happened By Opponents—Andre Reed at Buffalo, 1/3/93 (L)

TWO TOUCHDOWN RECEPTIONS

By Titans/Oilers—Corey Davis at New England, 1/13/18 (L)

By Opponents—Tyreek Hill, at Kansas City, 1/19/20 (L)

COMBINED OFFENSIVE PERFORMANCES BY TEAMMATES (PLAYOFFS)

100-YARD RUSHER AND 100-YARD RECEIVER IN A GAME

By Titans/Oilers—Never Happened By Opponents—Lamar Jackson (136 rush.) and Marquise Brown (109 rec.), vs. Baltimore, 1/10/21 (L)

100-YARD RUSHER, 100-YARD RECEIVER AND 300-YARD PASSER IN A GAME

By Titans/Oilers—Never Happened By Opponents—Lamar Jackson (143 rush.), Lamar Jackson (365 pass.) and Marquis Brown (126 rec.), at Baltimore, 1/11/20 (W)

300-YARD PASSER AND 100-YARD RECEIVER IN A GAME

By Titans—Steve McNair (338 pass.) and Frank Wycheck (123 rec.) vs. Pittsburgh, 1/11/03 (W) **By Opponents**—Joe Burrow (348 pass.) and Ja'Marr Chase (109 rec.), vs. Cincinnati, 1/22/22 (L)

100-YARD RUSHER AND 300-YARD PASSER IN A GAME

By Titans/Oilers-Never Happened

By Opponents—Lamar Jackson (143 rush. and 365 pass.), at Baltimore, 1/11/20 (W)

TWO 100-YARD RUSHERS IN A GAME

By Titans/Oilers—Never Happened By Opponents—Hewritt Dixon (144 yards) and Pete Banaszak (116 yards) at Oakland, 12/31/67 (L)

TWO 100-YARD RECEIVERS IN A GAME

By Titans—Never in Titans era (since 1999) **By Oilers**—Mike Barber (112 yards) and Ken Burrough (103 yards) at Miami, 12/24/78 (W) **By Opponents**—Chris Chambers (121 yards) and Vincent Jackson (114 yards) at San Diego, 1/6/08 (L)

INDIVIDUAL DEFENSE (PLAYOFFS)

INTERCEPTION RETURNED FOR TOUCHDOWN

By Titans—Logan Ryan (9 yards) at New England, 1/4/20 (W) By Opponents—Will Demps (56 yards), at Baltimore, 1/3/04 (W)

- FUMBLE RETURNED FOR TOUCHDOWN
 - By Titans/Oilers—Never Happened
 - By Opponents-Never Happened

SAFETY SCORED

By Titans—Josh Evans and Jason Fisk (sacked Mark Brunell), at Jacksonville, 1/23/00 (W) By Opponents— Dan Pastorini ran out of the End Zone, at Miami, 12/24/78 (W)

THREE INTERCEPTIONS

By Titans—Never in Titans era (since 1999) **By Oilers**—Vernon Perry (4*) at San Diego, 12/29/79 (W)

By Opponents—Never Happened

TWO INTERCEPTIONS

By Titans—Never in Titans era (since 1999) By Oilers—Bubba McDowell vs. N.Y. Jets, 12/29/91 (W) By Opponents—Johnny Robinson vs. Dallas Texans, 12/23/62 (L)

THREE SACKS

By Titans—Jeffery Simmons vs. Cincinnati, 1/22/22 (L)

By Opponents—Willie McGinest at New England, 1/10/04 (L)

STATISTICS

MEDIA

TEAM NOTES

LAST TIME IN A SEASON THE TITANS ...

TEAM OFFENSE

Ranked 1st in Overall Offense — 1990 Ranked 1st in Rushing Offense — 1967 (AFL) Ranked 1st in Passing Offense — 1992

TEAM DEFENSE

Ranked 1st in Overall Defense — 2000 Ranked 1st in Rushing Defense — 2003 Ranked 1st in Passing Defense — 2000

GAMES WON (REGULAR SEASON)

10 Wins — 2021 (12-5) **11 Wins** — 2021 (12-5) **12 Wins** — 2021 (12-5) **13 Wins** — 2008 (13-3)

ADVANCED IN PLAYOFFS

Wild Card Round — 2021 Divisional Round — 2021 Conference Championship — 2019 Super Bowl — 1999

RUSHING

1,000 Yards — Derrick Henry (1,303), 2022 1,500 Yards — Derrick Henry (2,027), 2020 2,000 Yards — Derrick Henry (2,027), 2020 300 Attempts — Derrick Henry (378), 2020 400 Attempts — Eddie George (403), 2000 10 Touchdowns — Derrick Henry (12), 2022 15 Touchdowns — Derrick Henry (17), 2020

PASSING

3,000 Yards — Ryan Tannehill (3,734), 2021 3,500 Yards — Ryan Tannehill (3,734), 2021 4,000 Yards — Warren Moon (4,690), 1991 400 Attempts — Ryan Tannehill (531), 2021 500 Attempts — Ryan Tannehill (531), 2021 600 Attempts — Warren Moon (655), 1991 20 Touchdowns — Ryan Tannehill (21), 2021 30 Touchdowns — Ryan Tannehill (33), 2020 90.0 Passer Rating — Ryan Tannehill (106.5), 2020 100.0 Passer Rating — Ryan Tannehill (106.5), 2020

RECEIVING

80 Receptions — Delanie Walker (94), 2015
90 Receptions — Delanie Walker (94), 2015
100 Receptions — Haywood Jeffires (100), 1991
1,000 Yards — A.J. Brown (1,075), 2020
1,500 Yards — Charlie Hennigan (1,546), 1964
10 Touchdowns — A.J. Brown (11), 2020
15 Touchdowns — Bill Groman (17), 1961

SCORING

100 Points — Randy Bullock (120), 2021
110 Points — Randy Bullock (120), 2021
120 Points — Randy Bullock (120), 2021
130 Points — Ryan Succop (136), 2017
30 Field Goals — Ryan Succop (35), 2017
35 Field Goals — Ryan Succop (35), 2017
10 Touchdowns — Derrick Henry (12), 2022
15 Touchdowns — Derrick Henry (17), 2020

DEFENSE

7 Interceptions — Kevin Byard (8), 2017 8 Interceptions — Kevin Byard (8), 2017 9 Interceptions — Mike Reinfeldt (12), 1979 10 Interceptions — Mike Reinfeldt (12), 1979 10 Sacks — Harold Landry III (12), 2021 12 Sacks — Harold Landry III (12), 2021 14 Sacks — Jevon Kearse (14.5), 1999 150 Tackles — Wesley Woodyard (172), 2017 175 Tackles — Keith Bulluck (180), 2002 200 Tackles — Gregg Bingham (212), 1980

TITANS RECORDS AT A GLANCE

Team record holders in major statistical categories

SCORING

Points (Game) — 30 by Billy Cannon (5 TDs) at N.Y. Titans, 12/10/61 Points (Season) — 136 by Al Del Greco, 1998; by Ryan Succop, 2017 Points (Career) — 1,060 by Al Del Greco, 1991-00 Touchdowns (Game) — 5 by Billy Cannon at N.Y. Titans, 12/10/61 Touchdowns (Season) — 19 by Earl Campbell, 1979 Touchdowns (Career) — 80 by Derrick Henry, 2016-22 Field Goals (Game) — 8 by Rob Bironas at Hou., 10/21/07 Field Goals (Season) — 36 by Al Del Greco, 1998 Field Goals (Career) — 246 by Al Del Greco, 1991-00

RUSHING

Rushing Yards (Game) — 250 by Derrick Henry at Hou., 1/3/21 Rushing Yards (Season) — 2,027 by Derrick Henry, 2020 Rushing Yards (Career) — 10,009 by Eddie George, 1996-03 Rushing Touchdowns (Game) — 4 by Earl Campbell vs. Mia., 11/20/78; Lorenzo White vs. Cle., 12/9/90; Derrick Henry vs. Jax, 12/6/18 Rushing Touchdowns (Season) — 19 by Earl Campbell, 1979 Rushing Touchdowns (Career) — 77 by Derrick Henry, 2016-22

PASSING

Passing Yards (Game) — 527 by Warren Moon at K.C., 12/16/90
Passing Yards (Season) — 4,690 by Warren Moon, 1991
Passing Yards (Career) — 33,685 by Warren Moon, 1984-93
Passing Touchdowns (Game) — 7 by George Blanda vs. N.Y. Titans, 11/19/61
Passing Touchdowns (Season) — 36 by George Blanda, 1961

Passing Touchdowns (Career) — 196 by Warren Moon, 1984-93 Passer Rating (Game) — 158.3 by Chris Chandler at Cin., 9/24/95 Passer Rating (Season) — 117.5 by Ryan Tannehill, 2019 Passer Rating (Career) — 100.5 by Ryan Tannehill, 2019-22

RECEIVING

Receptions (Game) — 13 (three times, last by Drew Bennett at Oak., (12/19/04)

Receptions (Season) — 101 by Charlie Hennigan, 1964 Receptions (Career) — 542 by Ernest Givins, 1986-94 Receiving Yards (Game) — 272 by Charlie Hennigan at Bos., 10/13/61 Receiving Yards (Season) — 1,746 by Charlie Hennigan, 1961 Receiving Yards (Career) — 7,935 by Ernest Givins, 1986-94 Receiving Touchdowns (Game) — 3 (17 times, last by Kenny Britt vs. Phi., 10/24/10) Receiving Touchdowns (Season) — 17 by Bill Groman, 1961 Receiving Touchdowns (Career) — 51 by Charlie Hennigan, 1960-66

PUNTING

Punts (Game) — 11 (twice by Rich Camarillo, last at Pit., 12/3/95) Punts (Season) — 96 by Rich Camarillo, 1994 Punts (Career) — 923 by Brett Kern, 2009-21

PUNT RETURNS

Punt Return Yards (Game) — 160 by Darius Reynaud vs. Jax., 12/30/12 Punt Return Average (Season) — 15.4 by Billy Johnson, 1977 Punt Return Average (Career) — 13.2 by Billy Johnson, 1974-80

KICKOFF RETURNS

Kickoff Return Yards (Game) — 240 by Bobby Jancik at Oak., 12/22/63

Kickoff Return Average (Season) — 31.7 by Darius Jennings, 2018 Kickoff Return Average (Career) — 26.5 by Bobby Jancik, 1962-67

INTERCEPTIONS

Interceptions (Game) — 3 (nine times, last by Kevin Byard at Cle., 10/22/17) Interceptions (Season) — 12 by Freddy Glick, 1963; by Mike Reinfeldt, 1979 Interceptions (Career) — 45 by Jim Norton, 1960-68

SACKS

Sacks (Game) — 4 (five times, last by William Fuller vs. Pit., 11/28/93) Sacks (Season) — 17 by Elvin Bethea, 1973 Sacks (Career) — 105 by Elvin Bethea, 1968-83

TENNESSEE TITANS 2022 PARTICIPATION CHART

GAME PREVIEW

					NE93																
Player	9/11 NYG	9/19 @Buf		10/2 @Ind	10/9 @Was	10/23 Ind	10/30 @Hou	11/6 @KC	11/13 Den	11/17 @GB	11/27 Cin	12/4 @Phi	12/11 Jax	12/18 @LAC	12/24 Hou	12/29 Dal	1/7-8 @Jax	GP	Season GS	Totals DNP	1
dams, Andrew	Х	Х	IA	DB	Р	DB	Р	S	S	S	S	S	S	S				11	9	0	
deniyi, Ola	OLB	Р	IA	IA	IA	IR	IR	IR	IR	IR	IR	Р	IA	X				3	1	0	
madi, Ugo	Р	Р	IA	IA	IA	IA	IA	Х	Х	Х	Х	Х	Х	X				2	0	0	
nenih, David	PS	Х	Х	Х	Х	Х	Х	Х	Х	Х	Х	Х	Х	X				0	0	0	
clair, Anthony	Х	Х	Х	Х	Х	Х	Х	PS	PS	PS	Х	Х	Х	X				0	0	0	
utry, Denico	Р	Р	Р	OLB	OLB	OLB	Р	OLB	OLB	OLB	IA	IA	IA	IA				10	6	0	-
very, Tre	Р	СВ	Р	Р	DNP	Р	Р	Р	Р	Р	Р	Р	IA	IA				11	1	1	
asham, Tarell	Х	X	Х	X	Х	Х	X	X	X	X	X	X	P	P				2	0	0	
oard, C.J.	X	X	X	X	X	PS	PS	PS	P	P	P	P	IA	IR				4	Ő	Õ	
rewer, Aaron	LG	LG	LG	LG	LG	LG	LG	LG	LG	C	Ċ	LG	LG	LG				14	14	Ő	
rooks. Nate	X	PS	PS	PS	PS	X	X	X	X	X	X	X	X	X				0	0	0	
,																		-	-	-	
rown, Kyron	X	X	X	Х	X	PS	PS	PS	PS	PS	PS	PS	PS	PS				0	0	0	
Sullock, Randy	Р	Р	Р	Р	Р	Р	Р	Р	Р	IA	IA	Р	Р	Р				12	0	0	
lurks, Treylon	Р	WR	Ρ	WR	IR	IR	IR	IR	Р	WR	Р	WR	IA	IA				8	4	0	
yard, Kevin	S	S	S	S	S	S	S	S	S	S	S	S	S	S				14	14	0	
ampbell, Chance	IR	IR	IR	IR	IR	IR	IR	IR	IR	IR	IR	IR	IR	IR				0	0	0	
annon, Trenton	Р	Р	IR	IR	IR	IR	IR	IR	IR	IR	IR	IR	IR	IR				2	0	0	
arter, Shyheim	Х	Х	Х	Х	PS	PS	PS	PS	PS	Х	Х	Х	Х	X				0	0	0	
arter, Tory	FB	P	FB	FB	P	IA	IA	IA	P	P	P	P	X	X				9	3	Õ	
hestnut, Julius	IA	IA	IA	X	PS	PS	PS	PS	PS	PS	PS	P	P	P				3	0	0	
lark, Le'Raven	X	X	XP	IA	<u>РЗ</u> Р	P	<u>РЗ</u> Р	P3 P	<u>РЗ</u> Р	PO	<u>РЗ</u> Р	 Р	TE	P				10	1	0	_
,							•	•												-	
ole, Dylan	P	P	P	LB	LB	LB	LB	Р	P	P	LB	LB	LB	LB				14	8	0	
Conley, Chris	X	Х	X	X	X	X	Р	P	IA	X	PS	PS	Р	P				4	0	0	
Cox, Morgan	Р	Р	Р	Р	Р	Р	Р	Р	Р	Р	Р	Р	Р	P				14	0	0	
unningham, Zach	ILB	ILB	ILB	IA	IA	IA	ILB	ILB	IR	IR	IR	IR	IR	IR				5	5	0	
aley, Dennis	Р	Р	LT	LT	LT	LT	LT	LT	LT	LT	LT	LT	LT	LT				14	12	0	
avis, Nate	RG	RG	RG	RG	IA	IA	RG	RG	RG	RG	RG	RG	RG	RG				12	12	0	
iLauro, Christian	X	X	PS	PS	X	X	X	X	X	X	X	X	X	X				0	0	Õ	
upree, Bud	OLB	OLB	IA	OLB	IA	OLB	OLB	OLB	IA	IA	OLB	OLB	OLB	OLB				10	10	0	
dwards Jr., Mario	X	X	X	P	P	P	P	P	DE	P	DE	DE	DE	DE				11	5	0	
	 P		 P	 Р	P	P	 Р	P	P										1	0	
arley, Caleb		CB	-		•		•			IR	IR	IR	IR	IR				9		-	
itzpatrick, Dez	PS	PS	PS	PS	Р	PS	PS	PS	PS	PS	PS	PS	PS	PS				1	0	0	
ulton, Kristian	CB	IA	CB	CB	CB	CB	CB	CB	IA	CB	CB	CB	IA	IA				10	10	0	
ibbens, Jack	Х	PS	PS	PS	PS	PS	PS	PS	PS	PS	PS	PS	Р	P				2	0	0	
Gordon, Josh	PS	Р	Р	PS	PS	Х	Х	Х	Х	Х	Х	Х	Х	X				2	0	0	
Green, Gerri	Х	PS	PS	PS	PS	PS	Х	Х	Х	Х	Х	Х	Х	Х				0	0	0	_
land, Da'Shawn	Р	IR	IR	IR	IR	IR	IR	IR	IR	IR	IR	IR	IR	IR				1	0	0	
laskins, Hassan	Р	Р	Р	Р	Р	Р	Р	Р	Р	Р	Р	IA	IA	Р				12	0	0	
larris, Davontae	Х	х	Х	Х	Х	Х	Х	Х	Х	Р	PS	Р	Р	Р				4	0	0	
lenry, Derrick	RB	RB	RB	RB	RB	RB	RB	RB	RB	RB	RB	RB	RB	RB				14	14	0	
Hilliard, Dontrell	P	IA	P	P	P	RB	P	P	P	P	P	P	P	IR				12	1	0	
logan, Kevin	x	X	X	X	X	X	X	X	X	X	X	X	X	PS				0	0	0	
0 /	P	P	P	P	WR	P	WR	WR	P	P	P	iA	iR	IR				11		0	
Hollister, Cody			-																3	-	
looker, Amani	S	S	S	IA	IA	S	S	IA	IA	IA	S	S	DB	IA				8	8	0	
looper, Austin	Р	Р	Р	Р	Р	Р	Р	TE	Р	Р	Р	TE	Р	P				14	2	0	
ludson, Tommy	IR	IR	IR	IR	Х	Х	Х	Х	Х	Х	Х	Х	Х	X				0	0	0	
ackson, Chris	PS	Р	IR	IR	IR	IR	IR	IR	IR	IR	IR	IR	IR	IR				1	0	0	
ackson, Theo	PS	PS	PS	IA	Х	Х	Х	Х	Х	Х	Х	Х	Х	X				0	0	0	
ohnson Jr., Lonnie	IA	Р	Ρ	Р	Р	Р	Р	Р	Р	IR	IR	IR	IR	P				9	0	0	
ones, Ben	С	С	С	С	С	С	С	С	С	IA	IA	С	С	С				12	12	0	
ones, Jamarco	IA	IA	IR	IR	IR	IR	IR	IR	IR	IR	IR	IR	IR	IR				0	0	0	-
ones, Joe	P	P	P	P	IA	IA	P	P	P	P	P	P	P	P				12	0	Ő	
ones, Naquan	IA	P	P	P	P	P	IA	P	P	IA	IA	IA	P	NT				9	1	0	
alu, Joshua	P	Р	Р	Р	S	P	IA	DB	Р	P	P	P	Р	P				13	2	0	
,			-									-	-								
insey, Mason	PS	PS	PS	PS	PS	P	PS	PS	PS	PS	PS	PS	PS	P				2	0	0	
ambo, Josh	Х	Х	Х	X	X	Х	X	Х	X	Р	Х	X	Х	X				1	0	0	
andry III, Harold	IR	IR	IR	IR	IR	IR	IR	IR	IR	IR	IR	IR	IR	IR				0	0	0	
evin, Corey	Р	Р	Ρ	Р	Р	Р	Р	Р	Р	P	Р	Р	Р	P				14	0	0	
ewan, Taylor	LT	LT	IR	IR	IR	IR	IR	IR	IR	IR	IR	IR	IR	IR				2	2	0	
ong Jr., David	ILB	ILB	ILB	ILB	ILB	ILB	ILB	ILB	ILB	ILB	ILB	ILB	IR	IR				12	12	0	
labin, Greg	X	X	X	X	X	X	X	X	X	P	P	PS	P	P				4	0	0	-
lcCreary, Roger	CB	CB	CB	CB	CB	CB	CB	CB	CB	CB	ĊВ	CB	ĊB	СВ				14	14	Ő	
lcKinley, Takk	Х	PS	Х	X	X	X	X	X	X	X	Х	X	X	X				0	0	0	
lcCloud, Zach	X	X	Х	Х	Х	X	Х	Х	Х	X	Х	Х	Х	PS				0	0	0	
lcMath, Racey	IR	IR	IR	IR	IR	IR	IR	IR	IR	IR	IR	IR	P	P				2	0	0	_
litchell, Terrance	Х	Х	Ρ	CB	CB	Р	Р	Р	CB	P	IA	Р	CB	CB				11	5	0	
lolden, Elijah	IR	IR	IR	IR	IR	IR	IR	IR	CB	IA	Р	IA	IR	IR				2	1	0	
loore Jr., A.J.	Р	IR	IR	IR	IR	IR	IR	IR	IR	IR	IR	IR	IR	IR				1	0	0	
lurchison, Larrell	PS	PS	PS	PS	PS	PS	P	P	P	P	IA	P	X	X				5	Õ	Õ	
lewman, Xavier	PS	PS	PS	PS	PS	PS	PS	PS	PS	PS	PS	PS	PS	PS					0	0	
,							PS PS		PS PS	PS	PS PS	PS PS	PS	PS				0	0	0	
dukoya, Thomas	PS	PS	PS	PS	PS	PS		PS										-	-	-	
)konkwo, Chig	Р	Р	Р	TE	P	TE	Р	TE	TE	TE	P	Р	Р	TE				14	6	0	
)kuayinonu, Sam	PS	PS	PS	PS	Р	IA	Р	IA	Р	P	Р	IA	PS	PS				5	0	0	
arker, Steven	Х	Х	Х	Х	Х	PS	PS	Х	Х	Х	Х	Х	Х	X				0	0	0	
		PS	PS	PS	PS	PS	PS	PS	PS	PS	PS	PS	PS	PS				0	0	0	

TENNESSEE TITANS 2022 PARTICIPATION CHART

	9/11	9/19	9/25	10/2	10/9	10/23	10/30	11/6	11/13	11/17	11/27	12/4	12/11	12/18	12/24	12/29	1/7-8		Season	Totals	
Player		@Buf		@Ind	@Was		@Hou	-	Den	@GB	Cin	@Phi		@LAC	Hou	Dal	@Jax	GP	GS	DNP	IA
Petit-Frere, Nicholas	RT	RT	RT	RT	RT	RT	RT	RT	RT	RT	RT	RT	RT	RT				14	14	0	0
Philips, Kyle	Р	Р	IA	Р	Р	IA	IR	IR	IR	IR	IR	IR	IR	IR				4	0	0	2
Rader, Kevin	PS	PS	Р	Р	Р	Р	Р	Р	Р	IA	TE	Р	TE	Р				11	2	0	1
Radunz, Dillon	Р	Р	DNP	Р	RG	RG	Р	Ρ	DNP	LG	LG	Р	DNP	Р				11	4	3	0
Ray, Wyatt	Х	Х	Р	IA	PS	PS	PS	PS	PS	PS	PS	PS	Х	Х				1	0	0	1
Reid, John	Х	Х	Х	Х	Х	Х	Х	Х	Х	Х	Х	Х	Р	DB				2	1	0	0
Rice, Monty	PUP	PUP	PUP	PUP	Р	Р	Р	Ρ	ILB	ILB	Р	Р	LB	LB				10	4	0	0
Roberson Jr., Reggie	эΧ	Х	Х	Х	Х	Х	Х	Х	Х	X	Х	PS	PS	PS				0	0	0	0
Roos, Jordan	PS	PS	Р	Р	Р	Р	IA	IA	IA	DNP	DNP	IA	Х	IA				4	0	2	5
Rupcich, Andrew	PS	PS	PS	PS	PS	PS	PS	PS	PS	PS	PS	PS	PS	PS				0	0	0	0
Schobert, Joe	Х	Х	Х	Р	Р	Р	PS	PS	PS	OLB	IA	Р	Р	Х				6	1	0	1
Shudak, Caleb	PUP	PUP	PUP	PUP	PUP	PUP	PUP	PUP	PUP	PUP	Р	Х	PS	PS				1	0	0	0
Simmons, Jeffery	DT	DT	DT	DT	DT	DT	DT	DT	IA	DT	DT	DT	DT	DT				13	13	0	1
Smith, Andre	Х	Х	Х	Х	Х	Х	Х	Х	Х	PS	Р	PS	PS	Р				2	0	0	0
Smith, Eric	Х	Х	Х	Х	Х	Х	PS	PS	PS	X	PS	PS	Х	Х				0	0	0	0
Stonehouse, Ryan	Р	Р	Р	Р	Р	Р	Р	Р	Р	Р	Р	Р	Р	Р				14	0	0	0
Strong, Kevin	Р	Р	Р	Р	Р	Р	Р	IA	DE	Р	Р	Р	Р	Р				13	1	0	1
Swaim, Geoff	TE	TE	TE	TE	TE	Р	TE	TE	TE	Р	TE	TE	Р	TE				14	11	0	0
Tannehill, Ryan	QB	QB	QB	QB	QB	QB	IA	IA	QB	QB	QB	QB	QB	QB				12	12	0	2
Tart, Teair	NT	NT	NT	NT	NT	NT	NT	NT	NT	NT	NT	NT	NT	IA				13	13	0	1
Thompson, Josh	Х	Х	Х	Х	Х	Р	Р	Р	IR	IR	IR	IR	Р	Р				5	0	0	0
Tuszka, Derrek	IA	IA	OLB	Х	Х	Х	Х	Х	Х	X	Х	Х	Х	Х				1	1	0	2
Walker, DeMarcus	DE	DE	DE	Р	Р	Р	DE	Р	Р	DE	Р	Р	Р	Р				14	5	0	0
Ward, Jonathan	Х	Х	Х	Х	Х	Х	Х	Х	Х	X	Х	Х	Х	PS				0	0	0	0
Weaver, Rashad	Р	Р	OLB	Р	OLB	Р	IA	Р	Р	Р	Р	Р	Р	Р				13	2	0	1
Westbrook-Ikhine, Nick	WR	WR	WR	Р	WR	WR	WR	Р	WR	WR	WR	Р	WR	WR				14	11	0	0
Willis, Malik	DNP	Р	DNP	DNP	DNP	Р	QB	QB	Р	DNP	DNP	Р	DNP	Р				7	2	7	0
Woods, Robert	WR	WR	WR	Р	WR	WR	WR	P	WR	WR	WR	WR	WR	WR				14	12	0	0
Woodside, Logan	PS	PS	PS	PS	PS	PS	DNP	DNP	PS	PS	PS	PS	Х	X				0	0	2	0

Starters indicated by position (QB, RB, ILB, etc.); P = played but did not start; DNP = active but did not play; IA = inactive for game; PS = practice squad; PS-I = practice squad injured; P/SUS = practice squad/suspended; X = not on roster; IR = injured reserve; SUS = reserve/suspended; NFI = non-football illness; PUP = physically unable to perform

2022 TENNESSEE TITANS TRANSACTIONS

January 1

Activated from Reserve/COVID-19 - DE DENICO AUTRY, OLB BUD DUPREE, CB **BUSTER SKRINE** Activated from practice squad reserve/COVID-19 - WR CODY HOLLISTER Released from the practice squad - WR CALEB SCOTT January 3 Activated from reserve/COVID-19 - LB JAYON BROWN, WR JULIO JONES, T January 25 KENDALL LAMM Activated from practice squad reserve/COVID-19 - CB BRIEAN BODDY-CALHOUN NATE HALL Placed on injured reserve - TE MYCOLE PRUITT February 8 Placed on practice squad reserve/COVID-19 - T PAUL ADAMS January 4 Waived - CB CHRIS JONES, LB JOE JONES February 14 Released from the practice squad - DB SHYHEIM CARTER, DB RODNEY CLEMONS, WR GOLDEN TATE February 22 Placed on reserve/COVID-19 - LB MONTY RICE January 5 February 23 Signed from the Seattle Seahawks practice squad - TE RYAN IZZO Designated to return to practice - RB DERRICK HENRY March 10 Signed to the practice squad - DE Da'SHAWN HAND January 6 Signed to the practice squad - CB CHRIS JONES, LB JOE JONES March 15 January 8 Waived - RB JEREMY McNICHOLS March 16 Signed to the active roster from the practice squad - DE KEVIN STRONG Activated from the practice squad to the active roster standard elevation - DE March 17 Da'SHAWN HAND, RB JORDAN WILKINS January 10 March 18 Activated from reserve/COVID-19 - LB MONTY RICE Activated from practice squad reserve/COVID-19 - T PAUL ADAMS Released from the practice squad - T PAUL ADAMS March 21 January 11 Signed to the practice squad - RB JEREMY McNICHOLS Placed on practice squad reserve/COVID-19 - RB JORDAN WILKINS Signed to future contracts - LB KOBE JONES, DB CHRIS WILLIAMSON March 22 January 17 Designated to return to practice - FB TORY CARTER Activated from practice squad reserve/COVID-19 - RB JORDAN WILKINS March 23 January 19 Placed on reserve/COVID-19 - CB GREG MABIN January 21 Activated from reserve/injured, designated for return - RB DERRICK HENRY March 25 Activated from the practice squad to the active roster standard elevation - CB CHRIS JONES

January 24 Signed to future contracts - S JAMAL CARTER, T CHRISTIAN DILAURO, TE AUSTIN FORT, OL DERWIN GRAY, QB KEVIN HOGAN, WR CODY HOLLISTER, LB JOE JONES, WR MASON KINSEY, C DANIEL MUNYER, G JORDAN ROOS, OLB TUZAR SKIPPER Activated from reserve/COVID-19 - CB GREG MABIN January 25

Signed to future contracts - DB SHYHEIM CARTER, S RODNEY CLEMONS, LB NATE HALL February 8 Hired as passing game coordinator - TIM KELLY Hired as inside linebackers coach - BOBBY KING February 14 Signed as free agent - DE Da'SHAWN HAND February 22 Signed as free agent - WR JOSH MALONE February 23 Signed as free agent - OLB JUSTIN LAWLER March 10 Terminated vested veterans - T KENDALL LAMM, RODGER SAFFOLD III Waived - RB DARRYNTON EVANS March 15

Terminated vested veteran - CB JACKRABBIT JENKINS <u>March 16</u> Terminated vested veteran with Post-June 1 designation - WR JULIO JONES <u>March 17</u> Signed as unrestricted free agent - OL JAMARCO JONES

March 16 Signed as unrestricted free agents - RB TRENTON CANNON, C BEN JONES, TE GEOFF SWAIM, RB JORDAN WILKINS March 21

Signed as free agent - TE AUSTIN HOOPER Signed as unrestricted free agent - S A.J. MOORE JR. Terminated vested veteran - C COREY LEVIN

March 22

Signed as unrestricted free agent - CB BUSTER SKRINE Signed as free agent - C COREY LEVIN March 23

Traded - a sixth-round pick in the 2023 NFL Draft to the Los Angeles Rams for ${\bf WR}$ ${\bf ROBERT}$ ${\bf WOODS}$

Signed as unrestricted free agent - LB DYLAN COLE

Signed as unrestricted free agent - RB DONTRELL HILLIARD Hired as assistant special teams coach - CHASE BLACKBURN GAME PREVIEW

TEAM NOTES

PLAYER NOTES

	2022 TENNESSEE TIT	ANS TRANSACTIONS
>	Elevated to offensive assistant - KYLAN BUTLER	Signed as free agents – CB TERRELL BONDS, C/G WILLIE WRIGHT
GAME PREVIEW	Elevated to defensive line assistant - CLINTON McMILLAN	August 5
Ш	March 30	Waived from reserve/injured with an injury settlement – DB CHRIS WILLIAMSON
Ř	Signed as unrestricted free agent - K RANDY BULLOCK April 4	August 9 Waived – CB KENNETH GEORGE JR.
ш	Signed as unrestricted free agent - OLB OLA ADENIYI	Waived – CB KEINE IN GEORGE SK. Waived injured – S MICHAEL GRIFFIN II
Z	g	Signed as free agents – S ELIJAH BENTON, S ADRIAN COLBERT
G	April 7	August 12
	Waived - T BRANDON KEMP April 27	Terminated vested veteran from reserve/injured with an injury settlement – C DANIEL MUNYER
	Exercised the fifth-year option - DT JEFFERY SIMMONS	August 13
	April 28	Waived – CB TERRELL BONDS, WR BRANDON LEWIS
	Traded - WR A.J. BROWN to the Philadelphia Eagles for their 2022 first-round pick	Signed as free agents – CB DEANTE BURTON, TE DAVID WELLS
	(18th overall) and their 2022 third-round pick (101st overall) Drafted - WR TREYLON BURKS (first round, 18th overall)	August 15 Waived from reserve/injured with an injury settlement – S MICHAEL GRIFFIN II
ഗ	Traded - a 2022 first-round pick (26th overall) and a 2022 third-round pick (101st	August 16
TEAM NOTES	overall) to the N.Y. Jets for their 2022 second-round pick (35th overall), their 2022	Terminated vested veterans – CB DEANTE BURTON, WR JOSH MALONE, RB
Ö	third-round pick (69th overall) and their fifth-round pick (163rd overall) April 29	JORDAN WILKINS Waived – S ELIJAH BENTON, DT HASKELL GARRETT, OL CARSON GREEN
	Drafted - CB ROGER McCREARY (second round, 35th overall), OL NICHOLAS	Claimed – DB LONNIE JOHNSON JR. off waivers from the Kansas City Chiefs
A.	PETIT-FRERE (third round, 69th overall)	August 17
Ë	Traded - a 2022 third-round pick (90th overall) and a 2022 fifth-round pick (169th	Waived – TE BRILEY MOORE
	overall) to the Las Vegas Raiders for their 2022 third-round pick (86th overall) Drafted - QB MALIK WILLIS (third round, 86th overall)	Traded – a conditional 2024 seventh-round pick to the Las Vegas Raiders for S
	April 30	TYREE GILLESPIE
	Drafted - RB HASSAN HASKINS (fourth round, 131st overall), TE CHIG	August 22
	OKONKWO (fourth round, 143rd overall), WR KYLE PHILIPS (fifth round, 163rd overall), S THEO JACKSON (sixth round, 204th overall), LB CHANCE CAMPBELL	Waived injured – CB SHAKUR BROWN, DB SHYHEIM CARTER Waived – WR TERRY GODWIN
	(sixth round, 219th overall)	Terminated vested veteran – OLB JUSTIN LAWLER
S	Terminated vested veteran - QB KEVIN HOGAN	Waived from reserve/injured with an injury settlement – DB SHYHEIM CARTER
벁	May 2 Waived TEAUSTIN FORT LENATE HALL LE KORE JONES OUR TUZAR	August 23
9	Waived - TE AUSTIN FORT, LB NATE HALL, LB KOBE JONES, OLB TUZAR SKIPPER	Placed on reserve/physically unable to perform – K CALEB SHUDAK August 24
Ω.	May 9	Waived from reserve/injured with an injury settlement – CB SHAKUR BROWN
Щ	Signed as free agent - CB GREG MABIN	Placed on reserve/physically unable to perform – LB MONTY RICE
PLAYER NOTES	<u>May 12</u> Signed - fourth-round choice RB HASSAN HASKINS, fifth-round choice KYLE	Traded – a 2024 sixth-round pick to the Philadelphia Eagles for DB UGO AMADI and a 2024 seventh-round pick
0	PHILIPS, sixth-round choice THEO JACKSON and sixth-round choice CHANCE	August 30
	CAMPBELL	Terminated vested veterans – RB TRENTON CANNON, S ADRIAN COLBERT, WR
	May 13 Signed undrafted free agents - OLB DAVID ANENIH, CB TRE AVERY, RB JULIUS	CODY HOLLISTER, LB JOE JONES, P BRETT KERN, CB GREG MABIN Waived – OLB DAVID ANENIH, T CHRISTIAN DILAURO, WR DEZ FITZPATRICK,
	CHESTNUT, DT HASKELL GARRETT, LB JACK GIBBENS, S MICHAEL GRIFFIN	LB JACK GIBBENS, S TYREE GILLESPIE, G HAYDEN HOWERTON, CB CHRIS
	II, G HAYDEN HOWERTON, WR BRANDON LEWIS, T JALEN MCKENZIE,	JACKSON, S THEO JACKSON, WR MASON KINSEY, T JALEN MCKENZIE,
	C/G XAVIER NEWMAN, TE THOMAS ODUKOYA, DE SAM OKUAYINONU, DE JAYDEN PEEVY, WR REGGIE ROBERSON JR., T ANDREW RUPCICH, K CALEB	DT LARRELL MURCHISON, C/G XAVIER NEWMAN, TE THOMAS ODUKOYA, DE SAM OKUAYINONU, DE JAYDEN PEEVY, WR REGGIE ROBERSON JR., G
	SHUDAK, P RYAN STONEHOUSE, CB TRE SWILLING	JORDAN ROOS, T ANDREW RUPCICH, CB TRE SWILLING, TE DAVID WELLS,
\leq		QB LOGAN WOODSIDE, C/G WILLIE WRIGHT
EDIA	Placed on injured reserve - S JAMAL CARTER Signed as free agents - CB KENNETH GEORGE JR., DL DeMARCUS WALKER	Waived injured – TE TOMMY HUDSON Traded – a 2024 fifth-round pick to the Carolina Panthers for OL DENNIS DALEY
M	May 18	and a 2024 seventh-round pick
	Signed - first-round choice WR TREYLON BURKS	August 31
	May 20 Signed - third-round choice OL NICHOLAS PETIT-FRERE	Signed to the practice squad – OLB DAVID ANENIH, RB TRENTON CANNON, WR DEZ FITZPATRICK, CB CHRIS JACKSON, S THEO JACKSON, LB JOE JONES,
	May 24	WR MASON KINSEY, DT LARRELL MURCHISON, C/G XAVIER NEWMAN, TE
	Signed - fourth-round choice TE CHIG OKONKWO	THOMAS ODUKOYA, DE SAM OKUAYINONU, DE JAYDEN PEEVY, WR REGGIE
	June 1 Terminated vested veteran - TE RYAN IZZO	ROBERSON JR., G JORDAN ROOS, T ANDREW RUPCICH, TE DAVID WELLS and QB LOGAN WOODSIDE
	Signed as free agent - WR JUWAN GREEN	Placed on injured reserve – WR RACEY McMATH
	June 6	Signed as free agent – WR CODY HOLLISTER
S	Waived - OL DERWIN GRAY	September 1 Released from the practice squad – WR RECOIF PORERSON IR TE DAVID
STATISTICS	Claimed - OL CARSON GREEN off waivers from the Houston Texans June 13	Released from the practice squad – WR REGGIE ROBERSON JR., TE DAVID WELLS
ST	Terminated vested veteran from injured reserve - S JAMAL CARTER	Signed to the practice squad – WR JOSH GORDON, TE KEVIN RADER
Ę	July 22	September 2
E	Signed – second-round choice CB ROGER McCREARY July 23	Placed on injured reserve – OLB HAROLD LANDRY III Claimed – OLB DERREK TUSZKA off waivers from the Pittsburgh Steelers
00	Waived – DB RODNEY CLEMONS	September 9
	Signed as a free agent – DB JOSHUA KALU	Placed on injured reserve – LB CHANCE CAMPBELL, CB ELIJAH MOLDEN
	Signed – third-round choice QB MALIK WILLIS Declared physically unable to perform – TE TOMMY HUDSON, LB MONTY RICE, K	September 10 Activated from the practice squad to the active roster standard elevation – RB
	CALEB SHUDAK	TRENTON CANNON, LB JOE JONES
	July 27	September 12
	Placed on reserve/retired - CB BUSTER SKRINE	Signed to the active roster from the practice squad – RB TRENTON CANNON , LB
	<u>July 28</u> Waived – WR JUWAN GREEN	JOE JONES Signed to the practice squad – LB JACK GIBBENS
S	Signed as a free agent – WR TERRY GODWIN	September 13
Ш	July 29	Placed on injured reserve – DE Da'SHAWN HAND, S A.J. MOORE JR.
ST	Signed as a free agent – CB SHAKUR BROWN August 1	Signed to the practice squad – DB NATE BROOKS September 15
ROSTERS	Moved from physically unable to perform to the active roster – TE TOMMY HUDSON	Practice squad OLB DAVID ANENIH signed to the Pittsburgh Steelers active roster
	August 3	Signed to the practice squad – OLB GERRI GREEN
	Placed on injured reserve – C DANIEL MUNYER Waived injured – DB CHRIS WILLIAMSON	September 16 Signed to the active roster from the practice squad – CB CHRIS JACKSON
		Signed to the active roster from the practice squar - CD CRKIS JACKSON
		•

GAME PREVIEW

TEAM NOTES

PLAYER NOTES

2022 TENNESSEE TITANS TRANSACTIONS

2022 TENNESSEE TIT	ANS TRANSACTIONS
Signed to the practice squad – OLB TAKK McKINLEY	November 12
September 19 Activated from the practice squad to the active roster standard elevation – WR JOSH	Placed on injured reserve – LB ZACH CUNNINGHAM, DB JOSH THOMPSON Activated from injured reserve to the active roster – WR TREYLON BURKS, CB
GORDON	ELIJAH MOLDEN
September 21 Placed on injured reserve – RB TRENTON CANNON, CB CHRIS JACKSON	Activated from the practice squad to the active roster standard elevation – WR C.J. BOARD, DT LARRELL MURCHISON
Signed – DB ANDREW ADAMS from the Pittsburgh Steelers practice squad	November 15
Signed – CB TERRANCE MITCHELL from the New England Patriots practice squad	Placed on injured reserve – CB CALEB FARLEY
Practice squad OLB TAKK McKINLEY signed to the Los Angeles Rams active roster	Signed to the active roster from the practice squad – LB JOE SCHOBERT, DT
Signed to the practice squad – T CHRISTIAN DILAURO September 22	LARRELL MURCHISON Released from the practice squad – CB SHYHEIM CARTER, T ERIC SMITH
Placed on injured reserve – OL JAMARCO JONES	Signed to the practice squad – CB DAVONTAE HARRIS, K JOSH LAMBO, CB
Signed to the active roster from the practice squad – TE KEVIN RADER	GREG MABIN, LB ANDRE SMITH
Signed to the practice squad – OLB WYATT RAY September 24	November 16 Waived – WR CHRIS CONLEY
Placed on injured reserve – T TAYLOR LEWAN	Signed to the active roster from the practice squad – K JOSH LAMBO
Signed to the active roster from the practice squad – OLB WYATT RAY	November 17
Activated from the practice squad to the active roster standard elevation – WR JOSH	Placed on injured reserve – DB LONNIE JOHNSON JR.
GORDON, G JORDAN ROOS September 26	Signed to the active roster from the practice squad – WR C.J. BOARD Activated from the practice squad to the active roster standard elevation – CB
Waived – OLB DERREK TUSZKA	DAVONTAE HARRIS, CB GREG MABIN
Signed – DE MARIO EDWARDS JR. from the Jacksonville Jaguars practice squad	November 21
<u>September 27</u> Signed – T Le'RAVEN CLARK from the Philadelphia Eagles practice squad	Waived – K JOSH LAMBO Released from the practice squad – TE ANTONY AUCLAIR
Released from the practice squad – OLB GERRI GREEN	Signed to the practice squad – WR CHRIS CONLEY, T ERIC SMITH
Signed to the practice squad – LB JOE SCHOBERT	November 22
September 28	Designated to return to practice – K CALEB SHUDAK November 26
Signed to the practice squad – OLB GERRI GREEN October 1	Activated from reserve/physically unable to perform to the active roster – K CALEB
Waived – RB JULIUS CHESTNUT	SHUDAK
Signed to the active roster from the practice squad – G JORDAN ROOS	Activated from the practice squad to the active roster standard elevation – CB GREG
Activated from the practice squad to the active roster standard elevation – S THEO JACKSON, LB JOE SCHOBERT	MABIN, LB ANDRE SMITH November 29
October 3	Signed to the practice squad – WR REGGIE ROBERSON JR.
Signed to the practice squad – RB JULIUS CHESTNUT	November 30
<u>October 4</u> Waived – OLB WYATT RAY	Designated to return to practice – OLB OLA ADENIYI December 3
Signed to the active roster from the practice squad – DE SAM OKUAYINONU	Waived – K CALEB SHUDAK
Released from the practice squad – T CHRISTIAN DILAURO	Activated from injured reserve to the active roster - OLB OLA ADENIYI
Signed to the practice squad – CB SHYHEIM CARTER	Activated from the practice squad to the active roster standard elevation – RB
Waived from injured reserve – TE TOMMY HUDSON October 5	JULIUS CHESTNUT, CB DAVONTAE HARRIS December 5
Designated to return to practice – LB MONTY RICE	Placed on injured reserve – WR CODY HOLLISTER
October 6	Signed as free agent – OLB TARELL BASHAM
Signed to the practice squad – OLB WYATT RAY October 8	December 6 Relieved of his duties – EXECUTIVE VICE PRESIDENT/GENERAL MANAGER
Placed on injured reserve – WR TREYLON BURKS	JON ROBINSON
Activated from reserve/physically unable to perform – LB MONTY RICE	Waived – FB TORY CARTER, DE SAM OKUAYINONU
Activated from the practice squad to the active roster standard elevation – WR DEZ FITZPATRICK, LB JOE SCHOBERT	Released from the practice squad – OLB WYATT RAY, T ERIC SMITH Signed to the practice squad – K CALEB SHUDAK
October 11	December 7
Practice squad S THEO JACKSON signed to the Minnesota Vikings active roster	Placed on injured reserve – CB ELIJAH MOLDEN
October 17 Disead on injured recence OLB OLA ADENIXI	Signed – CB JOHN REID from the Atlanta Falcons practice squad Designated to return to practice – WR RACEY McMATH, DB JOSH THOMPSON
Placed on injured reserve – OLB OLA ADENIYI Released from the practice squad – WR JOSH GORDON	Designated to return to practice – with the ET weight and the B Soon Thown Son
Signed to the practice squad – WR C.J. BOARD	Signed to the practice squad – DE SAM OKUAYINONU
October 18	December 10
Signed – DB JOSH THOMPSON from the Jacksonville Jaguars' practice squad Released from the practice squad – DB NATE BROOKS	Waived – DT LARRELL MURCHISON, G JORDAN ROOS Placed on injured reserve – LB DAVID LONG JR.
Signed to the practice squad – CB KYRON BROWN, S STEVEN PARKER	Signed to the active roster from the practice squad – WR CHRIS CONLEY, LB
October 22	JACK GIBBENS, CB GREG MABIN
Activated from the practice squad to the active roster standard elevation – WR MASON KINSEY, LB JOE SCHOBERT	Activated from injured reserve to the active roster – WR RACEY McMATH, DB JOSH THOMPSON
October 24	Activated from the practice squad to the active roster standard elevation – RB
Released from the practice squad – OLB GERRI GREEN	JULIUS CHESTNUT, CB DAVONTAE HARRIS
Signed to the practice squad – T ERIC SMITH October 25	Practice squad QB LOGAN WOODSIDE signed to the Atlanta Falcons active roster December 12
Placed on injured reserve – WR KYLE PHILIPS	Waived – OLB OLA ADENIYI, LB JOE SCHOBERT
Signed – WR CHRIS CONLEY from the Kansas City Chiefs practice squad	December 13
October 29 Activited from the practice equal to the active regtor standard elevation DT	Signed to the practice squad – QB KEVIN HOGAN, LB ZACH McCLOUD, G JORDAN ROOS
Activated from the practice squad to the active roster standard elevation – DT LARRELL MURCHISON, QB LOGAN WOODSIDE	December 14
October 31	Designated to return to practice – LB ZACH CUNNINGHAM
Waived - DB UGO AMADI	Signed to the practice squad – RB JONATHAN WARD
Released from the practice squad – S STEVEN PARKER Signed to the practice squad – TE ANTONY AUCLAIR	December 15 Designated to return to practice – DB LONNIE JOHNSON JR.
November 2	Designated to retain to practice – DB LONNE SOUNDON SN.
Designated to return to practice – CB ELIJAH MOLDEN	Placed on injured reserve – WR C.J. BOARD, RB DONTRELL HILLIARD
November 5 Activated from the practice squad to the active roster standard elevation – \mathbf{DT}	Signed to the active roster from the practice squad – RB JULIUS CHESTNUT , CB DAVONTAE HARRIS , G JORDAN ROOS
Activated from the practice squad to the active roster standard elevation – DT LARRELL MURCHISON, QB LOGAN WOODSIDE	Activated from injured reserve to the active roster – DB LONNIE JOHNSON JR.
November 9	Activated from the practice squad to the active roster standard elevation - WR
Designated to return to practice – WR TREYLON BURKS	MASON KINSEY, LB ANDRE SMITH

DE

NT

DT

ILB

ILB

СВ

S

S

ł

I

СВ

OLB

OLB

95

93

98

48

56

53

96

21

31

37

26

TENNESSEE TITANS UNOFFICIAL DEPTH CHART

OFFENSE

WR TE LT C RG RT TE WR OB	15 81 71 55 60 64 <u>78</u> 87 2 17	Nick Westbrook-Ikhine Austin Hooper Dennis Daley Aaron Brewer Ben Jones Nate Davis Nicholas Petit-Frere Geoff Swaim Robert Woods Rvan Tannehill	16 85 61 75 62 70 61 86 19 7	Treylon Burks Chig Okonkwo Le'Raven Clark Dillon Radunz Corey Levin Jordan Roos Le'Raven Clark Kevin Rader Chris Conley Malik Willis	13	Racey McMath
QB RB	17 22	Ryan Tannehill Derrick Henry	7 <u>25</u>	<u>Malik Willis</u> Hassan Haskins	<u>36</u>	Julius Chestnut

DEFENSE

DeMarcus Walker	94	Mario Edwards Jr.		
Teair Tart	90	Naquan Jones		
Jeffery Simmons	97	Kevin Strong		
Bud Dupree	99	Rashad Weaver		
Monty Rice	42	Joe Jones		
Dylan Cole	<u>50</u>	Jack Gibbens		
Denico Autry	57	Tarell Basham		
Roger McCreary	<u>30</u>	Tre Avery	23	John Reid
			38	Davontae Harris
Kevin Byard	28	Joshua Kalu	20	Lonnie Johnson Jr.
Amani Hooker	47	Andrew Adams	<u>29</u>	Josh Thompson
Kristian Fulton	39	Terrance Mitchell	32	Greg Mabin
		ODECIAL TEAMS		
		<u>SPECIAL TEAMS</u>		

K	14	Randy Bullock
ко	14	Randy Bullock
P	4	Ryan Stonehouse
н	4	Ryan Stonehouse
PR	2	Robert Woods
KOR	25	Hassan Haskins
S	46	Morgan Cox

Rookies are underlined As of Dec. 19, 2022

4	Ryan Stonehouse
4	Duan Stanahaura

- <u>Ryan Stonehouse</u> 4
- 14 Randy Bullock
- 17 Ryan Tannehill
- 37 Amani Hooker
- Julius Chestnut <u>36</u>
- 60 Ben Jones

Randy BULLOCK (BULL-luck); TREYLON Burks (TRAY-lin); Kevin BYARD (BY-urd); HASSAN Haskins (huh-SAAN); Joshua KALU (kuh-LOO); Chig OKONKWO (oh-KAHN-kwoh); Nicholas PETIT-FRERE (puh-TEET FRAIR); Dillon RADUNZ (RAY-dinz); Ryan TANNEHILL (TAN-uh-hill); TEAIR Tart (tee-AIR); Nick Westbrook-IKHINE (uh-KEEN-ay)

TITANS PRONUNCIATION GUIDE

CLICK HERE FOR AN AUDIO PRONUNCIATION GUIDE

ROSTERS

STATISTICS

Derrick Henry

Austin Hooper

		TENNESSEE TIT.	ANS RO	OSTER BY EXPERI	ENCE		
<u>13TH YEAR</u>		<u>6TH YEAR</u>		<u>3RD YEAR</u>		ROOKIE DRAFT PI	CKS
Morgan Cox	LS	Tarell Basham	OLB	Aaron Brewer	G/C	Treylon Burks	WR
		Dylan Cole	LB	Kristian Fulton	CB	Chance Campbell (IR)	LB
<u>11TH YEAR</u>		Zach Cunningham (IR)	LB	Cody Hollister (IR)	WR	Hassan Haskins	RB
Randy Bullock	K	Joe Jones	LB	Chris Jackson (IR)	CB	Roger McCreary	CB
Ben Jones	С	Greg Mabin	CB	John Reid	DB	Chig Okonkwo	TE
Ryan Tannehill	QB	DeMarcus Walker	DL	Jordan Roos	G	Nicholas Petit-Frere	OL
				Teair Tart	DT	Kyle Philips (IR)	WR
<u>10TH YEAR</u>		5TH YEAR		Nick Westbrook-Ikhine	WR	Malik Willis	QB
Robert Woods	WR	Trenton Cannon (IR)	RB				
		Da'Shawn Hand (IR)	DE	2ND YEAR		ROOKIE FREE AGE	INTS
<u>9TH YEAR</u>		Davontae Harris	CB	Caleb Farley (IR)	CB	Tre Avery	CB
Denico Autry	OLB	Dontrell Hilliard (IR)	RB	Naquan Jones	DT	Julius Chestnut	RB
Taylor Lewan (IR)	Т	Jamarco Jones (IR)	OL	Racey McMath	WR	Jack Gibbens	LB
Terrance Mitchell	CB	Harold Landry III (IR)	OLB	Elijah Molden (IR)	CB	Ryan Stonehouse	Р
		A.J. Moore Jr. (IR)	S	Kevin Rader	TE	Josh Thompson	DB
<u>8TH YEAR</u>				Dillon Radunz	OL		
Chris Conley	WR	<u>4TH YEAR</u>		Monty Rice	LB	As of Dec. 19, 2022	
Bud Dupree	OLB	C.J. Board (IR)	WR	Rashad Weaver	OLB		
Mario Edwards Jr.	DL	Dennis Daley	OL				
Geoff Swaim	TE	Nate Davis	G				
		Amani Hooker	S				
<u>7TH YEAR</u>		Lonnie Johnson Jr.	DB				
Andrew Adams	DB	Joshua Kalu	DB				
Kevin Byard	S	Corey Levin	C/G				
Le'Raven Clark	Т	David Long Jr. (IR)	LB				
Derrick Henry	DD	leffer (Cimmone	DT				

	ITANO DOO		DALT DOUND
IENNESSEE I	IIANS RUS	IERBID	RAFT ROUND

DT

DE

RB

ΤE

Jeffery Simmons Kevin Strong

ROUND 1			ROUND 4			UNDRAFTED		
Player	Pos.	Year	Player	Pos.	Year	Player	Pos.	Year
Treylon Burks	WR	2022	Hassan Haskins	RB	2022	Tre Avery	CB	2022
Caleb Farley (IR)	CB	2021	Chig Okonkwo	TE	2022	Julius Chestnut	RB	2022
Jeffery Simmons	DT	2019	Rashad Weaver	OLB	2021	Jack Gibbens	LB	2022
Bud Dupree	OLB	2015 (Pit)	John Reid	DB	2020 (Hou)	Ryan Stonehouse	Р	2022
Taylor Lewan (IR)	Т	2014	Amani Hooker	S	2019	Josh Thompson	DB	2022 (Jax)
Ryan Tannehill	QB	2012 (Mia)	Da'Shawn Hand (IR)	DE	2018 (Det)	Naquan Jones	DT	2021
-			Ben Jones	С	2012 (Hou)	Aaron Brewer	G/C	2020
ROUND 2						Teair Tart	DT	2020
Player	Pos.	Year	ROUND 5			Nick Westbrook-Ikhine	WR	2020
Roger McCreary	CB	2022	Player	Pos.	Year	Kevin Strong	DE	2019 (Det)
Dillon Radunz	Т	2021	Kyle Philips (IR)	WR	2022	Dontrell Hilliard (IR)	RB	2018 (Cle)
Kristian Fulton	CB	2020	Davontae Harris	CB	2018 (Cin)	Joshua Kalu	DB	2018
Lonnie Johnson Jr.	DB	2019 (Hou)	Jamarco Jones (IR)	OL	2018 (Sea)	A.J. Moore Jr. (IR)	S	2018 (NE)
Harold Landry III (IR)	OLB	2018	Randy Bullock	K	2012 (Hou)	Kevin Rader	TE	2018 (GB)
Zach Cunningham (IR)	ILB	2017 (Hou)				C.J. Board (IR)	WR	2017 (Bal)
DeMarcus Walker	DL	2017 (Den)	ROUND 6			Dylan Cole	ILB	2017 (Hou)
Derrick Henry	RB	2016	Player	Pos.	Year	Cody Hollister (IR)	WR	2017 (NE)
Mario Edwards Jr.	DL	2015 (Oak)	Chance Campbell (IR)	LB	2022	Joe Jones	LB	2017 (Dal)
Robert Woods	WR	2013 (Buf)	Dennis Daley	OL	2019 (Car)	Greg Mabin	CB	2017 (TB)
			David Long Jr. (IR)	LB	2019	Jordan Roos	G	2017 (Sea)
ROUND 3			Trenton Cannon (IR)	RB	2018 (NYJ)	Andrew Adams	DB	2016 (NYG)
Player	Pos.	Year	Corey Levin	C/G	2017	Denico Autry	OLB	2014 (Oak)
Nicholas Petit-Frere	OL	2022				Morgan Cox	LS	2010 (Bal)
Malik Willis	QB	2022	ROUND 7					
Elijah Molden (IR)	CB	2021	Player	Pos.	Year	As of Dec. 19, 2022		
Monty Rice	ILB	2021	Racey McMath	WR	2021			
Nate Davis	OL	2019	Chris Jackson (IR)	CB	2020			
Tarell Basham	OLB	2017 (Ind)	Geoff Swaim	TE	2015 (Dal)			
Kevin Byard	S	2016	Terrance Mitchell	CB	2014 (Dal)			
Le'Raven Clark	Т	2016 (Ind)						
Austin Hooper	TE	2016 (Atl)						
Chris Conley	WR	2015 (KC)						

GAME PREVIEW

TEAM NOTES

PLAYER NOTES

MEDIA

	HOW THE TENNESSEE TITANS WERE BUILT											
YEAR	DRAFTEES (16)	TRADES/WAIVERS (5)										
YEAR 2022	 WR Treylon Burks (1) CB Roger McCreary (2) OL Nicholas Petit-Frere (3a) QB Malik Willis (3b) RB Hassan Haskins (4a) TE Chig Okonkwo (4b) 	TEAustin Hooper (FA)CBTre Avery (FA)RBJulius Chestnut (FA)LBJack Gibbens (FA)PRyan Stonehouse (FA)DLDeMarcus Walker (FA)DBJoshua Kalu (FA)	WR Robert Woods (T-LAR) DB Lonnie Johnson Jr. (W-KC) OL Dennis Daley (T-CAR)									
		TEKevin Rader (FA)DBAndrew Adams (FA)CBTerrance Mitchell (FA)DEMario Edwards Jr. (FA)TLe'Raven Clark (FA)WRChris Conley (FA)DBJosh Thompson (FA)CBDavontae Harris (FA)CBGreg Mabin (FA)OLBTarell Basham (FA)CBJohn Reid (FA)										
2021	OL Dillon Radunz (2) LB Monty Rice (3a) OLB Rashad Weaver (4b) WR Racey McMath (6a)	DLDenico Autry (UFA-IND)LSMorgan Cox (UFA-BAL)OLBBud Dupree (UFA-PIT)DTNaquan Jones (FA)GJordan Roos (FA)KRandy Bullock (FA)LBJoe Jones (FA)LBDylan Cole (FA)DEKevin Strong (FA)	C/G Corey Levin (W-NYJ)									
2020	CB Kristian Fulton (2)	 G/C Aaron Brewer (FA) DT Teair Tart (FA) WR Nick Westbrook-Ikhine (FA) TE Geoff Swaim (FA) 										
2019	DT Jeffery Simmons (1) G Nate Davis (3) S Amani Hooker (4)		QB Ryan Tannehill (T-MIA)									
2016	RB Derrick Henry (2c) S Kevin Byard (3)	C Ben Jones (UFA-HOU)										

As of Dec. 19, 2022

TENNESSEE TITANS POSITIONAL ROSTER - OFFENSE

QUA	RTERBACKS (2)								
17	Tannehill, Ryan	QB	6-4	217	7/27/88	11	Texas A&M	Big Spring, Texas	T (MIA)-'19
7	Willis, Malik	QB	6-1	219	5/25/99	R	Liberty	Atlanta, Ga.	D3b-'22
	NING BACKS (3)								
36	Chestnut, Julius	RB	5-11	228	10/26/00	R	Sacred Heart	Bowie, Md.	FA-'22
25	Haskins, Hassan	RB	6-2	228	11/26/99	R	Michigan	St. Louis, Mo.	D4a-'22
22	Henry, Derrick	RB	6-3	247	1/4/94	7	Alabama	Yulee, Fla.	D2c-'16
WIDE	ERECEIVERS (6)								
16	Burks, Treylon	WR	6-2	225	3/23/00	R	Arkansas	Warren, Ark.	D1-'22
19	Conley, Chris	WR	6-3	205	10/25/92	8	Georgia	Dallas, Georgia	FA-'22
13	McMath, Racey	WR	6-3	217	6/14/99	2	Louisiana State	New Orleans, La.	D6a-'21
15	Westbrook-Ikhine, Nick		6-2	211	3/21/97	3	Indiana	Lake Mary, Fla.	FA-'20
2	Woods, Robert	WR	6-0	195	4/10/92	10	Southern California	Gardena, Calif.	T (LAR)-'22
2	woods, Nobert	VVIX	0-0	100	4/10/32	10	oounern oamornia	Gardena, Gain.	
<u>TIGH</u>	<u>T ENDS (4)</u>								
81	Hooper, Austin	TE	6-4	254	10/29/94	7	Stanford	San Mateo, Calif.	FA-'22
85	Okonkwo, Chig	TE	6-3	238	9/8/99	R	Maryland	Powder Springs, Ga.	D4b-'22
86	Rader, Kevin	TE	6-4	250	4/26/95	2	Youngstown State	Pittsburgh, Pa.	FA-'22
87	Swaim, Geoff	TE	6-4	260	9/16/93	8	Texas	Chico, Calif.	FA-'20
	<u>TERS (2)</u>	~			7/0/00		o .		
60	Jones, Ben	C	6-3	308	7/2/89	11	Georgia	Brent, Ala.	UFA (HOU)-'16
62	Levin, Corey	C/G	6-4	307	8/12/94	4	Chattanooga	Dacula, Ga.	FA-'21
GUA	RDS (4)								
55	Brewer, Aaron	G/C	6-1	295	10/28/97	3	Texas State	Dallas, Texas	FA-'20
64	Davis, Nate	G	6-3	316	9/23/96	4	Charlotte	Ashburn, Va.	D3-'19
75	Radunz, Dillon	OL	6-6	301	3/28/98	2	North Dakota State	Becker, Minn.	D2-'21
70	Roos, Jordan	G	6-3	302	7/6/93	3	Purdue	Celina, Texas	FA-'21
TAC	<u> (LES (3)</u>								
61	Clark, Le'Raven	Т	6-5	319	4/22/93	7	Texas Tech	Bryan, Texas	FA-'22
71	Daley, Dennis	OL	6-6	326	8/7/96	4	South Carolina	Columbia, S.C.	T (CAR)-'22
78	Petit-Frere, Nicholas	OL	6-5	316	9/15/99	R	Ohio State	Tampa, Fla.	D3a-'22
	<u>G SNAPPER (1)</u>								
46	Cox, Morgan	LS	6-4	233	4/26/86	13	Tennessee	Collierville, Tenn.	UFA (BAL)-'21
	CEKICKERS (1)	K	5.0	210	10/16/00	11		Klain Tayaa	
14	Bullock, Randy	K	5-9	210	12/16/89	11	Texas A&M	Klein, Texas	FA-'21

As of Dec. 19, 2022

GAME PREVIEW

TEAM NOTES

PLAYER NOTES

MEDIA

TENNESSEE TITANS POSITIONAL ROSTER - DEFENSE

DEF	ENSIVE LINEMEN (7)								
96	Autry, Denico	DL	6-5	285	7/15/90	9	Mississippi State	Albemarle, N.C.	UFA (IND)-'21
94	Edwards Jr., Mario	DE	6-3	280	1/25/94	8	Florida State	Denton, Texas	FA-'22
90	Jones, Naquan	DT	6-3	313	2/5/98	2	Michigan State	Evanston, III.	FA-'21
98	Simmons, Jeffery	DL	6-4	305	7/28/97	4	Mississippi State	Macon, Miss.	D1-'19
97	Strong, Kevin	DE	6-4	295	8/5/96	4	Texas-San Antonio	Cleveland, Texas	FA-'21
93	Tart, Teair	DT	6-2	304	2/28/97	3	Florida International	Philadelphia, Pa.	FA-'20
95	Walker, DeMarcus	DL	6-4	280	9/30/94	6	Florida State	Jacksonville, Fla.	FA-'22
LINE	BACKERS (7)								
57	Basham, Tarell	OLB	6-4	266	3/18/94	6	Ohio	Rocky Mount, Va.	FA-'22
53	Cole, Dylan	LB	6-0	237	5/19/94	6	Missouri State	Springfield, Mo.	FA-'21
48	Dupree, Bud	OLB	6-4	269	2/12/93	8	Kentucky	Irwinton, Ga.	UFA (PIT)-'21
50	Gibbens, Jack	LB	6-3	242	11/24/98	R	Minnesota	Bulverde, Texas	FA-'22
42	Jones, Joe	LB	6-0	240	2/21/94	6	Northwestern	Plano, III.	FA-'21
56	Rice, Monty	LB	6-0	233	1/8/99	2	Georgia	Huntsville, Ala.	D3a-'21
99	Weaver, Rashad	OLB	6-4	259	11/10/97	2	Pittsburgh	Fort Lauderdale, Fla.	D4b-'21
COR	NERBACKS (7)								
30	Avery, Tre	СВ	5-11	181	2/26/97	R	Rutgers	Baltimore, Md.	FA-'22
26	Fulton, Kristian	CB	5-11	197	9/3/98	3	Louisiana State	New Orleans, La.	D2-'20
38	Harris, Davontae	CB	5-11	205	1/21/95	5	Illinois State	Wichita, Kan.	FA-'22
32	Mabin, Greg	CB	6-2	200	6/25/94	6	Iowa	Fort Lauderdale, Fla.	FA-'22
21	McCreary, Roger	CB	5-11	190	2/10/00	R	Auburn	Mobile, Ala.	D2-'22
39	Mitchell, Terrance	CB	5-11	191	5/17/92	9	Oregon	Sacramento, Calif.	FA-'22
23	Reid, John	CB	5-10	187	5/15/96	3	Penn State	Mount Laurel, N.J.	FA-'22
<u>SAF</u>	<u>ETIES (6)</u>								
47	Adams, Andrew	DB	5-11	202	8/28/93	7	Connecticut	Fayetteville, Ga.	FA-'22
31	Byard, Kevin	S	5-11	212	8/17/93	7	Middle Tennessee State	Lithonia, Ga.	D3-'16
37	Hooker, Amani	S	5-11	210	6/14/98	4	Iowa	Minneapolis, Minn.	D4-'19
20	Johnson Jr., Lonnie	DB	6-2	213	11/4/95	4	Kentucky	Gary, Ind.	W (KC)-'22
28	Kalu, Joshua	DB	6-0	203	8/28/95	4	Nebraska	Houston, Texas	FA-'22
29	Thompson, Josh	DB	6-0	194	10/20/98	R	Texas	Nacogdoches, Texas	FA-'22
PUN	TERS (1)								
4	Stonehouse, Ryan	Р	5-10	193	5/11/99	R	Colorado State	La Verne, Calif.	FA-'22
	-								

As of Dec. 19, 2022

GAME PREVIEW

TEAM NOTES

PLAYER NOTES

MEDIA

STATISTICS

ROSTERS

TENNESSEE TITANS ALPHABETICAL ROSTER											
10.	NAME	POS.	HT.	WT.	BIRTHDATE	EXP.	COLLEGE	HOMETOWN	ACQUIRED		
47	Adams, Andrew	DB	5-11	202	8/28/93	7	Connecticut	Fayetteville, Ga.	FA-'22		
96	Autry, Denico	DL	6-5	285	7/15/90	9	Mississippi State	Albemarle, N.C.	UFA (IND)-'21		
30	Avery, Tre	CB	5-11	181	2/26/97	R	Rutgers	Baltimore, Md.	FA-'22		
57	Basham, Tarell	OLB	6-4	266	3/18/94	6	Ohio	Rocky Mount, Va.	FA-'22		
5	Brewer, Aaron	G/C	6-1	295	10/28/97	3	Texas State	Dallas, Texas	FA-'20		
4	Bullock, Randy	K	5-9	210	12/16/89	11	Texas A&M	Klein, Texas	FA-'21		
6	Burks, Treylon	WR	6-2	225	3/23/00	R	Arkansas	Warren, Ark.	D1-'22		
1	Byard, Kevin	S	5-11	212	8/17/93	7	Middle Tennessee State	Lithonia, Ga.	D3-'16		
36	Chestnut, Julius	RB	5-11	228	10/26/00	R	Sacred Heart	Bowie, Md.	FA-'22		
51	Clark, Le'Raven	Т	6-5	319	4/22/93	7	Texas Tech	Bryan, Texas	FA-'22		
53	Cole, Dylan	LB	6-0	237	5/19/94	6	Missouri State	Springfield, Mo.	FA-'21		
9	Conley, Chris	WR	6-3	205	10/25/92	8	Georgia	Dallas, Georgia	FA-'22		
16	Cox, Morgan	LS	6-4	233	4/26/86	13	Tennessee	Collierville, Tenn.	UFA (BAL)-'21		
71	Daley, Dennis	OL	6-6	326	8/7/96	4	South Carolina	Columbia, S.C.	T (CÀR)-'22		
64	Davis, Nate	G	6-3	316	9/23/96	4	Charlotte	Ashburn, Va.	D3-'19		
18	Dupree, Bud	OLB	6-4	269	2/12/93	8	Kentucky	Irwinton, Ga.	UFA (PIT)-'21		
94	Edwards Jr., Mario	DE	6-3	280	1/25/94	8	Florida State	Denton, Texas	FA-'22		
6	Fulton, Kristian	CB	5-11	197	9/3/98	3	Louisiana State	New Orleans, La.	D2-'20		
0	Gibbens, Jack	LB	6-3	242	11/24/98	R	Minnesota	Bulverde, Texas	FA-'22		
38	Harris, Davontae	CB	5-11	242	1/21/95	5	Illinois State	Wichita, Kan.	FA-22 FA-'22		
8 5											
	Haskins, Hassan	RB	6-2	228	11/26/99	R	Michigan	St. Louis, Mo.	D4a-'22		
2	Henry, Derrick	RB	6-3	247	1/4/94	7	Alabama	Yulee, Fla.	D2c-'16		
7	Hooker, Amani	S	5-11	210	6/14/98	4	lowa	Minneapolis, Minn.	D4-'19		
1	Hooper, Austin	TE	6-4	254	10/29/94	7	Stanford	San Mateo, Calif.	FA-'22		
0	Johnson Jr., Lonnie	DB	6-2	213	11/4/95	4	Kentucky	Gary, Ind.	W (KC)-'22		
0	Jones, Ben	С	6-3	308	7/2/89	11	Georgia	Brent, Ala.	UFA (HOU)-'16		
2	Jones, Joe	LB	6-0	240	2/21/94	6	Northwestern	Plano, III.	FA-'21		
0	Jones, Naquan	DT	6-3	313	2/5/98	2	Michigan State	Evanston, III.	FA-'21		
8	Kalu, Joshua	DB	6-0	203	8/28/95	4	Nebraska	Houston, Texas	FA-'22		
2	Levin, Corey	C/G	6-4	307	8/12/94	4	Chattanooga	Dacula, Ga.	FA-'21		
2	Mabin, Greg	CB	6-2	200	6/25/94	6	lowa	Fort Lauderdale, Fla.	FA-'22		
1	McCreary, Roger	CB	5-11	190	2/10/00	R	Auburn	Mobile, Ala.	D2-'22		
3	McMath, Racey	WR	6-3	217	6/14/99	2	Louisiana State	New Orleans, La.	D2-22 D6a-'21		
9	Mitchell, Terrance	CB	5-11	191	5/17/92	9	Oregon	Sacramento, Calif.	FA-'22		
5	Okonkwo, Chig	TE	6-3	238	9/8/99	<u>R</u>	Maryland	Powder Springs, Ga.	D4b-'22		
8	Petit-Frere, Nicholas	OL	6-5	316	9/15/99	R	Ohio State	Tampa, Fla.	D3a-'22		
6	Rader, Kevin	TE	6-4	250	4/26/95	2	Youngstown State	Pittsburgh, Pa.	FA-'22		
5	Radunz, Dillon	OL	6-6	301	3/28/98	2	North Dakota State	Becker, Minn.	D2-'21		
23	Reid, John	CB	5-10	187	5/15/96	3	Penn State	Mount Laurel, N.J.	FA-'22		
6	Rice, Monty	LB	6-0	233	1/8/99	2	Georgia	Huntsville, Ala.	D3a-'21		
70	Roos, Jordan	G	6-3	302	7/6/93	3	Purdue	Celina, Texas	FA-'21		
98	Simmons, Jeffery	DT	6-4	305	7/28/97	4	Mississippi State	Macon, Miss.	D1-'19		
ļ.	Stonehouse, Ryan	Р	5-10	193	5/11/99	R	Colorado State	La Verne, Calif.	FA-'22		
97	Strong, Kevin	DE	6-4	295	8/5/96	4	Texas-San Antonio	Cleveland, Texas	FA-'21		
37	Swaim, Geoff	TE	6-4	260	9/16/93	8	Texas	Chico, Calif.	FA-'20		
17	Tannehill, Ryan	QB	6-4	217	7/27/88	11	Texas A&M	Big Spring, Texas	T (MIA)-'19		
93	Tart, Teair	DT	6-2	304	2/28/97	3	Florida International	Philadelphia, Pa.	FA-'20		
29	Thompson, Josh	DB	6-0	194	10/20/98	R	Texas	Nacogdoches, Texas	FA-'22		
						6			FA-22 FA-'22		
95	Walker, DeMarcus	DL	6-4	280	9/30/94		Florida State	Jacksonville, Fla.			
99	Weaver, Rashad	OLB	6-4	259	11/10/97	2	Pittsburgh	Fort Lauderdale, Fla.	D4b-'21		
5	Westbrook-Ikhine, Nick	WR	6-2	211	3/21/97	3	Indiana	Lake Mary, Fla.	FA-'20		
	Willis, Malik	QB	6-1	219	5/25/99	R	Liberty	Atlanta, Ga.	D3b-'22		
	Woods, Robert	WR	6-0	195	4/10/92	10	Southern California	Gardena, Calif.	T (LAR)-'22		
	CTICE SQUAD (13):										
5	Brown, Kyron	CB	6-1	195	5/26/96	2	Akron	Boynton Beach, Fla.	FA-'22		
0	Fitzpatrick, Dez	WR	6-2	208	12/17/97	2	Louisville	Farmington Hills, Mich.	D4a-'21		
-	Hogan, Kevin	QB	6-3	218	10/20/92	4	Stanford	McLean, Va.	FA-'21		
2	Kinsey, Mason	WR	5-10	202	8/29/98	1	Berry College	Demorest, Ga.	FA-'21		
2	McCloud, Zach	LB	6-2	235	4/22/98	R	Miami (Fla.)	Lantana, Fla.	FA-'22		
<u>z</u> 7	Newman, Xavier	C/G	6-2	235	8/4/99	R	Baylor	Desoto, Texas	FA-'22		
		DE	6-2 6-1		5/1/98			Lowell, Mass.	FA-22 FA-22		
9	Okuayinonu, Sam			269		R	Maryland				
2	Peevy, Jayden	DE	6-5	308	9/3/99	R	Texas A&M	Bellaire, Texas	FA-'22		
8	Roberson Jr., Reggie	WR	5-11	193	10/14/98	R	Southern Methodist	Desoto, Texas	FA-'22		
6	Rupcich, Andrew	T	6-6	318	4/1/99	<u>R</u>	Culver-Stockton	Wonder Lake, III.	FA-'22		
1	Shudak, Caleb	K	5-7	177	11/19/97	R	lowa	Council Bluffs, Iowa	FA-'22		
4	Smith, Andre	LB	6-0	240	4/20/97	5	North Carolina	Jacksonville, Fla.	FA-'22		
3	Ward, Jonathan	RB	6-0	202	9/30/97	3	Central Michigan	Kankakee, III.	FA-'22		
FL	INTERNATIONAL ALLOCAT	ION (1):									
9	Odukoya, Thomas	ΤÈ	6-6	253	5/5/97	R	Eastern Michigan	Almere, Netherlands	FA-'22		
	ERVE/INJURED (16):						5				
0	Board, C.J. * (12/17)	WR	6-1	181	12/12/93	4	Chattanooga	Clarksville, Tenn.	FA-'22		
5	Campbell, Chance * (9/9)	LB	6-2	232	10/8/99	R	Mississippi	Ellicott City, Md.	D6b-'22		
-	Cannon, Trenton * (9/21)	RB	5-11	185	7/23/94	5	Virginia State	Hampton, Va.	UFA (SF)-'21		
1	Cunningham, Zach * (11/12)						Virginia State Vanderbilt				
1			6-3	238	12/12/94	6		Pinson, Ala.	W (HOU)-'21		
	Farley, Caleb * (11/15)	CB	6-2	197	11/2/98	2	Virginia Tech	Maiden, N.C.	D1-'21		
_	Hand, Da'Shawn * (9/13)	DE	6-3	297	11/14/95	5	Alabama	Woodbridge, Va.	FA-'21		
0	Hilliard, Dontrell * (12/17)	RB	5-11	202	2/26/95	5	Tulane	Baton Rouge, La.	FA-'21		
	Hollister, Cody * (12/5)	WR	6-4	220	11/18/93	3	Arkansas	Bend, Ore.	FA-'19		
5	Jackson, Chris * (9/21)	DB	5-10	193	4/13/98	3	Marshall	Tallahassee, Fla.	D7b-'20		
3	Jones, Jamarco * (9/22)	OL	6-4	293	6/4/96	5	Ohio State	Chicago, III.	UFA (SEA)-'21		
8	Landry III, Harold * (9/2)	OLB	6-2	252	6/5/96	5	Boston College	Spring Lake, N.C.	D2-'18		
7	Lewan, Taylor * (9/24)	T	6-7	309	7/22/91	9	Michigan	Cave Creek, Ariz.	D1-'14		
1	Long Jr., David * (12/10)	LB	5-11	227	10/12/96	4	West Virginia	Cincinnati, Ohio	D6-'19		
4	Molden, Elijah * (12/7)	CB	5-10	192	1/30/99	2	Washington	West Linn, Ore.	D3b-'21		
.4								Popofield Mico			
18	Moore Jr., A.J. * (9/13) Philips, Kyle * (10/25)	S WR	<u>5-11</u> 5-11	200 189	12/15/95 6/17/99	5 R	Mississippi UCLA	Bassfield, Miss. San Marcos, Calif.	UFA (HOU)-'22 D5-'22		

Active Roster Count: 53

As of Dec. 19, 2022

* - Eligible to Return From Reserve/Injured; () - date placed on IR

HEAD COACH: MIKE VRABEL

ASSISTANT COACHES: SHANE BOWEN (defensive coordinator), TODD DOWNING (offensive coordinator), CRAIG AUKERMAN (special teams), BRIAN BELL (sports performance coordinator), CHASE BLACKBURN (assistant special teams), SCOTT BOOKER (safeties), KYLAN BUTLER (offensive assistant); KEITH CARTER (offensive line), RYAN CROW (outside linebackers), TONY DEWS (running backs), ERIK FRAZIER (offensive skill assistant), JASON HOUGHTALING (offensive line assistant), TIM KELLY (passing game coordinator), BOBBY KING (inside linebackers), ZAK KUHR (inside linebackers assistant), CLINTON McMILLAN (defensive line assistant); ANTHONY MIDGET (secondary), ROB MOORE (wide receivers), PAT O'HARA (quarterbacks), FRANK PIRAINO (director of sports performance), TYLER ROUSE (sports performance assistant), JIM SCHWARTZ (senior defensive assistant), LUKE STECKEL (tight ends), JOHN STREICHER (coordinator of football development), MIKE SULLIVAN (assistant offensive line), TERRELL WILLIAMS (defensive line) **TENNESSEE TITANS NUMERICAL ROSTER**

GAME PREVIEW TEAM NOTES PLAYER NOTES

MEDIA

STATISTICS

ERS.

ROST

	TENNESSEE ITTANS NUMERICAL ROSTER								
NO.	NAME	POS.	HT.	WT.	AGE	EXP.	COLLEGE	HOMETOWN	ACQUIRED
2	Robert Woods	WR	6-0	195	30	10	Southern California	Gardena, Calif.	T (LAR)-'22
2 4	Ryan Stonehouse	P	5-10	195	23	R	Colorado State	La Verne, Calif.	FA-'22
7	Malik Willis	QB	6-1	219	23	R	Liberty	Atlanta, Ga.	D3b-'22
, 13	Racey McMath	WR	6-3	219	23	2	Liberty Louisiana State	New Orleans, La.	D3D-22 D6a-'21
	Randy Bullock	K	5-9	217	33	∠ 11	Texas A&M	Klein, Texas	FA-'21
14		WR			25				FA-21 FA-'20
15	Nick Westbrook-Ikhine		6-2	211		3	Indiana	Lake Mary, Fla.	
16	Treylon Burks	WR	6-2	225	22	R	Arkansas	Warren, Ark.	D1-'22
17	Ryan Tannehill	QB	6-4	217	34	11	Texas A&M	Big Spring, Texas	T (MIA)-'19
19	Chris Conley	WR	6-3	205	30	8	Georgia	Dallas, Georgia	FA-'22
20	Lonnie Johnson Jr.	DB	6-2	213	27	4	Kentucky	Gary, Ind.	W (KC)-'22
21	Roger McCreary	CB	5-11	190	22	R	Auburn	Mobile, Ala.	D2-'22
22	Derrick Henry	RB	6-3	247	28	7	Alabama	Yulee, Fla.	D2c-'16
23	John Reid	CB	5-10	187	26	3	Penn State	Mount Laurel, N.J.	FA-'22
25	Hassan Haskins	RB	6-2	228	23	R	Michigan	St. Louis, Mo.	D4a-'22
26	Kristian Fulton	CB	5-11	197	24	3	Louisiana State	New Orleans, La.	D2-'20
28	Joshua Kalu	DB	6-0	203	27	4	Nebraska	Houston, Texas	FA-'22
29	Josh Thompson	DB	6-0	194	24	R	Texas	Nacogdoches, Texas	FA-'22
30	Tre Averv	CB	5-11	181	25	R	Rutgers	Baltimore, Md.	FA-'22
31	Kevin Byard	S	5-11	212	29	7	Middle Tennessee State	Lithonia, Ga.	D3-'16
32	Greg Mabin	CB	6-2	200	28	6	lowa	Fort Lauderdale, Fla.	FA-'22
36	Julius Chestnut	RB	5-11	228	22	R	Sacred Heart	Bowie, Md.	FA-'22
37	Amani Hooker	S	5-11	210	24	4	lowa	Minneapolis, Minn.	D4-'19
38	Davontae Harris	СВ	5-11	205	27	5	Illinois State	Wichita, Kan.	FA-'22
39	Terrance Mitchell	CB	5-11	191	30	9	Oregon	Sacramento, Calif.	FA-'22
		LB	6-0	240	28	9 6			FA-22 FA-'21
42 46	Joe Jones Morgon Cox	LB	6-0		36	13	Northwestern	Plano, III.	
	Morgan Cox Andrew Adams		6-4 5-11	233	36 29	13 7	Tennessee	Collierville, Tenn.	UFA (BAL)-'21
47		DB		202			Connecticut	Fayetteville, Ga.	FA-'22
48	Bud Dupree	OLB	6-4	269	29	8	Kentucky	Irwinton, Ga.	UFA (PIT)-'21
50	Jack Gibbens	LB	6-3	242	24	R	Minnesota	Bulverde, Texas	FA-'22
53	Dylan Cole	LB	6-0	237	28	6	Missouri State	Springfield, Mo.	FA-'21
55	Aaron Brewer	G/C	6-1	295	25	3	Texas State	Dallas, Texas	FA-'20
56	Monty Rice	LB	6-0	233	23	2	Georgia	Huntsville, Ala.	D3a-'21
57	Tarell Basham	OLB	6-4	266	28	6	Ohio	Rocky Mount, Va.	FA-'22
60	Ben Jones	С	6-3	308	33	11	Georgia	Brent, Ala.	UFA (HOU)-'16
61	Le'Raven Clark	Т	6-5	319	29	7	Texas Tech	Bryan, Texas	FA-'22
62	Corey Levin	C/G	6-4	307	28	4	Chattanooga	Dacula, Ga.	FA-'21
64	Nate Davis	G	6-3	316	26	4	Charlotte	Ashburn, Va.	D3-'19
70	Jordan Roos	G	6-3	302	29	3	Purdue	Celina, Texas	FA-'21
71	Dennis Daley	OL	6-6	326	26	4	South Carolina	Columbia, S.C.	T (CAR)-'22
75	Dillon Radunz	ÖL	6-6	301	24	2	North Dakota State	Becker, Minn.	D2-'21
78	Nicholas Petit-Frere	OL	6-5	316	23	R	Ohio State	Tampa, Fla.	D3a-'22
81	Austin Hooper	TE	6-4	254	28	7	Stanford	San Mateo, Calif.	FA-'22
85	Chig Okonkwo	TE	6-3	238	23	R	Maryland	Powder Springs, Ga.	D4b-'22
86	Kevin Rader	TE	6-4	250	23	2	Youngstown State	Pittsburgh, Pa.	FA-'22
		TE		260	29	2			FA-22 FA-'20
87 90	Geoff Swaim	DT	<u>6-4</u> 6-3	313	29	2	Texas Michigan State	Chico, Calif.	FA-20 FA-'21
	Naquan Jones							Evanston, III.	
93	Teair Tart	DT	6-2	304	25	3	Florida International	Philadelphia, Pa.	FA-'20
94	Mario Edwards Jr.	DE	6-3	280	28	8	Florida State	Denton, Texas	FA-'22
95	DeMarcus Walker	DL	6-4	280	28	6	Florida State	Jacksonville, Fla.	FA-'22
96	Denico Autry	DL	6-5	285	32	9	Mississippi State	Albemarle, N.C.	UFA (IND)-'21
97	Kevin Strong	DE	6-4	295	26	4	Texas-San Antonio	Cleveland, Texas	FA-'21
98	Jeffery Simmons	DT	6-4	305	25	4	Mississippi State	Macon, Miss.	D1-'19
99	Rashad Weaver	OLB	6-4	259	25	2	Pittsburgh	Fort Lauderdale, Fla.	D4b-'21
PRACTICE SQUAD (13):									
5	Kevin Hogan	QB	6-3	218	30	4	Stanford	McLean, Va.	FA-'22
10	Dez Fitzpatrick	WR	6-2	208	25	2	Louisville	Farmington Hills, Mich.	D4a-'21
11	Caleb Shudak	K	5-7	177	25	R	lowa	Council Bluffs, Iowa	FA-'22
12	Mason Kinsey	WR	5-10	202	24	1	Berry College	Demorest, Ga.	FA-'21
33	Jonathan Ward	RB	6-0	202	25	3	Central Michigan	Kankakee, III.	FA-'22
45	Kyron Brown	CB	6-1	195	26	2	Akron	Boynton Beach, Fla.	FA-'22
52	Zach McCloud	LB	6-2	235	24	R	Miami (Fla.)	Lantana, Fla.	FA-'22
54	Andre Smith	LB	6-0	240	25	5	North Carolina	Jacksonville, Fla.	FA-'22
59	Sam Okuayinonu	DE	6-1	269	24	R	Maryland	Lowell, Mass.	FA-'22
67	Xavier Newman	C/G	6-2	203	24	R	Baylor	Desoto, Texas	FA-'22
72	Jayden Peevy	DE	6-5	308	23	R	Texas A&M	Bellaire, Texas	FA-22 FA-'22
76		T	6-6			R	Culver-Stockton	Wonder Lake, III.	FA-22 FA-'22
	Andrew Rupcich			318	23				
88	Reggie Roberson Jr.	WR	5-11	193	24	R	Southern Methodist	Desoto, Texas	FA-'22
	NTERNATIONAL ALLOCATI		0.0	050	05		Eastern Michie	Alexand Al 11 1	FA 100
49	Thomas Odukoya	TE	6-6	253	25	R	Eastern Michigan	Almere, Netherlands	FA-'22
	ERVE/INJURED (16):								
3	Caleb Farley * (11/15)	CB	6-2	197	24	2	Virginia Tech	Maiden, N.C.	D1-'21
8	Cody Hollister * (12/5)	WR	6-4	220	29	3	Arkansas	Bend, Ore.	FA-'19
18	Kyle Philips * (10/25)	WR	5-11	189	23	R	UCLA	San Marcos, Calif.	D5-'22
24	Elijah Molden * (12/7)	CB	5-10	192	23	2	Washington	West Linn, Ore.	D3b-'21
35	Chris Jackson * (9/21)	DB	5-10	193	24	3	Marshall	Tallahassee, Fla.	D7b-'20
40	Dontrell Hilliard * (12/17)	RB	5-11	202	27	5	Tulane	Baton Rouge, La.	FA-'21
41	Zach Cunningham * (11/12)		6-3	238	28	6	Vanderbilt	Pinson, Ala.	W (HOU)-'21
45	Chance Campbell * (9/9)	LB	6-2	232	23	R	Mississippi	Ellicott City, Md.	D6b-'22
45 51	David Long Jr. * (12/10)	LB	6-2 5-11	232	23 26	4	West Virginia	Cincinnati, Ohio	D65-22 D6-'19
58	Harold Landry III * (9/2)	OLB	6-2	252	26	5	Boston College	Spring Lake, N.C.	D2-'18
73	Jamarco Jones * (9/22)	OL	6-4	293	26	5	Ohio State	Chicago, III.	UFA (SEA)-'21
77	Taylor Lewan * (9/24)	Т	6-7	309	31	9	Michigan	Cave Creek, Ariz.	D1-'14
80	C.J. Board * (12/17)	WR	6-1	181	29	4	Chattanooga	Clarksville, Tenn.	FA-'22
	Trenton Cannon * (9/21)	RB	5-11	185	28	5	Virginia State	Hampton, Va.	UFA (SF)-'21
	Da'Shawn Hand * (9/13)	DE	6-3	297	27	5	Alabama	Woodbridge, Va.	FA-'21
	A.J. Moore Jr. * (9/13)	S	5-11	200	27	5	Mississippi	Bassfield, Miss.	UFA (HOU)-'22
	. ,								· · · ·

Active Roster Count: 53

 * - Eligible to Return From Reserve/Injured; () - date placed on IR As of Dec. 19, 2022

HEAD COACH: MIKE VRABEL

HEAD COACHE: MIKE VRABEL ASSISTANT COACHES: SHANE BOWEN (defensive coordinator), TODD DOWNING (offensive coordinator), CRAIG AUKERMAN (special teams), BRIAN BELL (sports performance coordinator), CHASE BLACKBURN (assistant special teams), SCOTT BOOKER (safeties), KYLAN BUTLER (offensive assistant); KEITH CARTER (offensive line), RYAN CROW (outside linebackers), TONY DEWS (running backs), ERIK FRAZIER (offensive skill assistant), JASON HOUGHTALING (offensive line assistant), TIM KELLY (passing game coordinator), BOBBY KING (inside linebackers), ZAK KUHR (inside linebackers assistant), CLINTON MCMILLAN (defensive line assistant); ANTHONY MIDGET (secondary), ROB MOORE (wide receivers), PAT O'HARA (quarterbacks), FRANK PIRAINO (director of sports performance), TYLER ROUSE (sports performance assistant), JIM SCHWARTZ (senior defensive assistant), LUKE STECKEL (tight ends), JOHN STREICHER (coordinator of football duralement) MIKE STECKEL (tight ends), JOHN STREICHER (coordinator of football development), MIKE SULLIVAN (assistant offensive line), TERRELL WILLIAMS (defensive line)

HOW ACQUIRED KEY: FA (free agent), UFA (unrestricted free agent), RFA (restricted free agent), D (draft pick), W (waivers), T (trade)