

**GAME 11** 

# EEKLY RELEASE



AT



**NOVEMBER 24, 2024** 

KATE GUERRA Vice President of Communications & Corporate Affairs | ROBBIE BOHREN Vice President of Football Communications

DWIGHT SPRADLIN Director of Football Communications | JARED PUFFER Associate Director of Football Communications | KAYLEE CONNORS Coordinator of Football Communications

SAVANNA HOWIE Manager of Communications & Corporate Affairs | TRAVIS McDANIEL Football Communications Assistant

ASCENSION SAINT THOMAS SPORTS PARK • 460 GREAT CIRCLE ROAD • NASHVILLE, TN 37228 • 615-565-4100 • TENNESSEETITANS.COM • @TITANS

FOR IMMEDIATE RELEASE

**NOVEMBER 18, 2024** 

Score



# TITANS TRAVEL TO MEET DIVISION RIVAL TEXANS

Tennessee Titans (2-8) at Houston Texans (6-4\*)

Sunday, Nov. 24, 2024 • Noon CST • NRG Stadium • Houston, Texas • TV: CBS

NASHVILLE — The Tennessee Titans (2-8) travel this week to play their first of two annual games against the AFC South rival Houston Texans (6-4\*). Kickoff at NRG Stadium (capacity 71,995) is scheduled for noon CST on Sunday, Nov. 24.

The Titans will play five of their final seven contests within the division, including this week's clash with the Texans and the Week 18 rematch at Nissan Stadium. The Titans lead the all-time series 23-21, but the Texans enter this week having won the past three battles.

#### THE BROADCAST

This week's game will be regionally televised on CBS, including Nashville affiliate WTVF NewsChannel 5, as well as on Paramount+ in the Nashville market. The broadcast team includes play-by-play announcer **Tom McCarthy**, analysts **Jay Feely** and **Ross Tucker**, and reporter **Amanda Balionis**.

Fans in Nashville can stream live Titans games on mobile devices with NFL+, which offers access to local games and all primetime games on phones and tablets. Out of market, fans can watch every Sunday afternoon game with Sunday Ticket. More information on ways to watch NFL games can be found at <a href="mailto:nfl.com/ways-to-watch">nfl.com/ways-to-watch</a>.

The Titans Radio Network and Nashville flagship 104.5 The Zone carry all Titans action across the Mid-South with the "Voice of the Titans" **Mike Keith**, analyst **Dave McGinnis**, sideline reporter **Ramon Foster**, executive producer/gameday host **Rhett Bryan** and co-host **Amie Wells**.

#### LAST WEEK AGAINST THE VIKINGS

The Titans hosted the Minnesota Vikings last week and fell by a final score of 23-13. Vikings quarterback **Sam Darnold** passed for two touchdowns and added another one on the ground to lead his team to the win.

Titans quarterback **Will Levis** passed for 295 yards, including a 98-yard touchdown pass to wide receiver **Nick Westbrook-Ikhine**. It tied for the longest pass in franchise history, matching **Jacky Lee's** 98-yard touchdown pass to **Willard Dewveall** against San Diego on Nov. 25, 1962. It also tied Lee's pass to Dewveall for the second-longest play from scrimmage in franchise history behind **Derrick Henry's** 99-yard touchdown run against Jacksonville on Dec. 6, 2018. Levis and Westbrook-Ikhine produced the 25th completion in NFL history of either 98 yards (12 times) or 99 yards (13) and the first since Buffalo's **Josh Allen** and **Gabe Davis** connected for a 98-yarder on Oct. 9, 2022.

Westbrook-lkhine, who leads the team this season with five touchdown receptions, totaled 117 yards to finish with his third career 100-yard performance.

Defensively, the Titans limited the Vikings to 82 rushing yards on 33 attempts for an average of 2.5 yards per carry. Defensive tackle **Jeffery Simmons** tallied a forced fumble and a fumble recovery, while inside linebacker **Kenneth Murray Jr.** and outside linebacker **Arden Key** posted sacks. Key has produced five sacks over the past five games.

#### THE TEXANS

The Titans will arrive in Houston to face a Texans team in first place in the AFC South. Through 10 games, the Texans built a 6-4 record leading into their Monday night showdown at Dallas on Nov. 18.

Head coach **DeMeco Ryans** is in his second campaign leading the Texans. In 2023, he led his team to a 10-7 record and a division title—Houston's first playoff berth since 2019. Houston became the first club in NFL history to win a division with a rookie quarterback and first-year head coach.

During the 2023 NFL Draft, the Texans selected both quarterback **C.J. Stroud** (second overall) and defensive end **Will Anderson** (third overall) in the first round. Stroud won the 2023 AP Offensive Rookie of the Year Award, and Anderson was named the AP Defensive Rookie of the Year.

As a rookie in 2023, Stroud started 15 games and passed for 4,108 yards—the third-most by a rookie quarterback in NFL history. He tossed 23 touchdown passes with five interceptions and finished his rookie campaign with a 100.8 passer rating.

#### **2024 TITANS SCHEDULE**

#### **REGULAR SEASON**

Result/

		Contraction of the Contraction o	Mark Comments	
Day	Date	Opponent	Kickoff	TV
Sun	9/8	at Chicago	L	17-24
Sun	9/15	N.Y. JETS	L Comment	17-24
Sun	9/22	GREEN BAY	L	14-30
Mon	9/30	at Miami	W	31-12
Sun	10/6	BYE		
Sun	10/13	INDIANAPOLIS		17-20
Sun	10/20	at Buffalo	B⊈b.	10-34
Sun	10/27	at Detroit		14-52
Sun	11/3	NEW ENGLAND	W	20-17 (OT)
Sun	11/10	at L.A. Chargers	L.	17-27
Sun	11/17	MINNESOTA	L	13-23
Sun	11/24	at Houston	Noon	CBS
Sun	12/1	at Washington	Noon*	CBS
Sun	12/8	JACKSONVILLE	Noon*	CBS
Sun	12/15	CINCINNATI	Noon*	FOX
Sun	12/22	at Indianapolis	Noon*	CBS
Sun	12/29	at Jacksonville	Noon*	CBS
Sat/Sun	1/4-5	HOUSTON	TBD	TBD

All kickoff times Central | All games on Titans Radio \* Time, TV subject to change

#### **AFC SOUTH STANDINGS**

Team	w	L	Т	Pct	Conf	Div	, i
Houston Texans	6	4	0	.600	5-1-0	3-0-0	
Indianapolis Colts	5	6	0	.455	4-4-0	1-3-0	
Tennessee Titans	2	8	0	.200	2-4-0	0-1-0	
Jacksonville Jaguars	2	9	0	.182	2-4-0	1-1-0	

**LAST WEEK:** JAX 6 at DET 52, MIN 23 at TEN 13, IND 28 at NYJ 27, HOU at DAL (Mon 7:15)

THIS WEEK (CT): TEN at HOU (Sun 12:00), DET at IND (Sun 12:00), JAX (bye)

NEXT WEEK (CT): HOU at JAX (Sun 12:00), IND at NE (Sun 12:00), TEN at WAS (Sun 12:00)

<sup>\*</sup> The Texans are 6-4 prior to their game at Dallas on Monday, Nov. 18.

#### **GAME INFORMATION**

Date of Game . . . . . . . . . Sunday, Nov. 24, 2024

 Kickoff Time
 Noon CST

 Venue
 NRG Stadium

 Location
 Houston, Texas

Surface . . . . . . . . . . Artificial Turf (Hellas Matrix)

Capacity . . . . . . . . . . . . . 71,995

Visiting Team.....Tennessee Titans (2-8)

Website..... www.TennesseeTitans.com

 Media Guide
 www.tennesseetitans.com/mediaguide

 Franchise since
 1960 (1960-96 Houston Oilers; 1997-98

Tennessee Oilers)

Ownership . . . . . . . . . . . Amy Adams Strunk (Controlling Owner/

Co-Chairman, Board of Directors); Kenneth S. Adams, IV (Board of Directors Co-Chair); Barclay Adams;

Susan Lewis

**President/CEO** . . . . . . . . . Burke Nihill **President/Football Operations** . . Chad Brinker

EVP/General Manager . . . . . Ran Carthon (since 2023)
Head Coach . . . . . . . . Brian Callahan (since 2024)

Special Teams Coordinator . . . Colt Anderson
Offensive Coordinator . . . . Nick Holz
Defensive Coordinator . . . . Dennard Wilson

**2024 NFL Offensive Rank** . . . . . 25 (Total), 18 (Rush), 29 (Pass) **2024 NFL Defensive Rank** . . . . 2 (Total), 12 (Rush), 1 (Pass)

Website..... www.houstontexans.com

Franchise since . . . . . . . . . . 2002

Co-Founder & Senior Chair . . . Janice McNair Chairman & CEO . . . . . . . D. Cal McNair

General Manager . . . . . Nick Caserio (since 2021)

Head Coach . . . . . . DeMeco Ryans (since 2023)

**Defensive Coordinator** . . . . Matt Burke **Special Teams Coordinator** . . . Frank Ross **Offensive Coordinator** . . . . Bobby Slowik

**2024 NFL Offensive Rank** . . . . . 15 (Total), 14 (Rush), 15 (Pass) **2024 NFL Defensive Rank** . . . . 3 (Total), 11 (Rush), 3 (Pass)

Referee.....Brad Rogers

Television.....CBS

In Nashville ...... WTVF NewsChannel 5, Paramount+

\* Live local and primetime games only. Subscription required.

 Play-by-Play
 Tom McCarthy

 Analysts
 Jay Feely, Ross Tucker

 Reporter
 Amanda Balionis

Radio . . . . . . . . . . . . Titans Radio Network

Flagship . . . . . . . . . . WGFX 104.5 FM-The Zone

only), <u>TennesseeTitans.com</u> (Nashville),

NFL+ (outside of Nashville)

Satellite Radio . . . . . . . . . SiriusXM 106 or 383, SXM App, Internet 830

Play-by-PlayMike KeithAnalystDave McGinnis

Gameday Hosts . . . . . . . Rhett Bryan, Amie Wells

Reporter . . . . . . . . . . Ramon Foster

\* The Texans are 6-4 prior to their game at Dallas on Monday, Nov. 18.



#### **SERIES AT A GLANCE**

- Overall series (regular & postseason): Titans lead 23-21
- Regular season series: Titans lead 23-21
- Postseason series: None
- Total points: Titans 910, Texans 1,038
- Current streak: Three wins by Texans
- > Titans at home vs. Texans: 12-10
- > Titans on the road vs. Texans: 11-11
- Longest winning streak by Titans: 7 (2005-08)
- Longest losing streak by Titans: 5 (2014-16)
- Titans vs. Texans at Nissan Stadium: 12-10
- Last time at Nissan Stadium: TEXANS 19 at Titans 16 in OT (12-17-23)
- > Titans vs. Texans at NRG Stadium: 11-11
- Last Time at NRG Stadium: Titans 3 at TEXANS 26 (12-31-23)
- First time: Texans 10 at TITANS 17 (11-10-02)
- Brian Callahan's record vs. Texans: 0-0
- > DeMeco Ryans' record vs. Titans: 2-0
- > Brian Callahan's record vs. DeMeco Ryans: 0-0

#### A TITANS VICTORY WOULD ...

- Give Brian Callahan a 3-8 record as a head coach.
- Give Will Levis a 5-12 career record as a starting quarterback.
- Improve the Titans' all-time record against the Texans to 24-21.
- Improve the Titans' record within the AFC South in 2024 to 1-1.

#### **QUICK CLICKS**

#### From Last Week's Game

**Game Center** 

Gamebook (PDF)

**Watch Highlights** 

Postgame Press Conference Video: Brian Callahan

Jim Wyatt: Six Things That Stood Out

Game Photos

#### **Titans Information**

**Latest News** 

Most Recent Press Conferences

**New Nissan Stadium Information** 

**Titans Media Guide** 

**Titans Tickets** 

Titans in the Community

<u>Current Nissan Stadium & Game Day Information</u>

**Titans Podcasts and Titans Radio** 





#### **SERIES HISTORY**

The Titans-Texans rivalry is in its 23rd year since the expansion Texans began play and the AFC South was formed in 2002. In 44 games, the Titans are 23-21 against the Texans, including a 12-10 mark at Nissan Stadium and an 11-11 record at NRG Stadium.

The last time the Titans and Texans met at NRG Stadium was Dec. 31, 2023. The Texans won 26-3, as then-rookie quarterback **C.J. Stroud** passed for 213 yards and a touchdown in his first appearance against the Titans. The Texans clinched the 2023 division title a week later.

In the most recent matchup at Nissan Stadium, which took place on Dec. 17, 2023, **Case Keenum** started at quarterback for the Texans in place of the injured Stroud. Houston escaped with a 19-16 overtime victory after **Ka'imi Fairbairn** made a 54-yard field goal as time expired in the extra period.

Several recent late-season battles with the Texans have had playoff implications for the Titans. On Jan. 9, 2022, they won 28-25 at Houston to clinch the top seed in the AFC playoff field.

In the 2020 season finale (Jan. 3, 2021), the Titans traveled to Houston needing a win to secure their first AFC South title since 2008. They got it when **Sam Sloman's** 37-yard field goal provided the margin in a 41-38 win, capping an historic afternoon during which Henry established a franchise record with 250 rushing yards and concluded the season with a franchise-record 2,027 rushing yards.

In the 2019 finale, the two eventual playoff teams met at NRG Stadium. The Texans had already clinched the AFC South, while the Titans went into the day potentially needing a win to secure the wild card berth. The Texans had defended their home turf a series-record seven consecutive times against the Titans, but the Titans came away with a 35-14 win.

The Titans franchise has a rich and storied history with the city of Houston. Under late owner **K.S.** "Bud" Adams Jr., the Titans existed as the Houston Oilers from 1960-96. In Houston, the Oilers won the first two American Football League Championships and made a total of 15 playoff appearances. The team moved to Tennessee in 1997 and in 1999 adopted the "Titans" moniker.

Ten players who spent a significant portion of their careers in a Houston Oilers uniform are enshrined in the Pro Football Hall of Fame, including former quarterback **Warren Moon**, outside linebacker **Robert Brazile**, defensive tackle **Curley Culp** and offensive lineman **Bruce Matthews**.

Current Titans Controlling Owner and Chairman **Amy Adams Strunk** is a graduate of the University of Texas and resides in Waller, Texas.

#### **MOST RECENT MATCHUPS**

#### 2021 Week 18 • Jan. 9, 2022 • TITANS 28 at Texans 25

With their win in the regular season finale, the Titans clinch the first seed in the AFC playoffs ... They build a 21-0 lead in the second quarter before the Texans score 18 consecutive points in the second half ... With the score 21-18 in the fourth quarter, Ryan Tannehill escapes a near sack to complete a 36-yard pass to Nick Westbrook-Ikhine, leading to the decisive three-yard touchdown catch by Julio Jones ... Tannehill passes for 287 yards and touchdowns to four different receivers, out-dueling Texans rookie Davis Mills (301 yards, three touchdowns) ... The Titans offense totals 405 yards and converts 61.5 percent on third down (8-13).

#### 2022 Week 8 • Oct. 30, 2022 • TITANS 17 at Texans 10

Derrick Henry rushes for 219 yards and two touchdowns on 32 carries, and the team's 314 rushing yards make up the second-best total in franchise history ... Henry records his fourth consecutive game against Houston with 200 rushing yards and multiple touchdowns ... Henry scores his 75th career touchdown to break Eddie George's franchise record (74) ... Rookie quarterback Malik Willis records his first NFL start with Ryan Tannehill inactive ... The Titans defense limits the Texans to 161 total yards, the fewest by a Titans opponent since 2010 ... Texans quarterback Davis Mills is sacked three times and throws one interception (Kristian Fulton).

#### 2022 Week 16 • Dec. 24, 2022 • TEXANS 19 at Titans 14

The Texans earn their second win of the season ... The temperature at kickoff is 20 degrees, making it the coldest home game in Titans/Oilers history ... Kickoff is delayed one hour due to Nashville area power issues caused by the cold ... Malik Willis starts for an injured Ryan Tannehill at quarterback ... The Texans force three turnovers and sack Willis four times ... Derrick Henry rushes for 126 yards, including a 48-yard score ... The Texans score the go-ahead touchdown on a six-yard pass from Davis Mills to Brandin Cooks with 2:52 remaining in the fourth quarter.

#### 2023 Week 15 • Dec. 17, 2023 • TEXANS 19 at TITANS 16 (OT)

Ka'imi Fairbairn makes a game-winning 54-yard field goal as time expires in overtime ... Texans quarterback Case Keenum, starting for an injured C.J. Stroud, passes for 229 yards and a touchdown ... Devin Singletary leads the Texans with 121 rushing yards and adds 49 receiving yards, including a 41-yard grab to set up the game-winning field goal ... The Texans defense limits Derrick Henry to nine total yards on 16 rushing attempts ... The Titans jump out to a 13-0 lead after defensive back Elijah Molden returns an interception 44 yards for a touchdown ... Houston outscores the Titans 19-3 to finish the game.

#### 2023 Week 17 • Dec. 31, 2023 • Titans 3 at TEXANS 26

The Texans score the first 20 points of the game in the first half before Nick Folk provides the Titans' only points with a 53-yard field goal ... Titans starting quarterback Will Levis exits the game in the second quarter due to injury, and Ryan Tannehill enters in relief ... Texans rookie quarterback C.J. Stroud completes 24 of 32 passes for 213 yards and one touchdown ... The Texans defense totals six sacks, including a strip-sack by Jerry Hughes that results in a 13-yard return for a touchdown by Sheldon Rankins ... The Texans defense thwarts a 72-yard drive by Tennessee in the third quarter with a fourth-down stop from the three-yard line.

#### **ALL-TIME SERIES RESULTS**

### TITANS vs. TEXANS Titans lead 23-21

Site	W/L	Score	Date	Site	W/L	Score
Ten	W	17-10	12-29-13	Ten	W	16-10
Hou	W	13-3	10-26-14	Ten	L	16-30
Ten	W	38-17	11-30-14	Hou	L	21-45
Hou	W	27-24	11-1-15	Hou	L	6-20
Ten	L	10-20	12-27-15	Ten	L	6-34
Hou	L	21-31	10-2-16	Hou	L	20-27
Hou	W	34-20	1-1-17	Ten	W	24-17
Ten	W	13-10	10-1-17	Hou	L	14-57
Ten	W	28-22	12-3-17	Ten	W	24-13
Hou	W	26-20 OT	9-16-18	Ten	W	20-17
Hou	W	38-36	11-26-18	Hou	L	17-34
Ten	W	28-20	12-15-19	Ten	L	21-24
Ten	W	31-12	12-29-19	Hou	W	35-14
Hou	L	12-13	10-18-20	Ten	W	42-36 OT
Ten	L	31-34	1-3-21	Hou	W	41-38
Hou	W	20-17	11-21-21	Ten	L	13-22
Hou	L	0-20	1-9-22	Hou	W	28-25
Ten	W	31-17	10-30-22	Hou	W	17-10
Ten	L	7-41	12-24-22	Ten	L	14-19
Hou	W	23-22	12-17-23	Ten	L	16-19 OT
Hou	L	14-38	12-31-23	Hou	L	3-26
Ten	L	10-24				
Hou	L	24-30 OT				
	Ten Hou Ten Hou Hou Ten Hou Hou Ten Hou Ten Hou Ten Hou Ten Hou Ten Hou Hou Ten Hou Hou Ten Hou Ten Hou Ten Hou Ten	Ten W Hou W Ten W Hou L Hou L Hou W Ten W Ten W Hou W Hou W Ten W Hou L Ten L Hou L Ten L Hou W Hou L Ten L Hou W Hou L Ten W Hou L Ten W Ten W Hou L Ten L Hou W Hou L Ten L	Ten W 17-10 Hou W 13-3 Ten W 38-17 Hou W 27-24 Ten L 10-20 Hou L 21-31 Hou W 34-20 Ten W 13-10 Ten W 28-22 Hou W 26-20 OT Hou W 38-36 Ten W 28-20 Ten W 31-12 Hou L 12-13 Ten L 31-34 Hou W 20-17 Hou L 0-20 Ten W 31-17 Ten L 7-41 Hou W 23-22 Hou L 14-38 Ten L 10-24	Ten         W         17-10         12-29-13           Hou         W         13-3         10-26-14           Ten         W         38-17         11-30-14           Hou         W         27-24         11-1-15           Ten         L         10-20         12-27-15           Hou         L         21-31         10-2-16           Hou         W         34-20         1-1-17           Ten         W         13-10         10-1-17           Ten         W         28-22         12-3-17           Hou         W         28-20         9-16-18           Hou         W         38-36         11-26-18           Ten         W         31-12         12-29-19           Hou         L         12-13         10-18-20           Ten         L         31-34         1-3-21           Hou         W         20-17         11-21-21           Hou         L         0-20         1-9-22           Ten         W         31-17         10-30-22           Ten         L         7-41         12-24-22           Hou         L         14-38         12-31-23 <t< td=""><td>Ten         W         17-10         12-29-13         Ten           Hou         W         13-3         10-26-14         Ten           Ten         W         38-17         11-30-14         Hou           Hou         W         27-24         11-1-15         Hou           Ten         L         10-20         12-27-15         Ten           Hou         L         21-31         10-2-16         Hou           Hou         W         34-20         1-1-17         Ten           Ten         W         13-10         10-1-17         Hou           Ten         W         28-22         12-3-17         Ten           Hou         W         28-20         12-16-18         Ten           Hou         W         38-36         11-26-18         Hou           Ten         W         31-12         12-29-19         Hou           Hou         L         12-13         10-18-20         Ten           Ten         L         31-34         1-3-21         Hou           Hou         W         20-17         11-21-21         Ten           Hou         L         0-20         1-9-22         Hou</td><td>Ten         W         17-10         12-29-13         Ten         W           Hou         W         13-3         10-26-14         Ten         L           Ten         W         38-17         11-30-14         Hou         L           Hou         W         27-24         11-1-15         Hou         L           Ten         L         10-20         12-27-15         Ten         L           Hou         L         21-31         10-2-16         Hou         L           Hou         W         34-20         1-1-17         Ten         W           Ten         W         13-10         10-1-17         Hou         L           Ten         W         28-22         12-3-17         Ten         W           Hou         W         28-20         9-16-18         Ten         W           Hou         W         38-36         11-26-18         Hou         L           Ten         W         31-12         12-29-19         Hou         W           Hou         L         12-13         10-18-20         Ten         W           Hou         L         12-13         10-18-20         Ten         &lt;</td></t<>	Ten         W         17-10         12-29-13         Ten           Hou         W         13-3         10-26-14         Ten           Ten         W         38-17         11-30-14         Hou           Hou         W         27-24         11-1-15         Hou           Ten         L         10-20         12-27-15         Ten           Hou         L         21-31         10-2-16         Hou           Hou         W         34-20         1-1-17         Ten           Ten         W         13-10         10-1-17         Hou           Ten         W         28-22         12-3-17         Ten           Hou         W         28-20         12-16-18         Ten           Hou         W         38-36         11-26-18         Hou           Ten         W         31-12         12-29-19         Hou           Hou         L         12-13         10-18-20         Ten           Ten         L         31-34         1-3-21         Hou           Hou         W         20-17         11-21-21         Ten           Hou         L         0-20         1-9-22         Hou	Ten         W         17-10         12-29-13         Ten         W           Hou         W         13-3         10-26-14         Ten         L           Ten         W         38-17         11-30-14         Hou         L           Hou         W         27-24         11-1-15         Hou         L           Ten         L         10-20         12-27-15         Ten         L           Hou         L         21-31         10-2-16         Hou         L           Hou         W         34-20         1-1-17         Ten         W           Ten         W         13-10         10-1-17         Hou         L           Ten         W         28-22         12-3-17         Ten         W           Hou         W         28-20         9-16-18         Ten         W           Hou         W         38-36         11-26-18         Hou         L           Ten         W         31-12         12-29-19         Hou         W           Hou         L         12-13         10-18-20         Ten         W           Hou         L         12-13         10-18-20         Ten         <







#### TITANS-TEXANS: THE LAST MEETING



#### Week 17: Titans 3, Texans 26 Sunday, Dec. 31, 2023 • 12:00 p.m. CST • NRG Stadium



In Week 17 of the 2023 season, the Titans traveled to Houston for their final road game of the season and fell to AFC South rival Texans by a score of 26-3.

After the Titans went three-and-out to start the game, Houston drove down to the Tennessee 10-yard line but were unable to find the end zone and settled for a 28 yard field goal from **K Ka'imi Fairbairn** to take an early 3-0 lead.

Later in the first, Titans defense appeared to force a three-and-out, but **OLB Caleb Murphy** ran into **P Cameron Johnston** to give the Texans a fresh set of downs. The Texans capitaliaized on the penalty with a 13-play, 94-yard drive capped off by a 12-yard touchdown pass from **QB C.J. Stroud** to **TE Brevin Jordan** to give the Texans a 10-0 lead.

On Tennessee's next offensive play, **QB Will Levis** lost the ball when he was sacked by **DE Jerry Hughes**. **DT Sheldon Rankins** recovered the loose ball and ran it in for a touchdown from 13 yards out, which made it 17-0 at the 10:02 mark of the second quarter. Levis was injured on the play and did not return to the game.

The Texans stretch their lead to 20-0 on another Fairbairn field goal, this one from 38 yards out, with 4:17 left in the half.

Tennessee finally got on the board with a 53-yard field goal by **K Nick Folk** as time expired in the first half. The drive featured a 32-yard completion from **QB Ryan Tannehill** to **WR Chris Moore** and an 18-yard completion to **WR DeAndre Hopkins**, but also included two sacks on Tannehill for 17 yards in losses.

The Texans opened the second half with a 12-play, 71-yard drive that culminated in a 27-yard field goal from Fairbairn to make it 23-3 with 9:35 left in the third.

Tennessee responded by driving down to the Texans four-yard line. The drive featured four rushes by **RB Derrick Henry** for 28 yards, including a 16-yard run that put him above the 1,000-yard rushing mark on the season. Hopkins also had two receptions for 30 yards on the drive which put him over the 1,000-yard receiving mark. But facing fourth-and-three at the three-yard line, the Titans were unable to convert and ultimately turned it over on downs.

Houston extended its lead to 26-3 with a 51-yard field goal by Fairbairn with 5:33 left in the game. The Titans did not score again, as they fell to 5-11 on the season.

9	_	n	D	IN	ıc

	1		3	4	Finai
Tennessee	0	3	0	0	3
Houston	3	17	3	3	26

IEAW	SCORING PLAY	IIIVIE	
Texans	K.Fairbairn 28 yd. Field Goal	1-7:17	
Texans	B.Jordan 12 yd. pass from C.Stroud (K.Fairbairn kick)	2-10:10	
Texans	S.Rankins 13 yd. fumble return (K.Fairbairn kick)	2-10:02	
Texans	K.Fairbairn 38 yd. Field Goal	2-4:17	
Titans	N.Folk 53 yd. Field Goal	2-0:00	
Texans	K.Fairbairn 27 yd. Field Goal	3-9:35	
Texans	K.Fairbairn 51 yd. Field Goal	4-5:33	

Missed FGs: None Attendance: 71,517 Time of Game: 2:39 Weather: Inside Referee: Scott Novak

CLICK TO WATCH HIGHLIGHTS



#### **TEAM STATISTICS**

	Titans	Texans
TOTAL FIRST DOWNS	11	20
THIRD DOWN EFFICIENCY	1-12-8.3% 3	3-11-27.3%
FOURTH DOWN EFFICIENCY	2-4-50.0%	0-0-0.0%
TOTAL NET YARDS	187	312
Plays - Avg.	53-3.5	61-5.1
NET YARDS RUSHING	53	111
Rushes - Avg.	21-2.5	28-4.0
NET YARDS PASSING	134	201
Sacks - Yards Lost	6-50	1-12
PASS ATT-COMP-INT	26-18-0	32-24-0
PUNTS - Avg.	5-49.6	3-51.7
Net Punting Average	43.6	44.3
PUNT RETURNS - Yards	2-22	2-30
KICKOFF RETURNS - Yards	0-0	1-21
INTERCEPTIONS - Yards	0-0	0-0
PENALTIES Number and Yards	3-15	1-6
FUMBLES Number and Lost	1-1	1-0
TOUCHDOWNS	0	2
EXTRA POINTS Made-Attempts	0-0	2-2
RED ZONE EFFICIENCY	0-1-0%	1-3-33%
GOAL TO GO EFFICIENCY	0-1-0%	0-1-0%
SAFETIES	0	0
GIVEAWAYS	1	0
TAKEAWAYS	0	1
TIME OF POSSESSION	26:49	33:11

1	TITAN	10	CTARTERO									
ı			STARTERS				IEX	ANS	STARTERS			
ı	OFFE	NS	E	DEFE	INSE		OFF	ENS	E	DEFE	ENSE	
ı	WR 1	14	C.Dowell	OLB	49	A.Key	WR	85	N.Brown	LB	53	B.Cashman
ı	LT 7	71	A.Dillard	DT	92	M.Davidson	TE	9	B.Jordan	DE	55	J.Hughes
ı	LG 7	77	P.Skoronski	NT	94	J.Johnson	TE	86	D.Schultz	DT	94	K.Davis
ı	C 5	55	A.Brewer	DL	96	D.Autry	LT	78	L.Tunsil	DT	98	S.Rankins
ı	RG 6	60	D.Brunskill	LB	2	A.Al-Shaair	LG	70	J.Scruggs	DE	95	D.Barnett
ı	RT 7	75	D.Radunz	LB	41	O.Reese	С	63	M.Deiter	LB	48	C.Harris
ı	OL 6	31	J.Ojukwu	DB	33	E.Garror	RG	69	S.Mason	LB	6	D.Perryman
ı	TE 8	35	C.Okonkwo	CB	0	S.Murphy-Bunting	RT	67	C.Heck	CB	24	D.Stingley
ı	QB 8	3	W.Levis	S	35	K.Wallace	WR	12	N.Collins	CB	21	S.Nelson
ı	RB 3	32	T.Spears	S	24	E.Molden	QB	7	C.Stroud	S	30	D.Houston-Carson
ı	RB 2	22	D.Henry	CB	21	R.McCreary	RB	26	D.Singletary	S	5	J.Pitre

TITANS INDIVIDUAL STATISTICS									
Rushing	-	Att	Yds	Avg		Lg	TD		
D.Henry		12	42	3.5		16	0		
J.Ward		3	11	3.7		8	0		
T.Spears		6	0	0.0		5	0		
Total		21	53	2.5		16	0		
Passing	Att	Cmp	Yds	TD	Lg	IN	Rt		
R.Tannehill	20	16	168	0	32	0	101.7		
W.Levis	6	2	16	0	12	0	42.4		

0 32 0 89.3

Receiving	No	Yds	Avg	Lg	TD
D.Hopkins	7	72	10.3	18	0
T.Spears	4	29	7.3	10	0
C.Okonkwo	3	34	11.3	21	0
T.Burks	2	11	5.5	7	0
C.Moore	1	32	32.0	32	0
K.Rader	1	6	6.0	6	0
Total	18	184	10.2	32	0
Interceptions	No	Yds	Avg	Lg	TD

Leading Tacklers (Press Box Totals)

K.Wallace 11-7-4; O.Reese 9-3-6

Sacks: H.Landry 1 FF: E.Molden 1 FR: None

Total

#### TEXANS INDIVIDUAL STATISTICS

Att	Yds	Avg	Lg	TD
16	80	5.0	24	0
8	16	2.0	5	0
1	7	7.0	7	0
1	4	4.0	4	0
1	4	4.0	4	0
1	0	0.0	0	0
28	111	4.0	24	0
	16 8 1 1 1	16 80 8 16 1 7 1 4 1 4	16 80 5.0 8 16 2.0 1 7 7.0 1 4 4.0 1 0 0.0	16 80 5.0 24 8 16 2.0 5 1 7 7.0 7 1 4 4.0 4 1 0 0.0 0

Passing	Att	Cmp	Yds	TD	Lg	IN	Rt
C.Stroud	32	24	213	1	21	0	102.7
Total	32	24	213	1	21	0	102.7

No	Yds	Avg	Lg	TD
7	80	11.4	21	0
4	58	14.5	18	0
3	6	2.0	3	0
2	19	9.5	12	0
2	19	9.5	12	1
2	8	4.0	8	0
1	8	8.0	8	0
1	8	8.0	8	0
1	5	5.0	5	0
1	2	2.0	2	0
24	213	8.9	21	1
	7 4 3 2 2 2 1 1 1	7 80 4 58 3 6 2 19 2 19 2 8 1 8 1 8 1 5 1 2	7 80 11.4 4 58 14.5 3 6 2.0 2 19 9.5 2 19 9.5 2 8 4.0 1 8 8.0 1 8 8.0 1 5 5.0 1 2 2.0	7 80 11.4 21 4 58 14.5 18 3 6 2.0 3 2 19 9.5 12 2 19 9.5 12 2 8 4.0 8 1 8 8.0 8 1 8 8.0 8 1 5 5.0 5 1 2 2.0 2

Interceptions No Yds Avg Lg TD None

**Leading Tacklers (Press Box Totals)** 

D.King 8-3-5; J.Pitre 7-3-4

Sacks: W.Anderson 2; D.Barnett 1.5; J.Hughes 1;

S.Rankins 1; K.Hinish 0.5

FF: J.Hughes 1 FR: S.Rankins 1





80.5 75.2 89.1

#### **2024 TALE OF THE TAPE**

OFFENSE	TEN		NFL/Avg
GAMES (W-L-T) FIRST DOWNS	2-8-0 181	6-4-0 195	201.4
Rushing	67	56	69.6
Passing	95	125	113.7
Penalty	19	14	18.1
YDS GAINED (tot)	2954	3381	3454.6
Avg per Game RUSHING (net)	295.4 1170	338.1 1194	335.0 1242.8
Avg per Game	117.0	119.4	120.5
Rushes	268	284	280.7
Yards per Rush	4.4	4.2	4.4
PASSING (net)	1784	2187	2211.8
Avg per Game Attempts	178.4 307	218.7 344	214.5 332.0
Completions	194	215	217.2
Completion Pct	63.2%	62.5%	65.4%
Yards Gained	1975	2463	2378.4
Sacked	33	35	25.5
Yards Lost Had Intercepted	191 12	276 6	166.6 7.4
Yards Opp Ret	128	44	74.2
Opp TDs on Int	2	0	0.4
PUNTS	50	47	39.8
Avg Yards	48.6	46.0	48.0
PUNT RETURNS	24	27	17.2
Avg Return Returned for TD	8.5 0	8.3 0	10.6 0.2
KICKOFF RETURNS	20	14	16.4
Avg Return	26.3	29.1	26.9
Returned for TD	0	0	0.1
PENALTIES	82	72	65.4
Yards Penalized FUMBLES BY	630	604	525.0
FUMBLES BY Fumbles Lost	15 6	8 5	11.7 5.1
Opp Fumbles	11	11	11.7
Opp Fumbles Lost	4	5	5.1
POSS. TIME (avg)	31:43	32:57	30:00
TOUCHDOWNS	18	22	25.7
Rushing Passing	6 12	10 12	9.9 14.5
Fassilly			
Returns		0	12
Returns EXTRA POINT KICKS	0 18/18	0 20/20	1.2 96.5%
EXTRA POINT KICKS 2-PT CONVERSIONS	18/18 0/0	20/20 0/2	96.5% 31.3%
EXTRA POINT KICKS 2-PT CONVERSIONS FIELD GOALS/ATT	18/18 0/0 14/15	20/20 0/2 24/29	96.5% 31.3% 85.0%
EXTRA POINT KICKS 2-PT CONVERSIONS	18/18 0/0	20/20 0/2	96.5% 31.3%
EXTRA POINT KICKS 2-PT CONVERSIONS FIELD GOALS/ATT POINTS SCORED	18/18 0/0 14/15 170	20/20 0/2 24/29 224	96.5% 31.3% 85.0% 232.5
EXTRA POINT KICKS 2-PT CONVERSIONS FIELD GOALS/ATT	18/18 0/0 14/15	20/20 0/2 24/29	96.5% 31.3% 85.0% 232.5
EXTRA POINT KICKS 2-PT CONVERSIONS FIELD GOALS/ATT POINTS SCORED  DEFENSE POINTS ALLOWED OPP FIRST DOWNS	18/18 0/0 14/15 170 TEN 263 178	20/20 0/2 24/29 224 HOU 226 169	96.5% 31.3% 85.0% 232.5 NFL/Avg 232.5 201.4
EXTRA POINT KICKS 2-PT CONVERSIONS FIELD GOALS/ATT POINTS SCORED  DEFENSE POINTS ALLOWED OPP FIRST DOWNS Rushing	18/18 0/0 14/15 170 TEN 263 178 62	20/20 0/2 24/29 224 HOU 226 169 59	96.5% 31.3% 85.0% 232.5 NFL/Avg 232.5 201.4 69.6
EXTRA POINT KICKS 2-PT CONVERSIONS FIELD GOALS/ATT POINTS SCORED  DEFENSE POINTS ALLOWED OPP FIRST DOWNS Rushing Passing	18/18 0/0 14/15 170 TEN 263 178 62 88	20/20 0/2 24/29 224 HOU 226 169 59 92	96.5% 31.3% 85.0% 232.5 NFL/Avg 232.5 201.4 69.6 113.7
EXTRA POINT KICKS 2-PT CONVERSIONS FIELD GOALS/ATT POINTS SCORED  DEFENSE POINTS ALLOWED OPP FIRST DOWNS Rushing Passing Penalty	18/18 0/0 14/15 170 TEN 263 178 62 88 28	20/20 0/2 24/29 224 HOU 226 169 59 92 18	96.5% 31.3% 85.0% 232.5 NFL/Avg 232.5 201.4 69.6 113.7 18.1
EXTRA POINT KICKS 2-PT CONVERSIONS FIELD GOALS/ATT POINTS SCORED  DEFENSE POINTS ALLOWED OPP FIRST DOWNS Rushing Passing	18/18 0/0 14/15 170 TEN 263 178 62 88	20/20 0/2 24/29 224 HOU 226 169 59 92	96.5% 31.3% 85.0% 232.5 NFL/Avg 232.5 201.4 69.6 113.7
EXTRA POINT KICKS 2-PT CONVERSIONS FIELD GOALS/ATT POINTS SCORED  DEFENSE POINTS ALLOWED OPP FIRST DOWNS Rushing Passing Penalty OPP YARDS GAINED (tot) Avg per Game OPP RUSHING (net)	18/18 0/0 14/15 170 TEN 263 178 62 88 28 2780 278.0 1134	20/20 0/2 24/29 224 HOU 226 169 92 18 2880 288.0 1133	96.5% 31.3% 85.0% 232.5 NFL/Avg 232.5 201.4 69.6 113.7 18.1 3454.6 335.0 1242.8
EXTRA POINT KICKS 2-PT CONVERSIONS FIELD GOALS/ATT POINTS SCORED  DEFENSE POINTS ALLOWED OPP FIRST DOWNS Rushing Passing Penalty OPP YARDS GAINED (tot) Avg per Game OPP RUSHING (net) Avg per Game	18/18 0/0 14/15 170 TEN 263 178 62 88 28 2780 278.0 1134 113.4	20/20 0/2 24/29 224 HOU 226 169 59 92 18 2880 288.0 1133 113.3	96.5% 31.3% 85.0% 232.5 NFL/Avg 232.5 201.4 69.6 113.7 18.1 3454.6 335.0 1242.8 120.5
EXTRA POINT KICKS 2-PT CONVERSIONS FIELD GOALS/ATT POINTS SCORED  DEFENSE POINTS ALLOWED OPP FIRST DOWNS Rushing Passing Penalty OPP YARDS GAINED (tot) Avg per Game OPP RUSHING (net) Avg per Game Rushes	18/18 0/0 14/15 170 TEN 263 178 62 88 28 2780 2780 1134 113.4 277	20/20 0/2 24/29 224 HOU 226 169 59 92 18 2880 288.0 1133 113.3 249	96.5% 31.3% 85.0% 232.5 NFL/Avg 232.5 201.4 69.6 113.7 18.1 3454.6 335.0 1242.8 120.5 280.7
EXTRA POINT KICKS 2-PT CONVERSIONS FIELD GOALS/ATT POINTS SCORED  DEFENSE POINTS ALLOWED OPP FIRST DOWNS Rushing Passing Penalty OPP YARDS GAINED (tot) Avg per Game OPP RUSHING (net) Avg per Game Rushes Yards per Rush	18/18 0/0 14/15 170 TEN 263 178 62 88 28 2780 278.0 1134 113.4	20/20 0/2 24/29 224 HOU 226 169 59 92 18 2880 288.0 1133 113.3	96.5% 31.3% 85.0% 232.5 NFL/Avg 232.5 201.4 69.6 113.7 18.1 3454.6 335.0 1242.8 120.5 280.7 4.4
EXTRA POINT KICKS 2-PT CONVERSIONS FIELD GOALS/ATT POINTS SCORED  DEFENSE POINTS ALLOWED OPP FIRST DOWNS Rushing Passing Penalty OPP YARDS GAINED (tot) Avg per Game OPP RUSHING (net) Avg per Game Rushes	18/18 0/0 14/15 170 TEN 263 178 62 88 28 2780 278.0 113.4 113.4 277 4.1	20/20 0/2 24/29 224 HOU 226 169 59 288.0 288.0 113.3 113.3 249 4.6	96.5% 31.3% 85.0% 232.5 NFL/Avg 232.5 201.4 69.6 113.7 18.1 3454.6 335.0 1242.8 120.5 280.7
EXTRA POINT KICKS 2-PT CONVERSIONS FIELD GOALS/ATT POINTS SCORED  DEFENSE POINTS ALLOWED OPP FIRST DOWNS Rushing Passing Penalty OPP YARDS GAINED (tot) Avg per Game OPP RUSHING (net) Avg per Game Rushes Yards per Rush OPP PASSING (net) Avg per Game Pass Attempts	18/18 0/0 14/15 170 TEN 263 178 62 88 28 278.0 278.0 113.4 277 4.1 164.6 281	20/20 0/2 24/29 224 HOU 226 169 59 92 18 288.0 288.0 1133 113.3 249 4.6 1747 174.7 307	96.5% 31.3% 85.0% 232.5 NFL/Avg 232.5 201.4 69.6 113.7 18.1 3454.6 335.0 1242.8 120.5 280.7 4.4 2211.8 214.5 332.0
EXTRA POINT KICKS 2-PT CONVERSIONS FIELD GOALS/ATT POINTS SCORED  DEFENSE POINTS ALLOWED OPP FIRST DOWNS Rushing Passing Penalty OPP YARDS GAINED (tot) Avg per Game OPP RUSHING (net) Avg per Game Rushes Yards per Rush OPP PASSING (net) Avg per Game Pass Attempts Pass Completions	18/18 0/0 14/15 170 TEN 263 178 62 88 28 278.0 278.0 113.4 277 4.1 1646 164.6 281 180	20/20 0/2 24/29 224 HOU 226 169 59 92 18 2880 288.0 1133 113.3 249 4.6 1747 174.7 307 167	96.5% 31.3% 85.0% 232.5 NFL/Avg 232.5 201.4 69.6 113.7 18.1 3454.6 335.0 1242.8 120.5 280.7 4.4 2211.8 214.5 332.0 217.2
EXTRA POINT KICKS 2-PT CONVERSIONS FIELD GOALS/ATT POINTS SCORED  DEFENSE POINTS ALLOWED OPP FIRST DOWNS Rushing Passing Penalty OPP YARDS GAINED (tot) Avg per Game OPP RUSHING (net) Avg per Game Rushes Yards per Rush OPP PASSING (net) Avg per Game Pass Attempts Pass Completions Completion Pct	18/18 0/0 14/15 170 TEN 263 178 62 88 28 2780 278.0 113.4 113.4 277 4.1 1646 1646 281 180 64.1%	20/20 0/2 24/29 224 HOU 226 169 59 288.0 288.0 1133 113.3 249 4.6 1747 174.7 307 167 54.4%	96.5% 31.3% 85.0% 232.5  NFL/Avg 232.5 201.4 69.6 113.7 18.1 3454.6 335.0 1242.8 120.5 280.7 4.4 2211.8 214.5 332.0 217.2 65.4%
EXTRA POINT KICKS 2-PT CONVERSIONS FIELD GOALS/ATT POINTS SCORED  DEFENSE POINTS ALLOWED OPP FIRST DOWNS Rushing Passing Penalty OPP YARDS GAINED (tot) Avg per Game OPP RUSHING (net) Avg per Game Rushes Yards per Rush OPP PASSING (net) Avg per Game Pass Attempts Pass Completions Completion Pct Yards Gained	18/18 0/0 14/15 170 263 178 62 88 28 2780 278.0 113.4 277 4.1 1646 164.6 281 180 64.1% 1789	20/20 0/2 24/29 224 HOU 226 169 59 92 18 288.0 288.0 1133 113.3 249 4.6 1747 174.7 307 174.7 307 167 54.4%	96.5% 31.3% 85.0% 232.5  NFL/Avg 232.5 201.4 69.6 113.7 18.1 3454.6 335.0 1242.8 120.5 280.7 4.4 2211.8 214.5 332.0 217.2 65.4% 2378.4
EXTRA POINT KICKS 2-PT CONVERSIONS FIELD GOALS/ATT POINTS SCORED  DEFENSE POINTS ALLOWED OPP FIRST DOWNS Rushing Passing Penalty OPP YARDS GAINED (tot) Avg per Game OPP RUSHING (net) Avg per Game Rushes Yards per Rush OPP PASSING (net) Avg per Game Pass Attempts Pass Completions Completion Pct Yards Gained Sacked Yards Lost	18/18 0/0 14/15 170 263 178 62 88 2780 278.0 113.4 113.4 277 4.1 164.6 281 180 64.1% 1789 20 143	20/20 0/2 24/29 224 HOU 226 169 59 288.0 288.0 1133 113.3 249 4.6 1747 174.7 307 167 54.4%	96.5% 31.3% 85.0% 232.5  NFL/Avg 232.5 201.4 69.6 113.7 18.1 3454.6 335.0 1242.8 120.5 280.7 4.4 2211.8 214.5 332.0 217.2 65.4%
EXTRA POINT KICKS 2-PT CONVERSIONS FIELD GOALS/ATT POINTS SCORED  DEFENSE POINTS ALLOWED OPP FIRST DOWNS Rushing Passing Penalty OPP YARDS GAINED (tot) Avg per Game OPP RUSHING (net) Avg per Game Rushes Yards per Rush OPP PASSING (net) Avg per Game Pass Attempts Pass Completions Completion Pct Yards Gained Sacked Yards Lost INTERCEPTED BY	18/18 0/0 14/15 170 TEN 263 178 62 88 28 278.0 278.0 113.4 113.4 277 4.1 164.6 281 180 64.1% 1789 20 143 3	20/20 0/2 24/29 224 HOU 226 169 59 92 18 288.0 288.0 1133 113.3 249 4.6 174.7 174.7 307 167 54.4% 1956 29 209 13	96.5% 31.3% 85.0% 232.5 NFL/Avg 232.5 201.4 69.6 113.7 18.1 3454.6 335.0 1242.8 120.5 280.7 4.4 2211.8 214.5 332.0 217.2 65.4% 2378.4 25.5 166.6 7.4
EXTRA POINT KICKS 2-PT CONVERSIONS FIELD GOALS/ATT POINTS SCORED  DEFENSE POINTS ALLOWED OPP FIRST DOWNS Rushing Passing Penalty OPP YARDS GAINED (tot) Avg per Game OPP RUSHING (net) Avg per Game Rushes Yards per Rush OPP PASSING (net) Avg per Game Pass Attempts Pass Completions Completion Pct Yards Gained Sacked Yards Lost INTERCEPTED BY Yards Returned	18/18 0/0 14/15 170 TEN 263 178 62 88 2780 278.0 113.4 277 4.1 16466 164.6 281 180 64.1% 1789 20 143 3	20/20 0/2 24/29 224 HOU 226 169 59 92 18 288.0 288.0 113.3 113.3 249 4.6 1747 1747 1747 167 54.4% 1956 29 209 13 94	96.5% 31.3% 85.0% 232.5  NFL/Avg 232.5 201.4 69.6 113.7 18.1 3454.6 335.0 1242.8 120.5 280.7 4.4 2211.8 214.5 332.0 217.2 65.4% 2378.4 25.5 166.6 7.4 74.2
EXTRA POINT KICKS 2-PT CONVERSIONS FIELD GOALS/ATT POINTS SCORED  DEFENSE POINTS ALLOWED OPP FIRST DOWNS Rushing Passing Penalty OPP YARDS GAINED (tot) Avg per Game OPP RUSHING (net) Avg per Game Rushes Yards per Rush OPP PASSING (net) Avg per Game Pass Attempts Pass Completions Completion Pct Yards Gained Sacked Yards Lost INTERCEPTED BY Yards Returned Returned for TD	18/18 0/0 14/15 170 TEN 263 178 62 88 28 2780 278.0 113.4 113.4 277 4.1 1646 164.6 281 180 64.1% 1789 20 143 3 49 0	20/20 0/2 24/29 224 HOU 226 169 59 92 18 288.0 288.0 113.3 113.3 249 4.6 174.7 174.7 307 167 54.4% 1956 29 209 13 94 0	96.5% 31.3% 85.0% 232.5 NFL/Avg 232.5 201.4 69.6 113.7 18.1 3454.6 335.0 1242.8 120.5 280.7 4.4 2211.8 214.5 332.0 217.2 65.4% 2378.4 25.5 166.6 7.4 74.2 0.4
EXTRA POINT KICKS 2-PT CONVERSIONS FIELD GOALS/ATT POINTS SCORED  DEFENSE POINTS ALLOWED OPP FIRST DOWNS Rushing Passing Penalty OPP YARDS GAINED (tot) Avg per Game OPP RUSHING (net) Avg per Game Rushes Yards per Rush OPP PASSING (net) Avg per Game Pass Attempts Pass Completions Completion Pct Yards Gained Sacked Yards Lost INTERCEPTED BY Yards Returned Returned for TD OPP PUNT RETURNS	18/18 0/0 14/15 170 TEN 263 178 62 88 278.0 278.0 113.4 277 4.1 1646 164.6 281 180 64.1% 1789 20 143 3 49 0 31	20/20 0/2 24/29 224 HOU 226 169 59 92 18 288.0 288.0 1133 113.3 249 4.6 1747 174.7 307 167 54.4% 1956 29 209 13 94 0 15	96.5% 31.3% 85.0% 232.5 NFL/Avg 232.5 201.4 69.6 113.7 18.1 3454.6 335.0 1242.8 120.5 280.7 4.4 2211.8 214.5 332.0 217.2 65.4% 2378.4 25.5 166.6 7.4 74.2 0.4 17.2
EXTRA POINT KICKS 2-PT CONVERSIONS FIELD GOALS/ATT POINTS SCORED  DEFENSE POINTS ALLOWED OPP FIRST DOWNS Rushing Passing Penalty OPP YARDS GAINED (tot) Avg per Game OPP RUSHING (net) Avg per Game Rushes Yards per Rush OPP PASSING (net) Avg per Game Pass Attempts Pass Completions Completion Pct Yards Gained Sacked Yards Lost INTERCEPTED BY Yards Returned Returned for TD OPP PUNT RETURNS Avg Return	18/18 0/0 14/15 170 TEN 263 178 62 88 28 2780 278.0 113.4 113.4 277 4.1 1646 164.6 281 180 64.1% 1789 20 143 3 49 0	20/20 0/2 24/29 224 HOU 226 169 59 92 18 288.0 288.0 113.3 113.3 249 4.6 174.7 174.7 307 167 54.4% 1956 29 209 13 94 0	96.5% 31.3% 85.0% 232.5 NFL/Avg 232.5 201.4 69.6 113.7 18.1 3454.6 335.0 1242.8 120.5 280.7 4.4 2211.8 214.5 332.0 217.2 65.4% 2378.4 25.5 166.6 7.4 74.2 0.4
EXTRA POINT KICKS 2-PT CONVERSIONS FIELD GOALS/ATT POINTS SCORED  DEFENSE POINTS ALLOWED OPP FIRST DOWNS Rushing Passing Penalty OPP YARDS GAINED (tot) Avg per Game OPP RUSHING (net) Avg per Game Rushes Yards per Rush OPP PASSING (net) Avg per Game Pass Attempts Pass Completions Completion Pct Yards Gained Sacked Yards Lost INTERCEPTED BY Yards Returned Returned for TD OPP PUNT RETURNS	18/18 0/0 14/15 170 263 178 62 88 2780 278.0 1134 113.4 277 4.1 1646 164.6 281 180 64.1% 1789 20 143 3 49 0 31 17.9	20/20 0/2 24/29 224 HOU 226 169 59 92 18 288.0 288.0 113.3 249 4.6 1747 174.7 307 167 54.4% 1956 29 209 13 94 0 15 4.9	96.5% 31.3% 85.0% 232.5 NFL/Avg 232.5 201.4 69.6 113.7 18.1 3454.6 335.0 1242.8 120.5 280.7 4.4 2211.8 214.5 332.0 217.2 65.4% 2378.4 25.5 166.6 7.4 74.2 0.4 17.2 10.6
EXTRA POINT KICKS 2-PT CONVERSIONS FIELD GOALS/ATT POINTS SCORED  DEFENSE POINTS ALLOWED OPP FIRST DOWNS Rushing Passing Penalty OPP YARDS GAINED (tot) Avg per Game OPP RUSHING (net) Avg per Game Rushes Yards per Rush OPP PASSING (net) Avg per Game Pass Attempts Pass Completions Completion Pct Yards Gained Sacked Yards Lost INTERCEPTED BY Yards Returned Returned for TD OPP PUNT RETURNS Avg Return Returned for TD OPP KICKOFF RETURNS Avg Return	18/18 0/0 14/15 170 TEN 263 178 62 88 28 2780 278.0 113.4 113.6 1	20/20 0/2 24/29 224 HOU 226 169 59 288.0 288.0 1133 113.3 249 4.6 174.7 167 54.4% 1956 29 209 13 94 0 15 4.9 0 15 4.0 15 16 17 17 18 18 18 18 18 18 18 18 18 18 18 18 18	96.5% 31.3% 85.0% 232.5 NFL/Avg 232.5 201.4 69.6 113.7 18.1 3454.6 335.0 1242.8 120.5 280.7 4.4 2211.8 214.5 332.0 217.2 65.4% 2378.4 25.5 166.6 7.4 74.2 0.4 17.2 10.6 0.2 16.4 26.9
EXTRA POINT KICKS 2-PT CONVERSIONS FIELD GOALS/ATT POINTS SCORED  DEFENSE POINTS ALLOWED OPP FIRST DOWNS Rushing Passing Penalty OPP YARDS GAINED (tot) Avg per Game OPP RUSHING (net) Avg per Game Rushes Yards per Rush OPP PASSING (net) Avg per Game Pass Attempts Pass Completions Completion Pct Yards Gained Sacked Yards Lost INTERCEPTED BY Yards Returned Returned for TD OPP PUNT RETURNS Avg Return Returned for TD OPP KICKOFF RETURNS Avg Return Returned for TD	18/18 0/0 14/15 170 TEN 263 178 62 88 28 2780 278.0 113.4 113.4 277 4.1 1646 164.6 281 180 64.1% 1789 20 143 3 49 0 31 17.9 1 9 37.9 0	20/20 0/2 24/29 224 HOU 226 169 59 92 18 288.0 288.0 1133 113.3 249 4.6 1747 174.7 307 167 54.4% 1956 29 209 13 94 0 15 4.9 0	96.5% 31.3% 85.0% 232.5 NFL/Avg 232.5 201.4 69.6 113.7 18.1 3454.6 335.0 1242.8 120.5 280.7 4.4 2211.8 214.5 332.0 217.2 65.4% 2378.4 25.5 166.6 7.4 74.2 0.4 17.2 10.6 0.2 16.4 26.9 0.1
EXTRA POINT KICKS 2-PT CONVERSIONS FIELD GOALS/ATT POINTS SCORED  DEFENSE POINTS ALLOWED OPP FIRST DOWNS Rushing Passing Penalty OPP YARDS GAINED (tot) Avg per Game OPP RUSHING (net) Avg per Game Rushes Yards per Rush OPP PASSING (net) Avg per Game Pass Attempts Pass Completions Completion Pct Yards Gained Sacked Yards Lost INTERCEPTED BY Yards Returned Returned for TD OPP PUNT RETURNS Avg Return Returned for TD OPP KICKOFF RETURNS Avg Return Returned for TD OPP TOUCHDOWNS	18/18 0/0 14/15 170 TEN 263 178 62 88 278.0 278.0 113.4 277 4.1 1646 164.6 281 180 1789 20 143 3 49 0 31 17.9 1 9 37.9 0 30	20/20 0/2 24/29 224 HOU 226 169 59 92 18 288.0 288.0 113.3 249 4.6 1747 174.7 307 167 54.4% 1956 29 209 13 90 15 4.9 0 25 15 0 27	96.5% 31.3% 85.0% 232.5 NFL/Avg 232.5 201.4 69.6 113.7 18.1 3454.6 335.0 1242.8 120.5 280.7 4.4 2211.8 214.5 332.0 217.2 65.4% 2378.4 25.5 166.6 7.4 74.2 0.4 17.2 10.6 0.2 16.4 26.9 0.1 25.7
EXTRA POINT KICKS 2-PT CONVERSIONS FIELD GOALS/ATT POINTS SCORED  DEFENSE POINTS ALLOWED OPP FIRST DOWNS Rushing Passing Penalty OPP YARDS GAINED (tot) Avg per Game OPP RUSHING (net) Avg per Game Rushes Yards per Rush OPP PASSING (net) Avg per Game Pass Attempts Pass Completions Completion Pct Yards Gained Sacked Yards Lost INTERCEPTED BY Yards Returned Returned for TD OPP PUNT RETURNS Avg Return Returned for TD OPP KICKOFF RETURNS Avg Return Returned for TD OPP TOUCHDOWNS Rushing	18/18 0/0 14/15 170 TEN 263 178 62 88 2780 278.0 113.4 113.4 277 4.1 1646 164.6 281 180 64.1% 1789 20 143 3 49 0 31 17.9 1 9 37.9 0 30 11	20/20 0/2 24/29 224 HOU 226 169 59 92 18 2880 288.0 1133 113.3 249 4.6 1747 174.7 307 167 54.4% 1956 29 209 13 94 0 21 25 26 27 6	96.5% 31.3% 85.0% 232.5  NFL/Avg 232.5 201.4 69.6 113.7 18.1 3454.6 335.0 1242.8 120.5 280.7 4.4 2211.8 214.5 332.0 217.2 65.4% 2378.4 25.5 166.6 7.4 74.2 0.4 17.2 10.6 0.2 16.4 26.9 0.1 25.7 9.9
EXTRA POINT KICKS 2-PT CONVERSIONS FIELD GOALS/ATT POINTS SCORED  DEFENSE POINTS ALLOWED OPP FIRST DOWNS Rushing Passing Penalty OPP YARDS GAINED (tot) Avg per Game OPP RUSHING (net) Avg per Game Rushes Yards per Rush OPP PASSING (net) Avg per Game Pass Attempts Pass Completions Completion Pct Yards Gained Sacked Yards Lost INTERCEPTED BY Yards Returned Returned for TD OPP PUNT RETURNS Avg Return Returned for TD OPP KICKOFF RETURNS Avg Return Returned for TD OPP TOUCHDOWNS	18/18 0/0 14/15 170 TEN 263 178 62 88 278.0 278.0 113.4 277 4.1 1646 164.6 281 180 1789 20 143 3 49 0 31 17.9 1 9 37.9 0 30	20/20 0/2 24/29 224 HOU 226 169 59 92 18 288.0 288.0 113.3 249 4.6 1747 174.7 307 167 54.4% 1956 29 209 13 90 15 4.9 0 25 15 0 27	96.5% 31.3% 85.0% 232.5 NFL/Avg 232.5 201.4 69.6 113.7 18.1 3454.6 335.0 1242.8 120.5 280.7 4.4 2211.8 214.5 332.0 217.2 65.4% 2378.4 25.5 166.6 7.4 74.2 0.4 17.2 10.6 0.2 16.4 26.9 0.1 25.7
EXTRA POINT KICKS 2-PT CONVERSIONS FIELD GOALS/ATT POINTS SCORED  DEFENSE POINTS ALLOWED OPP FIRST DOWNS Rushing Passing Penalty OPP YARDS GAINED (tot) Avg per Game OPP RUSHING (net) Avg per Game Rushes Yards per Rush OPP PASSING (net) Avg per Game Pass Attempts Pass Completions Completion Pct Yards Gained Sacked Yards Lost INTERCEPTED BY Yards Returned Returned for TD OPP PUNT RETURNS Avg Return Returned for TD OPP KICKOFF RETURNS Avg Return Returned for TD OPP TOUCHDOWNS Rushing Passing	18/18 0/0 14/15 170 TEN 263 178 62 88 28 2780 278.0 113.4 277 4.1 1646 164.6 281 180 64.1% 1789 20 143 3 49 0 31 17.9 1 9 37.9 0 30 30 11.5	20/20 0/2 24/29 224 HOU 226 169 59 288.0 288.0 1133 113.3 249 4.6 1747 1747 167 54.4% 1956 29 209 13 94 0 15 15 16 17 17 17 18 18 18 18 18 18 18 18 18 18 18 18 18	96.5% 31.3% 85.0% 232.5  NFL/Avg 232.5 201.4 69.6 113.7 18.1 3454.6 335.0 1242.8 120.5 280.7 4.4 2211.8 214.5 332.0 217.2 65.4% 2378.4 25.5 166.6 7.4 74.2 0.4 17.2 10.6 0.2 16.4 26.9 0.1 25.7 9.9 14.5

#### 2024 SCHEDULE & RESULTS



#### **REGULAR SEASON**

Date	Opponent	Result
W1- 9/8	at Chicago	L, 17-24
W2- 9/15	NEW YORK JETS	L, 17-24
W3- 9/22	GREEN BAY	L, 14-30
W4- 9/30	at Miami	W, 31-12
W6- 10/13	INDIANAPOLIS	L, 17-20
W7- 10/20	at Buffalo	L, 10-34
W8- 10/27	at Detroit	L, 52-14
W9- 11/3	NEW ENGLAND	W, 20-17 (OT)
W10- 11/10	at L.A. Chargers	L, 17-27
W11- 11/17	MINNESOTA	L, 13-23
W12- 11/24	at Houston	
W13- 12/1	at Washington	
W14- 12/8	JACKSONVILLE	
W15- 12/15	CINCINNATI	
W16- 12/22	at Indianapolis	
W17- 12/29	at Jacksonville	
W18- 1/5	HOUSTON	

# HOUSTON

#### REGULAR SEASON

Date	Opponent	Result
W1- 9/8	at Indianapolis	W, 29-27
W2- 9/15	CHICAGO	W, 19-13
W3- 9/22	at Minnesota	L, 7-34
W4- 9/29	JACKSONVILLE	W, 24-20
W5- 10/6	BUFFALO	W, 23-20
W6- 10/13	at New England	W, 41-21
W7- 10/20	at Green Bay	L, 22-24
W8- 10/27	INDIANAPOLIS	W, 23-20
W9- 10/31	at New York Jets	L, 13-21
W10- 11/10	DETROIT	L, 23-26
W11- 11/18	at Dallas	
W12- 11/24	TENNESSEE	
W13- 12/1	at Jacksonville	
W15- 12/15	MIAMI	
W16- 12/21	at Kansas City	
W17- 12/25	BALTIMORE	
W18- 1/5	at Tennessee	
l .		

#### **2024 REGULAR SEASON INDIVIDUAL LEADERS**

Texans statistics prior to the team's game at Dallas on Monday, Nov. 18

	rexams statis	ucs pri	or to tri	e team :	s game	at Dalla	is on i	//OIIaa	ay, NO	ov. 16
Passing		Att	Cmp	Yds	Pct	Y/Att	TD	Int	Lq	Sack/Lost
Titans	W. Levis	179	118	1,169	65.9	6.5	8	8	98t	27/153
	M. Rudolph	128	76	806	59.4	6.3	4	4	47	6/38
Texans	C. Stroud	329	207	2,371	62.9	7.2	12	6	67t	34/269
Rushing		No.	Yds	Avg	Long	TD				
Titans	T. Pollard	160	681	4.3	41	3				
	W. Levis	28	165	5.9	21	0				
	T. Spears	43	161	3.7	19	1				
Texans	J. Mixon	151	655	4.3	59	7				
	C. Stroud	32	148	4.6	25	0				
Receiving		No.	Yds	Avq	Long	TD				
Titans	C. Ridley	36	541	15.0	47	3				
Illans	T. Pollard	30	168	5.6	22	0				
	T. Boyd	23	218	9.5	30	0				
	C. Okonkwo	23	192	8.3	26	1				
	T. Spears	17	88	5.2	29	0				
	N. Westbrook-lkh		256	17.1	98t	5				
Texans	S. Diggs	47	496	10.6	49	3				
	T. Dell	35	394	11.3	50	2				
	N. Collins	32	567	17.7	67t	3				
	D. Schultz	29	310	10.7	32	0				
Interception		No.	Yds	Avg	Long	TD				
Titans	A. Hooker	3	49	16.3	30	0				
Texans	C. Bullock	4	28	7.0	28	0				
	K. Lassiter	3	9	3.0	9	0				
Punting		No.	Yds	Avq	Net	ТВ	In	Lg	ь	
Titans	R. Stonehouse	48	2,429	50.6	35.9	<u> 16</u>	13	75	<b>B</b>	
Texans	T. Townsend	46	2,162	47.0	43.6	2	24	66	1	
ТОХИПО	i. iowiloona	10	2,102	11.0	10.0	_		00		
Punt Retur	ns	No.	FC	Yds	Avg	Lg	TD			
Titans	J. Jackson	24	5	205	8.5	20	0			
Texans	S. Sims	16	8	99	6.2	19	0			
Kickoff Ret		No.	Yds	Avg	Lg	TD				
Titans	J. Jackson	15	399	26.6	34	0				
Texans	S. Sims	7	195	27.9	37	0				
Scoring/Kid	ckers	PAT	FG	Pts						
Titans	N. Folk	18/18	14/15	60						
Texans		20/20	24/29	92						
			3							
Sacks			Total							
Titans	H. Landry, A. Ke	еу	5.0							
Texans	W .Anderson		7.5							
Tackles		Total	Solo	Asst						
Titans	K. Murray	69	40	29						
Tovane	I Ditro	55	30	16						





J. Pitre

**Texans** 

16

39

#### **2024 INDIVIDUAL NFL RANKINGS**

(qualifiers only, where applicable)

Category	Team	Player	Stat	NFL Rank
Passer Rating	Titans	Will Levis	80.5	31
	Texans	C.J. Stroud	89.1	22
Passing Yards	Titans	Will Levis	1,169	29
	Texans	C.J. Stroud	2,371	13
Passing TDs	Titans	Will Levis	8	27t
	Texans	C.J. Stroud	12	16t
Rushing Yards	Titans	Tony Pollard	681	14
	Texans	Joe Mixon	655	16
<b>Rushing Average</b>	Titans	Tony Pollard	4.3	23t
	Texans	Joe Mixon	4.3	23t
Rushing TDs	Titans	Tony Pollard	3	36t
	Texans	Joe Mixon	7	9t
Receptions	Titans	Calvin Ridley	36	51t
	Texans	Stefon Diggs	47	23t
<b>Receiving Yards</b>	Titans	Calvin Ridley	541	29t
	Texans	Nico Collins	567	24t
Receiving TDs	Titans	Nick Westbrook-Ikhir	ne 5	9t
	Texans	S. Diggs, N. Collins	3	38t
Sacks	Titans	H. Landry, A. Key	5.0	32t
	Texans	Will Anderson	7.5	7t
Interceptions	Titans	Amani Hooker	3	8t
	Texans	Calen Bullock	4	4t

#### **LAST WEEK'S STARTERS**

Titans vs. Vikings | Texans vs. Lions (Nov. 10)

DE

55

	TIT	TANS OFFENSE
WR	83	Tyler Boyd
WR	0	Calvin Ridley
LT	55	JC Latham
LG	77	Peter Skoronski
С	60	Daniel Brunskill
RG	75	Dillon Radunz
RT	78	Nicholas Petit-Frere
TE	84	Nick Vannett
TE	85	Chig Okonkwo
QB	8	Will Levis
RB	20	Tony Pollard
	TIT	TANS DEFENSE
OLB	58	Harold Landry III

TITANS DEFENSE					
OLB	58	Harold Landry III			
DE	69	Sebastian Joseph-Day			
NT	93	T'Vondre Sweat			
DT	98	Jeffery Simmons			
OLB	49	Arden Key			
ILB	56	Kenneth Murray Jr.			
LB	50	Jack Gibbens			
CB	39	Darrell Baker Jr.			
CB	29	Jarvis Brownlee Jr.			
S	37	Amani Hooker			
S	44	Mike Brown			

DT	91	Folorunso Fatukasi
DT	98	Tim Settle
DE	96	Denico Autry
LB	39	Henry To'oTo'o
LB	0	Azeez Al-Shaair
CB	24	Derek Stingley
CB	4	Kamari Lassiter
S	5	Jalen Pitre
S	23	Eric Murray
S	20	Jimmie Ward
	TE	XANS OFFENSE
TE	<b>TE</b>	XANS OFFENSE  Dalton Schultz
TE LT		
	86	Dalton Schultz
LT	86 78	Dalton Schultz Laremy Tunsil
LT LG	86 78 70	Dalton Schultz Laremy Tunsil Juice Scruggs
LT LG C	86 78 70 54	Dalton Schultz Laremy Tunsil Juice Scruggs Jarrett Patterson
LT LG C RG	86 78 70 54 69	Dalton Schultz Laremy Tunsil Juice Scruggs Jarrett Patterson Shaquille Mason
LT LG C RG RT	86 78 70 54 69 71	Dalton Schultz Laremy Tunsil Juice Scruggs Jarrett Patterson Shaquille Mason Tytus Howard

C.J. Stroud

Joe Mixon


**TEXANS DEFENSE** 

Danielle Hunter

Thursday, Nov	<u>ı. 21</u>		
Pittsburgh	at Cleveland	7:15	Prime Video
Sunday, Nov. 2	<u>24</u>		
Kansas City	at Carolina	12:00	CBS
Minnesota	at Chicago	12:00	FOX
Tennessee	at Houston	12:00	CBS
Detroit	at Indianapolis	12:00	FOX
New England	at Miami	12:00	CBS
Tampa Bay	at N.Y. Giants	12:00	CBS
Dallas	at Washington	12:00	FOX
Denver	at Las Vegas	3:05	CBS
San Francisco	at Green Bay	3:25	FOX
Arizona	at Seattle	3:25	FOX
Philadelphia	at L.A. Rams	7:20	NBC
Monday, Nov.	<u>25</u>		
Baltimore	at L.A. Chargers	7:15	ESPN

### **2024 SITUATIONAL RECORDS**

TENNE	SSEE TITANS	HOUST	ON TEXANS
Home	1 - 4	Home	4 - 1
Away	1 - 4	Away	2 - 3
Grass	1 - 1	Grass	0 - 1
Turf	1 - 7	Turf	6 - 3
AFC	2 - 4	AFC	5 - 1
NFC	0 - 4	NFC	1 - 3
In Division	0 - 1	In Division	3 - 0
Out Division	2 - 7	Out Division	3 - 4
Indoor	0 - 1	Indoor	3 - 1
Outdoor	2 - 7	Outdoor	3 - 3
Total	2 - 8	Total	6 - 4
September	1 - 3	September	3 - 1
October	0 - 3	October	3 - 2
November	1 - 2	November	0 - 1
Sunday	1 - 8	Sunday	6 - 3
Monday	1 - 0	Thursday	0 - 1







7

28

QB RB

#### WHAT TO LOOK FOR THIS WEEK

#### **K NICK FOLK**

- Enters the game with an all-time NFL-record streak of 84 consecutive field goals made on attempts from less than 40 yards.
- With 396 career field goals, he needs two more to surpass Matt Bryant (397) for 15th place in NFL history.
- Needs four field goals to reach 400 career field goals and tie Mason Crosby for 14th place in NFL history. He would be the third active player to hit 400 field goals, joining Justin Tucker and Matt Prater.

#### S AMANI HOOKER

With three interceptions in 2024, he needs one more to match his career high of four interceptions in 2020.

#### **OLB ARDEN KEY**

- > Enters the game with five sacks over the past five games.
- With five sacks in 2024, he needs two more to set a career high for a season, surpassing the 6.5 sacks he registered with San Francisco in 2021.

#### **OLB HAROLD LANDRY III**

Enters the game with 46.5 career sacks, which ranks ninth in franchise history. He needs 1.5 sacks to tie Robert Brazile (48.0) for eighth place on the list. Landry owns the third-highest sack total for the team in its "Titans era" (1999–present), trailing only Jevon Kearse (52) and Jurrell Casey (51).

#### **QB WILL LEVIS**

Needs one touchdown pass (eight entering the game) to surpass his 2023 rookie total of eight touchdown passes.

#### LB KENNETH MURRAY JR.

With three sacks in 2024, he needs one more to set a career high for a season, surpassing the three sacks he registered with the Los Angeles Chargers in 2023.

#### **RB TONY POLLARD**

Needs 151 scrimmage yards (849 entering the game) to register his fourth consecutive season with at least 1,000 scrimmage yards.

#### WR CALVIN RIDLEY

- Needs 101 receiving yards to reach 5,000 for his career (4,899 entering the game).
- Needs 101 receiving yards (4,899 entering the game) and one receiving touchdown (39) to become the 21st active player with 5,000 receiving yards and 40 receiving touchdowns.
- Needs 59 receiving yards (541 entering the game) to reach 600 for the fifth time in his career.
- Can log his sixth consecutive game with a catch of at least 20 yards. It would exceed his previous career-best streak (five games in 2018 and in 2023).
- > Can record his fifth consecutive game with at least four receptions.

#### **DT JEFFERY SIMMONS**

Needs 0.5 sacks to reach 30 career sacks. He would be the franchise's 10th player to do so since individual sacks became an official NFL statistic in 1982, as well as the organization's sixth player in its "Titans era" (1999–present) to reach 30 sacks.

#### **PRYAN STONEHOUSE**

Can record his 18th consecutive game with at least one punt of 55-plus yards. Currently at 17 games, he holds the NFL's longest such active streak, which is also the longest streak of his career.

#### WR NICK WESTBROOK-IKHINE

- Enters the week with five touchdown receptions in the past six games.
- Can become the team's first player to register a touchdown catch in six or more games in a season since A.J. Brown (10) and Jonnu Smith (six) accomplished the feat in 2020.
- Can record consecutive 100-yard receiving games for the first time in his career.

#### NOTABLE PERFORMANCES VS. THE TEXANS

#### CB DARRELL BAKER JR.

On 1/7/22 against Houston, Baker Jr. made his NFL debut and recovered a fumble by Keke Coutee and returned it seven yards for the Colts.

#### LB JEROME BAKER

- On 11/7/21 against Houston, Baker notched seven tackles and an interception for the Dolphins.
- On 11/27/22 against Houston, Baker posted four tackles, a sack and a forced fumble. Strip-sacked Kyle Allen on a third-and-13 play in the fourth quarter for the Dolphins.

#### WR TYLER BOYD

On 11/12/23 against Houston, Boyd recorded a season-high 117 receiving yards on eight catches, including a 64-yarder late in the fourth quarter to set up a game-tying field goal for the Bengals.

#### K NICK FOLK

On 10/10/21 at Houston, Folk made all four field goal attempts and one of two extra point attempts. Made a 21-yard field goal with 17 seconds left in the game to give the Patriots a 25-22 lead and win. It was the 11th gamewinning field goal of his career.

#### LB JACK GIBBENS

On 12/24/22 against Houston, Gibbens recorded seven tackles and his first career interception.

#### S AMANI HOOKER

On 1/3/21 at Houston, Hooker tallied an interception and two tackles. The interception led to a Titans field goal.

#### **RB TONY POLLARD**

On 12/11/22 against Houston, Pollard rushed for 42 yards on 10 carries with a touchdown and added four receptions for 20 yards and a touchdown for the Cowboys. It marked his first career game with both a rushing and receiving touchdown.

#### **CB L'JARIUS SNEED**

On 9/10/20 against Houston, Sneed started in his NFL debut and collected his first career interception by stepping in front of a Deshaun Watson pass intended for Brandin Cooks and returning it 39 yards early in the fourth quarter. Added three tackles and another pass defensed for the Chiefs.

#### WR NICK WESTBROOK-IKHINE

On 11/21/21 against Houston, Westbrook-Ikhine led the team with a then career-high 107 receiving yards on a career-best seven receptions.



#### WHERE THE TEAMS RANK IN 2024

2024 OFFENSIV	E STATISTICS AND	NFL RANKING	2024 DEFENSI\	<u>/E</u> STATISTICS
	TITANS	TEXANS		TITANS
OFFENSIVE CATEGORY	STAT (RANK)	STAT (RANK)	DEFENSIVE CATEGORY	STAT (RANK)
Yards / Game	295.4 (25)	338.1 (15)	Yards / Game	278.0 (2)
Yards / Play	4.86 (27)	5.10 (21)	Yards / Play	4.81 (3)
Rushing Yards / Game	117.0 (18)	119.4 (14)	Rushing Yards / Game	113.4 (12)
Rushing Yards / Play	4.37 (16)	4.20 (19)	Rushing Yards / Play	4.09 (6)
Passing Yards / Game	178.4 (29)	218.7 (15)	Passing Yards / Game	164.6 (1)
Passing Yards / Play	5.81 (26)	6.36 (20)	Passing Yards / Play	5.86 (4)
Interception Rate	3.91% (32)	1.74% (11)	Interception Rate	1.07% (29)
Sacks / Pass Attempt	10.75% (29)	10.17% (28)	Sacks / Pass Attempt	7.12% (21)
First Downs / Game	18.1 (23)	19.5 (16)	First Downs / Game	17.8 (9)
Punt Return Avg	8.5 (24)	8.3 (25)	Punt Return Avg	17.9 (32)
Kickoff Return Avg	26.3 (18)	31.3 (3)	Kickoff Return Avg	37.9 (32)
Field Goals Made	93.33% (7)	82.76% (20)	3rd Down Pct	32.50% (3)
3rd Down Pct	33.60% (28)	38.57% (16)	4th Down Pct	75.00% (28t)
4th Down Pct	38.46% (29)	70.00% (5)	Red Zone Pct	66.67% (27t)
Red Zone Pct	48.28% (28)	55.88% (17t)	Goal to Go%	76.47% (20)
Goal to Go%	60.00% (26)	68.75% (19)	Points / Game	26.3 (26)
Avg Time of Possession	31:43 (6)	32:57 (1)	Point Differential / Game	-9.3 (29)
Points / Game	17.0 (28)	22.4 (16t)	Yard Differential / Game	17.4 (12)
Turnover Ratio	-11 (31)	+7 (6)		

2024 <u>DEFENSIV</u>	<u>E</u> STATISTICS AND	S AND NFL RANKING				
	TITANS	TEXANS				
DEFENSIVE CATEGORY	STAT (RANK)	STAT (RANK)				
Yards / Game	278.0 (2)	288.0 (3)				
Yards / Play	4.81 (3)	4.92 (5)				
Rushing Yards / Game	113.4 (12)	113.3 (11)				
Rushing Yards / Play	4.09 (6)	4.55 (21)				
Passing Yards / Game	164.6 (1)	174.7 (3)				
Passing Yards / Play	5.86 (4)	5.69 (2)				
Interception Rate	1.07% (29)	4.23% (2)				
Sacks / Pass Attempt	7.12% (21)	9.45% (9)				
First Downs / Game	17.8 (9)	16.9 (2)				
Punt Return Avg	17.9 (32)	4.9 (2)				
Kickoff Return Avg	37.9 (32)	26.3 (13)				
3rd Down Pct	32.50% (3)	35.71% (12)				
4th Down Pct	75.00% (28t)	75.00% (28t)				
Red Zone Pct	66.67% (27t)	69.23% (30)				
Goal to Go%	76.47% (20)	81.25% (26t)				
Points / Game	26.3 (26)	22.6 (18)				
Point Differential / Game	-9.3 (29)	-0.2 (18)				
Yard Differential / Game	17.4 (12)	50.1 (6)				

#### **TEXANS HEAD COACH DEMECO RYANS**

#### **DeMECO RYANS AT A GLANCE**

- Regular season record: 16-11
- Postseason record: 1-1
- Overall record: 17-12
- Vs. Titans: 2-0
- On the road vs. Titans: 1-0
- At home vs. Titans: 1-0
- Vs. Brian Callahan: 0-0
- Year as Texans head coach: 2
- Year as NFL head coach: 2



#### **DeMeco Ryans' Assistant Coaching Staff:**

Stephen Adegoke Safeties

Defense/Special Teams Assistant Sean Baker Danny Barrett Assistant Head Coach/Running Backs

Defensive Assistant Ben Bolling

Will Burnham Assistant Special Teams Coordinator

Matt Burke **Defensive Coordinator** 

Bill Davis Linebackers Jarrod James Offensive Assistant Jerrod Johnson Quarterbacks

Bill Lazor Senior Offensive Assistant

Ben McDaniels Wide Receivers/Offensive Pass Game Coordinator

Rvan Milus **Defensive Assistant** 

Jake Moreland Tight Ends

Assistant Defensive Line Nate Ollie Cole Popovich Assistant Offensive Line Frank Ross Special Teams Coordinator **Bobby Slowik** Offensive Coordinator Mike Snyder Offensive Assistant Offensive Line Chris Strausser

Cory Undlin **Defensive Passing Game Coordinator** 

Dino Vasso **Defensive Backs** Leander Wallace Offensive Assistant Rod Wright **Defensive Line** 

Zach Yenser Assistant Offensive Line Jake Olson Assistant to the Head Coach

Assistant Director of Football Administration Tom Adden

DeMeco Ryans was named the sixth head coach in Texans history on Jan. 31, 2023. Ryans arrived in Houston after six seasons with the San Francisco 49ers, most recently as the team's defensive coordinator for two years (2021-22).

In his first season as a head coach, Ryans led Houston to a 10-7 record, a division title and a playoff berth—a first for the franchise since 2019. In two postseason contests, Houston defeated Cleveland in the wild card round by a score of 45-14 before falling to Baltimore in the divisional round. The first two Texans draft picks made with Ryans at the helm, quarterback C.J. Stroud and defensive end Will Anderson Jr., were named Associated Press NFL Offensive and Defensive Rookie of the Year, respectively. He was named PFWA Coach of the Year, the first Texans coach to receive the

Ryans was named the 2022 PFWA Assistant Coach of the Year after helping lead San Francisco to the NFC Championship. The 49ers defense ranked first in total defense (300.6 yards per game), total points allowed (277) and points allowed (16.3) per game. Under his leadership, 49ers defensive lineman Nick Bosa garnered AP Defensive Player of the Year honors in 2022, linebacker Fred Warner earned two first team All-Pro honors (2020, 2022) and defensive back Talanoa Hufanga earned firstteam All-Pro and Pro Bowl honors in 2022.

In his first season as defensive coordinator, Ryans helped the 49ers allow the third-fewest yards per game in the NFL (310) and surrender the sixth-fewest passing yards per game (206.5). The 49ers also led the league in forced fumbles with 22. Prior to his time as coordinator, Ryans served as the 49ers inside linebackers coach from (2018-20). In 2019, San Francisco led the league in forced fumbles (21). Ryans also served as the team's defensive quality control coach in 2017, his first NFL coaching job.

As a player, Ryans was originally drafted by the Texans in the second round (33rd overall) of the 2006 NFL Draft. He was named first team All-Pro in 2007, was selected to the Pro Bowl in 2007 and 2009, and currently sits as the second-leading tackler in franchise history (636). He played for the Eagles from 2012-15 and finished his career starting 139 of 140 games played. Over a 10-year career, he registered 735 tackles, 46 passes defensed, 13.5 sacks, 10 fumble recoveries and seven interceptions.

A native of Bessemer, Ala., Ryans played collegiately at the University of Alabama from 2002-05. As a senior, he was a unanimous All-American selection, Southeastern Conference Defensive Player of the Year and earned first team All-SEC honors.

#### **DeMECO RYANS' COACHING BACKGROUND**

2023-present: Houston Texans - Head Coach

San Francisco 49ers - Defensive Coordinator 2021-22: 2018-20: San Francisco 49ers - Inside Linebackers 2017: San Francisco 49ers - Defensive Quality Control

2012-15: Philadelphia Eagles - Player 2006-11: Houston Texans - Player





#### TITANS-TEXANS CONNECTIONS

#### **TEAM AND LOCAL CONNECTIONS**

#### **FORMER TITANS**

- Texans linebacker Azeez Al-Shaair spent the 2023 season with the Titans, racking up 163 tackles, nine tackles for loss, two sacks and a fumble recovery in 17 starts.
- Texans defensive lineman Denico Autry played in 46 games with 33 starts over three seasons (2021-23) with the Titans, recording 108 tackles. 30 tackles for loss. 28.5 sacks and four forced fumbles.
- Texans wide receiver Robert Woods played for the Titans in 2022. In 17 games, Woods recorded 53 receptions for 527 yards and two touchdowns.
- > Texans defensive coordinator Matt Burke spent four seasons with the Titans as an administrative assistant from 2004-05 and as a defensive assistant/quality control coach from 2006-08.

#### **FORMER TEXANS**

- Titans assistant director of sports performance Brian Bell served as strength and conditioning assistant for the Texans from 2015-17.
- > Titans linebackers coach Frank Bush spent four seasons with the Texans as senior defensive assistant from 2007-08 and defensive coordinator from 2009-10.
- > Titans coaching assistant Perry Carter began his NFL coaching career with the Texans spending four seasons (2006-09) as a defensive assistant and four (2010-13) as assistant defensive backs coach.
- Titans director of sports performance Zac Woodfin spent a portion of his final playing season with the Texans in 2007.

#### **TITANS WITH HOUSTON/TEXAS AREA CONNECTIONS**

- > Titans defensive lineman Keondre Coburn is a native of Houston. He attended Westfield High School and was an All-American, three-time alldistrict player and earned Defensive Player of the Year honors from the Touchdown Club of Houston as a senior in 2017. Coburn also appeared in 51 games with 45 starts in five seasons (2018-22) at the University of Texas, where he was named second-team All-Big 12 by coaches and Associated Press as a senior.
- Titans linebacker Jack Gibbens was born in Bulverde, Texas, and attended Smithson Valley (Texas) High School where he was named first-team all-district as a senior. Gibbens initially attended Abilene Christian University for four seasons (2017-2020) before graduating and transferring to the University of Minnesota.
- > Titans defensive lineman James Lynch was born in Round Rock, Texas, and attended Round Rock High School where he was ranked the No. 50 recruit in the state of Texas. He played three seasons (2017-19) at Baylor and left as the school's all-time sack leader with 23 in 38 games played. He earned Big 12 Defensive Player of the Year honors as a junior in 2019
- Titans linebacker Kenneth Murray Jr. was born in Houston and attended Elkins High School in Missouri City, Texas. At Elkins, he was ranked the No. 34 player in the state by Rivals and also lettered in track and field
- Titans nose tackle T'Vondre Sweat was born in Huntsville, Texas, and attended Huntsville High School, where he was an all-state defensive lineman and named District MVP in 2018. Sweat played five seasons (2019-23) at Texas, playing in 62 games and being named a unanimous All-American as a senior. He was also named 2023 Big 12 Defensive Player of the Year and the winner of the 2023 Outland Trophy.
- > Titans offensive lineman Leroy Watson IV appeared in 34 games over three seasons at the University of Texas-San Antonio, where he was an honorable mention All-Conference USA tight end in 2020.
- > Titans assistant offensive line coach Matt Jones coached the offensive line at Texas Southern from 2017-18.
- Titans secondary/safeties coach Steve Jackson is a native of Houston.
- Titans running backs coach Randy Jordan served four seasons in the same role at Texas A&M University from 2008-11.
- Titans tight ends coach Justin Outten served as assistant head coach, offensive coordinator, and offensive line coach at Westfield High School in Houston from 2008-15.
- > Titans sports performance assistant Haley Roberts spent two years (2021-22) as an assistant strength and conditioning coach as Sam Houston State, working with multiple athletic teams during her time there. Roberts also earned her Master of Science in kinesiology from

Sam Houston State in 2023.

Titans wide receivers coach Tyke Tolbert is a native of Conroe, Texas.

#### **TEXANS WITH TENNESSEE AREA CONNECTIONS**

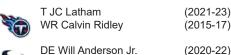
- > Texans defensive lineman Derek Barnett is a Nashville native and attended Brentwood Academy, where he earned all-state honors as a defensive end. He then played collegiately at the University of Tennessee (2014-16) where he broke the all-time career sack record for the school with 33. He also ranks second in the school's history in tackles for loss with 52.
- > Texans offensive lineman Shaq Mason is a native of Columbia, Tenn., and attended Columbia Central High School where he played offensive line and defensive tackle and was named all-state and all-district in 2009
- > Texans assistant special teams coordinator Will Burnham spent two seasons (2016-17) as the tight ends/fullbacks coach at Tennessee-Martin.
- Texans assistant defensive line coach Nate Ollie spent three seasons (2015-17) at the University of Tennessee as a graduate assistant. Ollie served as interim defensive line coach in 2017.

#### FORMER COLLEGE TEAMMATES

WR John Metchie III

S Jalen Pitre










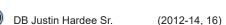
(2019-21)

(2017-21)











LB Jake Hansen (2016; 18-21)





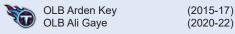




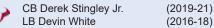






















Rod Wright







(2022)

(2020-23)





#### TITANS-TEXANS CONNECTIONS

#### **FORMER COLLEGE TEAMMATES**





**DT Jeffery Simmons** 

(2016-18)

Stephen Adegoke (as player) (2016-18)





LB Otis Reese IV

(2020-22)

G Nick Broeker (2019-22)





Randy Jordan

(2012-13)

Jarrod James (as player) (2011-13)





LB Jerome Baker OL Nicholas Petit-Frere TE Nick Vannett

(2015-17)(2018-21)(2012-15)



TE Cade Stover QB C.J. Stroud Bill Davis

(2021-23)(2020-22)(2017-18)





QB Will Levis

(2019-20)



C/G Juice Scruggs Bill Lazor

(2018-22)(2019)





DL Sebastian Joseph-Day

(2013-17)(2014-15)





OL Daniel Brunskill

Ben McDaniels

(2012-16)





OL Zach Thomas

(2016-21)





Steve Donatell

QB Davis Mills

(2019-21)





T Leroy Watson

(2019-21)

(2017-20)



Rod Wright (2019-21)

#### **FORMER NFL TEAMMATES**





Frank Bush Steve Jackson

(2021-23)(2022-23)

Mike Snyder

(2022-23)

#### **FORMER NFL TEAMMATES**





LS Morgan Cox Anthony Levine Sr. Dennard Wilson

LB Del'Shawn Phillips (2022-23)Jerrod Johnson (as player) (2016)

(2010-20)

(2013-20)

(2013-14)

(2023)





Colt Anderson (as player) (2016-17)

DE Jerry Hughes (2013-21)WR Robert Woods (2013-16)





Chris Harris (2007-09)



Josh McCown (as player) (2008-09)





Chris Harris (2013-14)





Jerrod Johnson (as player)





WR Tyler Boyd (2016-23)Colt Anderson (2020-23)





Brian Callahan (2019-23)RB Joe Mixon (2017-23)





Brian Callahan (2020-23)Ben Bloom (2020-23)



S M.J. Stewart (2020-21)





LB Luke Gifford (2019-22)**RB** Tony Pollard (2019-23)Bill Callahan (2012-14)Ben Bloom (2011-19)



TE Dalton Schultz (2018-22)(2016)Jerrod Johnson (as player)





Brian Callahan Bo Hardegree Tyke Tolbert

Cory Undlin

Matt Burke

(2010-15)(2014)(2011-17)

(2012-14)

(2009-13)





Chris Harris (as player) Steve Jackson

(2011)(2013)





Chad Brinker (2010-22)Mark Lovat (1999-23)(2019-21) Justin Outten Grant Thorne (2013-23)





CB Ka'dar Hollman Bill Davis

(2019-20)(2000)





#### **TITANS-TEXANS CONNECTIONS**

	FORM	MER NFL TEAMMATES	
2 (		CB Darrell Baker Jr.	(2022-23)
O	8	Nate Ollie Chris Strausser	(2022-23) (2019-22)
	***	OLB Arden Key WR Calvin Ridley	(2022) (2022-23)
	5	DT Florunso Fatukasi	(2022-23)
		DL Keondre Coburn CB L'Jarius Sneed	(2023) (2020-23)
	5	P Tommy Townsend	(2020-23)
EAIDERS ON INC	***	OLB Arden Key Bill Callahan Bo Hardegree Nick Holz Tom Jones	(2018-20) (1998-03) (2022-23) (2012-21) (1996-23)
	5	DL Denico Autry Ryan Milus	(2014-17) (2021)
		LB Kenneth Murray Jr. TE Nick Vannett Chris Harris	(2020-23) (2023) (2016-19)
	5	Ryan Milus	(2019-20)
<b>A</b>	***	G Logan Bruss DL Sebastian Joseph-Day Frank Bush Dennard Wilson Ran Carthon	(2022-24) (2018-21) (2013-16) (2012-16) (2012-16)
	5	WR Robert Woods OL Zach Thomas	(2017-21) (2022-23)
white.	***	LB Jerome Baker Frank Bush Bo Hardegree	(2018-23) (2017-18) (2016-18)
	8	LB Neville Hewitt OL Laremy Tunsil Danny Barrett Matt Burke	(2015-17) (2016-18) (2016-17) (2016-18)
U	***	DL James Lynch	(2020-23)
	5>	CB Kris Boyd DE Danielle Hunter Jerrod Johnson	(2019-22) (2015-23) (2022)
	<b>SO</b>	K Nick Folk Bo Hardegree	(2019-22) (2021)
	5	CB Myles Bryant OL Shaq Mason RB J.J. Taylor Cole Popovich	(2020-23) (2015-21) (2020-22) (2016-20)

#### FORMER NFL TEAMMATES



K Nick Folk (2010-16)
Frank Bush (2019-20)
Bill Callahan (2008-11)
Bo Hardegree (2019-20)
Steve Jackson (2018-19)
Grant Thorne (2010)
Dennard Wilson (2017-20)



DT Folorunso Fatukasi (2018-21) LB Neville Hewitt (2018-20) Rod Wright (2010)



JETS

Colt Anderson (as player) (2013-15) Tracy Rocker (2021-23) Dennard Wilson (2021-22)



 DL Derek Barnett
 (2017-23)

 Bill Davis
 (2013-15)

 Jerrod Johnson (as player)
 (2011)

 Bill Lazor
 (2013)

 DeMeco Ryans (as player)
 (2013-15)







C/G Kendrick Green (2021) WR Steven Sims (2021-22)



OL Daniel Brunskill (2019-22)
DL Sebastian Joseph-Day (2023)
OLB Arden Key (2021)
Ran Carthon (2017-22)



LB Azeez Al-Shaair (2019-22)S Jimmie Ward (2014-22)Stephen Adegoke (2022)Jerrod Johnson (2017)(2017-22) Bobby Slowik DeMeco Ryans (2017-22) Cory Undlin (2021-22)Zach Yenser (2021-22)



K Nick Folk	(2017)
Luke Stocker (as player)	(2011-17)
OL Shaq Mason	(2015-21
S M.J. Stewart	(2018-19
RB Dare Ogunbowale LB Devin White	(2018-19 (2019-23
Sean Baker (as player)	(2012)



Bill Callahan (20	
Chris Harris (20	20-22)
Steve Jackson (20	04-11)
Randy Jordan (20	14-23)
DT Tim Settle Jr. (20	18-21)



DT Tim Settle Jr.	(2018-21)
WR Steven Sims	(2019-20)
RB Dare Ogunbowale	(2017)
Bill Lazor	(2004-07)
Ben McDaniels	(2012-13)
Bobby Slowik	(2010-13)

Indicates Coach or Personnel Staff





#### **CAREER GAME-BY-GAME STATS VS. THE TEXANS: TITANS OFFENSE**

#### **QUARTERBACKS**

Will Levis	(Passing)															
Date	Орр	W-L	G/S	Att	Cmp	Pct	Yds	Yd/A	TD	TD%	Int	Int%	Lg	Sk	Lst	Rate
12/17/23	Hou	L	QB	26	17	65.4	199	7.65	0	0.0	1	3.8	37	7	61	72.4
12/31/23	@Hou	L	QB	2	6	33.3	16	2.67	0	0.0	0	0.0	12	1	10	42.4
Totals		0-2	2/2	32	19	59.4	215	6.72	0	0.0	1	3.1	37	8	71	66.5
Will Levis (Rushing)																
Date	Орр	W-L	G/S	Att	Yds	Avg	Lg	TD								
12/17/23	Hou	L	QB	4	25	6.3	11	1								
12/31/23	@Hou	L	QB	0	0	-	-	0								
Totals		0-2	2/2	4	25	6.3	11	1								
Mason Ruc	dolph (Pas	sing)														
Date	Орр	W-L	G/S	Att	Cmp	Pct	Yds	Yd/A	TD	TD%	Int	Int%	Lg	Sk	Lst	Rate
None																
Totals		0-0	0/0	0	0	0.0	0	0	0	0	0	0.0	0	0	0	0
Mason Ruc	dolph (Rus	hing)														
Date	Орр	W-L	G/S	Att	Yds	Avg	Lg	TD								
None																
Totals		0-0	0/0	0	0	0.0	0	0								

#### **RUNNING BACKS**

Julius Ches	tnut				Rushing				Receiving				
Date	Орр	W-L	G/S	Att	Yds	Avg	Lg	TD	Rec	Yds	Avg	Lg	TD
12/24/22	Hou	L		0	0	-	-	0	0	0	-	-	0
Totals		0-1	1/0	0	0	-	-	0	0	0	-	-	0
Joshua Kell	ley				R	ushing				R	eceiving		
Date	Орр	W-L	G/S	Att	Yds	Avg	Lg	TD	Rec	Yds	Avg	Lg	TD
12/26/21	@Hou	L		5	7	1.4	5	0	1	14	14.0	14	0
10/2/22	@Hou	W		4	15	3.8	6	0	0	0	-	-	0
Totals		0-1	1/0	9	22	2.4	6	0	1	14	14.0	14	0
Tony Pollar	d		Rι	ıshing				R	eceiving	I			
Tony Pollare	d Opp	W-L	Rı G/S	shing Att	Yds	Avg	Lg	Ro TD	eceiving Rec	l Yds	Avg	Lg	TD
•		W-L		•	<b>Yds</b> 42	<b>Avg</b> 4.2	<b>Lg</b> 18			,	<b>Avg</b> 5.0	<b>Lg</b> 10t	<b>TD</b>
Date	Орр			Att				TD	Rec	Yds			
Date 12/11/22	<b>Opp</b> Hou	W	G/S	10 10	42	4.2	18	<b>TD</b> 1	Rec 4 4	<b>Yds</b> 20	5.0 <b>5.0</b>	10t	1
Date 12/11/22 Totals	<b>Opp</b> Hou	W	G/S	10 10	42 <b>42</b>	4.2	18	<b>TD</b> 1	Rec 4 4	20 20	5.0 <b>5.0</b>	10t	1
Date 12/11/22 Totals Tyjae Spear	Opp Hou	W 1-0	G/S 1/0	10 10	42 <b>42</b> ushing	4.2 <b>4.2</b>	18 <b>18</b>	1 1	Rec 4 4	Yds 20 <b>20</b> eceiving	5.0 <b>5.0</b>	10t <b>10t</b>	1 1
Date 12/11/22 Totals Tyjae Spear Date	Opp Hou s Opp	W 1-0 W-L	G/S 1/0	10 10 10 Ri	42 42 ushing Yds	4.2 <b>4.2</b> <b>Avg</b>	18 <b>18</b> <b>Lg</b>	1 1 TD	Rec 4 4 Rec Rec	Yds 20 20 20 eceiving	5.0 <b>5.0</b> <b>5.0</b>	10t <b>10t</b> <b>Lg</b>	1 1 TD

#### **WIDE RECEIVERS**

Tyler Boyd								
Date	Орр	W-L	G/S	Rec	Yds	Avg	Lg	TD
12/24/16	@Hou	L		2	25	12.5	21	0
11/12/23	Hou	L	WR	8	117	14.6	64	0
Totals		0-2	2/1	10	142	14.2	64	0
Jha'Quan	Jackson							
Date	Орр	W-L	G/S	Rec	Yds	Avg	Lg	TD
None								
Totals		0-0	0/0	0	0	-	-	0
Bryce Olive	er							
Date	Орр	W-L	G/S	Rec	Yds	Avg	Lg	TD
None								
Totals		0-0	0/0	0	0	-	-	0

Calvin Rid	ley							
Date	Орр	W-L	G/S	Rec	Yds	Avg	Lg	TD
10/6/19	@Hou	L	WR	5	88	17.6	29t	1
9/24/23	Hou	L	WR	3	40	13.3	21	0
11/26/23	@Hou	W	WR	5	89	17.8	45	1
Totals		1-2	3/3	13	217	16.7	45	2

Nick Westbrook-Ikhine												
Date	Орр	W-L	G/S	Rec	Yds	Avg	Lg	TD				
10/18/20	Hou	W	WR	0	0	-	-	0				
1/03/21	@Hou	W		0	0	-	-	0				
11/21/21	Hou	L		7	107	15.3	46	0				
1/09/22	@Hou	W		4	78	19.5	36	1				
10/30/22	@Hou	W	WR	0	0	-	-	0				
12/24/22	Hou	L	WR	2	23	11.5	14	0				
12/17/23	Hou	L	WR	1	33	33	33	0				
Totals		4-3	7/4	14	241	17.2	46	1				





#### CAREER GAME-BY-GAME STATS VS. THE TEXANS: TITANS OFFENSE

#### **TIGHT ENDS**

David Martin-Robinson													
Date	Орр	W-L	G/S	Rec	Yds	Avg	Lg	TD					
None													
Totals		0-0	0/0	0	0	-	-	0					
Chig Okonkwo													
Date	Орр	W-L	G/S	Rec	Yds	Avg	Lg	TD					
10/30/22	@Hou	W		1	3	3.0	3	0					
12/24/22	Hou	L		1	10	10.0	10	0					
12/17/23	Hou	L	TE	3	36	12.0	22	0					
12/17/23 12/31/23	Hou @Hou	L L	TE TE	3 3	36 34	12.0 11.3	22 21	0					

Nick Vanne	ett							
Date	Орр	W-L	G/S	Rec	Yds	Avg	Lg	TD
10/29/17	Hou	W		1	8	8.0	8	0
Totals		1-0	1/0	1	8	8.0	8	0
Josh Whyle	e							
Date	Орр	W-L	G/S	Rec	Yds	Avg	Lg	TD
None								
Totals		0-0	0/0	0	0	-	-	0

#### CAREER GAME-BY-GAME STATS VS. THE TEXANS: TITANS SPECIALISTS

#### **RETURNERS**

Julius Ches	stnut												
Date	Орр	W-L	PR	FC	Yds	Avg	Lg	TD	KR	Yds	Avg	Lg	TD
12/24/22	Hou	L	0	0	0	-	-	0	4	85	21.3	28	0
Totals		0-1	0	0	0	-	-	0	4	85	21.3	28	0
Jha'Quan J	lackson												
Date	Орр	W-L	PR	FC	Yds	Avg	Lg	TD	KR	Yds	Avg	Lg	TD
None													
Totals		0-0	0	0	0	-	-	0	0	0	-	-	0
Tyjae Spea	rs												
Date	Орр	W-L	PR	FC	Yds	Avg	Lg	TD	KR	Yds	Avg	Lg	TD
12/17/23	Hou	L	0	0	0	-	-	0	0	0	-	-	0
12/31/23	@Hou	L	0	0	0	-	-	0	0	0	-	-	0
Totals		0-2	0	0	0	-	-	0	0	0	-	-	0

#### **KICKERS**

Nick Folk															
Date	Opp	W-L	FGM	FGA	Pct	XPM	XPA	1-19	20-29	30-39	40-49	50+	Lg	KO	TB
11/21/10	Hou	W	3	4	75.0	3	3	0-0	0-0	3-3	0-0	0-1	37	7	0
10/8/15	Hou	L	1	1	100.0	2	2	0-0	1-1	0-0	0-0	0-0	21	3	0
11/22/20	@Hou	L	2	2	100.0	2	2	0-0	0-0	1-1	1-1	0-0	45	0	0
10/10/21	@Hou	W	4	4	100.0	1	2	0-0	1-1	1-1	0-0	2-2	52	0	0
12/17/23	Hou	L	1	1	100.0	1	2	0-0	0-0	0-0	1-1	0-0	45	4	1
12/31/23	@Hou	L	1	1	100.0	0	0	0-0	0-0	0-0	0-0	1-1	53	0	0
Totals		2-4	12	13	92.3	9	11	0-0	2-2	5-5	2-2	3-4	53	14	1

#### **PUNTERS**

Rvan	Stonehouse

Tre Avery (CB)

Opp

Date

Date	Орр	W-L	Num	Blk	Yds	Avg	Lg	TB	In20 N	<u>letAvg</u>
10/30/22	@Hou	W	5	0	242	48.4	57	1	4	40.8
12/24/22	Hou	L	6	0	301	50.2	61	0	1	43.3
Totals		1-1	11	0	543	49.4	61	1	5	42.2

Tackle Sack

G/S

#### CAREER GAME-BY-GAME STATS VS. THE TEXANS: TITANS DEFENSE

Date

FR

Jerome Baker (LB)

Opp

10/30/22	@⊓ou	VV		U	0.0	U	U	U	10/25/18	@⊓ou	L	LB	4	
12/24/22	Hou	L	CB	2	0.0	0	0	0	11/7/21	Hou	W	LB	7	
12/17/23	Hou	L		4	0.0	0	0	0	11/27/22	Hou	W	LB	4	
Totals		1-2	3/1	6	0.0	0	0	0	Totals		2-1	3/3	15	
Darrell Bal	ker Jr. (CB)								Mike Brow	n (S)				
Date	Орр	W-L	G/S	Tackle	Sack	Int	FF	FR	Date	Орр	W-L	G/S	Tackle	
1/8/23	Hou	L		0	0.0	0	0	1	12/4/22	@Hou	W		0	
9/17/23	@Hou	W		3	0.0	0	0	0	12/31/23	@Hou	L		1	
1/6/24	Hou	L		0	0.0	0	0	0	Totals	-	1-1	2/0	1	
Totals		1-2	3/0	3	0.0	0	0	1						

Int





FR

0

0

0

FR

0

0

0

W-L

G/S

Tackle

4

Sack

0.0

0.0

1.0

1.0

Sack

0.0

0.0

0.0

Int

0

1

0

Int

0

0

0

FF

0

0

1

FF

0

0

0

	C	ARE	ER (	<b>SAME</b>	-BY-	GAM	E ST	ATS	VS. THE	TEXAN	S: TI	TAN	S DEF	ENSE			
Jarvis Brov	vnlee Jr. (Cl	3)							Harold Lan	dry III (OLB	3						
Date	Opp	W-L	G/S	Tackle	Sack	Int	FF	FR	Date	Opp	W-L	G/S	Tackle	Sack	Int	FF	FR
None	-1.1								9/16/18	Hou	W		0	0.0	0	0	0
Totals		0-0	0/0	0	0.0	0	0	0	11/26/18	@Hou	L		7	0.5	0	0	0
									12/15/19	Hou	L	LB	3	0.0	0	0	0
Keondre Co	oburn (DL)								12/29/19	@Hou	W	LB	2	0.0	0	0	0
Date	Орр	W-L	G/S	Tackle	Sack	Int	FF	FR	10/18/20	Hou	W	LB	6	0.5	0	0	0
12/17/23	Hou	L		1	0.0	0	0	0	1/03/21	@Hou	W	LB	4	1.0	0	0	0
12/31/23	@Hou	L		4	0.0	0	0	0	11/21/21	Hou	L	LB	5	0.0	0	0	0
Totals		0-2	2/0	5	0.0	0	0	0	1/09/22	@Hou	W	LB	4	0.0	0	0	0
									12/17/23	Hou	L	LB	6	0.0	0	0	0
Ali Gaye (O	LB)								12/31/23	@Hou	L		5	1.0	0	0	0
Date	Орр	W-L	G/S	Tackle	Sack	Int	FF	FR	Totals		5-5	10/7	42	3.0	0	0	0
None																	
Totals		0-0	0/0	0	0.0	0	0	0	James Lyn	. ,							
									Date	Орр	W-L	G/S	Tackle	Sack	Int	FF	<u>FR</u>
Luke Giffor	. ,		- 10						None			- 1-	_		_	_	_
Date	Орр	W-L	G/S	Tackle	Sack	Int	FF	<u>FR</u>	Totals		0-0	0/0	0	0.0	0	0	0
12/11/22	Hou	W		0	0.0	0	0	0		(05)							
12/17/23	Hou	L	0/0	0	0.0	0	0	0	Roger McC	,		0.10					
Totals		1-1	2/0	0	0.0	0	0	0	Date	Opp	W-L	G/S	Tackle	Sack	Int	FF	<u>FR</u>
Codrio C	, /I D\								10/30/22 12/24/22	@Hou Hou	W	CB	6 5	0.0	0	0 0	0
Cedric Gray		VA/ 1	0/0	Taalda	Cook	lmt		ED			L	CB		0.0			0
Date	Орр	W-L	G/S	Tackle	Sack	Int	FF	FR	12/17/23	Hou	L	CB	7	0.0	0	0	0
None		0-0	0/0	0	0.0	0	0	0	12/31/23	@Hou	L 1-3	СВ <b>4/4</b>	7 <b>25</b>	0.0 <b>0.0</b>	0 <b>0</b>	0 <b>0</b>	0 <b>0</b>
Totals		0-0	0/0	U	0.0	U	U	U	Totals		1-3	4/4	23	0.0	U	U	U
Justin Hard	loo Sr (DB)								Konnoth M	urray Jr. (LE	٥١						
Date	Opp	W-L	G/S	Tackle	Sack	Int	FF	FR	Date	Opp	W-L	G/S	Tackle	Sack	Int	FF	FR
9/9/19	Hou	W	0/3	0	0.0	0	0	0	12/26/21	@Hou	L	LB	2	0.0	0	0	0
11/28/21	@Hou	W		0	0.0	0	0	0	10/2/22	@Hou	W	LB	5	0.0	0	0	0
12/10/23	Hou	W		0	0.0	0	0	0	Totals	@i lou	1-1	2/2	7	0.0	0	0	0
Totals	riou	3-0	3/0	0	0.0	0	0	0	Totals		• •	-/-	•	0.0	Ū	·	·
101010		• •	0,0	·	0.0	·	·	Ū	Otis Reese	IV (LB)							
Jaylen Harr	ell (OLB)								Date	Opp	W-L	G/S	Tackle	Sack	Int	FF	FR
Date	Opp	W-L	G/S	Tackle	Sack	Int	FF	FR	12/17/23	Hou	L		0	0.0	0	0	0
None			0,0						12/31/23	@Hou	L	LB	9	0.0	0	0	0
Totals		0-0	0/0	0	0.0	0	0	0	Totals	O	0-2	2/1	9	0.0	0	0	0
Amani Hoo	kor (S)								leffery Sim	nmons (DT)							
Date	Opp	W-L	G/S	Tackle	Sack	Int	FF	FR	Date	Opp	W-L	G/S	Tackle	Sack	Int	FF	FR
12/15/19	Hou	L	0,0	0	0.0	0	0	0	12/15/19	Hou	L	DE	3	0.0	0	0	0
12/29/19	@Hou	W		0	0.0	0	0	0	12/29/19	@Hou	W		3	0.0	Ö	Ö	0
10/18/20	Hou	W		1	0.0	0	0	0	10/18/20	Hou	W	DT	6	1.0	0	0	0
1/03/21	@Hou	W		2	0.0	1	0	0	1/3/21	@Hou	W	DT	0	0.0	0	0	0
11/21/21	Hou	L	S	4	0.0	0	0	0	11/21/21	Hou	L	DT	5	0.0	0	0	0
1/09/22	@Hou	W	S	2	0.0	0	0	0	1/9/22	@Hou	W	DT	2	1.0	0	0	0
10/30/22 12/17/23	@Hou Hou	W L	S S	1 8	0.0 0.0	0 0	0	0 0	10/30/22 12/24/22	@Hou Hou	W L	DT DT	2 4	1.0 0.0	0 0	0 0	0
Totals	Hou	5-3	8/4	18	0.0	1	0	0	Totals	Hou	5-3	8/7	25	3.0	0	0	0
101410		0.0	0, 1	.0	0.0	•	·	ŭ	Totalo			0, 1	20	0.0	•	•	·
Sebastian J	Joseph-Day	(DE)							L'Jarius Sr	need (CB)							
Date	Орр	W-L	G/S	Tackle	Sack	Int	FF	FR	Date	Орр	W-L	G/S	Tackle	Sack	Int	FF	FR
10/2/22	@Hou	W	DT	4	1.0	0	0	0	9/10/20	Hou	W	CB	3	0.0	1	0	0
Totals		1-0	1/1	4	1.0	0	0	0	12/18/22	@Hou	W	CB	6	0.0	0	0	0
									Totals		2-0	2/2	9	0.0	1	0	0
Gabe Jeudy	y-Lally (CB)																
Date	Орр	W-L	G/S	Tackle	Sack	Int	FF	<u>FR</u>	T'Vondre S	, ,							
None									Date	Орр	W-L	G/S	Tackle	Sack	Int	FF	FR
Totals		0-0	0/0	0	0.0	0	0	0	None			- 1-	_		_	_	_
Andre 16	(OL E)								Totals		0-0	0/0	0	0.0	0	0	0
Arden Key		1011	0.10	Teal-t-	Coo!	las!		ED	lamas Mari	liams (LD)							
Date 10/27/10	Opp	W-L	G/S	Tackle	Sack	Int_	FF	<u>FR</u>	James Will	, ,	14/ 1	CIC	Toolds	Saal	ln4	EE	ED
10/27/19	@Hou	L		2	1.0	0	0	0	Date	Орр	W-L	G/S	Tackle	Sack	Int	FF	FR
1/2/22	Hou	W		1	1.0	0	0	0	None		0.0	0/0	•	0.0	•	•	^
10/9/22	Hou	L	OI D	0	0.0	0	0	0	Totals		0-0	0/0	0	0.0	0	0	0
1/1/23 12/17/23	@Hou	W	OLB	2	0.0	0	0	0	Julius Was	od (DB)							
12/17/23	Hou	L	OI P		0.0		0	0	Julius Woo	` ,	\A/ I	CIC	Tookia	Saak	ln4	FF	ED
12/31/23	@Hou	L	OLB	0	0.0	0		0	Date	Орр	W-L	G/S	Tackle	Sack	Int	FF	FR
		2-1	E/2	5	2 0	Λ.	Λ.	Λ.	None								
Totals		2-4	6/2	5	2.0	0	0	0	None Totals		0-0	0/0	0	0.0	0	0	0

#### REGULAR TITANS LINEUP



#### **OFFENSIVE STARTERS**

WR 0-Calvin Ridley (6-1, 190, 6th Year/1st with Titans, Alabama) - The former first-round pick signed in Tennessee in 2024 after previously playing for Atlanta (2018-21) and Jacksonville (2023). He totaled 324 receptions for 4,358 yards and 36 touchdowns prior to joining the Titans.

	G	GS	Rec	Yds	Avg	Lg	TD
2024	10	9	36	541	15.0	47	3
Career	76	61	360	4,899	13.6	75t	39

85-Chig Okonkwo (6-3, 238, 3rd Year/3rd with Titans, Maryland) - Okonkwo (pronounced "oh-KAHN-kwo"), a 2022 fourth-rounder, appeared in every game over his first two seasons. He totaled 54 receptions for 528 yards in 2023 after setting the franchise rookie tight end record with 450 receiving yards in 2022.

	G	GS	Rec	Yds	Avg	Lg	10
2024	10	5	23	192	8.3	26	1
Career	44	24	109	1,170	10.7	48	5

- 55-JC Latham (6-6, 342, Rookie, Alabama) The seventh overall pick played in 41 games with 27 consecutive starts at right tackle for Alabama over three seasons (2021-23). He was a second-team All-American in 2023. 2024 & Career G/GS: 10/10
- 77-Peter Skoronski (6-4, 313, 2nd Year/2nd with Titans, Northwestern) -The 11th overall pick in 2023 started 14 games at left guard as a rookie. He transitioned from playing left tackle at Northwestern, where he never missed a game or start

2024 G/GS: 10/10. Career G/GS: 24/24

60-Daniel Brunskill (6-5, 300, 6th Year/2nd with Titans, San Diego St.) -After entering the NFL as a rookie free agent in 2017, he spent two years with Atlanta before joining the 49ers in 2019. After arriving in Tennessee in 2023, he started 14 games at right guard.

2024 G/GS: 10/3, Career G/GS: 85/59

RG 75-Dillon Radunz (6-6, 301, 4th Year/4th with Titans, North Dakota State) - The 2021 second-round draft pick appeared in 39 games with 16 starts in his first three seasons. In 2023, he tallied career highs with 16 games played and 11 starts, including the final seven games at right tackle.

2024 G/GS: 9/9, Career G/GS: 48/25

72-Leroy Watson IV (6-5, 310, 2nd Year/1st with Titans, Texas-San Antonio) - The Titans acquired Watson in a trade with Cleveland in 2024. After entering the NFL as a rookie free agent with Atlanta in 2022, he spent his rookie season on San Francisco's practice squad before appearing in seven games with the Browns in 2023.

2024 G/GS: 4/4, Career G/GS: 11/4

WR 83-Tyler Boyd (6-2, 203, 9th Year/1st with Titans, Pittsburgh) - Boyd signed in Tennessee in 2024 after spending eight seasons in Cincinnati, where he totaled 6,000 yards and 31 touchdowns on 513 receptions, primarily as the team's slot receiver.

	G	GS	Rec	Yds	Avg	Lg	TD
2024	10	6	23	218	9.5	30	0
Career	130	83	536	6.218	11.6	72t	31

WR 15-Nick Westbrook-Ikhine (6-2, 211, 5th Year/5th with Titans, Indiana) - The former undrafted free agent emerged as a regular on offense in 2021, contributing at least 25 receptions, 370 yards and three touchdowns every season from 2021 to 2023. He finished the 2023 campaign on injured reserve. Last name pronounced "uh-KEEN-ay."

	G	GS	Rec	Yds	Avg	Lg	TD
2024							
Career	71	33	109	1 532	14 1	98t	15

8-Will Levis (6-4, 229, 2nd Year/2nd with Titans, Kentucky) - The secondround pick (33rd overall) started nine games as a rookie. He was the third-leading rookie passer in franchise history with 1,808 yards and eight touchdowns. Prior to the NFL, he was 17-7 as a starter in two years at Kentucky after beginning his collegiate career at Penn State.

	G	GS	Att	Cmp	Pct	Yds	TD	Int	Lg	Sk	Rate
2024	7	7	179	118	65.9	1,169	8	8	98t	27	80.5
Career	16	16	434	267	61.5	2,977	16	12	98t	55	82.7

20-Tony Pollard (6-0, 209, 6th Year/1st with Titans, Memphis) - The Memphis native was a fourth-round pick in 2019 and spent five seasons in Dallas. He posted consecutive 1,000-yard rushing campaigns in 2022 and 2023 and started a career-high 17 contests in 2023.

	G	GS	Att	Yds	Avg	Lg	TD	Rec	Yds	Avg	Lg	TD
2024												
Career	89	33	922	4 302	47	58t	26	206	1 487	72	68t	5

#### **OFFENSIVE RESERVES**

- 66-Logan Bruss (6-5, 317, 2nd Year, Wisconsin) The former third-round pick of the Rams was claimed off waivers by the Titans on Nov. 12, 2024. He played eight games with three starts during time with the Rams (2022-24). 2024 G/GS: 9/3, Career G/GS: 9/3
- 36-Julius Chestnut (5-11, 228, 3rd Year/3rd with Titans, Sacred Heart) -The undrafted rookie appeared in six games as a rookie in 2022. In 2023, he was placed on injured reserve after three games.

	G	GS	Att	Yds	Avg	Lg	TD	Rec	Yds	Avg	Lg	TD
2024	10	0	16	71	4.4	12	0	1	9	9.0	9	0
Career	19	0	25	83	3.3	12	0	4	50	12.5	33	0

WR/KR19-Jha'Quan Jackson (5-9, 188, Rookie, Tulane) - The sixth-round pick played five seasons at Tulane (2019-23), where he posted 109 receptions for 1,743 yards and 17 touchdowns. Additionally, he averaged 11.3 yards on 60 punt returns with a touchdown and averaged 21.4 yards on 36 kickoff returns.

Receiving	G	GS	Rec	Yds	Avg	Lg	TD				
2024/Career	10	0	1	8	8.0	8	0				
Returns	PR	FC	Yds	Avg	Lg	TD	KR	Yds	Avg	Lg	TD

RB 25-Joshua Kelley (5-11, 212, 5th Year/1st with Titans, UCLA) - Prior to signing with the Titans during the 2024 season, the former fourth-round pick spent the previous four seasons with the Chargers, totaling 1,148 rushing yards with six touchdowns.

	G	GS	Att	Yas	Avg	Lg	עו	Rec	Yas	Avg	Lg	<u> 10</u>
2024	1	0	0	0	-	0	0	0	0	-	0	0
Career	55	4	320	1,148	3.6	49t	6	50	319	6.4	35	0

C/G 62-Corey Levin (6-4, 307, 6th Year/6th with Titans, Chattanooga) - A sixth-round pick in 2017, Levin has spent most of his career with the Titans, appearing in 61 games through 2023. He has also spent time during his career with the N.Y. Jets, Broncos, Bears and Patriots.

2024 G/GS: 3/0. Career G/GS: 64/4

88-David Martin-Robinson (6-3, 247, Rookie, Temple) - The undrafted rookie free agent earned a roster spot during 2024 training camp following a six-year collegiate career. In 47 games at Temple (2018-23), he caught 94 passes for 1,177 yards and six touchdowns.

	G	GS	Rec	Yas	Avg	Lg	<u> 10</u>
2024/Career	0	0	0	0	-	-	0

61-John Ojukwu (6-5, 309, 1st Year, Boise State) - As an undrafted free agent signee in 2023, Ojukwu (pronounced "oh-JOO-koo") tallied three starts as a jumbo tight end. At Boise State, he appeared in 56 games in six seasons, totaling 51 starts as a right tackle and left tackle. 2024 G/GS: 4/0, Career G/GS: 7/3





#### **REGULAR TITANS LINEUP**

WR 80-Bryce Oliver (6-1, 214, Rookie, Youngstown State) - The undrafted rookie totaled 147 receptions for 2,065 yards and 26 touchdowns at Youngstown State (2021-23) after transferring from Kentucky (2018-20).

 Receiving
 G
 GS
 Rec
 Yds
 Avg
 Lg
 TD

 2024/Career
 3
 1
 3
 56
 18.7
 33
 0

T 78-Nicholas Petit-Frere (6-5, 316, 3rd Year/3rd with Titans, Ohio State) - The third-round draft pick started 16 games at right tackle as a rookie but was limited to three games in 2023. Last name pronounced "puh-TEET FRAIR." 2024 G/GS: 9/5, Career G/GS: 28/23

QB 11-<u>Mason Rudolph</u> (6-5, 235, 7th Year/1st with Titans, Oklahoma State) -Acquired as a free agent in 2024, the former third-round pick spent his first six seasons with the Steelers. He totaled 13 starts in Pittsburgh, including a careerhigh eight starts in 2019 and three starts in 2023.

GS Att Cmp Pct Yds TD Sk Rate G Int Lg 2024 4 3 128 76 59.4 806 4 4 47 6 75.2 586 367 62.6 3,891 23 15 86t

RB 2-Tyjae Spears (5-11, 195, 2nd Year/2nd with Titans, Tulane) - The third-round pick was fourth among rookie running backs in 2023 with 838 scrimmage yards and second with 385 receiving yards. At Tulane, he totaled 2,910 yards and 31 touchdowns on 427 carries. First name pronounced "TAH-zhay."

G GS Att Yds Avg Lg TD Rec Yds Avg Lg TD 2024 43 161 3.7 19 17 88 Career 24 143 614 4.3 23 69 473

TE 84-Nick Vannett (6-5, 257, 9th Year/1st with Titans, Ohio State) - A third-round pick in 2016, Vannett was with the Seahawks from 2016 to 2019. He later played with the Steelers, Broncos, Saints and Giants before spending 2023 with the Chargers. He signed with the Titans in 2024.

 G
 GS
 Rec
 Yds
 Avg
 Lg
 TD

 2024
 10
 7
 11
 84
 7.6
 24
 2

 Career
 104
 50
 102
 961
 9.4
 32
 8

TE 81-Josh Whyle (6-7, 248, 2nd Year/2nd with Titans, Cincinnati) - The fifth-round pick appeared in 11 games with three starts as a rookie. In college, he participated in 52 games over five seasons, and his 15 career touchdown grabs set the Bearcats' school record among tight ends. Last name pronounced "WHYlee"

 G
 GS
 Rec
 Yds
 Avg
 Lg
 TD

 2024
 10
 4
 15
 148
 9.9
 33
 0

 Career
 21
 7
 24
 242
 10.1
 33
 1

#### **SPECIALISTS**

LS 46-Morgan Cox (6-4, 233, 15th Year/4th with Titans, Tennessee) - The five-time Pro Bowl selection did not miss a game in his first three seasons in Tennessee. He was signed as an unrestricted free agent in 2021 after playing his first 11 seasons in Baltimore.

2024 G/GS: 10/0, Career G/GS: 226/0

K 6-Nick Folk (6-1, 225, 17th Year/2nd with Titans, Arizona) - Folk spent 15 previous seasons with Dallas (2007-09), New York Jets (2010-2016), Tampa Bay (2017) and New England (2019-22) before a 2023 trade sent him from the Patriots to the Titans. In 2023, he led the NFL and set a franchise record with a 96.7 field goal percentage (29 of 30).

 G
 FGM
 FGA
 Pct
 Lg
 XPM
 XPA
 Pts

 2024
 10
 14
 15
 93.3
 53
 18
 18
 60

 Career
 238
 396
 471
 84.1
 56
 504
 521
 1,692

4-Ryan Stonehouse (5-10, 193, 3rd Year/3rd with Titans, Colorado State) - As an undrafted rookie in 2022, he was named second-team All-Pro after setting the NFL record for gross punting average (53.1) as well as the rookie record for net average (44.0). He finished 2023 on injured reserve but still led the NFL in gross average for the second consecutive season (53.1).

Punt Yds Avg TB In20 Lg Blk Net 2024 10 48 2.429 50.6 4 13 75 2 35.9 Career 39 191 10,020 52.5 23 71 75 41.9

#### **DEFENSIVE STARTERS**

69-Sebastian Joseph-Day (6-4, 310, 6th Year/1st with Titans, Rutgers) - The former sixth-round pick was added as an unrestricted free agent after previous time with the Rams (2018-21), Chargers (2022-23) and 49ers (2023). In 2023, he started 14 games with the Chargers before finishing the campaign with the 49ers

	GP	GS	Tackle	Sack	QBP	TFL	Int	PD	FF	FR
2024	10	7	25	2.5	12	3	0	1	0	0
Career	81	75	255	13.5	89	24	1	6	2	1

NT 93-T'Vondre Sweat (6-4, 366, Rookie, Texas) - Sweat was selected in the second round (38th overall) of the 2024 NFL Draft after winning the 2023 Outland Trophy at Texas. He appeared in 62 games with 17 starts in college, totaling 17.5 tackles for loss and five sacks.

 GP
 GS
 Tackle Sack
 QBP
 TFL
 Int
 PD
 FF
 FR

 2024/Career
 10
 9
 31
 0.0
 13
 3
 0
 0
 0
 0
 0

DT 98-Jeffery Simmons (6-4, 305, 6th Year/6th with Titans, Mississippi State) - The 19th overall draft pick in 2019 appeared in 68 games with 66 starts in his first five seasons, totaling 26.5 sacks. He earned Pro Bowl berths in 2021 and 2022. In 2023, he finished the season on injured reserve after participating in 12 games.

 GP
 GS
 Tackle Sack
 QBP
 TFL
 Int
 PD
 FF
 FR

 2024
 9
 9
 35
 3.0
 25
 6
 0
 2
 2
 2

 Career
 77
 75
 275
 29.5
 198
 43
 0
 22
 5
 6

OLB 49-Arden Key (6-5, 240, 7th Year/2nd with Titans, Louisiana State) - The former third-round pick signed in Tennessee in 2023 following stops in Oakland/ Las Vegas (2018-20), San Francisco (2021) and Jacksonville (2022). He totaled 14 sacks in 71 career games before arriving in Tennessee and added six sacks in his first year with the Titans.

GP GS Tackle Sack QBP TFL PD FF Int 2024 10 9 26 5.0 28 10 Career 98 31 154 25.0 203 32 0 8

LB 50-Jack Gibbens (6-3, 242, 3rd Year/3rd with Titans, Minnesota) - The 2022 undrafted rookie emerged as a full-time starter in his second season. His 2023 totals included 13 starts and 92 tackles in 14 games. In college, he played one season at Minnesota after four seasons at Abilene Christian.

GP GS Tackle Sack QBP TFL Int PD FF FR 2024 41 0.5 5 10 5 2 0 Career 29 20 160 1.5 12 5 0

LB 56-Kenneth Murray Jr. (6-2, 241, 5th Year/1st with Titans, Oklahoma) - The 2020 first-round pick signed with the Titans in 2024 after appearing in 59 games with 53 starts in four seasons with the Chargers. In 2023, his 107 tackles tied his career high, and his three sacks established a new high.

 GP
 GS
 Tackle Sack
 QBP
 TFL
 Int
 PD
 FF
 FF

 2024
 10
 10
 69
 3.0
 8
 5
 0
 0
 0
 0

 Career
 69
 63
 390
 8.0
 41
 26
 2
 10
 1
 0

OLB 58-Harold Landry III (6-2, 252, 7th Year/7th with Titans, Boston College) The 41st overall draft pick in 2018 totaled a team-high 41.5 sacks from 2018-23.
After a career-high 12 sacks and a Pro Bowl berth in 2021, he missed the 2022 campaign while on injured reserve. In 2023, he came back to rank second on the team in sacks (10.5) and third in quarterback pressures (48).

 GP
 GS
 Tackle Sack
 QBP
 TFL
 Int
 PD
 FF
 FR

 2024
 10
 10
 47
 5.0
 27
 9
 0
 4
 0
 0

 Career
 91
 72
 388
 46.5
 202
 53
 2
 12
 3
 2

CB 29-Jarvis Brownlee Jr. (5-10, 194, Rookie, Louisville) - The fifth-round draft pick (146th overall) was a two-year starter at Louisville, where he totaled 21 passes defensed, including three interceptions, during his final two collegiate campaigns after transferring from Florida State.

 GP
 GS Tackle Sack QBP
 TFL
 Int
 PD
 FF
 FR

 2024/Career
 10
 7
 37
 0.0
 2
 4
 0
 5
 0
 0

NCB 21-Roger McCreary (5-11, 190, 3rd Year/3rd with Titans, Auburn) - The 2022 second-rounder appeared in 32 games with 28 starts during his first two seasons, playing on the outside and on the inside of the defense. In 2023, he led the team's defensive backs with 86 tackles.

GS Tackle Sack QBP TFL GP PD FF Int 2024 10 4 28 1.0 2 9 0 Career 42 32 198 3.0 7 18 2 15

S 37-Amani Hooker (5-11, 210, 6th Year/6th with Titans, lowa) - The 2019 fourth-round pick played in 66 games with 37 starts in his first five seasons, and his seven total interceptions from 2020-23 ranked second on the team. He set career highs in 2023 with 13 starts and 80 tackles.

GS Tackle Sack QBP TFL GP 2024 10 10 48 0.0 6 3 Career 76 47 293 0.0 12 10 10 29

44-Mike Brown (6-1, 215, 2nd Year/2nd with Titans, Miami (Ohio)) - After totaling four interceptions in college, he entered the NFL as a rookie free agent and spent time in 2022 with Minnesota, Green Bay and Cleveland before joining the Titans. He appeared in nine contests with one start in 2023.

-	GP	GS	Tackle	Sack	QBP	TFL	Int	PD	FF	FR
2024	10	2	18	0.0	1	0	0	1	0	0
Care	er 22	3	25	0.0	2	0	0	2	0	0





#### **REGULAR TITANS LINEUP**

CB 38-<u>L'Jarius Sneed</u> (6-1, 192, 5th Year/1st with Titans, Louisiana Tech) -Sneed was acquired in a trade in 2024 after he spent his first four campaigns with the Kansas City Chiefs. The former fourth-round pick tallied 10 interceptions and contributed to two Super Bowl titles in Kansas City.

	GP	GS	Tackle	Sack	QBP	TFL	Int	PD	FF	FR
2024	5	5	23	0.0	0	2	0	0	0	0
Career	62	59	326	6.5	29	21	10	40	4	3

#### **DEFENSIVE RESERVES**

CB 23-Tre Avery (5-11, 181, 3rd Year/3rd with Titans, Rutgers) - The former undrafted free agent appeared in 29 games with five starts during his first two seasons, including 15 games and two starts in 2023. As a rookie in 2022, the former Rutgers standout led the team with nine passes defensed.

	GP	GS	Tackle	Sack	QBP	TFL	Int	PD	FF	FR
2024	6	0	0	0.0	0	0	0	0	0	0
Career	35	5	54	0.0	0	3	0	11	0	0

CB 39-<u>Darrell Baker Jr.</u> (6-1, 190, 2nd Year/1st with Titans, Georgia Southern)

Baker was claimed off waivers from the Colts prior to the 2024 season. He entered the NFL in 2022 as a rookie free agent with Arizona before joining the Colts and totaling 17 games played and six starts in his first two seasons.

	GP	GS	Tackle	Sack	QBP	TFL	Int	PD	FF	FR
2024	10	5	18	0.0	0	1	0	4	0	0
Career	27	11	52	0.0	0	1	0	11	0	1

LB 17-<u>Jerome Baker</u> (6-2, 232, 7th Year/1st with Titans, Ohio State) - Baker was acquired in a trade with Seattle on Oct. 23, 2024. The former third-round pick spent his first six seasons in Miami before signing in Seattle in 2024. He arrived in Tennessee with 23.5 sacks and five interceptions in 99 games.

	GP	GS	Tackle	Sack	QBP	TFL	Int	PD	FF	FR
2024	6	5	45	1.0	5	2	0	2	1	1
Career	100	87	626	23.5	80	33	5	23	7	1

DL 91-Keondre Coburn (6-2, 322, 2nd Year/2nd with Titans, Texas) - Drafted in 2023 by Kansas City in the sixth round, the Titans signed him off the Chiefs' practice squad as a rookie. He also had a stint with Denver in 2023. He appeared in 51 games with 45 starts at Texas.

	GP	GS	Tackle	Sack	QBP	TFL	Int	PD	FF	FR
2024	8	1	4	0.0	1	0	0	0	0	0
Career	13	1	12	0.0	4	1	0	0	0	0

**OLB 99-Ali Gaye (6-6, 265, 1st Year, Louisiana State)** - The former undrafted free agent spent his 2023 rookie season on Houston's practice squad. He was claimed off waivers from Houston prior to the 2024 season. At LSU, he totaled seven sacks in 27 games over three seasons.

	GP	GS	Tackle	Sack	QBP	TFL	Int	PD	FF	FF
2024	8	0	5	0	1	1	0	0	0	0
Career	8	0	5	0	1	1	0	0	0	0

LB 57-<u>Luke Gifford</u> (6-3, 243, 6th Year/2nd with Titans, Nebraska) - Gifford was signed as an unrestricted free agent in 2023 after totaling 30 special teams tackles in four seasons with Dallas. In 2023, he appeared in 11 games with one start before finishing the campaign on injured reserve.

	GP	GS	Tackle	<u>Sack</u>	QBP	TFL	Int	PD	FF	FR
2024	10	0	0	0.0	0	0	0	0	0	0
Career	67	1	11	0.0	0	1	0	0	1	0

51-<u>Cedric Gray</u> (6-2, 234, Rookie, North Carolina) - The fourth-round pick (106th overall) was a two-time All-ACC selection. He recorded 369 tackles, 30 stops for loss, 8.5 sacks and five interceptions in 51 games with the Tar Heels.
GR. GS. Tacklo Sack, ORB. TEL. Int. BD. EF. ER.

	GP	GS	lackle	Sack	QBP	IFL	Int	שי	- F-F	<u>FR</u>
2024/Career	0	0	0	0.0	0	0	0	0	0	0

B 26-Justin Hardee Sr. (6-1, 200, 8th Year/1st with Titans, Illinois) - The veteran joined the Titans during the 2024 season after playing 100 total games with the Saints (2017-20) and Jets (2021-23). He earned Pro Bowl honors as a special teamer in 2022.

	GP	GS	Tackle	Sack	QBP	TFL	Int	PD	FF	FR
2024	2	0	0	0.0	0	0	0	0	0	0
Career	102	0	15	0.0	0	2	1	2	1	0

OLB 92-Jaylen Harrell (6-4, 247, Rookie, Michigan) - The seventh-round draft pick (252nd overall) was a three-time Academic All-Big Ten selection and twice earned All-Big Ten honorable mention. He collected eight sacks in 46 collegiate games and helped Michigan to the 2023 national title.

	GP	GS	Tackle	Sack	QBP	TFL	Int	PD	FF	FR
2024/Career	10	0	7	0.0	1	2	0	0	0	0

CB 32-Gabe Jeudy-Lally (6-1, 189, Rookie, Tennessee) - The undrafted rookie finished his career at the University of Tennessee in 2023 after attending Vanderbilt (2019-21) and BYU (2022). His collegiate totals included 152 tackles, 16 pass breakups, three interceptions and one forced fumble.

	GP	GS	lackle	Sack	QBP	IFL	Int	שי	<u> FF</u>	<u> FR</u>
2024/Career	3	0	0	0.0	0	0	0	0	0	0

DL 97-James Lynch (6-4, 295, 5th Year/1st with Titans, Baylor) - Lynch was promoted to the 53-man roster prior to Week 2. He was drafted by Minnesota in the fourth round in 2020 and appeared in 37 games in four seasons with the Vikings, totaling 53 tackles and two sacks.

	GP	GS	Tackle	Sack	QBP	TFL	Int	PD	FF	FR
2024	10	0	8	0.0	3	1	0	1	0	0
Career	47	3	61	2.0	12	5	0	1	0	1

LB 41-<u>Otis Reese IV</u> (6-3, 214, 2nd Year/2nd with Titans, Mississippi) - The undrafted rookie appeared in seven games with three starts in 2023. In college, he saw action in 29 games with 27 starts at Mississippi after transferring from Georgia.

Ü	GP	GS	Tackle	Sack	QBP	TFL	Int	PD	FF	FR
2024	9	0	0	0.0	0	0	0	0	0	0
Career	16	3	16	0.0	0	0	0	0	0	0

LB 52-James Williams (6-4, 232, Rookie, Miami (Fla.)) - The seventh-round draft pick (242nd overall) saw action in 33 games as a safety for the Hurricanes and amassed 162 tackles with four interceptions over three seasons. He transitioned to linebacker upon entering the NFL.

	GP	GS	Tackle	Sack	QBP	TFL	Int	PD	FF	FF
2024/Career	6	0	0	0.0	0	0	0	0	0	0

24-Julius Wood (6-1, 193, Rookie, East Carolina) - The undrafted rookie was claimed off waivers from the Cowboys prior to the 2024 season. Wood's threeyear totals at East Carolina included 189 tackles, four interceptions, three forced fumbles and eight passes defensed in 37 career games.

	GP	GS	Tackle	Sack	QBP	TFL	Int	PD	FF	FR
2024/Career	7	0	0	0.0	0	0	0	0	0	0







#### LAST WEEK VS. THE VIKINGS



#### Week 11: Titans 13, Vikings 23 Sunday, Nov. 17, 2024 • 12:00 p.m. CST • Nissan Stadium



In Week 11 of the 2024 season, the Titans hosted the Minnesota Vikings and fell by a score

The Titans took an early 3-0 lead on a K Nick Folk 30-yard field goal, which was set up by a fumble recovery by DT Jeffery Simmons, his second of the season.

However the Vikings answered back quickly on a 47-yard touchdown pass from QB Sam Darnold to WR Jordan Addison to make it 7-3 with 3:16 left in the first quarter. The scoring drive was kept alive after a pass interference penalty on CB Jarvis Brownlee Jr. on an incomplete third-down pass gave the Vikings a fresh set of downs. It was one of 13 penalties called on the Titans for the day.

Another penalty came later in the second quarter as the Titans appeared to come up with a big fourth-down goal-line stop as  ${\bf S}$   ${\bf Mike}$   ${\bf Brown}$  broke up a pass intended for Addison with a clean, legal hit to the chest which dislodged the football, but flags went flying and an unnecessary roughness penalty gave the Vikings a fresh set of downs on the one-yard line. They scored on the next play with a Darnold one-yard touchdown run.

The Titans went three-and-out on their next offensive possession to give the Vikings the ball at their own 38-yard line with 6:08 left in the half. Minnesota then strung together an 11play, 40-yard drive that culminated in a 40-yard field goal by **K John Parker Romo** to go into the halftime break with a 16-3 lead.

Both teams traded punts to start the second half and a 47-yard punt by P Ryan Wright pinned the Titans at their own two-yard line. But QB Will Levis hit WR Nick Westbrook-Ikhine streaking down the sideline for the 98-yard touchdown, which tied for the longest reception in franchise history and the longest pass of anyone in the NFL this season.

The excitement in Nissan Stadium was short-lived as Minnesota answered on its next possession with a three-yard touchdown pass from Darnold to RB Cam Akers that capped a seven-play, 65-yard drive and extended the Vikings lead to 23-10 with 3:15 left in the third

On the Titans next drive, Levis found WR Calvin Ridley for a 51-yard touchdown but an illegal formation penalty on T Isaiah Prince wiped the score off the board and Tennessee was forced to settle for a 43-yard field goal to make it 23-13 to start the fourth quarter.

But the Titans didn't score again as two fourth-down conversion attempts failed and a late interception on a Levis pass sealed the game for the Vikings to drop the Titans to 2-8 on the

SCORING					
	1	2	3	4	Final
Minnesota	7	9	7	0	23
Tennessee	3	0	7	3	13

TEAM	SCORING PLAY	TIME
Titans	N.Folk 30 yd. Field Goal	1-4:39
Vikings	J.Addison 47 yd. pass from S.Darnold (J.Romo kick)	1-3:16
Vikings	S.Darnold 1 yd. run (kick failed, hru)	2-7:40
Vikings	J.Romo 40 yd. Field Goal	2-1:41
Titans	N.Westbrook-Ikhine 98 yd. pass from W.Levis (N.Folk kick)	3-7:00
Vikings	C.Akers 3 yd. pass from S.Darnold (J.Romo kick)	3-3:15
Titans	N.Folk 43 yd. Field Goal	4-14:08

Missed FGs: None Attendance: 67,686 Time of Game: 3:08

Weather: 66°, Sunny, Wind SSW 7 mph

Referee: Clete Blakeman

**CLICK TO WATCH** HIGHLIGHTS

La TD



#### **TEAM STATISTICS**

	Vikings	Titans
TOTAL FIRST DOWNS	24	11
THIRD DOWN EFFICIENCY	5-14-35.7% 6	6-15-40.0%
FOURTH DOWN EFFICIENCY	0-0-0.0%	0-2-0.0%
TOTAL NET YARDS	318	294
Plays - Avg.	67-4.7	55-5.3
NET YARDS RUSHING	82	33
Rushes - Avg.	33-2.5	19-1.7
NET YARDS PASSING	236	261
Sacks - Yards Lost	2-10	5-34
PASS ATT-COMP-INT	32-20-0	31-17-1
PUNTS - Avg.	5-44.4	5-48.2
Net Punting Average	35.2	40.8
PUNT RETURNS - Yards	2-17	2-26
KICKOFF RETURNS - Yards	1-35	1-23
INTERCEPTIONS - Yards	1-0	0-0
PENALTIES Number and Yards	3-35	13-91
FUMBLES Number and Lost	2-1	0-0
TOUCHDOWNS	3	1
EXTRA POINTS Made-Attempts	2-3	1-1
RED ZONE EFFICIENCY	2-2-100%	0-1-0%
GOAL TO GO EFFICIENCY	2-2-100%	0-0-0%
SAFETIES	0	0
GIVEAWAYS	1	1
TAKEAWAYS	1	1
TIME OF POSSESSION	32:31	27:29

VIKI	VIKINGS STARTERS					TITANS STARTERS					
OFF	ENS	E	DEFE	NSE		OFF	ENS	E	DEFE	NSE	
WR	18	J.Jefferson	OLB	43	A.Van Ginkel	WR	84	T.Boyd	OLB	58	H.Landry
TE	87	T.Hockenson	DL	99	J.Tillery	WR	0	C.Ridley	DE	69	S.Joseph-Day
LT	74	C.Robinson	DL	97	H.Phillips	LT	55	J.Latham	NT	93	T.Sweat
LG	64	B.Brandel	DL	90	J.Bullard	LG	77	P.Skoronski	DT	98	J.Simmons
C	56	G.Bradbury	OLB	58	J.Greenard	С	60	D.Brunskill	OLB	49	A.Key
RG	66	D.Risner	LB	0	I.Pace	RG	75	D.Radunz	LB	56	K.Murray
RT	75	B.O'Neill	LB	51	B.Cashman	RT	78	N.Petit-Frere	LB	50	J.Gibbens
TE	84	J.Oliver	CB	2	S.Gilmore	TE	84	N.Vannett	CB	39	D.Baker
WR	3	J.Addison	CB	7	B.Murphy	TE	85	C.Okonkwo	CB	29	J.Brownlee
QB	14	S.Darnold	S	22	H.Smith	QB	8	W.Levis	S	37	A.Hooker
RB	33	A.Jones	S	24	C.Bynum	RB	20	T.Pollard	S	44	M.Brown

Rushing

VININGS INDIVIDUAL STATISTICS							
Rushing	At	t '	Yds	Avg		Lg	TD
A.Jones	1:	5	39	2.6		5	0
C.Akers	10	0	25	2.5		12	0
S.Darnold		3	18	2.3		6	1
Total	3	3	82	2.5		12	1
Passing	Att C	mp	Yds	TD	Lg	IN	Rt
S.Darnold	32	20	246	2	47	01	07.0
Total	32	20	246	2	47	01	07.0
Receiving	N	,	Yds	Avg		Lg	TD
J.Jefferson	(	ĵ	81	13.5		31	0
J.Addison	;	3	61	20.3		47	1
J.Oliver	:	3	34	11.3		21	0
T.Hockenson		2	13	6.5		9	0
C.Akers	:	2	11	5.5		8	1
T.Sherfield		1	16	16.0		16	0
B.Powell		1	13	13.0		13	0
J.Mundt		1	13	13.0		13	0
A.Jones		1	4	4.0		4	0
Total	2	0	246	12.3		47	2
Intercentions	N	, ,	Vde	Δνα		La	TD

VIKINGS INDIVIDITAL STATISTICS

Leading Tacklers (Press Box Totals)

A.Van Ginkel 8-7-1

Sacks: P.Jones 2.0; A.Van Ginkel 2.0; B.Cashman

0.0

0.0

FF: None FR: None

H.Smith

**Totals** 

TITANS	INDIVII	DUAL S	TATIST	ICS
na	Att	Yds	Δνα	

rtaoriirig		***		7119		-9	
W.Levis		7	18	2.6		10	0
T.Pollard		9	15	1.7		4	0
T.Spears		3	0	0.0		4	0
Total		19	33	1.7		10	0
Passing	Att	Cmp	Yds	TD	Lg	IN	Rt
W.Levis	31	17	295	1	98	1	84.7
Total	31	17	295	1	98	1	84.7
Receiving		Vo	Yds	Avg		Lg	TD
C.Ridley		4	58	14.5		21	0
N.Westbrook-II	khine	2	117	58.5		98	1
T.Boyd		2	34	17.0		30	0
C.Okonkwo		2	19	9.5		12	0
T.Pollard		2	14	7.0		10	0
T.Spears		2	8	4.0		5	0
B.Oliver		1	33	33.0		33	0
J.Whyle		1	6	6.0		6	0
N.Vannett		1	6	6.0		6	0
Total		17	295	17.4		98	1
Interceptions		No	Yds	Avg		Lg	TD
None							

#### Leading Tacklers (Press Box Totals)

K.Murray 10-5-5; J.Baker 8-4-4

Sacks: A.Key 1.0; K.Murray 1.0

FF: J.Simmons 1 FR: J.Simmons 1





#### **NOTES FROM LAST WEEK'S GAME**



#### **TEAM NOTES**

- Three players made their Titans debut: linebacker Jerome Baker, tackle Isaiah Prince and guard Logan Bruss.
- The Titans and Vikings were even with each team committing one turnover. It was the Titans' third consecutive week finishing either even or ahead in the turnover battle.
- Nine different players caught a pass on offense for the Titans, tying the team's season high (nine players on Sept. 22 vs. Green Bay and Oct. 20 at Buffalo).
- For the second time in 2024, the Titans defense recorded a takeaway on the opposing team's first drive. Against the Vikings, Jeffery Simmons recovered a fumble for the Titans. Earlier in the season, the Titans recovered a fumble at Miami (Sept. 30) on the Dolphins' first possession.
- The Titans defense limited the Vikings to 82 rushing yards, which tied for the second-lowest total by the Vikings offense in 2024. It was also the third-lowest total allowed by the Titans defense in 2024.

#### **CB DARRELL BAKER JR.**

- Totaled four tackles.
- Led the team and tied his career high with two passes defensed.

#### **LB JEROME BAKER**

- Made his first appearance in a Titans uniform and recorded his 100th career regular season game.
- Posted eight tackles.

#### **WR TYLER BOYD**

- Caught two passes for 34 total yards.
- Picked up 30 yards on a reception in the fourth quarter. It was his longest catch of the season through 10 games.

#### **G LOGAN BRUSS**

Made his Titans debut.

#### **K NICK FOLK**

- Made both of his field goal attempts and made his only extra point attempt.
- Booted a 30-yard field goal in the first quarter and a 43-yarder in the fourth quarter.
- Increased his all-time NFL-record streak to 84 consecutive field goals made on attempts from less than 40 yards.
- With 396 career field goals, he needs two more to surpass Matt Bryant (397) for 15th place in NFL history.

#### **OLB ALI GAYE**

Posted two tackles, including his first career tackle for loss.

#### **LB JACK GIBBENS**

- Logged his 20th career start.
- Left the game in the third quarter with an ankle injury.

#### WR JHA'QUAN JACKSON

- > Totaled 26 yards on a pair of punt returns.
- Returned a punt 20 yards in the fourth quarter. It was his longest punt return through 10 NFL games.

#### **OLB ARDEN KEY**

- > Totaled five tackles, one sack, four quarterback pressures and two tackles for loss.
- Helped thwart a Vikings drive in the fourth quarter with a nine-yard sack of Sam Darnold on third down. He tallied his fifth sack of the season and the 25th sack of his career.
- Recorded his fifth sack in a five-game span.

#### **OLB HAROLD LANDRY III**

Finished third on the team with six tackles.

#### **T JC LATHAM**

Started for the 10th consecutive game, becoming the franchise's seventh rookie offensive lineman since 1980 to log starts in each of the team's first 10 contests, joining Harvey Salem (1983), Dean Steinkuhler (1984), Michael Roos (2005), Chance Warmack (2013), Jack Conklin (2016) and Nicholas Petit-Frere (2022). Latham became the franchise's only rookie in the past 45 seasons to start the first 10 games of a season at left tackle. He went into the week as one of only five NFL rookie offensive linemen to register a start in every game for their team, along with New Orleans Saints left tackle Taliese Fuaga, Tampa Bay Buccaneers center Graham Barton, Dallas Cowboys center Cooper Beebe and San Francisco 49ers right guard Dominick Puni.

#### **QB WILL LEVIS**

- Completed 17 of 31 passes for 295 yards with one touchdown and one interception (84.7 passer rating) in his 16th career start.
- Set a career high with an average of 9.52 yards per pass attempt.
- Tied his career high with three completions of at least 25 yards.
- His 17.4 yards per completion set a career high and tied for the fourth-highest average in the NFL in 2024 in a game in which a quarterback attempted at least 20 passes (through the early afternoon games of Nov. 17).
- Tied his career high with seven rushing attempts for a total of 18 yards.
- Completed a career-long 98-yard touchdown pass to **Nick Westbrook-Ikhine** in the third quarter. It tied for the longest pass in franchise history, matching **Jacky Lee's** 98-yard touchdown pass to **Willard Dewveall** against San Diego on Nov. 25, 1962. It also tied Lee's pass to Dewveall for the second-longest play from scrimmage in franchise history behind **Derrick Henry's** 99-yard touchdown run against Jacksonville on Dec. 6, 2018.
- His 98-yard touchdown pass was the longest in the NFL in 2024 and the league's longest pass since Buffalo's Josh Allen completed a 98yard touchdown pass to Gabe Davis against Pittsburgh on Oct. 9, 2022.
- His 98-yard touchdown pass was the 25th pass in NFL history of either 98 yards (12 times) or 99 yards (13).
- His eighth touchdown pass of the season matched his total from his 2023 rookie season.
- Helped convert a third-and-nine with a 21-yard pass to Calvin Ridley in the first quarter.
- Helped convert a third-and-11 with a 33-yard connection with Bryce Oliver on the final play of the third quarter.





#### **NOTES FROM LAST WEEK'S GAME**

#### **CB ROGER McCREARY**

- Posted four tackles, including a tackle for loss.
- Increased his season total to nine tackles for loss, which led all NFL defensive backs through the early afternoon games of Nov. 17.

#### LB KENNETH MURRAY JR.

- Paced the defense with 10 tackles, including a sack.
- Helped end a Vikings drive in the third quarter with a one-yard sack of Sam Darnold on third down. It was his third sack of the season and the eighth sack of his career.
- With his third sack of 2024, he tied the career high he set in 2023 as a member of the Los Angeles Chargers.

#### **TE CHIG OKONKWO**

Totaled 19 yards on a pair of receptions.

#### WR BRYCE OLIVER

- Converted a third-and-11 with a 33-yard catch on the final play of the third quarter.
- Added a special teams tackle.

#### **RB TONY POLLARD**

Rushed nine times for 15 yards and added 14 yards on a pair of receptions.

#### T ISAIAH PRINCE

Played right tackle in his Titans debut.

#### WR CALVIN RIDLEY

- Produced a team-high four receptions for 58 yards.
- Went over 500 yards in a season (541) for the fifth time in his career.
- Converted a third-and-nine with a 21-yard grab in the first quarter.
- Tallied his fifth consecutive game with a catch of at least 20 yards, matching his career-best streak (2018 and 2023).

#### **DT JEFFERY SIMMONS**

- Produced four tackles, one forced fumble and one fumble recovery.
- Also led the defense with six quarterback pressures.
- Recovered a Vikings fumble in the first quarter, which led to a Titans field goal on the ensuing possession. It was his second fumble recovery of 2024 and the sixth fumble recovery of his career.
- Credited with a forced fumble against running back Aaron Jones Sr. in the third quarter, but the ball was recovered by the Vikings. It was his fifth career forced fumble and his second forced fumble of 2024, which set a career high.

#### P RYAN STONEHOUSE

- Averaged 48.2 yards (40.8 net) on five punts with one punt placed inside the 20.
- Recorded a 62-yard punt in the second quarter.
- Registered his 17th consecutive game with at least one punt of 55plus yards. It is the NFL's longest such active streak, which is also the longest streak of his career.

#### **DT T'VONDRE SWEAT**

Generated five tackles, including a tackle for loss, and added five quarterback pressures.

#### WR NICK WESTBROOK-IKHINE

- Led the offense with 117 yards on two receptions, including a touchdown. His yardage total ranked second in his career.
- Caught a 98-yard touchdown pass from Will Levis in the third quarter. It tied for the longest reception in franchise history, matching Willard Dewveall's 98-yard touchdown reception on a pass from Jacky Lee against San Diego on Nov. 25, 1962. It tied Dewveall's catch for the second-longest play from scrimmage in franchise history behind Derrick Henry's 99-yard touchdown run against Jacksonville on Dec. 6, 2018.
- ➤ His 98-yard reception was the longest in the NFL in 2024 and the league's longest reception since **Gabe Davis**' 98-yard touchdown reception for Buffalo against Pittsburgh on Oct. 9, 2022.
- His 98-yard touchdown reception was the 25th reception in NFL history of either 98 yards (12 times) or 99 yards (13).
- Registered his third career 100-yard game.
- Set a career high with his fifth touchdown reception of the season. His previous high was four touchdown catches in 2021.

#### **SELECT TITANS POSTGAME QUOTES**

SUNDAY, NOV. 17, 2024

#### **HEAD COACH BRIAN CALLAHAN**

All right. (Jack) Gibbens, obviously not good. Ankle, likely out for the year. So, there's not really much to say about that one. I think you guys all saw it. And then (Tyjae) Spears was evaluated for a concussion but didn't return to the game. I don't have any finality on what that actually ends up being ruled. He just didn't come back in. So, we'll see what that comes tomorrow. Other than that, I'll let you guys go ahead.

What was your view, what were your thoughts on the call to Mike Brown there? And what feedback did you get from the official in that situation?

On the fourth down? Yeah, nothing.

#### What did you see on the replay of it?

On the play? I saw a hit that was level with the shoulder pads to the body. That's what I saw.

How do you keep guys from get frustrated dealing with some of that today?

I mean, they have every right to be frustrated, and they should be. It is what

it is. I think those guys played hard. They fought and they fought the entire game and kept trying to climb back into it and make plays. And we made quite a few. And it was really a lot of encouraging things about it. And we just didn't have enough to overcome it and find a way to get in the end zone, you know, another time or two. So disappointed about that part.

There were three illegal formations called. In that situation with Isaiah Prince, aren't there supposed to be warnings first and then it's called or how does that work?

I don't know. You guys can ask them. I don't know.

Did you try to correct something with him after the first? Yeah, I sure did.

**Do you feel like he responded to what you asked him to do?** I would hope so.

When you engaged with the officials so harshly after the end zone call, was there dialog there? Were they not answering it? The crowd certainly seemed to like what you were doing.

Yeah, no, they get in those moments, and they just let you yell at them. They don't really say much. So, at that point, the call had already been made, we already had a first down, so I figured I'd let them hear. It wasn't going to cost me anything at that point.





#### **SELECT TITANS POSTGAME QUOTES**

### Do you think that wins you something with the players for them to see you in that mode?

Maybe, you have to ask them. I don't know. I just was really frustrated in the moment that just there just seems to be a lot of big plays and critical plays in games that get taken away from officiating, and that's unfortunate. So, it's frustrating.

# There were a couple of calls against Jarvis Brownlee Jr. that extended their drives that were eventual TDs. What were your thoughts on them?

I don't get to see a lot of those, to be honest. There's not a lot of replays on the board that I see on those penalties. And a lot of times I'm looking at other things. I didn't see the actual call, so I can't determine their validity at this point. But I just know we play an aggressive style of defense, and we were going to challenge those receivers. And I thought overall those guys did a nice job of locking them up in the second half and making it hard on them. And again, if they're going to—I'd just like to see it called both ways, that's all.

### Did Will Levis show you the kind of poise and playmaking that you've been waiting on from him?

Yeah, I thought Will (Levis) did a really nice job today. That part was encouraging. I thought he stood in the pocket, played tough. He was accurate. There's going to be things that we need to clean up, but managing that game against that defense, the complexity of it, all the things that we have in our plan that you have to have to handle all the things that they do, I thought he did a really nice job. I thought that was another positive step for Will and I'm proud of the way he played. He fought, he battled. He stood in there and took a few and delivered some really nice throws, and I wish it was more to show for it.

# How much of a plan was it to get those zone reads going? Did you expect the run game to kind of be tough today? Was that kind of what that was about?

Yeah, there's a lot of guys on the line of scrimmage against this defense. It's hard to run the ball. Plus, the amount of movement that they have up front. The front's always moving and stirring. They pressure off the edge, they pressure internally, the fronts— they're just always all over the place. They can make it difficult to run, especially knowing that we were going to try to run the football. That was just a challenging day on the ground for us against that defense. They do a good job. So, we thought we had a chance to get a couple of things on the perimeter maybe, and then they were okay. They weren't anything crazy. But definitely was a tough day on the ground.

# As good as Will Levis might have been overall, taking the sack on fourth down there when you got your last chance, what's the mindset there?

Yeah. We were pretty well covered at that point, I think. And it was he was trying to make a play. I'd have to watch it. You'd like to get the ball at least in the air or try to get a shot at something, but not great overall for us, I don't think, just getting open and call and all that. I maybe had something better there. But yeah, you don't want to take a sack in that spot.

### Can you explain the reasoning behind playing for fourth-and- short instead of going for the first down on that third-and-seven?

We had a two-down call, and they were up in all those Abbey fronts and All-up fronts and we were hoping we could catch—you catch a crease in those and they can be really effective in the run game. And so, on third-and-seven, with a two-down call, you get a chance to see if you can pop one against all that front. I thought we had a chance to get maybe a little bit more there, but knowing we were going for it on fourth down and, you know again, that pass rush, in that pressure package is hard to deal with. And that felt like the thing that might be able to pop one there for that spot and get us into a fourth-and-two to three, which was the idea.

### On their long TD pass, it looked like it might be Darrell Baker Jr., might be Amani Hooker. What did you see happen on their long touchdown?

The first one. Sorry, there's a lot of them. We pressured, so we were in a fire zone coverage, so there's space in those coverages and we were right there on top of the quarterback. I thought they sacked him at first, and all of a sudden, the ball comes out. But when you're in those coverages, there's

lanes and when you don't get home on those pressures, which we didn't, there's space in the defense and they found the void. I think it was just a Dagger route on the inside. And I can't recall who was in position and who wasn't. But then, he made a play with his feet after that. So, yeah, when you pressure like that, the idea is you've got to get home because there is a weakness in the coverage structure if you don't.

#### How do you felt like the Nick Westbrook-Ikhine play gave you juice? And their subsequent series when they kept the drive alive on the penalty, how deflating was that?

Yeah, it's very deflated when that happens. When you're getting penalties for first downs and you're not making them earn it, that's hard and it make it a hard day for us on defense. I thought the play—it was a hell of a throw by Will (Levis). They beat the Palms coverage on the—we had a Sail route called, and he took the vertical shot on Palms and couldn't get over the top fast enough and it was a fantastic throw and catch and explosive play that we needed in that moment. I can't say I've been a part of a whole lot of backed-up, 99-yard touchdowns or whatever it was, so that was encouraging. I thought we took momentum in that spot, and we didn't do a good enough job answering.

# To what extent you feel New York give you a fair hearing out after you're upset about a call and to what extent do you feel like you could have a reasonable conversation with them this week?

I don't know. I had a conversation with Perry (Fewell) on Friday, so I don't know. I have no idea.

I know you said that there was not much you can do at that point after they came back to talk to you to you, did they acknowledge that they missed the call?

No, absolutely not. No, they don't do that.

# How much has the uncertainty of right tackle been the fact that you haven't been able to to get anything to settle there, and is there really an answer at this point?

Yeah, it's been really challenging. It makes it hard for us to operate sometimes. That's a position that's by far the weakest link up front right now. We're trying every which way we can to see if we can solve it and thus far haven't been able to. We help over there bunch, try to run the ball. We try to do a lot of things that keep them out of harm's way. But every now and again, you have to have the drop back and pass, and you can't help every edge, and you need guys out in the pattern, and we've struggled in those spots sometimes, particularly the two-minute drill at the end of the half. So yeah, it's a position that we're trying our damnedest to figure out and help us. And right now, it's not quite been good enough.

You and your offensive line coach certainly had input into what's on the roster. You also had a general manager who knew what was left over on the roster there. Did he serve you well enough in terms of advice?

Yeah, I think so. I mean we thought we had—I thought Nick Nicholas Petit-Frere) was going to play pretty well for us. That hasn't been the case this year. He's not had the type of season—I think he would probably tell you he hasn't had that kind of performance yet. And you can't just find everybody all the time. I mean, we had things we got to get better at and right now, the right tackle spot is one that we're not there yet. We're trying everything. We're trying every answer. We're bringing guys in. We're doing all the things that you do to try to help fix it. But right now, it hasn't paid off yet. So other than that, that's what it is. I think our communication with the front office has been great. We know what our issues are and how we need to address them.

# Jarvis Brownlee Jr. came out of college with the reputation of being a little physical, a little handsy. Do you have to change that at all on him or are you comfortable with the way he was playing today?

No, I'm comfortable with the way he's playing. That's the style you have to play with on the edge in the league. You can't let these guys walk around and you have to put a hands on them at the line of scrimmage. You got to be physical, you got to be sticky, you got to be on top of them and all those things. Again, I didn't see all the penalties. I can't tell you how grabby or not he was. But you're going to play physical in this league. And he's done a great job of doing that. So that's what makes corners hard to play





#### **SELECT TITANS POSTGAME QUOTES**

against, when guys are physical. I wouldn't change much. I mean, I'm sure there's technique that we'd have to—you can clean up, for sure. But I like the aggressiveness that he plays with.

#### **QB WILL LEVIS**

How do you feel like you played today considering some of the adversity that you guys faced this afternoon?

Pretty well, thought I was able to make plays when I needed to at some points, but I missed some opportunities on others. I'm really just focused on those, how I can get better in those situations, a couple of third downs where I feel like I could have either put a good—better ball on or found a different answer. But overall, just proud of how the guys made plays for the most part. Just got to keep building.

The officiating calls, was that palpable in the huddle, was it frustrating? I was just trying to use it as motivation. We feel like we've kind of had our backs against the wall in that respect all year. And we got just to fight our way out of it. And I thought we did a good job of overcoming some of those calls. And I know we only got three out of that one drive, but not letting it faze us and just stepping forward.

You seem to have found the deep balls, some comfortable spots there throughout the game. Can you walk us through that? Was it something that changed this week on practice or was it just some looks that they were giving you?

We just got the looks. Yeah, I'm not just throwing it up for the sake of it. I mean, I just feel like we had the looks to take those shots and took them when we had them.

What was the feeling after the deep ball to NWI (Nick Westbrooklkhine)? Can you talk about how that play kind of developed in your eyes?

Yeah, that was sweet. We're backed up, got to be smart with the ball. Saw the corner and safety communicating their palms in that over there and we had an outbreaking route, so I knew the corner was going to cut his feet when Chig (Okonkwo) had the outbreaker, separated the hands a little bit, saw that, let it ride over the top. Luckily put enough on it to get it behind that safety and Nick (Westbrook-Ikhine) made a good catch and it's a really fun jog down the field.

Does this loss feel different for you coming out of the game where you feel like you played pretty well compared to some of the others?

I don't know. I mean, honestly, I felt like last week in terms of just how I threw the ball, I was more accurate, and I made some better decisions here and there. But I was a little frustrated with a couple of the balls that I'm going to be watching on tape. But I just—all I want to do is win man, nothing else matters. And it's been frustrating. It's been tough. But I mean, I haven't won a game this year. I'm chasing that feeling and I'm doing everything I can to get there.

You talked about using some of the calls as motivation at the end of this game when you had overcome so much and didn't work out. Was there frustration in the locker room about how it played out?

A little bit. I think coach made the comment just to try to limit your comments, that's not going to help us at all. So, we just got to focus on what we can. We feel like everyone in the building is doing the right thing and is coming to work preparing, and when we do get the opportunities on Sunday, guys are playing their hearts out. And at some point or another, things are going to shake in our favor we feel like and it just hasn't been that way, but all you can do is keep putting one foot in front of the other.

You talked a lot this week about expecting to have to handle a lot of pressures. Just how do you feel like you did today with people in your face?

Awesome. They stopped running zero because we kept ripping them. So that was really cool to feel. Dang, there was another one where I was able to pop a screen off in that two-minute drill, and I couldn't get the throw off and that could have been good. But I thought for the most part, our plan against zero was great and we just got to be more consistent in the other areas.

#### **S MIKE BROWN**

How did you think that you hit Jordan Addison? Take us through a technique like that.

I mean, it's like it happened so quick. Like, you just try to think to not to go for the head. Like, it's hard to aim perfectly when you're playing football. Everything is about split-second decisions. The referee called what he called. You know I didn't agree with it. I mean, it happened though.

So you feel like you led with your shoulder, though, and not your head?

Yeah, for sure.

Do you feel like maybe, couple of those types of calls, have kind of gone against you guys? Is that just kind of the breaks you guys are getting lately?

Yeah, it happens like that. But like I say, I'm a football player. You can't let that determine your play.

You've got a division opponent next week, how are you going to get yourself mentally ready after a loss?

I mean, it's the National Football League. Every game, we approach every game the same. Go and clean up our mistakes and look at what we did well, look at what we didn't do well, and try to go and get a win next Sunday. We've got no time to soak in our feelings. We've got a game every Sunday. It is what it is.

#### **CB JARVIS BROWNLEE JR.**

Obviously, the game had a lot of flags thrown in there. Was it just kind of a tough deal to be on the receiving end of some of those kinds of penalties that kind of changed certain drives?

I'm not going to speak on that situation. It is what it is. No comment. It is, what it is. I ain't got nothing to say about it. As a DB, it's a lose-lose situation. That's how I see it.

And you've told us many times that you're a physical corner, your defensive coordinator says you're a physical corner and wants you to play and be a physical guy. Is there a solution to finding a happy medium in there, maybe?

Got to get my hands more low. And that's it, really. I'm not going to change nothing that I do, because that's who I am. I'm just aggressive and physical. But you know what? They're physical. I just got to play with more low hands and that's all.

In this league, like you said, the calls are going to be the calls. They also, are geared towards sometimes, some of the prototypical, number one receivers, they get the benefit of the doubt sometimes, too.

I don't want to really say that, because it wasn't him. I wouldn't say he was out there crying about flags or wanting a flag to be thrown. It was a great match-up. A physical match-up. It was everything that I look forward to, and I think I played good in there. The two holding calls, but other than that, that's about it.

#### **S AMANI HOOKER**

How demoralizing is it, when you have so many big plays called back because of penalties? Some seem to be questionable from where we were sitting.

It's just part of the game. You have to find a way to play more disciplined football, whatever the case may be. We just have to find a way to come out with a win. It is demoralizing. Not so much like our energy, didn't take away from that mainly just extending drives. Now they just get more chances on goal, and that's not what we want. So, whatever we have to do throughout the week, to teeter to the cause, we just have to find a way to win.

Going on the road next week for a divisional game. Is that kind of what the doctor ordered? Kind of a chance to let your frustrations out?

Yeah. Hopefully, guys are fired up. We got to go down to Houston and got to get a win no matter what. I mean, I know we're going to be prepared. We're going to go down there and fight and give them a good fight.





#### **SELECT TITANS POSTGAME QUOTES**

#### **OLB HAROLD LANDRY III**

You're one of the veterans of the Titans' defense. Was it one of those days when the Vikings were being the Vikings, and played like they've been playing right now?

Yeah, I think a lot of stuff happened that I feel like was out of our control in this game. I felt like we were playing good football as a team. We just didn't get a couple of calls go our way. But we got the right guys in the locker room, and I think we just got to show back up to work and just keep trying to improve. And everything will start falling into place.

You know, it's one game at a time. So mentally, how will you get yourself fired back up to get ready for division play next week?

Because this is the NFL. Nobody's feeling sorry for us. It's on to the next game, you got to move on. You just got to come to work and try to improve every single week and just trust your process, and trust that the tide is going to turn. If you're doing everything right, just trust the process, and the tide will turn eventually.

#### **OL PETER SKORONSKI**

#### How tough is it to lose a game like today's?

Yeah, I mean, it's definitely tough. We lost a touchdown and a few big gains. I'm not an official. I don't know what they saw, I just didn't see it, I was playing the game. So, you've just got to put yourself in positions where you're not being penalized. That's just a disappointment and execution just wasn't happening for us and it killed us.

Last week, that play before half getting called back and other instances this week, it just seems like there are breaks that just aren't going you guys' way. How do you try to overcome it?

I think (crappy) teams blame the officiating and there's so much that we have to correct from our standpoint and being better. And you're a bad team if you put the game in the hands of the officials and not just get on your stuff and execute, and we didn't do that and we deserve to lose. So, I don't really care about what penalties were called or not. I think it's more about what we did wrong.

Is that kind of what the message that the coach said afterwards just keep grinding and you guys will figure it out?

I think there was really good fight throughout the whole game, I think. And things were a little bit lulled in the second quarter, and didn't have the ball much, and they scored, and we came back with a great play for a touchdown and another good drive for a field goal that should have had a touchdown. So, I think we fought really hard for the game, we were just killing ourselves. At the end of the day, that's why we lost.

#### WR NICK WESTBROOK-IKHINE

You got along the home sideline there. What did you kind of see and how great of a ball was it from Will Levis to kind of get you open there? Yeah, it was a great ball. Great decision too. I feel like it was high-IQ play, seeing the match up, knowing what coverage it was that we were anticipating, put a great ball out there. It was awesome, it was a cool feeling. I'll remember that as a Titan forever for sure.

How tough was today, though? It seems like every time you guys made a big play there was that yellow flag on the turf. How demoralizing was that?

Yeah, it's tough. It did feel like that happened quite often. But we just got to clean up those details going forward and nothing we can do about them now. And then in the game, I feel like what was good that regardless of what was happening, we just kept swinging and I think that shows the resiliency of this team just to keep fighting regardless.

Run us through the route that you had on that touchdown. What kind of developed as you ran that?

It was just a go ball, and the corner jumped on the out route and then Will (Levis) just put it in a great spot. It really wasn't anything too crazy, it was kind of backyard football-ish, I'd say. But it was a great read by Will to know what the corner was about to do.



Will got a little emotional in his press conference. He was talking about how he hasn't even been able to get the team a win. How do you continue to go through these struggles but stay positive and keep this team up as you have the final stretch of the season coming up?

Just keep going to work. I like what Hook (Amani Hooker) said after this game: who are you as a man? This is not going our way. But that's life. Sometimes stuff doesn't go your way, but you just got to wake up every morning, go to work and do what you know you're supposed to do. And that's really all we can do.

Tough divisional game obviously on the road next week, but a chance to maybe let out some frustrations. Is this kind of what the doctor ordered, maybe? Just a big, tough divisional game on the road next week.

Yeah, you could say that. It's whoever's next. Like I just said, we just got to go back to work and continue to just keep fighting. There was glimpses of it in this game and we just got to string those along and finally have one of those performances that we've been looking for.

Apologies if you already answered this, but what's it like knowing that you're part of one of the biggest pass plays in Titans franchise history?

That's pretty cool. I didn't know it. Puff (Jared Puffer), I think, told me it was me and Derrick Henry or something like that. So that's good company, to be with Derrick. That was an awesome play, it's definitely one I'll remember.

At what point did you feel like that had the potential, not to break for that 98 yards, but to be a big play?

When we called the play, honestly, I was like, "Okay, I really like this play call". As I'm lining up, seeing the signal that the DBs were making, I was like, "Okay, I know what coverage this is. There's a good chance this could go up to me". Sometimes you just have that feeling, and once the ball was in the air, it was like, "All right, this is about to be special."

What's on your mind when the ball is in the air? I know the wrong thing to think is "I better not drop it".

Just catch it. It was just instinct at that point. It was like a pat-and-go type catch. There wasn't anything crazy, it was just a good ball run under it and do the rest.

What did you think while you watched Brian Callahan react to the Mike Brown penalty?

I think it was fair. It's an emotional play. It's an emotional game. I didn't fully agree with it either. But that's not up for us to decide. I think that's his job as a coach. I think that's part of it. Coaches have to be the type of guys that are going to fight for their players. I think that's what it was. He cares for all of us. He really does believe in all of us. He says it all the time. So, I think he was just fighting for his players, trying to stick up for Mike (Brown).





#### **2024 TITANS SCHEDULE NOTES**

#### **SEASON NOTES**

- PLAYOFF OPPONENTS: The Titans have six total games against five playoff teams from last season. They have home games against Green Bay and Houston and road contests at Miami, Buffalo, Detroit and Houston. Four of those six games are against 2023 division winners: Houston twice (AFC South), Buffalo (AFC East) and Detroit (NFC North). The six games against reigning playoff clubs are the fewest for the Titans since they had five such games entering the 2020 campaign.
- TV BREAKDOWN: Excluding their Week 18 matchup with the Texans, which has yet to be assigned a broadcasting network, the Titans are currently scheduled for nine contests on CBS, six games on FOX, and one game on ESPN. Due to the NFL's flex scheduling, some contests could be moved to a different network from the one appearing on the initial schedule.
- TIME (ZONE) TRAVEL: Besides a trip to Los Angeles to face the Chargers in Week 10, the Titans stay in either the central time zone (10 games) or eastern time zone (six) for the duration of 2024, including the preseason. Other than Los Angeles, the farthest west they travel is Houston.
- HIGH NOON: During the regular season, 14 of the Titans' 16 games prior to Week 18 are scheduled for Sundays at noon CT.
- FIRST-YEAR COACHES: Brian Callahan is one of eight NFL head coaches in their first season with their current team. He and the Titans face three of the others, all within a five-week span: Jerod Mayo's New England Patriots, Jim Harbaugh's Los Angeles Chargers, and Dan Quinn's Washington Commanders. Additionally, the Titans go against the Seattle Seahawks and new head coach Mike Macdonald in the second week of the preseason.
- QUARTERBACKS 1-2-3: The 2024 NFL Draft featured quarterbacks in the top three selections, beginning with Caleb Williams going first to Chicago, followed by Jayden Daniels to Washington and Drake Maye to New England. The Titans face each of those teams this season, in addition to the Minnesota Vikings, who drafted J.J. McCarthy with the 11th overall selection.
- DIVISIONAL WAITING GAMES: The Titans must wait until Week 6 against Indianapolis to play their first AFC South matchup of 2024. It is their longest wait for a divisional game since 2010 (Week 6 at Jacksonville). However, the Titans conclude 2024 with divisional games in five of the final seven weeks, including three consecutive division battles to conclude the schedule.
- ➤ THREE GAMES BASED UPON 2023 FINISH: Every NFL team has two intraconference games and one interconference matchup based on the previous year's standings. As a result of the Titans' fourth-place finish in 2023, they host the AFC North's fourth-place Bengals, and they visit the fourth-place Chargers from the AFC West and the Washington Commanders from the NFC East. Overall, the Titans' strength of schedule is .491 (142-147) based upon their opponents' combined 2023 record, which is tied for the 21st most difficult schedule out of 32 NFL teams.
- ➤ FACING TOP OFFENSES AND DEFENSES: The Titans face four of the NFL's top 10 offenses from last season: Miami (No. 1 overall offense), Buffalo (No. 4), Detroit (No. 3) and Minnesota (No. 10). They also contend with four of the top 10 defenses from 2023: the New York Jets (No. 3 overall defense), Miami (No. 10), Buffalo (No. 9) and New England (No. 7).

#### **WEEK-BY-WEEK NOTES**

- ➤ WEEKS 6 & 16 vs. INDIANAPOLIS: Two second-year quarterbacks— Tennessee's Will Levis and Indianapolis' Anthony Richardson—could meet for the first time in their careers. Richardson's rookie season came to a premature end in a game against the Titans (Oct. 8, 2023), three weeks before Levis made his NFL debut ... Colts second-year head coach Shane Steichen served as the offensive coordinator of the Philadelphia Eagles at the same time that new Titans defensive coordinator Dennard Wilson was on the Eagles staff as defensive backs coach (2021) and defensive backs coach/defensive passing game coordinator (2022), culminating with Philadelphia's appearance in Super Bowl LVII ... First-year Titans general manager Ran Carthon spent the majority of his three NFL seasons as a player (2004-06) with the Colts.
- ➤ WEEKS 12 & 18 vs. HOUSTON: The Texans and Titans collectively feature a pair of top quarterbacks from the 2023 rookie class: C.J. Stroud (first round, second overall) and Will Levis (second round, 33rd overall), respectively ... Stroud won the 2023 AP Offensive Rookie of the Year Award, and his teammate, defensive end Will Anderson, was named the AP Defensive Rookie of the Year ... During the 2024 offseason, the Texans signed former Titans defensive end Denico Autry and linebacker Azeez Al-Shaair as unrestricted free agents ... The Titans, who lead the all-time series 23-21 heading into 2024, look to end the Texans' three-game winning streak in the rivalry ... Week 18 marks the fourth time in a six-year span the two rivals conclude the regular season against each other.
- ➤ WEEK 13 at WASHINGTON COMMANDERS: The Titans and Commanders clash in 2024 as a result of their respective divisional finishes in 2023 ... The Titans have won the past two contests in the series, including most recently a 21-17 victory at Washington on Oct. 9, 2022 ... During the 2024 offseason, the Commanders hired a new general manager, Adam Peters, and a new head coach, Dan Quinn ... Peters and Titans executive vice president/general manager Ran Carthon previously worked together at the San Francisco 49ers ... Quinn, who was the head coach of the Atlanta Falcons from 2015 to 2020, arrives in Washington following his role as the defensive coordinator of the Dallas Cowbovs.
- ➤ WEEKS 14 & 17 vs. JACKSONVILLE: The annual Titans-Jaguars series heads into its 30th season since the Jaguars' inaugural 1995 campaign ... The two rivals face each other twice in the month of December ... The Titans won the most recent contest, a 28-20 victory in the 2023 season finale at Nissan Stadium ... During the 2024 offseason, former Jaguars wide receiver Calvin Ridley was signed by the Titans as an unrestricted free agent. In 2023, during his only season with the Jaguars, Ridley started every contest and caught 76 passes for 1,016 yards and eight touchdowns ... New Titans offensive coordinator Nick Holz also arrives from Jacksonville, where he was the Jaguars' passing game coordinator.
- ➤ WEEK 15 vs. CINCINNATI: Early in the 2024 offseason, the Titans made Brian Callahan the 20th head coach in franchise history after he spent the previous five campaigns as Cincinnati's offensive coordinator. During his tenure in Cincinnati, Callahan served under head coach Zac Taylor, helping the Bengals to two AFC North titles, two AFC Championship appearances and a Super Bowl berth ... Wide receiver Tyler Boyd spent the first eight seasons of his career with the Bengals before signing with the Titans as a free agent in 2024 ... This is the fourth consecutive season in which the Bengals have visited Tennessee in either the postseason (2021) or regular season (2022-24) ... The Titans took last year's contest on Oct. 1 by a final score of 27-3.



#### 2024 GAME-BY-GAME RECAP

#### Week 1 • Sept. 8, 2024 • Titans 17 at BEARS 24 • 0-1

The Titans build a 17-0 lead in the first half, but the Bears score the final 24 points of the game ... The Bears score touchdowns in the second half on Jonathan Owens' 21-yard return of a blocked punt and Tyrique Stevenson's 43-yard interception return ... Stevenson's go-ahead score came with 7:35 remaining in the fourth quarter ... The Titans limit the Bears and rookie quarterback Caleb Williams—making his first career start—to 148 total yards and 64 net passing yards ... Running back Tony Pollard leads the Titans offense with 82 rushing yards, including a 26-yard touchdown run.

#### Week 2 • Sept. 15, 2024 • JETS 24 at Titans 17 • 0-2

Jets running back Braelon Allen scores the game-winning touchdown on a 20-yard run with 4:31 remaining in the fourth quarter ... A final Titans drive led by Will Levis ends at New York's 14-yard line on a fourth-down incompletion ... The Jets record takeaways on consecutive Titans offensive plays in the first half—the first on a fumble by Levis and the second on an interception ... Jets wide receiver Irvin Charles blocks a Ryan Stonehouse punt, leading to a field goal ... Titans wide receiver Calvin Ridley registers a 10-yard rushing touchdown and a 40-yard receiving touchdown ... Jets quarterback Aaron Rodgers tosses a pair touchdown passes.

#### Week 3 • Sept. 22, 2024 • PACKERS 30 at Titans 14 • 0-3

Malik Willis starts at quarterback for Packers in place of injured starter Jordan Love ... Willis, who was traded from the Titans to the Packers prior to the regular season, passes for 202 yards and a touchdown and also rushes for 73 yards and a score ... The Packers defense sacks Will Levis eight times and forces three turnovers ... Packers cornerback Jaire Alexander scores on a 35-yard interception return for a touchdown ... Levis passes for 260 yards and connects on touchdown passes to Nick Vannett and DeAndre Hopkins.

#### Week 4 • Sept. 30, 2024 • TITANS 31 at Dolphins 12 • 1-3

Titans win on Monday Night Football after starting quarterback Will Levis exits in the first quarter with a shoulder injury and backup Mason Rudolph finishes ... The Titans never trail after taking a 3-0 lead in the second quarter ... Miami is kept out of the end zone until less than four minutes remain in the fourth quarter ... Rudolph passes for 85 yards in leading seven scoring drives ... Nick Folk connects on five field goals—three from beyond 50 yards (53, 52 and 51) ... Tony Pollard accounts for 108 scrimmage yards and a touchdown ... The Titans defense limits quarterback Tyler Huntley and the Dolphins offense to 184 total yards and 78 net passing yards.

#### Week 6 • Oct. 13, 2024 • COLTS 20 at Titans 17 • 1-4

The Titans lose at home after returning from their Week 5 bye ... The Colts score the game's final 10 points in the fourth quarter, including the game-winning touchdown pass quarterback Joe Flacco to wide receiver Michael Pittman Jr. ... Flacco starts for an injured Anthony Richardson and passes for two touchdowns ... The Titans rush for 146 yards, including 93 yards by Tony Pollard, who also scores on a 23-yard run ... Will Levis and Nick Westbrook Ikhine provide the Titans' first touchdown on a nine-yard completion ... Neither team allows a sack, but each quarterback is intercepted, including Levis in the fourth quarter.

#### Week 7 • Oct. 20, 2024 • Titans 10 at BILLS 34 • 1-5

The Bills score 34 consecutive points after the Titans claim a 10-0 lead in the second quarter ... Buffalo scores on all five possessions in the second half ... Quarterback Mason Rudolph records his first start in a Titans uniform with Will Levis inactive due to injury ... Rudolph passes for 215 yards, including a four-yard touchdown to Nick Westbrook-Ikhine ... The Bills force two turnovers and get a crucial turnover on downs, stopping the Titans offense on fourth down at their 44-yard line on the opening drive of the second half ... Josh Allen passes for 323 yards and two touchdowns for the Bills, while rookie Keon Coleman registers 125 receiving yards.

#### Week 8 • Oct. 27, 2024 • Titans 14 at LIONS 52 • 1-6

The Lions force four turnovers (two fumbles and two interceptions) and record 303 return yards on kickoffs (72), punts (190) and interceptions (41) ... Mason Rudolph records his second consecutive start at quarterback for the Titans and accounts for 266 yards and one touchdown passing, as well as a rushing score ... After the Titans tie the score 14-14 in the second quarter, the Lions score the final 38 points ... Detroit's Jared Goff passes for only 85 yards but has three completions for touchdowns ... Kalif Raymond totals 190 punt return yards for the Lions, including a 90-yard touchdown.

#### Week 9 • Nov. 3, 2024 • Patriots 17 at TITANS 20 (OT) • 2-6

Nick Folk puts the Titans ahead in overtime with a 25-yard field goal, and Amani Hooker ends the contest with his second interception of the game off Patriots rookie quarterback Drake Maye ... Maye's five-yard touchdown pass to running back Rhamondre Stevenson and subsequent extra point with no time remaining in the fourth quarter sends the game to overtime ... The Titans defense forces three turnovers and adds four sacks, including a strip-sack by Arden Key with a recovery by Jeffery Simmons to set up a Titans touchdown in the fourth quarter ... Running back Tony Pollard accounts for 128 rushing yards and 154 scrimmage yards.

#### Week 10 • Nov. 10, 2024 • Titans 17 at CHARGERS 27 • 2-7

Chargers quarterback Justin Herbert passes for one touchdown and rushes for another score after the Titans take a 7-3 lead in the first half ... The Chargers rush for 145 yards and two scores ... The Chargers defense sacks Will Levis seven times, including five sacks in the second half ... Late in the second quarter, a strip-sack by Jeffery Simmons and fumble return for a Titans touchdown by Roger McCreary is changed to an incomplete pass upon replay review ... Levis and Calvin Ridley connect on two touchdown passes.

#### Week 11 • Nov. 17, 2024 • VIKINGS 23 at Titans 13 • 2-8

Vikings quarterback Sam Darnold passes for two touchdowns and rushes for another score ... The Titans are penalized 13 times for 91 yards, including an unnecessary roughness penalty that nullifies a fourth-down stop and gives the Vikings a first-and-goal at the one-yard line, leading to a touchdown ... Another penalty nullifies a 51-yard touchdown reception by Calvin Ridley ... The Vikings defense sacks Will Levis five times and totals 10 tackles for loss ... Levis and Nick Westbrook-Ikhine connect on a 98-yard touchdown pass, tying for the longest completion in franchise history ... Levis totals 295 passing yards.







#### **EVP/GENERAL MANAGER RAN CARTHON**

Video: Ran Carthon and Anthony Robinson Recap the 2024 NFL Draft

<u>Jim Wyatt: Ran Carthon Discusses Team's Moves in Free Agency</u>

GM Ran Carthon Motivated to Turn Titans Around, and Prove Ownership Right

Video: Ran Carthon Introduced as Titans GM



**Ran Carthon** was named the 14th general manager in franchise history on Jan. 18, 2023. He joined the Titans after spending six seasons with the San Francisco 49ers, including the last two as the team's director of player personnel.

A year after initially joining the franchise, Carthon was promoted to executive vice president/general manager. His duties expanded to include all areas that impact the football team: roster control, team activities and personnel decisions including draft and free agency acquisitions, oversight of head coach **Brian Callahan** and his coaching staff, scouting, sports medicine, and player engagement.

"Over the past year, Ran has impressed me and our staff with his innovative approach to roster building," said Titans controlling owner Amy Adams Strunk upon Carthon's promotion in 2024. "Ran's exceptional reputation around the league as a talent evaluator and culture builder was a clear competitive advantage during last year's free agency and draft process, as well as our recent search for a head coach. Simply put, Ran Carthon makes the Tennessee Titans a destination for the league's top talent. By expanding his role to include full roster control and oversight of the coaching staff, our organization will now benefit more completely from Ran's unique ability to build and lead a championship-caliber football team."

Shortly after receiving his promotion, Carthon and his staff embarked upon the 2024 offseason. Their efforts resulted in several notable signings in free agency: cornerback Chidobe Awuzie, linebacker Kenneth Murray Jr., defensive lineman Sebastian Joseph-Day, center Lloyd Cushenberry III, running back Tony Pollard, quarterback Mason Rudolph and wide receiver Calvin Ridley. The Titans then used a trade to acquire former Kansas City Chiefs cornerback L'Jarius Sneed before circling back in free agency to add wide receiver Tyler Boyd and safety Jamal Adams. Prior to the start of the 2024 season, another trade brought linebacker Ernest Jones IV to the Titans from the Los Angeles Rams.

During the 2024 NFL Draft, Carthon orchestrated the selection of seven total players. With the seventh overall pick in the first round, the Titans chose Alabama tackle **JC Latham**, and at No. 38 in the second round, they took Texas nose tackle **T'Vondre Sweat**.

In his first year with the Titans, Carthon re-worked the roster with several veteran additions who would become key starters for the team in 2023, including wide receiver **DeAndre Hopkins**, outside linebacker **Arden Key**, linebacker **Azeez Al-Shaair**, cornerback **Sean Murphy-Bunting** and offensive lineman **Daniel Brunskill** in free agency. In his first draft, offensive lineman **Peter Skoronski**, quarterback **Will Levis** and running back **Tyjae Spears** were selected in the first three rounds, respectively. Carthon also used a trade to acquire kicker **Nick Folk**.

Carthon arrived in Tennessee with a range of experience from multiple teams. In San Francisco, he was the 49ers director of pro personnel for four seasons (2017-20) and then promoted to director of player personnel in 2021, serving in that capacity until joining the Titans. In his role as director of player personnel, Carthon was responsible for evaluating the top college prospects and assisting in the construction of the pro free agent board and evaluations. He joined the 49ers when head coach **Kyle Shanahan** and general manager **John Lynch** took over in 2017 and played a part in the team's three playoff appearances, two division titles and an NFC championship in 2019. Additionally, the 49ers had nine players account for 13 total Pro Bowl selections from 2021 (seven selections) to 2022 (six selections)—evidence of the talented roster the personnel staff amassed.

Before joining San Francisco, Carthon spent five seasons (2012-16) with the St. Louis/Los Angeles Rams as their director of pro personnel. He entered the NFL scouting world as a pro scout with the Atlanta Falcons for four years (2008-11).

As a player, Carthon spent three seasons in the NFL (2004-06) primarily with the Indianapolis Colts, after entering the league as an

undrafted college free agent. At the University of Florida, he tallied 1,353 career rushing yards over four seasons and was part of the Gators' 2000 SEC Championship team.

Carthon was raised in an NFL family with his father, **Maurice Carthon**, having a distinguished playing and coaching career. Maurice Carthon played for the Colts and New York Giants, and he coached for New England, the New York Jets, Detroit, Dallas, Cleveland, Arizona and Kansas City.

Following his playing career, Ran Carthon received his bachelor's degree in sociology from the University of Florida in 2008. As a member of the Rams (2013) and 49ers (2018) he was selected to participate in the NFL Career Development Symposium at the Wharton School of Business, and in 2022, he took part in the inaugural NFL coach and front office accelerator program.

Born Arandic Kornell Carthon in February of 1981, in Osceola, Ark., he attended Key West High School in Key West, Fla.

#### RAN CARTHON'S BACKGROUND:

2024: Tennessee Titans - Executive Vice President/General Manager

2023: Tennessee Titans - General Manager

2021-22: San Francisco 49ers - Director of Player Personnel
2017-20: San Francisco 49ers - Director of Pro Personnel
2012-16: St. Louis/Los Angeles Rams - Director of Pro Personnel

2008-11: Atlanta Falcons - Pro Scout 2004-06: Indianapolis Colts\* - Running Back 1999-03: University of Florida - Running Back

\* Also spent time with the Green Bay Packers, Seattle Seahawks and Detroit Lions

#### FRANCHISE GENERAL MANAGER HISTORY

**Ran Carthon** became the 14th general manager in franchise history when he was hired in 2023. In the "Titans era," which began in 1999, he is the team's fifth general manager.

Franchise general managers (records include postseason):

General Manager	Seasons	W	L	Т	Pct	
Ran Carthon	2023-2024	8	19	0	.296	
Jon Robinson	2016-2022	69	47	0	.595	
Ruston Webster	2012-2015	18	46	0	.281	
Mike Reinfeldt	2007-2011	46	36	0	.561	
Floyd Reese	1994-2006	111	106	0	.512	
Mike Holovak	1989-1993	52	34	0	.605	
Ladd Herzeg	1981-1988	44	80	0	.355	
O.A. "Bum" Phillips	1975-1980	59	38	0	.608	
Sid Gillman	1973-1974	8	20	0	.286	
John Breen	1971-1972	5	22	1	.196	
Don Klosterman	1966-1969	25	30	3	.457	
Carroll Martin	1964-1965	8	20	0	.286	
Pop Ivy	1963	6	8	0	.429	
Don Suman	1961-1962	22	7	1	.750	

Note: No general manager title was held in 1960 or 1970.







#### TITANS PLAYER PERSONNEL

Chad Brinker . . . . . President of Football Operations

Ran Carthon ..... Executive Vice President/General Manager

Anthony Robinson . Assistant General Manager Brian Gardner . . . . . Director, Pro Scouting

AJ Highsmith ..... Director, Scouting

Jon Salge ..... Director, College Scouting

Rob Riederer . . . . . . Assistant Director, Football Strategy
Dale Thompson . . . . Assistant Director, College Scouting

Kevin Turks . . . . . . Assistant Director, Pro Scouting

Mike Boni ....... Senior National Scout Sam Summerville .. Senior National Scout

Patrick Callaway ... College Scout
T.J. Earley ...... College Scout
Matt Miller ..... College Scout
Wes Slay ..... College Scout
Brandon Taylor .... College Scout

Casey Callahan .... College Scout

Max Curtis ...... Player Personnel Coordinator
Mical Johnson ..... Pro Scouting Coordinator

Patrick Woo . . . . . College Scouting Coordinator

Keenan Agnew . . . . Scouting Assistant
Corey Cooper . . . . Scouting Assistant
Kalan Reed . . . . . Personnel Scout

#### FREE AGENCY UNDER RAN CARTHON

#### 2024

Free Agents Signed	Former Team
S Jamal Adams	Seattle
CB Chidobe Awuzie	Cincinnati
WR Tyler Boyd	Cincinnati
OL Saahdiq Charles	Washington
T Geron Christian Sr.	Cleveland
C Lloyd Cushenberry III	Denver
S Quandre Diggs	Seattle
DL Sebastian Joseph-Day	San Francisco
LB Kenneth Murray Jr.	L.A. Chargers
RB Tony Pollard	Dallas
WR Calvin Ridley	Jacksonville
QB Mason Rudolph	Pittsburgh
TE Nick Vannett	L.A. Chargers

Free Agents Lost	New Team
LB Azeez Al-Shaair	Houston
DL Denico Autry	Houston
C Aaron Brewer	Miami
S Terrell Edmunds	Jacksonville
CB Kristian Fulton	L.A. Chargers
OLB Trevis Gipson	Jacksonville
RB Derrick Henry	Baltimore
T Chris Hubbard	San Francisco
WR Chris Moore	Arizona
CB Sean Murphy-Bunting	Arizona
OL Calvin Throckmorton	Denver
S K'Von Wallace	Seattle

#### 2023

Free Agents Signed	Former Team
LB Azeez Al-Shaair	San Francisco
OL Daniel Brunskill	San Francisco
OL Andre Dillard	Philadelphia
LB Luke Gifford	Dallas

WR DeAndre Hopkins
DT Jaleel Johnson
OLB Arden Key
WR Chris Moore
CB Sean Murphy-Bunting
LB Ben Niemann
TE Trevon Wesco
Arizona
Atlanta
Jacksonville
Houston
Tampa Bay
Arizona
Chicago

Free Agents Lost	New Team
OLB Tarell Basham	Cincinnati
T Le'Raven Clark	Pittsburgh
LB Dylan Cole	Chicago
WR Chris Conley	San Francisco
T Dennis Daley	Arizona
G Nate Davis	Chicago
QB Joshua Dobbs	Cleveland
DE Mario Edwards Jr.	Seattle
TE Austin Hooper	Las Vegas
DB Lonnie Johnson Jr.	New Orleans
LB David Long Jr.	Miami
DT Kevin Strong	Arizona
DE DeMarcus Walker	Chicago

### TITANS DRAFTS UNDER RAN CARTHON

#### 2024

Rd.	Pick	Player	Pos.	College
1	7	JC Latham	Т	Alabama
2	38	T'Vondre Sweat	NT	Texas
3	71	(Traded to Arizona)		
4	106	Cedric Gray	LB	North Carolina
5a	142	(Traded to Carolina)		
5b	146	Jarvis Brownlee Jr.	CB	Louisville
6	182	Jha'Quan Jackson	WR	Tulane
7a	221	(Traded to Kansas City)		
7b	227	(Traded to Cleveland)		
7c	242	James Williams	LB	Miami (Fla.)
7d	252	Jaylen Harrell	OLB	Michigan

#### Draft Notes

General Manager: Ran Carthon

- 3 Pick traded to Arizona in 2023 (see 2023, 2a)
- 5a Pick traded to Carolina in 2022 for 7a and OL Dennis Daley
- $\bullet$  5b, 6 Picks and S Terrell Edmunds acquired (6 reacquired; see 7c) from Philadelphia in 2023 for S Kevin Byard
- 7a Pick and OL Dennis Daley acquired from Carolina in 2022 for 5a; traded to Kansas City in 2024 (see 7d)
- 7b Pick traded to Cleveland in 2024 for T Leroy Watson
- 7c Pick and DB Ugo Amadi acquired from Philadelphia in 2022 for 6 (see 5b)
- 7d Pick and CB L'Jarius Sneed acquired from Kansas City in 2024 for 7a and a third-round pick in 2025

#### 2023

Rd.	Pick	Player	Pos.	College
1	11	Peter Skoronski	OL	Northwestern
2a	33	Will Levis	QB	Kentucky
2b	41	(Traded to Arizona)		
3a	72	(Traded to Arizona)		
3b	81	Tyjae Spears	RB	Tulane
4	110	(Traded to Atlanta)		
5	147	Josh Whyle	TE	Cincinnati
6a	186	Jaelyn Duncan	OL	Maryland
6b	189	(Traded to L.A. Rams)		
7	228	Colton Dowell	WR	Tennessee-Martin

#### Draft Notes

General Manager: Ran Carthon

- 2a, 3b Picks acquired from Arizona for 2b, 3a and a third-round pick in 2024
- 4 Pick traded to Atlanta in 2021 (see 2022, 2b)
- 6a Pick acquired from Atlanta in 2021 (see 2022, 2b)
- 6b Pick traded to L.A. Rams in 2022 for WR Robert Woods





#### TITANS ROSTER BREAKDOWN

The following is a breakdown of the 53-man roster (as of Nov. 17, 2024):

Years in NFL (ir	ncluding 2024):
17th	1
15th	1
12th	0
10th	0
9th	2
8th	1
7th	4
6th	8
5th	5
4th	1
3rd	6
2nd	11
1st	2
Rookie	11

#### By Age (age as of Sept. 8, 2024):

y Position:	
33+	2
29-32	9
25-28	25
20-24	17

•		
	OL	9
	ILB	7
	СВ	7
	DL	5
	WR	5
	TE	4
	OLB	4
	RB	4
	S	3
	Specialists	3
	QB	2

#### By Draft Round:

,	Diant itouriai	
	First Round	5
	Second Round	6
	Third Round	7
	Fourth Round	7
	Fifth Round	2
	Sixth Round	5
	Seventh Round	2
	Undrafted	19

#### First-Round Draft Picks:

T JC Latham (2024) G Peter Skoronski (2023) WR Treylon Burks (2022) 3 LB Kenneth Murray Jr. (2020) DT Jeffery Simmons (2019) WR Calvin Ridley (2018)

#### **Pro Bowl Seasons:**

LS Morgan Cox (2015-16, 2019-20, 2022) S Quandre Diggs (2020-22) \* K Nick Folk (2007) CB Justin Hardee (2022) RB Tony Pollard (2022) DT Jeffery Simmons (2021-22)

**Drafted by the Titans: 19** 

New players in 2024: 27

#### Oldest player:

K Nick Folk (11/5/84)

#### Youngest player:

LB James Williams (2/15/03)

#### Tallest player:

TE Josh Whyle (6-7)

#### Shortest player:

WR Jha'Quan Jackson (5-9)

#### States that produced the most current Titans:

Florida - 7 (Jarvis Brownlee Jr., Jaylen Harrell, Bryce Oliver, Nicholas Petit-Frere, Calvin Ridley, James Williams, Nick Westbrook-Ikhine)

Texas - 6 (Keondre Coburn, Jack Gibbens, Gabe Jeudy-Lally, James Lynch, Kenneth Murray Jr., T'Vondre Sweat)

Georgia - 6 (Darrell Baker Jr., Arden Key, Corey Levin, Chig Okonkwo, Otis Reese IV, Leroy Watson IV)

Ohio - 5 (Jerome Baker, Justin Hardee Sr., Nick Vannett, Josh Whyle, Julius Wood)

#### Universities that produced the most current Titans:

Ohio State - 3 (Jerome Baker, Nicholas Petit-Frere, Nick Vannett) Alabama, Louisiana State, Rutgers, Tennessee, Texas, Tulane - 2

#### **NEW FACES IN 2024**

The following lists include coaches and players who joined the Titans after the 2023 season ended.

#### **Coaching Staff**

Brian Callahan	Head Coach
Colt Anderson	Special Teams Coordinator
Nick Holz	Offensive Coordinator
Dennard Wilson	Defensive Coordinator
Ben Bloom	Outside Linebackers
Trevor Browder	Offensive Assistant
Frank Bush	Linebackers
Bill Callahan	Offensive Line
Perry Carter	Coaching Assistant
Scott Cohen	Opponent Analyst
Steve Donatell	Defensive Assistant
Scott Fuchs	Assistant Offensive Line
Bo Hardegree	Quarterbacks
Steve Jackson	Secondary/Safeties
Tom Jones	Assistant to the Head Coach
Randy Jordan	Running Backs
Mark Lovat	Assistant Strength and Conditioning
Payton McCollum	Assistant Wide Receivers
Tracy Rocker	Defensive Line
John Shaw	Assistant Sports Performance - Speed Training
Grant Thorne	Assistant Strength and Conditioning
Tyke Tolbert	Wide Receivers
Zac Woodfin	Director of Sports Performance

Veteran Players - One or More Years of Prior Experience

Chidobe Awuzie	CB	Joshua Kelley	RB
Darrell Baker Jr.	CB	James Lynch	DL
Jerome Baker	LB	Kenneth Murray Jr.	LB
Tyler Boyd	WR	Tony Pollard	RB
Logan Bruss	G	Calvin Ridley	WR
Lloyd Cushenberry III	C	Mason Rudolph	QB
Quandre Diggs	S	L'Jarius Sneed	CB
Justin Hardee Sr.	DB	Nick Vannett	TE
Sebastian Joseph-Day	DL	Leroy Watson IV	Т

#### **Draft Picks (Round)**

JC Latham (1)	Т	Jha'Quan Jackson (6)	WR
T'Vondre Sweat (2)	NT	James Williams (7)	LB
Cedric Gray (4)	LB	Jaylen Harrell (7)	OLB
Jarvis Brownlee Jr. (5	) CB		

#### Undrafted Rookies (R) and First-Year Players (1)

Ali Gaye (1)	OLB	Bryce Oliver	WR
Gabe Jeudy-Lally (R)	CB	Julius Wood (R)	DB
David Martin-Robinson (	R) TF		

As of Nov. 17, 2024

Players on Injured Reserve in italics



The 2024 Titans draft class: (top row, left to right) LB James Williams, T JC Latham, NT T'Vondre Sweat, OLB Jaylen Harrell, (bottom row, left to right) LB Cedric Gray, CB Jarvis Brownlee Jr., WR Jha'Quan Jackson





<sup>\*</sup> Injured Reserve

#### **RECENT TITANS TRADE HISTORY**

#### **2024 TRADES**

Trade Date/Teams	Compensation		Overal	I Player Selected	Note
1. March 29, 2024					
Tennessee Receives:	Player:	CB L'Jarius Snee	d		
	Draft Choice:	Round 7, 2024	#252	OLB Jaylen Harrell	
Kansas City Receives:	Draft Choice: Draft Choice:	Round 7, 2024 Round 3, 2025	#221	(T Travis Clayton)	Pick originally from Carolina; traded to Buffalo
2. April 12, 2024					
Tennessee Receives:	Player:	T Leroy Watson			
Cleveland Receives:	Draft Choice:	Round 7, 2024	#227	CB Myles Harden	
3. Aug. 27, 2024					
Tennessee Receives:	Draft Choice:	Round 7, 2025			
Green Bay Receives:	Player:	QB Malik Willis			
4. Aug. 28, 2024					
Tennessee Receives:	Player: Draft Choice:	LB Ernest Jones Round 6, 2026	IV		Conditional
L.A. Rams Receive:	Draft Choice:	Round 5, 2026			
5. Aug. 29, 2024					
Tennessee Receives:	Draft Choice:	Round 7, 2026			
L.A. Chargers Receive:	Player:	DB Elijah Molden			
6. Oct. 24, 2024					
Tennessee Receives:	Draft Choice:	Round 5, 2025			Conditional
Kansas City Receives:	Player:	WR DeAndre Hop	okins		
7. Oct. 24, 2024					
Tennessee Receives:	Player: Draft Choice:	LB Jerome Baker Round 4, 2025			
Seattle Receives:	Player:	LB Ernest Jones	IV		

#### **2023 TRADES**

Trade Date/Teams	Compensation		Overal	Player Selected	Note
1. April 28, 2023 (Draft D	ay Trade)				
Tennessee Receives:	Draft Choice: Draft Choice:	Round 2, 2023 Round 3, 2023	#33 #81	QB Will Levis RB Tyjae Spears	Pick originally from Houston Pick originally from Detroit
Arizona Receives:	Draft Choice: Draft Choice: Draft Choice:	Round 2, 2023 Round 3, 2023 Round 3, 2024	#41 #72 #71	OLB B.J. Ojulari DB Garrett Williams G Isaiah Adams	
2. Aug. 29, 2023					
Tennessee Receives:	Player:	K Nick Folk			
New England Receives:	Draft Choice:	Round 7, 2025			
3. Oct. 23, 2023					
Tennessee Receives:	Player: Draft Choice: Draft Choice:	S Terrell Edmund Round 5, 2024 Round 6, 2024	ds #146 #182	CB Jarvis Brownlee Jr. WR Jha'Quan Jackson	Pick originally from Minnesota Tennessee's original pick reacquired
Philadelphia Receives:	Player:	S Kevin Byard			

#### **2022 TRADES**

Trade Date/Teams	Compensation		Overal	II Player Selected	Note		
1. March 23, 2022	•			-			
Tennessee Receives:	Player:	WR Robert Woo	ds				
L.A. Rams Receive:	Draft Choice:	Round 6, 2023	#189	OLB Ochaun Mathis			
2. April 28, 2022 (Draft I	2. April 28, 2022 (Draft Day Trade)						
Tennessee Receives:	Draft Choice:	Round 1, 2022	#18	WR Treylon Burks	Pick originally from New Orleans		
	Draft Choice:	Round 3, 2022	#101	(TE Jeremy Ruckert)	Pick originally a New Orleans compensatory selection; traded to NY Jets		
Philadelphia Receives:	Player:	WR A.J. Brown					





		RECENT I	TAN	S TRADE HISTOR	Υ
3. April 28, 2022 (Draft Da	av Trade)				
Tennessee Receives:	Draft Choice:	Round 2, 2022	#35	CB Roger McCreary	
remiessee reserves.	Draft Choice:	Round 3, 2022	#69	OL Nicholas Petit-Frere	
	Draft Choice:	Round 5, 2022	#163	WR Kyle Philips	Pick originally from Pittsburgh
N.Y. Jets Receive:	Draft Choice:	Round 1, 2022	#26	OLB Jermaine Johnson	Tick driginally from Fittsburgh
V. I. Jets Neceive.	Draft Choice:	Round 3, 2022	#20 #101	TE Jeremy Ruckert	Pick originally a New Orleans compensatory
	Dian Choice.	Round 3, 2022	#101	TE Jeremy Nuckert	selection
April 20, 2022 (Droft Dr	vy Trada)				
<b>J. April 29, 2022 (Draft Da</b> ennessee Receives:	Draft Choice:	Round 3, 2022	#86	QB Malik Willis	
as Vegas Receives:	Draft Choice:	Round 3, 2022	#90	G Dylan Parham	
as vegas receives.	Draft Choice:	Round 5, 2022	#169	(RB Ty Chandler)	Pick traded to Minnesota
5. Aug. 17, 2022					
Tennessee Receives:	Player:	S Tyree Gillespie			
as Vegas Receives:	Draft Choice:	Round 7, 2024			Trade conditions not met
5. Aug. 24, 2022					
Fennessee Receives:	Player:	DB Ugo Amadi			
Cililessee NecelVes.	Draft Choice:	Round 7, 2024	#242	LB James Williams	
Philadolphia Bassiyas	Draft Choice:				Dick reacquired by Tannassas on Oct. 22, 2002
Philadelphia Receives:	DIAIL CHOICE:	Round 6, 2024	#182	(WR Jha'Quan Jackson)	Pick reacquired by Tennessee on Oct. 23, 2023
7. Aug. 29, 2022					
Tennessee Receives:	Player:	OL Dennis Daley	116.5	<b></b>	51.1.1.1.5.5.1.1.1.1.1.1.1.1.1.1.1.1.1.
Oanalina Davisius	Draft Choice:	Round 7, 2024	#221	(T Travis Clayton)	Pick traded to Buffalo through Kansas City
Carolina Receives:	Draft Choice:	Round 5, 2024	#142	(WR Anthony Gould)	Pick traded to Indianapolis
			2021	TRADES	
Frade Date/Teams	Compensation		Overall	Player Selected	Note
I. March 17, 2021	Compensation		Overall	Flayer Selected	Note
Tennessee Receives:	Draft Choice:	Round 7, 2021	#232	(DT Phil Hoskins)	Pick originally from Atlanta; traded to Carolina
Miami Receives:	Player:	T Isaiah Wilson		,	•
	Draft Choice:	Round 7, 2022	#247	QB Skylar Thompson	
2. April 30, 2021 (Draft Da	ay Trade)				
Tennessee Receives:	Draft Choice:	Round 3, 2021	#92	ILB Monty Rice	
	Draft Choice:	Round 4, 2021	#135	OLB Rashad Weaver	
Green Bay Receives:	Draft Choice:	Round 3, 2021	#85	WR Amari Rodgers	
M 4 0004 (D(( D	To a del				
B. May 1, 2021 (Draft Day		D 14 0004	11400	WD D 5" 111	D: 1 : : !! ( !
Tennessee Receives:	Draft Choice:	Round 4, 2021	#109	WR Dez Fitzpatrick	Pick originally from Houston
Carolina Receives:	Draft Choice:	Round 4, 2021	#126	RB Chuba Hubbard	
	Draft Choice:	Round 5, 2021	#166	DB Keith Taylor	
	Draft Choice:	Round 7, 2021	#232	DT Phil Hoskins	Pick originally from Atlanta through Miami
I. June 6, 2021					
Tennessee Receives:	Player:	WR Julio Jones			
	Draft Choice:	Round 6, 2023	#186	OL Jaelyn Duncan	
Atlanta Receives:	Draft Choice:	Round 2, 2022	#58	LB Troy Andersen	
	Draft Choice:	Round 4, 2023	#110	(DT Adetomiwa Adebawore	) Pick traded to Indianapolis
			<u>2020</u>	TRADES	
Trade Date/Teams	Compensation				Note
	Compensation			TRADES  Player Selected	Note
I. March 19, 2020	•	Round 7, 2020	Overall	Player Selected	
Trade Date/Teams 1. March 19, 2020 Tennessee Receives: Denver Receives:	Compensation  Draft Choice: Player:	Round 7, 2020 DT Jurrell Casey			Note  Pick originally from New England; traded to Kansas C
I. March 19, 2020 Tennessee Receives: Denver Receives:	Draft Choice: Player:		Overall	Player Selected	
I. March 19, 2020 Fennessee Receives: Denver Receives: 2. April 25, 2020 (Draft Da	Draft Choice: Player:	DT Jurrell Casey	Overall #237	Player Selected (CB Thakarius Keyes)	
I. March 19, 2020 Tennessee Receives: Denver Receives: 2. April 25, 2020 (Draft Da Tennessee Receives:	Draft Choice: Player:		Overall	Player Selected	Pick originally from New England; traded to Kansas (
I. March 19, 2020 Fennessee Receives: Denver Receives: 2. April 25, 2020 (Draft Da Fennessee Receives: Kansas City Receives:	Draft Choice: Player:  ay Trade) Draft Choice:	DT Jurrell Casey Round 6, 2021	#237 #215	Player Selected (CB Thakarius Keyes) S Brady Breeze	Pick originally from New England; traded to Kansas (
I. March 19, 2020 Fennessee Receives: Denver Receives: 2. April 25, 2020 (Draft Da Fennessee Receives: Kansas City Receives: 3. Oct. 14, 2020	Draft Choice: Player:  ay Trade) Draft Choice: Draft Choice:	DT Jurrell Casey  Round 6, 2021  Round 7, 2020	#237 #215 #237	Player Selected  (CB Thakarius Keyes)  S Brady Breeze CB Thakarius Keyes	Pick originally from New England; traded to Kansas C
I. March 19, 2020 Fennessee Receives: Denver Receives: 2. April 25, 2020 (Draft Date of the content of the cont	Draft Choice: Player:  ay Trade) Draft Choice: Draft Choice: Draft Choice:	DT Jurrell Casey  Round 6, 2021  Round 7, 2020  Round 6, 2021	#237 #215 #237 #185	Player Selected  (CB Thakarius Keyes)  S Brady Breeze CB Thakarius Keyes  (LB Nick Niemann)	Pick originally from New England; traded to Kansas C  Pick originally from New England through Denve  Pick traded to L.A. Chargers
I. March 19, 2020 Tennessee Receives: Denver Receives: 2. April 25, 2020 (Draft Date of the content of the cont	Draft Choice: Player:  ay Trade) Draft Choice: Draft Choice:	DT Jurrell Casey  Round 6, 2021  Round 7, 2020	#237 #215 #237 #185 #249	Player Selected  (CB Thakarius Keyes)  S Brady Breeze CB Thakarius Keyes	Pick originally from New England; traded to Kansas C
J. March 19, 2020 Jennessee Receives: Denver Receives: Jennessee Receives: Jecksonville Receives:	Draft Choice: Player:  ay Trade) Draft Choice: Draft Choice: Draft Choice: Draft Choice:	DT Jurrell Casey  Round 6, 2021 Round 7, 2020  Round 6, 2021 Round 7, 2021	#237 #215 #237 #185 #249	Player Selected  (CB Thakarius Keyes)  S Brady Breeze CB Thakarius Keyes  (LB Nick Niemann)	Pick originally from New England; traded to Kansas of Pick originally from New England through Denve Pick traded to L.A. Chargers
1. March 19, 2020 Tennessee Receives:	Draft Choice: Player:  ay Trade) Draft Choice: Draft Choice: Draft Choice: Draft Choice:	DT Jurrell Casey  Round 6, 2021 Round 7, 2020  Round 6, 2021 Round 7, 2021	#237 #215 #237 #185 #249 rrea	Player Selected  (CB Thakarius Keyes)  S Brady Breeze CB Thakarius Keyes  (LB Nick Niemann)	Pick originally from New England; traded to Kansas C  Pick originally from New England through Denve  Pick traded to L.A. Chargers





#### **HEAD COACH BRIAN CALLAHAN**

The OTP with Brian Callahan: Part I | Part II

Jim Wyatt: Callahan Follows in His Father's Footsteps

Jim Wyatt: Callahan Feels Like He Found the Perfect Fit With Titans

<u>Video: Brian Callahan's Introductory Press</u> Conference



**Brian Callahan** was named head coach of the Titans on Jan. 24, 2024, becoming the 20th head coach in franchise history.

"This is an exciting time for our franchise, and we're thrilled to have Brian as our head coach," said Titans controlling owner **Amy Adams Strunk**. "We went through a thorough candidate search and Brian stood out as the best person to lead our football team. I want to thank the other candidates who were part of this process and wish them well moving forward.

"Brian has a track record of success and a range of experience that has prepared him for this opportunity. His football knowledge and his enthusiasm for the game really stand out, and beyond that, we think his ability to lead will make him the ideal fit for our franchise.

"If you look at his history, Brian has been a part of a Super Bowl winning team (Denver, 2015) and another team that advanced to the Super Bowl (Cincinnati, 2021). He's worked in a variety of dynamic offenses with top-flight quarterbacks. At each step of his career, he's shown the flexibility and intelligence to make an impact.

"During his time with the Bengals, he was trusted with a number of responsibilities—offensive design, quarterback development, a contributor to the free agency and draft processes—and showed the ability to be a resource in all of those areas. As we seek sustained success and pursue a championship, Brian has seen firsthand what that looks like, and he is the right person to lead us there.

"To our fans, thank you for your support and for sticking with us. You deserve a championship team, and we're going to get there. I can't wait for you to get to know Brian and his family."

Callahan arrived in Tennessee with 18 years of coaching experience and 14 years of NFL coaching experience, including the previous five

#### BRIAN CALLAHAN AT A GLANCE

- Year as Titans head coach: 1
- Year as NFL head coach: 1
- Overall year as NFL coach: 15
- Regular season record: 2-8
- Regular season home record: 1-4
- Regular season road record: 1-4
- vs. Texans: 0-0
- At home vs. Texans: 0-0
- On the road vs. Texans: 0-0
- vs. DeMeco Ryans: 0-0

Years	Team	Position
2024	Tennessee Titans	Head Coach
2019-23	Cincinnati Bengals	Offensive Coordinator
2018	Oakland Raiders	Quarterbacks Coach
2016-17	Detroit Lions	Quarterbacks Coach
2015	Denver Broncos	Offensive Assistant/
		Quarterbacks Coach
2013-14	Denver Broncos	Offensive Assistant
2011-12	Denver Broncos	Offensive Quality Control
2010	Denver Broncos	Coaching Assistant
2008-09	Junipero Serra HS	Offensive Coordinator/
		Quarterbacks Coach
2006-07	UCLA	Graduate Assistant
2002-05	UCLA	Quarterback

### NFL HEAD COACHING CLASS OF 2024

Head Coach	2024 Team	2023 Team
Brian Callahan	Tennessee Titans	Cincinnati Bengals
Dave Canales	Carolina Panthers	Tampa Bay Buccaneers
Jim Harbaugh	Los Angeles Chargers	University of Michigan
Jerod Mayo	New England Patriots	New England Patriots
Mike Macdonald	Seattle Seahawks	Baltimore Ravens
Raheem Morris	Atlanta Falcons	Los Angeles Rams
Antonio Pierce	Las Vegas Raiders	Las Vegas Raiders
Dan Quinn	<b>Washington Commanders</b>	Dallas Cowboys

seasons as the offensive coordinator for the Cincinnati Bengals.

During his time in Cincinnati, Callahan served under head coach Zac Taylor and was part of two AFC North titles, two AFC Championship appearances and a Super Bowl berth. He also helped guide quarterback Joe Burrow from the No. 1 overall draft pick in 2020 to multiple single-season franchise records by his second year and Pro Bowl honors within three years.

Over Callahan's final three seasons in Cincinnati (2021-23), the Bengals offense ranked in the NFL's top 10 in several categories: sixth in scoring (24.9), seventh in passing (250.8 yards per game), seventh in redzone efficiency (61.5 percent), 10th in third-down percentage (41.0) and sixth in time of possession (31:00).

From the time Burrow entered the NFL in 2020 through the 2023 campaign, he recorded the league's seventh-best passer rating (98.6) and tied for the third-best completion percentage (68.0). His 270.8 passing yards per game in that period ranked fifth.

Additionally, Cincinnati's offense under Callahan featured a trio of 1,000-yard wide receivers in **Ja'Marr Chase** (2021-23), **Tee Higgins** (2021-22) and **Tyler Boyd** (2019). Chase quickly emerged as one of the NFL's top wide receivers after being drafted in the first round in 2021. He earned three consecutive Pro Bowl nods and became the eighth player in NFL history to reach 1,000 receiving yards in each of his first three career seasons, including 1,216 yards on a career-high 100 receptions in 2023. Boyd's statistical highlights included 1,046 receiving yards in 2019, while Higgins contributed 1,091 yards in 2021 and 1,029 yards in 2022.

Bengals running back **Joe Mixon** exceeded 1,000 scrimmage yards four times in five seasons with Callahan as his offensive coordinator. From 2019 through 2023, he joined **Christian McCaffrey** and **Aaron Jones** as the NFL's only players with at least 4,500 rushing yards (4,618) and 1,500 receiving yards (1,556). Mixon was named to the Pro Bowl in 2021.

In 2023, Burrow was limited to 10 total games due to multiple injuries. Backup **Jake Browning** stepped into the lineup, and in the first action of his career, he registered a season passer rating of 98.4—qualifying as the seventh-best number in the NFL.

In 2022, the Bengals ranked seventh in the NFL in points per game (26.1), eighth in total offense (360.5 yards per game) and fifth in passing offense (265.0). Burrow earned his first career Pro Bowl selection while setting single-season franchise records for completions (414) and touchdown passes (35). The third-year signal caller also placed fifth in the NFL with 4,475 passing yards. The team's new-look offensive line came together during the season and did not allow more than two sacks in any of the final eight games of the regular season.

En route to an appearance in Super Bowl LVI, the 2021 Bengals ranked seventh in passing offense (259.0 yards per game) and tied for seventh in points per game (27.1). Burrow, after returning from a knee injury suffered in 2020, led the NFL in completion percentage (70.4) and established single-season Bengals records for passing yards (4,611) and passer rating (108.3). Chase was named the AP Offensive Rookie of the Year after posting a team-record 1,455 receiving yards, while Mixon placed





third in the NFL in rushing yards (1,205).

In 2020, Callahan helped develop Burrow as a rookie despite facing the challenges associated with the COVID-19 pandemic, including the cancellation of all in-person NFL offseason programs. Before a knee injury ended his rookie campaign in Week 11, Burrow's 264 completions were the most ever by an NFL quarterback through his first 10 career games, while his 2,688 passing yards were fifth.

Callahan joined the Bengals after spending 2018 as the quarterbacks coach for the Oakland Raiders. Under his tutelage, Raiders quarterback **Derek Carr** passed for a then-career-high 4,049 yards and led the AFC with a 68.9 completion percentage.

From 2016 to 2017, Callahan was the quarterbacks coach for the Detroit Lions. Working with **Matthew Stafford**, he helped the veteran finish third in passing yards (4,446) and fourth in passing touchdowns (29) in 2017, while posting a then-career-best 99.3 passer rating. In 2016, Stafford's eight game-winning drives were the most by a quarterback in a season since the 1970 AFL-NFL merger.

Callahan broke into the NFL with the Denver Broncos in 2010 and served in multiple roles for the franchise through 2015. He began as a coaching assistant (2010) before transitioning to offensive quality control coach (2011-12), offensive assistant coach (2013-14) and finally offensive assistant/quarterbacks coach (2015). In 2013, Broncos quarterback **Peyton Manning** won the Associated Press NFL MVP award after completing a league-record 55 touchdown passes. Callahan's tenure in Denver was capped by the team's victory in Super Bowl 50 following the 2015 campaign. Before reaching the NFL, Callahan spent time at his alma mater, UCLA, as a graduate assistant in 2006 and 2007. He then spent two years (2008-09) as the offensive coordinator and quarterbacks coach for Junipero Serra High School in San Mateo, Calif.

As a former walk-on quarterback at UCLA, he appeared in 13 games as a holder on PATs. He earned a bachelor's degree in sociology in 2006 and added a master's in education in 2008.

Born in Champaign, Ill., Callahan attended De La Salle High School in Concord, Calif., where he was a part of the school's national-record 151-game winning streak and a No. 1 national ranking.

He and his wife, Allyson, have a son, Ronan, and a daughter, Norah. He is the son of longtime NFL coach **Bill Callahan**, the current Titans offensive line coach.



#### **2024 TITANS COACHING STAFF**

Brian Callahan ..... Head Coach

Colt Anderson ..... Special Teams Coordinator
Nick Holz ..... Offensive Coordinator

Dennard Wilson .... Defensive Coordinator

Brian Bell ..... Assistant Director of Sports Performance
Ben Bloom ..... Outside Linebackers
Trevor Browder..... Offensive Assistant

Frank Bush . . . . . Linebackers

Kylan Butler . . . . Offensive Assistant
Bill Callahan . . . . Offensive Line
Perry Carter . . . . Coaching Assistant
Scott Cohen . . . . Opponent Analyst
Steve Donatell . . . . Defensive Assistant

Scott Fuchs . . . . . Assistant Offensive Line Bo Hardegree . . . . . Quarterbacks

Chris Harris ..... Defensive Passing Game Coordinator/

Cornerbacks
Steve Jackson..... Secondary/Safeties

Matt Jones . . . . . Offensive Assistant
Tom Jones . . . . . . Assistant to the Head Coach

Randy Jordan..... Running Backs

Anthony Levine Sr.... Assistant Special Teams Lori Locust....... Defensive Quality Control

Mark Lovat . . . . . . . Assistant Strength and Conditioning

Payton McCollum . . . . Assistant Wide Receivers

Clinton McMillan. . . . . Assistant Defensive Line/Pass Rush

Specialist
Justin Outten...... Tight Ends

Haley Roberts ...... Sports Performance Assistant

Tracy Rocker . . . . . Defensive Line

John Shaw . . . . . . . . Assistant Sports Performance -

Speed Training

Luke Stocker . . . . . . Assistant Tight Ends

Grant Thorne..... Assistant Strength and Conditioning

Tyke Tolbert..... Wide Receivers

Zac Woodfin . . . . . . . Director of Sports Performance

#### TITANS/OILERS HEAD COACH HISTORY

Years	Won	Lost	Tied	Pct.
2024	2	8	0	.200
2018-23	56	48	0	.538
2015-17	21	22	0	.488
2014-15	3	20	0	.130
2011-13	22	26	0	.458
1994-2010	147	126	0	.538
1990-94	44	35	0	.556
1985-89	35	35	0	.500
1984-85	8	22	0	.266
1983	2	8	0	.200
1981-83	8	23	0	.258
1975-80	59	38	0	.608
1973-74	8	15	0	.347
1972-73	1	18	0	.052
1971	4	9	1	.321
1961, 1966-70	38	40	4	.487
1965	4	10	0	.285
1964	4	10	0	.285
1962-63	17	12	0	.586
1960-61	12	7	1	.625
	2024 2018-23 2015-17 2014-15 2011-13 1994-2010 1990-94 1985-89 1984-85 1983 1981-83 1975-80 1973-74 1972-73 1971 1961, 1966-70 1965 1964 1962-63	2024         2           2018-23         56           2015-17         21           2014-15         3           2011-13         22           1994-2010         147           1990-94         44           1985-89         35           1984-85         8           1983         2           1981-83         8           1975-80         59           1973-74         8           1972-73         1           1971         4           1961, 1966-70         38           1965         4           1964         4           1962-63         17	2024         2         8           2018-23         56         48           2015-17         21         22           2014-15         3         20           2011-13         22         26           1994-2010         147         126           1990-94         44         35           1985-89         35         35           1984-85         8         22           1983         2         8           1981-83         8         23           1975-80         59         38           1972-73         1         18           1971         4         9           1961, 1966-70         38         40           1965         4         10           1964         4         10           1962-63         17         12	2024         2         8         0           2018-23         56         48         0           2015-17         21         22         0           2014-15         3         20         0           2011-13         22         26         0           1994-2010         147         126         0           1990-94         44         35         0           1985-89         35         35         0           1984-85         8         22         0           1983         2         8         0           1981-83         8         23         0           1975-80         59         38         0           1973-74         8         15         0           1972-73         1         18         0           1971         4         9         1           1961, 1966-70         38         40         4           1964         4         10         0           1964         4         10         0           1962-63         17         12         0

Records include postseason



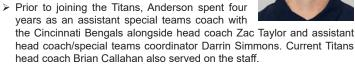


#### **TITANS 2024 ASSISTANT COACHES**

## COLT ANDERSON SPECIAL TEAMS COORDINATOR

Click For Complete Online Bio

Anderson arrived in Tennessee in 2024 with four years (2020-23) of NFL coaching experience following a nine-year NFL playing career (2009-17) as a safety and special teams standout.



- ➢ In 2023, Cincinnati's special teams units ranked in the NFL's top 10 in several categories: 10th in punt return average (10.2 yards per return), eighth in opponent punt return average (7.0 yards per return), second in opponent kickoff return average (17.0) and fifth in opponent net punting average (40.2 yards per punt).
- As a player, Anderson was a rotational safety whose impact was felt most on special teams. Over his nine seasons as an NFL player, he spent time with the Minnesota Vikings, Philadelphia Eagles, Indianapolis Colts and Buffalo Bills. He played in 84 career games (seven starts), and recorded 109 tackles, one interception and two forced fumbles on defense, along with 58 stops on special teams.
- Anderson played collegiately at the University of Montana. He originally joined the Grizzlies' program as a walk-on safety and went on to become a four-time All-Big Sky performer—three times as a safety and once as a special teams player. As a senior in 2008, he set a school record with 129 tackles.

#### NICK HOLZ OFFENSIVE COORDINATOR

Click For Complete Online Bio

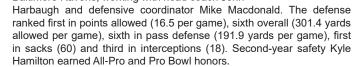
- Holz (pronounced "HOLTS") arrived in Tennessee in 2024 with 11 years of NFL coaching experience and 16 total years of coaching experience.
- He joined the Titans after spending the 2023 campaign as the passing game coordinator for the Jacksonville Jaguars. Working in an offense
  - that featured quarterback Trevor Lawrence, he helped the unit rank ninth in passing (242.7 yards per game) and 13th in points scored (22.2 points per game). Calvin Ridley posted 1,016 receiving yards and eight touchdowns, while Evan Engram led all NFL tight ends with 114 receptions for 963 yards.
- ➢ Before his stint in Jacksonville, Holz was the offensive coordinator for UNLV in 2022, which followed 10 campaigns with the Oakland/Las Vegas Raiders (2012-21). With the Raiders, he served in a variety of roles on offense, mostly focused on wide receivers. He served on the staff of three different Raiders head coaches and worked with a notable list of offensive minds, including Greg Knapp, Greg Olson, Bill Musgrave and Jon Gruden.
- Prior to joining the Raiders, Holz was an assistant at Stanford under head coach Jim Harbaugh (2008-10) and David Shaw (2011). As an assistant quarterbacks coach, he helped Andrew Luck earn first-team All-American honors and finish as the runner-up in Heisman Trophy voting two times.
- ➤ Holz began his collegiate coaching career in 2007 at Nebraska, where he served as offensive quality control coach and video intern for the Cornhuskers under head coach Bill Callahan.
- At the University of Colorado, Holz was a three-year letter winner (2004-06) as a wide receiver and holder.



## DENNARD WILSON DEFENSIVE COORDINATOR

Click For Complete Online Bio

- Wilson arrived in Tennessee in 2024 with 12 years of NFL coaching experience, including nine seasons leading defensive back units.
- Prior to joining the Titans, Wilson spent the 2023 campaign as the defensive backs coach with the Baltimore Ravens, working with head coach John



- Before he joined the Ravens, Wilson spent two seasons with the Philadelphia Eagles, where he served as defensive passing game coordinator/defensive backs (2022) and a defensive backs coach (2021). In 2022, the Eagles ranked first in the NFL in pass defense (179.8 yards per game)en route to an appearance in Super Bowl LVII.
- Wilson spent four total seasons (2017-20) with the New York Jets—initially as defensive backs coach (2017-18) and then passing game coordinator/defensive backs (2019-20). While there he oversaw the development of safeties Jamal Adams and Marcus Maye.
- ➤ Wilson's initial NFL coaching job was with the St. Louis/Los Angeles Rams under head coach Jeff Fisher. He began his tenure with the Rams as a defensive quality control coach (2012-14) and then spent two years as the defensive backs coach (2015-16).
- From 2008 to 2011, he was employed by the Chicago Bears as a pro scout.
- ➤ The Upper Marlboro, Md., native was a three-year starter and team captain as a corner and safety at the University of Maryland. He entered the NFL in 2004 as a rookie free agent with Washington.

# BRIAN BELL ASSISTANT DIRECTOR OF SPORTS PERFORMANCE

Click For Complete Online Bio

- Bell joined the Titans in 2018 after spending three seasons with the Houston Texans as assistant strength and conditioning coach.
- After originally joining the Titans as a strength and conditioning assistant, he was named sports performance coordinator in 2022 and then promoted to his current title of assistant director of sports performance in 2023.
- He was a member of back-to-back AFC South Division Championships in his first two campaigns in Houston.
- ➢ Bell was an assistant strength and conditioning coach at Penn State from 2012-13 and the head football strength and conditioning coach at his high school alma mater, DeMatha Catholic, in Hyattsville, Md., from 2011-12.
- ➤ Bell was a tight end and fullback at Kent State from 2002-06. In 2007, Bell signed with the Washington Commanders as an undrafted free agent and served on the team's practice squad.

# BEN BLOOM OUTSIDE LINEBACKERS

Click For Complete Online Bio

- Bloom arrived in Tennessee in 2024 with 15 years of experience coaching in the NFL. He was hired after spending the previous four campaigns with the Cleveland Browns.
- During his most recent stint with the Browns, Bloom served as senior defensive assistant in 2020, run game coordinator in 2021 and 2022, and defensive line coach in 2023. He broke into the NFL with the Browns from 2009 to 2010 and then worked nine seasons on the Dallas Cowboys staff (2011-19) before heading back to Cleveland.
- In 2023, Bloom worked with Browns defensive end Myles Garrett, who was named the AP Defensive Player of the Year after leading the Browns







#### **TITANS 2024 ASSISTANT COACHES**

- and tying for seventh in the NFL with 14 sacks. As a unit, the Browns led the NFL in total defense (270.2 opponent yards per game), passing defense (164.7) and third-down defense (29.1 percent).
- ➤ Bloom was the linebackers coach for the Cowboys in his final two seasons with the organization (2018-19) and was instrumental in Leighton Vander Esch and Jaylon Smith earning Pro Bowl honors.
- > Prior to entering the NFL, Bloom spent four years in the college coaching ranks, lastly as the assistant defensive line coach at Harvard University in 2008. That followed three years (2005-07) as defensive line/graduate assistant at Tufts University, where he earned a bachelor's degree in history in 2005 and master's in education in 2008.
- A native of Wellesley, Mass., Bloom was a three-year letter winner on the Tufts offensive line.

#### FRANK BUSH **LINEBACKERS**

#### Click For Complete Online Bio

> Bush rejoined the Titans as linebackers coach in 2024, beginning his third coaching stint with the franchise that also drafted him as a player in 1985. Prior to 2024, he spent 39 total NFL seasons as a player (1985-86), scout (1987-91) and coach (1992-present).



- From 2021 to 2023, Bush coached the Atlanta Falcons linebackers. In his final season there, his platoon was part of an overall unit that ranked eighth in passing defense (202.9 opponent yards per game), third in third-down efficiency (33.8 percent) and fourth in red-zone efficiency (45.3 touchdown percent).
- > Prior to joining Atlanta's staff, Bush spent two seasons (2019-20) with the New York Jets as assistant head coach defense/linebackers coach and was promoted to defensive coordinator for the final four games of the 2020 season.
- > Prior to joining the Jets, Bush served two seasons with the Dolphins as the team's assistant head coach/linebackers coach (2017-18).
- > Returning to the Oilers/Titans organization in 2011. Bush spent two seasons in Tennessee (2011-12) and helped a trio of young linebackers-Akeem Ayers, Colin McCarthy and Zach Brown—earn starting roles.
- ➤ Bush also coached for the St. Louis/Los Angeles Rams (2013-16), Arizona Cardinals (2004-06) and Denver Broncos (1995-03). In his time with Denver, Bush earned two Super Bowl rings (XXXII and XXXIII).
- The Athens, Ga., native was a three-year starter at North Carolina State and was selected in the fifth round by the Oilers in the 1985 NFL Draft. A starter at linebacker as a rookie, Bush earned All-Rookie honors before an injury in his second season and subsequent diagnosis of a narrow spinal canal forced an early end to his playing career.
- Following his on-field career with the Oilers, he joined the team as a college scout for five seasons (1987-91) before transitioning to the coaching staff, initially as the team's linebackers coach (1992) and then as the defensive quality control/linebackers coach (1993-94).

#### **KYLAN BUTLER OFFENSIVE ASSISTANT**

#### Click For Complete Online Bio

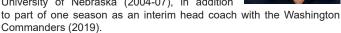
- > Butler joined the Titans for the 2021 season as part of the NFL Bill Walsh Diversity Coaching Fellowship and earned a full-time role in 2022. He previously spent seven years coaching at the collegiate level.
- > Before arriving in Tennessee, he spent two seasons coaching wide receivers at Morehead State University. He also served as co-special teams coordinator in 2019 and was promoted to associate head coach for 2020-21. After the fall 2020 season was postponed due to the COVID-19 pandemic, Butler helped coach the team in its games during the spring of 2021.
- ➤ He spent two years at Glenville (W.Va.) State College, first as running backs coach in 2017 and then as offensive coordinator/wide receivers coach in 2018.
- ▶ Butler began his coaching career in 2014 at his alma mater, the University of Arizona, and spent three total seasons as an offensive

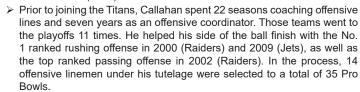
- graduate assistant.
- > A native of Antioch, Calif., he appeared in 35 career games as a running back and on special teams for the Arizona Wildcats.

#### **BILL CALLAHAN OFFENSIVE LINE**

#### Click For Complete Online Bio

- > Callahan was hired by the Titans as offensive line coach in 2024, arriving with 46 years of coaching experience, including 25 years in the NFL.
- > He spent a total of six seasons as a head coach with the Oakland Raiders (2002-03) and the University of Nebraska (2004-07), in addition





- When he joined the Titans, it marked the first time that he and his son, Titans head coach Brian Callahan, were employed by the same organization.
- > Before venturing to Tennessee, he spent four years as the offensive line coach for the Cleveland Browns (2020-23). During that span, the Browns qualified for the playoffs twice and ranked third in the NFL with an average of 139.6 rushing yards per game.
- Callahan was on Washington's coaching staff from 2015 to 2019, working mostly with the offensive line and serving as interim head coach for the final 11 games in 2019.
- Callahan spent six seasons with the Oakland Raiders from 1998 to 2003, first as offensive coordinator before becoming the 13th head coach in Raiders history in 2002. The 2002 squad set a franchise record for total offense with an NFL-best 6,237 yards and led the NFL in passing yards (4,689) en route to an appearance in Super Bowl XXXVII. He became the fourth rookie head coach in NFL history to earn a Super Bowl berth.
- His time in the NFL also includes stints with the Dallas Cowboys (2012-14), New York Jets (2008-11) and Philadelphia Eagles (1995-97).
- Callahan served as head coach at the University of Nebraska from 2004 to 2007. He led the Cornhuskers to a Big 12 Conference Championship Game appearance in 2006 and two bowl invitations in his four seasons.
- ➤ His collegiate coaching experience also involved stops at Illinois (1980-86), Northern Arizona (1987-88), Southern Illinois (1989) and Wisconsin (1990-94).
- > The Chicago, III., native started at quarterback for three seasons (1975-77) at Illinois Benedictine (lisle, III.), where he earned honorable-mention All-America honors in 1976 and 1977.

#### STEVE DONATELL **DEFENSIVE ASSISTANT**

#### Click For Complete Online Bio

- > Donatell arrived in Tennessee in 2024 with two prior seasons coaching in the NFL.
- > He spent the 2023 campaign with the Miami Dolphins as a defensive assistant. He was part of a Miami Dolphins staff that helped the Dolphins finish the season with a No. 10 overall defensive
  - ranking (318.3 opponent yards per game) and a ranking of seventh against the run (97.1). The Dolphins' 56 sacks amounted to the thirdhighest mark in the league.
- > Donatell began his NFL coaching career as a defensive quality control assistant with the Minnesota Vikings in 2022. The Vikings tied for eighth in the NFL in takeaways (25) and tied for 10th in interceptions (15).
- > Prior to Minnesota, Donatell was in the college coaching ranks for four years, most recently as a defensive quality control analyst at Stanford University for three seasons (2019-21) under head coach David Shaw.
- Donatell's first coaching job was in 2018 at the University of Tennessee





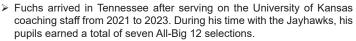
#### **TITANS 2024 ASSISTANT COACHES**

- at Chattanooga, where he coached outside linebackers.
- A native of Lone Tree, Colo., Donatell began his collegiate playing career at Wake Forest playing linebacker and tight end. In 2016, he was a graduate transfer tight end at Western Kentucky University.
- ➤ His father, Ed Donatell, is a longtime defensive coordinator who began coaching in the NFL in 1990. Steve's brother, Tom, is the defensive backs coach for the Washington Commanders.

#### **SCOTT FUCHS ASSISTANT OFFENSIVE LINE**

#### Click For Complete Online Bio

- > Fuchs (pronunciation rhymes with "books") was hired by Tennessee in 2024 as assistant offensive line coach after spending 30 seasons coaching at the collegiate level.
- > During his eight seasons prior to jumping to the NFL level, his teams went to a total of six bowl games: 2016 and 2017 at Wyoming; 2019 and 2020 at Buffalo; and 2022 and 2023 at Kansas.



- ➤ In 2023, Kansas finished 8-4 to secure a winning record for the first time since 2008. The Jayhawks garnered a second consecutive bowl berth (Guaranteed Rate Bowl) for only the second time in program history.
- In 2022, Fuchs assisted as the Jayhawks qualified for a bowl game (AutoZone Liberty Bowl) for the first time since 2008 and reached the Associated Press Top 25 for the first time since 2009.
- > Prior to joining the Jayhawks staff, Fuchs spent two years (2019-20) at Buffalo. His stops also included time at Wyoming (2014-18), North Dakota State (2009-13, 1994-96), Southern Illinois (2008), Grand Valley State (2007), Nebraska Omaha (2003-06), Minnesota Crookston (2000-02), Wisconsin-Eau Claire (1999) and Valley City State (1997-98).
- A native of Minot, N.D., he was a student athlete at North Dakota State and was named to the 1993 Kodak/American Football Coaches Association first-team All-America squad as a senior offensive guard.

#### **BO HARDEGREE QUARTERBACKS**

#### Click For Complete Online Bio

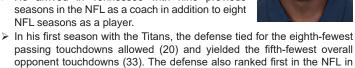
- > Hardegree was hired by the Titans in 2024 after spending two campaigns (2022-23) with the Las Vegas Raiders.
- > A Jackson, Tenn., native and University of Tennessee product, Hardegree arrived at the Titans with 16 total years of coaching experience and 10 seasons coaching in the NFL.
- ➤ Hardegree joined the Raiders as quarterbacks coach in 2022 and was promoted to interim offensive coordinator for the final nine games of 2023. Under Hardegree's tutelage as an offensive coordinator, fourthround rookie Aidan O'Connell passed for 1,905 yards and 11 touchdowns while posting the third-best passer rating (83.9) among all qualifying
- With the Patriots in 2021, Hardegree played a key role in the development of Patriots first-round pick Mac Jones, who led all rookie quarterbacks with 3,801 passing yards and 22 touchdowns.
- > Prior to joining the Patriots, Hardegree logged two years with the New York Jets (2019-20) and three seasons as quarterbacks coach of the Miami Dolphins (2016-18).
- > After beginning his coaching career at Duke (2008-10), he was on the staff at Louisiana State (2011-13) before his initial NFL stints with the Denver Broncos (2014) and Chicago Bears (2015).
- ➤ At the University of Tennessee, Hardegree played quarterback and was a member of SEC Eastern Division championship teams in 2004 and

#### **CHRIS HARRIS DEFENSIVE PASS GAME COORDINATOR/ CORNERBACKS**

#### Click For Complete Online Bio

- > Harris was hired in 2023 as defensive pass game coordinator/cornerbacks coach.
- > He arrived in Tennessee with nine previous seasons in the NFL as a coach in addition to eight

red-zone efficiency (37.7 percent).



- > From 2020 to 2022, he was the defensive backs coach for the Washington Commanders.
- > From 2020-22, the Commanders defense ranked eighth in the NFL in passing yards allowed (213.1 yards per game) and fourth in total yards allowed (323.4 yards per game).
- > Prior to his time in Washington, Harris spent four seasons (2016-19) with the Los Angeles Chargers as assistant defensive backs coach.
- > He began his coaching career as a defensive quality control coach for the Chicago Bears from 2013 to 2014.
- ➤ Harris played eight seasons at safety with Chicago (2005-06, 2010-11), Carolina (2007-08), Detroit (2011) and Jacksonville (2012). He earned Associated Press second-team All-Pro honors in 2010 with the Bears. His career totals included 16 interceptions in 101 games (88 starts).
- Harris was selected by the Bears in the sixth round of the 2005 NFL Draft following his collegiate playing career at Louisiana-Monroe.

#### STEVE JACKSON SECONDARY/SAFETIES

#### Click For Complete Online Bio

- > Jackson returned to the Titans in 2024 as secondary/safeties coach after previously serving on the staff as assistant secondary coach in 2016
- > A former Houston Oilers draft pick, Jackson played nine seasons in the NFL-all with the Oilers/Titans from 1991 to 1999.
- > Prior to rejoining the Tennessee coaching staff, Jackson spent two seasons with the Atlanta Falcons (2022-23). He began his tenure in Atlanta as a senior offensive assistant and transitioned to coaching the secondary in 2023. He was part of a staff in 2023 that helped the Falcons place eighth in passing defense (202.9 opponent yards per game), third in third-down efficiency (33.8 percent) and fourth in red-zone efficiency (45.3 touchdown percent). Safety Jessie Bates III was selected to the Pro Bowl and earned second-team AP All-Pro honors.
- > Jackson served as the secondary/cornerbacks coach for the Cincinnati Bengals in 2020 and 2021.
- His coaching stops also include time with the Buffalo Bills (2001-03), Washington Commanders (2004-11), Detroit Lions (2013) and New York Jets (2018-19).
- > Jackson recorded 14 interceptions and nine sacks in his NFL career. In his final season, he helped the Titans make an appearance in Super Bowl XXXIV.
- > The Houston, Texas, native was a four-year starter at Purdue University.

#### **MATT JONES OFFENSIVE ASSISTANT**

#### Click For Complete Online Bio

- > Jones joined the Titans in 2023 as an offensive line assistant before taking the title of offensive assistant in 2024.
- > Prior to arriving at the Titans, he spent four seasons (2019-22) at the University of Tennessee-Martin as the team's run game coordinator and tight end/offensive tackle coach.
- > He helped the UT-Martin Skyhawks to back-to-back Ohio Valley





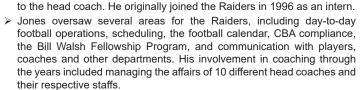


- Conference titles in 2021 and 2022.
- Prior to joining UT-Martin, Jones had stops as an offensive line coach at Texas Southern (2017-18), Jackson State (2016), Tulane (2014-15), Villanova (tight ends, 2013), Avila University (2011-12) and the University of Saint Francis (Illinois) (2009-10).
- A native of Chicago, III., Jones attended Eastern Illinois University.

# TOM JONES ASSISTANT TO THE HEAD COACH

Click For Complete Online Bio

- Jones was hired by Tennessee in 2024 after spending 25 seasons with the Oakland/Las Vegas Raiders.
- During his time with the Raiders, Jones filled multiple roles with a wide range of responsibilities. In his final two seasons with the organization (2022-23), he served as vice president of football operations/assistant



A Bay Area native, Jones earned a bachelor's degree in political science and criminal justice from Chico State before moving on to the University of San Francisco to obtain a master's degree in sport management.



Click For Complete Online Bio

- Randy Jordan arrived in Tennessee in 2024 with 21 total years of coaching experience in addition to a nine-year NFL playing career as a running back.
- Prior to joining the Titans, Jordan spent 10 seasons (2014-23) as the running backs coach for the Washington Commanders and added the title of senior offensive assistant in 2023.
- ➤ The Commanders ranked seventh in the NFL in 2023 with an average of 4.43 rushing yards per attempt. Second-year running back Brian Robinson Jr. surpassed the 1,000-yard scrimmage mark (1,101) for the first time in his career and also led the club with nine total touchdowns.
- ➤ Before joining Washington, Jordan spent two years (2012-13) as the running backs coach at his alma mater, the University of North Carolina. Giovani Bernard produced one of the best seasons in UNC history in 2012, averaging 122.8 rushing yards per game to lead the ACC.
- Jordan coached running backs at Texas A&M for four seasons from 2008 to 2011.
- His first collegiate coaching position was at the University of Nebraska, where he served as the running backs coach for the Cornhuskers under head coach Bill Callahan from 2004 to 2007.
- > Jordan began his coaching career with the Oakland Raiders as a special teams assistant midway through the 2003 season.
- As a running back in the NFL, Jordan appeared in 122 career games with the Raiders (1993, 1998-02) and Jacksonville Jaguars (1995-97), accumulating 152 rushing attempts for 574 yards and seven touchdowns, as well as 58 receptions for 596 yards and two scores.
- ➤ A native of Manson, N.C., Jordan attended the University of North Carolina under head coach Mack Brown from 1989 to 1992.

# ANTHONY LEVINE SR. ASSISTANT SPECIAL TEAMS

Click For Complete Online Bio

- Levine joined the Titans in 2023 after spending the 2022 campaign working in coaching and scouting for the Baltimore Ravens.
- During Levine's first campaign with the Titans, the team had the eighth-best net punting average (43.0) in the NFL and ranked first in field goal

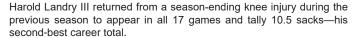


- ➢ He spent 10 years playing for the Ravens (2012-21), gaining notoriety as one of the league's top performers on special teams.
- He originally entered the NFL in 2010 as an undrafted rookie with the Green Bay Packers and spent two campaigns on Green Bay's practice squad.
- During his playing career, he appeared in 146 games and recorded 62 special teams stops, one forced fumble and one fumble recovery. As a defensive back/linebacker, he additionally tallied five starts, 149 tackles and two interceptions.
- > In Baltimore, he earned the nickname "Co-Cap" for his status as special teams captain.
- ➤ A native of Abbeville, La., Levine was a defensive back for four seasons at Tennessee State University (2006-09).

# LORI LOCUST DEFENSIVE QUALITY CONTROL

Click For Complete Online Bio

- Locust joined the Titans in 2023 after four seasons (2019-22) as the assistant defensive line coach for the Tampa Bay Buccaneers.
- In her first year with the Titans, Locust worked with the outside linebackers and helped Denico Autry lead the team with a career-high 11.5 sacks.



- ➤ During her four-year tenure in Tampa Bay, the Buccaneers led the NFL in rushing defense, allowing only 92.3 yards per game. Additionally, the team ranked fifth in sacks (187), third in tackles for loss (348), first in quarterback hits (452) and fifth in takeaways (102). Nose tackle Vita Vea earned his first Pro Bowl selection (2021), while totaling 15 sacks between 2019 and 2022, a total that led all nose tackles. Locust joined fellow Buccaneers assistant Maral Javadifar in becoming the first women on an NFL coaching staff to win a Super Bowl (LV).
- Prior to joining Tampa Bay, Locust served as the assistant defensive line coach for the Birmingham Iron of the Alliance of American Football and served as a coaching intern with the Baltimore Ravens during their 2018 training camp.
- Locust also spent time coaching with the Lehigh Valley Steelhawks (National Arena League), Central Penn Capitals (NAL), the York Capitals (American Indoor Football), the Central Penn Piranha (semiprofessional) and her high school alma mater, Susquehanna Township (Harrisburg, Pa.) High School.
- She attended Temple University and also played football (2004-08) for the Central Penn Vipers in the Independent Women's Football League.

# MARK LOVAT ASSISTANT STRENGTH AND CONDITIONING

Click For Complete Online Bio

- Lovat was hired by Tennessee as assistant strength and conditioning coach in 2024 after 25 years with the Green Bay Packers.
- Lovat (pronounced "luh-VOTT") began with the Packers in 1999 as a strength and conditioning assistant, a title he held for a total of 16 seasons

with the team. He was the club's strength and conditioning coordinator from 2010 to 2018.





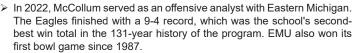


- During his time with the Packers, he was a part of 17 playoff teams, 12 division titles and one Super Bowl championship (Super Bowl XLV). In 2011, Lovat was named the NFL Strength Coach of the Year by the Professional Football Strength and Conditioning Coaches Society. The same organization honored him with the Super Bowl Achievement Award in 2010.
- He was named the NFL Strength Coach of the Year for his work in 2011 by the Professional Football Strength and Conditioning Coaches Society, an award based on a vote of his peers in the field. In 2010, he was honored by the Professional Football Strength and Conditioning Coaches Society with the Super Bowl Achievement Award.
- > A native of Pocatello, Idaho, Lovat earned a Division I baseball scholarship to Butler University in Indianapolis.
- ➤ He is the son of longtime NFL offensive line coach Tom Lovat.

# PAYTON McCOLLUM ASSISTANT WIDE RECEIVERS

Click For Complete Online Bio

- McCollum arrived in Tennessee in 2024 with nine previous seasons in coaching and two prior campaigns coaching in the NFL.
- He was hired by Tennessee after one season as a defensive assistant with the Indianapolis Colts. He helped coach a defensive unit in Indianapolis that ranked fifth in the NFL with 51 total sacks and posted the league's 11th-best third-down percentage (37.1).



- Prior to EMU, McCollum was the quarterbacks coach at the University of Washington for two seasons (2020-21). In 2020, the Huskies won the PAC-12 North.
- His coaching stops also include time at North Carolina Central University (2019), North Carolina (2018), the Detroit Lions (2016-17) and Campbell University (2015).
- > He was a three-year letterman at Catawba College.

# CLINTON McMILLAN DEFENSIVE LINE ASSISTANT

Click For Complete Online Bio

McMillan initially joined the Titans in 2021 as a defensive assistant through the NFL's Bill Walsh Coaching Fellowship. He was a defensive line assistant from 2022 to 2023 before switching titles in 2024 to assistant defensive line/pass rush specialist.



- With McMillan working with the defensive line in 2023, the Titans finished seventh in the NFL in opponent rushing average (3.81 yards per attempt) and also ranked first in the NFL in defensive red-zone efficiency (37.7 percent). With 5.5 sacks in 12 games, defensive tackle Jeffery Simmons registered his third consecutive season with at least 5.5 sacks.
- Working with the defensive line in 2022, he helped the Titans finish first in the NFL in rushing defense (76.9 opponent rushing yards per game). Jeffery Simmons was named to the Pro Bowl after posting 7.5 sacks.
- In 2021, McMillan primarily worked with the Titans outside linebackers. Harold Landry III's 12 sacks led the team, set a career high and ranked 10th in the NFL. Landry was named to his first career Pro Bowl.
- McMillan was a senior analyst at Florida State from 2020 until joining the Titans in 2021.
- McMillan was defensive line coach at the University of Tennessee at Martin from 2017-19 and also held the titles of defensive run game coordinator and co-special teams coordinator in his time with the Skyhawks. He coached four all-conference performers during his tenure and in 2019 helped UTM lead the conference with 25 sacks.
- ➤ He began his coaching career at Sanford Seminole High School and Winter Park High School before stints at Weber State (2012-14), Marshall (2014-16) and Ohio Dominican (2017).
- McMillan played four years at defensive tackle for the University of

2024 Regular Season Week 12

Florida, appearing in 48 games and helping the Gators win the 2006 national championship.

# JUSTIN OUTTEN TIGHT ENDS

Click For Complete Online Bio

with the Denver Broncos in 2022.

- Outten (pronounced "OW-ten") joined the Titans coaching staff in 2023 as run game coordinator/ running backs coach. In 2024, he moved to tight ends coach.
- He arrived in Tennessee with 17 years of coaching experience, including seven seasons in the NFL.
   His most recent stop prior to Tennessee was as the offensive coordinator
- ➤ In 2023, Outten's work with the Titans running backs helped Derrick Henry finish second in the NFL with 1,167 rushing yards. Henry started 17 games for the first time in his career and was selected to his fourth career Pro Bowl. Rookie Tyjae Spears' 838 scrimmage yards (453 rushing and 385 receiving) ranked seventh in franchise history among rookie running backs, and the total also placed fourth among rookie running backs in 2023.
- In 2022, the Broncos tied for fifth place in the NFL in completions of 25-plus yards. Outten called plays for the Broncos in the last two games of the season.
- Outten coached tight ends with the Green Bay Packers from 2019 through 2021, during which time the unit collectively tallied 60-plus catches and 700-plus receiving yards in each of his three seasons. During his tenure in Green Bay, six different tight ends registered at least one touchdown reception, which tied for the second-most in the NFL during that span.
- In 2020, Outten coached tight end Robert Tonyan, who totaled 11 touchdown receptions to set the single-season franchise mark for the position and tie All-Pro Travis Kelce for the league lead among tight ends.
- Outten joined the Atlanta Falcons in 2016 as an offensive intern and then as an offensive assistant in 2017 and 2018, helping to coach the offensive line.
- ➤ In addition to his time in the NFL, Outten spent eight seasons (2008-15) coaching at Westfield High School in Houston after beginning his coaching career at his alma mater, Syracuse University (2007).
- ➤ The Doylestown, Pa., native was a three-year letterwinner at Syracuse, and over his final two seasons as a player (2005-06), he appeared in all 23 games (22 starts) at center and was named team captain as a senior.

# HALEY ROBERTS SPORTS PERFORMANCE ASSISTANT

Click For Complete Online Bio

- ➤ Roberts originally joined the Titans as a sports performance intern in May 2023 and was promoted to sports performance assistant by the end of her first training camp.
- Prior to joining the Titans, Roberts spent two years (2021-22) as an assistant strength and
  - conditioning coach at Sam Houston State University. The Bearkats won the Western Athletic Conference in 2021. In addition to working with the football team, she served the women's basketball, softball, tennis and soccer teams, and she also served as an adjunct instructor on campus.
- In 2020, Roberts was a strength and conditioning graduate assistant at the University of North Alabama, and the year prior she worked as a strength and conditioning intern for the football team at her alma mater, University of Nevada-Las Vegas.
- At the 2024 NFL Combine, Roberts served on a panel of speakers at the eighth annual NFL Women's Forum presented by AWS.
- A native of Las Vegas, Nev., Roberts received her bachelor's degree in kinesiology and exercise science from the University of Nevada-Las Vegas. She earned her Master of Science in kinesiology from Sam Houston State in December 2023.









# TRACY ROCKER DEFENSIVE LINE

Click For Complete Online Bio

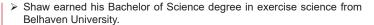
- Rocker returned to the Titans in 2024 with 32 previous years of coaching experience, including six in the NFL and three with the Titans. He coached the Titans defensive line from 2011 to 2013.
- Prior to rejoining the Titans, Rocker spent three seasons as the defensive line coach for the Philadelphia Eagles (2021-23). In that period, the Eagles tied for third in the NFL with 142 total sacks and earned three consecutive postseason berths.
- In 2023, Rocker was part of an Eagles playoff team that ranked 10th in the league in rushing defense (103.4 opponent yards per game), while defensive end Josh Sweat registered his third consecutive season with at least 6.5 sacks. Meanwhile, defensive tackle Fletcher Cox started 15 games and notched five sacks in his 12th NFL season.
- In 2022, Rocker was a member of an Eagles coaching staff that guided the team to an NFC title and an appearance in Super Bowl LVII. The Eagles fielded the league's second-ranked total defense (301.5 yards per game) and registered the third-most sacks (70, tied) in NFL history.
- ➤ Prior to joining the Eagles' coaching staff, he served on the staffs at South Carolina (2020), the University of Tennessee (2017-19) and Georgia (2014-16).
- In 2012, during his first stint with the Titans, the defense produced the 10th-most sacks (39) in the league, while defensive end Derrick Morgan enjoyed a breakout year. The prior campaign, Rocker led a young group that included Karl Klug, who ranked first among rookie defensive tackles with seven sacks, as well as rookie Jurrell Casey.
- ➤ Returning to his alma mater, Rocker coached the defensive line at Auburn for two years (2009-10) following stints at Mississippi (2008) Arkansas (2003-07), Cincinnati (2002), Troy State (1997-01) and West Alabama.
- ➤ The Atlanta, Ga., native and former Auburn defensive tackle was inducted into the College Football Hall of Fame in 2004. A two-time All-American, he was honored with the Lombardi Award (nation's top college football player) and Outland Trophy (nation's top interior lineman) in 1988, becoming the first player in SEC history to earn both accolades.
- ➢ He was selected by Washington in the third round (66th overall) of the 1989 NFL Draft and played two seasons before sustaining a knee injury. He concluded his professional career with the Orlando Thunder of the World Football League in 1991.

### JOHN SHAW SPORTS PERFORMANCE - SPEED TRAINING

Click For Complete Online Bio

Arizona (2022-23).

- Shaw was hired in 2024 to fill the newly created coaching role of assistant sports performance speed training.
- Prior to joining the Titans, Shaw spent five years in college coaching. Before a brief stint as the director of speed development at the University of Washington (January 2024 to March 2024), he was the director of speed development for two seasons on the strength and conditioning staff at the University of
- He was an assistant strength and conditioning coach for a pair of seasons at the University of Missouri (2020-21) and one campaign at the University of Kansas (2019). At Mizzou, he also served as director of sport science and mental conditioning.
- ➤ The Mobile, Ala., native began his collegiate playing career as a defensive back at the University of Alabama at Birmingham (2001-04) before transferring to Belhaven University in Jackson, Miss., to finish his career (2005-06). He then took his first steps into coaching at Belhaven as a graduate assistant/cornerbacks coach and assistant strength and conditioning coach. For the next eight years, he coached athletes at the high school level in Alabama and Mississippi, including the final six years as a strength and conditioning coach and defensive backs coach for St. Paul's Episcopal (Mobile, Ala.) High School, where he was part of three AHSAA State Championships.



# LUKE STOCKER ASSISTANT TIGHT ENDS

Click For Complete Online Bio

- Stocker joined the coaching staff in 2023 following 11 years in the NFL as a player.
- ➢ He initially joined the Titans staff as an intern during the 2023 offseason and then earned a fulltime role as offensive assistant. In 2024, he was promoted to assistant tight ends coach.



- With Stocker working with the Titans tight ends in 2023, second-year tight end Chig Okonkwo finished second on the team in receptions (54) and receiving yards (528), which were career highs. Stocker also helped the development of fifth-round rookie Josh Whyle.
- As a player, Stocker was signed by the Titans as a free agent during the 2017 campaign and stayed with the club through 2018, head coach Mike Vrabel's first season in Tennessee. He also returned for training camp in 2021. In 19 games with the Titans (13 starts), he totaled 16 receptions for 177 yards and two touchdowns, while serving in a key role as a blocker in the running game.
- ➤ A fourth-round pick by the Tampa Bay Buccaneers in the 2011 NFL Draft, Stocker spent six-plus seasons with the Buccaneers until joining the Titans. He later appeared in games for the Atlanta Falcons (2019-20) and Minnesota Vikings (2021). In 142 career games, he registered 91 starts and 85 receptions for 705 yards and five touchdowns. He also participated in two playoff games with the Titans in 2017.
- The Berea, Ky., native attended the University of Tennessee (2007-10), where he tied a then-school record with 52 career games played, totaling 85 receptions for 956 yards and eight touchdowns.

# GRANT THORNE ASSISTANT STRENGTH AND CONDITIONING

Click For Complete Online Bio

- Grant Thorne was hired by the Titans as assistant strength and conditioning coach in 2024 after spending 11 years with the Green Bay Packers.
- ➤ From 2015 through 2023, Thorne was a strength and conditioning assistant with the Packers after spending 2013 and 2014 as a strength and conditioning consultant with the team.



- Prior to working in Green Bay, Thorne served as a sports performance coach at Purdue University (2011-14). He also served as an instructor for clinical students while working toward his master's degree in health and kinesiology sport performance, focusing on sports-science technology and methodology.
- In 2011, Thorne gained his initial collegiate coaching experience at Stanford University, where he served as an assistant performance coach for the Cardinal football and rugby teams.
- Thorne served as a performance and monitoring assistant for the New York Jets in 2010.
- A college running back, wide receiver and kick returner, Thorne played two seasons at Long Beach City College (2004-05) before finishing at Nicholls State University (2006-07).
- He played wide receiver in the Arena Football League before joining the Rugby Union's Sedgley Park Tigers as a winger. In 2009, he participated in the USA Eagles National Rugby Team selection camp at the Olympic training center in Chula Vista, Calif.
- He also served as an assistant performance coach for Everton Football Club of the English Premier League before returning to the United States in 2009 to serve as a performance coach at Velocity Sports Performance in Manhattan Beach, Calif.
- > He is a native of Tucson, Ariz.

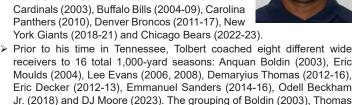


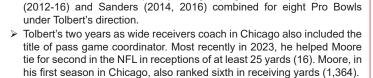


# **TYKE TOLBERT WIDE RECEIVERS**

Click For Complete Online Bio

- > Tolbert joined the Titans in 2024 with 30 prior years of coaching experience, including 21 seasons in the NFL.
- > He has coached wide receivers with the Arizona Cardinals (2003), Buffalo Bills (2004-09), Carolina Panthers (2010), Denver Broncos (2011-17), New

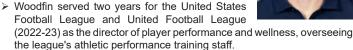




- > Tolbert's first professional coaching experience was with the NFL's Bill Walsh Minority Internship Program. He first interned with the Lions during training camp in 1997 before interning again in 2001 with the Cardinals.
- > Before establishing himself in the NFL, Tolbert began his coaching career as a graduate assistant at Louisiana State (1994) before moving on to Northeast Louisiana (1994, 1995-97), Ohio University (1995), Auburn (1998), Louisiana-Lafayette (1999-01) and Florida (2002).
- The Conroe, Texas, native was a wide receiver and three-year letterman at Louisiana State University (1986-90).

# **ZAC WOODFIN DIRECTOR OF SPORTS PERFORMANCE** Click For Complete Online Bio





- > Prior to his time with the USFL/UFL, Woodfin was the director of athletic performance at the University of Missouri (2020-21), the University of Kansas (2017-19) and the University of Southern Mississippi (2015-16).
- > Near the end of his time at Southern Miss, Woodfin was named interim director of athletics while the university conducted a search for its permanent director.
- In 2014, Woodfin served as the head strength and conditioning coach at his alma mater, the University of Alabama at Birmingham, where he won FootballScoop's Strength and Conditioning Coach of the Year award.
- > From 2011 to 2013, he received his first NFL coaching experience as an assistant strength and conditioning coach with the Green Bay Packers.
- A native of Prattville, Ala., Woodfin played linebacker at UAB and became the football program's all-time leading tackler (372 career tackles). He entered the NFL in 2005 as a rookie free agent with the Packers and also spent time with the New Orleans Saints (2005), Baltimore Ravens (2005-06) and Houston Texans (2007). He also played in NFL Europe for the Frankfurt Galaxy (2007). Woodfin started at linebacker for the Galaxy and helped lead the team to the 2007 World Bowl.
- In 2006, he got his start in the strength and conditioning field as an intern at UAB and then worked as a volunteer at the University of Alabama (2007) before becoming a performance specialist for three years at Athletes' Performance (2007-10), based in Los Angeles.
- > Woodfin graduated from UAB in 2007 with a bachelor's degree in exercise science and a concentration in fitness leadership. He is certified by the NSCA and USAW.



# **NISSAN STADIUM**

In 2015, the Titans and America Nissan North announced the formation of an exclusive naming-rights partnership that rebranded

# NISSAN STADIUM

Nashville's downtown stadium as Nissan Stadium.

Eight years later, on Nov. 17, 2023, the Titans and Nissan North America announced a new agreement: a 20-year, exclusive naming-rights partnership that brands the new Titans home venue as 'Nissan Stadium.'

Slated for completion in 2027, the new Nissan Stadium will host Titans home games, Tennessee State University football games, concerts, largescale events and other community events.

"This partnership is a natural extension of our already longstanding friendship with Nissan," said Burke Nihill, Titans President and CEO. "Our mission at the Titans is to Win. Serve, and Entertain. We pride ourselves on collaborating with organizations who love this city and state as much as we do, and for the past 40 years, Nissan has invested more than \$10.5 billion statewide, serving as a great example of an outstanding corporate steward and community advocate. We look forward to the continued positive impact of this relationship for the Titans organization and the City of Nashville."

'Since 2015 our fans and organization have called our home 'Nissan Stadium,' and we are proud to continue that tradition in the new stadium as we deepen and expand our relationship with them," said Titans Chief Revenue Officer Adam Nuse. "The new stadium will host the world's largest events, as well as serve as a community hub for our local neighbors. We're excited to have a partner like Nissan embark on this journey with us as we look towards the future.'

The partnership will feature dedicated areas in the new stadium for brand experiences and displays, innovative technology integration, and involvement in Titans broadcast platforms. Nissan also will support a to-bedetermined program in the Titans' ONE Community philanthropic platform, which reaches Nashville's most underrepresented and marginalized communities with a focus on three areas - Opportunity, Neighborhoods and

"Nissan Stadium is a centerpiece of the Nashville skyline and has become a household name in Middle Tennessee. It is important for Nissan to keep our name on the new stadium," said Jérémie Papin, chairperson, Nissan Americas. "As more people come to Nashville both to visit and to live in this wonderful city, Nissan Stadium is true showcase for our brand and for the career opportunities we've offered here for more than four decades. This partnership sends a strong message about the bright future for Nissan, the Titans, Nashville and the State of Tennessee."

Nissan's ever-growing footprint in Tennessee includes vehicle and powertrain manufacturing facilities in Smyrna and Decherd respectively, along with its North American headquarters in Franklin. Nissan is home to more than 11,000 employees across all three locations.

"Nissan has been a strong partner to middle Tennessee for four decades, and I'm thrilled that the Titans have united with a partner that invests in our community and its people," said Nashville Mayor Freddie O'Connell. "The familiarity and trust they've established with the Titans in the last eight years will undoubtedly be a great asset as we plan for the stadium's opening in 2027."









The new Nissan stadium will be built on the east side of the current stadium campus, along Nashville's East Bank. Features of the building include: a circular translucent roof; exterior porches with panoramic views of Nashville; improved sightlines for all spectators through a range of diverse seating experiences; and a 12,000 square foot community space available for use year-round. A waitlist for those interested in purchasing PSLs or suites is now open at <a href="NewNissanStadium.com">NewNissanStadium.com</a>.

#### Titans/Oilers all-time regular-season record by home venue:

Stadium	Seasons	W-L-T	Pct.
Jeppesen Stadium	1960-1964	25-11-0	.694
Rice Stadium	1965-1967	11-10-0	.524
Astrodome	1968-1996	113-103-2	.523
Liberty Bowl	1997	6-2-0	.750
Dudley Field (Vanderbilt Stadium)	1998	3-5-0	.375
Nissan Stadium	1999-2024	116-90-0	.563

# **NISSAN STADIUM RECORD WHEN...**

The Titans at Nissan Stadium (1999-present):

	Games	Record	Pct.	
Regular Season	206	116-90	.563	
Postseason	6	2-4	.333	
Combined	212	118-94	.557	
Record When	Reg Seas	on Play	offs.	

Record When	Reg. Season	Playoffs	
September	23-19		
October	28-22		
November	27-20		
December	34-28		
<u>January</u>	4-1	2-4	
Thursday	5-4		
Friday	0-1		
Saturday	2-2	2-2	
Sunday	101-80	0-2	
Monday	7-3		
Tuesday	1-0		
Against own division	45-37	0-1	
Against AFC	84-68	2-4	
Against NFC	32-22		
Overtime games	9-8	1-0	
In primetime	14-12		
Temperature 80+	8-8		
Temperature <40	10-11	1-2	
Titans score 20 points	96-35	2-0	
Titans score 30 points	39-6	1-0	
Titans allow <20 points	74-15	1-2	
Titans allow <10 points	17-0		
Titans net 300 yards	86-52	1-3	
Opponents net <300 yar	ds 55-15	1-2	
Titans commit 0 turnover	s 39-13		
Titans force 2 turnovers	73-26		

# TITANS/OILERS ALL-TIME RECORD

	W	L	Т	
Regular Season:	478	509	6	
Home	274	221	2	
Road	204	288	4	
As Titans (1999-present)	211	202	0	
As Oilers (1960-1998)	267	307	6	
Postseason:	17	23	0	
Home	6	7	0	
Road	11	15	0	
Super Bowl (XXXIV)	0	1	0	
As Titans (1999-present)	8	10	0	
As Oilers (1960-1998)	9	13	0	

**All-time playoff appearances by the Oilers/Titans:** 1960, 1961, 1962, 1967, 1969, 1978, 1979, 1980, 1987, 1988, 1989, 1990, 1991, 1992, 1993, 1999, 2000, 2002, 2003, 2007, 2008, 2017, 2019, 2020, 2021

**All-time division titles by the Oilers/Titans:** 1960, 1961, 1962, 1967, 1991, 1993, 2000, 2002, 2008, 2020, 2021

# **2024 DEFENSIVE RANKINGS**

2024 NFL leaders in total defense (yards allowed per game):

Tea	m	Opponent Yards Per Game	
1.	Philadelphia Eagles	273.1	
2.	Tennessee Titans	278.0	
3.	Houston Texans	288.0	
4.	Denver Broncos	289.4	
5.	Kansas City Chiefs	297.5	
6.	San Francisco 49ers	302.2	
7.	New York Jets	305.0	
8.	Pittsburgh Steelers	305.3	
9.	Miami Dolphins	308.0	
10	Minnesota Vikings	309.2	

# 2024 NFL leaders in passing defense (passing yards allowed per game):

	Opponent Passing							
Tea	m Yaı	rds Per Game						
1.	Tennessee Titans	164.6						
2.	Philadelphia Eagles	173.2						
3.	Houston Texans	174.7						
4.	New York Jets	174.9						
5.	New York Giants	184.2						
6.	Washington Commanders	184.4						
7.	Denver Broncos	190.7						
8.	San Francisco 49ers	197.2						
9.	Chicago Bears	197.4						
10.	Miami Dolphins	199.0						

#### Top third-down defenses in 2024:

Opponent 3rd Down										
Tea	ım	Attempts	Conversions	Percent						
1.	Detroit Lions	112	34	30.4%						
2.	Los Angeles Chargers	133	43	32.3%						
3.	Tennessee Titans	120	39	32.5%						
4.	Chicago Bears	125	41	32.8%						
5.	Cleveland Browns	127	42	33.1%						
6.	New York Giants	123	42	34.1%						
7.	Minnesota Vikings	128	44	34.4%						
8.	Philadelphia Eagles	121	42	34.7%						
9.	Pittsburgh Steelers	123	43	35.0%						
	Miami Dolphins	117	41	35.0%						






#### Fewest opponent first downs allowed per game in 2024:

		Opponent	Per	
Tea	m	1st Downs	Game	
1.	Philadelphia Eagles	167	16.7	
2.	Houston Texans	169	16.9	
3.	Pittsburgh Steelers	170	17.0	
4.	Chicago Bears	174	17.4	
5.	Cleveland Browns	175	17.5	
	New York Giants	175	17.5	
	Los Angeles Chargers	175	17.5	
	Minnesota Vikings	175	17.5	
9.	Tennessee Titans	178	17.8	
10.	Kansas City Chiefs	179	17.9	

#### Fewest yards per play allowed by defenses in 2024:

Tea	ım	Opp. Yards Per Play	
1.	Denver Broncos	4.6	
2.	Philadelphia Eagles	4.7	
3.	Tennessee Titans	4.8	
4.	New York Jets	4.9	
	Houston Texans	4.9	
6.	Minnesota Vikings	5.1	
	Kansas City Chiefs	5.1	
	San Francisco 49ers	5.1	
9.	Los Angeles Chargers	5.2	
	Pittsburgh Steelers	5.2	
	_		



Click to access the 2024 Titans Media Guide

# **KEY NUMBERS**

5

Permanent Titans captains elected by their teammates in 2024: quarterback Will Levis, center Lloyd Cushenberry III, defensive tackle Jeffery Simmons, linebacker Kenneth Murray Jr. and long snapper Morgan Cox.

7

Total trades made by the Titans in 2024.

7

Players on the 53-man roster acquired through trades (three) or waivers (four).

9

Tackles for loss by **Roger McCreary**, who leads all NFL defensive backs in 2024.

27

Players on the current Titans 53-man roster who have been added since the end of the 2023 season (as of Nov. 17).

46.5

Career sacks by outside linebacker **Harold Landry III**, who has moved into ninth place on the franchise's all-time career sack list.

52.5

League-leading gross punting average by **Ryan Stonehouse** since he entered the NFL in 2022. In 2022 and 2023, Stonehouse recorded the NFL's top two single-season gross punting averages in NFL history (53.1 in 2022 and 2023).

65

Seasons by the Titans franchise, including 2024. It is the 26th campaign as the Titans after 39 seasons as the Oilers.

95.6

Percentage on field goals by Titans kicker **Nick Folk** since the start of the 2023 season (43 of 45). Folk's percentage in that time period ranks first in the NFL.

98

Yards on a touchdown pass from **Will Levis** to **Nick Westbrook-Ikhine** in Week 11 against Minnesota. The touchdown tied for the longest completion in team annals and tied for the second-longest play from scrimmage in franchise history.

164.6

Average opponent passing yards allowed per game by the Titans through their first 10 games of the 2024 season. They rank first in the NFL in passing defense.

278.0

Average total yards allowed per game by the Titans defense through the first 10 games of the 2024 season. They rank second in the NFL in total defense.

400

Receiving yards by **Calvin Ridley** on 27 receptions in the past five weeks, His yardage total ranks third in the NFL during that span.







No.	Name	Ht	Wt	Exp	College
8	Levis, Will	6-4	229	2	Kentucky
11	Rudolph, Mason	6-5	235	7	Oklahoma State

# #8 • QB WILL LEVIS

6-4, 229, 2nd Year/2nd with Titans, Kentucky Click for complete bio

Quarterback **Will Levis** was selected by the Titans in the second round (33rd overall) of the 2023 NFL Draft. He was the fourth quarterback chosen in the draft after the Titans traded up in the second round to select him.



In his debut season, Levis recorded starts in all nine games in which he appeared, becoming the

third rookie quarterback in franchise history to start at least nine games. Only **Vince Young** (13 starts in 2006) and **Marcus Mariota** (12 starts in 2015) preceded him in the accomplishment. Levis' rookie passing totals included 255 attempts, 149 completions, 1,808 yards, eight touchdowns and four interceptions. His 84.2 passer rating was the second best in franchise history by a rookie quarterback (91.5 by Mariota in 2015), and the number also ranked first in NFL history among second-round quarterbacks in their rookie season (minimum 200 attempts). Levis had an additional 57 yards and a touchdown rushing.

Prior to entering the NFL, Levis spent two seasons at the University of Kentucky after transferring from Penn State. In four combined college seasons, he appeared in 39 games with 26 starts. He completed 479 of his 738 passes (64.9 percent) for 5,876 yards with 46 touchdowns and 25 interceptions. He also rushed for 742 yards and 17 touchdowns.

At Kentucky, Levis went 17-7 as a starter, tying Terry Wilson for the second-most quarterback wins since 1993. The two-time team captain completed 418 of 636 passes for 5,233 yards with 43 passing touchdowns and 11 rushing scores for the Wildcats. His six 300-yard passing games were the fourth-most in school history.

As a senior in 2022, he started 11 games at quarterback and connected on 185 of 283 passes for 2,406 yards with 19 passing scores, while ranking fourth in the SEC in pass efficiency (151.9). He finished fifth in the SEC with 19 passing scores.

As a junior in 2021, he transferred from Penn State to Kentucky and started in all 13 games, helping to lead UK to 10 wins for the fourth time in school history. He totaled 3,203 yards total offense, becoming the seventh player in school history to reach 3,000 yards of total offense in a season. He was 233-of-353 passing for 2,826 yards and 24 touchdowns, and he also registered 107 rushes for 376 yards and a team-high tying nine rushing touchdowns.

He is a native of Madison, Conn.

- ➤ At Chicago (9/8), in his first Week 1 start and his 10th career start, completed 19 of 32 passes for 127 yards and a touchdown with two interceptions. He added 36 rushing yards on four carries. In the second quarter, he converted a third-and-15 with a 22-yard pass to Calvin Ridley and tossed a 17-yard touchdown pass to Chig Okonkwo. It was his ninth career touchdown pass.
- > Against the New York Jets (9/15), completed 19 of 28 passes for 192 yards with one touchdown and one interception (84.2 passer rating). His 67.9 completion percentage set a career high (min. 20 attempts). He added a career-high 38 rushing yards on four attempts, marking the second consecutive week he posted a career high in rushing. In the first half, he completed 11 of 13 passes, and his 84.6 first-half completion percentage was the second-highest mark of his career (88.9 against Houston, Dec. 17, 2023) through 11 starts. In the second quarter, he converted a third-and-

- three with a 22-yard pass to Tony Pollard. In the third quarter, his careerlong 21-yard rushing attempt converted a third-and-one. Also in the third quarter, he completed a 40-yard touchdown pass to Calvin Ridley for his second touchdown pass of the season.
- Against Green Bay (9/22), completed 26 of 34 passes for 260 yards with two touchdowns and two interceptions. His 26 completions were a career high, and his 76.5 completion percentage established a new career high (minimum of 20 pass attempts). His completion percentage also tied Ken Stabler (Sept. 28, 1980 at Cincinnati) for fourth place in franchise history in a game in which a quarterback attempted at least 34 passes behind only Steve McNair (79.4 against Jacksonville on Nov. 4, 2001), Warren Moon (78.9 against Detroit on Nov. 5, 1989) and Neil O'Donnell (77.5 against Cleveland on Sept. 19, 1999). His 92.8 passer rating ranked second in his career in a game with at least 20 attempts. Levis tallied his third career game with two or more touchdown passes. On the team's opening offensive series, he completed a 23-yard pass to Josh Whyle on the first play of the game, added a 20-yard pass to Tyler Boyd, and completed a one-yard touchdown pass to Nick Vannett. In the third quarter, he completed a screen pass for 29 yards to Tyjae Spears, and later on the same drive, he completed an 11-yard touchdown pass to DeAndre Hopkins. > At Miami (9/30), completed three of four passes for 25 yards with one
- ➤ At Miami (9/30), completed three of four passes for 25 yards with one interception before leaving the game in the first quarter with a right shoulder injury. He added five yards on two rushing attempts.
- ➤ Against Indianapolis (10/13), completed 16 of 27 passes for 95 yards with one touchdown and one interception, and he added three rushing attempts for 15 yards. In the first quarter, he tossed a nine-yard touchdown pass to Nick Westbrook-Ikhine to register his 13th career touchdown pass (fifth in 2024). He found DeAndre Hopkins for a 23-yard gain in the second quarter.
- > At Buffalo (10/20), at Detroit (10/27) and against New England (11/3), he was inactive with a right shoulder injury.
- > At the Los Angeles Chargers (11/10), he returned to the starting lineup after missing three games with a shoulder injury. He completed 18 of 23 passes for 175 yards with two touchdowns and no interceptions. His 78.3 completion percentage established a career high, and his 127.4 passer rating ranked second in his career in a game with at least 20 attempts. In the first quarter, he completed a 41-yard touchdown pass to Calvin Ridley—the fourth-longest touchdown pass of his career, and he added a 15-yard touchdown toss to Ridley in the fourth quarter. It was his fourth career game with at least two touchdown passes. He added a career-high 41 yards on five rushing attempts.







	Will Levis	' Career	Regular	Season	Statistics:
--	------------	----------	---------	--------	-------------

					P	assing											R	ushing		
Year	G	S	Att	Cmp	Pct	Yds	Yd/Att	TD	TD%	Int	Int%	Lg	Sack	Lost	Rate	Att	Yds	Avg	Lg	TD
2023	9	9	255	149	58.4	1,808	7.1	8	3.1	4	1.6	61t	28	185	84.2	25	57	2.3	11	1
2024	7	7	179	118	65.9	1,169	6.5	8	4.5	8	4.5	98t	27	153	80.5	28	165	5.9	21	0
Totals	16	16	434	267	61.5	2,977	6.9	16	3.7	12	2.8	98t	55	338	82.7	53	222	4.2	21	1

Levis' Regular Season Single-Game Highs:

Attempts - 39 (Twice, last at Tampa Bay, 11/12/23)

Completions - 26 vs. Green Bay (9/22/24) Passing Yards - 327 at Miami (12/11/23) Touchdown Passes - 4 vs. Atlanta (10/29/23)

Passer Rating (min. 20 att.) - 130.5 vs. Atlanta (10/29/23)

Long Completion - 98t vs. Minnesota (11/17/24) Completion Percentage - 78.3 at L.A. Chargers (11/10/24) Rushing Attempts - 7 (Twice, last vs. Minnesota, 11/17/24)

Rushing Yards - 41 at L.A. Chargers (11/10/24) Long Rush - 21 vs. N.Y. Jets (9/15/24)

Rushing Touchdowns - 1 vs. Houston (12/17/23)

> Against Minnesota (11/17), completed 17 of 31 passes for 295 yards with one touchdown and one interception (84.7 passer rating). His 9.52 yards per pass attempt set a career high, and his 17.4 yards per completion set a career high and tied for the fifth-highest average in the NFL in 2024 in a game in which a quarterback attempted at least 20 passes. He tied his career high with three completions of at least 25 yards, and he also tied his career high with seven rushing attempts for a total of 18 yards. In the third quarter, he completed a career-long 98-yard touchdown pass to Nick Westbrook-Ikhine. It tied for the longest pass in franchise history, matching Jacky Lee's 98-yard touchdown pass to Willard Dewveall against San Diego on Nov. 25, 1962. It also tied Lee's pass to Dewveall for the second-longest play from scrimmage in franchise history behind Derrick Henry's 99-yard touchdown run against Jacksonville on Dec. 6, 2018. His 98-yard touchdown pass was the longest in the NFL in 2024 (through Nov. 17) and the league's longest pass since Buffalo's Josh Allen completed a 98-yard touchdown pass to Gabe Davis against Pittsburgh on Oct. 9, 2022. The 98-yard touchdown pass was the 25th pass in NFL history of either 98 yards (12 times) or 99 yards (13). In the first quarter, he helped convert a third-and-nine with a 21-yard pass to Calvin Ridley. On the final play of the third quarter, he helped convert a third-and-11 with a 33-yard connection with Bryce Oliver.

# SECOND-ROUND QUARTERBACKS

From the first common draft in 1967 to 2023, there were 63 quarterbacks selected in the second round of the NFL Draft. Among those with at least 200 passing attempts in their rookie season, Titans quarterback Will Levis delivered the highest passer rating. Levis was 149-of-255 passing for 1,808 yards with eight touchdowns and four interceptions, amounting to an 84.2 passer rating. The previous leader was Charlie Batch, who had an 83.5 passer rating as a rookie with the Detroit Lions in 1998.

Levis' 58.4 completion percentage also ranked as the best of any second-rounder in his rookie campaign. Former Cincinnati Bengals quarterback Andy Dalton previously held the top spot with a 58.1 completion percentage as a rookie in 2011.

#### Best passer rating by second-round rookies, 1967-2023 (minimum 200 attempts): Diak

				FICK							
Play	er	Team	Year	(Rnd 2)	Att	Cmp	Pct	Yards	TD	INT	Rtg
1.	Will Levis	Ten	2023	33	255	149	58.4	1,808	8	4	84.2
2.	Charlie Batch	Det	1998	60	303	173	57.1	2,178	11	6	83.5
3.	Andy Dalton	Cin	2011	35	516	300	58.1	3,398	20	13	80.4
4.	Derek Carr	Oak	2014	36	599	348	58.1	3,270	21	12	76.6
5.	Jake Plummer	Ari	1997	42	296	157	53.0	2,203	15	15	73.1
6.	Tony Banks	StL	1996	42	368	192	52.2	2,544	15	15	71.0
7.	Geno Smith	NYJ	2013	39	443	247	55.8	3,046	12	21	66.5
8.	Dennis Shaw	Buf	1970	30	321	178	55.5	2,507	10	20	65.3
9.	DeShone Kizer	Cle	2017	52	476	255	53.6	2,894	11	22	60.5
10.	Neil Lomax	StL	1981	33	236	119	50.4	1,575	4	10	59.9

# YARDS PER COMPLETION

Will Levis averaged 12.13 yards per completed pass in 2023, accounting for 1,808 yards on 149 completions. His average per completion ranked fourth in the NFL for the 2023 season behind only San Francisco's Brock Purdy (13.90), Houston's C.J. Stroud (12.88) and the Los Angeles Rams' Matthew Stafford (12.16).

# Most average yards per completion in 2023:

						raras/
Play	/er	Team	Att	Cmp	Yards	Cmp
1.	Brock Purdy	San Francisco	444	308	4,280	13.90
2.	C.J. Stroud *	Houston	499	319	4,108	12.88
3.	Matthew Stafford	LA Rams	521	326	3,965	12.16
4.	Will Levis *	Tennessee	255	149	1,808	12.13
5.	Lamar Jackson	Baltimore	457	307	3,678	11.98
6.	Tua Tagovailoa	Miami	560	388	4,624	11.92
7.	Desmond Ridder	Atlanta	388	249	2,836	11.39
8.	Jake Browning	Cincinnati	243	171	1,936	11.32
9.	Justin Fields	Chicago	370	227	2,562	11.29
10.	Jared Goff	Detroit	605	407	4,575	11.24

\* Rookie

# WILL LEVIS' STARTING RECORD WHEN ...

Record When Levis	2024	2023	Career
Starts at quarterback	1-6	3-6	4-12
Starts vs. division opponents	0-1	0-4	0-5
Passes for 300 or more yards	0-0	1-0	1-0
Completes 1 or more TD passes	0-6	2-2	2-8
Completes 2 or more TD passes	0-2	1-1	1-3
Completes 3 or more TD passes	0-0	1-0	1-0
Starts and passes for no INTs	0-1	2-3	2-4
Completes 70.0% of his passes	1-2	0-1	1-3
Has a passer rating of 80.0+	0-4	3-2	3-6
Has a passer rating of 90.0+	0-2	1-1	1-3
Has a passer rating of 100.0+	0-1	1-1	1-2
Sacked 0 times	1-1	0-0	1-1
Rushes for 1 or more TDs	0-0	0-1	0-1
Rushes for 2 or more TDs	0-0	0-0	0-0
Rushes and Passes for 1 TD	0-0	0-0	0-0

# **ROOKIE QBs, FRANCHISE HISTORY**

In 2023, **Will Levis** became the third rookie quarterback in franchise history to start at least nine games, joining **Marcus Mariota** (12 in 2015) and **Vince Young** (13 in 2006).

Levis finished his rookie campaign with an 84.2 passer rating, which ranked second in franchise history by a rookie signal caller. Only Mariota (91.5) fared better in his debut season.

Rookie starting quarterbacks, franchise history (by passer rating):

		Season								
Nam	ne	(Round)	G/S	W-L	Att	Cmp	Yards	TD	INT	Rtg
1.	Marcus Mariota	2015 (1)	12/12	3-9	370	230	2,818	19	10	91.5
2.	Will Levis	2023 (2)	9/9	3-6	255	149	1,808	8	4	84.2
3.	Zach Mettenberger	2014 (6)	7/6	0-6	179	107	1,412	8	7	83.4
4.	Steve McNair	1995 (1)	4/2	2-0	80	41	569	3	1	81.7
5.	Jacky Lee	1960 (-)	14/3	2-1	77	41	842	5	6	81.2
6.	Vince Young	2006 (1)	15/13	8-5	357	184	2,199	12	13	66.7
7.	Brent Pease	1987 (11*	7/3	2-1	113	56	728	3	5	60.6
8.	Dan Pastorini	1971 (1)	14/8	4-4	270	127	1,702	7	21	43.8
9.	Malik Willis	2022 (3)	8/3	1-2	61	31	276	0	3	42.8
10.	Rusty Smith	2010 (6)	2/1	0-1	40	20	200	0	4	25.0
11.	Bob Davis	1967 (2)	2/2	1-0-1	19	9	71	0	2	17.5
12.	Lynn Dickey	1971 (3)	7/2	0-1-1	57	19	315	0	9	13.3

<sup>\*</sup> with Minnesota

# **EXPLOSIVE PASSING, 2023 WEEKS 8-18**

After **Will Levis** stepped into the starting lineup on Oct. 29, 2023 against the Atlanta Falcons, he totaled 32 completions of at least 20 yards in the nine games he played. Among all NFL quarterbacks, his 32 such completions from Week 8 to Week 18 ranked seventh in the NFL and second among all rookies behind only Houston's **C.J. Stroud** (41).

Most completions of 20-plus yards in 2023, Weeks 8-18:

Pla	yer	Team 2	20+ Yard Completions				
1.	Brock Purdy	San Francisco 49ers	49				
2.	Dak Prescott	Dallas Cowboys	44				
3.	Jordan Love	Green Bay Packers	41				
	Baker Mayfield	Tampa Bay Buccane	ers 41				
	C.J. Stroud *	Houston Texans	41				
6.	Jared Goff	Detroit Lions	37				
7.	Will Levis *	Tennessee Titans	32				
8.	Josh Allen	Buffalo Bills	31				
	Matthew Stafford	Los Angeles Rams	31				
	Tua Tagovailoa	Miami Dolphins	31				
	Trevor Lawrence	Jacksonville Jaguars	31				

<sup>\*</sup> Rookie



# **#11 • OB MASON RUDOLPH**

6-5, 235, 7th Year/1st with Titans, Oklahoma State Click for complete bio

**Mason Rudolph** is in his seventh NFL season and his first campaign with the Titans. He was signed as an unrestricted free agent on March 15, 2024.

Rudolph joined the Titans after spending his first six seasons with the Pittsburgh Steelers. In 21 games during his time in Pittsburgh, he started at

13 times, throwing for 3,085 yards and 19 touchdowns with a completion percentage of 63.5.

In 2023, Rudolph started three games during the regular season, passing for 719 yards and three touchdowns. He also started Pittsburgh's playoff game at Buffalo.

In 2019, in relief of the injured Ben Roethlisberger, he went 5-3 as Pittsburgh's starter while throwing for 1,765 yards and 13 touchdowns in 10 total games played.

Rudolph was originally drafted by the Steelers in the third round (76th overall) of the 2018 NFL Draft.

In four seasons at Oklahoma State (2014-17), led the Cowboys to a 32-9 record as a starter to become the winningest quarterback in school history. His 13,618 career passing yards ranked fourth in Big-12 history and he was the recipient of the 2017 Johnny Unitas Golden Arm Award, awarded to the top upperclassmen quarterback in the country.

He is a native of Rock Hill, S.C.

- ➤ At Miami (9/30), made his Titans debut. After entering the game in the first quarter when starter Will Levis exited with a shoulder injury, he completed nine of 17 pass attempts for 85 yards. He directed seven total scoring drives—five field goals and two touchdowns. In the second quarter, he completed a 27-yard pass to Tyler Boyd to set up a field goal as time expired in the first half.
- > At Buffalo (10/20), registered his 14th career start and his first start since joining the Titans as an unrestricted free agent during the 2024 offseason. He completed 25 of 40 attempts for 215 yards with one touchdown and one interception (74.5 passer rating) and added five rushing attempts for 13 yards. His 25 completions and his 40 passing attempts were the third-highest single-game totals of his career. In the first quarter, he found Chig Okonkwo for a 26-yard connection. In the second quarter, he engineered an eight-play, 75-yard drive that culminated with his four-yard touchdown pass to Nick Westbrook-Ikhine. He later completed a 33-yard pass to Calvin Ridley on the final play of the first half.
- > At Detroit (10/27), started for the second consecutive week and completed 22 of 38 passes for 266 yards and one touchdown with two interceptions. His 266 passing yards in a game ranked fourth in his career. He added 29 rushing yards and a touchdown on four rushing attempts. In the first quarter, he found Josh Whyle for a 33-yard completion, and later on the same drive, he completed a 26-yard pass to Calvin Ridley and then rushed for an 11-yard score. It was his first career rushing touchdown. He also completed a 47-yard pass to Ridley in the first quarter.
- > Against New England (11/3), started for the third consecutive week and earned his first win as a Titans starting quarterback. He completed 20 of 33 passes for 240 yards with two touchdowns and one interception, and his 90.5 passer rating was the seventh-best figure of his career in a game with 20 or more attempts. His two touchdown passes tied his career high, which he reached for the seventh time. He added 19 rushing yards on four attempts, including a 13-yard run for a first down on third-and-12 in the first quarter. In the first quarter, he tossed a nine-yard touchdown pass to Nick Vannett to cap the first drive of the game. In the fourth quarter, he connected with Nick Westbrook-Ikhine for a go-ahead six-yard touchdown pass. In overtime, he registered his third career game-winning drive and his first as a member of the Titans. During the overtime series, he completed two of his three passes for 30 yards, connecting with Calvin Ridley on gains of 16 and 14 yards.







# Rudolph's Career Regular Season Passing Statistics (2018-23 with Pittsburgh):

Year	G	GS	Att	Cmp	Pct	Yds	TD	Int	Lg S	ack	Rate
2018	0	0	0	0	-	0	0	0	-	0	-
2019	10	8	283	176	62.2	1,765	13	9	76t	15	82.0
2020	5	1	43	25	58.1	324	2	1	47	1	87.7
2021	2	1	58	35	60.3	277	1	1	36	0	70.8
2022	0	0	0	0	-	0	0	0	-	0	-
2023	4	3	74	55	74.3	719	3	0	86t	6	118.0
2024	4	3	128	76	59.4	806	4	4	47	6	75.2
Totals	25	16	586	367	62.6	3,891	23	15	86t	28	84.4

# Rudolph's Career <u>Postseason</u> Passing Statistics (2018-23 with Pittsburgh):

Year	G	GS	Att	Cmp	Pct	Yds	TD	Int	Lg S	ack	Rate
2023	1	1	39	22	56.4	229	2	1	33	1	80.0
Totals	1	1	39	22	56.4	229	2	1	33	1	80.0

#### Rudolph's Regular Season Single-Game Highs:

Attempts - 50 vs. Detroit (11/14/21) Completions - 30 vs. Detroit (11/14/21) Passing Yards - 315 at Cleveland (1/3/21)

Touchdown Passes - 2 (Seven times, last vs. New England, 11/3/24)

Long Completion - 86t vs. Cincinnati (12/23/23) Completion Percentage - 90.0 at Baltimore (1/6/24) Passer Rating - 124.6 vs. Cincinnati (9/30/19) Rushing Yards - 36 vs. Detroit (11/14/21)

#### **Playoff Single-Game Highs**

Attempts - 39 at Buffalo (1/15/24)
Completions - 22 at Buffalo (1/15/24)
Passing Yards - 229 at Buffalo (1/15/24)
Touchdown Passes - 2 at Buffalo (1/15/24)
Long Completion - 33 at Buffalo (1/15/24)
Completion Percentage - 56.4 at Buffalo (1/15/24)
Passer Rating - 80.0 at Buffalo (1/15/24)

Rushing Yards - 16 at Buffalo (1/15/24)



No.	Name	Ht	Wt	Exp	College
36	Chestnut, Julius	5-11	228	3	Sacred Heart
25	Kelley, Joshua	5-11	212	5	UCLA
20	Pollard, Tony	6-0	209	6	Memphis
2	Spears, Tyjae	5-11	195	2	Tulane

# **#20 • RB TONY POLLARD**

6-0, 209, 6th Year/1st with Titans, Memphis Click for complete bio

Running back **Tony Pollard** is in his sixth NFL season and his first campaign with the Titans. The Memphis native was signed as an unrestricted free agent on March 14, 2024.

Prior to joining the Titans, Pollard spent five seasons (2019-23) with the Dallas Cowboys, who selected him in the fourth round (128th overall) of the



2019 NFL Draft. During his time in Dallas, he appeared in 79 games with 23 starts, totaling 3,621 rushing yards and 23 touchdowns on 762 carries. With an additional 176 receptions for 1,319 yards and five receiving touchdowns, he reached 1,000 scrimmage yards in each of his final three years in Dallas while also returning 63 kickoffs for 1,500 yards, including one return for a score.

In 2023, his first season as the lead running back in Dallas, Pollard started all 17 games for the first time in his career and led the team with 1,005 rushing yards on a career-high 252 carries (4.0 avg.) with six touchdowns.

In 2022, he set career marks with 193 carries for 1,007 yards and nine scores, averaging 5.2 yards-per-carry to rank third in the NFL and earn his first Pro Bowl nod.

At the University of Memphis, he played in 40 games at running back and wide receiver, amassing 2,233 yards and 18 touchdowns on offense. He also averaged 30.1 yards per kickoff return and tied an NCAA record with seven kickoff returns for touchdowns.

- ➤ At Chicago (9/8), started in his Titans debut and led the team with 82 rushing yards and a touchdown on 16 carries. He added 12 yards on three receptions to give him 94 scrimmage yards in the contest. In the first quarter, he rushed for a 14-yard gain, and later during the same drive, he crossed the goal line on a 26-yard run. It was his 24th career touchdown run and his 30th total career touchdown (five receiving, one kickoff return). He totaled 54 yards on four carries during the scoring drive. During the contest, he reached 5,000 career scrimmage yards.
- ➤ Against the N.Y. Jets (9/15), led the team with 102 scrimmage yards on 22 total touches. He rushed for a team-high 62 yards on 17 attempts and added 40 receiving yards on a team-high five catches. In the second quarter, he converted a third-and-three with a 22-yard reception.
- > Against Green Bay (9/22), led the team with six carries and 14 rushing yards and added three receptions for 15 yards.
- ➤ At Miami (9/30), led the team with 108 scrimmage yards, including 88 rushing yards on 22 carries and 20 yards on a pair of receptions. It was his 18th career game with a minimum of 100 scrimmage yards. His 22 carries tied for the third-highest total of his career. In the fourth quarter, he scored his 25th career rushing touchdown (second of 2024) on a four-yard run. In the third quarter, he rushed for a 41-yard gain to help set up a touchdown on the ensuing play. It was his eighth career carry of 40-plus yards. He added a 16-yard reception in the second quarter.
- ➤ Against Indianapolis (10/13), led the offense with 93 yards and one score on 17 rushing attempts. On third-and-19 in the second quarter, he scored a touchdown on a 23-yard run. He became the third NFL player in 2024 with two (or more) rushing touchdowns of 20-plus yards, joining Derrick Henry and Kenneth Walker III.





- > At Buffalo (10/20), recorded a team-high 61 yards on 16 rushing attempts, including a 14-yarder. He added four yards on a pair of receptions. ➤ During the contest, he reached 4,000 rushing yards for his career (4,021). For the first time in his career, he reached 400 rushing yards within his team's first six games of the season.
- > At Detroit (10/27), totaled 94 rushing yards on 20 attempts and added three receptions for 23 yards. He totaled 117 scrimmage yards, reaching 100 scrimmage yards in a game for the 19th time in his career. His 117 scrimmage yards amounted to the ninth-best total of his career. He hit the 20-carry mark for the sixth time in his career. In the first quarter, he rushed for a 17-yard gain. He logged his fourth consecutive game with at least 60 rushing yards, which matched the second-longest such streak of his career (six games in 2022; four games in 2021).
- > Against New England (11/3), led the team with a career-high 28 carries for 128 yards, achieving his eighth career 100-yard rushing game. His yardage total was the third-best of his career and his best number in 2024 through eight games. He added 26 yards on three receptions to give him 154 scrimmage yards, which was the second-best scrimmage yard total of his career. It was his second consecutive game with at least 100 scrimmage yards and fourth such performance of 2024, matching his total from 2023. His four such performances in 2024 matched his total from 2023 with the Cowboys. He hit the 600-yard rushing mark (622), reaching the plateau within his team's first eight games for the first time in his career. He joined Chris Johnson and DeMarco Murray as the only players in the franchise's Titans era (1999 to present) to reach at least 500 rushing yards and 100 receiving yards in their first eight games with the team. In the first quarter, he gained 32 yards on a carry to help set up a touchdown on the next play. > At the Los Angeles Chargers (11/10), rushed for 44 yards on nine carries and added 19 yards on four receptions. He picked up 15 yards on a rushing attempt in the second quarter.

> Against Minnesota (11/17), rushed nine times for 15 yards and added 14 yards on a pair of receptions.

<b>Pollard's Career</b>	Regular Season	1 Statistics	(Dallas 20	19-23):
-------------------------	----------------	--------------	------------	---------

Year	GP	GS	Att	Yds	Avg	Lg	TD	Rec	Yds	Avg	Lg	TD
2019	15	0	86	455	5.3	44t	2	15	107	7.1	21t	1
2020	16	2	101	435	4.3	42t	4	28	193	6.9	30	1
2021	15	0	130	719	5.5	58t	2	39	337	8.6	32	0
2022	16	4	193	1,007	5.2	57t	9	39	371	9.5	68t	3
2023	17	17	252	1,005	4.0	31	6	55	311	5.7	60	0
2024	10	10	160	681	4.3	41	3	30	168	5.6	22	0
Totals	89	33	922	4,302	4.7	58t	26	206	1,487	7.2	68t	5

#### Pollard's Career Postseason Statistics (Dallas 2019-23):

Year	GP	GS	Att	Yds	Avg	Lg	TD	Rec	Yds	Avg	Lg	TD
2021	1	0	4	14	3.5	8	0	2	12	6.0	10	0
2022	2	0	21	99	4.7	18	0	5	23	4.6	8	0
2023	1	1	15	56	3.7	11	1	7	29	4.1	9	0
Totals	4	1	40	169	4.2	18	1	14	64	4.6	10	0

#### Pollard's Regular Season Single-Game Highs:

Rushes - 28 vs. New England (11/3/24)

Rushing Yards - 131 (Twice, last vs. Chicago 10/30/22) Long Rush - 58t at New Orleans (12/2/21)

Touchdowns - 3 vs. Chicago (10/30/22)

Receptions - 7 (Twice, last vs. Philadelphia 12/10/23)

Receiving Yards - 109 at Minnesota (11/20/22)

Long Reception - 68t at Minnesota (11/20/22)

Receiving Touchdowns - 2 at Minnesota (11/20/22)

#### Pollard's Postseason Single-Game Highs:

Rushes - 15 (Twice, last vs. Green Bay 1/14/24)

Rushing Yards - 77 at Tampa Bay (1/16/24)

Long Rush - 18 at Tampa Bay (1/16/23)

Touchdowns - 1 vs. Green Bay (1/14/24) Receptions - 7 vs. Green Bay (1/14/24)

Receiving Yards - 29 vs. Green Bay (1/14/24)

Long Reception - 10 vs. San Francisco (1/16/22)



# RB SCRIMMAGE YARDS, 2021-2024

Tony Pollard signed with the Titans as an unrestricted free agent in 2024 after beginning his career with the Dallas Cowboys. Since 2021, he ranks near the top of the NFL in scrimmage yards among running backs.

Most scrimmage yards among running backs, 2021-24:

		Rushing	Receiving	Scrimmage	
Play	/er	Yards	Yards	Yards	
1.	Derrick Henry	4,827	862	5,689	
2.	Josh Jacobs	4,168	1,230	5,398	
3.	Alvin Kamara	3,271	1,838	5,109	
4.	Saquon Barkley	4,004	1,091	5,095	
5.	Najee Harris	3,977	1,048	5,025	
6.	Joe Mixon	3,708	1,290	4,998	
7.	Austin Ekeler	2,787	2,149	4,936	
8.	Christian McCaffrey	3,158	1,743	4,901	
9.	Jonathan Taylor	4,086	767	4,853	
10.	Tony Pollard	3,412	1,187	4,599	

# **#2 • RB TYJAE SPEARS**

5-11, 195, 2nd Year/2nd with Titans, Tulane Click for complete bio

Running back Tyjae Spears was selected by the Titans in the third round (81st overall) of the 2023 NFI Draft

As a rookie, Spears did not miss a game and registered one start. He carried the ball 100 times for 453 yards and two touchdowns, and he added

52 receptions for 385 yards and one score. His 838 scrimmage yards ranked seventh in franchise history among rookie running

backs, and the total also placed fourth among rookie running backs in 2023 behind Atlanta's Bijan Robinson, Detroit's Jahmyr Gibbs and Miami's De'Von Achane. Spears became the franchise's first rookie running back with at least 50 receptions since Sid Blanks in 1964 (56).

Spears spent four years at Tulane (2019-22) prior to entering the NFL. He appeared in 33 games with 20 starts at running back for the Green Wave, totaling 2,910 yards and 31 touchdowns on 427 carries with an additional 48 receptions for 564 yards and three scores. He ended his career as the school's all-time leader in yards per carry (6.8), tied for second in 100-yard rushing games (15), tied for third in rushing touchdowns (31), fourth in rushing yards per game (85.6) and sixth in rushing yards (2,910) and total touchdowns (34). His 6.8 yards per carry from 2019 to 2022 ranked second in the FBS behind only Alabama-Birmingham running back DeWayne McBride's 7.3-yard average (minimum 400 attempts).

As a junior in 2022, he started all 14 games for the Green Wave, totaling 1,581 yards and 19 touchdowns on 229 rushing attempts and





adding 22 receptions for 256 yards and two touchdowns. He tied for the national lead with 21 total touchdowns and tied for third in the country with 19 rushing touchdowns, a total that ranked second in Tulane single-season history. His 1,581 rushing yards led the conference and made up the Green Wave's all-time second-highest single-season total. His nine 100-yard rushing games included eight consecutive such efforts to finish the season. He was named the American Athletic Conference Offensive Player of the Year and also earned first-team All-AAC honors. His efforts helped Tulane earn a 12-2 record and win an American Athletic Conference title.

He is a native of Ponchatoula, La.

#### 2024 Game Notes:

- > At Chicago (9/8), totaled 21 yards on four rushing attempts and added 11 yards on a team-high four receptions.
- > Against the N.Y. Jets (9/15), rushed for 20 yards on six carries and added 11 yards on a pair of receptions before leaving the game late in the second quarter. He also returned one kickoff for 22 yards.
- > Against Green Bay (9/22), caught four passes for 54 yards and added two carries for seven yards. In the third quarter, he took a screen pass and went 29 yards, and in the fourth quarter, he turned a short pass into a 16-yard gain.
- > At Miami (9/30), rushed for 39 yards and a touchdown on 15 carries. In the third quarter, he scored on a seven-yard run. It was his third career rushing touchdown and his first of 2024. He also reached 1,000 career scrimmage yards (1,001).
- > Against Indianapolis (10/13), rushed for 27 yards on six attempts before exiting the game in the second half with a hamstring injury.
- > At Buffalo (10/20), at Detroit (10/27) and against New England (11/3), he was inactive with a hamstring injury.
- > At the Los Angeles Chargers (11/10), led the team with 47 rushing yards on seven attempts. He added four total yards on three receptions. On the final play of the first half, he rushed for 19 yards.
- > Against Minnesota (11/17), rushed three times for no yards and added eight yards on two receptions before leaving the game in the fourth quarter to be evaluated for a concussion.

#### Spears' Career Regular Season Statistics:

Year	GP	GS	Att	Yds	Avg	Lg	TD	Rec	Yds	Avg	Lg	TD
2023	17	1	100	453	4.5	23	2	52	385	7.4	48	1
2024	7	0	43	161	3.7	19	1	17	88	5.2	29	0
Totals	24	1	143	614	4.3	23	3	69	473	6.9	48	1

#### Spears' Regular Season Single-Game Highs:

Rushing Attempts - 16 vs. Indianapolis (12/3/23)

Rushing Yards - 75 vs. Indianapolis (12/3/23)

Long Rush - 23 vs. Atlanta (10/29/23)

Rushing Touchdowns - 1 (Three times, last at Miami, 9/30/24)

Receptions - 6 at Miami (12/11/23)

Receiving Yards - 89 at Miami (12/11/23)

Long Reception - 48 vs. Baltimore (10/15/23)

Receiving Touchdowns - 1 vs. Jacksonville (1/7/24)



# SCRIMMAGE YARDS, 2023 ROOKIE RBs

Titans running back **Tyjae Spears** was the fifth of 19 running backs selected in the 2023 NFL Draft. As a rookie, Spears totaled 838 scrimmage yards, including 453 rushing yards and 385 receiving yards. His scrimmage yardage total ranked fourth in the league among rookie running backs behind **Bijan Robinson** (1,463), **Jahmyr Gibbs** (1,261) and **De'Von Achane** (997).

Most scrimmage yards by rookie running backs in 2023:

			Round	Rush	Rec	Scrim
Play	er	Team	(Overall)	Yards	Yards	Yards
1.	Bijan Robinson	Atlanta	1 (8)	976	487	1,463
2.	Jahmyr Gibbs	Detroit	1 (12)	945	316	1,261
3.	De'Von Achane	Miami	3 (84)	800	197	997
4.	Tyjae Spears	Tennessee	3 (81)	453	385	838
5.	Zach Charbonnet	Seattle	2 (52)	462	209	671
6.	Jaleel McLaughlin	Denver	-	410	160	570
7.	Roschon Johnson	Chicago	4 (115)	352	209	561
8.	Keaton Mitchell	Baltimore	-	396	93	489
9.	Emari Demercado	Arizona	-	284	119	403
10.	Chase Brown	Cincinnati	5 (163)	179	156	335

# **FIRST DOWNS BY ROOKIES IN 2023**

Tyjae Spears ranked seventh among all rookies and third among all rookie running backs in total first downs (rushing and receiving) in 2023. He moved the chains 17 times as a receiver and 24 times as a rusher to give him 41 total first downs. The only rookie running backs that fared better were Atlanta's Bijan Robinson (74) and Detroit's Jahmyr Gibbs (62).

Most total first downs earned by rookies in 2023:

				Round	Fir	rst Downs	·
Play	/er	Pos	Team	Overall	Rec	Rush	Total
1.	Bijan Robinson	RB	Atlanta	1 (8)	24	50	74
2.	Puka Nacua	WR	LA Rams	5 (177)	68	5	73
3.	Jahmyr Gibbs	RB	Detroit	1 (12)	20	42	62
4.	Sam LaPorta	TE	Detroit	2 (34)	48	0	48
5.	Rashee Rice	WR	Kansas City	2 (55)	44	0	44
6.	Zay Flowers	WR	Baltimore	1 (22)	41	1	42
7.	Tyjae Spears	RB	Tennessee	3 (81)	17	24	41
8.	De'Von Achane	RB	Miami	3 (84)	10	30	40
9.	Zach Charbonnet	RB	Seattle	2 (52)	7	32	39
10.	Jordan Addison	WR	Minnesota	1 (23)	38	0	38
	Jayden Reed	WR	Green Bay	2 (50)	32	6	38

# **3RD-DOWN CONVERSIONS AMONG ALL RBs**

On third down in 2023, **Tyjae Spears** not only led all NFL rookie running backs in conversions, but he also led all other running backs in the category as well. His 20 third-down conversions, which included 11 receptions and nine rushing attempts, ranked first among players at his position.

Most third-down conversions by all running backs in 2023:

			Third-	Down Cor	versions	
Play	yer	Team	Receiving	Rushing	Total	
1.	Tyjae Spears	Tennessee	11	9	20	
2.	Rachaad White	Tampa Bay	9	10	19	
3.	Latavius Murray	Buffalo	6	12	18	
	Bijan Robinson	Atlanta	11	7	18	
5.	David Montgomery	Detroit	2	15	17	
	Tony Pollard	Dallas	4	13	17	
	Christian McCaffrey	San Francisco	o 5	12	17	
	Kyren Williams	LA Rams	1	16	17	
9.	Saquon Barkley	NY Giants	8	8	16	
	Chuba Hubbard	Carolina	2	14	16	







# **MORE TITANS RUNNING BACKS**

#### 36 - RB JULIUS CHESTNUT

#### 5-11, 228, 3rd Year/3rd with Titans, Sacred Heart

➤ Julius Chestnut was signed by the Titans as an undrafted free agent on May 13, 2022. He spent the first three games of his rookie season on the 53-man roster before being added to the practice squad on Oct. 4, 2022.



- ➤ In 2023, Chestnut was limited to three games after suffering a season-ending injury. He registered a pair of special teams tackles.
- > In 2022, he appeared in six games as a rookie. He rushed for 12 yards on nine attempts and added 41 yards on three catches. He also ranked second on the team with 10 kickoff returns for 215 yards (21.5 avg.).
- ➤ In four seasons at Sacred Heart (2018-21), he saw action in 32 games and logged 593 carries for 3,467 yards (5.8 avg.) and 29 touchdowns. He added 28 receptions for 412 yards (14.7 avg.) and five scores, plus 10 kickoff returns for 108 yards and two punt returns for 10 yards.
- > As a senior in 2021, played in five games and posted 91 rushes for 542 yards (6.0 avg.) and three touchdowns.
- > As a junior in 2020, appeared in four games and rushed 93 times for 717 yards (7.7 avg.) and eight scores.
- > He is a native of Bowie, Md.

#### 2024 Game Notes:

- > At Chicago (9/8), recovered a Bears fumble on special teams in the first quarter, when Velus Jones Jr. muffed a kickoff return. The takeaway gave the Titans possession at Chicago's 23-yard line and led to a field goal.
- > At Buffalo (10/20), recorded three rushing attempts for a career-high 15 yards. He added a nine-yard reception.
- > At Detroit (10/27), established career highs with seven rushing attempts and 32 rushing yards.
- > At the Los Angeles Chargers (11/10), totaled 60 yards on two kickoff returns, including a 32-yarder.

#### 25 - RB JOSHUA KELLEY

#### 5-11, 212, 5th Year/1st with Titans, UCLA

- > Joshua Kelley was initially signed to the Titans practice squad on Oct. 15, 2024, and he was added to the 53-man roster on Nov. 2, 2024.
- ➤ Kelley spent the previous four seasons with the Chargers, carrying the ball 320 times for 1,148 yards and six touchdowns. He also added 50 receptions for 319 yards.



- ➤ In 2023, Kelley rushed for a career-high 405 yards and tied a career-best with two touchdowns. Also notched a career-long 49 yard touchdown run against Kansas City.
- > Kelley was drafted by the Chargers in the fourth round (112th overall) of the 2020 NFL Draft.
- ➤ After beginning his college career at UC Davis, he spent his final two seasons at UCLA, starting in 20 of his 22 appearances and becoming the eighth running back in UCLA history to record back-to-back 1,000-yard seasons. Finished with 2,303 yards and 24 touchdowns on 454 carries.
- Kelley is a native of Lancaster, Calif.



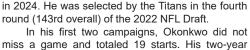
# TITANS TIGHT ENDS

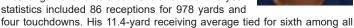
No.	Name	Ht	Wt	Ехр	College
88	Martin-Robinson, David	6-3	247	R	Temple
85	Okonkwo, Chig	6-3	238	3	Maryland
84	Vannett, Nick	6-5	257	9	Ohio State
81	Whyle, Josh	6-7	248	2	Cincinnati

# #85 • TE CHIG OKONKWO

6-3, 238, 3rd Year/3rd with Titans, Maryland Click for complete bio

Tight end **Chig Okonkwo** (pronounced "CHIGG oh-KAHN-kwoh") is in his third NFL season in 2024. He was selected by the Titans in the fourth round (143rd overall) of the 2022 NFL Draft.





NFL tight ends from 2022 to 2023.

Okonkwo started 11 games in 2023 and finished the season with 54 receptions for 528 yards and one touchdown. He ranked second on the

team in receptions and receiving yards.

During his rookie season, Okonkwo appeared in all 17 games with eight starts and totaled 32 receptions for 450 yards (14.1 avg.) and three touchdowns. His yardage total ranked second on the team. He also tied for fifth on the team with seven special teams tackles. He was named to the Pro Football Writers of America All-Rookie team.

Okonkwo's 450 receiving yards in 2022 established a new record for franchise rookie tight ends, surpassing **Ben Troupe's** 329 yards in 2004. Okonkwo tied **Chris Dressel** (32 receptions in 1983) for the third-best reception total among all Titans/Oilers rookie tight ends, trailing only **Bo Scaife** (37 in 2005) and Troupe (33 in 2004), and he became the second rookie tight end in franchise history with at least three touchdown catches, joining Dressel (four in 1983).

The Powder Springs, Ga., native appeared in 37 games with 20 starts over four seasons (2018-21) at Maryland and caught 77 passes for 717 yards and eight touchdowns. He added three carries for 72 yards and three touchdowns, including a career-long rush of 54 yards.

As a senior in 2021, he started all 13 games and posted career-high marks with 52 catches for 447 yards and a team-leading five touchdowns. His 52 receptions ranked second in Terrapins history for a single season by a tight end, behind only former Titans tight end **Frank Wycheck** (58 in 1990). Okonkwo's 447 receiving yards were the most by a Terps tight end in a season since **Vernon Davis** (871 in 2005).

He sat out the 2020 season with myocarditis due to COVID-19. Prior to then, he saw action in 12 games (four starts) as a freshman and 12 games (three starts) as a sophomore.

- ➤ At Chicago (9/8), started and caught two passes for 15 yards and a touchdown. He hauled in a 17-yard touchdown pass from Will Levis in the second quarter for his fifth career touchdown reception.
- > Against the N.Y. Jets (9/15), totaled 16 yards on three receptions. He reached the 1,000-yard receiving mark for his career (1,009), becoming the franchise's 15th tight end to reach the plateau.
- > Against Green Bay (9/22), totaled 15 yards on a pair of receptions.
- > At Miami (9/30), caught one pass for five yards.
- > Against Indianapolis (10/13), totaled six yards on three receptions.
- > At Buffalo (10/20), recorded a team-high 50 receiving yards on four catches. It was his fifth career game with at least 50 receiving yards. In the first quarter, he caught a 26-yard pass from Mason Rudolph for the seventh-longest reception of his career. During the contest, he reached the





100-reception mark for his career (101).

- > At Detroit (10/27), totaled 14 yards on two receptions, including an 18-yard catch in the third quarter.
- > Against New England (11/3), totaled 38 yards on three receptions, including a 21-yard catch in the third quarter to set up a first-and-goal.
- > At the Los Angeles Chargers (11/10), caught one pass for 14 yards.
- > Against Minnesota (11/17), totaled 19 yards on a pair of receptions.

#### Okonkwo's Career Regular Season Statistics:

Year	Team	GP	GS	Rec	Yds	Avg	Lg	<u>TD</u>
2022	Ten	17	8	32	450	14.1	48	3
2023	Ten	17	11	54	528	9.8	39	1
2024	Ten	10	5	23	192	8.3	26	1
Totals		44	24	109	1,170	10.7	48	5

Okonkwo's Regular Season Single-Game Highs:

Receptions - 6 (Twice, last vs. Seattle, 12/24/23)

Receiving Yards - 68 at Philadelphia (12/4/22)

Long Reception - 48 at Kansas City (11/6/22)

Receiving Touchdowns - 1 (Five times, last at Chicago, 9/8/24)

# THE 2022 TIGHT END DRAFT CLASS

**Chig Okonkwo** was selected by the Titans in the fourth round of the 2022 NFL Draft with the 143rd overall pick. He was the 10th tight end selected in the draft. Among the 19 tight ends in his class, the former Maryland Terrapin ranked second from 2022 to 2023 with 978 career receiving yards, trailing only Arizona's **Trey McBride** (1,090). Okonkwo's 86 receptions ranked fourth in the group, and his 47 receptions for first downs were third.

Most receiving yards by a member of the 2022 tight end draft class through the 2023 season:

			Round					Rec 1st
Play	er	Team	(Overall)	Rec	Yards	Avg	TD	<b>Downs</b>
1.	Trey McBride	Arizona	2 (55)	110	1,090	9.9	4	54
2.	Chig Okonkwo	Tennessee	4 (143)	86	978	11.4	4	47
3.	Jake Ferguson	Dallas	4 (129)	90	935	10.4	7	48
4.	Cade Otton	Tampa Bay	4 (106)	89	846	9.5	6	41
5.	Isaiah Likely	Baltimore	4 (139)	66	784	11.9	8	33
6.	Daniel Bellinger	NY Giants	4 (112)	55	523	9.5	2	20
7.	Greg Dulcich	Denver	3 (80)	36	436	12.1	2	20
8.	Connor Heyward	Pittsburgh	6 (208)	35	318	9.1	1	14
9.	Jelani Woods	Indianapolis	3 (73)	25	312	12.5	3	16
10.	Jeremy Ruckert	NY Jets	3 (101)	17	159	9.4	0	6



# **ROOKIE TIGHT ENDS IN 2022**

**Chig Okonkwo** led all tight ends in his rookie class with 450 receiving yards. His 32 receptions ranked fourth within the group, while his three touchdown catches tied for the lead (**Isaiah Likely** and **Jelani Woods**).

Among rookies at all positions, Okonkwo's 450 receiving yards ranked eighth.

Most receiving yards by rookie tight ends in 2022:

	Draft Round						
Play	er	Team	(Overall)	Rec	Yards	Avg	TD
1.	Chig Okonkwo	Ten	4 (143)	32	450	14.1	3
2.	Greg Dulcich	Den	3 (80)	33	411	12.5	2
3.	Cade Otton	TB	4 (106)	42	391	9.3	2
4.	Isaiah Likely	Bal	4 (139)	36	373	10.4	3
5.	Jelani Woods	Ind	3 (73)	25	312	12.5	3
6.	Daniel Bellinger	NYG	4 (112)	30	268	8.9	2
7.	Trey McBride	Ari	2 (55)	29	265	9.1	1
8.	Jake Ferguson	Dal	4 (129)	19	174	9.2	2
9.	Connor Heyward	Pit	6 (208)	12	151	12.6	1
10.	Teagan Quitoriano	Hou	5 (170)	7	113	16.1	2
	James Mitchell	Det	5 (177)	11	113	10.3	1

# FRANCHISE ROOKIE TIGHT ENDS

In 2022, **Chig Okonkwo** had one of the most productive seasons in franchise history by a rookie tight end. His 450 receiving yards established a new record for Titans/Oilers rookies at his position, while his 32 receptions tied for the third-best total among the organization's rookies at his position. The fourth-round pick from the University of Maryland also became the second Titans/Oilers rookie tight end with three or more touchdown receptions, joining **Chris Dressel**, who had four touchdown catches after entering the NFL in 1983.

Most receiving yards by a rookie tight end in franchise history:

Play	yer	Rookie Year	Receiving Yards	
1.	Chig Okonkwo	2022	450	
2.	Ben Troupe	2004	329	
3.	Chris Dressel	1983	316	
4.	Bo Scaife	2005	273	
5.	Willie Frazier	1964	227	

Most receptions by a rookie tight end in franchise history:

Pla	yer	Rookie Year	Receptions	
1.	Bo Scaife	2005	37	
2.	Ben Troupe	2004	33	
3.	Chig Okonkwo	2022	32	
	Chris Dressel	1983	32	
5.	Erron Kinney	2000	19	

Most touchdown receptions by a rookie tight end in franchise history:

	Rookie Year	TD Receptions	
s Dressel	1983	4	
g Okonkwo	2022	3	
nu Smith	2017	2	
Scaife	2005	2	
e Frazier	1964	2	
	is Dressel  g Okonkwo  nu Smith Scaife ie Frazier	is Dressel 1983 <b>g Okonkwo 2022</b> nu Smith 2017  Scaife 2005	is Dressel 1983 4 <b>g Okonkwo 2022 3</b> nu Smith 2017 2  Scaife 2005 2



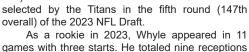




# #81 • TE JOSH WHYLE

#### 6-7, 248, 2nd Year/2nd with Titans, Cincinnati Click for complete bio

Tight end Josh Whyle (pronounced "WHYlee") is in his second NFL season in 2024. He was selected by the Titans in the fifth round (147th overall) of the 2023 NFL Draft.



for 94 yards and a touchdown and added a special teams tackle. He was placed on injured reserve on Dec. 30, 2023.

In five seasons at the University of Cincinnati (2018-22), Whyle appeared in 52 games with 20 starts and tallied 88 receptions for 1,062 yards with 15 touchdowns with all but two catches coming in his final three seasons. He set the Cincinnati school record for career touchdown receptions by a tight end (15), breaking Brent Celek's mark.

As a senior in 2022, he appeared in 12 games with 10 starts and collected All-AAC first-team honors. As a team captain, he hauled in 32 passes for 326 yards with three touchdowns.

He is a native of Cincinnati, Ohio.

#### 2024 Game Notes:

- > Against the N.Y. Jets (9/15), tied his career high with two receptions for 13 yards.
- > Against Green Bay (9/22), registered his first start of the season and established career highs with four receptions and 43 receiving yards. He recorded a 23-yard reception on the offense's first play of the game. It was the second-longest catch of his career.
- > At Miami (9/30), caught one pass for five yards.
- > Against Indianapolis (10/13), caught one pass for two yards.
- > At Buffalo (10/20), totaled three catches for 34 yards. All three of his receptions resulted in first downs. His three receptions and 34 receiving yards each ranked second for his career in a single contest through his first 17 career games.
- At Detroit (10/27), totaled two receptions for 33 yards, including a career-long 33-yard catch in the first quarter.
- Against New England (11/3), caught one pass for 12 yards.
- Against Minnesota (11/17), posted one catch for six yards.

#### Whyle's Career Regular Season Statistics:

			<del> 00</del>	<del></del>				
Year	Team	GP	GS	Rec	Yds	Avg	Lg	TD
2023	Ten	11	3	9	94	10.4	24	1
2024	Ten	10	4	15	148	9.9	33	0
Totals		21	7	24	242	10.1	33	1

#### Whyle's Regular Season Single-Game Highs:

Receptions - 4 vs. Green Bay (9/22/24) Receiving Yards - 43 vs. Green Bay (9/22/24)

Long Reception - 33 at Detroit (10/27/24) Receiving Touchdowns - 1 vs. Cincinnati (10/1/23)

# **MORE TITANS TIGHT ENDS**

#### 88 - TE DAVID MARTIN-ROBINSON

#### 6-3, 247, Rookie, Temple

- > David Martin-Robinson was signed by the Titans as an undrafted free agent on May 10, 2024.
- > He spent six seasons at Temple (2018-23), during which time he appeared in 47 games. His career totals included 94 receptions for 1,177 yards and six touchdowns for the Owls. He became the third Temple tight end to eclipse 1,000 career receiving



yards and the first tight end in school history to have 90 career receptions.

- > As a graduate in 2023, he appeared in all 12 games, totaling 40 receptions for 537 yards and four touchdowns. He earned second team All-AAC after leading the team in receptions and tying for the lead in receiving scores.
- > He is a native of Landisville, Pa.

#### 84 - TE NICK VANNETT

#### 6-5, 257, 9th Year/1st with Titans, Ohio State

- > Nick Vannett was signed by the Titans as an unrestricted free agent on May 13, 2024.
- > He arrived in Tennessee with eight years of NFL experience. In 94 career games from 2016 through 2023, he logged 43 starts and totaled 91 receptions for 877 yards and six touchdowns.



- > After being selected by the Seattle Seahawks in the third round of the 2016 NFL Draft, he remained in Seattle until being traded to the Pittsburgh Steelers during the 2019 season. He later spent time with the Denver Broncos (2020), New Orleans Saints (2021-22), New York Giants (2022), Houston Texans (2023) and the Los Angeles Chargers (2023).
- After spending the 2023 preseason with the Texans, he began the regular season on the Chargers practice squad before eventually being elevated to the 53-man roster to serve primarily as a blocking tight end and special teams contributor. In eight games, he recorded five starts and caught one pass for three yards.
- > A native of Westerville, Ohio, he appeared in 53 games during a fouryear career at Ohio State (2012-15). He was a member of the Buckeyes' 2014 College Football Playoff National Championship team.

- > Against Green Bay (9/22), totaled nine yards and a touchdown on a pair of receptions. In the first quarter, he caught a one-yard touchdown pass from Will Levis for his first touchdown catch of the season and his seventh career touchdown catch.
- > At Buffalo (10/20), appeared in his 100th NFL regular season game and caught four passes for 25 yards. He logged his fifth career game with at least four catches.
- > Against New England (11/3), totaled 33 yards and a touchdown on two receptions. He caught a nine-yard touchdown pass from Mason Rudolph to cap the first drive of the game. It was the 100th reception of his career. Later in the first quarter, he hauled in a pass for 24 yards to record the thirdlongest catch of his career.







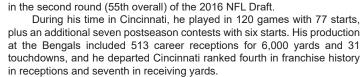
No.	Name	Ht	Wt	Ехр	College
83	Boyd, Tyler	6-2	203	9	Pittsburgh
16	Burks, Treylon (IR)	6-2	225	3	Arkansas
14	Dowell, Colton (PUP)	6-3	212	2	Tennessee-Martin
19	Jackson, Jha'Quan	5-9	188	R	Tulane
80	Oliver, Bryce	6-1	214	R	Youngstown State
0	Ridley, Calvin	6-1	190	6	Alabama
15	Westbrook-Ikhine, Nick	6-2	211	5	Indiana

# #83 • WR TYLER BOYD

6-2, 203, 9th Year/1st with Titans, Pittsburgh Click for complete bio

Wide receiver **Tyler Boyd** is in his ninth NFL season and his first campaign with the Titans in 2024. He was signed as an unrestricted free agent on May 14, 2024.

Prior to joining the Titans, Boyd spent the first eight seasons of his career with the Cincinnati Bengals. He was originally selected by the Bengals



From 2016 through 2023, Boyd ranked first in the NFL in receptions (390), receiving yards (4,813) and first downs (233) among wide receivers from the slot formation, per Next Gen Stats.

During his final campaign in Cincinnati in 2023, Boyd ranked second on Cincinnati's offense with 67 receptions and 667 receiving yards, including two touchdown grabs. It was his sixth consecutive season with a minimum of 58 receptions and 667 receiving yards, and he was one of only nine NFL players to do so each year from 2018 through 2023. Boyd appeared in all but four contests during that six-year stretch.

In 2019, Boyd achieved career highs with 15 starts, 90 receptions and 1,046 receiving yards during his fourth NFL season.

A native of Clairton, Pa., Boyd attended the University of Pittsburgh, where he played three seasons (2013-15) and was named first-team All-Atlantic Coast Conference in each of his final two seasons. He finished his collegiate career as Pittburgh's all-time leader in both receptions (254) and receiving yards (3,361) and finished second at Pitt in career all-purpose yards (5,243), trailing only Tony Dorsett (7,117).

#### 2024 Game Notes:

- > At Chicago (9/8), started in his Titans debut and totaled 18 yards on three receptions.
- > Against the N.Y. Jets (9/15), totaled 26 yards on a pair of receptions.
- > Against Green Bay (9/22), totaled 33 yards on three receptions, including a 20-yard grab in the first quarter to convert a third-and-nine.
- > At Miami (9/30), tied for the team lead with two receptions and 31 receiving yards. He caught a 27-yard pass from Mason Rudolph to help set up a field goal as time expired in the first half.
- > Against Indianapolis (10/13), registered 19 yards on three receptions.
- > At Buffalo (10/20), registered 43 yards on a team-high five receptions. His three first downs on receptions set a season high through six games.
- > At Detroit (10/27), totaled 14 yards on three receptions.
- > Against New England (11/3), recorded one rushing attempt for three yards and a first down.
- Against Minnesota (11/17), caught two passes for 34 total yards, including a 30-yarder in the fourth quarter. It was his longest catch of the season through 10 games.



	ovd's Career	Regular Season	Statistics:
--	--------------	----------------	-------------

Year	Team	GP	GS	Rec	Yds	Avg	Lg	TD
2016	Cin	16	2	54	603	11.2	30	1
2017	Cin	10	1	22	225	10.2	49	2
2018	Cin	14	14	76	1,028	13.5	49	7
2019	Cin	16	15	90	1,046	11.6	47	5
2020	Cin	15	8	79	841	10.6	72	4
2021	Cin	16	10	67	828	12.4	68	5
2022	Cin	16	14	58	762	13.1	60	5
2023	Cin	17	13	67	667	10.0	64	2
2024	Ten	10	6	23	218	9.5	30	0
Totals		130	83	536	6.218	11.6	72t	31

#### Boyd's Career Postseason Statistics:

Year	Team	GP	GS	Rec	Yds	Avg	Lg	<u>TD</u>
2021	Cin	4	3	15	110	7.3	16	1
2022	Cin	3	3	6	89	14.8	24	0
NFI To	ntals	7	6	21	199	9.5	24	1

### Boyd's <u>Regular Season</u> Single-Game Highs:

Receptions - 11 (Twice, last vs. Cleveland, 10/25/20)

Receiving Yards - 155 vs. Atlanta (10/23/22)

Long Reception - 72t at Miami (12/6/20)

Touchdowns - 2 (Twice, last at Miami, 12/22/19)

Rushes - 2 (Twice, last vs. Tennessee 11/1/20)

Rushing Yards - 40 at Cleveland (12/11/16)

Longest Rush - 39 at Cleveland (12/11/16)

### Boyd's Postseason Single-Game Highs:

**Receptions -** 5 vs. L.A. Rams (2/13/22)

Receiving Yards - 48 vs. L.A. Rams (2/13/22)

Long Reception - 24 at Kansas City (1/29/23)

Touchdowns - 1 vs. Las Vegas (1/15/22)

# SLOT RECEIVING, 2016-2024

Since the time he entered the NFL in 2016, no NFL wide receiver had more receptions, receiving yards and first downs from the slot position than **Tyler Boyd**. Boyd began his career with the Cincinnati Bengals from 2016 to 2023 before signing with the Titans in 2024.

Most receptions from the slot by wide receivers, 2016-2024\*:

Play	/er	Receptions
1.	Tyler Boyd	406
2.	Cole Beasley	339
3.	Cooper Kupp	337
4.	Keenan Allen	334
5.	Tyreek Hill	312
6.	Jarvis Landry	298
7.	Chris Godwin	288
8.	Adam Thielen	267
9.	Larry Fitzgerald	266
10.	Davante Adams	265





Most receiving yards from the slot by wide receivers, 2016-2024\*:

Play	/er	Receiving Yards
1.	Tyler Boyd	4,984
2.	Cooper Kupp	4,449
3.	Tyreek Hill	4,068
4.	Keenan Allen	3,799
5.	Cole Beasley	3,658
6.	Jarvis Landry	3,608
7.	Chris Godwin	3,494
8.	Tyler Lockett	3,369
9.	CeeDee Lamb	3,158
10.	Jamison Crowder	3,125

Most receiving first downs from the slot by wide receivers, 2016-2024\*:

Play	/er	Receiving 1st Downs
1.	Tyler Boyd	242
2.	Keenan Allen	212
3.	Cole Beasley	194
4.	Tyreek Hill	189
5.	Cooper Kupp	186
6.	Chris Godwin	180
7.	Jarvis Landry	174
8.	Adam Thielen	159
9.	CeeDee Lamb	156
10.	Larry Fitzgerald	154

<sup>\*</sup> Next Gen Stats

# **#16 • WR TREYLON BURKS**

#### 6-2, 225, 3rd Year/3rd with Titans, Arkansas Click for complete bio

Wide receiver **Treylon Burks** is in his third NFL season in 2024. He was selected by the Titans in the first round (18th overall) of the 2022 NFL Draft.

Through his first two seasons, Burks totaled 49 receptions for 665 yards and one touchdown in 22 games (15 starts). That included 16 catches for 221 yards in 2023.



As a rookie, Burks appeared in 11 games with six starts, totaling 33 receptions for 444 yards and one touchdown. His reception total tied for third place on the team, while his yardage total tied for third on the squad. Among NFL rookies in 2022, Burks' 444 receiving yards ranked ninth.

In three seasons (2019-21) at the University of Arkansas, Burks appeared in 32 career games with 30 starts. He totaled 146 receptions for 2,399 yards and 18 touchdowns to go along with 32 rushing attempts for 222 yards and one score. He returned 13 punts for 134 yards (10.3-yard average) and returned 11 kickoff returns for 226 yards (20.5 avg.).

At the conclusion of his collegiate career, he ranked sixth in Razorbacks history in career receptions and receiving yards, and his touchdown reception total tied for fifth all-time. He set an Arkansas record with 10 career 100-yard receiving games, including a school-record six 100-yard receiving performances in his final year.

Burks earned All-SEC honors in each of his three seasons: in 2019, second-team All-SEC as a returner and All-Freshman as a receiver; second-team All-SEC in 2020; and first-team All-SEC in 2021.

The Warren, Ark., native was drafted with the highest pick of any Arkansas player since **Darren McFadden** was taken fourth overall in 2008, and Burks was the first Arkansas wide receiver to be selected in the first round since **Matt Jones** was taken 21st overall by Jacksonville in 2006.

As a junior in 2021, Burks was named first-team All-SEC after totaling 66 receptions (seventh in the SEC) for 1,104 yards (fourth) and 11 touchdowns (fourth). His 92.0 receiving yards per game ranked third in the SEC behind only **Jameson Williams** (104.8) and **Wan'Dale Robinson** (102.6).

As a sophomore in 2020, he was named second-team All-SEC after contributing 51 receptions for 820 yards and seven touchdowns. His 91.1 receiving yards per game ranked third in the SEC behind only **Elijah Moore** (149.1) and **DeVonta Smith** (142.8).

#### 2024 Game Notes:

- > At Chicago (9/8), caught one pass for two yards and had one rushing yard on two attempts.
- Against Green Bay (9/22), recorded a nine-yard reception.
- > At Miami (9/30), caught a 13-yard pass.
- > Against Indianapolis (10/13), converted a fourth-and-one with a 10-yard reception in the third quarter.
- Placed on injured reserve on Oct. 19, 2024.

#### Burks' Career Regular Season Statistics:

Year	Team	GP	GS	Rec	Yds	Avg	Lg	TD
2022	Ten	11	6	33	444	13.5	51	1
2023	Ten	11	9	16	221	13.8	70	0
2024	Ten	5	2	4	34	8.5	13	0
Totals		27	17	53	699	13.2	70	1

#### Burks' Regular Season Single-Game Highs:

Receptions - 7 at Green Bay (11/17/22)

Receiving Yards - 111 at Green Bay (11/17/22)

Long Reception - 70 vs. Los Angeles Chargers (9/17/23)

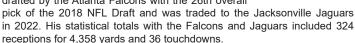
Receiving Touchdowns - 1 at Philadelphia (12/4/22)

# **#0 • WR CALVIN RIDLEY**

#### 6-1, 190, 6th Year/1st with Titans, Alabama Click for complete bio

Wide receiver **Calvin Ridley** is in his sixth NFL season and his first season with the Titans in 2024. He was signed by the Titans as an unrestricted free agent on March 15, 2024.

Prior to joining the Titans, Ridley appeared in 66 NFL games with 52 starts. He was originally drafted by the Atlanta Falcons with the 26th overall



In 2023, Ridley started a career-high 17 games for the Jaguars and led the team with 1,016 yards and eight receiving touchdowns on 76 catches.

From 2018 through 2020, no member of the 2018 draft class had more receptions or touchdown catches than Ridley, who totaled 217 grabs and 26 scores for the Falcons during that span. His 3,061 receiving yards ranked second in his draft class behind only DJ Moore's 3,156. Ridley's 90 receptions and 1,374 yards in 2020 were career highs.

As a rookie in 2018, Ridley played in all 16 games and accumulated 64 receptions. He led all rookie receivers in the NFL with 821 receiving yards and a team-high 10 receiving touchdowns, including an NFL-rookie record six receiving scores in the team's first four games. He was named to the All-Rookie team by the Professional Football Writers of America.

A native of Fort Lauderdale, Fla., Ridley attended the University of







Alabama, where he played in 44 games over three seasons (2015-17. he finished his career second in Crimson Tide history with 224 receptions and 19 receiving touchdowns. He also ranked third with 2,781 receiving yards, while totaling eight career 100-yard receiving games to tie for third in the Alabama record books.

#### 2024 Game Notes:

- > At Chicago (9/8), started in his Titans debut and led the offense with 50 receiving yards on three caches. He converted a third-and-15 with a 22-yard reception in the second quarter.
- > Against the N.Y. Jets (9/15), led the team with 77 receiving yards on four catches, including a touchdown, and added a rushing touchdown. On a drive in the first quarter, he converted a third-and-five with a 15-yard catch and capped the series with his first career rushing touchdown on a 10-yard run. It was the team's first rushing touchdown by a wide receiver since A.J. Brown's 49-yarder against New Orleans on Dec. 22, 2019. In the third quarter, he registered his first receiving touchdown with the Titans on a 40-yard pass from Will Levis. He became the first Titans wide receiver with a rushing touchdown and a receiving touchdown in the same game since Nate Washington accomplished the feat against Indianapolis on Oct. 30, 2011. It was his 10th consecutive game with at least three receptions.
- > Against Green Bay (9/22), caught one pass for nine yards.
- > At Miami (9/30), caught one pass for five yards and added a 10-yard rushing attempt.
- > At Buffalo (10/20), totaled 42 yards on three receptions. He tallied a 33-yard reception on the final play of the first half.
- At Detroit (10/27), led the team with 10 receptions for 143 yards. His 10 receptions tied his career high (Dec. 20, 2020 vs. Tampa Bay), and his 143 receiving yards tied for the third-best total of his career. He became the first Titans player with 10 receptions in a game since A.J. Brown (11) against San Francisco on Dec. 23, 2021, and Ridley's 143 yards were the most by a Titans player since Brown's same performance against San Francisco. Ridley became the first Titans player with 100 receiving yards since DeAndre Hopkins (124) at Miami on Dec. 11, 2023. In the first quarter, he had six receptions for 118 yards, becoming the only Titans/ Oilers player with six or more receptions in the first quarter of a game since at least 1978. The most recent time a Titans player had six-plus catches in any single guarter was Nate Washington (six receptions) in the fourth quarter at Buffalo on Oct. 21, 2012. Ridley was the first Titans player over the 100-yard receiving mark in the first quarter since Drew Bennett (124) at Indianapolis on Dec. 5, 2004. He helped set up a touchdown in the first quarter by catching a 26-yard pass from Mason Rudolph, and later in the first quarter, he recorded a 47-yard catch.
- ➤ Against New England (11/3), led the team with five receptions for 73 yards. In the second quarter, he notched a 25-yard reception, and in overtime, he posted receptions of 16 yards and 14 yards to help set up the game-winning field goal.
- ➤ At the Los Angeles Chargers (11/10), led the team with five receptions, 84 receiving yards and a pair of touchdown grabs. It was his seventh career game with two or more touchdown receptions and his first such game as a member of the Titans. In the first quarter, he caught a 41-yard touchdown pass from Will Levis, recording the fourth-longest touchdown reception of his career. He added a 15-yard touchdown in the fourth quarter. He logged his fourth consecutive game with a catch of at least 25 yards, matching his career-best streak (2020).
- > Against Minnesota (11/17), produced a team-high four receptions for 58 yards. In the first quarter, he converted a third-and-nine with a 21-yard grab. He tallied his fifth consecutive game with a catch of at least 20 yards, matching his career-best streak (2018 and 2023). He went over 500 yards in a season (541) for the fifth time in his career.

Ridley's Career Regular Season Statistics:

Year	Team	GP	GS	Rec	Yds	Avg	Lg	TD
2018	Atl	16	5	64	821	12.8	75t	10
2019	Atl	13	10	63	866	13.7	36	7
2020	Atl	15	15	90	1,374	15.3	63	9
2021	Atl	5	5	31	281	9.1	22	2
2022	Atl/Jax	0	0	0	0	-	0	0
2023	Jax	17	17	76	1,016	13.4	59t	8
2024	Ten	10	9	36	541	15.0	47	3
Totals		76	61	360	4,899	13.6	75t	39

Ridley's Regular Season Single-Game Highs: Receptions - 10 (Twice, last at Detroit, 10/27/24) Receiving Yards - 163 vs. Tampa Bay (12/20/20) Long Reception - 75t (Twice, last at Carolina, 12/23/18) Touchdowns - 3 at New Orleans (9/23/18)

Date	Орр	W/L	Rec.	Yds.	Avg.	Lg	TD
12/20/20	Tampa Bay		10	163	16.3	33	1
9/23/18	New Orleans	L	7	146	20.9	75t	3
10/27/24	at Detroit	17/L2	10	143	14.3	47	0
11/17/19	at Carolina	W	8	143	17.9	36	
10/11/20	Carolina	L	8	136	17	26	0
9/13/20	Seattle	L	9	130	14.4	22	2
12/27/20	at Kansas City	L	5	130	26	54	0
12/13/20	at LA Chargers	L	8	124	15.5	39t	1
10/8/23	at Buffalo	W	7	122	17.4	32	0
9/27/20	Chicago	L	5	110	22	63	0
9/20/20	at Dallas	L	7	109	15.6	25	2
12/6/20	New Orleans		5	108	21.6	31	0
1/7/24	at Tennessee	L	6	106	17.7	59t	1
9/15/19	Philadelphia 📑	W	8	105	13.1	34t	- 1
11/19/23	Tennessee	W	7	103	14.7	34	2
9/10/23	at Indianapolis	w	8	101	12.6	29	1







# **#15 • WR NICK WESTBROOK-IKHINE**

6-2, 211, 5th Year/5th with Titans, Indiana Click for complete bio

Wide receiver **Nick Westbrook-Ikhine** is in his fifth NFL season in 2024. He was originally signed by the Titans as a rookie free agent on May 7, 2020.

During his first four seasons in the NFL, no player appeared in more games in a Titans uniform than Westbrook-Ikhine, who logged 61 games in that stretch with 30 starts. He totaled 94 receptions for 1,276 yards and 10 touchdowns.



From the beginning of his second year in the NFL (2021) through 2023, Westbrook-Ikhine led the Titans in receptions (91), receiving yards (1,243), touchdown catches (10) and receptions for first downs (59).

The 2023 campaign was the third consecutive season for Westbrooklkhine with at least 25 receptions, 370 receiving yards and three touchdowns. He registered 28 catches for 370 yards and three scores in 14 games (nine starts) before finishing the season on injured reserve.

In 2022, Westbrook-Ikhine appeared in all 17 games with a career-high 13 starts. He posted 25 catches for 397 yards and three touchdowns.

In 2021, he played in 16 games with seven starts. He ranked second on the team and set career highs with 38 receptions, 476 receiving yards and four touchdown catches, and he added three tackles on special teams. Westbrook-Ikhine was named the team's 2021 recipient of the Ed Block Courage Award.

As a rookie in 2020, he appeared in 14 games with one start and totaled three receptions for 33 yards, two special teams tackles and one reception for a two-point conversion. In one playoff game, he registered two catches for 17 yards and a special teams tackle.

A native of Lake Mary, Fla., he appeared in 52 games with 36 starts at Indiana University, where he totaled 144 receptions for 2,226 yards with 16 touchdowns over four seasons. He ranked sixth in school history in catches, seventh in yardage and touchdowns, and tied for seventh in 100-yard receiving games (six). He became the seventh Hoosier to reach 125 receptions and 2,000 yards. As a senior in 2019, he caught 42 passes for 572 yards and five touchdowns.

#### 2024 Game Notes:

- > At Chicago (9/8), led the team and set a career high with two special teams tackles.
- > Against Indianapolis (10/13), caught a nine-yard touchdown pass from Will Levis in the first quarter. He notched his 11th career touchdown reception on his first catch of 2024.
- ➤ At Buffalo (10/20), totaled two receptions for 10 yards and a touchdown. In the second quarter, he caught a four-yard touchdown pass from Mason Rudolph, giving him his second touchdown reception of 2024 and his 12th career touchdown grab. It was the first time in his career he recorded a touchdown reception in consecutive games.
- > At Detroit (10/27), totaled 39 yards and a touchdown on a pair of receptions. In the second quarter, he caught a five-yard touchdown pass from Mason Rudolph, and later in the second quarter, he added a 34-yard grab. He extended his career-long streak to three consecutive games with a touchdown reception, becoming the first Titans player to do so since A.J. Brown in 2020 (five consecutive games). He secured his fourth consecutive season with three or more touchdown receptions.
- Against New England (11/3), tied for the team lead with five receptions, totaling 50 yards and a touchdown. It was his fourth career game with five or more receptions. In the third quarter, he converted a third-and-10 with a 13yard grab, and in the fourth quarter, he caught a six-yard touchdown pass from Mason Rudolph on third-and-goal to give the Titans a 17-10 lead. He logged his fourth consecutive game with a touchdown reception, marking the 14th occasion in franchise history that a player achieved the feat. The most recent player to do so was A.J. Brown (five-game streak) in 2020. Westbrook-Ikhine also became the fourth undrafted player in the franchise's "Titans era" (1999 to present) to produce 100 career receptions for the team (104), joining wide receivers Nate Washington (307 receptions with the Titans) and Drew Bennett (273) and tight end Anthony Firkser (106). Westbrook-Ikhine joined Bennett as the only members of the group who initially entered the NFL with the Titans. His four touchdown receptions in 2024 matched his career high (four in 2021) and increased his career total to 14 touchdown catches.



- > At the Los Angeles Chargers (11/10), totaled 31 yards on three receptions.
- ➤ Against Minnesota (11/17), led the offense with 117 yards on two receptions, including a touchdown. His yardage total ranked second in his career. In the third quarter, he caught a 98-yard touchdown pass from Will Levis. The play tied for the longest reception in franchise history, matching Willard Dewveall's 98-yard touchdown reception on a pass from Jacky Lee against San Diego on Nov. 25, 1962. It tied Dewveall's catch for the second-longest play from scrimmage in franchise history behind Derrick Henry's 99-yard touchdown run against Jacksonville on Dec. 6, 2018. His 98-yard reception was the longest in the NFL in 2024 (through Nov. 17) and the league's longest reception since Gabe Davis' 98-yard touchdown reception for Buffalo against Pittsburgh on Oct. 9, 2022. It was the 25th reception in NFL history of either 98 yards (12 times) or 99 yards (13). He registered his third career 100-yard game. Additionally, he set a career high with his fifth touchdown reception of the season, beating his previous high of four touchdown grabs in 2021.

# $\label{thm:condition} \textbf{Westbrook-lkhine's Career} \ \underline{\textbf{Regular Season}} \ \textbf{Statistics:}$

Year	Team	GP	GS	Rec	Yds	Avg	Lg	TD
2020	Ten	14	1	3	33	11.0	19	0
2021	Ten	16	7	38	476	12.5	46	4
2022	Ten	17	13	25	397	15.9	63t	3
2023	Ten	14	9	28	370	13.2	33t	3
2024	Ten	10	3	15	256	17.1	98t	5
Totals		71	33	109	1,532	14.1	98t	15

# Westbrook-Ikhine's Career Postseason Statistics:

Year	Team	GP	GS	Rec	Yds	Avg	Lg	TD
2020	Ten	1	0	2	17	8.5	12	0
2021	Ten	1	0	0	0	-	0	0
Totals		2	0	2	17	8.5	12	0

Westbrook-Ikhine's Regular Season Single-Game Highs:

Receptions - 7 vs. Houston (11/21/21)

Receiving Yards - 119 vs. Denver (11/13/22) Long Reception - 98t vs. Minnesota (11/17/24)

Receiving Touchdowns - 2 vs. Denver (11/13/22)

Westbrook-Ikhine's Postseason Single-Game Highs:

Receptions - 2 vs. Baltimore (1/10/21)

Receiving Yards - 17 vs. Baltimore (1/10/21) Long Reception - 12 vs. Baltimore (1/10/21)







# **TITANS RECEIVING, 2021-2023**

Titans wide receiver **Nick Westbrook-Ikhine** totaled 91 receptions for 1,243 yards and 10 touchdowns from the beginning of his second NFL season in 2021 through the 2023 campaign. All three statistics led the team during that three-year span.

#### Most receptions by a Titans player from 2021 to 2023:

Play	ver .	Pos	Games	Rec	Yards	TD
1.	Nick Westbrook-Ikhine*	WR	47	91	1,243	10
2.	Chig Okonkwo	TE	34	86	978	4
3.	Derrick Henry	RB	41	79	766	0
4.	DeAndre Hopkins	WR	17	75	1,057	7
5.	A.J. Brown	WR	13	63	869	5
6.	Robert Woods	WR	17	53	527	2
7.	Tyjae Spears	RB	17	52	385	1
8.	Treylon Burks	WR	22	49	665	1
9.	Geoff Swaim	TE	33	43	268	4
10.	Austin Hooper	TE	17	41	444	2

<sup>\*</sup> Also led the team in receiving yards and touchdown catches.

# **MORE TITANS WIDE RECEIVERS**

#### 19 - WR JHA'QUAN JACKSON

### 5-9, 188, Rookie, Tulane

- > Jha'Quan Jackson was selected by the Titans in the sixth round (182nd overall) of the 2024 NFL Draft.
- ➤ Jackson played five seasons at Tulane, appearing in 55 games and recording 109 receptions for 1,743 yards with 17 touchdowns. He returned 60 punts for 677 yards (11.3 avg.) and a score, and he added 36 kickoff returns for 772 yards (21.4 avg.).



- ➤ As a graduate in 2023, Jackson finished the season with 26 catches for 439 yards and four touchdown catches. He earned an All-AAC third team at punt returner after bringing back nine punts for 110 yards with a long return of 36 yards. He ranked seventh in the league in yards per reception (16.88).
- ➤ As a senior in 2022, he appeared in all 14 games with nine starts at wide receiver and caught 33 passes for 554 yards and three touchdowns. He also returned 21 punts for 213 yards and a touchdown and was named second team All-AAC as a returner. His 886 all-purpose yards (554 receiving, 111 punt, eight rush and 213 kick) were the third-most on the team.
- > His uncle is NFL Hall of Fame safety Ed Reed, and he was the college roommate of Titans running back Tyjae Spears.

2024 Regular Season Week 12

He is a native of Luling, La.

#### 2024 Game Notes:

- ➤ At Chicago (9/8), handled all of the team's kickoff returns and punt returns in his NFL debut. He averaged 7.5 yards on four punt returns (long of 12) and averaged 25.4 yards on five kickoff returns (long of 30).
- > Against New England (11/3), he gained eight yards on his first career reception in the second quarter. He added 47 yards on a pair of kickoff returns and seven yards on a punt return.
- > Against Minnesota (11/17), totaled 26 yards on a pair of punt returns. In the fourth quarter, he returned a punt 20 yards to register his longest punt return through 10 NFL games.

#### 80 - WR BRYCE OLIVER

#### 6-1, 214, Rookie, Youngstown State

- > Bryce Oliver was signed by the Titans as a rookie free agent following the 2024 NFL Draft.
- ➤ Oliver appeared in 33 games over three seasons at Youngstown State (2021-23), where he caught 147 balls for 2,065 yards and 26 touchdowns.
- > Transferred to Youngstown State after three seasons at Kentucky (2018-20), where he played in 20 games and compiled eight receptions for 125 yards and one score.
- ➤ He broke the YSU record for career receiving touchdowns (26) after
- having at least eight scores in each of his three seasons at the school.
- > Attended Dillard (Fla.) High, where he was a dual-sport athlete, also playing basketball.
- > Oliver is a native of Fort Lauderdale, Fla.

- > Against New England (11/3), recorded a start in his first career NFL game.
- > At the Los Angeles Chargers (11/10), registered the first two receptions of his career for a total of 23 yards. He recorded 19 yards and a first down on his first career catch in the fourth quarter.
- > Against Minnesota (11/17), converted a third-and-11 with a 33-yard catch on the final play of the third quarter.







# **TITANS OFFENSIVE** LINEMEN

#### **CENTERS**

NO.	Name	Ht	vvt	Exp	College
60	Brunskill, Daniel	6-5	300	6	San Diego State
79	Cushenberry III, Lloyd (IR)	6-4	315	5	Louisiana State
62	Levin, Corey	6-4	307	6	Chattanooga
	, , , ,			-	

#### **GUARDS** No Namo

NO.	Name	пι	VVL	EXP	College
66	Bruss, Logan	6-5	317	2	Wisconsin
75	Radunz, Dillon	6-6	301	4	North Dakota State
76	Rupcich, Andrew (IR)	6-6	318	1	Culver-Stockton
77	Skoronski, Peter	6-4	313	2	Northwestern

#### TACKLES

IAU	KLES				
No.	Name	Ht	Wt	Exp	College
71	Duncan, Jaelyn (IR)	6-6	306	2	Maryland
55	Latham, JC	6-6	342	R	Alabama
61	Ojukwu, John	6-5	309	1	Boise State
78	Petit-Frere, Nicholas	6-5	316	3	Ohio State
72	Watson IV, Leroy	6-5	310	2	Texas-San Antonio

# #60 • OL DANIEL BRUNSKILL

6-5, 300, 6th Year/2nd with Titans, San Diego State Click for complete bio

Daniel Brunskill is in his sixth NFL season and his second campaign with the Titans in 2024. He was signed as an unrestricted free agent on March 20, 2023.

In his first season in Tennessee, Brunskill

started 14 games at right guard. He helped running back Derrick Henry finish second in the NFL with 1,167 rushing yards.

Brunskill joined the Titans after spending four seasons (2019-22) with the San Francisco 49ers. In San Francisco, he appeared in 61 games and totaled 42 starts, including starts at every offensive line position: one at left tackle, one at left guard, eight at center, 28 at right guard and four at right tackle. During his four years with San Francisco, the 49ers ranked fifth in the NFL in rushing yards (8,7720) and third in rushing touchdowns (84).

Brunskill also arrived in Tennessee with nine games of postseason experience, including a Super Bowl appearance during the 2019 season.

In 2022, Brunskill played in 14 contests with one start at left guard and one start at right guard. He contributed to an offense that ranked fifth in the league in total yards and sixth in scoring.

In 2021, he recorded a career-high 17 starts, all at right guard.

In 2017, Brunskill entered the NFL as an undrafted college free agent with the Atlanta Falcons. He spent two years on Atlanta's practice squad before signing with San Francisco in 2019.

The Valley Center, Calif., native played four seasons at San Diego State University (2013-16), where he appeared in 54 games with 32 starts. He switched from tight end to offensive line prior to his senior season and finished his college career with 15 receptions for 143 yards and three touchdowns.

# Brunskill's Career Regular Season Games Played/Games Started:

Year	Team	GP	GS	Starts by Position
2019	SF	14	7	RT-4, RG-2, LT-1
2020	SF	16	16	RG-8, C-8
2021	SF	17	17	RG-17
2022	SF	14	2	RG-1, LG-1
2023	Ten	14	14	RG-14
2024	Ten	10	3	C-2, RG-1
NFL Totals		85	59	RG-43, C-10, RT-4, LG-1, LT-1



Year	Team	GP	GS	Starts by Position	
2019	SF	3	0		
2021	SF	3	3	RG-3	
2022	SF	3	0		
Playoff	Totals	9	3	RG-3	

# #79 • C LLOYD CUSHENBERRY III

6-4, 315, 5th Year/1st with Titans, Louisiana State Click for complete bio

Lloyd Cushenberry III is in his fifth NFL season and his first campaign with the Titans in 2024. He was signed by the Titans as an unrestricted free agent on March 14, 2014.

Prior to arriving in Tennessee, Cushenberry played his first four NFL seasons with the Denver Broncos after the team selected him in the third round (83rd overall) of the 2020 NFL Draft.

He started at center in all 57 games in which he appeared during his time in Denver, beginning with starts in all 16 games as a rookie. In 2021, he started 16 games, followed by eight starts in 2022 and 17 starts in 2023.

A native of Carville, La., Cushenberry played four seasons at Louisiana State (2016-19), starting in 28 of his 39 total games played. He was a member of the Tigers' 15-0 national championship season in 2019.

#### 2024 Notes:

> Placed on injured reserve on Nov. 6, 2024.

Cushenberry's Career Regular Season Games Played/Games Started:

Year	Team	GP	GS	Starts by Position	_
2020	Den	16	16	C-16	
2021	Den	16	16	C-16	
2022	Den	8	8	C-8	
2023	Den	17	17	C-17	
2024	Ten	8	8	C-8	
NFL To	tals	65	65	C-65	

# #55 • T JC LATHAM

6-6, 342, Rookie, Alabama Click for complete bio

JC Latham was drafted by the Titans with the seventh overall pick in the first round of the 2024 NFL Draft.

Latham spent three seasons at the University of Alabama, where he appeared in 41 total games, including 27 consecutive starts at right tackle to conclude his collegiate career. He was credited with

allowing only four sacks during his time with the Tide.

As a junior in 2023, Latham was a second-team All-American and a first-team All-SEC selection at right tackle. He recorded 41 knockdown blocks and allowed only two sacks.

A native of Oak Creek, Wis., Latham attended IMG Academy for the final two years of high school. He began his high school career as a defensive lineman before finishing as one of the nation's top left tackle prospects.

Latham's 2024/Career Regular Season Games Played/Games Started:

2024 Ten 10 10 LT-10	rear	ream	GP	GS	Starts by Position	
	2024	Ten	10	10	LT-10	

Latham's College Games Played/Games Started:

Year	Team	GP	ĞS	Starts by Position
2021	Alabama	14	0	_
2022	Alabama	13	13	RT-13
2023	Alabama	14	14	RT-14
College Totals		41	27	RT-27

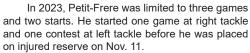




# **#78 • T NICHOLAS PETIT-FRERE**

6-5, 316, 3rd Year/3rd with Titans, Ohio State Click for complete bio

**Nicholas Petit-Frere** (pronounced "puh-TEET FRAIR") is in his third NFL season in 2024. He was selected by the Titans with the 69th overall pick in the third round of the 2022 NFL Draft.





As a rookie, Petit-Frere started 16 games at right tackle. He joined **Michael Roos** (2005), **Chance Warmack** (2013) and **Jack Conklin** (2016) as the only offensive linemen in the franchise's "Titans era" (1999–present) to start at least 16 games as a rookie. Petit-Frere helped running back **Derrick Henry** rush for 1,538 yards, which ranked second in the NFL.

In four seasons at Ohio State, Petit-Frere saw action in 35 career games with 20 starts. He was a member of three consecutive Big Ten Conference championship teams (2018-20) and was a part of two Ohio State teams that qualified for the College Football Playoffs (2019-2020).

As a junior in 2021, he was named first team All-Big Ten by both the coaches and media after starting all 12 games at left tackle, helping Ohio State lead the nation in total offense and scoring offense. He added first-team All-American honors by the Football Writers Association of America and CBS Sports.

As a sophomore in 2020, he received second-team All-Big Ten honors after starting seven games at right tackle for the eighth-ranked rushing attack in the country. He was an Academic All-Big Ten selection.

Petit-Frere is a native of Tampa, Fla.

#### Petit-Frere's Career Regular Season Games Played/Games Started:

<u>Year Team</u>		GP	GS	Starts by Position	
2022	Ten	16	16	RT-16	
2023	Ten	3	2	RT-1, LT-1	
2024	Ten	9	5	RT-5	
NFL Totals		28	23	RT-22, LT-1	

# **#75 • G DILLON RADUNZ**

# 6-6, 301, 4th Year/4th with Titans, North Dakota State Click for complete bio

**Dillon Radunz** (pronounced "RAY-dinz") is in his fourth NFL season in 2024. He was selected by the Titans with the 53rd overall pick in the second round of the 2021 NFL Draft.

In 2023, he returned from a season-ending knee injury during the previous season to record career highs with 16 games played and 11 starts.

He logged starts at four different offensive line positions: seven starts at right tackle, two starts at left guard, one start at left tackle and one start at right guard. Radunz was voted by his teammates as the Ed Block Courage Award winner for the Titans in 2023.

In 2022, he appeared in 11 games, including four starts. He started two games at left guard and two games at right guard. His season came to an end on Dec. 21 when he was placed on injured reserve.

As a rookie in 2021, he appeared in 12 games with one start at left tackle.

A native of Becker, Minn., Radunz declared for the NFL Draft after North Dakota State's lone fall game his senior season, choosing to forego the Bisons' spring football schedule.

He started 32 collegiate games—all at left tackle—at NDSU and was a member of four Missouri Valley Football Conference championship teams and three NCAA Division I football national championships.

Radunz's Career Regular Season Games Played/Games Started:

Year	Team	GP	GS	Starts by Position
2021	Ten	12	1	LT-1
2022	Ten	11	4	RG-2, LG-2
2023	Ten	16	11	RT-7, LG-2, RG-1, LT-1
2024	Ten	9	9	RG-9
NFL To	otals	48	25	RG-12, RT-7, LG-4, LT-2

# #77 • G PETER SKORONSKI

6-4, 313, 2nd Year/2nd with Titans, Northwestern Click for complete bio

**Peter Skoronski** was selected by the Titans with the 11th overall pick in the first round of the 2023 NFL Draft.

As a rookie in 2023, Skoronski started 14 games at left guard and helped running back **Derrick Henry** finish second in the NFL with 1,167 rushing yards. He was one of nine NFL rookie offensive linemen

in 2023 to register 14 or more starts, and he joined **Nicholas Petit-Frere** (2022), **Jack Conklin** (2016), **Chance Warmack** (2013), **Michael Roos** (2005) and **Jacob Bell** (2004) as the only rookie offensive linemen to record at least 14 starts for the franchise during its "Titans era" (1999–present).

During a three-year career at Northwestern University, Skoronski started all 33 games at left tackle without missing a game. He earned second-team All-Big Ten honors as a freshman and first-team recognition in each of the next two seasons. He became the first offensive lineman in program history to earn two All-Big Ten first-team awards.

As a junior in 2022, he was named the Rimington-Pace Big Ten Offensive Lineman of the Year—the first ever by a Northwestern lineman—after starting all 12 games at left tackle. He was the first player in school history to become a unanimous first-team All-American and was named first-team All-Big Ten by coaches and media. He finished as a finalist for the 2022 Outland Trophy.

When the Titans drafted Skoronski, he became Northwestern's highest draft selection since guard **Chris Hinton** went to Denver with the fourth pick in 1983, and he was the 11th player in program history to be picked in the first round.

His grandfather, **Bob Skoronski Sr.**, was a left tackle for the Green Bay Packers, playing nine total seasons with the franchise. He was a permanent offensive captain for the Packers under **Vince Lombardi** and played on five NFL championship teams. In 1976, he was inducted into the Packers Hall of Fame. **Bob Skoronski Jr.**, Peter's father, was an All-Ivy League football player at Yale.

Peter Skoronski attended Maine South High School in Park Ridge, III.

# Skoronski's Career Regular Season Games Played/Games Started:

rear	ream	GP	GS	Starts by Position	_
2023	Ten	14	14	LG-14	
2024	Ten	10	10	LG-10	
Totals		24	24	LG-24	



**Tennessee Titans at Houston Texans** 



# **MORE TITANS OFFENSIVE LINEMEN**

#### 66 - G LOGAN BRUSS

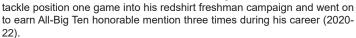
#### 6-5, 317, 2nd Year/1st with Titans, Wisconsin

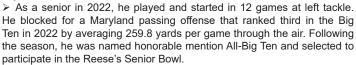
- ➤ Logan Bruss was claimed by the Titans off waivers from the Los Angeles Rams on Nov. 12, 2024.
- > Bruss was selected by the Rams in the third round (104th overall) of the 2022 NFL Draft.
- > Prior to joining the Titans, he appeared in eight games with three starts at left guard for the Rams in 2024.
- > He spent his rookie season on injured reserve and the 2023 campaign on the Rams practice squad.
- > During a 41-game career at the University of Wisconsin, he registered 34 starts, including 25 starts at right tackle and six starts at right guard.
- > He earned second-team All-Big Ten as a senior.
- > He is a native of Kimberly, Wis.

#### 71 - OL JAELYN DUNCAN

#### 6-6, 306, 2nd Year/2nd with Titans, Maryland

- > Jaelyn Duncan was selected by the Tennessee Titans in the sixth round (186th overall) of the 2023 NFL Draft.
- > As a rookie in 2023, Duncan saw action in 10 games and registered five starts at left tackle.
- ➤ In five seasons at Maryland (2018-22), Duncan appeared in 42 games with 39 starts. A four-year starter on the offensive line, he won the starting left





As a junior in 2021, Duncan appeared in all 13 games with 11 starts at left tackle. He was part of an offense that set a program record for most passing yards in a season with 3,960, protecting quarterback Taulia Tagovailoa, who broke program records in passing yards (3,860), passing touchdowns (26), completions (328), completion percentage (69.2%) and 300-yard passing games (seven). Duncan was named honorable mention All-Big Ten.

> Duncan is a native of New Carrollton, Md.

#### 2024 Notes:

Placed on injured reserve on Oct. 26, 2024.

#### 62 - C/G COREY LEVIN

# 6-4, 307, 6th year, Chattanooga

- Corey Levin was originally selected by the Titans in the sixth round (217th overall) of the 2017 NFL Draft.
- > After appearing in 16 games for the Titans in 2023, Levin was re-signed as a free agent during training camp in 2024.
- ➤ In 2022, he appeared in all 17 games, including starts at center in the final three games of the season.
- ➤ He played in 16 games during his previous stint with the Titans (2017-18) before spending time with Denver and Chicago in 2019 and New England in 2020. He signed with the Jets during the 2021 offseason and was there through the 2021 preseason. He was claimed by the Titans off waivers from the Jets on Sept. 1, 2021.
- > In 2018, he appeared in all 16 games for the Titans with one start (Oct. 21 vs. the Chargers in London).
- > As a rookie in 2017, Levin spent the entire season on the 53-man roster but did not see game action. He was inactive 14 times and did not play in two other contests.
- > A native of Dacula, Ga., he appeared in 52 career games with 51 starts at Chattanooga, 45 of which were consecutive. He developed versatility over his four-year collegiate career, making starts at left guard, and both tackle spots.



#### 61 - OL JOHN OJUKWU

#### 6-5, 309, 1st Year/1st with Titans, Boise State

- > John Ojukwu (last name pronounced "oh-JOO-koo") was signed by the Titans as a rookie free agent on May 12, 2023.
- > As a rookie in 2023, he spent the beginning of the campaign on the practice squad before being promoted to the 53-man roster in Week 16. He appeared in three games, logging three starts as a jumbo tight end.

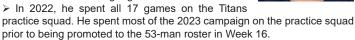


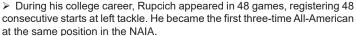
- > In six seasons at Boise State (2017-22), he played in 56 games with 51 starts. He made 18 starts as a right tackle during his first two seasons and then transitioned to left tackle and started in all 33 games he played in his final three seasons. He ended his career with 43 consecutive starts.
- > As a graduate in 2022, he was the only Bronco to start all 14 games on offense. He did not allow a sack and did not commit a false start or a holding penalty. He was a team captain and was named to the All-Mountain West first team.
- As a senior in 2021, he started all 12 games at left tackle and was named to the All-Mountain West first team.
- He is a native of Boise, Idaho.

# 76 - OL ANDREW RUPCICH

#### 6-6, 318, 1st Year/1st with Titans, Culver-Stockton

- > Andrew Rupcich (last name pronounced "RUPP-sitch") was signed by the Titans as a rookie free agent on May 13, 2022.
- ➤ In 2023, he spent the majority of the campaign on the practice squad before finishing the season on the 53-man roster. He appeared in five games and notched two starts at right guard.





> As a fifth-year senior in 2021, he started all 11 games at left tackle and earned first-team All-American honors from the Associated Press, NAIA, and the American Football Coaches Association.

> He is a native of Wonder Lake, III.

#### 2024 Notes:

> Placed on injured reserve on Nov. 2, 2024.

#### 72 - T LEROY WATSON IV

#### 6-5, 310, 2nd Season/1st with Titans, Texas-San Antonio

- > The Titans acquired Leroy Watson IV in a trade with the Cleveland Browns during the 2024 offseason.
- > Prior to joining the Titans, Watson appeared in seven games in his career, all in 2023 with the Browns.
- > He initially started his career as a rookie free agent signed by the Falcons in 2022 before spending the season on the 49ers practice squad.
- > Appeared in 37 games at UTSA (2019-21), where he played tight end. Watson recorded 25 receptions for 297 yards and two touchdowns in his college career.
- > The Snellville, Ga., native transferred to UTSA after beginning his college career at Hutchinson (Kansas) Community College (2017-18).









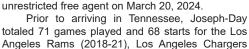
# TITANS DEFENSIVE LINEMEN

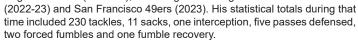
No.	Name	Ht	Wt	Exp	College
91	Coburn, Keondre	6-2	332	2	Texas
90	Davidson, Marlon (IR)	6-3	303	4	Auburn
69	Joseph-Day, Sebastian	6-4	310	6	Rutgers
97	Lynch, James	6-4	295	5	Baylor
96	McLendon Jr., TK (IR)	6-4	275	2	Eastern Kentucky
98	Simmons, Jeffery	6-4	305	6	Mississippi State
93	Sweat, T'Vondre	6-4	366	R	Texas

# #69 • DE SEBASTIAN JOSEPH-DAY

#### 6-4, 310, 6th Year/1st with Titans, Rutgers Click for complete bio

Defensive lineman **Sebastian Joseph-Day** is in his sixth NFL season and his first season with the Titans in 2024. He was signed by the Titans as an unrestricted free agent on March 20, 2024.





In 2023, Joseph-Day started the first 14 games of the season with the Chargers and collected 32 tackles, three sacks and 25 quarterback pressures. After being released by the Chargers, he was signed by the 49ers as a free agent on Dec. 27 and saw action as a reserve in the final two regular season contests, amassing five tackles. He then appeared as a reserve in all three of the 49ers' postseason contests and registered three tackles, including a tackle in Super Bowl LVIII.

Joseph-Day originally entered the NFL as a sixth-round pick (195th overall) of the Rams in 2018. After not seeing game action his entire rookie campaign, he totaled 38 starts and six sacks over the next three seasons with the Rams, culminating with an appearance in the Rams' Super Bowl LVI victory. He then joined the Chargers during the 2022 offseason and played in 30 regular season games with the club before heading to San Francisco.

The Stroudsburg, Pa., native played five seasons at Rutgers, where he amassed 90 total tackles, 3.5 sacks, two passes defensed, two forced fumbles and one fumble recovery.

#### 2024 Game Notes:

- ➤ At Chicago (9/8), started in his Titans debut and totaled three tackles, one sack, two quarterback pressures, two tackles for loss and one pass defensed. He became the first Titans defender to reach each of those marks in a game since Denico Autry accomplished the feat against the Houston Texans on Dec. 24, 2022. Joseph-Day was credited with a 19-yard sack of Caleb Williams in the first quarter. The 19 sack yards on the play were the most yards on a single sack by a Titans player since Dec. 1, 2021, when Derick Roberson sacked Jacksonville's Trevor Lawrence for a 20-yard loss.
- > Against the N.Y. Jets (9/15), tallied a pair of tackles.
- > Against Green Bay (9/22), posted one tackle.
- > At Miami (9/30), tied for second on the team with six tackles, including a sack. He sacked Tyler Huntley for a 10-yard loss in the third quarter, picking up his 13th career sack.
- > Against Indianapolis (10/13), contributed two tackles and a quarterback pressure.
- > At Buffalo (10/20), recorded one tackle and two quarterback pressures.
- > At Detroit (10/27), posted four tackles and a quarterback pressure.
- > Against New England (11/3), totaled two tackles, including a half sack, and added three quarterback pressures. In the third quarter, he combined with Jack Gibbens to sack Drake Maye for a seven-yard loss. The play gave him 2.5 sacks in 2024 and 13.5 sacks in his career.

- > At the Los Angeles Chargers (11/10), credited with three tackles.
- > Against Minnesota (11/17), posted a tackle.

Joseph-Day's Career Regular Season Statistics:

Year	Team	GP	GS	Tackle	Sack	QBP	TFL	Int	PD	FF	FR
2018	LAR	0	0	0	0.0	0	0	0	0	0	0
2019	LAR	16	15	44	2.0	10	5	0	1	0	0
2020	LAR	16	16	55	1.0	9	1	0	3	1	0
2021	LAR	7	7	38	3.0	14	3	0	0	0	0
2022	LAC	16	16	56	2.0	19	9	1	1	1	1
2023	LAC/SF	16	14	37	3.0	25	3	0	0	0	0
2024	Ten	10	7	25	2.5	12	3	0	1	0	0
<b>Totals</b>		81	75	255	13.5	89	24	1	6	2	1

Joseph-Day's Career Postseason Statistics:

Year	Team	GP	GS 1	<b>Tackle</b>	Sack	QBP	TFL	Int	PD	FF	FR
2018	LAR	0	0	0	0.0	0	0	0	0	0	0
2020	LAR	2	2	8	0.0	0	0	0	0	0	0
2021	LAR	1	0	0	0.0	0	0	0	0	0	0
2022	LAC	1	1	3	0.5	1	0	0	1	0	0
2023	SF	3	0	3	0.0	0	0	0	0	0	0
Totals		7	3	14	0.5	1	0	0	1	0	0

#### Joseph-Day's Regular Season Single-Game Highs:

Tackles - 9 at Indianapolis (9/19/21)

Sacks - 1 (13 times, last at Miami, 9/30/24)

**Interceptions -** 1 at Denver (1/8/23)

Forced Fumbles - 1 (Twice, last vs. Kansas City, 11/20/22)

Fumble Recoveries - 1 at Arizona (11/27/22)

Passes Defensed - 1 (Six times, last at Chicago, 9/8/24)

#### Joseph-Day's Postseason Single-Game Highs:

Tackles - 6 at Green Bay (1/16/21)

Sacks - 0.5 at Jacksonville (1/14/23)

Passes Defensed - 1 at Jacksonville (1/14/23)

# **#98 • DT JEFFERY SIMMONS**

6-4, 305, 6th Year/6th with Titans, Mississippi State Click for complete bio

Defensive lineman **Jeffery Simmons** is in his sixth NFL season in 2024. He was selected by the Titans in the first round (19th overall) of the 2019 NFL Draft

During his first five seasons, Simmons appeared in 68 games with 66 starts and earned two Pro Bowl berths. The three-time team captain (2021-

23) accumulated 240 tackles, 26.5 sacks, 20 passes defensed, three forced fumbles and four fumble recoveries. He was third on the defense in sacks during that span behind only **Harold Landry III** (37) and **Denico Autry** (28.5).

In 2023, although he was limited to 12 games and finished the season on injured reserve, he managed to register 5.5 sacks, marking his third consecutive season to reach that number or higher. He added 44 tackles, 38 quarterback pressures, 11 tackles for loss, one forced fumble, one fumble recovery and one pass defensed. For the first time in his career, he received the honor of the team's nomination for the Walter Payton NFL Man of the Year award.

In 2022, Simmons appeared in 15 games and anchored a unit that ranked first in the NFL in rushing defense (76.9 opponent rushing yards per game). En route to his second consecutive Pro Bowl appearance, he totaled 53 tackles, 7.5 sacks, 43 quarterback pressures, nine tackles for loss, one forced fumble and a career-high seven passes defensed, which tied for the fourth-best mark among all NFL defensive linemen. Simmons and Arizona's **J.J. Watt** were the NFL's only players in 2022 with at least seven sacks and seven passes defensed.

Before the start of the 2021 season, Simmons was named a team captain for the first time in his career, and he went on to become one of six players on the roster to start all 17 games. He was named to his first career Pro Bowl and added Associated Press second-team All-Pro honors after setting career highs in several categories, including sacks (8.5), tackles (54), quarterback pressures (58), tackles for loss (12) and passes defensed (six). He led the squad in pressures and placed third in sacks. Among all defensive tackles in the NFL, his 8.5 sacks ranked sixth. In the divisional







playoffs, he set a franchise postseason record with three sacks.

In 2020, Simmons appeared and started in 15 games. With three defensive fumble recoveries, he tied **Chase Young** for the most in the NFL in 2020 and was the first Titans defender with three fumble recoveries in a season since 2005, when linebacker **Brad Kassell** accomplished the feat. Simmons ranked second on the team with 19 quarterback pressures and added 49 tackles, three sacks, three tackles for loss, five passes defensed and one forced fumble. In the franchise's "Titans era" (since 1999), he became the first player to post at least three fumble recoveries, three sacks and five passes defensed in the same season. He also had three tackles and a tackle for loss in one playoff contest.

Simmons began his rookie season on the non-football injury list due to a knee injury he suffered during training in February 2019. He missed the first six games of the season before joining the 53-man roster in Week 7.

His rookie totals included 40 tackles, two sacks, two tackles for loss, 14 quarterback pressures and one pass defensed in nine games (seven starts). He added four tackles, three quarterback pressures and a fumble recovery in three playoff contests.

During a three-year career as a defensive tackle at Mississippi State, Simmons appeared in 38 contests with 28 starts. He finished his career ranked sixth in school history with 32.5 tackles for loss. He also tied for sixth in MSU annals with five forced fumbles and tied for fourth with three blocked kicks. His totals also included 163 tackles, seven sacks, seven passes defensed and two defensive touchdowns.

He was a first-team All-SEC selection as a sophomore and junior and was one of two players in the nation to be named a Bednarik Award Semifinalist in both 2017 and 2018.

As a junior in 2018, Simmons was named second-team All-American after totaling 63 tackles, 17 tackles for loss and two sacks. His 17 tackles for loss led the team, ranked fourth in the SEC and were the third-most in single-season school history.

During his sophomore season (2017), he set a career high with five sacks and added 12 tackles for loss. With three total blocked kicks and punts, he became the first SEC player since 2004 to lead the nation in the category.

Simmons is a native of Macon, Miss.

#### 2024 Game Notes:

- > At Chicago (9/8), registered two tackles, including a tackle for loss.
- > Against the N.Y. Jets (9/15), tied for third on the defense with five tackles. Late in the second quarter, he teamed with Ernest Jones IV to end a Jets drive with a two-yard tackle for loss against Breece Hall on third-and-one.
- > Against Green Bay (9/22), totaled five tackles, including his first sack of the season. In the second quarter, he dropped Malik Willis for a two-yard sack on a third down.
- > At Miami (9/30), he was inactive due to an elbow injury.
- > Against Indianapolis (10/13), recorded three tackles, including a tackle for loss, and tied for the team lead with three quarterback pressures.
- > At Buffalo (10/20), posted two tackles, two quarterback pressures and one pass defensed.

- > At Detroit (10/27), totaled four tackles, one sack, three quarterback pressures, two tackles for loss and one forced fumble. He recorded a stripsack in the third quarter, taking down Jared Goff and registering a forced fumble on the play (recovered by the Lions). He notched his third career strip-sack and his fourth career forced fumble.
- ➤ Against New England (11/3), totaled five tackles, one sack, one fumble recovery and a team-high seven quarterback pressures. His seven quarterback pressures were his most in a game since posting seven at Washington on Oct. 9, 2022. In the second quarter, he pressured Drake Maye to help cause an interception by Amani Hooker. In the third quarter, he dropped Drake Maye for a six-yard sack to increase his season total to three sacks and his career total to 29.5 sacks. In the fourth quarter, he recorded his fifth career defensive fumble recovery (first in 2024) after Drake Maye lost the ball on a strip-sack by Arden Key. Simmons recovered the ball at New England's 26-yard line to set up a go-ahead score.
- > At the Los Angeles Chargers (11/10), posted five tackles, a team-high three quarterback pressures and a pass defensed.
- ➤ Against Minnesota (11/17), produced four tackles, one forced fumble and one fumble recovery, and he led the defense with six quarterback pressures. In the first quarter, he recovered a Vikings fumble, which led to a Titans field goal on the ensuing possession. In the third quarter, he was credited with a forced fumble against running back Aaron Jones Sr., but the ball was recovered by the Vikings. It was his fifth career forced fumble and his second forced fumble of 2024, which set a career high.

#### Simmons' Career Regular Season Statistics:

Year	Team	GP	GS	Tackle	Sack	QBP	TFL	Int	PD	FF	FR
2019	Ten	9	7	40	2.0	14	2	0	1	0	0
2020	Ten	15	15	49	3.0	20	3	0	5	1	3
2021	Ten	17	17	54	8.5	58	12	0	6	0	0
2022	Ten	15	15	53	7.5	43	9	0	7	1	0
2023	Ten	12	12	44	5.5	38	11	0	1	1	1
2024	Ten	9	9	35	3.0	25	6	0	2	2	2
Totals		77	75	275	29.5	198	43	0	22	5	6

#### Simmons' Career Postseason Statistics:

Year	Team	GP	GS	Tackle	Sack	QBP	TFL	Int	PD	FF	FR
2019	Ten	3	0	4	0.0	3	0	0	0	0	1
2020	Ten	1	1	3	0.0	0	1	0	0	0	0
2021	Ten	1	1	8	3.0	3	3	0	0	0	0
Totals		5	2	15	3.0	6	4	0	0	0	1

#### Simmons' Regular Season Single-Game Highs:

Tackles - 7 vs. Cleveland (12/6/20)

Sacks - 3 at Los Angeles Rams (11/7/21)

Forced Fumbles - 1 (Five times, last vs. Minnesota, 11/17/24) Fumble Recoveries - 1 (Six times, last vs. Minnesota, 11/17/24)

### Simmons' Postseason Single-Game Highs:

Tackles - 8 vs. Cincinnati (1/22/22)

Sacks - 3 vs. Cincinnati (1/22/22)

Forced Fumbles - 1 (Twice, last vs. N.Y. Giants, 9/11/22)

Fumble Recoveries - 1 at Baltimore (1/11/20)

# **SACKS BY DEFENSIVE TACKLES SINCE 2020**

Since the beginning of **Jeffery Simmons'** second NFL season in 2020, his totals include 26.5 sacks. In that time, he ranks in the NFL's top 10 in sacks among defensive tackles (or nose tackles).

Most sacks by defensive tackles (or nose tackles) from 2020 to 2024:

Def	ensive Tackle	Sacks	
1.	Chris Jones	45.5	
2.	Aaron Donald	39.0	
3.	Quinnen Williams	36.5	
4.	DeForest Buckner	36.0	
5.	Cameron Heyward	31.5	
6.	Javon Hargrave	31.0	
7.	Jeffery Simmons	27.5	
	Dexter Lawrence II	27.5	
9.	Nnamdi Madubuike	26.5	
10.	Jonathan Allen	26.0	





# 2019-23 TACKLES, SACKS & PASSES DEFENSED

From the time **Jeffery Simmons** entered the NFL as a first-round pick in 2019 through the end of the 2023 campaign, he was one of only four NFL players with at least 200 total tackles, 25 sacks and 20 passes defensed. The rest of the group included **T.J. Watt, Cameron Heyward** and **Kyle Van Noy**. Simmons and Heyward were the only interior defensive linemen in the league to accomplish the feat.

# NFL players with a minimum of 200 tackles, 25 sacks and 20 passes defensed from 2019 to 2023:

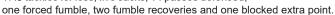
		Total		Passes	
Player	Team	Tackles	Sacks	Defensed	
T.J. Watt	Pittsburgh	279	76.5	35	
Cameron Heyward	Pittsburgh	333	35.5	23	
Kyle Van Noy	NE/Mia/LAC/Bal	267	31.5	26	
Jeffery Simmons	Tennessee	233	26.5	20	

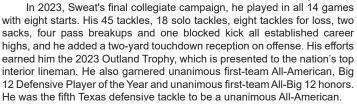
# #93 • NT T'VONDRE SWEAT

6-4, 366, Rookie, Texas Click for complete bio

Defensive tackle **T'Vondre Sweat** was selected by the Titans in the second round (38th overall) of the 2024 NFL Draft.

During his five-year career at the University of Texas, Sweat appeared in 62 games with 17 starts. He finished his collegiate career with 128 tackles, 17.5 tackles for loss, five sacks, 14 passes defensed,





As a senior in 2022, Sweat played in all 13 games with nine starts and established a then-career high with 30 tackles and added 2.5 tackles for loss, seven quarterback hurries and four pass breakups. He was named honorable mention All-Big 12 by the league's coaches.

He is a native of Huntsville, Texas.

# 2024 Game Notes:

- > At Chicago (9/8), recorded a start in his first NFL game and registered two quarterback pressures.
- > Against Green Bay (9/22), tallied four tackles, which were the first four tackles of his career, and added a quarterback pressure.
- > At Miami (9/30), tied for second on the defense with six tackles, including a team-high two tackles for loss.



- > Against Indianapolis (10/13), contributed three tackles.
- > At Buffalo (10/20), posted four tackles and tied for the team high with three quarterback pressures.
- > At Detroit (10/27), registered four tackles.
- Against New England (11/3), tallied a pair of tackles.
- > At the Los Angeles Chargers (11/10), registered three tackles.
- > Against Minnesota (11/17), generated five tackles, including a tackle for loss, and added five quarterback pressures.

#### Sweat's 2024/Career Regular Season Statistics:

Year	Team	GP	GS	Tackle	Sack	QBP	TFL	Int	PD	FF	FR
2024	Ten	10	9	31	0.0	13	3	0	0	0	0

#### Sweat's Regular Season Single-Game Highs:

**Tackles -** 6 at Miami (9/30/24)

Tackles For Loss - 2 at Miami (9/30/24)

#### Sweat's College Career Statistics:

Year	Team	GP	GS	Tackle	Sack	TFL	Int	PD	FF	FR
2019	Texas	13	0	9	1.0	1.0	0	2	0	1
2020	Texas	10	0	22	1.0	4.0	0	1	1	1
2021	Texas	12	0	22	1.0	2.0	0	3	0	0
2022	Texas	13	9	30	0.0	2.5	0	4	0	0
2023	Texas	14	8	45	2.0	8.0	0	4	0	0
<b>Totals</b>		62	17	128	5.0	17.5	0	14	1	2

# **MORE TITANS DEFENSIVE LINEMEN**

#### 91 - DL KEONDRE COBURN

6-2, 332, 2nd Year/2nd with Titans, Texas

- > Signed to the Titans active roster from the Chiefs' practice squad on Dec. 13, 2023.
- > In 2023, Coburn participated in four games for the Titans after appearing in one contest with the Kansas City Chiefs. He registered seven tackles for the Titans defense.
- > Originally drafted by the Chiefs in the sixth round (193rd overall) of the 2023 NFL Draft.
- > Saw action as a reserve in one game with the Chiefs and recorded a tackle for loss.
- ➤ Played in 51 career games with 45 starts at the University of Texas and was named second-team All-Big 12 by the league's coaches and the Associated Press in 2022.
- > Native of Houston, Texas.

#### 2024 Game Notes:

> At Miami (9/30), registered his first career start but exited the game in the first quarter with a knee injury.

#### 97 - DL JAMES LYNCH

#### 6-4, 295, 5th Season/1st with Titans, Baylor

- ➤ James Lynch was signed to the Titans practice squad on August 29, 2024.
- Lynch was initially selected in the fourth round (130th overall) of the 2020 NFL Draft by the Minnesota Vikings. He appeared in 37 games in four seasons (2020-23) with the Vikings, racking up 53 tackles, two sacks, four tackles for loss and a fumble
- de ad ad anur 33 le
- ➤ Spent the entirety of the 2023 season on injured reserve after suffering a knee injury in training camp.
- ➤ Played in 15 games in 2022, recording 20 tackles.
- Racked up 30 tackles and a sack in 2021.
- > Lynch played in 38 games in three seasons at Baylor (2017-19), totaling 101 tackles, 33.5 tackles for loss and 22 sacks, including 13.5 in 2019.
- ➤ Lynch is a native of Round Rock, Texas.







# TITANS INSIDE LINEBACKERS

No.	Name	Ht	Wt	Exp	College
17	Baker, Jerome	6-2	232	7	Ohio State
45	Campbell, Chance (IR)	6-2	232	3	Mississippi
50	Gibbens, Jack	6-3	242	2	Minnesota
57	Gifford, Luke	6-3	243	6	Nebraska
51	Gray, Cedric	6-2	234	R	North Carolina
56	Murray Jr., Kenneth	6-2	241	5	Oklahoma
41	Reese IV, Otis	6-3	214	2	Mississippi
54	Wallow, Garret (IR)	6-2	230	4	Texas Christian
52	Williams, James	6-4	232	R	Miami (Fla.)

# **#17 • LB JEROME BAKER**

6-2, 232, 7th Year/1st with Titans, Ohio State Click for complete bio

Linebacker **Jerome Baker** is in his seventh NFL season and his first campaign with the Titans in 2024. He was acquired in a trade with the Seattle Seahawks on Oct. 24, 2024.

After being selected by the Miami Dolphins in the third round (73rd overall) of the 2018 NFL Draft, Baker spent his first six seasons in Miami before

signing with the Seahawks as a free agent in March 2024.

In his six-plus seasons prior to joining the Titans, Baker recorded 87 starts in 99 career games, missing only seven contests since entering the NFL. His totals in that span included 618 tackles, 23.5 sacks, five interceptions, two interception returns for touchdowns, 23 passes defensed, 33 tackles for loss, seven forced fumbles and one fumble recovery.

In 2024, before his Week 8 arrival in Tennessee, Baker appeared and started in five games for Seattle. He accumulated 37 tackles, one sack, two passes defensed, two tackles for loss, one forced fumble and one fumble recovery.

In 2021, Baker was the Dolphins' nominee for the Walter Payton NFL Man of the Year Award.

The Cleveland, Ohio, native attended Ohio State University, where he participated in 33 total games, accumulating 158 tackles, seven sacks and two interceptions. As a junior in 2017, he earned All-Big Ten honorable mention

### 2024 Game Notes:

> Against Minnesota (11/17), made his first appearance in a Titans uniform and recorded his 100th career regular season game. He contributed eight tackles and a quarterback pressure.

#### Baker's Career Regular Season Statistics:

Year	Team	GP	GS	Tackle	Sack	QBP	TFL	Int	PD	FF	FR
2018	Mia	16	11	76	3.0	4	4	1	3	0	0
2019	Mia	16	15	124	1.5	12	3	1	4	2	0
2020	Mia	16	11	111	7.0	14	7	0	3	2	0
2021	Mia	16	16	92	5.5	25	9	1	4	1	0
2022	Mia	17	17	100	4.0	11	6	0	4	1	0
2023	Mia	13	12	78	1.5	9	2	2	3	0	0
2024	Sea/Tei	n 6	5	45	1.0	5	2	0	2	1	1
Totals		100	87	626	23.5	80	33	5	23	7	1

# Baker's Career Postseason Statistics:

Year	Team	GP	GS	Tackle	Sack	QBP	TFL	Int	PD	FF	FR
2022	Mia	1	1	7	1.0	3	1	0	0	0	0
Totals		1	1	7	1.0	3	1	0	0	0	0

#### Baker's Regular Season Single-Game Highs:

**Tackles -** 16 at New England (9/13/20) **Sacks -** 2.5 vs. Kansas City (12/13/20)

Interceptions - 1 (Five times, last at N.Y. Jets, 11/24/23)

Forced Fumbles - 1 (Seven times, last vs. N.Y. Giants, 10/6/24)

#### Baker's Career Postseason Single-Game Highs:

**Tackles -** 7 at Buffalo (1/15/23) **Sacks -** 1 at Buffalo (1/15/23)

# #50 • LB JACK GIBBENS

6-3, 242, 3rd Year/3rd with Titans, Minnesota Click for complete bio

Linebacker **Jack Gibbens** is in his third NFL season in 2024. He was originally signed by the Titans as a rookie free agent on May 13, 2022.

In 2023, he won a starting job at inside linebacker during training camp. He appeared in 14 games with 13 starts before finishing the campaign on injured reserve. His totals included 92

tackles, which ranked second on the team, in addition to one sack, seven quarterback pressures, three tackles for loss and three passes defensed. He also contributed three stops on special teams.

As a rookie in 2022, he rejoined the Titans on the practice squad after one game (Sept. 12) after being waived in the final roster cutdown. He then appeared in five games with two starts during the season and totaled 27 tackles, one interception and one special teams tackle.

Prior to reaching the NFL, he appeared in 13 games with 13 starts in one season at Minnesota (2021), totaling 92 tackles, 4.5 tackles for loss, three passes defensed and one forced fumble.

The Bulverde, Texas, native transferred to Minnesota after playing four seasons at Abilene Christian (2017-20) where he saw action in 39 games and recorded 257 tackles, 22 tackles for loss, seven sacks, five interceptions, 11 passes defensed, one forced fumble, three fumble recoveries and one blocked kick.

### 2024 Game Notes:

- > At Chicago (9/8), started and posted three tackles, two quarterback pressures and one special teams tackle.
- > At Detroit (10/27), started and led the defense with eight tackles. It was his seventh career game with eight or more tackles. He added a quarterback pressure.
- > Against New England (11/3), led the team and set a then-career high with 14 tackles, including a half sack. He tied for the team lead with two tackles for loss, which also established a career high. In the third quarter, he combined with Sebastian Joseph-Day to sack Drake Maye for a seven-yard loss.
- At the Los Angeles Chargers (11/10), led the team and set a career high with 15 total tackles. It was his second consecutive week setting a career high in tackles (14 vs. New England). He joined Azeez Al-Shaair (Oct. 8-15, 2023) as the only Titans players since the start of the 2011 season with at least 14 tackles in two consecutive games. He added a quarterback pressure.
- > Against Minnesota (11/17), logged his 20th career start. He left the game in the third quarter with an ankle injury.

#### Gibbens' Career Regular Season Statistics:

Year	Team	GP	GS T	Tackle	Sack	QBP	TFL	Int	PD	FF	FR
2022	Ten	5	2	27	0.0	0	0	1	1	0	0
2023	Ten	14	13	92	1.0	7	3	0	3	0	0
2024	Ten	10	5	41	0.5	5	2	0	0	0	0
Totals		29	20	160	1.5	12	5	1	4	0	0

### Gibbens' Regular Season Single-Game Highs:

**Tackles -** 15 at L.A. Chargers (11/10/24)

**Sacks -** 1 vs. Atlanta (10/29/23)

Interceptions - 1 vs. Houston (12/24/22)

Passes Defensed - 1 (Four times, last vs. Indianapolis 12/3/23)





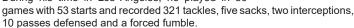


# #56 • LB KENNETH MURRAY JR.

# 6-2, 241, 5th Year/1st with Titans, Oklahoma Click for complete bio

Linebacker **Kenneth Murray Jr.** is in his fifth NFL season and his first campaign with the Titans in 2024. He was signed as an unrestricted free agent on March 14, 2024.

Prior to joining the Titans, Murray spent four years (2020-23) with the Los Angeles Chargers. During his time in Los Angeles, he played in 59



In 2023, Murray started 15 games and tied a pair of career highs with 107 tackles and seven tackles for loss. He also set a career high with three sacks.

Murray was selected by the Chargers in the first round (23rd overall) of the 2020 NFL Draft.

At the University of Oklahoma, Murray earned first-team All-Big 12 recognition and was a semifinalist in 2019 for the Bednarik and Butkus awards. He finished his Sooners career tied for 11th in school history in career tackles (335) and eighth among linebackers in sacks (9.5).

He is a native of Missouri City, Texas.

#### 2024 Game Notes:

- > At Chicago (9/8), started in his Titans debut and tied for the team lead with six tackles.
- > Against the N.Y. Jets (9/15), ranked second on the defense with eight tackles, including a tackle for loss, and added a quarterback pressure.
- ➤ Against Green Bay (9/22), tied for second on the team with eight tackles and set a career high with two sacks. In the second quarter, he sacked Malik Willis for a 10-yard loss, and he added another sack later in the second quarter, when he took Willis down for no gain. His first two sacks of the season gave him seven in his career.
- > At Miami (9/30), led the defense with nine tackles, including a tackle for loss.
- > Against Indianapolis (10/13), tied for second on the defense with eight tackles, including a tackle for loss.
- > At Buffalo (10/20), led the team with seven tackles. He logged his fifth consecutive game with at least seven tackles, which is the best such streak of his career
- > At Detroit (10/27), tallied one tackle and one guarterback pressure.
- > Against New England (11/3), tied for third on the defense with six total tackles and added a quarterback pressure.
- > At the Los Angeles Chargers (11/10), ranked third on the team with six tackles.
- > Against Minnesota (11/17), paced the defense with 10 tackles, including a sack. In the third quarter, he helped end a Vikings drive with a one-yard

sack of Sam Darnold on third down. With his third sack of 2024, he tied the career high he set in 2023 as a member of the Los Angeles Chargers.

#### Murray's Career Regular Season Statistics:

Year	Team	GP	GS	Tackle	Sack	QBP	TFL	Int	PD	FF	FR
2020	LAC	16	16	107	1.0	4	5	0	3	0	0
2021	LAC	11	6	31	0.0	7	2	0	0	0	0
2022	LAC	17	16	76	1.0	9	7	1	3	1	0
2023	LAC	15	15	107	3.0	13	7	1	4	0	0
2024	Ten	10	10	69	3.0	8	5	0	0	0	0
<b>Totals</b>		69	63	390	8.0	41	26	2	10	1	0

#### Murray's Career Postseason Statistics:

Year	Team	GP	GS	Tackle	Sack	QBP	TFL	Int	PD	FF	FR
2022	LAC	1	1	8	0.5	1	0	0	0	0	0
Totals		1	1	8	0.5	1	0	0	0	0	0

#### Murray's Regular Season Single-Game Highs:

Tackles - 14 vs. New England (12/6/20)

Sacks - 2 vs. Green Bay (9/22/24)

Tackle For Loss - 2 (Four times, last at Kansas City, 10/22/23)

Interceptions - 1 (Twice, last at Minnesota, 9/24/23)

Passes Defensed - 1 (10 times, last at Las Vegas, 12/14/23)

Forced Fumbles - 1 at Las Vegas (12/4/22)

#### Murray's Career Postseason Single-Game Highs:

**Tackles -** 8 at Jacksonville (1/14/23) **Sacks -** 0.5 at Jacksonville (1/14/23)

# MORE TITANS INSIDE LINEBACKERS

#### **57 - LB LUKE GIFFORD**

#### 6-3, 243, 6th Year/2nd with Titans, Nebraska

- ➤ Luke Gifford originally joined the Titans as an unrestricted free agent on March 20, 2023.
- ➤ In 2023, Gifford saw action in 11 games with one start before finishing the season on injured reserve. He contributed primarily on special teams and finished third on the squad with six special teams tackles.
- ➤ Gifford joined the Titans after playing four years
- (2019-22) with the Dallas Cowboys as a standout special teams player. He totaled 40 tackles on defense and 30 special teams stops in 46 games.
- ➤ In 2022, he led the Cowboys with 12 special teams tackles and forced a fumble.
- ➤ In both 2021 and 2020, he was second on the team in special teams tackles with a combined 12 stops and a blocked punt.
- ➤ He played four seasons at Nebraska (2015-18), appearing in 29 games with 19 starts and totaling 109 tackles, seven sacks, 19 tackles for loss and three interceptions.
- ➤ As a senior captain, he tallied 62 tackles, 13 tackles for loss, 5.5 sacks, two interceptions and a forced fumble in 12 games, earning All-Big Ten honorable mention. His 5.5 sacks were the most by a Cornhusker linebacker since 2005.
- He is a native of Lincoln, Neb.

#### 2024 Game Notes:

➤ At Buffalo (10/20), led the team with four special teams tackles. It was his second career game with at least four special teams tackles. He became the first Titans player with four special teams tackles in a game since Hassan Haskins at Kansas City on Nov. 6, 2022, and he also became the NFL's fifth player in 2024 to record at least four special teams tackles in a game.





# 51 - LB CEDRIC GRAY

#### 6-2, 234, Rookie, North Carolina

- > Cedric Gray was selected by the Titans in the fourth round (106th overall) of the 2024 NFL Draft.
- Played in 51 games with 37 starts over four seasons at North Carolina and recorded 369 tackles, 30 tackles for loss, 8.5 sacks, five interceptions, 13 passes defensed, six forced fumbles and five fumble recoveries. Was a two-time first team All-ACC selection and a 2023 Butkus Award seminfinalist.



As a senior in 2023, he started all 12 games he appeared in and posted a team-best 121 tackles, five sacks, 11 stops for loss, seven quarterback pressures, two forced fumbles, two fumble recoveries, an interception and four passes defensed. Named first-team All-ACC by the league and the Associated Press. Recorded five double-digit tackle games and ranked second in the ACC with 121 tackles.

He is a native of Charlotte, N.C.

#### 2024 Game Notes:

> Spent the first seven games of his rookie season on injured reserve before being activated on Oct. 28, 2024.

#### 41 - LB OTIS REESE IV

### 6-3, 214, 2nd Year/2nd with Titans, Mississippi

- > Otis Reese IV was signed by the Titans as a rookie free agent on May 12, 2023.
- ➤ In 2023. Reese appeared in seven games as a rookie, including starts at inside linebacker in each of the season's final three contests. He contributed 16 tackles on defense, and his five special teams tackles tied for fourth on the squad.



In three seasons at Mississippi (2020-22), he

played in 29 games with 27 starts and recorded 198 tackles, 10 tackles for loss, 4.5 sacks, two interceptions, eight passes defensed, one forced fumble and one fumble recovery.

- As a graduate in 2022, he started all 11 games and finished second on the team with 84 total tackles, including eight tackles for loss. He added three sacks, one interception, one fumble recovery and four passes defensed.
- > He transferred to Mississippi from Georgia following the 2019 season. At Georgia, he saw action in 25 games with one start over two seasons (2018-19) and recorded 16 tackles.
- He is a native of Leesburg, Ga.

### 52 - LB JAMES WILLIAMS 6-4, 232, Rookie, Miami (Fla.)

- > James Williams was drafted by the Titans in the seventh round (242nd overall) of the 2024 NFL Draft. > Upon being drafted by the Titans, he converted from a college safety to an NFL linebacker.
- In three seasons at Miami (Fla.), Williams played in 33 games with 29 starts and recorded 162 tackles, four interceptions, 17 passes defensed, three forced fumbles and three fumble recoveries.



- As a junior in 2023, he started all 12 games of the regular season at safety and ranked second on team with 73 tackles. He added an interception, two forced fumbles, five passes defensed and a fumble recovery.
- During his sophomore season (2022), he played in 11 games with 10 starts at safety and ranked second on team with 58 total tackles. He also tallied a tackle for loss, an interception, seven passes defensed, two fumble recoveries and one forced fumble.
- He is a native of Fort Lauderdale, Fla.



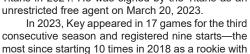
# **TITANS OUTSIDE** LINEBACKERS

No.	Name	Ht	Wt	Exp	College
99	Gaye, Ali	6-6	265	1	Louisiana State
92	Harrell, Jaylen	6-4	247	R	Michigan
49	Key, Arden	6-5	240	7	Louisiana State
58	Landry III, Harold	6-2	252	7	Boston College

# #49 • OLB ARDEN KEY

6-5, 240, 7th Year/2nd with Titans, Louisiana State Click for complete bio

Outside linebacker Arden Key is in his seventh NFL season and his second campaign with the Titans in 2024. He was signed by the Titans as an





Oakland. He ranked second on the team with a career-high 57 quarterback pressures, and his six sacks provided the second-best total of his career. He added 30 tackles, four tackles for loss, two passes defensed and two forced fumbles.

Key originally entered the NFL as a third-round pick (87th overall) of the Oakland Raiders in 2018 and spent his first three campaigns with the organization. He then spent the 2021 campaign with the San Francisco 49ers and the 2022 season with the Jacksonville Jaguars. His statistical totals during his first five NFL seasons included 98 tackles and 14 sacks in 71 games (13 starts).

In 2022, Key played 17 games with three starts for the Jaguars and totaled 27 tackles, 4.5 sacks, 38 quarterback pressures, five tackles for loss and a fumble recovery. His 38 pressures ranked second for the Jaguars, and over the last five weeks of the season, he posted 25 pressures, which ranked second in the league behind Nick Bosa over that time frame. He was a key figure in helping the Jaguars win the AFC South and advance to the divisional round of the playoffs.

In 2021, Key notched a career-best 6.5 sacks to go along with 22 tackles and 25 guarterback pressures in his lone season with the 49ers.

During a three-year career at Louisiana State University, Key totaled 21 sacks and 26.5 tackles for loss. As a sophomore, he earned all-conference honors, while setting the school record for sacks in a season (12.0).

He is a native of Atlanta, Ga.

- > At Chicago (9/8), registered one quarterback pressure and one pass defensed.
- > Against the N.Y. Jets (9/15), produced four tackles and a quarterback pressure.
- Against Green Bay (9/22), led the defense with five quarterback pressures and added three tackles.
- At Miami (9/30), recorded his second career fumble recovery (first of 2024) in the first quarter. He added a tackle for loss.
- > Against Indianapolis (10/13), posted one tackle and two quarterback pressures.
- > At Buffalo (10/20), totaled two tackles, a team-high-tying three quarterback pressures, a team-high two tackles for loss and the defense's only sack. In the second quarter, he dropped Josh Allen for an eight-yard loss to record his first sack of the season.
- > At Detroit (10/27), led the team and set a career high with two sacks, including a strip-sack. He also set a career high and tied for third on the squad with six tackles, and he generated a team-high four quarterback pressures. On the first play of the game, he sacked Jared Goff for a sevenyard loss. Later in the first quarter, he recorded another sack along with a forced fumble on the play. It was his third career strip-sack and his third







career forced fumble. With at least one sack in consecutive games, it marked his first such back-to-back performances since 2022.

- > Against New England (11/3), tallied two tackles, one sack, two tackles for loss, five quarterback pressures and one forced fumble. In the fourth quarter, he forced a fumble against Patriots quarterback Drake Maye, and the ball was recovered by Jeffery Simmons at the New England 26-yard line. The play led to a go-ahead Titans touchdown. It was the second consecutive week and the fourth time in his career he was credited with a strip-sack. He became the first Titans player with a strip-sack in consecutive games since Jurrell Casey from Sept. 16-23, 2018. He logged his third consecutive game with at least one sack, matching his career-best streak.
- > At the Los Angeles Chargers (11/10), registered a pair of tackles, including a tackle for loss, and added a quarterback pressure.
- > Against Minnesota (11/17), totaled five tackles, one sack, four quarterback pressures and two tackles for loss. In the fourth quarter, he helped thwart a Vikings drive with a nine-yard sack of Sam Darnold on third down. He tallied his fifth sack of the season and the 25th sack of his career. The play gave him five total sacks in a five-game span.

### Key's Career Regular Season Statistics:

Year	Team	GP	GS	Tackle	Sack	QBP	TFL	Int	PD	FF	FR
2018	Oak	16	10	30	1.0	13	4	0	0	0	0
2019	Oak	7	0	4	2.0	14	2	0	0	0	0
2020	LV	14	0	15	0.0	28	2	0	2	0	0
2021	SF	17	0	22	6.5	25	5	0	1	0	0
2022	Jax	17	3	27	4.5	38	5	0	2	0	1
2023	Ten	17	9	30	6.0	57	4	0	2	2	0
2024	Ten	10	9	26	5.0	28	10	0	1	2	1
NFL To	otals	98	31	154	25.0	203	32	0	8	4	2

#### Key's Career Postseason Statistics:

Year	Team	GP	GS	Tackle	Sack	QBP	TFL	Int	PD	FF	FR
2021	SF	3	0	2	0.0	3	0	0	0	0	0
2022	Jax	2	0	2	0.0	2	0	0	1	0	0
Playof	f Totals	5	0	4	0.0	5	0	0	1	0	0

# Key's Regular Season Single-Game Highs:

**Tackles -** 6 at Detroit (10/27/24)

**Sacks -** 2 at Detroit (10/27/24)

**Quarterback Pressures -** 11 at New Orleans (9/10/23)

Forced Fumbles - 1 (Four times, last vs. New England, 11/3/24)

Fumble Recovery - 1 (Twice, last at Miami, 9/30/24)

Passes Defensed - 1 (Eight times, last at Chicago, 9/8/24)

#### Key's Playoff Single-Game Highs:

Tackles - 1 (Four times, last at Kansas City, 1/21/23) Passes Defensed - 1 vs. L.A. Chargers (1/14/23)

# **#58 • OLB HAROLD LANDRY III**

6-2, 252, 7th Year/7th with Titans, Boston College Click for complete bio

Outside linebacker **Harold Landry III** is in his seventh NFL season in 2024. He was selected by the Titans in the second round (41st overall) of the 2018 NFL Draft after the Titans traded up 16 spots in the second round (57 to 41) in order to take the former Boston College standout.



During his first six NFL seasons, Landry totaled

a team-leading 41.5 sacks. He finished the 2023 season ranked 11th for the franchise in career sacks, and in the organization's "Titans era" (1999–present), his total trailed only **Jevon Kearse** (52), **Jurrell Casey** (51) and **Derrick Morgan** (44.5).

In 2023, Landry played in all 17 games (10 starts) after missing the entire 2022 campaign due to injury. He ranked second on the team with 10.5 sacks, producing his second-best career total (12 sacks in 2021). In doing so, he became the NFL's third veteran player since 1982 to miss an entire NFL season and come back the next year to record at least 10 sacks. The only previous players to do so were a pair of New Orleans Saints: **Joe Johnson** in 2000 (12 sacks) and **Charlie Clemons** in 2001 (13.5 sacks). Landry's 14 tackles for loss led the defense and matched his career high, and his 48 quarterback pressures were third on the squad and were one off his career high in 2021 (49). His statistics also included 70 tackles.

Landry was placed on injured reserve on Sept. 2, 2022, ending his fifth NFL season before Week 1. Prior to the injury, he recorded 64 consecutive games played and 52 consecutive starts.

From the start of his rookie campaign through 2021, Landry's 31 total sacks led the Titans. Other than **Jevon Kearse** (37), Landry produced the highest sack total by a Titans/Oilers player in his first four NFL seasons since individual sacks became an official NFL statistic in 1982.

From 2018 to 2021, Landry joined Pittsburgh's **Cameron Heyward** as the NFL's only players to be credited with at least 250 tackles (press box statistics), 30 sacks and two interceptions.

In 2021, Landry was named to his first Pro Bowl after starting all 17 games. He registered his third consecutive season to start every contest, extending his streaks to 64 consecutive games played and 52 consecutive starts. At the conclusion of 2021, his starting streak was the sixth-longest active streak in the NFL among all defensive players.

Landry's 12 sacks in 2021 led the Titans, ranked 10th in the NFL and established a career high. He became the first Titans player to record double-digit sacks in a season since **Brian Orakpo** (10.5) in 2016 and the first Titans player with 12 sacks in a season since **Jason Babin** (12.5) in 2010. Landry tied for second on the squad with 75 tackles, ranked second with a career-high 49 quarterback pressures, led the team with 14 tackles for loss, and added a forced fumble. He joined **Micah Parsons**, **Aaron Donald** and Heyward as the only NFL players in 2021 to post at least 75 tackles and 10 sacks

Then, in the team's 2021 divisional playoff contest, he recorded 1.5 sacks. He improved his postseason career total to 4.5 sacks, becoming the organization's first player with at least four career postseason sacks since individual sacks became an official statistic in 1982.

In 2020, Landry recorded 16 starts for the second consecutive season. He led the team with 5.5 sacks, a then-career-high 32 quarterback pressures and a then-career-high 10 tackles for loss. He totaled 69 tackles and added one interception and a career-high five passes defensed. In one playoff contest, he led the team with 10 tackles and two sacks.

Landry started all 16 games in 2019 and led the Titans with nine sacks. His 28 quarterback pressures ranked second, and he added 81 tackles, four tackles for loss, one pass defensed, one forced fumble and two fumble recoveries. He also started all three postseason games and registered a sack and a team-high eight quarterback pressures.

As a rookie in 2018, he played in 15 games with three starts. His 4.5 sacks tied for third place on the team, and he also tied for second on the defense with 18 quarterback pressures.

In 46 career games playing defensive end for Boston College, Landry totaled 160 tackles, 26 sacks, 47.5 tackles for loss, seven passes defensed, 10 forced fumbles, one fumble recovery and one interception. His 26 career sacks were exceeded in school history by only **Mathias Kiwanuka** (37.5 from 2002-05).

As a senior in 2017, Landry played and started eight games before a season-ending ankle injury ended his year. He finished second on the team







with five sacks and totaled 38 tackles, 8.5 tackles for loss and two passes defensed

In 2016, Landry set the school's single-season record with 16.5 sacks, which led the nation. He added seven forced fumbles, which also led the country, while his 22 tackles for loss ranked fifth nationally and ranked second all-time for the Eagles. His numerous honors included Walter Camp second-team All-America, AP second-team All-America and second-team All-ACC by the Atlantic Coast Sports Media Association and the league's head coaches.

He is a native of Spring Lake, N.C.

#### 2024 Game Notes:

- > At Chicago (9/8), tied for the team lead with six tackles, recorded a team-high three quarterback pressures, and also tallied a sack. In the third quarter, he recorded his first sack of the season, dropping Caleb Williams for a 10-yard loss on third down.
- Against the N.Y. Jets (9/15), posted three tackles, including a pair of sacks, and added two passes defensed and a team-high four quarterback pressures. He became the first Titans player with two sacks and two passes defensed in a game since defensive end Carlos Hall did so against Philadelphia on Sept. 8, 2002. In the second quarter, he recorded a five-yard sack of Aaron Rodgers, and in the third quarter, he dropped Rodgers for a seven-yard loss on third-and-10. Landry registered his sixth career game with two or more sacks, and for the first time in his career, he recorded at least one sack in each of the team's first two games of the season. In improving his career total to 44.5 sacks, he tied Derrick Morgan for 10th place on the franchise's all-time sack list. He also tied Morgan for the third-highest sack total for the team in its "Titans era" (1999—present), trailing only Jevon Kearse (52) and Jurrell Casey (51). Landry became the first Titans player to total three or more sacks through the first two games of a season since Derrick Morgan accomplished the feat (three sacks) in 2015.
- Against Green Bay (9/22), tallied four tackles and two quarterback pressures.
   At Miami (9/30), totaled five tackles, including a sack. In the first quarter,
- At Miami (9/30), totaled five tackles, including a sack. In the first quarter, he ended a Dolphins drive by sacking Tyler Huntley for an eight-yard loss on third down. By increasing his career total to 45.5 sacks, he moved ahead of Derrick Morgan (44.5) and Ted Washington (45.0) for ninth place in franchise history. He surpassed Morgan for the third-highest sack total for the team in its "Titans era" (1999–present), trailing only Jevon Kearse (52) and Jurrell Casey (51). The sack gave him 9.5 total over a 10-game stretch. He also reached 10 sacks during his career in primetime games, becoming the franchise's third player to reach double digits in sacks in primetime games since individual sacks became an official NFL statistic in 1982, joining Ray Childress (15.5) and William Fuller (15.5).
- ➤ Against Indianapolis (10/13), registered seven tackles, including a team-high two tackles for loss, and tied for the team lead with three quarterback pressures. He logged his 14th career game with two or more tackles for loss, including twice in 2024.
- At Buffalo (10/20), posted four tackles, a team-high-tying three

quarterback pressures, one tackle for loss and one pass defensed. He registered the third game of his career with a minimum of four tackles, one tackle for loss and one pass defensed, and his first such performance since Nov. 8, 2020 against Chicago.

- > At Detroit (10/27), credited with two tackles.
- > Against New England (11/3), totaled five tackles, one sack, two tackles for loss and one pass defensed. It was the second time in his career reaching all three marks in the same game (at Carolina on Nov. 3, 2019). He added six quarterback pressures to rank second on the defense. In the first quarter, he sacked Drake Maye for a four-yard loss on third down. He secured his fifth career season with at least five sacks, joining Jurrell Casey (seven seasons) and Derrick Morgan (five seasons) as the franchise's only players in its "Titans era" (1999 to present) to reach five sacks in at least five different seasons.
- > At the Los Angeles Chargers (11/10), tallied five tackles and two quarterback pressures.
- > Against Minnesota (11/17), finished third on the team with six tackles and added a quarterback pressure.

### Landry's Career Regular Season Statistics:

Year	Team	GP	GS	Tackle	Sack	QBP	TFL	Int	PD	FF	FR
2018	Ten	15	3	46	4.5	18	2	0	2	1	0
2019	Ten	16	16	81	9.0	28	4	1	1	1	2
2020	Ten	16	16	69	5.5	29	10	1	5	0	0
2021	Ten	17	17	75	12.0	49	14	0	0	1	0
2022	Ten	0	0		I	njured	Reserv	е			
2023	Ten	17	10	69	10.5	48	14	0	0	0	0
2024	Ten	10	10	47	5.0	27	9	0	4	0	0
Totals		91	72	388	46.5	202	53	2	12	3	2

#### Landry's Career Postseason Statistics:

Year	Team	GP	GS	Tackle	Sack	QBP	TFL	Int	PD	FF	FR
2019	Ten	3	3	8	1.0	8	1	0	1	0	0
2020	Ten	1	1	10	2.0	4	1	0	0	0	0
2021	Ten	1	1	6	1.5	5	1	0	0	0	0
Totals		5	5	24	4.5	17	3	0	1	0	0

#### Landry's Regular Season Single-Game Highs:

**Tackles -** 9 at Tampa Bay (11/12/23)

Sacks - 3 at Miami (12/11/23)

Quarterback Pressures - 9 at N.Y. Giants (12/16/18)

Interceptions - 1 (Twice, last vs. Jacksonville, 9/20/20)

Forced Fumbles - 1 (Three times, last at Indianapolis, 10/31/21)

Fumble Recovery - 1 (Twice, last vs. Tampa Bay, 10/27/19)

# Landry's <u>Postseason</u> Single-Game Highs:

Tackles - 10 vs. Baltimore (1/10/21)

**Sacks -** 2 vs. Baltimore (1/10/21)

Quarterback Pressures - 5 vs. Cincinnati (1/22/22)

# FRANCHISE SACK LEADERS

In his seventh NFL season, **Harold Landry III** has moved past **Derrick Morgan** (44.5) and **Ted Washington** (45.0) for ninth place in franchise history in career sacks. In the franchise's "Titans era" (1999–present), his sack total ranks behind only **Jevon Kearse** (52) and **Jurrell Casey** (51).

#### Franchise career sack leaders\*:

Play	ver er	Seasons	Sacks
1.	Elvin Bethea	1968–1983	105.0
2.	Ray Childress	1985–1995	75.5
3.	Jesse Baker	1979–1987	66.0
4.	William Fuller	1986–1993	59.0
5.	Sean Jones	1988–1993	57.5
6.	Jevon Kearse	1999–2003, 2008–2009	52.0
7.	Jurrell Casey	2011–2019	51.0
8.	Robert Brazile	1975–1984	48.0
9.	Harold Landry III	2018–2024	46.5
10.	Ted Washington	1973–1982	45.0
11.	Derrick Morgan	2010–2018	44.5
12.	Kyle Vanden Bosch	2005–2009	38.5
13.	Curley Culp	1974–1980	31.0

<sup>\*</sup> Individual sacks did not become an official NFL statistic until 1982.





# **TACKLES FOR LOSS, 2023 WEEKS 6-18**

In 2023, from the time the Titans traveled to London for their Week 6 game against the Ravens through the end of the season, Harold Landry III was one of the NFL's most productive defenders. In that span, he not only tied for ninth place in the NFL with 9.5 sacks, but he also tied for sixth in the league with 13 total tackles for loss.

#### Most tackles for loss in 2023, Weeks 6-18:

Play	er	Team	Tackles For Loss		
1.	Khalil Mack	Los Angeles Chargers	16		
2.	Maxx Crosby	Las Vegas Raiders	15		
	Jeremiah Owusu-Koramoah	Cleveland Browns	15		
4.	Lavonte David	Tampa Bay Buccanee	ers 14		
	Danielle Hunter	Minnesota Vikings	14		
6.	Harold Landry III	Tennessee Titans	13		
	Anfernee Jennings	<b>New England Patriots</b>	13		
8.	(seven tied)		12		

# LANDRY'S TRIUMPHANT COMEBACK

In 2021, **Harold Landry III** was named to his first career Pro Bowl, finishing his fourth NFL season with a career-high 12 sacks. Then, poised to follow up on his career year, he suffered a knee injury before the start of the 2022 regular season. It forced him to spend all 17 games on injured reserve.

In 2023, Landry bounced back from the injury to participate in every game and record 10.5 sacks. In doing so, he became the NFL's third veteran player since 1982 to miss an entire NFL season and come back the next year to record at least 10 sacks. The only previous players to do so were a pair of New Orleans Saints: **Joe Johnson** in 2000 (12 sacks) and **Charlie Clemons** in 2001 (13.5 sacks).

NFL players with 10 or more sacks in a season after missing the entire previous season, 1982 to 2023:

		Season	Season with	
Player	Team	Missed	10+ Sacks	Sacks
Harold Landry III	Tennessee Titans	2022	2023	10.5
Charlie Clemons	New Orleans Saints	2000	2001	13.5
Joe Johnson	New Orleans Saints	1999	2000	12.0

Note: Rookie seasons with 10-plus sacks excluded

# FOURTH-QUARTER SACKS IN 2023

In 2023, Titans outside linebacker **Harold Landry III** recorded 10.5 total sacks, and 8.5 of his sacks came in the fourth quarter. His fourth-quarter total was more than any other NFL player.

### Most sacks in the fourth quarter in 2023:

			4th Quarter
Pla	yer	Team	Sacks
1.	Harold Landry	Tennessee Titans	8.5
2.	Trey Hendrickson	Cincinnati Bengals	8.0
3.	Josh Allen	Jacksonville Jaguars	6.5
4.	Danielle Hunter	Minnesota Vikings	6.0
5.	Justin Madubuike	Baltimore Ravens	5.5
	Haason Reddick	Philadelphia Eagles	5.5
7.	Myles Garrett	Cleveland Browns	5.0
	Jadeveon Clowney	Baltimore Ravens	5.0
	Jonathan Greenard	Houston Texans	5.0
	Kwity Paye	Indianapolis Colts	5.0

Since 1991, Landry's 8.5 fourth-quarter sacks in 2023 were more than any other Titans/Oilers player had in a season. The previous mark was 5.5 by **Jevon Kearse** in 2000.

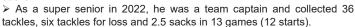
Most fourth-quarter sacks by a Titans/Oilers player in a single season, 1991–2023:

			4th Quarter	
Pla	yer	Season	Sacks	
1.	Harold Landry III	2023	8.5	
2.	Jevon Kearse	2000	5.5	
3.	Ray Childress	1991	5.0	
	William Fuller	1991	5.0	
	Sean Jones	1993	5.0	
	Kyle Vanden Bosch	2007	5.0	
7.	Jevon Kearse	2003	4.5	
8.	(six tied)		4.0	

# **MORE TITANS OUTSIDE LINEBACKERS**

#### 99 - OLB ALI GAYE

- **6-6, 265, 1st Year/1st with Titans, Louisiana State** ➤ Ali Gaye was claimed by the Titans off waivers from the Houston Texans on Aug. 28, 2024.
- ➤ Gaye entered the NFL in 2023 as a rookie free agent with the Texans. He spent his entire rookie campaign on the team's practice squad.
- ➤ In three seasons at Louisiana State (2020-22), he appeared in 27 games with 26 starts and amassed 87 career tackles, 18 tackles for loss and seven sacks.



- ➤ Prior to his time at LSU, he attended Arizona Western Community College (2018) and Garden City (Kan.) Community College (2019).
- > He is a native of The Gambia and moved with his family to the United States when he was 12 years old.

#### 2024 Game Notes:

- > Against the N.Y. Jets (9/15), made his NFL debut.
- > Against Minnesota (11/17), posted two tackles, including his first career tackle for loss.

#### 92 - OLB JAYLEN HARRELL 6-4, 247, Rookie, Michigan

 $\succ$  Jaylen Harrell was selected by the Titans in the seventh round (252nd overall) of the 2024 NFL Draft.

➤ In four seasons at the University of Michigan, Harrell appeared in 46 games with 31 starts off the edge. He compiled 78 tackles, 19 tackles for loss, eight sacks, two forced fumbles and three pass breakups in a career that ended in three straight Big Ten Championships (2021-23) and the 2023 College

Football Playoff National Championship.

- > During his time in Ann Arbor, Harrell was Academic All-Big Ten three times (2021-23) and All-Big Ten honorable mention twice (2022-23).
- ➤ As a senior in 2023, he started all 15 games for the national champion Wolverines, totaling 31 tackles, nine tackles for loss, 6.5 sacks, two forced fumbles and one pass breakup.
- > His father, James Harrell, played linebacker in the NFL for the Detriot Lions (1979-83, 85-86) and the Kansas City Chiefs (1987). He also played for the USFL's Tampa Bay Bandits from 1984-85.
- He is a native of Tampa, Fla.

- > At Chicago (9/8), recorded a special teams tackle in his NFL debut.
- > At Buffalo (10/20), credited with a tackle for loss on quarterback Josh Allen in the third quarter.







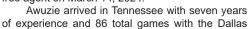
# TITANS CORNERBACKS

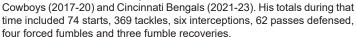
No.	Name	Ht	Wt	Exp	College
23	Avery, Tre	5-11	185	3	Rutgers
13	Awuzie, Chidobe (IR)	6-0	202	8	Colorado
39	Baker Jr., Darrell	6-1	190	2	Georgia Southern
29	Brownlee Jr., Jarvis	5-10	194	R	Louisville
32	Jeudy-Lally, Gabe	6-1	189	R	Tennessee
21	McCreary, Roger	5-11	190	3	Auburn
38	Sneed, L'Jarius	6-1	192	5	Louisiana Tech

# #13 • CB CHIDOBE AWUZIE

6-0, 202, 8th Year/1st with Titans, Colorado Pronunciation: CHIH-doe-bay ah-WOOZ-yay Click for complete bio

Cornerback **Chidobe Awuzie** is in his eighth NFL season and his first campaign with the Titans in 2024. He was signed by the Titans as an unrestricted free agent on March 14, 2024.





In his three seasons with the Bengals, Awuzie recorded two interceptions and broke up 25 passes, including six passes defensed in 15 games during the 2023 campaign.

Awuzie was a member of the 2021 Bengals squad that won the AFC and advanced to Super Bowl LVI. After recording a career-high two interceptions and tying his career high with 14 passes defensed during the regular season, he added an interception in the Super Bowl.

Awuzie was originally drafted by the Dallas Cowboys in the second round (60th overall) of the 2017 NFL Draft. In four seasons with the Cowboys, he played in 49 games with 42 starts and recorded 213 tackles, 37 passed defensed, four interceptions, two forced fumbles and two fumble recoveries.

A native of San Jose, Calif., Awuzie attended the University of Colorado. In four collegiate seasons, he appeared in 47 games with 42 starts and tallied 35 passes defensed, three interceptions, five forced fumbles and three fumble recoveries.

#### 2024 Game Notes:

- ➤ At Chicago (9/8), started in his Titans debut and recorded one tackle. He was part of a defensive effort that allowed only 64 net passing yards.
- > Against the N.Y. Jets (9/15), posted two tackles.
- > Against Green Bay (9/22), credited with one tackle before leaving the game with an injury in the first half.
- > Placed on injured reserve on Sept. 27.

# Awuzie's Career Regular Season Statistics:

Year	Team	GP	GS	Tackle	Sack	QBP	TFL	Int	PD	FF	FR
2017	Dal	10	6	25	0.0	0	0	1	7	1	0
2018	Dal	15	14	71	0.0	1	0	1	11	1	0
2019	Dal	16	16	79	0.0	0	1	1	14	0	1
2020	Dal	8	6	38	0.0	0	0	1	5	0	1
2021	Cin	14	14	64	0.0	0	4	2	14	0	0
2022	Cin	8	8	35	0.0	0	0	0	5	1	0
2023	Cin	15	10	57	0.0	1	2	0	6	1	1
2024	Ten	3	3	4	0.0	0	0	0	0	0	0
Totals		89	77	373	0.0	2	7	6	62	4	3

### Awuzie's Career Postseason Statistics:

Year	Team	GP	GS	Tackle	Sack	QBP	TFL	Int	PD	FF	FR
2018	Dal	2	2	12	0.0	0	0	0	2	0	0
2021	Cin	4	4	24	0.0	0	0	1	1	0	0
Totals		6	6	36	0.0	0	0	1	3	0	0

Awuzie's Regular Season Single-Game Highs:

Tackles - 10 vs. Kansas City (1/2/22)

Interceptions - 1 (Six times, last vs. L.A. Chargers, 12/5/21)

Passes Defensed - 3 (Twice, last at N.Y. Jets, 9/25/22)

Forced Fumble - 1 (Four times, last at Pittsburgh, 12/23/23) Fumble Recovery - 1 (Three times, last at Cleveland, 9/10/23)

Awuzie's Postseason Single-Game Highs:

Tackles - 8 at Kansas City (1/30/22)

Interceptions - 1 vs. L.A. Rams (2/13/22)

Passes Defensed - 1 (Three times, last vs. L.A. Rams, 2/13/22)

# #21 • CB ROGER McCREARY

5-11, 190, 3rd Year/3rd with Titans, Auburn Click for complete bio

Cornerback **Roger McCreary** is in his third NFL season in 2024. He was selected by the Titans in the second round (35th overall) of the 2022 NFL Draft.

In his first two seasons, McCreary's totals included two interceptions and 170 tackles in 32 games (28 starts). His 170 tackles from 2022 to 2023 made up the NFL's third-highest total among

cornerbacks, trailing Buffalo's **Taron Johnson** (187) and former Chiefs cornerback and current Titan **L'Jarius Sneed** (186).

In 2023, McCreary ranked third on the team and led all Titans defensive backs with 86 tackles. Among all NFL cornerbacks, his 86 tackles tied Las Vegas' **Nate Hobbs** for the third-highest total behind Johnson (98) and Indianapolis' **Kenny Moore II** (93). McCreary added one interception, six passes defensed, two sacks, four quarterback pressures, seven tackles for loss and one forced fumble.

As a rookie, McCreary was one of three players on the team to start all 17 games (**Kevin Byard**, **Aaron Brewer**), and he became the first Titans rookie cornerback since **Adoree' Jackson** in 2017 to start every game. Only two other rookie cornerbacks in the NFL—Seattle's **Tariq Woolen** and the New York Jets' **Sauce Gardner**—started all 17 games in 2022. McCreary finished third on the Titans defense with 85 tackles, ranked second on the defense with eight passes defensed, and added one interception, two tackles for loss and one quarterback pressure.

During four seasons at Auburn (2018-21), McCreary appeared in 43 games with 23 starts and posted 135 tackles, five interceptions, 35 passes defensed, 10 stops for loss, a forced fumble and two fumble recoveries.

As a senior in 2021, McCreary started 12 games at cornerback for the Tigers and collected a career-best 49 tackles, an interception, a sack, two stops for loss and a team-best 16 passes defensed. He was a first-team All-America selection by The Athletic, Associated Press, ESPN and Reese's Senior Bowl

As a junior in 2020, he established career highs with three interceptions and seven tackles for loss.

McCreary is a native of Mobile, Ala.







#### 2024 Game Notes:

- > At Chicago (9/8), totaled five tackles and led the defense with a careerhigh three tackles for loss. His three tackles for loss were the most by a Titans defensive back since cornerback Alterraun Verner had three tackles for loss against the Indianapolis Colts on Oct. 28, 2012.
- > Against the N.Y. Jets (9/15), totaled three tackles, including a tackle for loss, and added a quarterback pressure. He stuffed running back Breece Hall for a six-yard tackle for loss in the fourth quarter.
- > Against Green Bay (9/22), credited with two tackles.
- > At Miami (9/30), posted one tackle.
- Against Indianapolis (10/13), totaled four tackles.
- > At Buffalo (10/20), recorded his second start of the season.
- > At Detroit (10/27), totaled three tackles, one sack and two tackles for loss. He was credited with a 13-yard sack of Jared Goff in the first quarter, which was his first sack of the season and his third career sack.
- > Against New England (11/3), totaled three tackles, including a tackle
- > At the Los Angeles Chargers (11/10), totaled three tackles, a tackle for loss and a pass defensed. He logged his third career game with at least three tackles, a tackle for loss and a pass defensed. He took down Jalen Reagor for a three-yard tackle for loss in the second quarter.
- > Against Minnesota (11/17), posted four tackles, including his ninth tackle for loss of the season.

#### McCreary's Career Regular Season Statistics:

Year	Team	GP	GS	Tackle	Sack	QBP	TFL	Int	PD	FF	FR
2022	Ten	17	17	85	0.0	1	2	1	8	0	0
2023	Ten	15	11	86	2.0	4	7	1	6	1	0
2024	Ten	10	4	28	1.0	2	9	0	1	0	0
Totals		42	32	198	3.0	7	18	2	15	1	0

#### McCreary's Regular Season Single-Game Highs:

Tackles - 11 at Buffalo (9/19/22)

Sacks - 1 (Three times, last at Detroit, 10/27/24)

Tackles For Loss - 3 at Chicago (9/8/24)

Interceptions - 1 (Twice, last at Tampa Bay, 11/12/23) Passes Defensed - 2 at L.A. Chargers (12/18/22)

# **#38 • CB L'JARIUS SNEED**

#### 6-1, 192, 5th Year/1st with Titans, Louisiana Tech Click for complete bio

Cornerback L'Jarius Sneed is in his fifth NFL season and his first campaign with the Titans in 2024. He was acquired by the Titans in a trade with the Kansas City Chiefs on April 1, 2024.

Sneed spent four seasons with the Chiefs after they selected him in the fourth round (138th overall) of the 2020 NFL Draft. During that time, he tallied

10 interceptions, 40 passes defensed and 6.5 sacks in 57 games. He and Harrison Smith were the only two NFL players from 2020 to 2023 to record at least 10 interceptions and 6.5 sacks.

Sneed also arrived in Tennessee with 13 games of postseason experience. He helped the Chiefs win two Super Bowls (LVII, LVIII), and his seven passes defensed tied for third in the postseason from 2020 to 2023. He became one of five NFL players from 2000 to 2023 with at least 75 tackles, two sacks and seven passes defensed in the postseason, joining Ray Lewis, James Farrior, Brian Dawkins and Rodney Harrison.

In 2023, he started 16 games at cornerback and amassed 78 tackles, two interceptions, a career-best 14 passes defensed and a fumble recovery. He was in the starting lineup for all four Chiefs postseason games and generated 17 tackles, three passes defensed and a forced fumble while helping the Chiefs to their second consecutive Super Bowl championship.

As a rookie in 2020, Sneed was named to the Pro Football Writers Association's All-Rookie team after notching 41 tackles, three interceptions, two sacks and seven passes defensed in nine games.

As a college player at Louisiana Tech, Sneed was named second-team All-Conference USA as a senior in 2019. He played safety and cornerback in college, and in 51 games, he registered 177 tackles, eight interceptions and 19 passed defensed.

He is a native of Minden, La.



- > Against the N.Y. Jets (9/15), posted three tackles.
- Against Green Bay (9/22), registered five tackles, including a tackle for loss.
- > At Miami (9/30), registered three tackles.
- Against Indianapolis (10/13), tied for second on the defense with eight tackles, including a tackle for loss.
- > At Buffalo (10/20), at Detroit (10/27), against New England (11/3), at the Los Angeles Chargers (11/10) and against Minnesota (11/17), he was inactive with a quad injury.

#### Sneed's Career Regular Season Statistics:

Year	Team	GP	GS	Tackle	Sack	QBP	TFL	Int	PD	FF	FR
2020	KC	9	6	41	2.0	4	2	3	7	0	0
2021	KC	15	15	76	1.0	8	7	2	8	1	1
2022	KC	17	17	108	3.5	13	5	3	11	3	1
2023	KC	16	16	78	0.0	4	5	2	14	0	1
2024	Ten	5	5	23	0.0	0	2	0	0	0	0
<b>Totals</b>		62	59	326	6.5	29	21	10	40	4	3

#### Sneed's Career Postseason Statistics:

Year	Team	GP	GS	Tackle	Sack	QBP	TFL	Int	PD	FF	FR
2020	KC	3	3	14	2.0	2	3	0	0	0	0
2021	KC	3	3	27	0.0	0	1	1	2	0	0
2022	KC	3	3	17	0.0	0	0	0	2	0	0
2023	KC	4	4	17	0.0	0	0	0	3	1	0
Totals		13	13	75	2.0	2	4	1	7	1	0

### Sneed's Regular Season Single-Game Highs:

Tackles - 9 (Three times, last at New England, 12/17/23)

Interceptions - 1 (10 times, last vs. Philadelphia, 11/20/23)

Passes Defensed - 3 (Three times, last vs. Buffalo, 12/10/23)

Sacks - 1 (Six times, last at Tampa Bay, 10/2/22)

Tackles For Loss - 2 (Twice, last at New England, 12/17/23)

Forced Fumble - 1 (Four times, last vs. Las Vegas, 10/10/22)

Fumble Recovery - 1 (Three times, last at Jacksonville, 9/17/23)

#### Sneed's Postseason Single-Game Highs:

Tackles - 10 vs. Cincinnati (1/30/22)

Interceptions - 1 vs. Cincinnati (1/30/22)

Passes Defensed - 2 (Twice, last vs. Miami, 1/13/24)

Sacks - 1 (Twice, last vs. Buffalo, 1/24/21)

Tackles For Loss - 2 vs. Cleveland (1/17/21)

Forced Fumble - 1 at Baltimore (1/28/24)





# **MORE TITANS CORNERBACKS**

#### 23 - CB TRE AVERY

# 5-11, 185, 3rd Year/3rd with Titans, Rutgers

- > Tre Avery signed with the Titans as a rookie free agent following the 2022 NFL Draft.
- From 2022 to 2023, he played in 29 games with five starts for the Titans. Collected 54 tackles, 11 passes defensed and three tackles for loss in his career.
- > In 2023, Avery played in 15 games with two starts, posting a career-high eight tackles against the Chargers (9/17).
- > He also registered eight career special teams tackles through 2023.
- > Appeared in 35 games with 22 starts during his time at Rutgers (2018-22), where he totaled 97 tackles, four interceptions and 17 passes defensed.
- ➤ He is a native of Baltimore, Md.



#### 6-1, 190, 2nd Year/1st with Titans, Georgia Southern

- > Darrell Baker Jr. was claimed by the Titans off waivers from the Indianapolis Colts on Aug. 29, 2024.
- ➤ Prior to joining the Titans, he spent two seasons (2022-23) with the Colts, playing in a total of 17 games with six starts. During that time, he posted 34 tackles, seven passes defensed and one fumble recovery.



- ➤ In 2023, Baker played in 14 games with six starts for the Colts, totaling 34 tackles and seven passes defensed.
- ➤ Baker entered the NFL in 2022 as an undrafted college free agent with the Arizona Cardinals. He was released at the end of his rookie training camp and then joined the Colts practice squad.
- > During his college career at Georgia Southern, he tallied 111 tackles, 4.5 tackles for loss, three interceptions, 17 passes defensed and two forced fumbles
- He is a native of Hephzibah, Ga.

#### 2024 Game Notes:

- > At Buffalo (10/20), registered his seventh career start and his first start in a Titans uniform. He tied for third on the team with five tackles and added a pass defensed.
- > Against New England (11/3), started and posted four tackles, including a tackle for loss.
- > Against Minnesota (11/17), led the team and tied his career high with two passes defensed. He added four tackles.

# 29 - CB JARVIS BROWNLEE JR. 5-10, 194, Rookie, Louisville

- ➤ Jarvis Brownlee Jr. was selected by the Titans in the fifth round (146th overall) of the 2024 NFL Draft. ➤ He was a two-year starter at Louisville after spending three seasons at Florida State.
- ➤ In five total collegiate seasons (2019-23), he appeared in 48 games with 37 starts and tallied 174 tackles, 7.5 tackles for loss, one sack, six interceptions, 28 passes defensed, one forced fumble and one fumble recovery.



- > As a senior at Louisville in 2023, he played in 11 games with nine starts and recorded 28 tackles, one tackle for loss, one interception and one fumble recovery.
- As a junior at Louisville in 2022, he started all 13 games at cornerback and finished third on the team with 66 tackles. He added 2.5 tackles for loss, two interceptions, and 12 pass breakups.
- ➤ He is a native of Miami, Fla.

#### 2024 Game Notes:

- > At Chicago (9/8), totaled two tackles, including a tackle for loss, in his NFL debut.
- > At Miami (9/30), registered his first career start and posted five tackles.
- > Against Indianapolis (10/13), started for the second consecutive game. He registered two tackles and a team-high two passes defensed.
- > At Buffalo (10/20), started, ranked second on the team with six tackles,



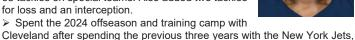
and led the squad with two passes defensed.

- > At Detroit (10/27), started and recorded five tackles, including a tackle for loss
- > Against New England (11/3), started and ranked second on the team with seven tackles. He added a pass defensed.
- > At the Los Angeles Chargers (11/10), totaled five tackles, including a tackle for loss.

#### 26 - DB JUSTIN HARDEE SR.

#### 6-1, 200, 8th Year, Illinois

- ➤ Justin Hardee signed to the Titans practice squad on Oct. 29, 2024 and was added to the 53-man roster on Nov. 2, 2024.
- ➤ Prior to joining the Titans, Hardee played in 100 NFL games and recorded 15 tackles on defense and 63 tackles on special teams. Also added two tackles for loss and an interception.



- where he was voted a special team captain each season.

  > Earned Pro Bowl honors as a special teamer with the Jets in 2022.
- > Initially signed as an undrafted free agent by the Texans in 2017 before spending his first four seasons (2017-20) with the Saints.
- Played four seasons (2012-14, 16) as a wide receiver at Illinois, where he finished with 72 receptions for 841 yards and one score.
- > Hardee is a native of Cleveland, Ohio.

### 32 - CB GABE JEUDY-LALLY 6-1, 189, Rookie, Tennessee

- ➤ Gabe Jeudy-Lally was signed by the Titans as a rookie free agent following the 2024 NFL Draft. He was signed to the 53-man roster from the practice squad on Oct. 26, 2024.
- ➤ Jeudy-Lally appeared in 13 games with 11 starts in one season at Tennessee (2023), where he tallied 41 tackles, four tackles for loss, one sack, one interception, one forced fumble and five pass breakups.



- > Transferred to Tennessee after one season at Brigham-Young (2022) and three seasons at Vanderbilt (2019-21). He totaled 152 tackles, 6.5 tackles for loss, one sack, 16 pass breakups, three interceptions and one forced fumble during his collegiate career.
- ➤ Prepped at Ardrey Kell (N.C.) High School, where he was a three-star prospect by ESPN.com, Rivals.com and 247Sports.com.
- Native of Austin, Texas.

#### 2024 Game Notes:

> At Buffalo (10/20), made his NFL debut.







# TITANS SAFETIES

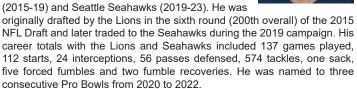
No.	Name	Ht	Wt	Exp	College
44	Brown, Mike	6-1	218	2	Miami (Ohio)
28	Diggs, Quandre (IR)	5-9	197	10	Texas
37	Hooker, Amani	5-11	210	6	Iowa
24	Wood, Julius	6-1	193	R	East Carolina

# #28 • S QUANDRE DIGGS

5-9, 197, 10th Year/1st with Titans, Texas Click for complete bio

Three-time Pro Bowl safety **Quandre Diggs** is in his 10th NFL season and his first campaign with the Titans in 2024. He was signed by the Titans as a free agent on Aug. 6, 2024.

Prior to arriving in Tennessee, Diggs totaled nine seasons between his time with the Detroit Lions (2015, 10) and Scottle Scothawks (2010, 22). He was



In 2023, Diggs started every game for the Seahawks for the fourth consecutive season. He totaled a career-high 95 tackles to go along with one interception and five passes defensed.

From 2017 through 2022, Diggs was the NFL's only player to record at least three interceptions every season. He set a career benchmark with five interceptions in 2020 and matched the number in 2021.

Diggs started a total of eight games in his first two years in Detroit. In his third season, he registered 11 starts before starting 16 games for the first time in 2018.

A native of Houston, Texas, Diggs played cornerback at the University of Texas, where he never missed a game in four seasons, appearing in 52 games with 49 starts. He finished his collegiate career tied for ninth in Longhorns history with 11 interceptions, while his 37 career passes defensed tied for ninth on the all-time list. He earned All-Big 12 honors three times (2011, 2013, 2014).

# 2024 Game Notes:

- > At Chicago (9/8), started in his Titans debut. He tallied four tackles and was part of a defensive effort that allowed only 64 net passing yards.
- > Against the N.Y. Jets (9/15), tied for third on the defense with five
- > Against Green Bay (9/22), tied for second on the team with eight tackles.
- > At Miami (9/30), totaled four tackles. In the second quarter, he helped end a Dolphins drive by stopping wide receiver Tyreek Hill short on fourth-and-one.
- > Against Indianapolis (10/13), totaled six tackles.
- > At Buffalo (10/20), tied for third on the squad with five tackles.
- > At Detroit (10/27), ranked second on the defense with seven tackles. He extended his streak to 74 consecutive games started, lengthening what is tied (Patrick Queen) for the NFL's third-longest active streak among defensive players behind Kevin Byard (128) and Daron Payne (75).
- > Against New England (11/3), totaled three tackles before leaving the game in the second quarter with a foot injury. He recorded his 75th consecutive start after entering the contest trailing only Kevin Byard (128), Daron Payne (75) and Patrick Queen (75) for the NFL's longest active starting streak among defensive players.
- Placed on injured reserve on Nov. 6, 2024.



Diggs' Career Regular Season Statistics:

55											
Year	Team	GP	GS	Tackle	Sack	QBP	TFL	Int	PD	FF	FR
2015	Det	16	4	35	0.0	0	2	0	6	1	1
2016	Det	12	4	42	0.0	2	2	0	1	1	0
2017	Det	16	11	54	1.0	3	5	3	9	1	0
2018	Det	16	16	78	0.0	1	3	3	8	0	0
2019	Det/Se	a 10	10	41	0.0	0	0	3	3	1	1
2020	Sea	16	16	64	0.0	0	0	5	10	0	0
2021	Sea	17	17	94	0.0	0	1	5	7	0	0
2022	Sea	17	17	71	0.0	0	1	4	7	1	0
2023	Sea	17	17	95	0.0	1	1	1	5	0	0
2024	Ten	8	8	42	0.0	0	0	0	0	0	0
Totals		145	120	616	1.0	7	15	24	56	5	2

Diggs' Career Postseason Statistics:

Year	Team	GP	GS	Tackle	Sack	QBP	TFL	Int	PD	FF	FR
2019	Sea	2	2	8	0.0	0	0	0	0	0	0
2020	Sea	1	1	5	0.0	0	0	0	0	0	0
2022	Sea	1	1	5	0.0	0	0	0	0	0	0
Totals		4	4	18	0.0	0	0	0	0	0	0

Diggs' Regular Season Single-Game Highs:

Tackles - 13 at L.A. Rams (11/19/23)

Interceptions - 2 (Twice, last vs. Las Vegas, 11/27/22)

Passes Defensed - 3 vs. Arizona (9/10/17)

Diggs' Postseason Single-Game Highs:

Tackles - 5 (Twice, last at San Francisco, 1/14/23)

# INTERCEPTIONS, 2017-2024

Since the beginning of the 2017 season, which was **Quandre Diggs'** third NFL season, he ranks among the NFL leaders in interceptions. Only **Xavien Howard**, **Kevin Byard**, **Justin Simmons**, **J.C. Jackson** and **Tyrann Mathieu** have more during that span.

Most interceptions from 2017 to 2024:

Play	/er	Interceptions	
1.	Kevin Byard	29	
	Justin Simmons	29	
	Xavien Howard	29	
4.	Tyrann Mathieu	27	
5.	J.C. Jackson	26	
6.	Quandre Diggs	24	
	Harrison Smith	24	
8.	Jordan Poyer	22	
	Darius Slay	22	
	Jessie Bates	22	
	Jalen Ramsey	22	





# #37 • S AMANI HOOKER

5-11, 210, 6th Year/6th with Titans, Iowa Click for complete bio

Safety **Amani Hooker** is in his sixth NFL season in 2024. He was selected by the Titans in the fourth round (116th overall) of the 2019 NFL Draft.

During his first five seasons, Hooker's totals included seven interceptions, 22 passes defensed, and 245 tackles in 66 games (37 starts). Only **Kevin Byard** had more interceptions for the team from 2019 through 2023.



In 2023, Hooker played in 13 games and recorded a career-high 13 starts. He also established a career high with 80 tackles, which ranked fourth on the defense, and added one interception, seven passes defensed, two quarterback pressures and three tackles for loss. He finished the campaign on injured reserve.

In 2022, Hooker was limited to nine games due to injuries. He contributed 46 tackles, one interception, three passes defensed, one forced fumble, one fumble recovery, four quarterback pressures and one tackle for loss

Hooker appeared in 12 games in 2021 with a career-high 12 starts. He totaled a career-best 62 tackles, one tackle for loss, one interception, four passes defensed and one forced fumble. He added seven tackles and an interception in the team's divisional playoff contest.

In 2020, Hooker played 16 games with three starts. He tied **Malcolm Butler** for the team lead with four interceptions and ranked fourth on the team with seven special teams tackles. Additionally, he totaled one tackle for loss and eight passes defensed.

As a rookie in 2019, Hooker played as a reserve safety in all 16 games and collected 13 tackles while ranking third on the team with eight special teams tackles.

During a three-year career at lowa, Hooker played in 36 games with 19 starts and totaled 125 tackles, six interceptions, a sack, 3.5 tackles for loss and nine passes defensed. He declared for the NFL Draft following his junior campaign.

Hooker is a native of Minneapolis, Minn.

#### 2024 Game Notes:

- > At Chicago (9/8), tied for the team lead with six tackles and also totaled two passes defensed, one quarterback pressure and one forced fumble. He was part of a defensive effort that allowed only 64 net passing yards. In the second quarter, he was credited with his third career forced fumble, but the ball was recovered by the Bears.
- > Against the N.Y. Jets (9/15), registered three tackles and a quarterback pressure.
- ➤ Against Green Bay (9/22), totaled five tackles while leading the team and establishing a career high with two tackles for loss.
- > At Miami (9/30), tied for second on the team with six tackles and added a pass defensed.
- > Against Indianapolis (10/13), totaled one interception, six tackles, one tackle for loss and one quarterback pressure. In the first quarter, he picked off a Joe Flacco pass to notch his eighth career interception (first of 2024). He returned the ball 30 yards to set up a Titans touchdown on the ensuing drive.
- ➤ At Buffalo (10/20), posted three tackles, one tackle for loss and a forced fumble. In the third quarter, he was credited with his fourth career forced fumble (second of 2024), knocking the ball out of the grasp of tight end Dalton Kincaid before the ball went out of bounds.
- ➤ At Detroit (10/27), totaled six tackles and added a stop on special teams. ➤ Against New England (11/3), set a career high with two interceptions, including the game-clinching takeaway in overtime. He picked off Drake Maye in the extra period at Tennessee's 11-yard line to seal the victory. In the second quarter, he intercepted Maye and returned the ball 17 yards. He was the team's first player with two interceptions in a game since Kevin Byard against Dallas on Dec. 29, 2022. His performance increased his season total to a team-high three interceptions and improved his career total to 10 interceptions. He became the 10th player for the organization in its "Titans era" (1999 to present) to reach 10 career interceptions. His three passes defensed led the team and set a career high. He also totaled five tackles and one quarterback pressure.
- > At the Los Angeles Chargers (11/10), posted four tackles.
- > Against Minnesota (11/17), tallied five tackles.



#### Hooker's Career Regular Season Statistics:

Year	Team	GP	GS	Tackle	Sack	QBP	TFL	Int	PD	FF	FR
2019	Ten	16	0	13	0.0	0	0	0	0	0	0
2020	Ten	16	3	44	0.0	0	1	4	8	0	0
2021	Ten	12	12	62	0.0	0	1	1	4	1	0
2022	Ten	9	9	46	0.0	4	1	1	3	1	1
2023	Ten	13	13	80	0.0	2	3	1	7	0	0
2024	Ten	10	10	48	0.0	6	4	3	7	2	0
Totals		76	47	293	0.0	12	10	10	29	4	1

#### **Hooker's Career Postseason Statistics:**

Year	Team	GP	GS	Tackle	Sack	QBP	TFL	Int	PD	FF	FR
2019	Ten	3	0	3	0.0	0	0	0	0	0	0
2020	Ten	1	0	0	0.0	0	0	0	0	0	0
2021	Ten	1	1	7	0.0	0	0	1	2	0	0
Totals		5	1	10	0.0	0	0	1	2	0	0

Hooker's Regular Season Single-Game Highs:

Tackles - 12 at L.A. Rams (11/7/21)

Interceptions - 2 vs. New England (11/3/24)

Passes Defensed - 3 vs. New England (11/3/24)

### Hooker's Playoff Single-Game Highs:

Tackles - 7 vs. Cincinnati (1/22/22) Interceptions - 1 vs. Cincinnati (1/22/22) Passes Defensed - 2 vs. Cincinnati (1/22/22)

# **TITANS INTERCEPTIONS, 1999-2024**

During the franchise's "Titans era," which began in 1999, current safety **Amani Hooker** ranks 10th in interceptions. He has picked off 10 passes since he was selected by the Titans in the fourth round of the 2019 NFL Draft.

#### Most interceptions from 2017 to 2024:

Play	/er	Position	Seasons	Int	
1.	Kevin Byard III	S	2016-2023	27	
2.	Michael Griffin	S	2007-2015	25	
3.	Samari Rolle	CB	1999-2004	23	
4.	Keith Bulluck	LB	2000-2009	19	
5.	Andre Dyson	CB	2001-2004	16	
	Chris Hope	S	2006-2011	16	
7.	Cortland Finnegan	CB	2006-2011	14	
8.	Jason McCourty	CB	2009-2016	13	
9.	Alterraun Verner	CB	2010-2013	11	
10.	Amani Hooker	S	2019-2024	10	







# **MORE TITANS SAFETIES**

### 44 - S MIKE BROWN

# 6-1, 218, 2nd Year/2nd with Titans, Miami (Ohio)

- > Mike Brown was signed by the Titans off the practice squad of the Cleveland Browns on Jan. 2, 2023.
- > In 2023, Brown appeared in nine contests with one start. He produced seven tackles and one pass defensed.
- > With the Titans in 2022, he was inactive for the only game he was on the 53-man roster.
- ➤ Brown originally signed with the Minnesota Vikings as a rookie free agent on May 1, 2022. He spent training camp with the Vikings before being released. After a stint on Green Bay's practice squad, he rejoined the Vikings practice squad on Oct. 5, was released on Oct. 18, and then joined the Browns on Oct. 25. He appeared in three games with the Browns and registered one special teams tackle.
- > During his career at the Miami University (Ohio), he played in 54 games, tallying 196 total tackles, 15.5 tackles for loss and four interceptions.
- As a senior in 2021, he appeared in 13 games and posted a career high in tackles (64), tackles for loss (9.5) and sacks (1.5).
- > He is a native of Grand Rapids, Mich.

#### 2024 Game Notes:

- > Against Indianapolis (10/13), posted a team-high two special teams tackles.
- ➤ Against New England (11/3), entered the game on defense in the second quarter after starter Quandre Diggs exited with a foot injury. He set a career high with seven tackles. He was also credited with his second career pass defensed.
- > At the Los Angeles Chargers (11/10), recorded his second career start and his first of 2024. He set a career high with eight tackles.

#### 24 - DB JULIUS WOOD 6-1, 193, Rookie, East Carolina

- > Julius Wood was acquired off waivers from the Dallas Cowboys on Aug. 28, 2024.
- > Wood entered the NFL in 2024 as a rookie free agent with the Cowboys.
- ➤ Wood spent three seasons at East Carolina (2021-23) after two years at Blinn College (2019-20).
- > At East Carolina, he appeared in 37 games with 24 starts. His statistics with the Pirates included 189
- tackles, 5.5 tackles for loss, four interceptions, three forced fumbles and eight passes defensed.
- ➤ As a super senior in 2023, he was named team co-captain and earned first-team All-AAC honors after starting all 12 games and leading the team with 86 tackles. He added a team-high two interceptions, three tackles for loss and a pass breakup.
- > He is a native of Columbus, Ohio.



# TITANS SPECIALISTS

#### PUNTERS

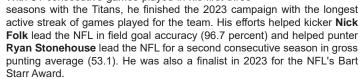
No.	Name	Ht	Wt	Exp	College				
4	Stonehouse, Ryan	5-10	193	3	Colorado State				
	•								
KICKERS									
No.	Name	Ht	Wt	Exp	College				
6	Folk, Nick	6-1	225	17	Arizona				
LON	NG SNAPPERS								
No.	Name	Ht	Wt	Exp	College				
46	Cox, Morgan	6-4	233	15	Tennessee				

# #46 • LS MORGAN COX

6-4, 233, 15th Year/4th with Titans, Tennessee Click for complete bio

Long snapper **Morgan Cox** is in his 15th NFL season and his fourth campaign with the Titans in 2024. He was signed by the Titans as an unrestricted free agent on March 19, 2021.

In 2023, Cox handled all of the team's long snapping duties for the third consecutive season. With 51 consecutive games played in his first three



In 2022, Cox was named to his fifth career Pro Bowl. He has more Pro Bowl appearances than any other player at his position since the league began naming long snappers to the Pro Bowl in 2004.

His steady play in 2022 helped Stonehouse, a rookie, lead the league and set a new NFL record with a 53.1-yard gross punting average. Stonehouse also finished fourth in the NFL and set a rookie record with a 44.0-yard net average. Meanwhile, kicker **Randy Bullock** made 17 of 20 field goals (85.0 percent) and made all 28 extra point attempts.

In 2021, Cox handled all of the team's long snapping duties in 17 regular season games and one postseason game. He helped Bullock finish ninth in franchise history with 120 points in a single season, including three game-winning field goals (Sept. 19 at Seattle, Oct. 31 at Indianapolis and Dec. 23 against San Francisco). He also snapped for punter **Brett Kern**, who had the league's third-best ratio of punts inside the 20 to touchbacks (18:1).

In his first 11 seasons, Cox appeared in 165 regular season games for the Baltimore Ravens, serving as the team's primary long snapper after entering the NFL as an undrafted free agent in 2010. He was selected to four Pro Bowls and was a part of five playoff teams in Baltimore, totaling 10 postseason games played.

In 2020, he earned his fourth career Pro Bowl selection. He helped kicker **Justin Tucker** record his fifth consecutive season with at least 130 points, tying the NFL record of consecutive seasons with 130-plus points. Tucker connected on 26 of 29 field goals (89.7 percent) and was 52 of 53 on extra points (98.1 percent). Cox also snapped on all 51 of **Sam Koch's** 51 punts, as Koch was the NFL's only punter to place at least 20 punts (22) inside in the 20-yard line and have no more than one touchback.

A native of Collierville, Tenn., Cox played 38 games in three seasons (2007-09) as the primary long snapper at the University of Tennessee.







#### Cox's Career Regular Season Statistics:

Year	Team	GP	GS	SpT Tackles
2010	Bal	15	0	1
2011	Bal	16	0	0
2012	Bal	16	0	2
2013	Bal	16	0	2
2014	Bal	7	0	0
2015	Bal	16	0	0
2016	Bal	16	0	2
2017	Bal	16	0	1
2018	Bal	16	0	1
2019	Bal	16	0	0
2020	Bal	15	0	2
2021	Ten	17	0	1
2022	Ten	17	0	1
2023	Ten	17	0	1
2024	Ten	10	0	2
NFL Totals		226	0	16

#### Cox's Career Postseason Statistics:

Year	Team	GP	GS	SpT Tackles
2011	Bal	2	0	0
2012	Bal	4	0	0
2018	Bal	1	0	0
2019	Bal	1	0	0
2020	Bal	2	0	0
2021	Ten	1	0	0
Playof	f Totals	11	0	0

# **MOST GAMES BY ACTIVE NFL PLAYERS**

Two current members of the Titans roster are included in the top 10 in the NFL's list of most career games by active players: long snapper **Morgan Cox** and kicker **Nick Folk**.

# Most career games by active NFL players:

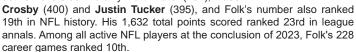
Play	Player		Current Team	<b>Career Games</b>
1.	Marcedes Lewis	TE	Chicago Bears	278
2.	Calais Campbell	DL	Miami Dolphins	254
	Matt Prater	K	Arizona Cardinals	254
4.	J.J. Jansen	LS	Carolina Panthers	253
5.	Thomas Morstead	Ρ	New York Jets	249
6.	Jason Peters	OL	Seattle Seahawks	248
7.	Aaron Rodgers	QB	New York Jets	242
8.	Nick Folk	K	Tennessee Titans	238
9.	Jon Weeks	LS	Houston Texans	237
10.	Morgan Cox	LS	Tennessee Titans	226

# #6 • K NICK FOLK

# 6-1, 225, 17th Year/2nd with Titans, Arizona Click for complete bio

Kicker **Nick Folk** is in his 17th NFL season and his second campaign with the Titans in 2024. He was acquired by the Titans in a trade with the New England Patriots on Aug. 29, 2023.

At the conclusion of the 2023 season, Folk's 382 career field goals ranked fourth among all active kickers behind only **Matt Prater** (401), **Mason** 



Through 2023, Folk carried an all-time NFL-record streak of 78 consecutive field goals from under 40 yards—a streak going back to 2017. Tucker previously owned the record with 70 straight under-40-yarders from 2016 to 2020.

In his first season in Tennessee, Folk appeared in all 17 games and made 29 field goals on 30 attempts. His career-best 96.7 percent accuracy on field goals led the NFL and tied for the 14th-best single-season mark in NFL history. It also established a new franchise record for a single season, breaking the record of 92.3 percent by Al Del Greco (1998) and Rob Bironas (2010). Folk's initial season with the Titans also included 28 extra points on 30 attempts. His 115 total points tied for the 13th-best single-season total in franchise history.

In his first 15 NFL seasons prior to joining the Titans, Folk spent time with the Dallas Cowboys (2007-09), New York Jets (2010-2016), Tampa Bay Buccaneers (2017) and Patriots (2019-22). During that time, he connected on 82.9 percent (353 of 426) of his field goal attempts and 96.8 percent of his extra point attempts (458 of 473). He had 10 seasons with at least 100 points, including a league-leading 150 points in 2021 with the Patriots. He registered 11 game-winning field goals in the regular season and one in postseason play.

Over his four years with New England, Folk made 108 of his 121 field goal attempts (89.3 percent) in 57 games. He departed the Patriots in fifth place on the New England all-time field goal list and tied for seventh place on the franchise's all-time scoring list with 440 total points.

In 2022, he played in all 17 games for New England and totaled 128 points on 32-of-37 field goal attempts. He was also 32-of-35 on extra points. Folk became one of six all-time NFL players to have at least five seasons with 30 field goals, joining Tucker (eight), **Stephen Gostkowski** (five), **Robbie Gould** (five), **John Carney** (five) and **David Akers** (five).

Folk established the NFL record for consecutive field goals made under 50 yards with a streak of 64 such kicks from Oct. 5, 2017 to Oct. 16, 2022. He broke the record (56 consecutive) set by **Ryan Succop** of the Titans from 2014 to 2017.

While with the Patriots, he also set the franchise mark for consecutive field goals made (36) during a streak that spanned from 2020 to 2021 and posted the third-highest field goal percentage for a season by a Patriot in 2020 (92.9).

Folk entered the NFL as a sixth-round selection by the Dallas in the 2007 NFL Draft. As a rookie for the Cowboys, he earned a Pro Bowl selection and all-rookie honors.

A native of Sherman Oaks, Calif., Folk attended the University of Arizona, where he earned All-PAC 10 accolades in his final season.

# 2024 Game Notes:

- > At Chicago (9/8), made his only field goal attempt, a 40-yarder in the second quarter, and made both of his extra point attempts.
- > Against the N.Y. Jets (9/15), made a 41-yard field goal as time expired in the first half and also connected on both of his extra point attempts. With his 384th career field goal, he surpassed Nick Lowery (383) for 18th place in NFL history.
- > Against Green Bay (9/22), made both extra points.
- > At Miami (9/30), named AFC Special Teams Player of the Week after matching his career high with five field goals and also making both extra points. He connected from 53, 52 and 47 yards in the second quarter, marking his third career game in which he made three or more field goals in a single quarter. He added a 51-yarder in the third quarter and a 29-yarder in the fourth quarter. His performance established a career high with three field goals of 50-plus yards in a game. It was his third career game with at







least two field goals of 50-plus yards and his first time accomplishing the feat since Oct. 10, 2021 at Houston, when he was a member of the New England Patriots. He increased his career total to 44 career field goals from 50-plus yards on 67 career attempts (65.7 percent). He logged his 52nd career game with three or more field goals. In finishing the contest with 389 field goals, he surpassed David Akers (386) for 17th place in NFL history for career field goals. He also set a career high with seven touchbacks on kickoffs.

- > Against Indianapolis (10/13), made a 44-yard field goal in the second quarter and also connected on both extra point attempts.
- > At Buffalo (10/20), made a 25-yard field goal in the first quarter and in the second quarter made his only extra point attempt. He connected on his 18th consecutive field goal, dating back to Nov. 12, 2023, which gave him the fifth-longest streak of his career and also tied for the eighth-longest streak in team annals.
- > At Detroit (10/27), made both of his extra point attempts.
- ➤ Against New England (11/3), made both of his field goal attempts and both of his extra point attempts. He connected on a 21-yard field goal in the third quarter and made the game-winning 25-yard field goal in overtime. He registered his 14th career game-winning field goal, including 13 in the regular season and one in the playoffs. It was his second game-winner since joining the Titans in 2023 (Sept. 17, 2023 vs. L.A. Chargers). With 393 career field goals, he surpassed Stephen Gostkowski (392) for 16th place in NFL history. He also ran his streak to 20 consecutive field goals made since Nov. 12, 2023, which was the fourth-longest streak of his career and tied for the Titans/Oilers franchise record. He matched the record of 20 consecutive field goals that was reached previously on five different occasions, including once by Folk in 2023.
- ➤ At the Los Angeles Chargers (11/10), made a 27-yard field goal and missed from 49 yards. His franchise-record-tying streak of 20 consecutive field goals made came to an end. He also made both extra point attempts. He became the franchise's fourth player to appear in a game after his 40th birthday and the first since kicker Gary Anderson in 2004. The other players who did so for the franchise were offensive lineman Bruce Matthews and quarterback Dave Krieg. Folk joined Jets quarterback Aaron Rodgers, Bears tight end Marcedes Lewis and Arizona kicker Matt Prater as the NFL's only players to participate in games in 2024 in their 40s.
- ➤ Against Minnesota (11/17), made both of his field goal attempts and made his only extra point attempt. He booted a 30-yard field goal in the first quarter and a 43-yarder in the fourth quarter. He increased his all-time NFL-record streak to 84 consecutive field goals made on attempts from less than 40 yards.

Folk's Career Regular Season Statistics:

Year	Team	GP	FGM	FGA	Pct	Lg	XPM	XPA	Pts
2007	Dal	16	26	31	83.9	53	53	53	131
2008	Dal	16	20	22	90.9	52	42	42	102
2009	Dal	14	18	28	64.3	51	36	36	90
2010	NYJ	16	30	39	76.9	56	37	37	127
2011	NYJ	16	19	25	76.0	51	44	44	101
2012	NYJ	16	21	27	77.8	54	30	30	93
2013	NYJ	16	33	36	91.7	54	27	27	126
2014	NYJ	16	32	39	82.1	55	23	23	119
2015	NYJ	8	13	16	81.3	55	19	19	58
2016	NYJ	16	27	31	87.1	51	24	26	105
2017	TB	4	6	11	54.5	50	7	9	25
2019	NE	7	14	17	82.4	51	12	12	54
2020	NE	16	26	28	92.9	51	30	33	108
2021	NE	17	36	39	92.3	53	42	47	150
2022	NE	17	32	37	86.5	54	32	35	128
2023	Ten	17	29	30	96.7	53	28	30	115
2024	Ten	10	14	15	93.3	53	18	18	60
NFL T	otals	238	396	471	84.1	56	504	521	1,692

#### Folk's Career Postseason Statistics:

Year	Team	GP	FGM	FGA	Pct	Lg	XPM	XPA	Pts
2007	Dal	1	1	1	100.0	34	2	2	5
2010	NYJ	3	2	3	66.7	42	8	8	14
2019	NE	1	2	2	100.0	36	1	1	7
2021	NE	1	1	1	100.0	44	2	2	5_
Playo	ff Totals	6	6	7	85.7	44	13	13	31

Folk's Regular Season Single-Game Highs:

Field Goals Made - 5 (seven times, last at Miami, 9/30/24)

Field Goal Attempts - 6 vs. Tennessee (11/28/21)

Longest Field Goal - 56 at Denver (10/17/10)

PATs Made - 6 (five times, last vs. Cleveland, 11/14/21)

PATs Attempted - 7 vs. N.Y. Jets (10/24/21)

**Points -** 18 vs. Tennessee (11/28/21)

Folk's Playoff Single-Game Highs:

Field Goals Made - 2 vs. Tennessee (1/4/20)

Field Goal Attempts - 2 vs. Tennessee (1/4/20)

Longest Field Goal - 44 at Buffalo (1/15/22)

PATs Made - 4 at New England (1/16/11) PATs Attempted - 4 at New England (1/16/11)

Points - 6 vs. Tennessee (1/4/20)

# FIELD GOAL LEADERS, ACTIVE PLAYERS

Among all active NFL kickers (on an active roster, practice squad or reserve list), **Nick Folk** ranks behind only Arizona's **Matt Prater** and Baltimore's **Justin Tucker** in career field goals.

#### Most field goals among active NFL players:

Kicker		<b>Current Team</b>	Career FGs
1.	Justin Tucker	Baltimore Ravens	411
2.	Matt Prater	Arizona Cardinals	407
3.	Nick Folk	Tennessee Titans	396
4.	Greg Zuerlein	New York Jets	338
5.	Graham Gano	New York Giants	327
6.	Chris Boswell	Pittsburgh Steelers	260
7.	Brandon McManus	Green Bay Packers	259
8.	Jason Myers	Seattle Seahawks	244
9.	Dustin Hopkins	Cleveland Browns	237
10.	Cairo Santos	Chicago Bears	234





# **CONSECUTIVE FGs. FRANCHISE HISTORY**

**Nick Folk** tied the franchise's all-time record for consecutive field goals made by making 20 consecutive attempts from 2023 to 2024. He matched a record was reached on five prior occasions, including one other time by Folk in 2023.

After joining the Titans in a trade on Aug. 29, 2023, Folk made his first 20 field goals he attempted before his first miss from 51 yards at Tampa Bay on Nov. 12, 2023. His 20 consecutive field goals made to start a season were the most in franchise history.

After his first and only miss in 2023, he made his next 20 field goals before missing a 49-yarder at the Los Angeles Chargers on Nov. 10, 2024.

Al Del Greco established the benchmark from 1998 to 1999, and Rob Bironas later matched the record on three different occasions.

#### Most consecutive field goals made, franchise history:

			Consecutive
Pla	yer	Dates	Field Goals
1.	Nick Folk	Nov. 12, 2023-Nov. 3, 2024	20
	Nick Folk	Sept. 10, 2023-Nov. 12, 2023	20*
	Rob Bironas	Nov. 27, 2011-Sept. 23, 2012	20
	Rob Bironas	Oct. 3, 2010-Jan. 2, 2011	20
	Rob Bironas	Dec. 16, 2007-Oct. 27, 2008	20
	Al Del Greco	Nov. 15, 1998-Sept. 19, 1999	20
7.	Ryan Succop	Oct. 23, 2016-Sept. 10, 2017	19
	Rob Bironas	Oct. 14, 2007-Nov. 25, 2007	19
9.	Al Del Greco	Oct. 29, 1995-Sept. 1, 1996	18
10.	Ryan Succop	Sept. 17, 2017-Oct. 22, 2017	16

<sup>\*</sup> Franchise record for consecutive field goals made to start a season

# **CONSECUTIVE FGs FROM UNDER 40 YARDS**

Titans kicker **Nick Folk** has continued a streak that began six years ago by making more than 70 field goals from under 40 yards. His last miss in that range was a 31-yarder against New England on Oct. 5, 2017, when he played for the Tampa Bay Buccaneers.

On Nov. 2 at Pittsburgh, Folk broke the NFL record for most consecutive field goals made from under 40 yards. Baltimore's **Justin Tucker** previously owned the record with 70 straight under-40-yarders from 2016 to 2020.

#### Most consecutive field goals made from under 40 yards, NFL history:

			Field Goals	
Play	/er	Seasons	Under 40 Yards	
1.	Nick Folk	2017-2024	84	active streak
2.	Justin Tucker	2016-2020	70	
3.	Shayne Graham	2009–2015	67	

# FRANCHISE RECORD, FG PERCENTAGE

In 2023, **Nick Folk** set the franchise record for single-season field goal accuracy, connecting on 29 of his 30 attempts for a rate of 96.7 percent.

**Al Del Greco** established the previous club benchmark in 1998 with 36 successful field goals on 39 attempts for a rate of 92.3 percent. In 2010, **Rob Bironas** matched Del Greco's mark by making 24 of his 26 attempts.

# Highest field goal percentage in a season, franchise history:

Player		Season	Made	Attempts	FG Pct	
1.	Nick Folk	2023	29	30	96.7	
2.	Al Del Greco	1998	36	39	92.3	
	Rob Bironas	2010	24	26	92.3	
4.	Ryan Succop	2016	22	24	91.7	
5.	Rob Bironas	2011	29	32	90.6	
6.	Rob Bironas	2007	35	39	89.7	
7.	Rob Bironas	2008	29	33	87.9	
8.	Ryan Succop	2015	14	16	87.5	
9.	Gary Anderson	2003	27	31	87.1	
	Al Del Greco	1995	27	31	87.1	

# **FIELD GOAL ACCURACY IN 2023**

In his first season in Tennessee, kicker **Nick Folk** made 29 of his 30 field goal attempts. His 96.7 percent accuracy led the NFL. Folk's percentage qualified as the best of his career and tied for the 13th-best single-season mark in NFL history among qualifiers.

### NFL field goal percentage leaders in 2023:

			Fi	eld Goals	
Play	/er	Team	Made	Attempts	Pct
1.	Nick Folk	Tennessee Titans	29	30	96.7%
2.	Ka'imi Fairbairn	Houston Texans	27	28	96.4%
3.	Brandon Aubrey	Dallas Cowboys	36	38	94.7%
4.	Harrison Butker	Kansas City Chiefs	33	35	94.3%
5.	Cameron Dicker	Los Angeles Chargers	31	33	93.9%
6.	Jake Elliott	Philadelphia Eagles	30	32	93.8%
7.	Chris Boswell	Pittsburgh Steelers	29	31	93.5%
	Chase McLaughlin	Tampa Bay Buccaneers	29	31	93.5%
9.	Cairo Santos	Chicago Bears	35	38	92.1%
	Greg Zuerlein	New York Jets	35	38	92.1%

# **FIVE SEASONS WITH 30 FIELD GOALS**

As a member of the Patriots in 2022, Titans kicker **Nick Folk** became one of six NFL players to have at least five seasons with 30 field goals.

# Most NFL seasons with 30 or more field goals:

Pla	yer	Seasons
1.	Justin Tucker	9
2.	Nick Folk	5
	Stephen Gostkowski	5
	Robbie Gould	5
	John Carney	5
	David Akers	5
7.	(eight tied)	4







# **CONSECUTIVE FGs, NFL HISTORY**

From 2020 to 2021, Nick Folk made 36 consecutive field goals as a member of the New England Patriots. Through the 2023 campaign, Folk's streak was tied for the sixth-longest such streak in NFL history.

Most consecutive field goals in NFL history (through 2023):

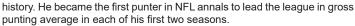
			Consecutive
er	Team	Season(s)	Field Goals
Adam Vinatieri	Indianapolis	2015-2016	44
Mike Vanderjagt	Indianapolis	2002-2004	42
Gary Anderson	San Francisco/Minnesota	1997-1998	40
Graham Gano	New York Giants	2020-2021	37
Jason Myers	Seattle	2019-2021	37
Nick Folk	New England	2020-2021	36
Matt Stover	Baltimore	2005-2006	36
Brandon Aubrey	Dallas	2023	35
Justin Tucker	Baltimore	2015-2016	35
Adam Vinatieri	Indianapolis	2013-2014	35
	Adam Vinatieri Mike Vanderjagt Gary Anderson Graham Gano Jason Myers Nick Folk Matt Stover Brandon Aubrey Justin Tucker	Adam Vinatieri Indianapolis Mike Vanderjagt Indianapolis Gary Anderson San Francisco/Minnesota Graham Gano New York Giants Jason Myers Seattle Nick Folk New England Matt Stover Baltimore Brandon Aubrey Dallas	Adam Vinatieri         Indianapolis         2015–2016           Mike Vanderjagt         Indianapolis         2002–2004           Gary Anderson         San Francisco/Minnesota         1997–1998           Graham Gano         New York Giants         2020–2021           Jason Myers         Seattle         2019–2021           Nick Folk         New England         2020–2021           Matt Stover         Baltimore         2005–2006           Brandon Aubrey         Dallas         2023           Justin Tucker         Baltimore         2015–2016

# #4 • P RYAN STONEHOUSE

5-10, 193, 3rd Year/3rd with Titans, Colorado State Click for complete bio

Punter **Ryan Stonehouse** is in his third NFL season in 2024. He was signed by the Titans as a rookie free agent on May 13, 2022.

In only two NFL seasons, Stonehouse recorded the top two single-season gross punting averages in NFL history, and he also recorded two of the top three single-season net averages in franchise



In 2023, he appeared in the first 12 games of the season before missing the final five contests on injured reserve. Despite his missed time, he averaged a league-high 53.06 yards per punt, grossing 2,812 yards on 53 attempts. The average qualified as the second-highest figure in NFL history behind his own record-setting 53.10 yards per punt as a rookie in 2022. He also finished sixth in the NFL with a 43.87-yard net punting average, which ranked third in franchise history.

In 2022, Stonehouse finished the season with a gross average of 53.10 yards per punt on 90 total punts (4,779 total yards). In doing so, he broke **Sammy Baugh's** single-season NFL record of 51.40 yards per punt, which was established in 1940 and was never matched among qualifiers (2.5 punts per team game) until Stonehouse's rookie campaign. Stonehouse's mark also surpassed **Brett Kern's** franchise record of 49.7 yards per punt in 2017.

With a net punting average of 44.0 yards per punt in 2022, Stonehouse also established a new NFL record for the highest net average by a rookie punter. He broke the record set by Indianapolis' **Rigoberto Sanchez**, who averaged 42.64 net yards per punt as a rookie in 2017. Stonehouse finished fourth in the NFL in net punting behind veterans **Tommy Townsend** (45.6), **Michael Dickson** (44.5) and **Johnny Hekker** (44.1). In franchise history, his net average ranked second for a single season, trailing only Kern's 44.6 net average in 2017.

Stonehouse's 90 punts in 2022 made up the NFL's second-highest total. Only Denver's **Corliss Waitman** (96) had more. The 90 punts by Stonehouse tied **Craig Hentrich's** 1999 number for the fourth-highest total in team annals behind **Rich Camarillo** (96 punts in 1994) and **Cliff Parsley** (93 in 1979; 91 in 1978).

Stonehouse appeared in 53 games over five seasons at Colorado State (2017-21) and set an NCAA career record with a 47.8-yard gross punting average. His career totals included 244 punts for 11,656 yards with 91 punts inside the 20. He totaled 106 punts of 50-plus yards and became the first player in Colorado State history to log 11,000 punting yards in a career.

During his final college season in 2021, Stonehouse appeared in 12 games and averaged 50.9 yards per attempt on 58 punts, including a careerlong 81-yard punt. He placed 27 punts inside the 20-yard line and totaled 32 punts of 50-plus yards en route to being named a second-team All-Mountain West selection and a Ray Guy Award semifinalist.

He is a native of La Verne, Calif.

#### 2024 Game Notes:

- > At Chicago (9/8), played in the regular season for the first time since suffering a season-ending knee injury on Dec. 3, 2023. He averaged 53.6 yards on five punts (34.0 net) with one punt placed inside the 20 and one punt blocked.
- > Against the N.Y. Jets (9/15), averaged 56.5 yards on four punts (38.2 net) with one punt placed inside the 20 and one punt blocked. His 56.5-yard gross average was the fifth-best of his career in a game with four or more punts. He booted a 63-yard punt in the third quarter, and his 59-yarder in the fourth quarter pinned the Jets inside the 20.
- ➤ Against Green Bay (9/22), averaged 46.8 yards (43.0 net) on four punts with one punt placed inside the 20. In the fourth quarter, he launched a 57-yard punt.
- > At Miami (9/30), averaged 41.8 yards (32.4 net) on five punts with two punts placed inside the 20. In the third quarter, he booted a 64-yard punt.
- ➤ Against Indianapolis (10/13), averaged 57.8 yards (40.4 net) on five punts. His 57.8-yard gross average was the second-best average of his career and ranked fourth in franchise history for a single game (minimum four punts). In the fourth quarter, he registered a career-long 75-yard punt. It was the longest punt by a Titans player since Brett Kern tied the franchise record with a 79-yarder against the Colts on Dec. 28, 2014. Stonehouse's previous long punt was 74 yards (twice, last at Cleveland on Sept. 24, 2023)
- ➤ At Buffalo (10/20), averaged 53.2 yards (42.0 net) on five punts in windy conditions. In the second quarter, he registered a 62-yard punt, logging his third consecutive game with a punt of at least 62 yards.
- > At Detroit (10/27), averaged 49.3 yards (17.7 net) on six punts with two punts placed inside the 20.
- Against New England (11/3), averaged 46.6 yards (28.8 net) on five punts with two punts placed inside the 20. He recorded his 15th consecutive game with at least one punt of 55-plus yards (58).
- At the Los Angeles Chargers (11/10), averaged 53.5 gross yards and 50.0 net yards on four punts with three punts placed inside the 20. His 50.0 net punting average set a new career high and ranked second in franchise history (minimum four punts). The only qualifying net punting performance in franchise annals higher than 50.0 yards was Brett Kern's 50.2 at Miami on Oct. 8, 2017. He helped flip the field with a 56-yard punt in the first quarter, and he helped pin the Chargers on their five-yard line with a 58-yarder in the fourth quarter.
- > Against Minnesota (11/17), averaged 48.2 yards (40.8 net) on five punts with one punt placed inside the 20. In the second quarter, he recorded a 62-yard punt. It was his 17th consecutive game with at least one punt of 55-plus yards, which is the NFL's longest such active streak and the longest streak of his career.

#### Stonehouse's Career Regular Season Statistics:

Year	Team	GP	No	Yds	Avg	TB	In20	Lg	Blk	Net
2022	Ten	17	90	4,779	53.1	9	30	74	0	44.0
2023	Ten	12	53	2,812	53.1	10	28	74	1	43.8
2024	Ten	10	48	2,429	50.6	4	13	75	2	35.9
Totals		39	191	10.020	52.5	23	71	75	3	41.9







Stonehouse's Regular Season Single-Game Highs:

**Punts -** 8 (Four times, last vs. Atlanta, 10/29/23) **Gross Avg. -** 61.2 vs. L.A. Chargers (9/17/23)

**Net Avg. -** 50.0 at L.A. Chargers (11/10/24) **Long Punt -** 75 vs. Indianapolis (10/13/24)

In20 - 6 vs. Atlanta (10/29/23)

# NFL RECORD: SINGLE-SEASON AVERAGE

In 1940, Washington's **Sammy Baugh** punted 35 times for 1,799 yards, averaging 51.40 yards per punt. Eighty-two seasons later, the mark still stood as the best qualifying single-season punting average in NFL history, until Titans rookie punter **Ryan Stonehouse** broke the record in 2022

Stonehouse, an undrafted rookie from Colorado State University, averaged 53.10 yards per attempt on 90 total punts—1.70 yards per punt ahead of Baugh's number.

Then, in his second season, Stonehouse averaged an NFL-high 53.06 yards per punt. His 53 attempts (2,812 yards) qualified him for the single-season charts, and as a result, he owns the top two numbers of all-time in his first two NFL seasons.

Prior to Stonehouse's rookie campaign, Baugh's mark was one of the NFL's longest-held records. In the 2022 NFL Record & Fact Book, only three single-season individual records predated Baugh's punting mark, and all three of those were later tied: most safeties in a season (two by Green Bay's **Tom Nash** in 1932 and subsequently tied 18 times), most fumbles returned for a touchdown in a season (two by Boston's **Harold McPhail** in 1934 and tied 44 times), and most opponent fumbles returned for a touchdown in a season (two by McPhail in 1934 and tied 41 times).

To qualify for the single-season average record, a punter needs a minimum of 2.5 attempts per team game.

Highest single-season punting average (gross average) in NFL history (minimum 2.5 punts per team game):

`		<b>3</b> ,				Punting
Play	/er	Team	Season	Punts	Yards	<u>Average</u>
1.	Ryan Stonehouse	Tennessee	2022	90	4,779	53.10
2.	Ryan Stonehouse	Tennessee	2023	53	2,812	53.06
3.	Bryan Anger	Dallas	2023	44	2,262	51.41
4.	Sammy Baugh	Washington	1940	35	1,799	51.40
5.	Shane Lechler	Oakland	2009	96	4,909	51.14
6.	Andy Lee	San Francisco	2011	78	3,970	50.90
7.	Corey Bojorquez	Buffalo	2020	41	2,082	50.78
8.	Shane Lechler	Oakland	2011	78	3,960	50.77
9.	Blake Gillikin	Arizona	2023	51	2,580	50.59
10.	A.J. Cole	Las Vegas	2023	75	3,783	50.44

### FRANCHISE SINGLE-SEASON LEADERS

As a rookie in 2022, **Ryan Stonehouse** set franchise and NFL records with a 53.10 gross punting average. His 44.03 net average ranked second in franchise history, while his 90 punts tied for the fourth-highest figure for the organization.

Highest gross punting average in a season, franchise history:

Pla	yer	Season	Gross Average	
1.	Ryan Stonehouse	2022	53.10	
2.	Ryan Stonehouse	2023	53.06	
3.	Brett Kern	2017	49.71	
4.	Brett Kern	2012	47.59	
5.	Brett Kern	2015	47.44	
6.	Craig Hentrich	1998	47.22	
7.	Brett Kern	2019	47.08	
8.	Brett Kern	2018	47.07	
9.	Greg Montgomery	1992	46.92	
10.	Brett Kern	2014	46.80	

Highest <u>net</u> punting average in a season, franchise history:

Player		Season	Net Average	
1.	Brett Kern	2017	44.56	
2.	Ryan Stonehouse	2022	44.03	
3.	Ryan Stonehouse	2023	43.87	
3.	Brett Kern	2019	43.12	
4.	Brett Kern	2018	41.69	
5.	Brett Kern	2014	40.76	
6.	Brett Kern	2021	40.43	
7.	Brett Kern	2012	40.36	
8.	Brett Kern	2015	40.34	
9.	Brett Kern	2013	39.70	
10.	Brett Kern	2011	39.37	

Most punts in a season, franchise history:

Play	yer	Season	Punt	
1.	Rich Camarillo	1994	96	
2.	Cliff Parsley	1979	93	
3.	Cliff Parsley	1978	91	
4.	Ryan Stonehouse	2022	90	
	Craig Hentrich	1999	90	
6.	Craig Hentrich	2006	88	
	John James	1984	88	
	Lee Johnson	1986	88	
	Brett Kern	2015	88	
	Brett Kern	2014	88	

# **2023 NFL PUNTING LEADERS**

In 2023, Titans punter **Ryan Stonehouse** led the NFL in punting average. He became the first player in history to lead the NFL in gross punting average in each of his first two NFL seasons.

Stonehouse also ranked sixth in the NFL in 2023 with a 43.9-yard net punting average.

NFL gross punting average leaders in 2023:

Play	/er	Team	Gross Punt Avg.
1.	Ryan Stonehouse	Tennessee Titans	53.06
2.	Matt Haack	Cleveland Browns	51.67
3.	Bryan Anger	Dallas Cowboys	51.41
4.	Blake Gillikin	Arizona Cardinals	50.59
5.	AJ Cole	Las Vegas Raiders	50.44
6.	Jake Camarda	Tampa Bay Buccanee	rs 50.05
	Michael Dickson	Seattle Seahawks	50.05
8.	Braden Mann	Philadelphia Eagles	49.77
9.	Corey Bojorquez	Cleveland Browns	49.36
10.	Ethan Evans	Los Angeles Rams	49.22









# **NFL ROOKIE RECORD: NET AVERAGE**

In addition to the NFL single-season gross punting average record he set in 2022, Titans punter **Ryan Stonehouse** also established a new record for net punting average in a season by a rookie. His 44.03 net yards per attempt exceeded the previous record of 42.64 yards, set by Indianapolis Colts rookie punter **Rigoberto Sanchez** in 2017.

#### Highest net punting average by a rookie, NFL history:

Player		Team	Season	Net Avg
1.	Ryan Stonehouse	Tennessee Titans	2022	44.03
2.	Rigoberto Sanchez	Indianapolis Colts	2017	42.64
3.	Michael Dickson	Seattle Seahawks	2018	42.47
4.	Jamie Gillan	Cleveland Browns	2019	41.59

# SINGLE-GAME GROSS AVERAGE, TEAM HISTORY

Against the Los Angeles Chargers on Sept. 17, 2023, **Ryan Stonehouse** established a new franchise single-game record with a gross average of 61.2 yards per punt (minimum four punts to qualify), totaling 306 yards on five punts. It topped **Brett Kern's** previous franchise record of 60.5 yards, set on Oct. 25, 2020 against Pittsburgh.

In only his third season, Stonehouse has recorded eight of the franchise's top 14 single-game gross punting averages (minimum four punts).

# Highest single-game gross punting average, franchise history (min. 4 punts):

					Gross
Play	er er	Date	Opponent	Punts	Avg
1.	Ryan Stonehouse	9/17/23	L.A. Chargers	5	61.2
2.	Brett Kern	10/25/20	Pittsburgh	4	60.5
3.	Greg Montgomery	12/27/92	Buffalo	5	59.2
4.	Ryan Stonehouse	10/13/24	Indianapolis	5	57.8
5.	Greg Montgomery	9/19/93	at San Diego	5	57.6
6.	Craig Hentrich	11/4/01	Jacksonville	4	57.5
7.	Ryan Stonehouse	12/4/22	at Philadelphia	7	57.3
8.	Ryan Stonehouse	9/11/22	N.Y. Giants	6	57.0
9.	Ryan Stonehouse	11/12/23	at Tampa Bay	4	56.8
	Brett Kern	9/24/17	Seattle	6	56.8
11.	Brett Kern	11/12/17	Cincinnati	6	56.5
	Ryan Stonehouse	9/15/24	N.Y. Jets	4	56.5
13.	Ryan Stonehouse	12/18/22	at L.A. Chargers	7	56.0
14.	Ryan Stonehouse	9/19/22	at Buffalo	6	55.5

# **2022 NFL PUNTING LEADERS**

Despite being a rookie, Titans punter **Ryan Stonehouse** led the NFL in punting average in 2022 and ranked fourth among the leaders in net punting average. He maintained his gross and net averages despite being ranked second in the NFL with 90 total punts. Only Denver's **Corliss Waitman** (96) had more punts than Stonehouse in 2022.

### NFL gross punting average leaders in 2022:

Pla	yer	Team	Gross Punt Avg.
1.	Ryan Stonehouse	Tennessee Titans	53.10
2.	Tommy Townsend	Kansas City Chiefs	50.42
3.	Logan Cooke	Jacksonville Jaguars	49.34
4.	AJ Cole	Las Vegas Raiders	48.88
5.	Jake Camarda	Tampa Bay Buccaneer	rs 48.85
6.	Jack Fox	Detroit Lions	48.56
7.	Corey Bojorquez	Cleveland Browns	48.51
8.	Michael Dickson	Seattle Seahawks	48.47
9.	Johnny Hekker	Carolina Panthers	48.46
10.	Bryan Anger	Dallas Cowboys	48.40

#### NFL net punting average leaders in 2022:

Play	yer	Team I	Net Punt Avg.
1.	Tommy Townsend	Kansas City Chiefs	45.58
2.	Michael Dickson	Seattle Seahawks	44.42
3.	Johnny Hekker	Carolina Panthers	44.12
4.	Ryan Stonehouse	Tennessee Titans	44.03
5.	AJ Cole	Las Vegas Raiders	43.90
6.	Logan Cooke	Jacksonville Jaguars	43.78
7.	Tress Way	Washington Commande	rs 42.89
8.	Bryan Anger	Dallas Cowboys	42.84
9.	Cameron Johnston	Houston Texans	42.59
10.	Drue Chrisman	Cincinnati Bengals	42.57





# TITANS PRACTICE SQUAD CAPSULES



No.	Name	Pos	Ht	Wt	Ехр	College
73	Agim, McTelvin	DL	6-3	300	3	Arkansas
94	Anderson, Abdullah	DL	6-4	295	4	Bucknell
67	Brewer, Chandler	Т	6-6	320	3	Middle Tennessee St.
30	Brooks, Kendell	DB	6-0	206	1	Michigan State
47	Duke, Khalid	OLB	6-3	246	R	Kansas State
64	Hambright, Arlington	G	6-5	300	2	Colorado
95	Iton, Isaiah	DL	6-2	277	R	Rutgers
59	Johnson, Kyron	LB	6-0	235	3	Kansas
12	Kinsey, Mason	WR	5-11	200	2	Berry College
18	Martin, Tay	WR	6-3	185	1	Oklahoma State
89	Odukoya, Thomas	TE	6-6	253	1	Eastern Michigan
33	Owens, Gervarrius	S	6-0	200	2	Houston
68	Prince, Isaiah	Т	6-7	305	3	Ohio State
3	Siemian, Trevor	QB	6-3	220	9	Northwestern
31	Small, Jabari	RB	5-9	198	R	Tennessee
35	Worley, Daryl	СВ	6-1	210	7	West Virginia

#### 73 - DL McTELVIN AGIM

#### 6-0, 235, 3rd Year, Arkansas

- ➤ The Titans signed McTelvin Agim to the practice squad on Sept. 27, 2024.
- > Prior to joining the Titans, he spent the time on the Colts' practice squad, his second stint with the team after spending the part of the 2022 and 2023 seasons in the same role.
- ➤ In 18 games as a pro before signing in Tennessee, Agim collected 14 tackles, one tackle for loss, 1.5 sacks, four quarterback hurries and two passes defensed
- > Agim originally entered the league as a third-round pick of the Broncos in 2020, spending 17 games with the team and recording 1.5 sacks.
- > As a college player at the University of Arkansas, he appeared in 49 games with 40 starts, tallying 148 tackles, 31.5 tackles for loss, 14.5 sacks, four passes defensed, six forced fumbles and two fumble recoveries.
- Agim is a native of Texarkana, Texas.

#### 94 - DL ABDULLAH ANDERSON

#### 6-4, 295, 4th Year, Bucknell

- > Abdullah Anderson was signed by the Titans on Aug. 16, 2024. On Oct. 19, 2024, he was signed to the 53-man roster from the practice squad.
- ➤ He previously had a four-week stint on the team's practice squad in 2021.
- ➤ Prior to rejoining the Titans, Anderson played in 33 NFL games with eight starts. His experience included six games with the Bears (2019), one game with the Minnesota Vikings (2020), three games with the Green Bay Packers (2021), 16 games with the Atlanta Falcons (2022) and seven games with the Washington Commanders (2023).
- > As a member of the Commanders in 2023, he totaled eight tackles, a half sack, a tackle for loss and a fumble recovery in seven appearances.
- > In 2022, Anderson achieved career highs as a member of the Falcons with eight starts, 40 tackles, one sack and two tackles for loss.
- ➤ He entered the NFL in 2018 as a rookie free agent with the Bears.
- > During a four-year playing career at Bucknell University, he was credited with 15.5 career sacks and was a three-time All-Patriot League first-team selection.
- > Anderson was born in Atlantic City, NJ.

# **67 - OL CHANDLER BREWER**

#### 6-6, 320, 3rd NFL Season, Middle Tennessee State

- > Chandler Brewer signed to the Titans practice squad on Nov. 12, 2024.
- > Prior to joining the Titans, Brewer totaled 14 games with four starts.
- > He entered the NFL as an undrafted free agent with the Rams in 2019 and

- also spent time with the Jaguars (2023) and Saints (2024).
- ➤ Appeared in seven games with the Rams as a rookie in 2019 before missing the 2020 season. Spent the 2021 season on the Rams practice squad and appeared in six games in 2022, starting four.
- > Appeared in 52 games at Middle Tennessee State from 2015-18, earning first-team All-Conference USA honors as a senior.
- He is a native of Florence. Ala.

#### 30 - S KENDELL BROOKS

#### 6-0, 206, 1st Year, Michigan State

- ➤ Kendell Brooks was signed to the Titans practice squad on Sept. 2, 2024.
- > Spent time with the Commanders and Colts during the 2024 preseason after signing with the Cardinals as a rookie free agent following the 2023 NFL Draft
- > Brooks played in 24 games in two seasons at Michigan State, recording 100 tackles, 3.5 tackles for loss, three passes defensed and three forced fumbles
- > Transferred to Michigan State after three seasons at North Greenville (2018-20).
- > Brooks is a native of Swansea, SC.

#### 47 - OLB KHALID DUKE

#### 6-3, 246, Rookie, Kansas State

- > Khalid Duke was signed by the Titans as a rookie free agent following the 2024 NFL Draft.
- ➤ Duke appeared in 46 games with 34 starts over five seasons (2019-23) at Kansas State, where he tallied 102 tackles, 21 tackles for loss, 14 sacks, two passes defensed, one forced fumble and one fumble recovery.
- ➤ He prepped at Riverside Military Academy (Ga.) and earned first team allstate honors from the Atlanta Journal Constitution in 2018, the school's first all-state honor since 2013.
- Also played basketball and was a state champion in the triple jump.
- > Duke is a native of Atlanta, Ga.

#### **64 - G ARLINGTON HAMBRIGHT**

# 6-5, 300, 3rd Season, Colorado

- Arlington Hambright signed to the Titans practice squad on Oct. 29, 2024.
- ▶ Prior to arriving in Tennessee, Hambright appeared in 11 games with one start in his career. After bring drafted by the Bears in the seventh round (226th overall) of the 2020 NFL Draft, he spent time with New England (2022) and Indianapolis (2023-24), where he started two games last season.
- ➤ Played his final college season at Colorado in 2019 after transferring from Oklahoma State (2017-18) and Garden City Community College (2015-16).
- > Hambright is a native of Ypslanti, Mich.

#### 95 - DL ISAIAH ITON

#### 6-2, 277, Rookie, Rutgers

- > Isiah Iton (last name pronounced "EYE-tin") was signed by the Titans as a rookie free agent following the 2024 NFL Draft.
- > Started in all 13 games in one season at Rutgers (2023), where tallied 38 tackles, 1.5 tackles for loss, one sack, one pass defensed and one fumble recovery.
- > Transferred to Rutgers after playing two seasons at Mississippi (2021-22), one season at Hutchinson Community College (2020), and his redshirt freshman season at Northern Colorado (2019).
- > Iton attended Pearland (Texas) High School, where he was a two-time all-district selection and helped lead the Oilers to a district title and an undefeated record as a senior.
- > Iton is a native of Houston, Texas.

# 59 - LB KYRON JOHNSON

#### 6-0, 235, 3rd Year, Kansas

- > The Titans signed Kyron Johnson as an free agent on Sept. 11, 2024.
- > Prior to joining the Titans, Johnson played in 22 games with the Steelers and Eagles, most recently playing six games with Pittsburgh in 2023.
- ➤ He played in 21 games in five seasons (2017-21) at Kansas and recorded 191 tackles, 24 tackles for loss, 11.5 sacks, five forced fumbles and three fumble recoveries. Named Second Team All-Big 12 in 2021.
- ➤ Initially drafted by the Eagles in the sixth round (181st overall) of the 2022





# TITANS PRACTICE SQUAD CAPSULES

#### NFL Draft.

Gifford is a native of Arlington, Texas.

#### 12 - WR MASON KINSEY

#### 5-11, 200, 2nd Year, Berry College

- > Mason Kinsey initially signed with the Titans as a rookie free agent following the 2020 NFL Draft before spending time on the Patriots' practice squad and returning to Tennessee during the 2021 offseason.
- > In 2023, played in six games and returned 11 punts for 100 total yards. Added a catch on offense for six yards.
- > In 2022, he spent the entire season with the Titans on the practice squad. He appeared in two games, totaling one reception for three yards and two punt returns for no yards.
- ➤ A native of Demorest, Ga., he appeared in 43 games with 35 starts over four seasons at Berry College (2016-19). Totaled 203 receptions for 3,343 yards and 50 touchdowns, all of which rank first in program history. His career receiving yardage and touchdowns set Southern Athletic Association records.
- ➤ As a senior (2019), he started all 11 games and caught 65 passes for 1,221 yards and 16 touchdowns. Returned 13 kicks for 375 yards and one touchdown and returned 17 punts for 181 yards. Earned All-SAA first team recognition.

#### 18 - WR TAY MARTIN

#### 6-3, 185, 1st Year, Oklahoma State

- > The Titans signed Tay Martin as an free agent on Sept. 10, 2024.
- > Prior to joining the Titans, Martin played in three game with the 49ers after initially joining the team as a rookie free agent in 2022.
- > Played in 21 games over two seasons (2020-21) with Oklahoma State after transferring from Washington State (2017-19). Finished his college career with 238 catches for 2,810 yards and 28 touchdowns.
- $\succ$  Was named Second Team All-Big 12 by Coaches and AP as a senior in 2021.
- Martin is a native of Houma, La.

#### 89 - TE THOMAS ODUKOYA

#### 6-6, 253, 1st Year, Eastern Michigan

- > Thomas Odukoya was signed by the Titans as an undrafted free agent on May 3, 2022.
- > A native of Almere, Netherlands, Odukoya spent the entire 2022 and 2023 seasons on the Titans practice squad as part of the NFL's International Player Pathway program.
- ➤ He spent four seasons at Eastern Michigan (2018-21), during which time he appeared in 40 games with 30 starts. His statistics at EMU included 21 career catches for 194 yards and four touchdowns.
- ➤ In 2021, he earned third-team All-MAC recognition after logging career-best marks in receptions (13) and receiving yards (130) and tying his career high in touchdowns (two).
- ➤ He spent one season (2016) at West Hills-Coalinga Junior College and one season (2017) at Garden City (Kan.) Community College.

#### 2024 Game Notes:

> At Buffalo (10/20), made his NFL debut.

# 33 - S GERVARRIUS OWENS

#### 6-0, 200, 2nd Year, Houston

- $\succ$  Gervarrius Owens was signed to the Titans practice squad on Nov. 5, 2024.
- > Owens played in three games with the Giants after being drafted in the seventh round (254th overall) by New York in the 2023 NFL Draft.
- ➤ In four seasons at the University of Houston (2019-22), he played in 41 games with 41 starts, totaling 195 tackles, 6.5 tackles for loss, half a sack, four interceptions, 21 passes defensed, two forced fumbles, one fumble recovery and two blocked kicks.
- > As a senior in 2022, he earned second-team All-AAC honors and was a team captain.
- > Transferred to Houston after being named a JUCO first-team All-American at Northeastern Oklahoma A&M in 2018.
- Owens is a native of Moore, Okla.

#### **68 - T ISAIAH PRINCE**

#### 6-7, 305, 6th Year, Ohio State

- Isaiah Prince signed to the Titans practice squad on Oct. 22, 2024.
- > Prior to joining the Titans, he played in 21 games with six starts in the regular season. Also accumulated four starts at right tackle in the postseason, including the Bengals' appearance in Super Bowl LVI.
- ➤ Prince played in two games with Atlanta (2023) after playing in 15 games with four starts in 2021 with Cincinnati.
- > Originally was drafted by the Dolphins in the sixth round (202nd overall) in the 2019 NFL Draft. He played in four games with two starts as a rookie.
- ➤ Played in all 54 games of his four-year (2015-18) career at Ohio State. Started every game from his sophomore season on, finishing with 41 starts at right tackle. Was named first-team All-Big Ten by the coaches as a senior.
- > Prince is a native of Greenbelt, Md.

#### 3 - QB TREVOR SIEMIAN

#### 6-3, 220, 9th Year, Northwestern

- > Trevor Siemian was signed to the Titans practice squad on Oct. 9, 2024.
- > Siemian joins the Titans for the second time, after spending time on the team's practice squad in 2020.
- ➤ Prior to rejoining the Titans in 2024, he appeared in 40 total games with 33 starts for four different franchises: Denver, New York Jets, New Orleans and Chicago. His career passing totals in that span included 7,751 yards and 44 touchdowns.
- > Siemian was initially selected in the seventh round (250th overall) of the 2015 NFL Draft by the Broncos. His best season came in 2016 when he started 14 games, threw for 3,401 yards and 18 touchdowns, and finished with an 84.6 passer rating.
- > In 2023, he started three games with the Jets, throwing for 724 yards and two touchdowns in five total games played.
- ➤ He started one game for the Bears in 2022.
- ➤ Siemian played in 44 games in four seasons at Northwestern (2011-14), totaling 5,931 yards, 27 passing touchdowns and six rushing touchdowns.
- > He is a native of Orlando, Fla.

#### 31 - RB JABARI SMALL

### 5-9, 205, Rookie, Tennessee

- > Jabari Small was signed by the Titans as a rookie free agent following the 2023 NFL Draft.
- > Appeared in 45 games with 24 starts over four seasons at Tennessee (2020-23). Small rushed 419 times for 2,122 rushing yards and 24 touchdowns as a Vol. Also caught 32 passes for 247 yards and two receiving touchdowns.
- > Small attended Briarcrest Christian (Tenn.) High, where he was rated a three-star prospect and the No. 17 all-purpose back in the 247 composite rankings.
- > Born in Memphis, Tenn.

# 35 - CB DARYL WORLEY

#### 6-1, 210, 7th Year, West Virginia

- > Daryl Worley signed to the Titans practice squad on Nov. 5, 2024.
- ➤ Prior to joining the Titans, Worley played in 90 games, totaling 292 tackles, five interceptions, 40 passes defensed and one fumble recovery during his time with the Panthers (2016-17), Raiders (2018-20), Cowboys (2020), Bills (2020), Lions (2021) and Ravens (2021-23).
- ➤ Before arriving in Tennessee, he spent three seasons (2021-23) in Baltimore, playing in 20 games (three starts) and recording 21 tackles, one stop for loss and three passes defensed. He also played in one playoff game with the Ravens in 2021.
- ➤ He was originally drafted by the Panthers in the third round (77th overall) of the 2016 NFL Draft. In Carolina, he played in 31 games over his first two seasons, recording 150 tackles, six tackles for loss, two sacks, three interceptions and 19 passes defensed.
- ➤ Worley played 34 games in three seasons (2013-15) for West Virginia University and earned All-Big 12 honors in his final season.
- He is a native of Philadelphia, Pa.



#### 23 - CB TRE AVERY

> Avery initially committed to play football at Ohio State as part of the 2016 signing class, after being recruited by then-defensive coordinator Chris Ash, who departed a few months later to become the head coach at Rutgers. Despite leaving Ohio State prior to his freshman season and instead enrolling at Toledo, Avery maintained a relationship with Ash. Eventually, he joined Ash at Rutgers and went on to play in 35 career games for the Scarlet Knights.

> In 2024, he started his own streetwear and luxury clothing line called Lignée, which is French for "bloodline."

#### 13 - CB CHIDOBE AWUZIE

- > Awuzie is an avid chess player who says chess helps him in his daily life and in making connections with others. In July 2022, he won Chess.com's BlitzChamps tournament, a rapid tournament for NFL player.
- > Awuzie was named the 2023 Cincinnati Bengals recipient of Ed Block Courage Award, in recognition of professionalism and dedication during recovery from a 2022 knee injury.
- > Awuzie is the son of Nigerian immigrants.

#### 39 - CB DARRELL BAKER JR.

> Baker's parents, Darrell Baker Sr. and Johnetta Dixon, are both retired Army veterans. Despite growing up and playing high school football in Hephzibah, Ga., he was born in Panama City, Panama.

#### 83 - WR TYLER BOYD

- > During the 2017 season, Boyd caught a 49-yard touchdown from quarterback Andy Dalton against the Ravens on a fourth-and-12 with 44 seconds left in the game that gave Bengals the lead and the eventual win; the victory vaulted Buffalo to a playoff berth, prompting Bills fans to donate more than an estimated \$100,000 to Boyd's charity of choice, the Western Pennsylvania Youth Athletic Association, which his mom used to convert to a year-round, multi-sport organization.
- > At Clairton (Pa.) High School, he played running back, wide receiver, quarterback, defensive back and punt returner, and his team went 63-1 during his high school career.

### 44 - S MIKE BROWN

- ➤ Brown's best friend and teammate at Grand Rapids Central Catholic (Mich.) High School, offensive lineman Jalen Mayfield, was selected by the Atlanta Falcons in the third round of the 2021 NFL Draft.
- ➤ He chose No. 3 for his college jersey to represent him, his brother and his mother

#### 29 - JARVIS BROWNLEE JR.

- > In the summer of 2023, Brownlee did an internship serving kids with disabilities. He is looking forward to continuing this work.
- > Brownlee is a huge animal lover. At one point he had a gecko as well as a bearded dragon.

#### **60 - DANIEL BRUNSKILL**

- ➤ Brunskill went to San Diego State as a walk-on offensive lineman in 2012 but then switched to tight end for his first three collegiate seasons and earned a scholarship after the spring semester of 2015. After being named honorablemention All-Mountain West as a tight end during his junior campaign, Brunskill switched back to offensive line for his final season.
- ➤ At the conclusion of his first season in Tennessee, Brunskill was voted by the Nashville media as the recipient of the 2023 Eddie George Good Guy award. The honor is given each season to a player who is helpful in the local reporters' coverage of the Titans.
- ➤ In February 2020, Brunskill joined current and former NFL players in Budapest, Hungary, where the group conducted two days of free football camps for men, women and children, while additionally hosting community activities. The camps were organized by American Football Without Barriers, a nonprofit foundation that was co-created by former NFL tight end Gary Barnidge to teach American football around the globe.

# 66 - G LOGAN BRUSS

He has a twin brother, Tyler.

#### 16 - WR TREYLON BURKS

- > Burks is a hunting and fishing enthusiast. He is an experienced wild boar hunter, which involves hunting the animals with only his dogs and a knife, and he also is an avid turkey hunter.
- > Some of Burks' work ethic was developed on the farm of his greatgrandfather, Joe Burks, as he would do everything from bailing hay to working in the chicken house.
- > Burks has two dogs, a pair of American bullies named Zara and Zazu.

#### 36 - RB JULIUS CHESTNUT

- > While at Sacred Heart, Chestnut interned for the school's athletic department and assisted with statistical analysis, marketing and ticket sales.
- > His father, Keith, owns a landscaping company. Throughout high school and college summer breaks, Chestnut would wake up at 5 a.m. to help load trucks and lay mulch.
- > In 2022, Chestnut became the second player from Sacred Heart University to appear in an NFL game, joining former Bills defensive back Jon Corto (2008-10).

#### 91 - KEONDRE COBURN

- > Coburn's daughter was born just days before he was drafted by the Kansas City Chiefs in 2023.
- > Coburn's hidden talents include singing, dancing and playing board games and video games.

### 46 - LS MORGAN COX

- > March 7, 2013 was proclaimed "Morgan Cox Day" in his hometown of Collierville, Tenn.
- > Cox's wife, Lauren, is an actress and has appeared in Baltimore filmed TV shows "House of Cards" and "Veep" and on the drama "To-Do."
- ➤ Cox played an integral part in the Baltimore Ravens' social justice initiatives. In 2018, he participated in the announcement of the HVAC donation from the Players' Social Justice Fund at Lakewood Elementary in Baltimore. In 2017, Cox took part in a police ride along with law enforcement officials in West Baltimore to meet with local youth and discuss topics surrounding social justice.

#### 71 - OL JAELYN DUNCAN

- > Growing up, Duncan didn't play organized sports and wasn't introduced to football until he was a freshman at Northern High School. As a freshman, Duncan played travel football for the Patuxent Rhinos 15-U team. He then joined the varsity team at Northern as a sophomore where he played until transferring for his senior year to St. Frances Academy in Baltimore.
- > Duncan said he relied on his sheer physical advantages until his redshirt freshman year of college when he really began to understand and implement different techniques into his game.

#### 6 - K NICK FOLK

- > Folk is a dual citizen of both the United States and Germany.
- > His mother is a direct descendant of William Bradford, an original Mayflower passenger and governor of Plymouth Colony.
- > The Children's Tumor Foundation has a special place in Folk's heart. His cousin, Blake, has neurofibromatosis (NF), a genetic disorder that causes tumors to grow on nerves throughout the body. The term NF represents three distinct disorders: NF1, NF2 and schwannomatosis. For Blake, his NF impacts him most where his optic nerves cross in his brain. He currently has five brain tumors. Though NF affects over 2.5 million people worldwide, it is still relatively unknown in the general public. The Children's Tumor Foundation's MAKE NF VISIBLE campaign brings awareness and inclusion to all NF patients. Those with visible signs of NF struggle to be seen as more than just their NF, while patients whose NF is invisible struggle to make others understand. MAKE NF VISIBLE is about seeing NF, and seeing the person living with it.

#### 99 - OLB ALI GAYE

- > Gaye was born in The Gambia and immigrated to the United States with his family when he was 12, settling in Everett, Wash. He began playing American football in eighth grade a the age of 14.
- > Gaye was a soccer player when he moved to the United States. He stood just 5-foot-5 when he was 12 and had more of a soccer player's body. Trying out for the football team in eighth grade was an "experiment" with the sport. The following year is when Gaye started to grow, shooting up about five inches and putting on around 50 pounds during his freshman year.





#### 50 - LB JACK GIBBENS

- > As a rookie, he was nicknamed 'Dr. Gibby' by then-head coach Mike Vrabel because of Gibbens' intelligence.
- > Gibbens spent time working as a financial analysis intern and served as a teaching and research assistant during college.

#### **57 - LUKE GIFFORD**

> Gifford was the recipient of Nebraska's prestigious Sam Foltz Hero 27 Award in 2018 for exceptional leadership, consistent and dedicated community service, and positive influence on the team.

#### 26 - JUSTIN HARDEE SR.

- Hardee created the Hardee Cares Foundation, which facilitates programs for youth in New Orleans and his native Cleveland, as well as supporting sarcoidosis awareness to honor his mother, Estella, who passed awary from the disease in 2013.
- Hardee owns a Papa John's franchise in Waveland, Miss. In 2017, he joined then teammates Marshon Lattimore and Ted Ginn Jr. at a charity event catered by Papa John's and reached out to formers Saints safety Malcolm Jenkins, who was also a Papa John's franchise owner. Hardee's initial location opened in New Orleans in 2020 before relocating to Waveland.

### 92 - JAYLEN HARRELL

- ➤ His father, James Harrell, played linebacker in the NFL for the Detriot Lions (1979-83, 85-86) and the Kansas City Chiefs (1987). He also played for the USFL's Tampa Bay Bandits from 1984-85.
- > Harrell played with Titans offensive lineman Nicholas Petit-Frere at Berkeley Preparatory School in Tampa, Fla.

# 37 - S AMANI HOOKER

- ➤ Hooker was named a finalist for Minnesota's Mr. Football in 2015. Yet he had just two FBS scholarship offers. When the in-state university showed hesitancy after multiple workouts, Hooker knew he belonged at lowa saying, "love who loves me."
- > Amani's brother, Quinton, played basketball for North Dakota and helped take the team to the NCAA tournament his senior year. Quinton was Minnesota's Mr. Basketball in high school and currently plays basketball professionally in France.

# 19 - WR JHA'QUAN JACKSON

- > Jackson's uncle is NFL Hall of Fame safety Ed Reed.
- $\succ$  Jackson is a close friend and former roommate of Titans current running back Tyjae Spears at Tulane.
- > Jackson is also close with former Titans running back/returner and Hahnville High School alumnus Darius Reynaud. Jackson and Reynaud speak "about once a week ever since I was in high school."

### 32 - CB GABE JEUDY-LALLY

- > Jeudy-Lally speaks fluent Russian. His mother immigrated to the U.S. from Ukraine, and his grandfather played on Ukraine's national soccer team.
- ➤ He graduated with a degree in human and organizational development with a minor in business from Vanderbilt in May 2022. He then earned his masters in sports management from University of Tennessee in May 2024.

#### 69 - DE SEBASTIAN JOSEPH-DAY

- ➤ While in Los Angeles, Joseph-Day was a co-host of a podcast with boxing legend Mike Tyson. On the podcast, Hotboxin' with Mike Tyson, Joseph-Day and Tyson interviewed Ne-Yo, Hasbulla, The Undertaker, Terrell Owens, T-Pain and Tony Hawk, among others.
- > Joseph-Day, whose nickname is 'Bash,' has hosted a digital series called 'Dine N Bash.' The show combines his passion for food and culture, highlighting local Los Angeles restaurants and sharing their origin stories, top dishes and what makes them unique. Joseph-Day began the show during the COVID-19 pandemic as a way to showcase local businesses.

#### 25 - RB JOSHUA KELLEY

> When Kelley finishes his playing career, he wants to be a screenwriter and work on developing stories that people globally can watch and empathize with. In the offseason, Kelley spends his time writing films and is currently working on one now. He picked up the passion while attending UCLA.

#### 19 - OLB ARDEN KEY

- > Key comes from a large family that includes four sets of twins, all who share in his athleticism on the basketball court. Arden's twin, Angel, was a cheerleader for her brother's football team.
- > His father, Arden Key Sr., played point guard and shooting guard at Jacksonville State and also coached Arden Jr. in football.

#### 58 - HAROLD LANDRY III

- > Landry could have entered the NFL Draft following his 16.5-sack junior season at Boston College. However, he chose to stay in school and received his degree in communications in December 2017.
- > Landry enjoys traveling. One of his favorite getaways is Destin, Fla.
- $\succ$  He and his wife, Danielle, have two sons, Greyson and Ollie. He and Greyson share the same June 5 birthday.

#### 55 - T JC LATHAM

- > Latham enrolled at IMG Academy intending to play defensive line, but injuries to three teammates forced him to move to offensive line two weeks before the start of his junior season.
- > One of Latham's talents off the field his cooking. He believes 'no one can make your food the way you like it better than you.' His go-to dish is hot honey jerk chicken over rice and mac and cheese.

### 62 - C/G COREY LEVIN

- > At Dacula (Ga.) High School, Levin was a multi-sport athlete who played pitcher and third base for the baseball team.
- > He was the first member of his immediate family to graduate from college.

#### 8 - QB WILL LEVIS

- ➤ Levis' great grandfather, Alva Kelley, was an All-America football player at Cornell University and won a National Championship in 1939. His mother, Beth Kelley Levis, was a two-time All-America soccer player at Yale and has been inducted into the Connecticut Girls' Soccer Association Hall of Fame. His father, Mike, was a tight end at Denison University. His uncle, David Kelley, also was an Academic All-America football player at Yale.
- ➤ Levis has used his platform to make a difference in the community. He set up a Cameo campaign to raise money for flood victims in eastern Kentucky in 2022 and organized an autograph signing with fellow teammates to gather funds for tornado victims in western Kentucky in 2021. He has also volunteered with Amachi, an organization that aims to assist children affected by incarceration.
- Levis was a special guest at Special Olympics of Tennessee's Summer Games Opening Ceremonies in 2024. He shook hands, took photos, signed autographs and had conversations with a majority of the athletes participating in the games.
- ➤ Levis has an endorsement deal with Hellmann's Mayonnaise that resulted in the 2024 release of the world's first parfum de mayonnaise, Will Levis No. 8, and a humorous accompanying ad campaign.

# 97 - DL JAMES LYNCH

- > While participating in the 2020 NFL Combine, Lynch partnered with Uplifting Athletes to raise money for the rare disease community.
- > Lynch's middle name, Husker, was given to him by his father, Tim, who played linebacker at Nebraska.

#### 88 - TE DAVID MARTIN-ROBINSON

- > Martin-Robinson spent 2022 spring break in Rome as part of Temple University's Study Abroad program.
- ➤ His nickname is "DMR."
- > Martin-Robinson was a three-sport athlete at Hempfield (Landisville, Pa.) High School playing football, baseball and track and field.

### 21 - CB ROGER McCREARY

- ➤ McCreary's pregame ritual in college was eating two plates of baked beans with sugar the night before a game. The tradition started when he got to Auburn and he says Bush's baked beans are his favorite.
- > His uncle, Angelo James, was a defensive back for the Philadelphia Eagles.





#### 56 - LB KENNETH MURRAY JR.

- > Murray's family adopted three special needs children when he was 10 years old, and he has used his love for them and his family to motivate his success on the gridiron.
- Murray is a certified scuba diver.
- > In the summer of 2019, Murray performed CPR to revive an unresponsive woman on a street corner in Norman, Okla.

#### 61 - OL JOHN OJUKWU

- ➤ As a junior at Boise State (Idaho) High School, Ojukwu weighed only 185 pounds. Knowing that he needed to gain weight to have a chance in college, he ate large amounts of food and constantly worked out. He gained close to 100 pounds in nine months with a diet that included a daily gallon of milk and sometimes whole pizzas.
- > In high school, Ojukwu interned for Boise State University's sports performance department.

#### **85 - TE CHIG OKONKWO**

- ➤ Okonkwo's father, Charlton, passed away of a heart attack when Okonkwo was 15. According to his mother, Isioma, who emigrated from Nigeria, "In our culture, the boys, even if they're young or not, they're always considered more important. When my husband passed, the people who came let him know that he's the man and now he has the responsibility to take care of his mom and his sisters." According to Okonkwo, "In our culture, [being] the man in the house is a really big deal. As the only male, I was the one giving my mom support."
- > Okonkwo sat out the 2020 season with myocarditis due to COVID.
- Okonkwo is a cat lover and has a feline named Sage.
- > In his free time, Okonkwo enjoys watching anime.

#### 78 - OL NICHOLAS PETIT-FRERE

- ➤ Petit-Frere was about 270 pounds when he arrived at Ohio State, and it took him a while to get to his current weight of around 315 pounds. During the COVID-19 pandemic, he learned how to cook to help him continue his weight progress. He still enjoys cooking to this day, especially a lot of pastas, but says he can cook anything. He really enjoys trying out new recipes.
- > Petit-Frere is trying to learn how to play the piano after playing the cello in middle school
- > He worked for Metropolitan Ministries in high school and would like to continue to be involved in education and causes to help underprivileged children and victims of domestic violence.

# 20 - RB TONY POLLARD

- ➤ Pollard's family owns Pollard's Bar-B-Q restaurant in his hometown of Memphis. Starting from humble beginnings, Pollard's was first established as a mobile catering business in 1995. As the demand for their unique southern style of Memphis BBQ grew, Pollard's reopened in the fall of 1996 as a small carry-out catering business. In 2011, Pollard's answered the overwhelming demands of its growing customer base by becoming a dine-in restaurant. With the new expansion came bigger and better things, such as an expanded menu and an upscale renovation by Food Network's Robert Irvine from Restaurant Impossible.
- > Pollard was a dynamic kickoff returner at the collegiate level, tying a FBS record with seven career kickoff returns for touchdowns during his Memphis career.

#### 75 - OL DILLON RADUNZ

- ➤ Radunz has a long history with the jersey number 75. At Becker (Minn.) High School, No. 75 was passed down from the previous player of the year to him. After he won the player of the year award, he passed it on to the next winner. Then he was issued the number at North Dakota State and later passed it on to his younger brother, Nick.
- ➤ The community fellowship program Alcoholics Anonymous has a special place in Radunz's life due to his father's struggles with alcoholism. His father, Jeff, passed away at the age of 45 in an alcohol-related incident when Dillon was 12.
- ➤ He was voted by his teammates as the Ed Block Courage Award winner for the Titans in 2023 after coming back from a knee injury that he suffered in 2022

#### 11 - LB OTIS REESE IV

- > Reese played safety during his college career, but made the transition to linebacker once he arrived with the Titans.
- ➤ When asked what he would be if not an NFL player, Reese said he never considered a plan B. "If I didn't make it, I was going to keep trying until I did."

#### 0 - WR CALVIN RIDLEY

- ➤ Ridley and his younger brothers spent parts of their childhood growing up in foster homes in Fort Lauderdale, Fla. He says that's when football saved his life. The Ridley brothers were moved to SOS Children's Village in Coconut Creek, Fla., a small complex with 10 houses and around 150 apartments. He used to wake up in the morning and bang on all the doors, rounding up everybody to play football. At that time, he realized if he had football, he would be all right.
- > When he was younger, Ridley played Pop Warner football in the same league as Baltimore Ravens quarterback Lamar Jackson, Kansas City Chiefs wide receiver Marquise Brown and Ravens cornerback Trayvon Mullen, in the Pompano Beach area of Florida just four miles from the high school he would attend.
- > His younger brother, Riley, played college football at Georgia and was drafted by the Chicago Bears in the fourth round of the 2019 NFL Draft.

#### 11 - QB MASON RUDOLPH

- ➤ Rudolph comes from an athletic family. His mother, Jamie, ran track at Liberty University and his dad, Brett, played football at the University of North Carolina. His younger brother, Logan, played on the defensive line at Clemson from 2017-19.
- ➤ Rudolph has a strong connection to 2024 first-round quarterback Drake Maye. In the mid-1980s, Drake's father, Mark, was the starting quarterback at North Carolina and his roommate was Mason's dad, Brett, a linebacker on the Tar Heels. The two fathers have stayed close in the years since college, and their children grew up together. When the Rudolphs lived in Virginia, the families would go on vacation together once or twice each year. After the Rudolphs moved to Rock Hill, S.C., when Mason was in middle school, they were a 45-minute drive from the Mayes' home in Huntersville, N.C. The boys went to each other's basketball and football games.

### 98 - DT JEFFERY SIMMONS

- > In 2023, Simmons was named the Titans nominee for the NFL's Walter Payton Man of the Year Award that recognizes a player for outstanding community service, as well as excellence on the field. "To be in a position to be able to give back, it means a lot. I want to be a light in the community."
- ➤ In July 2023, Simmons paid homage to his hometown of Macon, Miss., with his first 'Community Fun Day,' which included local food vendors, games, inflatables and fireworks. He was then honored by city officials with a key to the city. He also holds an annual youth football camp in Mississippi.
- ➤ In July 2022, the official ribbon cutting was held at the Jeffery B. Simmons Field House at Noxubee County High School in Macon, Miss. Simmons donated more than \$50,000 to upgrade his former high school's athletic facilities. During the same week, he donated \$75,000 to Starkville (Miss.) Parks and Recreation to be used for a new turf field at the Starkville Sportsplex. The field was also named in his honor.
- > Simmons' brother, Dylan Bradley, played football at Southern Miss and then spent time with the Minnesota Vikings. His uncle, Jason Hatcher, played 10 total seasons with the Dallas Cowboys and Washington Commanders.
- > Away from football, Simmons enjoys fishing and spending time outdoors.

#### 77 - G PETER SKORONSKI

- ➤ His grandfather, Bob Skoronski, was a left tackle for the Green Bay Packers, playing nine total seasons with the franchise. He missed two seasons while serving in the U.S. Air Force. He was a permanent offensive captain for the Packers under Vince Lombardi from 1964 to 1968 and played on five NFL championship teams. In 1976, he was inducted into the Packers Hall of Fame.
- > Among all offensive linemen at the 2023 NFL Scouting Combine, Skoronski placed second in the vertical jump (34.50 inches), second in the broad jump (9 feet 7 inches), fifth in the bench press (30 reps) and ninth in the 10-yard split (1.75 seconds).
- Minored in history in college and considers himself a "history nerd."
- > Has a black lab named Slim.





#### 38 - CB L'JARIUS SNEED

- > After playing wide receiver at Minden (La.) High School, Sneed converted to cornerback at Louisiana Tech and saw playing time in his true freshman season. His initial collegiate campaign was highlighted by an interception return touchdown against Western Kentucky in the Conference USA Championship Game.
- > Sneed's brother, T.Q. Mims, played football at Arkansas-Pine Bluff from 2010 to 2013.

#### 2 - RB TYJAE SPEARS

- ➤ In the sixth round of the 2024 NFL Draft, the Titans selected one of Spears' best friends and his former college roommate, Tulane wide receiver Jha'Quan Jackson. Spears was with Jackson when he received the phone call from general manager Ran Carthon during the draft.
- > Spears has worked with a non-profit organization in New Orleans called Son of a Saint, which provides "mentorship, education, recreation, camaraderie, cultural enrichment, emotional support and helping to fill the void for dozens of fatherless young men."
- His first job as a teenager was working at Walmart.

#### **4 - P RYAN STONEHOUSE**

- > Stonehouse comes from a lineage of punters. His father, Paul, was an All-American punter for Stanford. His uncle, John Stonehouse was an All-American punter at Southern California and was signed by the New York Giants as a rookie free agent in 1996. His uncle, Jeff Banks, was a punter at Washington State. His younger cousin, Jack, is a punter at Missouri.
- > Stonehouse's father, Paul, and uncle, John, used to teach punting at their camp, The Kicking Game, and through private lessons. The camp's website houses testimonials from coaches Bill Walsh, John Robinson, Paul Pasqualoni and Mike Price.
- > As a craftsman, Stonehouse built an outdoor kitchen in his home, that is owned by his grandmother, and it is complete with two different cooking areas, a sink, granite countertops, it is made out of wood and brick and is even wired for lighting.

#### 93 - NT T'VONDRE SWEAT

- > Sweat considers fellow Titans defensive lineman Keondre Coburn a close friend and mentor after playing together at Texas.
- Away from football, Sweat enjoys playing video games, including Madden, NBA 2K and Call of Duty: Warzone.
- > The son of Lashunda Ross, Sweat is a self-proclaimed 'Momma's boy" and chose to go to Texas to be closer to her. After being drafted and signing his first NFL contract, he surprised his mother by purchasing her a home in their hometown of Houston.

#### 84 - TE NICK VANNETT

- > Vannett played a role in the development of a product called "Screen Skinz," a tempered glass screen protector that shows logos of professional and major college sports teams while a phone is off.
- > He graduated from Ohio State in August 2015 with a degree in sport industry.

#### 72 - T LEROY WATSON IV

- > Watson, who started playing football as a high school junior, played exclusively at tight end during his collegiate career before transitioning to the offensive line in the NFL.
- Watson is a talented musician who excels at playing the piano.
- > He also has a passion for cooking and improving his culinary skills.

#### 15 - WR NICK WESTBROOK-IKHINE

- ➤ As an avid dog lover, Westbrook-Ikhine took care of dogs while in college through the popular app "Rover." Westbrook-Ikhine joined Rover the summer before his senior year at Indiana, and he would set his rate \$10-15 lower than the average price to ensure he was selected as a dog-sitter. Westbrook-Ikhine would bring the dogs everywhere with him, even to Indiana's indoor field, and would let the dogs run around on the turf. He has his own rescue dog now named Winston.
- $\succ$  In 2021, Westbrook-Ikhine was named the team's Ed Block Courage Award recipient.
- > Westbrook-Ikhine and his wife have become involved with Destiny Rescue, a "global, faith-based organization that rescues children out of sexual exploitation and human trafficking and most importantly helps them stay free." He chose to represent the organization through the NFL's My Cause My Cleats initiative.

### 81 - TE JOSH WHYLE

- > Whyle had the chance to meet Titans great Delanie Walker at the 2023 NFL Combine and the two tight ends enjoyed dinner together one evening.
- ➤ He loves country music and his all-time favorite artists are Johnny Cash, Luke Combs and Kenny Chesney.
- > He has two cats named Boots and Georgie.
- ➤ Whyle and fellow Titans tight end Chig Okonkwo were born on the same day: Sept. 8, 1999.

### 52 - LB JAMES WILLIAMS

- ➤ Williams played against fellow 2024 Titans draftee Jarvis Brownlee Jr. since they were both young from pee wee ball through high school in the Fort Lauderdale, Fla., area.
- > Williams' hidden talent is writing poetry.

### 24 - DB JULIUS WOOD

➤ Wood is familiar with he new professional surroundings having trained at X3 Performance and Physical Therapy in Nashville during the 2024 pre-draft process.







# TITANS TV RATINGS

2024 Titans television ratings in the Nashville market:

			Rating/	HH	
Date/Opp	Day/Time	Network	Share	(000)	Rank
9/8 at Chi	Sun. noon	FOX	17.4/55	208	1
9/15 vs. NYJ	Sun. noon	CBS	17.9/53	213	1
9/22 vs. GB	Sun. noon	FOX	16.2/49	193	1
9/30 at Mia	Mon. 6:30 p.m.	ESPN	15.9/41	191	1
10/13 vs. Ind	Sun. noon	CBS	16.0/53	192	1
10/20 at Buf	Sun. noon	CBS	15.3/47	183	2
10/27 at Det	Sun. noon	FOX	11.9/39	143	1
11/3 vs. NE	Sun. noon	FOX	14.1/47	170	1
11/10 at LAC	Sun. 3:05 p.m.	FOX	12.8/34	154	1
11/17 vs.Min	Sun. noon	CBS	TBA	TBA	
11/24 at Hou	Sun. noon	CBS			
12/1 at Was	Sun. noon	CBS			
12/8 vs. Jax	Sun. noon	CBS			
12/15 vs. Cin	Sun. noon	FOX			
12/22 at Ind	Sun. noon	CBS			
12/29 at Jax	Sun. noon	CBS			
1/4-5 vs. Hou	(TBD)	(TBD)			
2024 Regular Se	eason Average		15.3 / 47	183	

Previous yearly Titans television ratings in the Nashville market (regular season only):

Season	Rtg/Shr/(000)	Season	Rtg/Shr/(000)	Season	Rtg/Shr
2023*	18.2/52/215	2014	20.7/36/209	2005	21.8/42
2022*	21.2/50/245	2013	25.0/41/259	2004	26.5/48
2021	27.1/50/239	2012	23.5/39/239	2003	33.4/57
2020	25.8/47/239	2011	27.7/46/285	2002	26.8/49
2019	24.1/44/238	2010	30.2/50/313	2001	24.5/42
2018	22.7/39/232	2009	30.9/50/315	2000	29.1/50
2017	19.9/35/204	2008	32.4/55/327	1999	19.8/35
2016	22.0/38/221	2007	28.6/49/276		
2015	21.3/37/211	2006	23.0/42/217		

<sup>\*</sup> New ratings methodology instituted in January 2022, resulting in less meaningful comparisons to prior years across all programming.

# TITANS PODCAST



The OTP: Official Titans Podcast

Sponsored by Farm Bureau Health Plans

Wednesdays year-round at 8pm at www.tennesseetitans.com, the Titans YouTube channel and wherever you get your podcasts.

With the 2024 football campaign, The OTP is now its seventh season. Hosted by Amie Wells and Mike Keith, The OTP features appearances by current Titans, Titans legends, members of the front office, national media, local celebrities, Jim Wyatt, and Titans Radio's Rhett Bryan, Ramon Foster and Dave McGinnis. A new OTP posts every Monday and Thursday at 8 p.m. CT, but special episodes drop frequently, particularly around the NFL Combine, the NFL Draft, the Titans off-season program and training camp.

# TITANS TV PROGRAMMING



# **Titans All Access**

Airs locally on Nashville's FOX 17 on Friday nights at 10:35 p.m. It also airs Saturdays in Nashville on MyTV 30 at 11:00 a.m.

Titans All Access has affiliates in Chattanooga (CBS 12), Knoxville (CBS 8, MYTV 2), Memphis (CBS 3), Jackson (E+ TV6) and Huntsville (CBS 19).

You can also watch all previous episodes on the Titans App, TennesseeTitans.com and the Titans YouTube channel.



# **Titans Gameday**

Titans Gameday airs live Sundays at 10:30 a.m. CT on WSMV.

Mike Keith, Dave McGinnis and Jim Wyatt join WSMV's Chris Harris and Lauren Walsh for Season 3 of the Titans first-ever live Sunday morning show.



**Titans Football with Brian Callahan** 

Titans Football with Brian Callahan airs Tuesdays 6:30-7 p.m. CT on WKRN.

Titans head coach Brian Callahan joins Mike Keith to break down Titans game tape, to look at the big plays from the most recent game, to examine the most important issues around the NFL and to introduce fans to Titans players, coaches and staff.





# **TITANS RADIO**



Titans Radio brings football to fans across the Mid-South in one of the NFL's largest radio networks, including Nashville flagship 104.5 The Zone. Play-by-play announcer **Mike Keith** connection with pro football across the Mid-South dates back to 1996, a year before the Oilers arrived in Tennessee, and he became the "Voice of the Titans" in 1999. Former Titans assistant coach and NFL head coach **Dave McGinnis** began serving as Titans Radio's color analyst in 2017, while Titans Radio gameday host **Rhett Bryan's** involvement with the broadcast dates back to 1997. **Amie Wells** has been a part of the broadcast since 2018, and former Tennessee Volunteer and NFL offensive lineman **Ramon Foster** joined the Titans Radio crew in 2023.

# TITANS RADIO WEEKLY PROGRAMMING

#### Monday:

"The Brian Callahan Show" | 6-7 p.m. | Titans Radio/104.5 The Zone

#### Tuesday:

"Mac Talk" with Dave McGinnis & Rhett Bryan | 6-7 p.m. | 104.5 The Zone

#### Wednesday:

"Titans Tonight" with Keith Bulluck | 6-7 p.m. | Titans Radio/104.5 The Zone

# Sunday (Noon Kickoff):

"Countdown to Kickoff" | 10-11 a.m. | 104.5 The Zone

"Titans Countdown" | 11 a.m.-12 p.m. | Titans Radio/104.5 The Zone

"Titans Talkback" | 3-5 p.m. | 104.5 The Zone

# **TITANS RADIO AFFILIATES**

Tannassaa

Flagship			
Nashville	WGFX	FM	104.5
Tennessee			
Camden	WRJB	FM	95.9
Chattanooga	WGOW	FM	102.3
		AM	1150
Clarksville	WKFN	AM	540
		FM	104.1
Cleveland	WCLE	FM	104.1
Columbia	WKOM	FM	101.7
Cookeville	WKXD	FM	106.9
Franklin	WAKM	AM	950
Greeneville	WIKQ	FM	103.1
Jackson	WZDQ	FM	102.3
Knoxville	WOKI	FM	98.7
Lebanon	WANT	FM	98.9
Lebanon	WCOR	AM	1490
Lewisburg	WJJM	FM	94.3
Manchester	WMSR	FM	107.9
		AM	1320
Memphis	WKIM	FM	98.9
Morristown	WCRK	FM	105.7
Nashville	WGFX	FM	104.5
Shelbyville	WZNG	FM	100.9
		AM	1400

rennessee						
Tri-Cities	WXSM	AM	640			
Union City	WQAK	FM	105.7			
Waverly	WQMV	FM	93.5			
		AM	1060			
Winchester	WCDT	AM	1340			
Alabama						
Birmingham	WJOX	FM	94.5			
Bridgeport	WJTW	AM	1480			
Florence	WQLT	FM	107.3			
Huntsville	WUMP	AM	730			
		FM	103.9			
Huntsville	WVNN	AM	770			
		FM	92.5			
Scottsboro	WWIC	AM	1050			
Kentucky						
Benton	WCBL	AM	1290			
Cadiz	WKDZ	FM	106.5			
Columbia	WAIN	FM	101.9			
		AM	1270			
Henderson	WSON	AM	860			
		FM	96.5			

# CONTACT INFORMATION

Titans Practice Facility/Training Camp Site: Ascension Saint Thomas Sports Park 460 Great Circle Road Nashville, TN 37228

Nissan Stadium: One Titans Way Nashville, TN 37213

Media Resources:

www.TennesseeTitans.com/media

#### Phone:

(615) 565-4000 (main)

(615) 565-4100 (media relations)

(615) 565-4200 (ticket office)

#### **Titans Communications:**

Kate Guerra

Vice President of Communications & Corporate Affairs

Kate.Guerra@titans.nfl.com

Robbie Bohren

Vice President of Football Communications

Robbie.Bohren@titans.NFL.com

Jim Wyatt

Senior Writer/Editor

Jim.Wyatt@titans.nfl.com

**Dwight Spradlin** 

**Director of Football Communications** 

Dwight.Spradlin@titans.NFL.com

Jared Puffer

**Associate Director of Football Communications** 

Jared.Puffer@titans.NFL.com

**Kaylee Connors** 

Coordinator of Football Communications

Kaylee.Connors@titans.nfl.com

Travis McDaniel

**Football Communications Assistant** 

Travis.McDaniel@titans.nfl.com

Savanna Howie

Manager of Communications & Corporate Communications Savanna.Howie@titans.nfl.com







# NISSAN STADIUM GAMEDAY MEDIA INFORMATION

#### **MEDIA RELATIONS CONTACTS**

Titans Media Relations (Press Box Seats 1-7): (615) 565-4450

Robbie Bohren, Vice President, Football Communications

Dwight Spradlin, Director of Football Communications

Jared Puffer, Associate Director of Football Communications (Field Contact)

Kaylee Connors, Coordinator of Football Communications

Travis McDaniel, Football Communications Assistant (Media Will Call) Visiting Team Media Relations (Press Box Seats 29-32): (615) 565-4452

#### **DIRECTIONS TO NISSAN STADIUM**

FROM AIRPORT TO NISSAN STADIUM (APPROXIMATELY 15 MINUTES): Take I-40 West toward Nashville/Memphis to I-24 West (before downtown). Exit at James Robertson Parkway (Exit 48). Turn left at first light (Interstate Drive). Turn right on Woodland Street. Nissan Stadium will be on the left. Follow signs to parking lot ("M" lot on northwest corner/river side of stadium).

### NISSAN STADIUM MEDIA WILL CALL/MEDIA ENTRANCE

The media will call window and media entrance are located in the northwest corner of Nissan Stadium near Gate 6. The media will call window opens three hours prior to kickoff.

#### FIELD MEDIA VESTS

All members of the media with field access during the game must wear a media vest. Still and video photographers will be issued tan vests, while team-affiliated photographers and videographers (scoreboard, social, coaches' shows, etc.) will be issued gray vests. Additionally, media with in-game field access will be issued an armband. All vests and armbands must be obtained prior to each game at the checkin table. Vest check-in is located on the third-floor landing near the press box. All vests must be returned at the conclusion of the game to Titans personnel or to the vest check-in table.

#### **NISSAN STADIUM PRESS BOX INTERNET ACCESS**

Wireless internet access is available free of charge in the Nissan Stadium press box. The login information will be available upon arrival in the press box. A limited number of ethernet lines also are available. Accessing the wireless network works the same in the Nissan Stadium press box as it does in most areas with free connectivity. Titans staff may be able to assist in a limited manner, but you should first contact your company's I.T. department with any questions.

#### FROM NISSAN STADIUM PRESS BOX TO INTERVIEW ROOMS

Take the press box elevator (Level 3) to field level (Level 1). The Titans interview room is immediately on the right. Turn left and continue straight along the concourse to reach the visiting team's interview room (white line).

#### POSTGAME POLICIES

Reporters with press box credentials will not be allowed on the field during pre-game activities or during the game itself. Press box credentials do NOT provide access to the field at the two-minute warning in the fourth quarter. Media will be allowed to gather in the Titans interview room to watch the end of the game or remain in the press box to make the short walk down to the field level at the conclusion of the game. Interviews with Titans players are not permitted on the field following the game. The press conference will begin approximately 10 minutes following the conclusion of the game and will be held in the interview room across from the Titans locker room. Key players also will be brought to the interview room. Simultaneously, the locker room will open to credentialed media members with a working function. The press conference audio will be played live over the press box speakers.

#### **POSTGAME QUOTES**

Quotes from each team's head coach and key players will be transcribed and distributed throughout the Nissan Stadium press box following the game. The quotes also will be available at <a href="www.TennesseeTitans.com/media">www.TennesseeTitans.com/media</a>.

#### POOL REPORTS

Pool reporters are assigned by the Pro Football Writers of America. Requests for pool reports with game officials must be made in advance through the home team's media relations. Interviews will be conducted virtually. Pool reports will be recorded, transcribed and then distributed in the press box.

#### **EXITING NISSAN STADIUM**

FROM NISSAN STADIUM PRESS BOX TO STADIUM EXIT: Cross the press box catwalk to the third floor lobby. Take the stairs or elevator one floor down to Level 2. Exit through the doors and walk right to get to the "M" lot.

FROM NISSAN STADIUM TO AIRPORT (APPROXIMATELY 15 MINUTES): Take I-24 East toward Chattanooga to I-40 East toward Knoxville. The airport is at Exit 216A.

# **NISSAN STADIUM PARKING AND MEDIA ENTRANCE**

The media will call window and media entrance are located in the northwest corner of Nissan Stadium near Gate 6. The media will call window opens three hours prior to kickoff. Photographers' vests can be picked up near the entrance to the press box on Level 3.







# 2024 NFL SCHEDULE

Games grouped by start times and listed alphabetically by home team. Times listed are local.

#### WEEK 1

Thursday, September 05, 2024

Bal at KC (Thu) Kansas City, 27-20

Friday, September 06, 2024

GB at Phi (Sao Paulo) Philadelphia, 34-29

Sunday, September 08, 2024

Pit at Atl Pittsburgh, 18-10 Ari at Buf Buffalo, 34-28 Ten at Chi Chicago, 24-17 NE at Cin New England, 16-10 Hou at Ind Houston, 29-27 Jax at Mia Miami, 20-17 Car at NO New Orleans, 47-10 Min at NYG Minnesota, 28-6 LA Chargers, 22-10 LV at LAC Den at Sea Seattle, 26-20 Dal at Cle Dallas, 33-17 Was at TB Tampa Bay, 37-20 Detroit. 26-20 (OT) LAR at Det Monday, September 09, 2024

NYJ at SF (Mon) San Francisco, 32-19

#### WEEK 2

Thursday, September 12, 2024 Buf at Mia (Thu) Buffalo, 31-10

Sunday, September 15, 2024

LV at Bal Las Vegas, 26-23 LAC at Car LA Chargers, 26-3 NO at Dal New Orleans, 44-19 TB at Det Tampa Bay, 20-16 Ind at GB Green Bay, 16-10 Cle at Jax Cleveland, 18-13 SF at Min Minnesota, 23-17 Sea at NE Seattle, 23-20 (OT) NYJ at Ten NY Jets, 24-17 NYG at Was Washington, 21-18 LAR at Ari Arizona, 41-10 Pit at Den Pittsburgh, 13-6 Cin at KC Kansas City, 26-25 Chi at Hou Houston, 19-13

Monday, September 16, 2024

Atl at Phi (Mon) Atlanta, 22-21

#### WEEK 3

Thursday, September 19, 2024

NY Jets, 24-3 NE at NYJ (Thu) Sunday, September 22, 2024

NYG at Cle NY Giants, 21-15 Indianapolis, 21-16 Chi at Ind Hou at Min Minnesota, 34-7 Phi at NO Philadelphia, 15-12 LAC at Pit Pittsburgh, 20-10 Den at TB Denver, 26-7 GB at Ten Green Bay, 30-14

Carolina, 36-22

Kansas City, 22-17

Seattle, 24-3

Det at Ari Detroit, 20-13 Bal at Dal Baltimore, 28-25 SF at LAR LA Rams, 27-24

Monday, September 23, 2024

Jax at Buf (Mon) Buffalo, 47-10 Was at Cin (Mon) Washington, 38-33

#### WEEK 4

Thursday, September 26, 2024 Dal at NYG (Thu) Dallas, 20-15

Sunday, September 29, 2024

NO at Atl Atlanta, 26-24 Cin at Car Tampa Bay, 33-16 LAR at Chi Chicago, 24-18 Min at GB Minnesota, 31-29 Jax at Hou Houston, 24-20 Pit at Ind Indianapolis, 27-24 Den at NYJ Denver, 10-9 Phi at TB Tampa Bay, 33-16 Was at Ari Washington, 42-14 NE at SF San Francisco, 30-13 KC at LAC Kansas City, 17-10 Cle at LV Las Vegas, 20-16 Buf at Bal Baltimore, 35-10

Monday, September 30, 2024

Ten at Mia (Mon) Tennessee, 31-12 Sea at Det (Mon) Detroit, 42-29

#### WEEK 5

Thursday, October 03, 2024

TB at Atl (Thu) Atlanta, 36-30 (OT)

Sunday, October 06, 2024

NYJ vs Min (Tottenham) Minnesota, 23-17 Car at Chi

Chicago, 36-10 Bal at Cin Baltimore, 41-38 (OT) Houston, 23-20 Buf at Hou Jacksonville, 37-34 Ind at Jax Mia at NF Miami, 15-10 Washington, 34-13

Cle at Was LV at Den Denver, 34-18 Ari at SF Arizona, 24-23 GB at LAR Green Bay, 24-19 NYG at Sea NY Giants, 29-20 Dal at Pit Dallas, 20-17

Monday, October 07, 2024

NO at KC (Mon) Kansas City, 26-13

# WEEK 6

Thursday, October 10, 2024

SF at Sea (Thu) San Francisco, 36-24

Sunday, October 13, 2024

Jax vs Chi (Tottenham) Chicago, 35-16 Was at Bal Baltimore, 30-23 Ari at GB Green Bay, 34-13 Hou at NE Houston, 41-21 TB at NO

Tampa Bay, 51-27 Cle at Phi Philadelphia, 20-16 Ind at Ten Indianapolis, 20-17 LAC at Den LA Chargers, 23-16 Pit at LV Pittsburgh, 32-13 Atl at Car Atlanta, 38-20 Det at Dal Detroit, 47-9

Monday, October 14, 2024

Cin at NYG

Buf at NYJ (Mon) Buffalo, 23-20

WEEK 7

Cincinnati, 17-7

Thursday, October 17, 2024

Den at NO (Thu) Denver, 33-10 Sunday, October 20, 2024

NE at Jax (Wembley) Jacksonville, 32-16 Seattle, 34-14 Sea at Atl Ten at Buf Buffalo, 34-10 Cin at Cle Cincinnati, 21-14 Hou at GB Green Bay, 24-22 Mia at Ind Indianapolis, 16-10 Det at Min Detroit, 31-29 Phi at NYG Philadelphia, 28-3 LV at LAR LA Rams, 20-15 Car at Was Washington, 40-7 KC at SF Kansas City, 28-18 NYJ at Pit Pittsburgh, 37-15

Monday, October 21, 2024

Bal at TB (Mon) Baltimore, 41-31 LAC at Ari (Mon) Arizona, 17-15

#### WEEK 8

Thursday, October 24, 2024

Min at LAR (Thu) LA Rams, 30-20

Sunday, October 27, 2024

Bal at Cle Cleveland, 29-24 Ten at Det Detroit, 52-14 Ind at Hou Houston, 23-20 GB at Jax Green Bay, 30-27 Ari at Mia Arizona, 28-27 New England, 25-22 NYJ at NE Atl at TB Atlanta, 31-26 Chi at Was Washington, 18-15 NO at LAC LA Chargers, 26-8 Buf at Sea Buffalo, 31-10 Phi at Cin Philadelphia, 37-17 Car at Den Denver, 28-14 KC at LV Kansas City, 27-20 Dal at SF San Francisco, 30-24

Monday, October 28, 2024

NYG at Pit (Mon) Pittsburgh, 26-18

#### WEEK 9

Thursday, October 31, 2024

NY Jets, 21-13 Hou at NYJ (Thu)

Sunday, November 03, 2024

Dal at Atl Atlanta, 27-21 Den at Bal Baltimore, 41-10 Mia at Buf Buffalo, 30-27 NO at Car Carolina, 23-22 LV at Cin Cincinnati, 41-24 LAC at Cle LA Chargers, 27-10 Was at NYG Washington, 27-22 NE at Ten Tennessee, 20-17 (OT) Chi at Ari Arizona, 29-9 Jax at Phi Philadelphia, 28-23 Det at GB Detroit, 24-14 LAR at Sea LA Rams, 26-20 Ind at Min Minnestoa, 21-13

Monday, November 04, 2024

Kansas City, 30-24 (OT) TB at KC (Mon)

# **WEEK 10**

Thursday, November 07, 2024

Cin at Bal (Thu) Baltimore, 35-34

Sunday, November 10, 2024

NYG vs Car (Munich) Carolina, 20-17 New England, 19-3 NE at Chi Buf at Ind Buffalo, 30-20



Car at LV

KC at Atl

Mia at Sea



			2024	NFL SCHED	IIIE -							
	N	_				TD 101	7.00 (07)	NDO				
Min at Jax	Minnesota, 12		TB at Car	4:05p (ET)	FOX	TB at Dal	7:20p (CT)	NBC*				
Den at KC Atl at NO	Kansas City, 1		LAR at NO	3:05p (CT)	FOX	Monday, Decemb	•					
	New Orleans,		Phi at Bal	4:25p (ET)	CBS NBC*	NO at GB (Mon) ESPN*	7:15p (CT)					
SF at TB	San Francisco		SF at Buf	8:20p (ET)	NBC	WEEK 17						
Pit at Was	Pittsburgh, 28		Monday, Decem	•	Wednesday, December 25, 2024							
Ten at LAC	LA Chargers,	27-17	Cle at Den (Mon)	) 6:15p (MT)	ESPN*							
NYJ at Ari	Arizona, 31-6	04.0		MEEK 44		Bal at Hou (Wed)	,	Netflix Netflix				
Phi at Dal	Philadelphia,		Th B	WEEK 14		Thursday, Decen		INCUIX				
Det at Hou	Detroit, 26-23		Thursday, Dece	,	Duine - Mide - *	-		Prime Video*				
Monday, November			GB at Det (Thu)	1 \ /	Prime Video*	Sea at Chi (Thu)	1 \ /	Fillie video				
Mia at LAR (Mon)	Miami, 23-15		Sunday, Decem		0.00	Saturday, Decem	•					
			NYJ at Mia	1:00p (ET)	CBS	Pool Date/Time/N		TDD				
	EEK 11		Atl at Min	12:00p (CT)	FOX	Den at Cin	TBD	TBD				
Thursday, November	•		NO at NYG	1:00p (ET)	FOX	Ari at LAR	TBD	TBD				
Was at Phi (Thu)	Philadelphia,	26-18	Car at Phi	1:00p (ET)	FOX	LAC at NE	TBD	TBD				
Sunday, November 1	•		Cle at Pit	1:00p (ET)	CBS	Ind at NYG	TBD	TBD				
GB at Chi	Green Bay, 20	)-19	LV at TB	1:00p (ET)	CBS	Atl at Was	TBD	TBD				
Jax at Det	Detroit, 52-6		Jax at Ten	12:00p (CT)	CBS	Sunday, Decemb	*					
LV at Mia	Miami, 34-19		Sea at Ari	2:05p (MT)	CBS	NYJ at Buf	1:00p (ET)	CBS				
LAR at NE	LA Rams, 28-	22	Buf at LAR	1:25p (PT)	FOX	Ten at Jax	1:00p (ET)	CBS				
Cle at NO	New Orleans,	35-14	Chi at SF	1:25p (PT)	FOX	GB at Min	12:00p (CT)					
Bal at Pit	Pittsburgh, 18	-16	LAC at KC	7:20p (CT)	NBC*	LV at NO	12:00p (CT)	FOX				
Ind at NYJ	Indianapolis, 2	28-27	Monday, Decem	ber 09, 2024		Car at TB	1:00p (ET)	CBS				
Min at Ten	Minnesota, 23		Cin at Dal (Mon)	•	ESPN/ABC*	Dal at Phi	4:25p (ET)	FOX				
Atl at Den	Denver, 38-6		,	-1 (- /		Mia at Cle	8:20p (ET)	NBC*				
Sea at SF	Seattle, 20-17			WEEK 15		Monday, Decemb	per 30, 2024					
KC at Buf	Buffalo, 30-21		Thursday, Dece	mber 12, 2024		Det at SF (Mon)	5:15p (PT)	ESPN/ABC*				
Cin at LAC	LA Chargers,		LAR at SF (Thu)	•	Prime Video	,	1 ( )					
Monday, November	•	0.2.	Sunday, Decem	,			WEEK 18					
Hou at Dal (Mon)	7:15p (CT)	ESPN	Dal at Car	1:00p (ET)	FOX	Saturday, Janua						
riod at Dai (Mori)	7.10p (01)	20.11	KC at Cle	1:00p (ET)	CBS	Game TBD	TBD	ESPN/ABC*				
W	EEK 12		Mia at Hou	12:00p (CT)	CBS	Game TBD	TBD	ESPN/ABC*				
Thursday, November			NYJ at Jax	1:00p (ET)	FOX	Sunday, January		LOI 14// (DO				
Pit at Cle (Thu)	•	Prime Video	Was at NO	12:00p (CT)	FOX	Games TBD	TBD	CBS*				
Sunday, November 2	,	Time video	Bal at NYG	1:00p (ET)	CBS	Games TBD	TBD	FOX*				
KC at Car	1:00p (ET)	CBS	Cin at Ten	12:00p (CT)	FOX	Games TBD	TBD	CBS*				
Min at Chi	,	FOX	NE at Ari	,	CBS	Games TBD	TBD	FOX*				
	12:00p (CT)	CBS		2:25p (MT)		_	TBD	NBC*				
Ten at Hou	12:00p (CT)		Ind at Den	2:25p (MT)	CBS	Game TBD						
Det at Ind	1:00p (ET)	FOX	Buf at Det	4:25p (ET)	CBS	Week 18 Game P						
NE at Mia	1:00p (ET)	CBS	TB at LAC	1:25p (PT)	FOX	SF at Ari	TBD	TBD				
TB at NYG	1:00p (ET)	CBS	Pit at Phi	4:25p (ET)	FOX	Car at Atl	TBD	TBD				
Dal at Was	1:00p (ET)	FOX	GB at Sea	5:20p (PT)	NBC*	Cle at Bal	TBD	TBD				
Den at LV	1:05p (PT)	CBS	Monday, Decem			Was at Dal	TBD	TBD				
SF at GB	3:25p (CT)	FOX	Chi at Min (Mon)	7:00p (CT)	ABC*	KC at Den	TBD	TBD				
Ari at Sea	1:25p (PT)	FOX	Atl at LV (Mon)	5:30p (PT)	ESPN*	Min at Det	TBD	TBD				
Phi at LAR	5:20p (PT)	NBC*				Chi at GB	TBD	TBD				
Monday, November 2	25, 2024			WEEK 16		Jax at Ind	TBD	TBD				
Bal at LAC (Mon)	5:15p (PT)	ESPN*	Thursday, Dece	mber 19, 2024		Sea at LAR	TBD	TBD				
			Cle at Cin (Thu)	8:15p (ET)	Prime Video*	LAC at LV	TBD	TBD				
W	EEK 13		Saturday, Decer	mber 21, 2024		Buf at NE	TBD	TBD				
Thursday, November	r 28, 2024		Hou at KC (Sat)	12:00p (CT)	NBC	Mia at NYJ	TBD	TBD				
Chi at Det	12:30p (ET)	CBS	Pit at Bal (Sat)	4:30p (ET)	FOX	NYG at Phi	TBD	TBD				
NYG at Dal	3:30p (CT)	FOX	Sunday, Decem		. 07.	Cin at Pit	TBD	TBD				
Mia at GB	7:20p (CT)	NBC	NYG at Atl	1:00p (ET)	FOX	NO at TB	TBD	TBD				
Friday, November 29			NE at Buf	1:00p (ET)	CBS	Hou at Ten	TBD	TBD				
LV at KC (Fri)	•	Prime Video	Ari at Car	1:00p (ET)	FOX	. 100 01 1011	, 00	100				
Sunday, December 0		VIGCO			FOX	* - Select Prime T	ime gamos aubia:	et to change:				
LAC at Atl	1:00p (ET)	CBS	Det at Chi	12:00p (CT)		Week 18 games 7	,	or to change;				
Pit at Cin	1:00p (ET) 1:00p (ET)	CBS	Ten at Ind	1:00p (ET)	CBS	vveek to gattles t	טט					
	1.00D (E1)	CDO	LAR at NYJ	1:00p (ET)	CBS							
		FOV	DI: -4.144	4 00 (ET)								
Hou at Jax	1:00p (ET)	FOX	Phi at Was	1:00p (ET)	FOX							
Hou at Jax Ari at Min	1:00p (ET) 12:00p (CT)	FOX	Den at LAC	1:05p (PT)	FOX							
Hou at Jax Ari at Min Ind at NE	1:00p (ET) 12:00p (CT) 1:00p (ET)	FOX CBS	Den at LAC Min at Sea	1:05p (PT) 1:05p (PT)	FOX FOX							
Hou at Jax Ari at Min	1:00p (ET) 12:00p (CT)	FOX	Den at LAC	1:05p (PT)	FOX							





	2024 NFL DIVISIONAL STANDINGS																
AFC East	W	L	Т	Pct	Home	Road	Conf	Div	NFC East	W	L	Т	Pct	Home	Road	Conf	Div
Buffalo Bills	9	2	0	.818	5-0-0	4-2-0	7-2-0	3-0-0	Philadelphia Eagles	8	2	0	.800	4-1-0	4-1-0	5-2-0	3-0-0
Miami Dolphins	4	6	0	.400	2-3-0	2-3-0	3-4-0	1-2-0	Washington Commanders	7	4	0	.636	4-1-0	3-3-0	5-2-0	2-1-0
New York Jets	3	8	0	.273	2-3-0	1-5-0	3-5-0	1-2-0	Dallas Cowboys	3	6	0	.333	0-4-0	3-2-0	1-5-0	1-1-0
New England Patriots	3	8	0	.273	1-4-0	2-4-0	2-5-0	1-2-0	New York Giants	2	8	0	.200	0-5-0	2-3-0	1-6-0	0-4-0
AFC North	w	L	Т	Pct	Home	Road	Conf	Div	NFC North	W	L	Т	Pct	Home	Road	Conf	Div
Pittsburgh Steelers	8	2	0	.800	4-1-0	4-1-0	5-1-0	1-0-0	Detroit Lions	9	1	0	.900	4-1-0	5-0-0	6-1-0	2-0-0
Baltimore Ravens	7	4	0	.636	4-1-0	3-3-0	4-4-0	2-2-0	Minnesota Vikings	8	2	0	.800	4-1-0	4-1-0	3-2-0	1-1-0
Cincinnati Bengals	4	7	0	.364	1-4-0	3-3-0	2-5-0	1-2-0	Green Bay Packers	7	3	0	.700	3-2-0	4-1-0	3-3-0	1-2-0
Cleveland Browns	2	8	0	.200	1-4-0	1-4-0	2-3-0	1-1-0	Chicago Bears	4	6	0	.400	4-2-0	0-4-0	2-3-0	0-1-0
AFC South	w	L	т	Pct	Home	Road	Conf	Div	NFC South	w	L	Т	Pct	Home	Road	Conf	Div
Houston Texans	6	4	0	.600	4-1-0	2-3-0	5-1-0	3-0-0	Atlanta Falcons	6	5	0	.545	3-3-0	3-2-0	6-2-0	4-1-0
Indianapolis Colts	5	6	0	.455	3-2-0	2-4-0	4-4-0	1-3-0	Tampa Bay Buccaneers	4	6	0	.400	2-4-0	2-2-0	4-3-0	1-2-0
Tennessee Titans	2	8	0	.200	1-4-0	1-4-0	2-4-0	0-1-0	New Orleans Saints	4	7	0	.364	3-3-0	1-4-0	3-4-0	2-3-0
Jacksonville Jaguars	2	9	0	.182	2-3-0	0-6-0	2-4-0	1-1-0	Carolina Panthers	3	7	0	.300	2-3-0	1-4-0	2-4-0	1-2-0
AFC West	W	L	Т	Pct	Home	Road	Conf	Div	NFC West	w	L	Т	Pct	Home	Road	Conf	Div
Kansas City Chiefs	9	1	0	.900	5-0-0	4-1-0	5-1-0	3-0-0	Arizona Cardinals	6	4	0	.600	4-2-0	2-2-0	3-3-0	2-0-0
Los Angeles Chargers	7	3	0	.700	4-1-0	3-2-0	5-2-0	2-1-0	Los Angeles Rams	5	5	0	.500	3-2-0	2-3-0	3-4-0	2-1-0
Denver Broncos	6	5	0	.545	3-2-0	3-3-0	2-4-0	1-2-0	Seattle Seahawks	5	5	0	.500	2-4-0	3-1-0	2-4-0	1-2-0
Las Vegas Raiders	2	8	0	.200	1-3-0	1-5-0	2-6-0	0-3-0	San Francisco 49ers	5	5	0	.500	3-3-0	2-2-0	3-4-0	1-3-0

	TITANS OFFENSIVE AND DEFENSIVE RANKINGS BY THE WEEK AND BY THE SEASON															
2024 S	eason	NE	FL OFFENS	SE	AF	C OFFEN	SE	2024	Season	NF	L DEFEN	SE	AFC DEFENSE			
Week	Орр.	Tot	Rush	Pass	Tot	Rush	Pass	Week		Tot	Rush	Pass	Tot	Rush	Pass	
1	at Chi	23	10	29	12	5	15	1	at Chi	1	8	1	1	5	1	
2	NYJ	23t	13	26t	11t	7	13	2	NYJ	1	10	1	1	6	1	
3	GB	29	20	28	14	10	12	3	GB	5	19	4	4	10	3	
4	at Mia	29	16	30	14	8	14	4	at Mia	1	17	1	1	10	1	
5	Bye	30	18	29	14	10	13	5	Bye	1	15	1	1	9	1	
6	Ind	31	14t	31	15	6t	15	6	Ind	1	9	2	1	5	2	
7	at Buf	31	21	32	15	11	16	7	at Buf	1	8	3	1	6	3	
8	at Det	30	17	31	14	9	15	8	at Det	1	12	1	1	7	1	
9	NE	27	12	31	13	5	15	9	NE	1	11	1	1	6	1	
10	at LAC	27	10	31	13	4	15	10	at LAC	1	12	1	1	7	1	
11	Min	25	18	29	11	8	15	11	Min	2	12	1	1	8	1	
12	at Hou							12	at Hou							
13	at Was							13	at Was							
14	Jax							14	Jax							
15	Cin							15	Cin							
16 17	at Ind at Jax							16 17	at Ind at Jax							
18	Hou							18	Hou							
	egular sea	ean offer	neivo ranki	inae:					reqular sea	son dofo	neivo rank	ringe:				
Titans i	•	28	17	111 <b>95.</b> 29	14	7	15		in 2023	18	13	18	1 10	6	11	
	in 2023	30	13	30	15	4	16		in 2023	23	1	32	13	1	16	
Titans i		17	5	24	9	4	13		in 2022	12	2	25	5	2	12	
	in 2020	2T	2	23	2T	2	10		in 2020	28	19	29	14	9	16	
	in 2019	12	3	21	5	2	9		in 2019	21	12	24	11	7	13	
	in 2018	25	7	29	11	3	14		in 2018	8	18	6	5	8	4	
	in 2017	23	15	23	9	8	11		in 2017	13	4	25	5	1	12	
	in 2016	11	3	25	5	2	11		in 2016	20	2	30	11	1	16	
Titans i	in 2015	30	25	25T	16	10	14	Titans	in 2015	12	18	7	8	12	3	
Titans i	in 2014	29	26	22	14	14	11	Titans	in 2014	27	31	15	16	15	9	
Titans i	in 2013	22	14	21	11	7	11	Titans	in 2013	14	20	11	8	8	6	
Titans i	in 2012	26	21	22	12	10	11	Titans	in 2012	27	24	26	15	11	14	
Titans i	in 2011	17	31	12	8	16	5	Titans	in 2011	18T	24	14	11	11	10	
Titans i	in 2010	27	17	25	15	10	13	Titans	in 2010	26	20	29	13	10	14	
Titans i	in 2009	12	2	23	6	2	10	Titans	in 2009	28	11T	31	14	5T	16	
Titans i	in 2008	21	7	27	10	3	12	Titans	in 2008	7	6	9	3	3	4	
Titans i	in 2007	21	5	27	10	3	14	Titans	in 2007	5	5	10	4	3	9	
Titans i	in 2006	27	5	30	12	3	15	Titans	in 2006	32	30	27	16	15	15	
Titans i	in 2005	17	23	9	10	12	5	Titans	in 2005	19	22	17	10	11	7	
Titans i	in 2004	11	14	10	6	10	5	Titans	in 2004	27	18	26	13	11	12	
Titans i	in 2003	8	26	5	4	14	3	Titans	in 2003	12	1	30	9	1	15	
	in 2002	17	11	20	9	7	11		in 2002	10	2	25	5	2	13	
Titans i	in 2001	8	12	8T	5	8	4	Titans	in 2001	25	5	31	15	3	16	
	in 2000	14	7	16	8	6	8		in 2000	1	3	1	1	2	1	
Titans i	in 1999	13	13	13T	6	9	5T	Titans	in 1999	17	10	25	12	6	15	

# TENNESSEE TITANS OFFENSIVE AND DEFENSIVE STATS, 1999–2023 (REGULAR SEASON) 1999–2023 TITANS - OFFENSE FENSE | 2023 | 2022 | 2021 | 2020 | 2019 | 2018 | 2017 | 2016 | 2015 | 2014 | 2013 | 2012 | 2011 | 2010 | 2019 | 2008 | 2007 | 2006 | 2005 | 2004 | 2003 | 2002 | 2011 | 2010 | 1999 MES (Won-Lost) | 6-11 | 7-10 | 12-5 | 11-5 | 9-7 | 9-7 | 9-7 | 9-7 | 3-13 | 2-14 | 7-9 | 6-10 | 9-7 | 6-10 | 8-8 | 13-3 | 10-6 | 8-8 | 4-12 | 5-11 | 12-4 | 11-5 | 7-9 | 13-3 | 13-5 | 13-5 | 13-5 | 13-5 | 13-5 | 13-5 | 13-5 | 13-5 | 13-5 | 13-5 | 13-5 | 13-5 | 13-5 | 13-5 | 13-5 | 13-5 | 13-5 | 13-5 | 13-5 | 13-5 | 13-5 | 13-5 | 13-5 | 13-5 | 13-5 | 13-5 | 13-5 | 13-5 | 13-5 | 13-5 | 13-5 | 13-5 | 13-5 | 13-5 | 13-5 | 13-5 | 13-5 | 13-5 | 13-5 | 13-5 | 13-5 | 13-5 | 13-5 | 13-5 | 13-5 | 13-5 | 13-5 | 13-5 | 13-5 | 13-5 | 13-5 | 13-5 | 13-5 | 13-5 | 13-5 | 13-5 | 13-5 | 13-5 | 13-5 | 13-5 | 13-5 | 13-5 | 13-5 | 13-5 | 13-5 | 13-5 | 13-5 | 13-5 | 13-5 | 13-5 | 13-5 | 13-5 | 13-5 | 13-5 | 13-5 | 13-5 | 13-5 | 13-5 | 13-5 | 13-5 | 13-5 | 13-5 | 13-5 | 13-5 | 13-5 | 13-5 | 13-5 | 13-5 | 13-5 | 13-5 | 13-5 | 13-5 | 13-5 | 13-5 | 13-5 | 13-5 | 13-5 | 13-5 | 13-5 | 13-5 | 13-5 | 13-5 | 13-5 | 13-5 | 13-5 | 13-5 | 13-5 | 13-5 | 13-5 | 13-5 | 13-5 | 13-5 | 13-5 | 13-5 | 13-5 | 13-5 | 13-5 | 13-5 | 13-5 | 13-5 | 13-5 | 13-5 | 13-5 | 13-5 | 13-5 | 13-5 | 13-5 | 13-5 | 13-5 | 13-5 | 13-5 | 13-5 | 13-5 | 13-5 | 13-5 | 13-5 | 13-5 | 13-5 | 13-5 | 13-5 | 13-5 | 13-5 | 13-5 | 13-5 | 13-5 | 13-5 | 13-5 | 13-5 | 13-5 | 13-5 | 13-5 | 13-5 | 13-5 | 13-5 | 13-5 | 13-5 | 13-5 | 13-5 | 13-5 | 13-5 | 13-5 | 13-5 | 13-5 | 13-5 | 13-5 | 13-5 | 13-5 | 13-5 | 13-5 | 13-5 | 13-5 | 13-5 | 13-5 | 13-5 | 13-5 | 13-5 | 13-5 | 13-5 | 13-5 | 13-5 | 13-5 | 13-5 | 13-5 | 13-5 | 13-5 | 13-5 | 13-5 | 13-5 | 13-5 | 13-5 | 13-5 | 13-5 | 13-5 | 13-5 | 13-5 | 13-5 | 13-5 | 13-5 | 13-5 | 13-5 | 13-5 | 13-5 | 13-5 | 13-5 | 13-5 | 13-5 | 13-5 | 13-5 | 13-5 | 13-5 | 13-5 | 13-5 | 13-5 | 13-5 | 13-5 | 13-5 | 13-5 | 13-5 | 13-5 | 13-5 | 13-5 | 13-5 | 13-5 | 13-5 | 13-5 | 13-5 | 13

										1999–2		_	OFFENS	_											
OFFENSE	2023	2022	2021	2020	2019	2018	2017	2016	2015	2014	2013	2012	2011	2010	2009	2008	2007	2006	2005	2004	2003	2002	2001	2000	1999
GAMES (Won-Lost)	6-11	7-10	12-5	11-5	9-7	9-7	9-7	9-7	3-13	2-14	7-9	6-10	9-7	6-10	8-8	13-3	10-6	8-8	4-12	5-11	12-4	11-5	7-9	13-3	13-3
FIRST DOWNS	298	277	362	381	317	289	290	322	298	258	311	260	281	252	288	268	306	261	279	308	310	312	288	299	294
Rushing	103	104	134	142	104	106	97	115	66	75	103	70	71	73	115	108	118	105	72	85	84	112	87	107	109
Passing	158	153	194	203	177	156	157	175	195	159	172	166	185	155	154	143	171	133	191	200	211	182	179	167	167
Penalty	37	20	34	36	36	27	36	32	37	24	36	24	25	24	19	17	17	23	16	23	15	18	22	25	18
YDS GAINED (tot)	4,913	5,045	5,822	6,343	5,805	4,998	5,024	5,728	4,988	4,859	5,390	5,010	5,361	4,834	5,623	5,018	4,987	4,810	5,122	5,487	5,501	5,272	5,352	5,350	5,296
Avg per Game	289.0	296.8	342.5	396.4	362.8	312.4	314.0	358.0	311.8	303.7	336.9	313.1	335.1	302.1	351.4	313.6	311.7	300.6	320.1	342.9	343.8	329.5	334.5	334.4	331.0
RUSHING (net)	1,846	2,131	2,404	2,690	2,223	2,023	1,833	2,187	1,485	1,447	1,894	1,687	1,438	1,727	2,592	2,199	2,109	2,214	1,525	1,871	1,623	1,952	1,794	2,085	1,811
Avg per Game	108.6	125.4	141.4	168.1	138.9	126.4	114.6	136.7	92.8	90.4	118.4	105.4	89.9	107.9	162.0	137.4	131.8	138.4	95.3	116.9	101.4	122.0	112.1	130.3	113.2
Rushes	444	487	551	521	445	454	443	476	371	356	462	378	376	406	499	508	543	469	397	420	486	511	468	546	459
Yards per Rush	4.2	4.4	4.4	5.2	5.0	4.5	4.1	4.6	4.0	4.1	4.1	4.5	3.8	4.3	5.2	4.3	3.9	4.7	3.8	4.5	3.3	3.8	3.8	3.8	3.9
PASSING (net)	3,067	2,914	3,418	3,653	3,582	2,975	3,191	3,541	3,503	3,412	3,496	3,323	3,923	3,107	3,031	2,819	2,878	2,596	3,597	3,616	3,878	3,320	3,558	3,265	3,485
Avg per Game	180.4	171.4	201.1	228.3	223.9	185.9	199.4	221.3	218.9	213.3	218.5	207.7	245.2	194.2	189.4	176.2	179.9	162.3	224.8	226.0	242.4	207.5	222.4	204.1	217.8
Passes Att.	494	456	535	485	448	437	496	504	551	513	533	540	584	474	476	453	464	447	594	589	502	500	515	462	527
Completed	304	285	359	316	297	293	306	307	342	299	328	318	353	273	271	265	288	226	358	356	315	306	307	286	304
Pct Completed	61.5	62.5	67.1	65.2	66.3	67.0	61.7	60.9	62.1	58.3	61.5	58.9	60.4	57.6	56.9	58.5	62.1	50.6	60.3	60.4	62.7	61.2	59.6	61.9	57.7
Yards Gained	3,512	3,227	3,745	3,826	3,956	3,255	3,394	3,720	3,893	3,738	3,710	3,577	4,113	3,278	3,104	2,902	3,077	2,748	3,797	3,933	4,031	3,441	3,867	3,430	3,622
Sacked	64	49	47	25	56	47	35	28	54	50	37	39	24	27	15	12	30	29	31	44	25	21	43	28	25
Yards Lost	445	313	327	173	374	280	203	179	390	326	214	254	190	171	73	83	199	152	200	317	153	121	309	165	137
Had intercepted	11	11	14	7	8	12	17	11	17	16	16	16	14	15	15	9	17	19	14	19	9	15	17	16	13
Yards Opp Ret	101	179	252	81	204	219	262	203	263	214	132	260	167	120	121	88	116	250	293	306	264	179	163	236	227
Opp TDs on Int	1	1	0	0	0	1	2	3	3	1	1	4	3	1	0	0	0	2	4	2	3	2	2	3	2
PUNTS	80	90	58	50	78	75	75	77	88	89	79	83	86	77	69	87	73	88	78	79	71	66	85	76	90
Avg Yards	50.1	53.1	44.3	45.1	47.1	46.4	49.7	44.2	47.4	46.3	42.9	46.4	43.6	42.9	43.4	42.8	41.9	42.7	43.2	42.9	43.9	41.3	42.0	40.8	42.5
PUNT RETURNS	42	36	30	23	22	27	36	30	38	30	31	31	47	27	33	34	42	37	45	40	37	28	36	53	40
Avg Return	7.9	8.4	9.8	9.0	7.7	8.8	8.5	7.9	8.1	6.9	7.7	15.3	10.4	12.2	6.7	9.7	8.7	12.6	9.3	4.3	11.6	7.8	7.8	12.7	9.0
Returned for TD	0	0	0	0	0	0	0	0	0	0	0	3	1	1	0	0	0	3	1	0	1	0	0	1	1
KICKOFF RETURNS	18	37	40	38	30	23	28	33	33	48	44	63	32	64	69	52	52	79	70	79	68	50	71	47	56
Avg Return	20.7	21.4	19.5	20.2	21.3	32.0	22.1	19.1	20.6	23.4	24.9	23.6	26.0	24.3	20.5	25.4	21.1	23.2	24.2	19.7	19.1	19.6	19.9	26.1	18.6
Returned for TD	0	0	0	1	0	1	0	0	0	0	0	1	1	1	0	0	0	0	0	0	0	0	1	0	0
PENALTIES	110	111	103	86	99	82	85	110	93	111	101	106	104	128	98	108	101	94	125	110	110	112	119	107	114
Yards Penalized	882	956	973	783	932	727	785	1,012	779	961	900	847	960	1,040	821	855	773	803	1,002	923	887	891	1,025	870	1,069
FUMBLES BY	19	23	25	15	21	18	10	17	25	23	27	21	17	22	27	18	32	29	27	33	24	20	18	24	17
Fumbles Lost	9	12	11	5	9	6	8	7	16	10	9	12	8	14	16	8	17	7	12	12	12	10	11	14	9
Opp Fumbles	19	19	21	21	16	14	23	12	16	7	24	15	20	25	20	28	26	19	20	22	21	22	21	39	39
Opp Fum Lost	8	6	6	8	9	6	9	6	8	4	12	5	12	8	7	11	12	11	11	12	13	11	11	13	24
POSS. TIME (avg)	29:14	29:16	32:40	28:28	28:31	29:28	29:51	30:32	29:25	27:31	30:00	27:18	27:52	25:54	28:27	29:09	31:38	27:17	31:13	31:40	32:52	32:47	31:29	33:48	31:30
TOUCHDOWNS	31	34	49	62	54	34	33	46	37	28	41	36	34	40	39	41	28	36	33	41	48	42	39	38	46
Rushing	16	16	23	26	21	15	18	16	10	6	16	10	8	13	19	24	17	15	8	12	11	16	12	14	19
Passing	14	16	22	33	29	16	14	29	25	20	22	17	22	24	16	13	9	13	20	27	30	22	23	18	23
Returns	1	2	4	3	4	3	1	1	2	2	3	9	4	3	4	4	2	8	5	2	7	4	4	6	4
EXTRA-PT KICKS	28/30	32/33	43/47	51/53	50/52	28/31	31/33	39/41	29/31	27/27	41/41	35/35	34/34	38/38	37/37	40/40	28/28	32/32	30/32	39/39	43/44	36/36	34/35	37/38	43/43
2-PT CONVERSIONS	1/1	1/1	2/2	4/7	1/2	0/1	0/0	0/5	3/5	0/1	0/0	1/1	0/0	1/2	1/2	1/1	0/0	3/3	0/1	1/2	3/4	2/6	3/4	0/0	1/3
FIELD GOALS/FGA	29/30	20/24	26/32	20/28	8/18	26/30	35/42	22/24	14/16	19/22	25/29	25/31	29/32	24/26	27/32	29/33	35/39	22/28	23/29	19/27	32/37	25/31	20/28	27/33	21/25
POINTS SCORED	305	298	419	491	402	310	334	381	299	254	362	330	325	356	354	375	301	324	299	344	435	367	336	346	392
TURNOVER DIFF.	-6	-3	-3	+11	+6	-1	-4	0	-14	-10	0	-4	+1	-4	-4	+14	0	+2	-6	-1	+13	+4	-4	0	+19
		•	•				-	•				-		-	-	1 114	•		•			1.7	-	•	

1999-2023	TITANS -	DEFENSE

										1999-20	023 TIT	ANS - <u>[</u>	DEFENS	<u>E</u>											
DEFENSE	2023	2022	2021	2020	2019	2018	2017	2016	2015	2014	2013	2012	2011	2010	2009	2008	2007	2006	2005	2004	2003	2002	2001	2000	1999
POINTS ALLOWED	367	359	354	439	331	303	356	378	423	438	381	471	317	339	402	234	297	400	421	439	324	324	388	191	324
OPP FIRST DOWNS	334	339	331	391	335	298	323	324	317	357	329	358	324	356	323	276	268	329	294	318	275	297	300	215	300
Rushing	103	93	90	113	95	98	68	70	101	119	108	122	111	107	89	81	80	121	89	99	79	75	79	62	81
Passing	189	215	204	247	213	182	231	227	192	211	191	210	187	214	210	166	165	181	180	189	167	197	192	134	193
Penalty	42	31	37	31	27	18	24	27	24	27	30	26	26	35	24	29	23	27	25	30	29	25	29	19	26
OPP YARDS GAINED	5,697	5,978	5,607	6,372	5,752	5,334	5,248	5,720	5,475	5,968	5,407	5,999	5,682	5,883	5,850	4,698	4,665	5,915	5,110	5,724	4,901	4,964	5,515	3,814	5,245
Avg per Game	335.1	351.6	329.8	398.3	359.5	333.4	328.0	357.5	342.2	373.0	337.9	374.9	355.1	367.7	365.6	293.6	291.6	369.7	319.4	357.8	306.3	310.3	344.7	238.4	327.8
OPP RUSHING(net)	1,831	1,307	1,438	1,933	1,672	1,863	1,420	1,413	1,797	2,195	1,795	2,035	2,053	1,851	1,711	1,502	1,478	2,313	1,894	1,917	1,295	1,424	1,431	1,390	1,550
Avg per Game	107.7	76.9	84.6	120.8	104.5	116.4	88.8	88.3	112.3	137.2	112.2	127.2	128.3	115.7	106.9	93.9	92.4	144.6	118.4	119.8	80.9	89.0	89.4	86.9	96.9
Rushes	480	390	368	427	415	429	398	356	462	515	446	483	461	474	402	403	369	506	449	421	342	372	405	387	383
Yards per Rush	3.8	3.4	3.9	4.5	4.0	4.3	3.6	4.0	3.9	4.3	4.0	4.2	4.5	3.9	4.3	3.7	4.0	4.6	4.2	4.6	3.8	3.8	3.5	3.6	4.0
OPP PASSING(net)	3866	4,671	4,169	4,439	4,080	3,471	3,828	4,307	3,678	3,773	3,612	3,964	3,629	4,032	4,139	3,196	3,187	3,602	3,216	3,807	3,606	3,540	4,084	2,424	3,695
Avg per Game	227.4	274.8	245.2	277.4	255.0	216.9	239.3	269.2	229.9	235.8	225.8	247.8	226.8	252.0	258.7	199.8	199.2	225.1	201.0	237.9	225.4	221.3	255.3	151.5	230.9
Passes Att.	571	671	628	630	598	533	605	635	502	545	545	564	591	625	604	575	569	530	470	524	546	562	559	466	557
Completed	387	439	395	423	386	337	369	388	319	347	344	374	369	410	404	342	349	335	296	333	332	339	328	242	312
Pct Completed	67.8	65.4	62.9	67.1	64.5	63.2	61.0	61.1	63.5	63.7	63.1	66.3	62.4	65.6	66.9	59.5	61.3	63.2	63.0	63.5	60.8	60.3	58.7	51.9	56.0
Sacked	45	39	43	19	43	39	43	40	39	39	36	39	28	40	32	44	40	26	41	32	38	40	32	55	54
Yards Lost	315	264	316	154	276	248	272	278	271	222	227	241	180	272	224	262	241	148	246	220	223	213	175	337	305
INTERCEPTED BY	6	14	16	15	14	11	12	12	11	12	13	19	11	17	20	20	22	17	9	18	21	18	13	17	16
Yards Returned	86	149	128	189	158	120	154	68	164	122	113	358	179	198	433	351	358	282	129	285	312	198	78	285	257
Returned for TD	1	1	2	0	1	2	0	0	1	1	1	4	1	1	4	3	2	2	2	1	3	3	0	4	1
OPP PUNT RETURNS	29	59	22	20	30	33	41	36	47	43	35	39	36	35	29	32	31	33	32	31	30	28	36	28	45
Avg return	11.3	10.8	10.1	8.6	9.0	9.0	7.0	9.6	12.9	8.1	6.0	10.4	6.1	6.1	7.2	9.1	8.8	8.4	4.5	6.3	9.2	13.9	7.3	5.7	7.4
OPP KICKOFF RET	35	32	40	37	37	25	32	21	22	31	45	33	30	56	71	61	58	58	57	69	81	74	57	76	76
Avg return	23.3	20.3	20.3	22.2	23.7	27.8	23.4	22.0	27.2	27.6	24.4	26.1	22.7	24.8	24.1	25.0	24.2	21.8	22.6	20.1	18.8	20.0	24.9	20.9	21.0
OPP TOUCHDOWNS	33	41	38	55	39	32	36	43	51	48	40	55	34	32	48	25	35	46	51	52	35	40	46	20	39
Rushing	10	9	14	18	14	9	5	10	11	17	21	16	10	7	16	12	11	20	12	18	10	7	17	7	8
Passing	20	29	24	36	25	21	27	25	34	28	15	31	21	23	31	12	21	24	33	29	20	27	27	10	26
Returns	3	3	Λ	1	Ω	2	1	8	6	3	1	8	3	2	1	1 1	3	2	6	5	5	6	2	3	5





# 2024 TENNESSEE TITANS REGULAR SEASON STATISTICS

TENNESSEE TITANS	S: WON 2, LOST	3							RUSHING		AT	Т	YDS	AVG	LONG	TD
DATE	RESULT	0	PPONE	NT		-	TIME/A	TTEND	Pollard		16	0	681	4.3	41	3
W1- 9/8	L 17-24	a	t Chicag	0				59,403	Levis		2	8	165	5.9	21	0
W2- 9/15	L 17-24	N	IEW YO	RK JETS	3			65,509	Spears		4	3	161	3.7	19	1
W3- 9/22	L 14-30	G	REEN E	BAY				67,322	Chestnut		1	6	71	4.4	12	0
W4- 9/30	W 31-12	a	t Miami					65,291	Rudolph		1	3	61	4.7	14	1
W6- 10/13	L 17-20	IN	NDIANAI	POLIS				64,302	Ridley			4	32	8.0	10t	1
W7- 10/20	L 10-34	a	t Buffalo					70,842	Boyd			1	3	3.0	3	0
W8- 10/27	L 14-52	a	t Detroit					64,316	Burks			2	1	0.5	6	0
W9- 11/3	W 20-17 (OT)	N	IEW EN	GLAND				66,533	Jackson			1	-5	-5.0	-5	0
W10- 11/10	L 17-27	a	t Los An	aeles Cl	nargers			68,796	TEAM		26	8	1170	4.4	41	6
W11- 11/17	L 13-23		IINNESC		3 - 3			67,686	OPPONENTS		27		1134	4.1	70t	11
W12- 11/24			t Housto				1:00	0pm ET	RECEIVING		RE		YDS	AVG	LONG	TD
W13- 12/1			t Washir					0pm ET	Ridley			6	541	15.0	47	3
W14- 12/8			ACKSO	-				0pm ET	Westbrook-Ikhine			5	256	17.1	98t	5
W15- 12/15			INCINN					0pm ET	Boyd			:3	218	9.5	30	0
W16- 12/22			t Indiana					0pm ET	Okonkwo			:3	192	8.3	26	1
W17- 12/29			t Jackso					Opm ET	Hopkins (TM)			5	173	11.5	23	1
W18- 1/5			IOUSTO					Opm ET	Pollard			10	168	5.6	22	0
TEAM TOTALS			00010		EAM			NENTS	Whyle			5	148	9.9	33	0
FIRST DOWNS				•	181		0	178	Spears			7	88	5.2	29	0
Rushing					67			62	Vannett			1	84	7.6	24	2
Passing					95			88	Oliver			3	56	18.7	33	0
Penalty					19			28	Burks			4	34	8.5	13	0
3rd Downs			12	-125 (33			20 120 /	(32.5%)	Chestnut			1	9	9.0	9	0
4th Downs				5-13 (38	,			(75.0%)	Jackson			1	8	8.0	8	0
AVG. POSSESSION I	DED 60 MINIC			,	1:43		0-0 (	28:17	TEAM		19	•	1975	10.2	98t	12
TOTAL NET YARDS	FER OU WIINS				2954			2780	OPPONENTS		18		1789	9.9	57	15
Avg. Per Game					95.4			278.0	INTERCEPTIONS		IN		YDS	AVG	LONG	TD
Total Plays					608			578	Hooker		II.	3	49	16.3	30	0
Avg. Per Play					4.9			4.8	TEAM			3	49	16.3	30	0
NET YARDS RUSHIN	IG				1170			1134	OPPONENTS		1	2	128	10.7	43t	2
Avg. Per Game	10				17.0			113.4	PUNTING	тот	YDS	AVG	NET	TB	IN20 LONG	BLK
Attempts					268			277	Stonehouse	48	2429	50.6	35.9	4	13 75	2
NET YARDS PASSIN	G				1784			1646	TEAM	50	2429	48.6	35.9	4	13 75	2
Avg. Per Game	G				78.4			164.6	OPPONENTS	49	2334	47.6	41	6	17 67	0
Sacked/Yards Lost					/191			20/143	PUNT RETURNS	RET	2334 F		YDS	AVG	LONG	TD
Gross Yards					1975			1789	Jackson	24	F	5	205	8.5	20	0
Att-Comp			104	-307 (63		10	20 201	(64.1%)	TEAM	24 24		5 5	205	8.5	20	0
Had Intercepted			194	-307 (03	12	10	00-201	(04.1%)	OPPONENTS	31		8	554	17.9	90t	1
PUNTS/AVERAGE				FO	48.6			49/47.6	KICKOFF RETURNS	31	RE		YDS	AVG	LONG	TD
PUNTS/AVERAGE PUNTS/NET AVERAGE	`F				46.6 35.9			49/41.0	Jackson			5	399	26.6	34	0
	<b>3</b> E				/630							3				0
PENALTIES/YARDS								63/530	Chestnut				83	27.7	32	
FUMBLES/LOST					15/6			11/4	Spears			1	22	22.0	22	0
TOUCHDOWNS					18			30	Burks TEAM		,	1	21	21.0	21	0
Rushing					6			11				.0	525	26.3	34	0
Passing					12			15	OPPONENTS	-00		9	341	37.9	72	0
Returns			01	02	0	04	0.7	4 TOT	FIELD GOALS	<20	20-2		30-39	40-49	50+	TOT
SCORE BY PERIOD			Q1	Q2	Q3	Q4	ОТ	TOT	Folk	0/0	5,		1/1	5/6	3/3	14/15
TEAM			55	39	44 75	29	3	170	TEAM	0/0	5		1/1	5/6	3/3	14/15
OPPONENTS			48	69	75	71	0	263	OPPONENTS	0/0	7.	7	3/3	4/4	4/5	18/19
SCORING	TOUC	CHDOWI J PA		XPK	XP2	FG	SAF	PTS	FIELD GOAL ATTEMPTS Folk: W1-40G; W2-41G; W4	4 53C 52C	17G 51	G 20C	W6 44C	2. M7 250	: WO 21C 25C	:· \\\/10
SCORING	IOI RU	PA	KI	APK	XP2	FG	SAF	P15	49N 27G: W11-30G 43G	+-550,520	,+1 G,5 I	G,28G,	vv0-44G	s, vv <i>i-</i> 250	, vv9-21G,25G	, W IU-

PTS **SCORING** TOT RU PΑ RT XPK XP2 FG SAF Folk 0 18/18 0 14/15 0 60 0 0 0 Westbrook-Ikhine 5 0 5 0 0/0 0 0/0 0 30 Ridley 4 3 0 0/0 0 0/0 26 Pollard 0/0 0 0/0 0 3 18 0 0/0 Vannett 2 0 0/0 0 0 12 Hopkins (TM) 0 0 0/0 0 0/0 0 6 Okonkwo 0 0 0/0 0 0/0 0 6 Rudolph 0 0 0/0 0 0/0 0 Spears Defensive 2-Pt Runback: TM- 0; OPP- 0 Safety On Try After TD: TM- 0; OPP- 0 TEAM 6 0 18/18 170 18 12 0-0 14/15 **OPPONENTS** 30 11 15 4 27/28 1-2 18/19 0 263

SACKS

Key- 5.0; Landry- 5.0; Murray- 3.0; Simmons- 3.0; Joseph-Day- 2.5; J. Baker (LG)- 1.0; McCreary- 1.0; Gibbens- 0.5; TM- 20.0; OPP- 33.0 FUMBLES/LOST

Levis- 4/3; Rudolph- 4/1; Jackson- 3/0; Okonkwo- 2/1; Ridley- 1/1; Hopkins (TM)- 1/0; TM-

PASSING	ATT	COMP	YDS	COMP%	YDS/ATT	TD	TD%	INT	INT%	LONG	SAC/LST	RATING
Levis	179	118	1169	65.9	6.53	8	4.5	8	4.5	98t	27/153	80.5
Rudolph	128	76	806	59.4	6.30	4	3.1	4	3.1	47	6/38	75.2
TEAM	307	194	1975	63.2	6.43	12	3.9	12	3.9	98t	33/191	78.3
OPPONENTS	281	180	1789	64.1	6.37	15	5.3	3	1.1	57	20/143	95.3

6

6

W16-; W17-; W18-

49N,27G; W11-30G,43G TEAM: W1-40G; W2-41G; W3-; W4-53G,52G,47G,51G,29G; W6-44G; W7-25G; W8-; W9-21G,25G; W10-49N,27G; W11-30G,43G; W12-; W13-; W14-; W15-; W16-; W17-; W18-OPPONENTS: W1-24G,50G,48G; W2-33G; W3-21G,26G,47G; W4-44G,56G; W6-26G,22G; W7-28G,30G; W8-51G; W9-56N,52G; W10-21G,37G; W11-40G; W12-; W13-; W14-; W15-;



# 2024 TENNESSEE TITANS REGULAR SEASON DEFENSIVE STATISTICS

		TACKLES	S	SAC	CKS				INTER	CEPTIC	ONS	1	l F	UMBLE	s
PLAYER	Tot	Solo	Asst	Sk	Yds	QBP	TFL	No	Yds	Lg	TD	PD	FF	FR	Yds
Murray Jr., Kenneth	69	40	29	3.0	11.0	8	5	0	0	0	0	0	0	0	0
Hooker, Amani	48	32	16	0.0	0.0	6	4	3	49	30	0	7	2	0	0
Landry III, Harold	47	24	23	5.0	34.0	27	9	0	0	0	0	4	0	0	0
Jones IV, Ernest	44	28	16	0.0	0.0	5	3	0	0	0	0	2	0	0	0
Diggs, Quandre	42	35	7	0.0	0.0	0	0	0	0	0	0	0	0	0	0
Gibbens, Jack	41	20	21	0.5	3.0	5	2	0	0	0	0	0	0	0	0
Brownlee Jr., Jarvis	37	28	9	0.0	0.0	2	4	0	0	0	0	5	0	0	0
Simmons, Jeffery	35	21	14	3.0	20.0	25	6	0	0	0	0	2	2	2	0
Sweat, T'Vondre	31	16	15	0.0	0.0	13	3	0	0	0	0	0	0	0	0
McCreary, Roger	28	25	3	1.0	13.0	2	9	0	0	0	0	1	0	0	0
Key, Arden	26	20	6	5.0	30.0	28	10	0	0	0	0	1	2	1	0
Joseph-Day, Sebastian	25	11	14	2.5	32.0	12	3	0	0	0	0	1	0	0	0
Sneed, L'Jarius	23	19	4	0.0	0.0	0	2	0	0	0	0	0	0	0	0
Baker, Darrell Jr.	18	15	3	0.0	0.0	0	1	0	0	0	0	4	0	0	0
Brown, Mike	18	9	9	0.0	0.0	1	0	0	0	0	0	1	0	0	0
Baker, Jerome	8	4	4	0.0	0.0	1	0	0	0	0	0	0	0	0	0
Lynch, James	8	1	7	0.0	0.0	3	1	0	0	0	0	1	0	0	0
Harrell, Jaylen	7	3	4	0.0	0.0	1	2	0	0	0	0	0	0	0	0
Gaye, Ali	5	5	0	0.0	0.0	1	1	0	0	0	0	0	0	0	0
Adams, Jamal	4	2	2	0.0	0.0	0	0	0	0	0	0	0	0	0	0
Awuzie, Chidobe	4	3	1	0.0	0.0	0	0	0	0	0	0	0	0	0	0
Coburn, Keondre	4	2	2	0.0	0.0	1	0	0	0	0	0	0	0	0	0
Murphy, Caleb	1	1	0	0.0	0.0	0	0	0	0	0	0	0	0	0	0
Worley, Daryl	1	1	0	0.0	0.0	0	0	0	0	0	0	0	0	0	0
Total	574	365	209	20.0	143.0	141	65	3	49	30	0	29	6	3	0

	TEAMOO	<b>TATISTICS</b>
SPECIAL		
• # •   # •		

		TACKLE	S	FUM	BLES	В	LOCKS	;
PLAYER	Tot	Solo	Asst	FF	FR	PAT	FG	PUNT
Gifford, Luke	10	7	3	0	0	0	0	0
Brown, Mike	8	3	5	0	0	0	0	0
Baker, Darrell	4	4	0	0	0	0	0	0
Gibbens, Jack	3	2	1	0	0	0	0	0
Harrell, Jaylen	3	2	1	0	0	0	0	0
Okonkwo, Chig	3	2	1	0	0	0	0	0
Avery, Tre	2	2	0	0	0	0	0	0
Cox, Morgan	2	2	0	0	0	0	0	0
Oliver, Bryce	2	2	0	0	0	0	0	0
Westbrook-Ikhine, Nick	2	2	0	0	0	0	0	0
Whyle, Josh	2	1	1	0	0	0	0	0
Williams, James	2	2	0	0	1	0	0	0
Brownlee, Jarvis	1	1	0	0	0	0	0	0
Folk, Nick	1	1	0	0	0	0	0	0
Hooker, Amani	1	1	0	0	0	0	0	0
Reese, Otis IV	1	0	1	0	0	0	0	0
Chestnut, Julius	0	0	0	0	1	0	0	0
Jackson, Jha'Quan	0	0	0	0	1	0	0	0
TEAM TOTALS:	47	34	13	0	3	0	0	0

# **MISCELLANEOUS STATISTICS**

		TACKLE	ES	FUM	<b>IBLES</b>
PLAYER	Tot	Solo	Asst	FF	FR
Ridley, Calvin	2	2	0	0	0
Burks, Treylon	1	1	0	0	0
Hopkins, DeAndre	1	1	0	0	0
Okonkwo, Chig	1	1	0	0	0
Radunz, Dillon	1	1	0	0	0
Spears, Treylon	1	1	0	0	0
Westbrook-Ikhine, Nick	1	1	0	0	0
Whyle, Josh	1	1	0	0	0
Cushenberry, Lloyd	0	0	0	0	1
Latham, JC	0	0	0	0	1
Levis, Will	0	0	0	1	0
Pollard, Tony	0	0	0	0	1
Rudolph, Mason	0	0	0	0	2
TEAM TOTALS:	9	9	0	1	3

Legend:

**Total Tackles** Tot . . . . . Solo.... Unassisted Tackles Asst.... Assisted Tackles Sk ..... Quarterback Sacks Yds . . . . Yards Lost on Sack QBP.... Quarterback Pressure TFL . . . . Tackle for Loss Int ..... Interceptions

Yds . . . . Interception Return Yards TD . . . . . Interceptions Return Touchdowns

PD . . . . . Passes Defensed FF ..... Forced Fumble FR . . . . . Fumble Recoveries Yds . . . . Yards on Fumble Returns





# 2024 HOUSTON TEXANS REGULAR SEASON STATISTICS (THROUGH NOV. 10)

HOUSTON TEXANS:	WON 6, LO	ST 4								RUSHING		ATT	,	YDS	AVG	LONG	TD
DATE	RESULT			ONE			T	IME/AT		Mixon		151		655	4.3	59	7
W1- 9/8 W2- 9/15	W 29-27			idiana CAGC					65,306	Stroud		32 40		148 147	4.6	25 15t	0 1
W3- 9/15 W3- 9/22	W 19-13 L 7-34			linnes					71,412 66,843	Akers (TM) Pierce		14		98	3.7 7.0	54t	1
W4- 9/29	W 24-20				VILLE				71,115	Ogunbowale		25		68	2.7	11	0
W5- 10/6	W 23-20			FALC					71,427	Taylor		10		44	4.4	9	0
W6- 10/13	W 41-21				ngland				64,628	Dell		7		24	3.4	18	0
W7- 10/20	L 22-24		at G	reen l	Bay				78,197	Diggs		3		8	2.7	6t	1
W8- 10/27	W 23-20		IND	IANAF	POLIS				71,380	Brooks		1		2	2.0	2	0
W9- 10/31	L 13-21				ork Jets				79,818	Sims		1		0	0.0	0	0
W10- 11/10	L 23-26			ROIT					71,512	TEAM		284		1194	4.2	59	10
W11- 11/18			at D		ee e				pm ET	OPPONENTS RECEIVING		249 <b>REC</b>		1133 YDS	4.6 <b>AVG</b>	58 LONG	6 <b>TD</b>
W12- 11/24 W13- 12/1				INESS ackso					pm ET pm ET	Collins		32		567	17.7	67t	3
W15- 12/1 W15- 12/15			MIA		IIVIIIC				pm ET	Diggs		47		496	10.6	49	3
W16- 12/21				ansas	City				pm ET	Dell		35		394	11.3	50	2
W17- 12/25				TIMO					pm ET	Schultz		29		310	10.7	32	0
W18- 1/5			at To	ennes	see			1:00	pm ET	Mixon		16		159	9.9	36	1
TEAM TOTALS					TE	EAM		OPPON	IENTS	Ogunbowale		15		155	10.3	31	1
FIRST DOWNS						195			169	Metchie		9		110	12.2	28	1
Rushing						56			59	Woods		8		91	11.4	32	0
Passing						125			92	Stover		8		87	10.9	27	0
Penalty 3rd Downs				5.4	140 (38	14	41	5-126 (3	18	Hutchinson Akers (TM)		7 4		70 16	10.0 4.0	19 8t	0 1
4th Downs					7-10 (70:		4.	9-12 (1		B. Jordan		2		7	3.5	4	0
AVG. POSSESSION F	ER 60 MINS	3				2:57		0 .2 (.	27:03	Pierce		1		1	1.0	1	0
TOTAL NET YARDS						3381			2880	Taylor		2		0	0.0	2	0
Avg. Per Game					3	38.1			288.0	TEAM		215	2	2463	11.5	67t	12
Total Plays						663			585	OPPONENTS		167		1956	11.7	69t	21
Avg. Per Play						5.1			4.9	INTERCEPTIONS		INT		YDS	AVG	LONG	TD
NET YARDS RUSHIN	G					1194			1133	Bullock		4		28	7.0	28	0
Avg. Per Game Attempts					1	19.4			113.3	Lassiter		3		9	3.0	9	0
NET YARDS PASSING	2					284 2187			249 1747	Hewitt Pitre		1		45 10	45.0 10.0	45 10	0
Avg. Per Game	,					18.7			174.7	Ward		1		2	2.0	2	0
Sacked/Yards Lost						/276		:	29/209	Murray		1		0	0.0	0	0
Gross Yards					2	2463			1956	Stingley		1		0	0.0	0	0
Att-Comp				215-	344 (62	.5%)	16	7-307 (5	54.4%)	To'oTo'o		1		0	0.0	0	0
Had Intercepted						6			13	TEAM		13		94	7.2	45	0
PUNTS/AVERAGE	_					46.0			2/50.2	OPPONENTS		6		44	7.3	35	0
PUNTS/NET AVERAG PENALTIES/YARDS	iE					43.6 /604			62/45.5 67/485	PUNTING Townsend	<b>TOT</b> 46	YDS A	AVG 47	<b>NET</b> 43.6	<b>TB</b> 2	IN20 LONG 24 66	BLK 1
FUMBLES/LOST					12	8/5		,	11/5	TEAM	46	2162	46	43.6	2	24 66	1
TOUCHDOWNS						22			27	OPPONENTS	52		50.2	45.5	1	20 75	0
Rushing						10			6	PUNT RETURNS	RET	FC		YDS	AVG	LONG	TD
Passing						12			21	Sims	16	8		99	6.2	19	0
Returns						0			0	Woods	7	7		98	14.0	36	0
SCORE BY PERIOD			Q		Q2	Q3	Q4	ОТ	TOT	Dell	2	0		24	12.0	13	0
TEAM				0	82	32	50	0	224	King	2	1		2	1.0	2	0
OPPONENTS	-	OUCHD		7	38	64	77	0	226	TEAM OPPONENTS	27 15	16 15		223 74	8.3 4.9	36 16	0
SCORING	тот	RU	PA	RT	XPK	XP2	FG	SAF	PTS	KICKOFF RETURNS	15	RET		YDS	AVG	LONG	TD
Fairbairn	0	0	0	0	20/20	0	24/29	0	92	Sims		7		195	27.9	37	0
Mixon	8	7	1	0	0/0	0	0/0	0	48	Pierce		3		120	40.0	45	0
Diggs	4	1	3	0	0/0	0	0/0	0	24	Woods		3		92	30.7	31	0
Collins	3	0	3	0	0/0	0	0/0	0	18	TEAM		14		407	29.1	45	0
Akers (TM)	2	1	1	0	0/0	0	0/0	0	12	OPPONENTS		21		553	26.3	55	0
Dell	2	0	2	0	0/0	0	0/0	0	12	FIELD GOALS	<20	20-29	3	0-39	40-49	50+	TOT
Metchie	1	0	1	0	0/0	0	0/0	0	6	Fairbairn	0/0	3/4		7/7	3/4	11/14	24/29
Ogunbowale Pierce	1	0 1	1 0	0	0/0 0/0	0	0/0 0/0	0	6 6	TEAM OPPONENTS	0/0 0/0	3/4 0/0		7/7 4/4	3/4 3/3	11/14 6/6	24/29 13/13
Defensive 2-Pt Runbac	-	; OPP- 0	U	U	0/0	U	0/0	U	6	FIELD GOAL ATTEMPTS	0/0	0/0		4/4	3/3	0/0	13/13
Safety On Try After TD		OPP- 0								Fairbairn: W1-51G,50G,51G	; W2-56G	6,47G,59G,	53G; V	N3-54N	; W4-30G	; W5-50G,47G	,59G;
TEAM	22	10	12	0	20/20	0-2	24/29	0	224	W6-40N,39G,46G; W7-23G							
OPPONENTS	27	6	21	0	25/25		13/13	0	226	34G,56G,29G,58N TEAM: W1-51G,50G,51G; V	N2-56C-4	7G 50G F2	G- 14/3	-5/N: \A	/ <b>/</b> -30€- \	V5-50G 47G 50	G: We
SACKS										-40N,39G,46G; W7-23G,520							J, 770
Anderson- 7.5; Hunter-										34G,56G,29G,58N; W11-; V	V12-; W13	3-; W15-; W	/16-; W	V17-; W	18-		
1.5; Al-Shaair- 1.0; Da TM- 29.0; OPP- 35.0	vis (TIVI)- 1.0	, ratukas	sı- I.U;	nanse	#i1- 1.U; l	viurray-	· I.U; IO	010.0-	1.0;	OPPONENTS: W1-; W2-530 W8-46G,37G; W9-; W10-58							7-45G;
FUMBLES/LOST										**0-+0G,37G, **3-, ** 10-30	U,JZU, W	, , , , , , , , , , , , , , , , , , ,	VV 13-	, vv 1J-,	v v 10-, VV	17-, VV 10-	

Stroud- 5/3; Sims- 2/1; Akers (TM)- 1/1; TM- 8/5; OPP- 11/5

PASSING	ATT	COMP	YDS	COMP%	YDS/ATT	TD	TD%	INT	INT%	LONG	SAC/LST	RATING
Stroud	329	207	2371	62.9	7.21	12	3.6	6	1.8	67t	34/269	89.1
Mills	13	7	79	53.8	6.08	0	0.0	0	0.0	25	1/7	72.3
Diggs	1	1	13	100.0	13.00	0	0.0	0	0.0	13	0/0	118.8
Mixon	1	0	0	0.0	0.00	0	0.0	0	0.0	0	0/0	39.6
TEAM	344	215	2463	62.5	7.16	12	3.5	6	1.7	67t	35/276	88.4
OPPONENTS	307	167	1956	54.4	6.37	21	6.8	13	4.2	69t	29/209	79.1





# REGULAR SEASON: THE LAST TIME THE TENNESSEE TITANS ...

# **GAMES WON**

# WON BY SCORING IN THE LAST TWO MINUTES OF REGULATION

By Titans—Derrick Henry 3-yard run and Nick Folk PAT (1:49 remaining) at Miami, 12/11/23 (W)

**By Opponents**—Colby Parkinson 5-yard reception (0:57 remaining), vs. Seattle, 12/24/23 (L)

#### **WON OVERTIME GAME**

**By Titans**—at Tennessee 20, New England 17, 11/3/24 (W)

**By Opponents**—Houston 19, at Tennessee 16, 12/17/23 (L)

#### **WON BY 20 OR MORE POINTS**

**By Titans**—at Tennessee 27, Cincinnati 3, 10/1/23 (W)

By Opponents—Tennessee 14, at Detroit 52, 10/27/24 (L)

#### **WON BY SHUTOUT**

**By Titans**—at Tennessee 20, Jacksonville 0, 12/12/21 (W)

By Opponents—at Denver 16, Tennessee 0, 10/13/19 (L)

# TEAM SCORING

#### **SCORED 50 POINTS**

By Titans—Never in Titans era (since 1999)

**By Oilers**—Houston 58, vs. Cleveland 14, 12/9/90 (W)

By Opponents—Tennessee 14, at Detroit 52, 10/27/24 (L)

#### **SCORED 40 POINTS**

By Titans—at Houston 38, Tennessee 41, 1/3/21 (W)

**By Opponents**—Tennessee 14, at Detroit 52, 10/27/24 (L)

# **SCORED 20 POINTS IN A QUARTER**

**By Titans**—21 points in second quarter, vs. Cincinnati, 10/1/23 (W)

By Opponents—21 points in second quarter, at Detroit, 10/27/24 (L)

#### **SCORED 30 POINTS IN A HALF**

**By Titans**—35 points in first half, at Indianapolis, 11/29/20 (W)

**By Opponents**—35 points in first half, at Detroit, 10/27/24 (L)

#### SCORED TOUCHDOWNS ON OFFENSE, DEFENSE AND SPECIAL TEAMS

**By Titans**—One rushing, two interception returns, two punt returns, vs. Jacksonville, 12/30/12 (W)

**By Opponents**—Four passing, one interception return, two punt returns, at Oakland, 9/29/02 (L)

# SCORED A TOUCHDOWN ON FIRST OFFENSIVE POSSESSION

**By Titans**—Calvin Ridley 41-yard reception, at L.A. Chargers, 11/10/24 (L)

**By Opponents**—Joe Flacco 22-yard pass to Josh Downs, vs. Indianapolis, 10/13/24 (L)

# **TEAM YARDAGE TOTALS**

#### **500 TOTAL NET YARDS**

By Titans—at Seattle (532 yards), 9/19/21 (W)
By Opponents—vs. Kansas City (530 yards), 11/10/19 (W)

#### **400 TOTAL NET YARDS**

**By Titans**—vs. New England (400 yards), 11/3/24 (W)

**By Opponents**—at Indianapolis (429 yards), 10/8/23 (L)

# **TEAM DEFENSE**

#### HELD OPPONENT WITHOUT A TOUCHDOWN

By Titans—at Tennessee 27, Cincinnati 3, 10/1/23 (W)

**By Opponents**—at Houston 26, Tennessee 3, 12/31/23 (L)

# HELD OPPONENT TO 200 OR FEWER NET YARDS OF OFFENSE

**By Titans**—at Miami (184 yards), 9/30/24 (W)

By Opponents—at Houston (187 net yards), 12/31/23 (L)

# HELD OPPONENT TO 50 OR FEWER YARDS RUSHING

By Titans—at Jacksonville (19 yards), 1/7/23 (L)

**By Opponents**—vs. Minnesota (33 yards), 11/17/24 (L)

# HELD OPPONENT TO 100 OR FEWER NET YARDS PASSING

By Titans—at Detroit (61 net yards), 10/27/24 (L)

**By Opponents**—vs. Indianapolis (95 net yards), 10/13/24 (L)

### SEVEN OR MORE SACKS BY TEAM (DEFENSE)

By Titans—at Arizona (8 sacks), 12/10/17 (L)

**By Opponents**—at L.A. Chargers (7 sacks), 11/10/24 (L)

# SIX OR MORE SACKS BY TEAM (DEFENSE)

By Titans—vs. Atlanta (6 sacks), 10/29/23 (W)

**By Opponents**—at L.A. Chargers (7 sacks), 11/10/24 (L)

# FIVE OR MORE SACKS BY TEAM (DEFENSE)

By Titans—at Miami (5 sacks), 12/11/23 (W)

**By Opponents**—vs. Minnesota (5 sacks), 11/17/24 (L)

# FORCED FIVE OR MORE OPPONENT TURNOVERS

**By Titans**—vs. N.Y. Jets (4 interceptions, 1 fumble), 12/17/12 (W)

By Opponents—vs. Houston (4 interceptions, 1 fumble), 11/21/21 (L)

# FORCED FOUR OR MORE OPPONENT TURNOVERS

**By Titans**—vs. Jacksonville (4 interceptions, 0 fumbles), 12/12/21 (W)

By Opponents—at Detroit (2 interceptions, 2 fumbles), 10/27/24 (L)

# SPECIAL TEAMS

### KICKOFF RETURNED FOR TOUCHDOWN

**By Titans**—A.J. Brown (42 yards) at Indianapolis, 11/29/20 (W)

**By Opponents**—Jakeem Grant (102 yards) at Miami, 9/9/18 (L)

#### OPENING KICKOFF RETURNED FOR TOUCHDOWN

By Titans—Derrick Mason (101 yards) at Cincinnati, 11/18/01 (W)

**By Opponents**—Josh Huff (107 yards) at Philadelphia, 11/23/14 (L)

#### **PUNT RETURNED FOR TOUCHDOWN**

**By Titans**—Darius Reynaud (twice—69 yards and 81 yards) vs. Jacksonville, 12/30/12 (W)

**By Opponents**—Kalif Raymond (90 yards) at Detroit, 10/27/24 (L)

#### FIELD GOAL BLOCKED

**By Titans**—Denico Autry at Miami (Jason Sanders), 12/11/23 (W)

**By Opponents**—Justin Reid, vs. Houston (Stephen Gostkowski), 10/18/20 (W)

# FIELD GOAL BLOCKED, RETURNED FOR TD

**By Titans**—Tye Smith (63 yards) at Indianapolis (Adam Vinatieri's FG blocked by Dane Cruikshank), 12/1/19 (W)

**By Opponents**—Rob Morris (68 yards) at Indianapolis (Gary Anderson's FG blocked by Montae Reagor), 12/5/04 (L)

# **PUNT BLOCKED**

**By Titans**—Tim Shaw vs. Pittsburgh (Drew Butler), 10/11/12 (W)

**By Opponents**—Irvin Charles, vs. N.Y. Jets (Ryan Stonehouse), 9/15/24 (L)

#### **PUNT BLOCKED AND RETURNED FOR TD**

**By Titans**—Jason McCourty vs. Indianapolis (Pat McAfee's punt blocked by Patrick Bailey and recovered in end zone by McCourty), 10/30/11 (W)

**By Opponents**—Jonathan Owens (21 yards), at Chicago (Ryan Stonehouse's punt blocked by Daniel Hardy), 9/8/24 (L)

#### **FIVE FIELD GOALS**

By Titans—Nick Folk (5) at Miami, 9/30/24 (W)

**By Opponents**—Justin Tucker (6), vs. Baltimore, 10/15/23 (L)

# **FOUR FIELD GOALS**

By Titans—Nick Folk (5) at Miami, 9/30/24 (W)

**By Opponents**—Ka'imi Fairbairn (4), at Houston, 12/31/23 (L)

#### **THREE FIELD GOALS**

By Titans—Nick Folk (5) at Miami, 9/30/24 (W)





# REGULAR SEASON: THE LAST TIME THE TENNESSEE TITANS ...

**By Opponents**—Brayden Narveson (3), vs. Green Bay, 9/22/24 (L)

#### SUCCESSFUL ONSIDE KICK

**By Titans**—Rob Bironas kicks and Daimion Stafford recovers, vs. Arizona, 12/15/13 (L)

**By Opponents**—Connar Barth kicks and Adrian Amos recovers, at Chicago, 11/27/16 (W)

#### MISSED PAT

By Titans—Nick Folk vs. Houston, 12/17/23 (L)
By Opponents—Parker Romo (right upright),
vs. Minnesota, 11/17/24 (L)

# TWO-POINT CONVERSIONS

#### **TWO-POINT CONVERSION MADE**

By Titans—Nick Westbrook-Ikhine (pass from Will Levis) at Miami, 12/11/23 (W)

**By Opponents**—D'Andre Swift (pass from Caleb Williams), at Chicago (9/8/24)

#### **TWO-POINT CONVERSION FAILED**

**By Titans**—vs. Cleveland (run failed), 12/6/20 (L)

**By Opponents**—at Miami (pass failed), 9/30/24 (W)

### **DEFENSIVE TWO-POINT CONVERSION**

**By Titans**—Amani Hooker vs. Indianapolis, 12/3/23 (L)

# INDIVIDUAL OFFENSIVE PERFORMANCES

# **INDIVIDUAL WITH 200 SCRIMMAGE YARDS**

**By Titans**—Derrick Henry (228 yards) at Houston, 10/30/22 (W)

**By Opponents**—Todd Gurley (276 yards), vs. Los Angeles Rams, 12/24/17 (L)

# RUSHING TOUCHDOWN AND RECEIVING TOUCHDOWN

**By Titans**—Calvin Ridley (1 rushing, 1 receiving) vs. N.Y. Jets, 9/15/24 (L)

**By Opponents**—Rhamondre Stevenson (1 rushing, 1 receiving), vs. New England, 11/3/24 (W)

# RUSHING TOUCHDOWN AND PASSING TOUCHDOWN

**By Titans**—Mason Rudolph (1 passing, rushing) at Detroit, 10/27/24 (L)

By Opponents—Sam Darnold (2 passing, 1 rushing), vs. Minnesota, 11/17/24 (L)

# INDIVIDUAL RUSHING

#### **200 YARDS RUSHING**

**By Titans**—Derrick Henry (219 yards) at Houston, 10/30/22 (W)

**By Opponents**—Le'Veon Bell (204 yards) vs. Pittsburgh, 11/17/14 (L)

#### **150 YARDS RUSHING**

**By Titans**—Derrick Henry (153 yards) vs. Jacksonville, 1/7/24 (W)

**By Opponents**—Zack Moss (165 yards), at Indianapolis, 10/8/23 (L)

#### **100 YARDS RUSHING**

**By Titans**—Tony Pollard (128 yards) vs. New England, 11/3/24 (W)

By Opponents—Jahmyr Gibbs (127 yards), at Detroit, 10/27/24 (L)

#### **CONSECUTIVE 100-YARD RUSHING GAMES**

By Titans—Derrick Henry vs. Jacksonville, 12/11/22 (L); at Los Angeles Chargers, 12/18/22 (L); vs. Houston, 12/24/22 (L)

#### **30 OR MORE CARRIES**

**By Titans**—Derrick Henry (30 carries) at Jacksonville, 1/7/23 (L)

**By Opponents**—Melvin Gordon (32 carries) at San Diego, 11/6/16 (L)

#### **RUSHING PLAY OF 80 OR MORE YARDS**

**By Titans**—Derrick Henry (94 yards) vs. Houston, 10/18/20 (W)

By Opponents—Lamar Miller (97 yards), at Houston, 11/26/18 (L)

## **RUSHING PLAY OF 50 OR MORE YARDS**

**By Titans**—Derrick Henry (69 yards) vs. Jacksonville, 1/7/24 (W)

By Opponents—Jahmyr Gibbs (70 yards), at Detroit, 10/27/24 (L)

#### THREE TOUCHDOWNS RUSHING

**By Titans**—Derrick Henry (3) vs. Buffalo, 10/18/21 (W)

**By Opponents**—Corey Dillon (4) at Cincinnati, 12/4/97 (L)

#### TWO TOUCHDOWNS RUSHING

By Titans—Derrick Henry (2) at Miami, 12/11/23 (W)

By Opponents—Raheem Mostert (2), at Miami, 12/11/23 (W)

# INDIVIDUAL PASSING

#### **400 YARDS PASSING**

**By Titans**—Ryan Fitzpatrick (402 yards) vs. Arizona, 12/15/13 (L)

By Opponents—Patrick Mahomes (446 yards), at Kansas City, 11/6/22 (L)

# 300 YARDS PASSING

By Titans—Will Levis (327 yards) at Miami, 12/11/23 (W)

**By Opponents**—Josh Allen (323 yards), at Buffalo, 10/20/24 (L)

# CONSECUTIVE 300-YARD PASSING GAMES

**By Titans**—Matt Hasselbeck vs. Baltimore (358 yards), 9/18/11 (W), vs. Denver (311 yards), 9/25/11 (W)

#### **FIVE TOUCHDOWN PASSES**

**By Titans**—Steve McNair vs. Jacksonville, 12/26/99 (W)

By Opponents—Blake Bortles vs. Jacksonville, 12/6/15 (W)

#### **FOUR TOUCHDOWN PASSES**

By Titans—Will Levis vs. Atlanta, 10/29/23 (W)
By Opponents—Josh Allen, at Buffalo, 9/19/22 (L)

#### **50 OR MORE PASS ATTEMPTS**

By Titans—Ryan Tannehill (52 att) vs. Houston, 11/21/21 (L)

**By Opponents**—Patrick Mahomes (68), at Kansas City, 11/6/22 (L)

#### 40 OR MORE PASS ATTEMPTS

**By Titans**—Mason Rudolph (40 att) at Buffalo, 10/20/24 (L)

**By Opponents**—Drake Maye (41), vs. New England, 11/3/24 (W)

#### 30 OR MORE COMPLETIONS

**By Titans**—Ryan Tannehill (35 comp) vs. Houston, 11/21/21 (L)

By Opponents—Trevor Lawrence (30 comp), vs. Jacksonville, 12/11/22 (L)

#### **NO SACKS ALLOWED**

By Titans—vs. Indianapolis, 10/13/24 (L)

By Opponents—at L.A. Chargers, 11/10/24 (L)

#### **COMPLETION OF 80 OR MORE YARDS**

**By Titans**—Will Levis (98 yards) vs. Minnesota, 11/17/24 (L)

**By Opponents**—Jared Goff (80 yards), vs. Los Angeles Rams, 12/24/17 (L)

#### **COMPLETION OF 50 OR MORE YARDS**

**By Titans**—Will Levis (98 yards) vs. Minnesota, 11/17/24 (L)

**By Opponents**—Josh Allen (57 yards), at Buffalo, 10/20/24 (L)

# INDIVIDUAL RECEIVING

#### 200 YARDS RECEIVING

**By Titans**—Kenny Britt (225 yards) vs. Philadelphia, 10/24/10 (W)

By Opponents—DeAndre Hopkins (238 yards) at Houston, 11/30/14 (L)

# 150 YARDS RECEIVING

**By Titans**—A.J. Brown (155 yards) at Indianapolis, 10/31/21 (W)

**By Opponents**—Evan Engram (162 yards), vs. Jacksonville, 12/11/22 (L)

#### **100 YARDS RECEIVING**

**By Titans**—Nick Westbrook-Ikhine (117 yards) vs. Minnesota, 11/17/24 (L)

By Opponents—Keon Coleman (125 yards), at Buffalo, 10/20/24 (L)

#### **CONSECUTIVE 100-YARD RECEIVING GAMES**

**By Titans**—A.J. Brown vs. Kansas City (133 yards), 10/24/21 (W), at Indianapolis (155 yards), 10/31/21 (W)





# REGULAR SEASON: THE LAST TIME THE TENNESSEE TITANS ...

#### 10 OR MORE RECEPTIONS

By Titans—Calvin Ridley (10 rec.) at Detroit, 10/27/24 (L)

**By Opponents**—Evan Engram (10 rec.), vs. Jacksonville, 1/7/24 (W)

#### **RECEPTION OF 80 OR MORE YARDS**

**By Titans**—Nick Westbrook-Ikhine (98 yards) vs. Minnesota, 11/17/24 (L)

**By Opponents**—Todd Gurley (80 yards), vs. Los Angeles Rams, 12/24/17 (L)

#### **RECEPTION OF 50 OR MORE YARDS**

**By Titans**—Nick Westbrook-Ikhine (98 yards) vs. Minnesota, 11/17/24 (L)

By Opponents—Keon Coleman (57 yards), at Buffalo, 10/20/24 (L)

### THREE TOUCHDOWN RECEPTIONS

By Titans—DeAndre Hopkins vs. Atlanta, 10/29/23 (W)

**By Opponents**—Stefon Diggs, at Buffalo, 9/19/22 (L)

#### **TWO TOUCHDOWN RECEPTIONS**

By Titans—Calvin Ridley (2) at L.A. Chargers, 11/10/24 (L)

**By Opponents**—Calvin Ridley (2), at Jacksonville, 11/19/23 (L)

# COMBINED OFFENSIVE PERFORMANCES BY TEAMMATES

# 100-YARD RUSHER AND 100-YARD RECEIVER IN A GAME

**By Titans**—Derrick Henry (101 rush.) and DeAndre Hopkins (128 rec.) DeAndre Hopkins vs. Atlanta, 10/29/23 (W)

**By Opponents**—AJ Dillon (124 rush.) and Davante Adams (142 rec.), at Green Bay, 12/27/20 (L)

**By One Player (Opponent)**—Todd Gurley (118 rush. and 158 receiving), vs. Los Angeles Rams, 12/24/17 (L)

# 100-YARD RUSHER, 100-YARD RECEIVER AND 300-YARD PASSER IN A GAME

**By Titans**—Derrick Henry (182 rush.), Julio Jones (128 rec.) and Ryan Tannehill (347 pass.) at Seattle, 9/19/21 (W)

**By Opponents**—Todd Gurley (118 rush. and 158 rec.) and Jared Goff (301 pass.), vs. Los Angeles Rams, 12/24/17 (L)

# 300-YARD PASSER AND 100-YARD RECEIVER IN A GAME

**By Titans**—Will Levis (327 pass.) and DeAndre Hopkins (124 rec.) at Miami, 12/11/23 (W)

By Opponents—Josh Allen (323 pass.) and Keon Coleman (125 rec.), at Buffalo, 10/20/24 (L)

# 100-YARD RUSHER AND 300-YARD PASSER IN A GAME

**By Titans**—Derrick Henry (182 rush.) and Ryan Tannehill (347 pass.) at Seattle, 9/19/21 (W)

By Opponents— Gardner Minshew II (339 pass.) and James Robinson (102 rush.), vs. Jacksonville, 9/20/20 (W)

#### **TWO 100-YARD RUSHERS IN A GAME**

**By Titans**—Dontrell Hilliard (131 yards) and D'Onta Foreman (109), at New England, 11/28/21 (L)

**By Opponents**—Arian Foster (115 yards) and Ben Tate (104 yards) vs. Houston, 10/23/11 (L)

### TWO 100-YARD RECEIVERS IN A GAME

**By Titans**—Justin Hunter (109 yards) and Kendall Wright (103 yards) at Oakland, 11/24/13 (W)

**By Opponents**—Michael Pittman Jr. (105 rec.) and Alec Pierce (100 rec.), vs. Indianapolis, 12/3/23 (L)

# INDIVIDUAL DEFENSE

#### INTERCEPTION RETURNED FOR TOUCHDOWN

**By Titans**—Elijah Molden (44 yards) vs. Houston, 12/17/23 (L)

**By Opponents**—Jaire Alexander (35 yards), vs. Green Bay, 9/22/24 (L)

#### **FUMBLE RETURNED FOR TOUCHDOWN**

**By Titans**—Kevin Byard (30 yards) at Jacksonville, 10/10/21 (W)

**By Opponents**—Sheldon Rankins (13 yards) at Houston, 12/31/23 (L)

#### **SAFETY SCORED**

By Titans—Dolphins quarterback Tyler Huntley penalized for intentional grounding in end zone, at Miami, 9/30/24 (W)

**By Opponents**—Ryan Tannehill sacked in end zone by Romeo Okwara vs. Detroit, 12/20/20 (W)

#### **THREE INTERCEPTIONS**

**By Titans**—Kevin Byard (3) at Cleveland, 10/22/17 (W)

By Opponents—Glover Quin (3) at Houston, 11/28/10 (L)

#### TWO INTERCEPTIONS

By Titans—Amani Hooker (2) vs. New England, 11/3/24 (W)

**By Opponents**—Desmond King (2), vs. Houston, 11/21/21 (L)

# THREE SACKS

By Titans—Harold Landry III (3.0) at Miami, 12/11/23 (W)

**By Opponents**—Will McDonald IV (3.0), vs. N.Y. Jets, 9/15/24 (L)

# POSTSEASON: THE LAST TIME THE TENNESSEE TITANS ...

# GAMES WON (PLAYOFFS)

# WON BY SCORING IN THE LAST TWO MINUTES OF REGULATION

**By Titans**—Gary Anderson 46-yard field goal with 0:29 remaining, at Baltimore, 1/3/04 (W)

**By Opponents**—Evan McPherson 52-yard field goal with 0:00 remaining, vs. Cincinnati, 1/22/22 (L)

#### **WON OVERTIME GAME**

By Titans—Tennessee 34, vs. Pittsburgh 31, 1/11/03 (W)

By Opponents—at Buffalo 41, Houston 38, 1/3/93 (L)

### **WON BY 20 OR MORE POINTS**

By Titans/Oilers—Never Happened

**By Opponents**—at New England 35, Tennessee 14, 1/13/18 (L)

# **WON BY SHUTOUT**

By Titans/Oilers—Never Happened

By Opponents—Never Happened

# **TEAM SCORING (PLAYOFFS)**

#### **SCORED 50 POINTS**

By Titans/Oilers—Never Happened

**By Opponents**—at Oakland 56, Houston 7, 12/21/69 (L)

#### SCORED 40 POINTS

By Titans/Oilers—Never Happened

By Opponents—at Oakland 41, Tennessee 24, 1/19/03 (L)

#### **SCORED 20 POINTS IN A QUARTER**

By Titans—Never in Titans era (since 1999)

By Oilers—21 points in second quarter, at Buffalo, 1/3/93 (L)

**By Opponents**—21 points in second quarter, at New England, 1/13/18 (L)

#### **SCORED 30 POINTS IN A HALF**

By Titans/Oilers—Never Happened

By Opponents—35 points in second half, at Buffalo, 1/3/93 (L)

# SCORED TOUCHDOWNS ON OFFENSE, DEFENSE AND SPECIAL TEAMS

By Titans/Oilers—Never Happened

By Opponents—Never Happened

# SCORED A TOUCHDOWN ON FIRST OFFENSIVE POSSESSION

**By Titans**—Anthony Firkser 12-yard pass from Ryan Tannehill, at New England, 1/4/20 (W)

**By Opponents**—Bethel Johnson 41-yard pass from Tom Brady, at New England, 1/10/04 (L)

# TEAM YARDAGE TOTALS (PLAYOFFS)

**500 TOTAL NET YARDS** 





# POSTSEASON: THE LAST TIME THE TENNESSEE TITANS ...

By Titans/Oilers—Never Happened

**By Opponents**—at Baltimore (530 yards), 1/11/20 (W)

#### **400 TOTAL NET YARDS**

**By Titans**—vs. Pittsburgh (430 yards), 1/11/03 (W)

**By Opponents**—vs Baltimore (401 yards), 1/10/21 (L)

# **TEAM DEFENSE (PLAYOFFS)**

#### HELD OPPONENT WITHOUT A TOUCHDOWN

By Titans—Never in Titans era (since 1999)

By Oilers—Houston 10, at San Diego 3, 12/24/61 (W)

**By Opponents**—at San Diego 17, Tennessee 6, 1/6/08 (L)

# HELD OPPONENT TO 200 OR FEWER NET YARDS OF OFFENSE

By Titans—vs. Baltimore (134 net yards), 1/7/01

(L)

**By Opponents**—vs. Buffalo (194 net yards), 1/8/00 (W)

# HELD OPPONENT TO 50 OR FEWER YARDS RUSHING

By Titans—vs. Baltimore (50 yards), 1/10/09 (L) By Opponents—vs. Kansas City (39 yards), 1/16/94 (L)

# HELD OPPONENT TO 100 OR FEWER NET YARDS PASSING

By Titans—vs. Buffalo (97 net yards), 1/8/00 (W)

**By Opponents**—at Baltimore (83 net yards), 1/11/20 (W)

#### **SEVEN OR MORE SACKS BY TEAM**

**By Titans/Oilers**—vs. Cincinnati (9 sacks), 1/22/22 (L)

By Opponents—at New England (8 sacks), 1/13/18 (L)

# **SPECIAL TEAMS (PLAYOFFS)**

# KICKOFF RETURNED FOR TOUCHDOWN

**By Titans**—Derrick Mason (80 yards) at Jacksonville, 1/23/00 (W)

By Opponents—Never Happened

#### RETURNED OPENING KICKOFF FOR TOUCHDOWN

By Titans/Oilers—Never Happened

By Opponents—Never Happened

# PUNT RETURNED FOR TOUCHDOWN

By Titans/Oilers—Never Happened

By Opponents—Never Happened

#### FIELD GOAL BLOCKED

By Titans/Oilers—Never Happened

**By Opponents**—Richard Seymour at New England (Gary Anderson), 1/10/04 (L)

#### FIELD GOAL BLOCKED, RETURNED FOR TD

By Titans/Oilers—Never Happened

**By Opponents**—Anthony Mitchell (90 yards) vs. Baltimore (Al Del Greco's FG blocked by Keith Washington), 1/7/01 (L)

#### **PUNT BLOCKED**

**By Titans**—Chris Coleman vs. Baltimore (Kyle Richardson, twice), 1/7/01 (L)

**By Opponents**—Jerry Olsavsky vs. Pittsburgh (Greg Montgomery), 12/31/89 (L)

#### PUNT BLOCKED AND RETURNED FOR TD

By Titans/Oilers—Never Happened

By Opponents—Never Happened

#### **FIVE FIELD GOALS**

By Titans/Oilers—Never Happened

By Opponents—Never Happened

#### **FOUR FIELD GOALS**

**By Titans**—Al Del Greco at Indianapolis, 1/16/00 (W)

**By Opponents**—Evan McPherson, vs Cincinnati, 1/22/22 (L)

#### **THREE FIELD GOALS**

**By Titans**—Al Del Greco (4) at Indianapolis, 1/16/00 (W)

**By Opponents**—Evan McPherson (4), vs. Cincinnati, 1/22/22 (L)

#### MISSED PAT (KICK)

By Titans/Oilers—Never Happened

**By Opponents**—David Treadwell (Wide Left) at Denver, 1/4/92 (L)

# TWO-POINT CONVERSIONS (PLAYOFFS)

# TWO-POINT CONVERSION MADE

By Titans/Oilers—Never Happened

**By Opponents**—Plaxico Burress (pass from Hines Ward) vs. Pittsburgh, 1/11/03 (W)

#### **TWO-POINT CONVERSION FAILED**

By Titans—vs. Cincinnati (run failed), 1/22/22

**By Opponents**—at Baltimore (pass failed), 1/11/20 (W)

# INDIVIDUAL OFFENSIVE PERFORMANCES (PLAYOFFS)

#### **INDIVIDUAL WITH 200 SCRIMMAGE YARDS**

**By Titans**—Derrick Henry (202 yards) at Baltimore, 1/11/20 (W)

By Opponents—Never Happened

# RUSHING TOUCHDOWN AND RECEIVING TOUCHDOWN

By Titans—Never in Titans era (since 1999)

**By Oilers**—Allen Pinkett at Cleveland, 12/24/88 (W)

**By Opponents**—James White at New England, 1/13/18 (L)

# RUSHING TOUCHDOWN AND PASSING TOUCHDOWN

By Titans—Ryan Tannehill at Baltimore, 1/11/20 (W)

**By Opponents**—Patrick Mahomes at Kansas City, 1/19/20 (L)

# INDIVIDUAL RUSHING (PLAYOFFS)

#### **200 YARDS RUSHING**

By Titans/Oilers—Never Happened

By Opponents—Never Happened

### 150 YARDS RUSHING

**By Titans**—Derrick Henry (195 yards) at Baltimore, 1/11/20 (W)

**By Opponents**—Paul Lowe (165 yards) vs. Los Angeles Chargers, 1/1/61 (W)

### **100 YARDS RUSHING**

**By Titans**—Derrick Henry (195 yards) at Baltimore, 1/11/20 (W)

By Opponents—Lamar Jackson (136 yards), vs. Baltimore, 1/10/21 (L)

### CONSECUTIVE 100-YARD RUSHING GAMES

**By Titans**—Derrick Henry at New England (182 yards), 1/4/20 (W), at Baltimore (195 yards), 1/11/20 (W)

# 30 OR MORE CARRIES

**By Titans**—Derrick Henry (30) at Baltimore, 1/11/20 (W)

By Opponents—Never Happened

#### **RUSHING PLAY OF 80 OR MORE YARDS**

By Titans/Oilers—Never Happened

By Opponents—Never Happened

# **RUSHING PLAY OF 50 OR MORE YARDS**

**By Titans**—Derrick Henry (66 yards) at Baltimore, 1/11/20 (W)

By Opponents—Never Happened

#### THREE TOUCHDOWNS RUSHING

By Titans/Oilers—Never Happened

By Opponents—Never Happened

### TWO TOUCHDOWNS RUSHING

By Titans—Steve McNair at Oakland, 1/19/03

By Opponents—Antowain Smith vs. Buffalo, 1/8/00 (W)

# INDIVIDUAL PASSING (PLAYOFFS)

#### 400 YARDS PASSING

By Titans/Oilers—Never Happened

**By Opponents**—Kurt Warner (414 yards) vs. St. Louis, 1/30/00 (L)





# POSTSEASON: THE LAST TIME THE TENNESSEE TITANS ...

#### **300 YARDS PASSING**

**By Titans**—Steve McNair (338 yards) vs. Pittsburgh, 1/11/03 (W)

**By Opponents**—Joe Burrow (348 yards), vs. Cincinnati, 1/22/22 (L)

# CONSECUTIVE 300-YARD PASSING GAMES Playoffs:

By Titans/Oilers—Never Happened

#### **FIVE TOUCHDOWN PASSES**

By Titans/Oilers—Never Happened

**By Opponents**—Daryle Lamonica (6) at Oakland, 12/21/69 (L)

#### **FOUR TOUCHDOWN PASSES**

By Titans—Never in Titans era (since 1999)

By Oilers—Warren Moon at Buffalo, 1/3/93 (L)

By Opponents—Frank Reich at Buffalo, 1/3/93 (L)

#### 50 OR MORE PASS ATTEMPTS

By Titans—Never in Titans era (since 1999)

By Oilers—Warren Moon (50 att) at Buffalo, 1/3/93 (L)

**By Opponents**—Lamar Jackson (59 att), at Baltimore, 1/11/20 (W)

#### 40 OR MORE PASS ATTEMPTS

**By Titans**—Kerry Collins (42 att) vs. Baltimore, 1/10/09 (L)

**By Opponents**—Lamar Jackson (59 att), at Baltimore, 1/11/20 (W)

#### 30 OR MORE COMPLETIONS

By Titans—Never in Titans era (since 1999)

**By Oilers**— Warren Moon (32 comp) vs. Kansas City, 1/16/94 (L)

By Opponents—Lamar Jackson (31 comp), at Baltimore, 1/11/20 (W)

#### NO SACKS ALLOWED

By Titans—at Baltimore, 1/3/04 (W)

By Opponents—at New England, 1/4/20 (W)

#### **COMPLETION OF 80 OR MORE YARDS**

By Titans/Oilers—Never Happened

By Opponents—Never Happened

# **COMPLETION OF 50 OR MORE YARDS**

By Titans—Never in Titans era (since 1999)

**By Oilers**— Dan Pastorini (71 yards) at New England, 12/31/78 (L)

**By Opponents**—Joe Burrow (57 yards), vs. Cincinnati, 1/22/22 (L)

# INDIVIDUAL RECEIVING (PLAYOFFS)

#### **200 YARDS RECEIVING**

By Titans/Oilers—Never Happened

By Opponents—Never Happened

#### **150 YARDS RECEIVING**

By Titans/Oilers—Never Happened

**By Opponents**—Isaac Bruce (162 yards) vs. St. Louis, 1/30/00 (L)

#### **100 YARDS RECEIVING**

**By Titans**—A.J. Brown (142 yards) vs. Cincinnati, 1/22/22 (L)

By Opponents—Ja'Marr Chase (109 yards), vs. Cincinnati, 1/22/22 (L)

#### CONSECUTIVE 100-YARD RECEIVING GAMES

By Titans—Never in Titans era (since 1999)

**By Oilers**—Ernest Givins at Denver (111 yards), 1/4/92 (L), at Buffalo (117 yards), 1/3/93 (L)

#### **10 OR MORE RECEPTIONS**

**By Titans**—Justin Gage (11 rec.) vs. Baltimore, 1/10/09 (L)

**By Opponents**—Danny Amendola (11 rec.) at New England, 1/13/18 (L)

#### **RECEPTION OF 80 OR MORE YARDS**

By Titans/Oilers—Never Happened

By Opponents—Never Happened

#### **RECEPTION OF 50 OR MORE YARDS**

By Titans—Never in Titans era (since 1999)

By Oilers—Ken Burrough (71 yards) at New England, 12/31/78 (L)

**By Opponents**—Ja'Marr Chase (57 yards), vs. Cincinnati, 1/22/22 (L)

#### **THREE TOUCHDOWN RECEPTIONS**

By Titans/Oilers—Never Happened

By Opponents—Andre Reed at Buffalo, 1/3/93 (L)

### **TWO TOUCHDOWN RECEPTIONS**

By Titans/Oilers—Corey Davis at New England, 1/13/18 (L)

By Opponents—Tyreek Hill, at Kansas City, 1/19/20 (L)

# COMBINED OFFENSIVE PERFORMANCES BY TEAMMATES (PLAYOFFS)

# 100-YARD RUSHER AND 100-YARD RECEIVER IN A GAME

By Titans/Oilers—Never Happened

By Opponents—Lamar Jackson (136 rush.) and Marquise Brown (109 rec.), vs. Baltimore, 1/10/21 (L)

# 100-YARD RUSHER, 100-YARD RECEIVER AND 300-YARD PASSER IN A GAME

By Titans/Oilers—Never Happened

By Opponents—Lamar Jackson (143 rush.), Lamar Jackson (365 pass.) and Marquis Brown (126 rec.), at Baltimore, 1/11/20 (W)

# 300-YARD PASSER AND 100-YARD RECEIVER IN A GAME

**By Titans**—Steve McNair (338 pass.) and Frank Wycheck (123 rec.) vs. Pittsburgh, 1/11/03 (W)

**By Opponents**—Joe Burrow (348 pass.) and Ja'Marr Chase (109 rec.), vs. Cincinnati, 1/22/22 (L)

# 100-YARD RUSHER AND 300-YARD PASSER IN A GAME

By Titans/Oilers—Never Happened

**By Opponents**—Lamar Jackson (143 rush. and 365 pass.), at Baltimore, 1/11/20 (W)

#### **TWO 100-YARD RUSHERS IN A GAME**

By Titans/Oilers—Never Happened

**By Opponents**—Hewritt Dixon (144 yards) and Pete Banaszak (116 yards) at Oakland, 12/31/67 (L)

#### **TWO 100-YARD RECEIVERS IN A GAME**

By Titans—Never in Titans era (since 1999)

**By Oilers**—Mike Barber (112 yards) and Ken Burrough (103 yards) at Miami, 12/24/78 (W)

By Opponents—Chris Chambers (121 yards) and Vincent Jackson (114 yards) at San Diego, 1/6/08 (L)

# INDIVIDUAL DEFENSE (PLAYOFFS)

#### INTERCEPTION RETURNED FOR TOUCHDOWN

**By Titans**—Logan Ryan (9 yards) at New England, 1/4/20 (W)

**By Opponents**—Will Demps (56 yards), at Baltimore, 1/3/04 (W)

#### **FUMBLE RETURNED FOR TOUCHDOWN**

By Titans/Oilers—Never Happened

By Opponents—Never Happened

#### **SAFETY SCORED**

**By Titans**—Josh Evans and Jason Fisk (sacked Mark Brunell), at Jacksonville, 1/23/00 (W)

By Opponents—Dan Pastorini ran out of the End Zone, at Miami, 12/24/78 (W)

# THREE INTERCEPTIONS

By Titans—Never in Titans era (since 1999)

**By Oilers**—Vernon Perry (4\*) at San Diego, 12/29/79 (W)

By Opponents—Never Happened

#### **TWO INTERCEPTIONS**

By Titans—Never in Titans era (since 1999)

**By Oilers**—Bubba McDowell vs. N.Y. Jets, 12/29/91 (W)

**By Opponents**—Johnny Robinson vs. Dallas Texans, 12/23/62 (L)

#### **THREE SACKS**

By Titans—Jeffery Simmons vs. Cincinnati, 1/22/22 (L)

**By Opponents**—Willie McGinest at New England, 1/10/04 (L)





# LAST TIME IN A SEASON THE TITANS ...

#### **TEAM OFFENSE**

**TEAM DEFENSE** 

Ranked 1st in Overall Offense — 1990 Ranked 1st in Rushing Offense — 1967 (AFL) Ranked 1st in Passing Offense — 1992

Ranked 1st in Overall Defense — 2000 Ranked 1st in Rushing Defense — 2022 Ranked 1st in Passing Defense — 2000

#### **GAMES WON (REGULAR SEASON)**

10 Wins — 2021 (12-5) 11 Wins — 2021 (12-5) 12 Wins — 2021 (12-5) 13 Wins — 2008 (13-3)

#### ADVANCED IN PLAYOFFS

Wild Card Round — 2021 Divisional Round — 2021 Conference Championship — 2019 Super Bowl — 1999

#### **RUSHING**

1,000 Yards — Derrick Henry (1,167), 2023 1,500 Yards — Derrick Henry (1,538), 2022 2,000 Yards — Derrick Henry (2,027), 2020 300 Attempts — Derrick Henry (349), 2022 400 Attempts — Eddie George (403), 2000 10 Touchdowns — Derrick Henry (12), 2023 15 Touchdowns — Derrick Henry (17), 2020

#### **PASSING**

3,000 Yards — Ryan Tannehill (3,734), 2021
3,500 Yards — Ryan Tannehill (3,734), 2021
4,000 Yards — Warren Moon (4,690), 1991
400 Attempts — Ryan Tannehill (531), 2021
500 Attempts — Ryan Tannehill (531), 2021
600 Attempts — Warren Moon (655), 1991
20 Touchdowns — Ryan Tannehill (21), 2021
30 Touchdowns — Ryan Tannehill (33), 2020
90.0 Passer Rating — Ryan Tannehill (94.6), 2022
100.0 Passer Rating — Ryan Tannehill (106.5), 2020

#### **RECEIVING**

80 Receptions — Delanie Walker (94), 2015 90 Receptions — Delanie Walker (94), 2015 100 Receptions — Haywood Jeffires (100), 1991 1,000 Yards — DeAndre Hopkins (1,057), 2023 1,500 Yards — Charlie Hennigan (1,546), 1964 10 Touchdowns — A.J. Brown (11), 2020 15 Touchdowns — Bill Groman (17), 1961

#### **SCORING**

100 Points — Nick Folk (115), 2023 110 Points — Nick Folk (115), 2023 120 Points — Randy Bullock (120), 2021 130 Points — Ryan Succop (136), 2017 30 Field Goals — Ryan Succop (35), 2017 35 Field Goals — Ryan Succop (35), 2017 10 Touchdowns — Derrick Henry (12), 2023 15 Touchdowns — Derrick Henry (17), 2020

# DEFENSE

7 Interceptions — Kevin Byard (8), 2017
8 Interceptions — Kevin Byard (8), 2017
9 Interceptions — Mike Reinfeldt (12), 1979
10 Interceptions — Mike Reinfeldt (12), 1979
10 Sacks — Denico Autry (11.5), Harold Landry III (10.5), 2023
12 Sacks — Harold Landry III (12), 2021
14 Sacks — Jevon Kearse (14.5), 1999
150 Tackles — Azeez Al-Shaair (163), 2023
175 Tackles — Keith Bulluck (180), 2002
200 Tackles — Gregg Bingham (212), 1980

# **TITANS RECORDS AT A GLANCE**

Team record holders in major statistical categories

#### **SCORING**

Points (Game) — 30 by Billy Cannon (5 TDs) at N.Y. Titans, 12/10/61 Points (Season) — 136 by Al Del Greco, 1998; by Ryan Succop, 2017 Points (Career) — 1,060 by Al Del Greco, 1991-00 Touchdowns (Game) — 5 by Billy Cannon at N.Y. Titans, 12/10/61 Touchdowns (Season) — 19 by Earl Campbell, 1979 Touchdowns (Career) — 93 by Derrick Henry, 2016-23 Field Goals (Game) — 8 by Rob Bironas at Hou., 10/21/07 Field Goals (Season) — 36 by Al Del Greco, 1998 Field Goals (Career) — 246 by Al Del Greco, 1991-00

#### RUSHING

Rushing Yards (Game) — 250 by Derrick Henry at Hou., 1/3/21 Rushing Yards (Season) — 2,027 by Derrick Henry, 2020 Rushing Yards (Career) — 10,009 by Eddie George, 1996-03 Rushing Touchdowns (Game) — 4 by Earl Campbell vs. Mia., 11/20/78; Lorenzo White vs. Cle., 12/9/90; Derrick Henry vs. Jax, 12/6/18 Rushing Touchdowns (Season) — 19 by Earl Campbell, 1979 Rushing Touchdowns (Career) — 90 by Derrick Henry, 2016-23

#### **PASSING**

Passing Yards (Game) — 527 by Warren Moon at K.C., 12/16/90
Passing Yards (Season) — 4,690 by Warren Moon, 1991
Passing Yards (Career) — 33,685 by Warren Moon, 1984-93
Passing Touchdowns (Game) — 7 by George Blanda vs. N.Y. Titans, 11/19/61
Passing Touchdowns (Season) — 36 by George Blanda, 1961
Passing Touchdowns (Career) — 196 by Warren Moon, 1984-93
Passer Rating (Game) — 158.3 by Chris Chandler at Cin., 9/24/95
Passer Rating (Season) — 117.5 by Ryan Tannehill, 2019
Passer Rating (Career) — 97.8 by Ryan Tannehill, 2019-23

#### **RECEIVING**

Receptions (Game) — 13 (three times, last by Drew Bennett at Oak., (12/19/04)

Receptions (Season) — 101 by Charlie Hennigan, 1964

Receptions (Career) — 542 by Ernest Givins, 1986-94

Receiving Yards (Game) — 272 by Charlie Hennigan at Bos., 10/13/61

Receiving Yards (Season) — 1,746 by Charlie Hennigan, 1961

Receiving Yards (Career) — 7,935 by Ernest Givins, 1986-94

Receiving Touchdowns (Game) — 3 (18 times, last by DeAndre Hopkins vs. Atl., 10/29/23)

Receiving Touchdowns (Season) — 17 by Bill Groman 1961

Receiving Touchdowns (Season) — 17 by Bill Groman, 1961 Receiving Touchdowns (Career) — 51 by Charlie Hennigan, 1960-66

#### **PUNTING**

Punts (Game) — 11 (twice by Rich Camarillo, last at Pit., 12/3/95) Punts (Season) — 96 by Rich Camarillo, 1994 Punts (Career) — 923 by Brett Kern, 2009-21

# **PUNT RETURNS**

Punt Return Yards (Game) — 160 by Darius Reynaud vs. Jax., 12/30/12 Punt Return Average (Season) — 15.4 by Billy Johnson, 1977 Punt Return Average (Career) — 13.2 by Billy Johnson, 1974-80

#### **KICKOFF RETURNS**

**Kickoff Return Yards (Game)** — 240 by Bobby Jancik at Oak., 12/22/63

Kickoff Return Average (Season) — 31.7 by Darius Jennings, 2018 Kickoff Return Average (Career) — 26.5 by Bobby Jancik, 1962-67

# INTERCEPTIONS

Interceptions (Game) — 3 (nine times, last by Kevin Byard at Cle., 10/22/17)
Interceptions (Season) — 12 by Freddy Glick, 1963; by Mike Reinfeldt, 1979
Interceptions (Career) — 45 by Jim Norton, 1960-68

#### **SACKS**

Sacks (Game) — 4 (five times, last by William Fuller vs. Pit., 11/28/93)
Sacks (Season) — 17 by Elvin Bethea, 1973
Sacks (Career) — 105 by Elvin Bethea, 1968-83



			1	[ENI	NESS	SEE .	ΓΙΤΑ	NS :	2024	4 P <i>A</i>	<b>ARTIC</b>	CIPA	TIO	N CI	HAR	Т					
	9/8	9/15	9/22	9/30	10/13	10/20	10/27	11/3	11/10	11/17	11/24	12/1	12/8	12/15	12/22	12/29	1/4-5		eason		
Player	@Chi	NYJ P	<b>GB</b> S	<u>@Mia</u> P	Ind	@Buf	@Det	NE	@LAC	Min	@Hou	@Was	Jax	Cin	@Ind	@Jax	Hou	GP	GS	DNP	1A 1
Adams, Jamal Anderson, Abdullah	IA PS	PS	PS	P	NFI P	X P	X P	X PS	X PS	X PS								3 4	1 0	0 0	0
Agim, McTelvin	Χ	Χ	Χ	PS	PS	PS	PS	PS	PS	PS								0	0	0	0
Avery, Tre Awuzie, Chidobe	PS CB	PS CB	PS CB	P IR	P IR	P IR	P IR	IA IR	P IR	P IR								6 3	0 3	0	1
Baker, Jerome	X	Х	X	X	X	X	IA	DNP	DNP	P								1	0	2	1
Baker Jr, Darrell	Р	Р	P	Р	Р	СВ	СВ	СВ	СВ	СВ								10	5	0	0
Boyd, Tyler Brewer, Chandler	WR X	WR X	P X	WR X	WR X	P X	P X	P X	WR X	WR PS								9	6 0	0	0
Brown, Mike	P	P	P	P	P	P	P	P	S	S								10	2	0	0
Brooks, Kendell	PS	PS	PS	PS	PS	PS	PS	PS	PS	PS								0	0	0	0
Brownlee Jr, Jarvis Brunskill, Daniel	P P	P P	P P	CB P	CB P	CB P	CB P	CB RG	CB C	CB C								10 10	7	0	0
Bruss, Logan	X	X	X	X	X	X	X	Х	X	P								1	1	0	0
Burks, Treylon	Р	P	WR	WR	P	IR	IR	IR	IR	IR								5	2	0	0
Campbell, Chance Chestnut, Julius	IR P	IR P	IR P	IR P	IR P	IR P	IR P	IR P	IR P	IR P								0 10	0	0	0
Coburn, Keondre	P	P	P	DL	İΑ	ΙA	Р	Р	Р	P								8	1	0	2
Cox, Morgan	Р	P	Р	Р	Р	Р	Р	Р	Р	Р								10	0	0	0
Cushenberry III, Lloyd Davidson, Marlon	C IR	C IR	C IR	C IR	C IR	C IR	C IR	C IR	IR IR	IR IR								8	8	0	0
Diggs, Quandre	S	S	S	s	s	S	S	S	IR	IR								8	8	0	0
Dowell, Colton	PUP	PUP	PUP	PUP	PUP	PUP	PUP	PUP	PUP	PUP								0	0	0	0
Duke, Khalid Duncan, Jaelyn	PS P	PS P	PS TE	PS IA	PS IA	PS RT	PS IR	PS IR	PS IR	PS IR								0 4	0 2	0 0	0 2
Edwards, Mike	Х	Х	Х	Х	Х	Х	X	X	IA	Х								0	0	0	1
Folk, Nick	Р	P P	P P	Р	P P	P P	P P	P P	P P	P P								10	0	0	0
Gaye, Ali Gibbens, Jack	IA ILB	P	P	IA P	P	P	LB	LB	LB	LB								8 10	0 5	0	2
Gifford, Luke	Р	Р	P	Р	Р	P	Р	Р	Р	Р								10	0	0	0
Gray, Cedric	IR	IR	IR	IR	IR	IR	IR V	IA	IA P	IA								0	0	0	3
Hardee Sr., Justin Hambright, Arlington	X	X	X	X X	X X	X	X	P PS	PS PS	IA PS								2	0	0 0	1
Harrell, Jaylen	P	P	P	Р	P	P	P	Р	Р	Р								10	0	Ö	0
Hooker, Amani	S	S WR	S P	S P	S P	S	S	S	S	S								10	10	0	0
Hopkins, DeAndre Iton, Isaiah	WR PS	PS	PS	PS	PS	WR PS	X PS	X PS	X PS	X PS								6 0	3	0	0
Jackson, Jha'Quan	Р	Р	Р	Р	Р	Р	Р	Р	Р	Р								10	0	0	0
Jeudy-Lally, Gabe Johnson, Kyron	PS X	PS PS	PS PS	PS PS	PS PS	P PS	P PS	P PS	IA PS	DNP PS								3 0	0	1 0	1 0
Jones IV, Ernest	P	LB	LB	ILB	ILB	ILB	X	X	X	X								6	5	0	0
Joseph-Day, Sebastian	DL	DL	Р	DE	Р	DE	DE	DE	Р	DE								10	7	0	0
Kendall, Anthony Kelley, Joshua	PS X	PS X	PS X	PS X	X X	PS	X DNP	X P	X IA	IA								0	0	0 1	0 2
Key, Arden	OLB	OLB	OLB	OLB	OLB	Р	OLB	OLB	OLB	OLB								10	9	0	0
Kinsey, Mason Landry III, Harold	PS OLB	PS OLB	PS OLB	PS OLB	PS OLB	PS OLB	P OLB	PS OLB	PS OLB	PS OLB								1 10	0 10	0	0
Latham, JC	LT	LT	LT	LT	LT	LT	LT	LT	LT	LT								10	10	0	0
Levin, Corey	PS	PS	PS	PS	PS	PS	PS	Р	P	P								3	0	0	0
Levis, Will Lynch, James	QB P	QB P	QB P	QB P	QB P	IA P	IA P	IA P	QB P	QB P								7 10	7	0	0
Martin, Tay	X	PS	PS	PS	PS	PS	PS	PS	PS	PS								0	0	0	0
Martin-Robinson, David	IA	IA	IA	IA	IA	IA	IA	IA	IA	IA								0	0	0	10 0
Murray Jr, Kenneth McCreary, Roger	ILB P	ILB P	ILB P	ILB P	ILB CB	ILB CB	ILB P	ILB CB	ILB CB	ILB P								10 10	10 4	0	0
McLendon Jr., TK	IR	IR	IR	IR	IR	IR	IR	IR	IR	IR								0	0	0	0
Murphy, Caleb Oliver, Bryce	P PS	IA PS	IA PS	P PS	IA PS	IA PS	X PS	X WR	X P	X								2	0 1	0 0	4 0
Odukoya, Thomas	IA	IA	IA	IA	IA	P	IA	X	PS	PS								1	Ó	0	6
Ojukwu, John	IA	IA	IA	P	PS	PS	P	P	P	IA								4	0	0	4
Okonkwo, Chig Owens, Gervarrius	TE X	TE X	P X	TE X	P X	P X	P X	TE X	P PS	TE PS								10 0	5 0	0	0
Petit-Frere, Nicholas	RT	RT	RT	RT	P	P	ΙA	P	Р	RT								9	5	0	1
Prince, Isaiah	X	X	X	X	X	X	PS	PS	PS	Р								1	0	0	0
Pollard, Tony Radunz, Dillon	RB RG	RB RG	RB RG	RB RG	RB RG	RB RG	RB RG	RB IA	RB RG	RB RG								10 9	10 9	0	<u>0</u> 1
Reese IV, Otis	IA	Р	Р	Р	Р	Р	Р	Р	Р	Р								9	0	0	1
Ridley, Calvin	WR	WR	Р	WR	WR	WR	WR	WR	WR	WR								10	9	0	0
Rudolph, Mason Rupcich, Andrew	DNP P	DNP P	DNP P	P P	DNP P	QB P	QB P	QB IR	DNP IR	DNP IR								4 7	3	6 0	0
Siemian, Trevor	X	X	X	X	PS	DNP	DNP	DNP	PS	PS								0	0	3	0
Simmons, Jeffery	DT	DT	DT	IA	DT	DT	DT	DT	DT	DT								9	9	0	1
Skoronski, Peter Small, Jabari	LG PS	LG PS	LG IA	LG PS	LG PS	LG PS	LG PS	LG PS	LG PS	LG PS								10 0	10 0	0	0 1
Sneed, L'Jarius	СВ	СВ	СВ	CB	CB	IA	IA	IA	IA	IA								5	5	0	5
Spears, Tyjae	P	P	P	P	P	IA	IA	IA	P	P								7	0	0	3
Spencer, Cole Stonehouse, Ryan	PS P	PS P	PS P	PS P	PS P	PS P	PS P	X P	PS P	X P								0 10	0	0	0
Sweat, T'Vondre	NT	NT	NT	NT	NT	NT	NT	Р	NT	NT								10	9	0	0
Vannett, Nick	P IR	P IR	TE IR	P IR	TE	TE	TE	P IR	TE IR	TE IR								10 0	6	0	0
Wallow, Garret Waston IV, Leroy	PS	PS	PS	PS	IR RT	IR IA	IR RT	RT	RT	IA IA								4	4	0	2
Westbrook-Ikhine, Nick	Р	Р	Р	Р	Р	Р	WR	WR	WR	Р								10	3	0	0
Whyle, Josh Williams, James	P P	P IA	TE	P IA	TE	TE P	TE P	P P	P P	P P								10 6	4 0	0	0 4
		IA.	IA		IA									-							
Wood, Julius	Р	IA	IA	IA	Р	P X	P X	P X	P P	P P								7	0	0	3

Starters indicated by position (QB, RB, ILB, etc.); P = played but did not start; DNP = active but did not play; IA = inactive for game; PS = practice squad; PS = practice squad injured; PSUS = practice squad/suspended; PSUS = practice squad/suspe





# 2024 TENNESSEE TITANS TRANSACTIONS

#### January 6

Placed on injured reserve - WR COLTON DOWELL

Signed to the active roster from the practice squad –  $\bf S$  MATTHEW JACKSON

Activated from the practice squad to the active roster standard elevation –  $\mbox{LB TAE}$  CROWDER,  $\mbox{DB KENDALL SHEFFIELD}$ 

#### January 8

Signed to future contracts – DB SHYHEIM CARTER, DB TAY GOWAN, WR TRE'SHAUN HARRISON, TE THOMAS ODUKOYA, OLB THOMAS RUSH, OL LACHAVIOUS SIMMONS

#### January 9

Relieved of his duties - HEAD COACH MIKE VRABEL

#### January 24

Hired - BRIAN CALLAHAN as the 20th head coach in franchise history

Promoted – CHAD BRINKER to President of Football Operations and RAN CARTHON to Executive Vice President/General Manager

#### February 5

Hired as offensive coordinator - NICK HOLZ

Hired as defensive coordinator - DENNARD WILSON

#### February 13

Hired as offensive line coach - BILL CALLAHAN

Hired as wide receivers coach - TYKE TOLBERT

Hired as running backs coach - RANDY JORDAN

Hired as quarterbacks coach - BO HARDEGREE

Hired as assistant wide receivers coach - PAYTON McCOLLUM

Hired as linebackers coach - FRANK BUSH

Hired as secondary/safeties coach - STEVE JACKSON

Hired as defensive line  $coach - TRACY\ ROCKER$ 

Hired as outside linebackers coach - BEN BLOOM

Hired as assistant to the head coach - TOM JONES

Moved to tight ends coach - JUSTIN OUTTEN

Moved to offensive assistant – MATT JONES

Elevated to assistant defensive line coach/pass rush specialist – CLINTON

#### McMILLAN

Elevated to assistant tight ends coach - LUKE STOCKER

#### February 20

Hired as special teams coordinator –  ${\bf COLT}$   ${\bf ANDERSON}$ 

Hired as assistant offensive line coach - SCOTT FUCHS

Hired as defensive assistant – STEVE DONATELL

#### March 14

Signed as unrestricted free agents – CB CHIDOBE AWUZIE, C LLOYD CUSHENBERRY III, LB KENNETH MURRAY JR., RB TONY POLLARD

Signed as exclusive rights free agent – LB JACK GIBBENS

#### March 15

Signed as unrestricted free agents – OL SAAHDIQ CHARLES, WR CALVIN RIDLEY, QB MASON RUDOLPH, WR NICK WESTBROOK-IKHINE

Terminated vested veteran - T ANDRE DILLARD

#### March 20

Signed as unrestricted free agents - K NICK FOLK, DL SEBASTIAN JOSEPH-DAY

#### March 21

Hired as director of sports performance – ZAC WOODFIN

Hired as assistant strength and conditioning – MARK LOVAT, GRANT THORNE

Hired as assistant sports performance – speed training – JOHN SHAW

#### April 1

Traded – a 2024 seventh-round pick (221st overall) and a 2025 third-round pick to the Kansas City Chiefs for **CB L'JARIUS SNEED** and a 2024 seventh-round pick (252nd overall)

#### April 12

Traded – a 2024 seventh-round pick (227th overall) to the Cleveland Browns for **T LEROY WATSON IV** 

#### April 25

Drafted - T JC LATHAM (first round, 7th overall)

### April 26

Drafted - DT T'VONDRE SWEAT (second round, 38th overall)

#### April 27

Drafted – LB CEDRIC GRAY (fourth round, 106th overall), CB JARVIS BROWNLEE JR. (fifth round, 146th overall), WR JHA'QUAN JACKSON (sixth round, 182nd overall), LB JAMES WILLIAMS (seventh round, 242nd overall), OLB JAYLEN HARRELL (seventh round, 252nd overall)

#### May 6

Signed as free agent - DT MARLON DAVIDSON

#### May 7

Waived - DT SHAKEL BROWN

#### May 10

Signed - fifth-round choice CB JARVIS BROWNLEE JR., sixth-round choice WR JHA'QUAN JACKSON, seventh-round choice LB JAMES WILLIAMS and seventh-round choice OLB JAYLEN HARRELL

Signed undrafted free agents – T BRIAN DOOLEY, OLB KHALID DUKE, S KEATON ELLIS, C X'ZAUVEA GADLIN, CB ROD GATTISON, DL ISAIAH ITON, CB ROBERT JAVIER, CB GABE JEUDY-LALLY, RB DILLON JOHNSON, TE DAVID MARTIN-ROBINSON, K BRAYDEN NARVESON, WR BRYCE OLIVER, WR SAM SCHNEE, RB JABARI SMALL, G COLE SPENCER, TE STEVEN STILIANOS

#### May 11

Signed - first-round choice T JC LATHAM

#### **May 13**

Waived - CB ROD GATTISON

Signed as free agent - TE NICK VANNETT

#### May 14

Signed as free agent - WR TYLER BOYD

#### May 29

Signed - fourth-round choice LB CEDRIC GRAY

#### June 5

Signed - second-round choice DT T'VONDRE SWEAT

#### June 12

Signed as free agent - T GERON CHRISTIAN SR.

#### June 13

Waived with injury waiver - C X'ZAUVEA GADLIN

#### July 11

Signed as free agent – S JAMAL ADAMS

#### July 23

Declared physically unable to perform – WR COLTON DOWELL, T NICHOLAS PETIT-FRERE

#### July 2

Waived - RB DILLON JOHNSON

Signed as free agent – C/G COREY LEVIN, OLB SHANE RAY

# August 2

Passed physical - T NICHOLAS PETIT-FRERE

#### August 6

Placed on reserve/retired - OL SAAHDIQ CHARLES

Signed as free agent - S QUANDRE DIGGS

#### August 16

Placed on injured reserve – DT MARLON DAVIDSON

Signed as free agent – DL ABDULLAH ANDERSON

### August 20

Placed on injured reserve - LB GARRET WALLOW

Signed as free agent – LB MIKEL JONES

# August 26

Waived injured - LB JOJO DOMANN, WR TRE'SHAUN HARRISON

Waived – T BRIAN DOOLEY, CB TAY GOWAN, LB MIKEL JONES, OLB THOMAS RUSH, WR SAM SCHNEE, TE STEVEN STILIANOS, P TY ZENTNER

#### August 27

Traded – **QB MALIK WILLIS** to the Green Bay Packers for a 2025 seventh-round pick

Terminated vested veterans – DL ABDULLAH ANDERSON, T GERON CHRISTIAN SR., C/G COREY LEVIN, OLB SHANE RAY

Waived injured - WR KYLE PHILIPS, OL LACHAVIOUS SIMMONS

Waived – CB TRE AVERY, DL QUINTON BOHANNA, DB SHYHEIM CARTER, OLB KHALID DUKE, S KEATON ELLIS, CB CALEB FARLEY, DB ERIC GARROR, RB HASSAN HASKINS, DL ISAIAH ITON, WR KEARIS JACKSON, S MATTHEW JACKSON, CB ROBERT JAVIER, CB GABE JEUDY-LALLY, CB ANTHONY KENDALL, WR MASON KINSEY, K BRAYDEN NARVESON, WR BRYCE OLIVER,





# 2024 TENNESSEE TITANS TRANSACTIONS

#### RB JABARI SMALL, G COLE SPENCER, T LEROY WATSON IV

Placed on injured reserve - LB CHANCE CAMPBELL, DE TK McLENDON JR.

Placed on reserve/physically unable to perform - WR COLTON DOWELL

#### August 28

Traded – a 2026 fifth-round pick to the Los Angeles Rams for **LB ERNEST JONES IV** and a conditional 2026 sixth-round pick

Claimed - OLB ALI GAYE off waivers from the Houston Texans

Claimed - DB JULIUS WOOD off waivers from the Dallas Cowboys

Terminated vested veteran - TE NICK VANNETT

#### Waived - OLB RASHAD WEAVER

Signed to the practice squad – DL ABDULLAH ANDERSON, CB TRE AVERY, OLB KHALID DUKE, DL ISAIAH ITON, CB GABE JEUDY-LALLY, CB ANTHONY KENDALL, WR MASON KINSEY, C/G COREY LEVIN, WR BRYCE OLIVER, RB JABARI SMALL, G COLE SPENCER, T LEROY WATSON IV

#### August 29

Traded – **DB ELIJAH MOLDEN** to the Los Angeles Chargers for a 2026 seventh-round pick

Signed as free agent - TE NICK VANNETT

Signed to the practice squad - DL JAMES LYNCH

Placed on injured reserve - LB CEDRIC GRAY

Waived with an injury settlement - WR KYLE PHILIPS

Claimed - CB DARRELL BAKER JR. off waivers from the Indianapolis Colts

#### September 2

Signed to the practice squad - DB KENDELL BROOKS

#### September 3

Terminated vested veteran - LB LUKE GIFFORD

Waived with an injury settlement – WR TRE'SHAUN HARRISON

#### September 4

Signed to the practice squad – LB LUKE GIFFORD

Waived with an injury settlement - OL LACHAVIOUS SIMMONS

#### September 5

Waived with an injury settlement - LB JOJO DOMANN

#### September 7

Activated from the practice squad to the active roster standard elevation – LB LUKE GIFFORD, DL JAMES LYNCH

#### September 10

Signed to the practice squad - WR TAY MARTIN

#### September 11

Signed to the active roster from the practice squad – DL JAMES LYNCH

Signed to the practice squad - LB KYRON JOHNSON

#### September 14

Activated from the practice squad to the active roster standard elevation – LB LUKE GIFFORD

#### September 21

Activated from the practice squad to the active roster standard elevation – LB LUKE GIFFORD, RB JABARI SMALL

#### September 27

Placed on injured reserve – CB CHIDOBE AWUZIE

Signed to the active roster from the practice squad - LB LUKE GIFFORD

Signed to the practice squad - DL McTELVIN AGIM

#### September 30

Activated from the practice squad to the active roster standard elevation – DL ABDULLAH ANDERSON, CB TRE AVERY

#### October 7

Designated to return to practice - LB CEDRIC GRAY

#### October 8

Waived - T JOHN OJUKWU

#### October 9

Signed to the active roster from the practice squad – T LEROY WATSON IV

Signed to the practice squad – QB TREVOR SIEMIAN

#### October 10

Released from the practice squad - CB ANTHONY KENDALL

Signed to the practice squad - T JOHN OJUKWU

### October 12

Placed on reserve/non-football injury - S JAMAL ADAMS

Activated from the practice squad to the active roster standard elevation – **DL ABDULLAH ANDERSON**, **CB TRE AVERY** 

#### October 15

Signed to the active roster from the practice squad - CB TRE AVERY

Signed to the practice squad - RB JOSHUA KELLEY

#### October 17

Terminated vested veteran, non-injury settlement - S JAMAL ADAMS

#### October 19

Placed on injured reserve - WR TREYLON BURKS

Signed to the active roster from the practice squad - DL ABDULLAH ANDERSON

Activated from the practice squad to the active roster standard elevation – CB GABE JEUDY-LALLY, QB TREVOR SIEMIAN

#### October 22

Signed to the practice squad - T ISAIAH PRINCE

#### October 24

Traded – WR DeANDRE HOPKINS to the Kansas City Chiefs for a 2025 conditional fifth-round pick

Traded – LB ERNEST JONES IV to the Seattle Seahawks for LB JEROME BAKER and a 2025 fourth-round pick

#### October 26

Waived - OLB CALEB MURPHY

Placed on injured reserve - OL JAELYN DUNCAN

Signed to the active roster from the practice squad – CB GABE JEUDY-LALLY, WR MASON KINSEY, T JOHN OJUKWU

Activated from the practice squad to the active roster standard elevation – RB JOSHUA KELLEY, QB TREVOR SIEMIAN

#### October 28

Waived - DL ABDULLAH ANDERSON

Activated from injured reserve to the active roster - LB CEDRIC GRAY

#### October 29

Waived - WR MASON KINSEY

Released from the practice squad - G COLE SPENCER

Signed to the practice squad – DL ABDULLAH ANDERSON, DB JUSTIN HARDEE SR., G ARLINGTON HAMBRIGHT

#### October 31

Signed to the practice squad – WR MASON KINSEY

#### November 2

Waived - TE THOMAS ODUKOYA

Placed on injured reserve - OL ANDREW RUPCICH

Signed to the active roster from the practice squad – DB JUSTIN HARDEE SR., RB JOSHUA KELLEY, WR BRYCE OLIVER

Activated from the practice squad to the active roster standard elevation – C/G COREY LEVIN, QB TREVOR SIEMIAN

#### November 5

Signed to the practice squad – TE THOMAS ODUKOYA, S GERVARRIUS OWENS, G COLE SPENCER, CB DARYL WORLEY

#### November 6

Placed on injured reserve - C LLOYD CUSHENBERRY III, S QUANDRE DIGGS

Signed as a free agent - S MIKE EDWARDS

#### November 9

Activated from the practice squad to the active roster standard elevation – C/G COREY LEVIN, CB DARYL WORLEY

#### November 12

Claimed – **G LOGAN BRUSS** off waivers from the Los Angeles Rams

Released from the practice squad - G COLE SPENCER

Signed to the practice squad - T CHANDLER BREWER

#### November 13

Waived - S MIKE EDWARDS

#### November 16

Signed to the active roster from the practice squad – C/G COREY LEVIN

Activated from the practice squad to the active roster standard elevation –  ${\sf T}$  ISAIAH PRINCE, CB DARYL WORLEY



# **TENNESSEE TITANS UNOFFICIAL DEPTH CHART**

# **OFFENSE**

WR	0	Calvin Ridley	80	Bryce Oliver		
TE	85	Chig Okonkwo / 81 Josh Whyle	84	Nick Vannett	88	David Martin Robinson
LT	<u>55</u>	JC Latham	61	John Ojukwu		
LG	77	Peter Skoronski	66	Logan Bruss		
С	60	Daniel Brunskill	62	Corey Levin		
RG	75	Dillon Radunz	66	Logan Bruss		
RT	72	Leroy Watson IV	78	Nicholas Petit-Frere		
WR	83	Tyler Boyd	<u>19</u>	Jha'Quan Jackson		
WR	15	Nick Westbrook-Ikhine				
QB	8	Will Levis	11	Mason Rudolph		
RB	20	Tony Pollard / 2 Tyjae Spears	36	Julius Chestnut	25	Joshua Kelley

# **DEFENSE**

DE	69	Sebastian Joseph-Day	97	James Lynch		
NT	93	T'Vondre Sweat	91	Keondre Coburn		
DT	98	Jeffery Simmons				
OLB	49	Arden Key	92	Jaylen Harrell		
ILB	56	Kenneth Murray Jr.	41	Otis Reese IV	57	Luke Gifford
ILB	50	Jack Gibbens	17	Jerome Baker	52	James Williams
					<u>51</u>	Cedric Gray
OLB	58	Harold Landry III	99	Ali Gaye		
СВ	29	Jarvis Brownlee Jr.	39	Darrell Baker Jr.	32	Gabe Jeudy-Lally
NCB	21	Roger McCreary	29	Jarvis Brownlee Jr.		
S	37	Amani Hooker				
S	44	Mike Brown	24	Julius Wood		
СВ	38	L'Jarius Sneed	23	Tre Avery	26	Justin Hardee Sr.

# **SPECIAL TEAMS**

K	6	Nick Folk	4	Ryan Stonehouse
KO	6	Nick Folk	4	Ryan Stonehouse
Р	4	Ryan Stonehouse	6	Nick Folk
Н	4	Ryan Stonehouse	11	Mason Rudolph
PR	<u>19</u>	Jha'Quan Jackson	83	Tyler Boyd
KOR	<u>19</u>	Jha'Quan Jackson	2	Tyjae Spears
LS	46	Morgan Cox	50	Jack Gibbens

Rookies are underlined

As of Nov. 17, 2024

# **TITANS PRONUNCIATION GUIDE**

KEONDRE Coburn (kee-AHN-dray); QUANDRE Diggs (KWAN-dray); ALI Gaye (AHH-lee); Chig OKONKWO (oh-KAHN-kwoh); Nicholas PETIT-FRERE (puh-TEET FRAIR); Dillon RADUNZ (RAY-dinz); Peter SKORONSKI (skuh-RON-ski); TYJAE Spears (TAH-zhay); Nick Westbrook-IKHINE (uh-KEEN-ay); Josh WHYLE (WHY-lee)





TENNESSEE TITANS ROSTER BY EXPERIENCE											
17TH YEAR		6TH YEAR		3RD YEAR		1ST YEAR					
Nick Folk	K	Daniel Brunskill	OL	Tre Avery	CB	Ali Gaye	OLB				
		Luke Gifford	LB	Treylon Burks (IR)	WR	John Öjukwu	OL				
15TH YEAR		Amani Hooker	S	Chance Campbell (IR)	LB	Andrew Rupcich (IR)	OL				
Morgan Cox	LS	Sebastian Joseph-Day	DL	Julius Chestnut	RB	, , ,					
9		Corey Levin	C/G	Roger McCreary	CB	ROOKIE DRAFT PI	CKS				
10TH YEAR		Tony Pollard	RB	Chig Okonkwo	TE	Jarvis Brownlee Jr.	CB				
Quandre Diggs (IR)	S	Calvin Ridley	WR	Nicholas Petit-Frere	OL	Cedric Gray	LB				
		Jeffery Simmons	DT	Ryan Stonehouse	Р	Jaylen Harrell	OLB				
9TH YEAR						Jha'Quan Jackson	WR				
Tyler Boyd	Tyler Boyd WR		<u>5TH YEAR</u>		2ND YEAR		Т				
Nick Vannett	TE	Lloyd Cushenberry III (IR)	С	Darrell Baker Jr.	CB	T'Vondre Sweat	NT				
		Joshua Kelley	RB	Mike Brown	S	James Williams	LB				
8TH YEAR		James Lynch	DL	Logan Bruss	G						
Chidobe Awuzie (IR)	CB	Kenneth Murray Jr.	LB	Keondre Coburn	DL	ROOKIE FREE AGE	NTS				
Justin Hardee Sr.	DB	L'Jarius Sneed	CB	Colton Dowell (PUP)	WR	Gabe Jeudy-Lally	CB				
		Nick Westbrook-Ikhine	WR	Jaelyn Duncan (IR)	OL	David Martin-Robinson	TE				
7TH YEAR				Jack Gibbens	LB	Bryce Oliver	WR				
Jerome Baker	LB	4TH YEAR		Will Levis	QB	Julius Wood (by Dal)	DB				
Arden Key	OLB	Marlon Davidson (IR)	DT	TK McLendon Jr. (IR)	DE						
Harold Landry III	OLB	Dillon Radunz	OL	Otis Reese IV	LB	As of Nov. 17, 2024					
Mason Rudolph	QB	Garret Wallow (IR)	LB	Peter Skoronski	OL						
				Tyjae Spears	RB						
				Leroy Watson IV	Т						
				Josh Whyle	TE						

		TENNE	SSEE TITANS ROS	TER E	Y DRAFT	ROUND		
ROUND 1			ROUND 4			UNDRAFTED		
Player	Pos.	Year	Player	Pos.	Year	Player	Pos.	Year
JC Latham	Т	2024	Cedric Gray	LB	2024	Gabe Jeudy-Lally	CB	2024
Peter Skoronski	OL	2023	Chig Okonkwo	TE	2022	David Martin-Robinson	TE	2024
Treylon Burks (IR)	WR	2022	Joshua Kelley	RB	2020 (LAC)	Bryce Oliver	WR	2024
Kenneth Murray Jr.	LB	2020 (LAC)	James Lynch	DL	2020 (Min)	Julius Wood	DB	2024 (Dal)
Jeffery Simmons	DT	2019	L'Jarius Sneed	CB	2020 (KC)	Ali Gaye	OLB	2023 (Hou)
Calvin Ridley	WR	2018 (Atl)	Amani Hooker	S	2019	TK McLendon Jr. (IR)	DE	2023
			Tony Pollard	RB	2019 (Dal)	John Ojukwu	OL	2023
ROUND 2						Otis Reese IV	LB	2023
Player	Pos.	Year	ROUND 5			Tre Avery	CB	2022
T'Vondre Sweat	NT	2024	Player	Pos.	Year	Darrell Baker Jr.	CB	2022 (Ari)
Will Levis	QB	2023	Jarvis Brownlee Jr.	CB	2024	Mike Brown	S	2022 (Min)
Roger McCreary	CB	2022	Josh Whyle	TE	2023	Julius Chestnut	RB	2022
Dillon Radunz	T	2021	Garret Wallow (IR)	LB	2021 (Hou)	Jack Gibbens	LB	2022
Marlon Davidson (IR)	DT	2020 (Atl)				Andrew Rupcich (IR)	OL	2022
Harold Landry III	OLB	2018	ROUND 6	_		Ryan Stonehouse	P	2022
Chidobe Awuzie (IR)	CB	2017 (Dal)	Player	Pos.	Year	Leroy Watson	T	2022 (Atl)
Tyler Boyd	WR	2016 (Cin)	Jha'Quan Jackson	WR	2024	Nick Westbrook-Ikhine	WR	2020
			Keondre Coburn	DL	2023 (KC)	Luke Gifford	LB	2019 (Dal)
ROUND 3	_	.,	Jaelyn Duncan (IR)	OL	2023	Daniel Brunskill	OL	2017 (Atl)
Player	Pos.	Year	Chance Campbell (IR)	LB	2022	Justin Hardee Sr.	DB	2017 (Hou)
Tyjae Spears	RB	2023	Sebastian Joseph-Day	DL	2018 (LAR)	Morgan Cox	LS	2010 (Bal)
Logan Bruss	G	2022 (LAR)	Corey Levin	G	2017	A f N 17 2024		
Nicholas Petit-Frere	OL	2022	Quandre Diggs (IR)	S K	2015 (Det)	As of Nov. 17, 2024		
Lloyd Cushenberry III (IR) Jerome Baker	С	2020 (Den)	Nick Folk	ĸ	2007 (Dal)			
*	LB OLB	2018 (Mia) 2018 (Oak)	ROUND 7					
Arden Key Mason Rudolph	QB	2018 (Oak) 2018 (Pit)	Player	Pos.	Year			
Nick Vannett	TE	2016 (Fit) 2016 (Sea)	Jaylen Harrell	OLB	2024			
INICK VALIFICA	1 -	2010 (Sea)	James Williams	LB	2024			
			Colton Dowell (PUP)	WR	2023			
			Conton Dowell (1 of )	V V I X	2020	I		





HOW THE TENNESSEE TITANS WERE BUILT									
YEAR	DR	AFTEES (18)	FRE	EE AGENTS (26)	TRA	TRADES/WAIVERS (9)			
2024	T NT LB CB WR LB OLB	JC Latham (1) T'Vondre Sweat (2) Cedric Gray (4) Jarvis Brownlee Jr. (5) Jha'Quan Jackson (6) James Williams (7a) Jaylen Harrell (7b)	LB RB WR QB DE CB TE WR TE WR DL RB	Kenneth Murray Jr. (UFA-LAC) Tony Pollard (UFA-DAL) Calvin Ridley (UFA-JAX) Mason Rudolph (UFA-PIT) Sebastian Joseph-Day (UFA-SF) Gabe Jeudy-Lally (FA) David Martin-Robinson (FA) Bryce Oliver (FA) Nick Vannett (FA) Tyler Boyd (FA) James Lynch (FA) Joshua Kelley (FA) Justin Hardee Sr. (FA)	CB T OLB DB CB LB G	L'Jarius Sneed (T-KC) Leroy Watson IV (T-CLE) Ali Gaye (W-HOU) Julius Wood (W-DAL) Darrell Baker Jr. (W-IND) Jerome Baker (T-SEA) Logan Bruss (W-LAR)			
2023	OL QB RB TE	Peter Skoronski (1) Will Levis (2) Tyjae Spears (3) Josh Whyle (5)	OL LB OLB OL LB DL	Daniel Brunskill (UFA-SF) Luke Gifford (UFA-DAL) Arden Key (UFA-JAX) John Ojukwu (FA) Otis Reese IV (FA) Keondre Coburn (FA)	К	Nick Folk (T-NE)			
2022	CB OL TE	Roger McCreary (2) Nicholas Petit-Frere (3a) Chig Okonkwo (4b)	CB RB LB P S	Tre Avery (FA) Julius Chestnut (FA) Jack Gibbens (FA) Ryan Stonehouse (FA) Mike Brown (FA)					
2021	OL	Dillon Radunz (2)	LS	Morgan Cox (UFA-BAL)	C/G	Corey Levin (W-NYJ)			
2020			WR	Nick Westbrook-Ikhine (FA)					
2019	DT S	Jeffery Simmons (1) Amani Hooker (4)							
2018	OLB	Harold Landry III (2)							

As of Nov. 17, 2024



		TEI	NNES:	SEE T	ITANS PO	OSIT	IONAL ROSTER	- OFFENSE	
OLIAI	DTEDDACKS (2)			_					
8	RTERBACKS (2) Levis, Will	QB	6-4	229	6/27/99	2	Kentucky	Madison, Conn.	D2-'23
o 11	Rudolph, Mason	QB QB	6-5	235	7/17/95	7	Oklahoma State	Rock Hill, S.C.	UFA (PIT)-'24
11	Rudolphi, Mason	QD	0-5	233	1/11/93	1	Okianoma State	NOCK TIIII, S.C.	OFA (F11)-24
RUNI	NING BACKS (4)								
36	Chestnut, Julius	RB	5-11	228	10/26/00	3	Sacred Heart	Bowie, Md.	FA-'22
25	Kelley, Joshua	RB	5-11	212	11/20/97	5	UCLA	Lancaster, Calif.	FA-'24
20	Pollard, Tony	RB	6-0	209	4/30/97	6	Memphis	Memphis, Tenn.	UFA (DAL)-'24
2	Spears, Tyjae	RB	5-11	195	6/15/01	2	Tulane	Ponchatoula, La.	D3-'23
WIDE	RECEIVERS (5)								
83	Boyd, Tyler	WR	6-2	203	11/15/94	9	Pittsburgh	Clairton, Pa.	FA-'24
19	Jackson, Jha'Quan	WR	5-9	188	5/15/00	R	Tulane	Luling, La.	D6-'24
80	Oliver, Bryce	WR	6-1	214	5/19/00	R	Youngstown State	Fort Lauderdale, Fla.	FA-'24
0	Ridley, Calvin	WR	6-1	190	12/20/94	6	Alabama	Fort Lauderdale, Fla.	UFA (JAX)-'24
15	Westbrook-Ikhine, Nick	WR	6-2	211	3/21/97	5	Indiana	Lake Mary, Fla.	FA-'20
	T ENDS (4)								
88	Martin-Robinson, David		6-3	247	12/26/99	R	Temple	Landisville, Pa.	FA-'24
85	Okonkwo, Chig	TE	6-3	238	9/8/99	3	Maryland	Powder Springs, Ga.	D4b-'22
84	Vannett, Nick	TE	6-5	257	3/6/93	9	Ohio State	Westerville, Ohio	FA-'24
81	Whyle, Josh	TE	6-7	248	9/8/99	2	Cincinnati	Cincinnati, Ohio	D5-'23
CENT	TERS (2)								
60	Brunskill, Daniel	OL	6-5	300	1/27/94	6	San Diego State	Valley Center, Calif.	UFA (SF)-'23
62	Levin, Corey	C/G	6-4	307	8/12/94	6	Chattanooga	Dacula, Ga.	W (NYJ)-'21
GHVI	RDS (3)								
66	Bruss, Logan	G	6-5	317	10/6/98	2	Wisconsin	Kimberly, Wis.	W (LAR)-'24
75	Radunz, Dillon	OL	6-6	301	3/28/98	4	North Dakota State	Becker, Minn.	D2-'21
77	Skoronski, Peter	OL	6-4	313	7/31/01	2	Northwestern	Park Ridge, III.	D1-'23
	Choronom, r ctor	OL	0 4	010	7701701	_	Northwestern	r ant raago, iii.	B1 20
TACK	(LES (4)								
55	Latham, JC	Τ	6-6	342	2/8/03	R	Alabama	Oak Creek, Wis.	D1-'24
61	Ojukwu, John	OL	6-5	309	1/9/99	1	Boise State	Boise, Idaho	FA-'23
78	Petit-Frere, Nicholas	OL	6-5	316	9/15/99	3	Ohio State	Tampa, Fla.	D3a-'22
72	Watson IV, Leroy	Т	6-5	310	6/10/98	2	Texas-San Antonio	Snellville, Ga.	T (CLE)-'24
LONG	G SNAPPER (1)								
46	Cox, Morgan	LS	6-4	233	4/26/86	15	Tennessee	Collierville, Tenn.	UFA (BAL)-'21
70	Joh, Morgan	20	0-4	200	7/20/00	10	10111103306	Joiner vine, 16111.	01 A (DAL)-21
PLAC	CEKICKERS (1)								
6	Folk, Nick	K	6-1	225	11/5/84	17	Arizona	Sherman Oaks, Calif.	T (NE)-'23

As of Nov. 17, 2024



		TEN	INESS	SEE TI	TANS PO	OSIT	IONAL ROSTER	- DEFENSE	
DEFE	ENSIVE LINEMEN (5)								
91	Coburn, Keondre	DL	6-2	332	5/23/00	2	Texas	Houston, Texas	FA-'23
69	Joseph-Day, Sebastian	DE	6-4	310	3/21/95	6	Rutgers	Stroudsburg, Pa.	UFA (SF)-'24
97	Lynch, James	DL	6-4	295	1/20/99	5	Baylor	Round Rock, Texas	FA-'24
98	Simmons, Jeffery	DT	6-4	305	7/28/97	6	Mississippi State	Macon, Miss.	D1-'19
93	Sweat, T'Vondre	NT	6-4	366	7/11/01	R	Texas	Huntsville, Texas	D2-'24
LINE	BACKERS (11)								
17	Baker, Jerome	LB	6-2	232	12/25/96	7	Ohio State	Cleveland, Ohio	T (SEA)-'24
99	Gaye, Ali	OLB	6-6	265	11/29/97	1	Louisiana State	Lynnwood, Wash.	W (HOU)-'24
50	Gibbens, Jack	LB	6-3	242	11/24/98	2	Minnesota	Bulverde, Texas	FA-'22
57	Gifford, Luke	LB	6-3	243	8/28/95	6	Nebraska	Lincoln, Neb.	UFA (DAL)-'23
51	Gray, Cedric	LB	6-2	234	10/30/02	R	North Carolina	Charlotte, N.C.	D4-'24
92	Harrell, Jaylen	OLB	6-4	247	5/1/02	R	Michigan	Tampa, Fla.	D7b-'24
49	Key, Arden	OLB	6-5	240	5/3/96	7	Louisiana State	Atlanta, Ga.	UFA (JAX)-'23
58	Landry III, Harold	OLB	6-2	252	6/5/96	7	Boston College	Spring Lake, N.C.	D2-'18
56	Murray Jr., Kenneth	LB	6-2	241	11/16/98	5	Oklahoma	Missouri City, Texas	UFA (LAC)-'24
41	Reese IV, Otis	LB	6-3	214	7/2/98	2	Mississippi	Leesburg, Ga.	FA-'23
52	Williams, James	LB	6-4	232	2/15/03	R	Miami (Fla.)	Fort Lauderdale, Fla.	D7a-'24
CORI	NERBACKS (7)								
23	Avery, Tre	CB	5-11	185	2/26/97	3	Rutgers	Baltimore, Md.	FA-'22
39	Baker Jr., Darrell	CB	6-1	190	3/27/98	2	Georgia Southern	Hephzibah, Ga.	W (IND)-'24
29	Brownlee Jr., Jarvis	CB	5-10	194	7/13/01	R	Louisville	Miami Gardens, Fla.	D5-'24
26	Hardee Sr., Justin	DB	6-1	200	2/7/94	8	Illinois	Cleveland, Ohio	FA-'24
32	Jeudy-Lally, Gabe	CB	6-1	189	2/16/01	R	Tennessee	Austin, Texas	FA-'24
21	McCreary, Roger	CB	5-11	190	2/10/00	3	Auburn	Mobile, Ala.	D2-'22
38	Sneed, L'Jarius	СВ	6-1	192	1/21/97	5	Louisiana Tech	Minden, La.	T (KC)-'24
SAFE	TIES (3)								
44	Brown, Mike	S	6-1	218	4/7/99	2	Miami (Ohio)	Grand Rapids, Mich.	FA-'22
37	Hooker, Amani	S	5-11	210	6/14/98	6	lowa	Minneapolis, Minn.	D4-'19
24	Wood, Julius	DB	6-1	193	5/2/01	R	East Carolina	Columbus, Ohio	W (DAL)-'24
PUN1	ΓERS (1)								
4	Stonehouse, Ryan	Р	5-10	193	5/11/99	3	Colorado State	La Verne, Calif.	FA-'22

As of Nov. 17, 2024





			2024	TENN	IESSEE T	ITANS	S ALPHABETICA	AL ROSTER				
NO.	NAME	POS.	HT.	WT.	BIRTHDATE	EXP.	COLLEGE	HOMETOWN	ACQUIRED			
23	Avery, Tre	CB	5-11	185	2/26/97	3	Rutgers	Baltimore, Md.	FA-'22			
39	Baker Jr., Darrell	CB	6-1	190	3/27/98	2	Georgia Southern	Hephzibah, Ga.	W (IND)-'24			
17	Baker, Jerome	LB	6-2	232	12/25/96	7	Ohio State	Cleveland, Ohio	T (SEA)-'24			
83	Boyd, Tyler	WR	6-2	203	11/15/94	9	Pittsburgh	Clairton, Pa.	FA-'24			
44 29	Brown, Mike Brownlee Jr., Jarvis	S CB	6-1 5-10	218 194	4/7/99 7/13/01	2 R	Miami (Ohio) Louisville	Grand Rapids, Mich. Miami Gardens, Fla.	FA-'22 D5-'24			
60	Brunskill, Daniel	OL	6-5	300	1/27/94	6	San Diego State	Valley Center, Calif.	UFA (SF)-'23			
66	Bruss, Logan	G	6-5	317	10/6/98	2	Wisconsin	Kimberly, Wis.	W (LAR)-'24			
36	Chestnut, Julius	RB	5-11	228	10/26/00	3	Sacred Heart	Bowie, Md.	FA-'22			
91	Coburn, Keondre	DL	6-2	332	5/23/00	2	Texas	Houston, Texas	FA-'23			
46	Cox, Morgan	LS	6-4	233	4/26/86	15	Tennessee	Collierville, Tenn.	UFA (BAL)-'21			
6 99	Folk, Nick Gaye, Ali	K OLB	6-1 6-6	225 265	11/5/84 11/29/97	17 1	Arizona Louisiana State	Sherman Oaks, Calif. Lynnwood, Wash.	T (NE)-'23 W (HOU)-'24			
50	Gibbens, Jack	LB	6-3	242	11/24/98	2	Minnesota	Bulverde, Texas	FA-'22			
57	Gifford, Luke	LB	6-3	243	8/28/95	6	Nebraska	Lincoln, Neb.	UFA (DAL)-'23			
51	Gray, Cedric	LB	6-2	234	10/30/02	R	North Carolina	Charlotte, N.C.	D4-'24			
26	Hardee Sr., Justin	DB	6-1	200	2/7/94	8	Illinois	Cleveland, Ohio	FA-'24			
92	Harrell, Jaylen	OLB	6-4	247	5/1/02	R	Michigan	Tampa, Fla.	D7b-'24			
37 19	Hooker, Amani Jackson, Jha'Quan	S WR	5-11 5-9	210 188	6/14/98 5/15/00	6 R	Iowa Tulane	Minneapolis, Minn. Luling, La.	D4-'19 D6-'24			
69	Joseph-Day, Sebastian	DE	6-4	310	3/21/95	6	Rutgers	Stroudsburg, Pa.	UFA (SF)-'24			
32	Jeudy-Lally, Gabe	CB	6-1	189	2/16/01	R	Tennessee	Austin, Texas	FA-'24			
25	Kelley, Joshua	RB	5-11	212	11/20/97	5	UCLA	Lancaster, Calif.	FA-'24			
49	Key, Arden	OLB	6-5	240	5/3/96	7	Louisiana State	Atlanta, Ga.	UFA (JAX)-'23			
58	Landry III, Harold	OLB	6-2	252	6/5/96	7	Boston College	Spring Lake, N.C.	D2-'18			
55 62	Latham, JC Levin, Corey	T C/G	6-6 6-4	342 307	2/8/03 8/12/94	R 6	Alabama Chattanooga	Oak Creek, Wis. Dacula, Ga.	D1-'24 W (NYJ)-'21			
62 8	Levin, Corey Levis, Will	QB	6-4 6-4	229	6/27/99	2	Kentucky	Madison, Conn.	W (NYJ)-21 D2-'23			
97	Lynch, James	DL	6-4	295	1/20/99	5	Baylor	Round Rock, Texas	FA-'24			
88	Martin-Robinson, David	TE	6-3	247	12/26/99	R	Temple	Landisville, Pa.	FA-'24			
21	McCreary, Roger	СВ	5-11	190	2/10/00	3	Auburn	Mobile, Ala.	D2-'22			
56	Murray Jr., Kenneth	LB	6-2	241	11/16/98	5	Oklahoma	Missouri City, Texas	UFA (LAC)-'24			
61	Ojukwu, John	OL TE	6-5	309 238	1/9/99	1 3	Boise State	Boise, Idaho	FA-'23			
85 80	Okonkwo, Chig Oliver, Bryce	WR	6-3 6-1	236 214	9/8/99 5/19/00	R	Maryland Youngstown State	Powder Springs, Ga. Fort Lauderdale, Fla.	D4b-'22 FA-'24			
78	Petit-Frere, Nicholas	OL	6-5	316	9/15/99	3	Ohio State	Tampa, Fla.	D3a-'22			
20	Pollard, Tony	RB	6-0	209	4/30/97	6	Memphis	Memphis, Tenn.	UFA (DAL)-'24			
75	Radunz, Dillon	OL	6-6	301	3/28/98	4	North Dakota State	Becker, Minn.	D2-'21			
41	Reese IV, Otis	LB	6-3	214	7/2/98	2	Mississippi	Leesburg, Ga.	FA-'23			
0	Ridley, Calvin	WR	6-1	190	12/20/94	6	Alabama	Fort Lauderdale, Fla.	UFA (JAX)-'24			
11 98	Rudolph, Mason Simmons, Jeffery	QB DT	6-5 6-4	235 305	7/17/95 7/28/97	7 6	Oklahoma State Mississippi State	Rock Hill, S.C. Macon, Miss.	UFA (PIT)-'24 D1-'19			
77	Skoronski, Peter	OL	6-4	313	7/31/01	2	Northwestern	Park Ridge, III.	D1-19			
38	Sneed, L'Jarius	CB	6-1	192	1/21/97	5	Louisiana Tech	Minden, La.	T (KC)-'24			
2	Spears, Tyjae	RB	5-11	195	6/15/01	2	Tulane	Ponchatoula, La.	D3-'23			
4	Stonehouse, Ryan	P	5-10	193	5/11/99	3	Colorado State	La Verne, Calif.	FA-'22			
93 84	Sweat, T'Vondre	NT TE	6-4 6-5	366 257	7/11/01 3/6/93	R 9	Texas Ohio State	Hunstville, Texas	D2-'24 FA-'24			
72	Vannett, Nick Watson IV, Leroy	T	6-5	310	6/10/98	2	Texas-San Antonio	Westerville, Ohio Snellville, Ga.	T (CLE)-'24			
15	Westbrook-Ikhine, Nick	WR	6-2	211	3/21/97	5	Indiana	Lake Mary, Fla.	FA-'20			
81	Whyle, Josh	TE	6-7	248	9/8/99	2	Cincinnati	Cincinnati, Ohio	D5-'23			
52	Williams, James	LB	6-4	232	2/15/03	R	Miami (Fla.)	Fort Lauderdale, Fla.	D7a-'24			
24	Wood, Julius	DB	6-1	193	5/2/01	R	East Carolina	Columbus, Ohio	W (DAL)-'24			
73	PRACTICE SQUAD (16): Agim, McTelvin	DL	6-3	300	9/25/97	3	Arkansas	Tovarkona Tovas	EA 124			
73 94	Agim, McTelvin Anderson, Abdullah	DL	6-3 6-4	300 295	9/25/97 1/24/96	4	Arkansas Bucknell	Texarkana, Texas Atlantic Citv. N.J.	FA-'24 FA-'24			
67	Brewer, Chandler	T	6-6	320	6/12/97	3	Middle Tennessee State	Florence, Ala.	FA-'24			
30	Brooks, Kendell	DB	6-0	206	3/3/00	1	Michigan State	Swansea, S.C.	FA-'24			
47	Duke, Khalid	OLB	6-3	246	2/27/01	R	Kansas State	Atlanta, Ga.	FA-'24			
64	Hambright, Arlington	G	6-5	300	1/30/96	2	Colorado	Ypsilanti, Mich.	FA-'24			
95	Iton, Isaiah	DL	6-2	277	8/23/01	R	Rutgers	Houston, Texas	FA-'24			
59 12	Johnson, Kyron Kinsey, Mason	LB WR	6-0 5-11	235 200	7/24/98 8/29/98	3 2	Kansas Berry College	Arlington, Texas Demorest, Ga.	FA-'24 FA-'21			
18	Martin, Tay	WR	6-3	185	12/14/97	1	Oklahoma State	Houma, La.	FA-21 FA-'24			
89	Odukoya, Thomas	TE	6-6	253	5/5/97	1	Eastern Michigan	Almere, Netherlands	FA-'22			
33	Owens, Gervarrius	S	6-0	200	10/14/99	2	Houston	Moore, Okla.	FA-'24			
68	Prince, Isaiah	T	6-7	305	7/29/97	4	Ohio State	Greenbelt, Md.	FA-'24			
3	Siemian, Trevor	QB	6-3	220	12/26/91	9	Northwestern	Windermere, Fla.	FA-'24			
31 35	Small, Jabari Worley, Daryl	RB CB	5-9 6-1	198 210	1/31/01 2/22/95	7 7	Tennessee West Virginia	Memphis, Tenn. Philadelphia, Pa.	FA-'24 FA-'24			
55	RESERVE/INJURED (10) :	CD	0-1	<b>∠</b> 10	2122133	,	vvest viigiiia	r illiaucipilla, Fa.	17-24			
13	Awuzie, Chidobe * (9/27)	СВ	6-0	202	5/24/95	8	Colorado	San Jose, Calif.	UFA (CIN)-'24			
16	Burks, Treylon * (10/19)	WR	6-2	225	3/23/00	3	Arkansas	Warren, Ark.	D1-'22			
45	Campbell, Chance	LB	6-2	232	10/8/99	3	Mississippi	Ellicott City, Md.	D6b-'22			
79 Cushenberry III, Lloyd * (11/6) C 6-4 315 11/22/97 5 Louisiana State Carville, La. UFA (DEN) '24												
90 28	Davidson, Marlon	DT	6-3	303	5/11/98	4	Auburn	Greenville, Ala.	FA-'23			
28 71	Diggs, Quandre * (11/6) Duncan, Jaelyn * (10/26)	S OL	5-9 6-6	197 306	1/22/93 7/8/00	10 2	Texas Maryland	Houston, Texas New Carrollton, Md.	FA-'24 D6-'23			
96	McLendon Jr., TK	DE	6-4	275	2/27/99	2	Eastern Kentucky	Soperton, Ga.	FA-'23			
76	Rupcich, Andrew * (11/2)	OL	6-6	318	4/1/99	1	Culver-Stockton	Wonder Lake, III.	FA-'22			
54	Wallow, Garret	LB	6-2	230	1/25/99	4	Texas Christian	New Orleans, La.	FA-'23			
	RESERVE/PHYSICALLY UNA											
14	Dowell, Colton	WR	6-3	212	4/19/99	2	Tennessee-Martin	Lebanon, Tenn.	D7-'23			

Active Roster Count: 53 As of Nov. 17, 2024 \* - Eligible to Return From Reserve/Injured; ( ) - date placed on IR

### HEAD COACH: BRIAN CALLAHAN

ASSISTANT COACHES: COLT ANDERSON (special teams coordinator), NICK HOLZ (offensive coordinator), DENNARD WILSON (defensive coordinator), BRIAN BELL (assistant director of sports performance), BEN BLOOM (outside linebackers), TREVOR BROWDER (offensive assistant), FRANK BUSH (linebackers), KYLAN BUTLER (offensive assistant), BILL CALLAHAN (offensive line), PERRY CARTER (coaching assistant), STEVE COHEN (opponent analyst), STEVE DONATELL (defensive assistant), SCOTT FUCHS (assistant offensive line), BO HARDEGREE (quarterbacks), CHRIS HARRIS (defensive passing game coordinator/cornerbacks), STEVE JACKSON (secondary/safeties), MATT JONES (offensive assistant), TOM JONES (assistant to the head coach), RANDY JORDAN (running backs), ANTHONY LEVINE SR. (assistant special teams), LORI LOCUST (defensive quality control), MARK LOVAT (assistant strength and conditioning), PAYTON McCOLLUM (assistant wide receivers), CLINTON McMILLAN (assistant defensive line/pass rush specialist), JUSTIN OUTTEN (tight ends), HALEY ROBERTS (sports performance assistant), TRACY ROCKER (defensive Line), JOHN SHAW (assistant sports performance)





			202	24 <u>TEN</u>	NNES:	SEE I	TTANS NUMERI	CAL RO <u>STER</u>	
0.	NAME	POS.	HT.	WT.	AGE	EXP.	COLLEGE	HOMETOWN	ACQUIRED
	Calvin Ridley	WR	6-1	190	29	6	Alabama	Fort Lauderdale, Fla.	UFA (JAX)-'24
	Tyjae Spears	RB	5-11	195	23	2	Tulane	Ponchatoula, La.	D3-'23
	Ryan Stonehouse	P	5-10	193	25	3	Colorado State	La Verne, Calif.	FA-'22
	Nick Folk	K	6-1	225	40	17	Arizona	Sherman Oaks, Calif.	T (NE)-'23
	Will Levis	QB	6-4	229	25	2	Kentucky Oklahoma State	Madison, Conn.	D2-'23
	Mason Rudolph	QB	6-5	235	29	7	Indiana State	Rock Hill, S.C.	UFA (PIT)-'24
	Nick Westbrook-Ikhine Jerome Baker	WR LB	6-2 6-2	211 232	27 27	5 7	Ohio State	Lake Mary, Fla. Cleveland, Ohio	FA-'20 T (SEA)-'24
	Jha'Quan Jackson	WR	6-2 5-9	188	24	r R	Tulane	Luling, La.	D6-'24
	Tony Pollard	RB	6-0	209	27	6	Memphis	Memphis, Tenn.	UFA (DAL)-'24
	Roger McCreary	CB	5-11	190	24	3	Auburn	Mobile, Ala.	D2-'22
	Tre Avery	CB	5-11	185	27	3	Rutgers	Baltimore, Md.	FA-'22
	Julius Wood	DB	6-1	193	23	R	East Carolina	Columbus, Ohio	W (DAL)-'24
	Joshua Kelley	RB	5-11	212	26	5	UCLA	Lancaster, Calif.	FA-'24
	Justin Hardee Sr.	DB	6-1	200	30	8	Illinois	Cleveland, Ohio	FA-'24
	Jarvis Brownlee Jr.	CB	5-10	194	23	R	Louisville	Miami Gardens, Fla.	D5-'24
	Gabe Jeudy-Lally	СВ	6-1	189	23	R	Tennessee	Austin, Texas	FA-'24
	Julius Chestnut	RB	5-11	228	24	3	Sacred Heart	Bowie, Md.	FA-'22
	Amani Hooker	S	5-11	210	26	6	lowa	Minneapolis, Minn.	D4-'19
	L'Jarius Sneed	CB	6-1	192	27	5	Louisiana Tech	Minden, La.	T (KC)-'24
	Darrell Baker Jr.	СВ	6-1	190	26	2	Georgia Southern	Hephzibah, Ga.	W (IND)-'24
	Otis Reese IV	LB	6-3	214	26	2	Mississippi	Leesburg, Ga.	FA-'23 <sup>′</sup>
	Mike Brown	S	6-1	218	25	2	Miami (Ohio)	Grand Rapids, Mich.	FA-'22
	Morgan Cox	LS	6-4	233	38	15	Tennessee	Collierville, Tenn.	UFA (BAL)-'21
	Arden Key	OLB	6-5	240	28	7	Louisiana State	Atlanta, Ga.	UFA (JAX)-'23
	Jack Gibbens	LB	6-3	242	25	2	Minnesota	Bulverde, Texas	FA-'22
	Cedric Gray	LB	6-2	234	22	R	North Carolina	Charlotte, N.C.	D4-'24
	James Williams	LB	6-4	232	21	R	Miami (Fla.)	Fort Lauderdale, Fla.	D7a-'24
	JC Latham	T	6-6	342	21	R	Alabama	Oak Creek, Wis.	D1-'24
_	Kenneth Murray Jr.	LB	6-2	241	26	5	Oklahoma	Missouri City, Texas	UFA (LAC)-'24
	Luke Gifford	LB	6-3	243	29	6	Nebraska	Lincoln, Neb.	UFA (DAL)-'23
	Harold Landry III	OLB	6-2	252	28	7	Boston College	Spring Lake, N.C.	D2-'18
	Daniel Brunskill	OL	6-5	300	30	6	San Diego State	Valley Center, Calif.	UFA (SF)-'23
	John Ojukwu	OL	6-5	309	25	1	Boise State	Boise, Idaho	FA-'23
	Corey Levin	C/G	6-4	307	30	6	Chattanooga	Dacula, Ga.	W (NYJ)-'21
	Logan Bruss	G	6-5	317	26	2	Wisconsin	Kimberly, Wis.	W (LAR)-'24
	Sebastian Joseph-Day	DE	6-4	310	29	6	Rutgers	Stroudsburg, Pa.	UFA (SF)-'24
	Leroy Watson IV	T	6-5	310	26	2	Texas-San Antonio	Snellville, Ga.	T (CLE)-'24
	Dillon Radunz	OL	6-6	301	26	4	North Dakota State	Becker, Minn.	D2-'21
	Peter Skoronski	OL	6-4	313	23	2	Northwestern	Park Ridge, III.	D1-'23
	Nicholas Petit-Frere	OL	6-5	316	25	3	Ohio State	Tampa, Fla.	D3a-'22
	Bryce Oliver	WR	6-1	214	24	R	Youngstown State	Fort Lauderdale, Fla.	FA-'24
	Josh Whyle	TE	6-7	248	25	2	Cincinnati	Cincinnati, Ohio	D5-'23
	Tyler Boyd	WR	6-2	203	30	9	Pittsburgh	Clairton, Pa.	FA-'24
	Nick Vannett	TE	6-5	257	31	9	Ohio State	Westerville, Ohio	FA-'24
	Chig Okonkwo	TE	6-3	238	25	3	Maryland	Powder Springs, Ga.	D4b-'22
	David Martin-Robinson	TE	6-3 6-2	247	24 24	R	Temple	Landisville, Pa.	FA-'24 FA-'23
	Keondre Coburn Jaylen Harrell	DL OLB	6-2 6-4	332 247	22	2 R	Texas Michigan	Houston, Texas Tampa, Fla.	D7b-'24
	T'Vondre Sweat	NT	6-4	366	23	R	Texas	Hunstville, Texas	D76-24 D2-'24
	James Lynch	DL	6-4	295	25	5	Baylor	Round Rock, Texas	FA-'24
	Jeffery Simmons	DT	6-4	305	27	6	Mississippi State	Macon, Miss.	D1-'19
	Ali Gave	OLB	6-6	265	26	1	Louisiana State	Lynnwood, Wash.	W (HOU)-'24
	PRACTICE SQUAD (16) :	OLD	0-0	203	20	'	Louisiana State	Lylliwood, wasii.	W (1100)-24
	Trevor Siemian	QB	6-3	220	32	9	Northwestern	Windermere, Fla.	FA-'24
	Mason Kinsey	WR	5-11	200	26	2	Berry College	Demorest, Ga.	FA-24 FA-'21
	Tay Martin	WR	6-3	185	26	1	Oklahoma State	Houma, La.	FA-21 FA-'24
	Kendell Brooks	DB	6-0	206	24	1	Michigan State	Swansea, S.C.	FA-'24
	Jabari Small	RB	5-9	198	23	R	Tennessee	Memphis, Tenn.	FA-'24
	Gervarrius Owens	S	6-0	200	25		Houston	Moore, Okla.	FA-'24
	Daryl Worley	СВ	6-1	210	29	2 7	West Virginia	Philadelphia, Pa.	FA-'24
	Khalid Duke	OLB	6-3	246	23	R	Kansas State	Atlanta, Ga.	FA-'24
	Kyron Johnson	LB	6-0	235	26	3	Kansas	Arlington, Texas	FA-'24
	Arlington Hambright	G	6-5	300	28	2	Colorado	Ypsilanti, Mich.	FA-'24
	Chandler Brewer	T	6-6	320	27	3	Middle Tennessee State	Florence, Ala.	FA-'24
	Isaiah Prince	Ť	6-7	305	27	4	Ohio State	Greenbelt, Md.	FA-'24
	McTelvin Agim	DL	6-3	300	27	3	Arkansas	Texarkana, Texas	FA-'24
	Thomas Odukoya	TE	6-6	253	27	1	Eastern Michigan	Almere, Netherlands	FA-'22
	Abdullah Anderson	DL	6-4	295	28	4	Bucknell	Atlantic City, N.J.	FA-'24
	Isaiah Iton	DL	6-2	277	23	R	Rutgers	Houston, Texas	FA-'24
	RESERVE/INJURED (10):						-	-	
	Chidobe Awuzie * (9/27)	CB	6-0	202	29	8	Colorado	San Jose, Calif.	UFA (CIN)-'24
	Treylon Burks * (10/19)	WR	6-2	225	24	3	Arkansas	Warren, Ark.	D1-'22
	Quandre Diggs * (11/6)	S	5-9	197	31	10	Texas	Houston, Texas	FA-'24
	Chance Campbell	LB	6-2	232	25	3	Mississippi	Ellicott City, Md.	D6b-'22
	Garret Wallow	LB	6-2	230	25	4	Texas Christian	New Orleans, La.	FA-'23
	Jaelyn Duncan * (10/26)	OL	6-6	306	24	2	Maryland	New Carrollton, Md.	D6-'23
	Andrew Rupcich * (11/2)	OL	6-6	318	25	1	Culver-Stockton	Wonder Lake, III.	FA-'22
	Lloyd Cushenberry III * (11/6)	C	6-4	315	26	5	Louisiana State	Carville, La.	UFA (DEN)-'24
	Marlon Davidson	DT	6-3	303	26	4	Auburn	Greenville, Ala.	FA-'23
		DE	6-4	275	25	2	Eastern Kentucky	Soperton, Ga.	FA-'23
	TK McLendon Jr.								
	RESERVE/PHYSICALLY UNA						,		

Active Roster Count: 53

As of Nov. 17, 2024

HEAD COACH: BRIAN CALLAHAN

ASSISTANT COACHES: COLT ANDERSON (special teams coordinator), NICK HOLZ (offensive coordinator), DENNARD WILSON (defensive coordinator), BRIAN BELL (assistant director of sports PERRY CARTER (coaching assistant), TREVOR BROWDER (offensive assistant), BENAND BUTLER (offensive line), BENAND BUTLER (offensive assistant), STEVE COHEN (opponent analyst), STEVE DONATELL (defensive assistant), SCOTT FUCHS (assistant offensive line), BOHARDEGREE (quarterbacks), CHRIS HARRIS (defensive passing game coordinator/cornerbacks), STEVE JACKSON (secondary/safeties), MATT JONES (offensive assistant), TOM JONES (assistant to the head coach), RANDY JORDAN (running backs), ANTHONY LEVINE SR. (assistant special teams), LORI LOCUST (defensive quality control), MARK LOVAT (assistant strength and conditioning), PAYTON MCCOLLUM (assistant wide receivers), CLINTON McMILLAN (assistant defensive line/pass rush specialist), JUSTIN OUTTEN (tight ends), HALEY ROBERTS (sports performance assistant), TRACY ROCKER (defensive Line), JOHN SHAW (assistant sports performance - speed training), LUKE STOCKER (offensive assistant), GRANT THORNE (assistant strength and conditioning), TYKE TOLBERT (wide receivers), ZAC WOODFIN (director of sports performance)

HOW ACQUIRED KEY: FA (free agent), UFA (unrestricted free agent), RFA (restricted free agent), D (draft pick), W (waivers), T (trade)





<sup>\* -</sup> Eligible to Return From Reserve/Injured; ( ) - date placed on IR

# TENNESSEE TITANS BRIAN CALLARIA TRANSCRIPTION TRANSCRIPTION TRANSCRIPTION TRANSCRIPTION TRANSCRIPTION TRANSCRIPTION TRANSCRIPTION TO A CONTROL OF THE CONTRO

### HEAD COACH BRIAN CALLAHAN PRESS CONFERENCE TRANSCRIPT Monday, November 18, 2024

So injury wise, obviously, Jack Gibbens, he had surgery today. He will go to IR and very likely to be out for the rest of the season. I'm heartbroken for him. He was playing at a really high level. I'm disappointed for him. But that was tough to watch. And I'm sure you guys saw it, so that's unfortunate. Secondly, Tyjae Spears entered the protocol this week, so he'll be in concussion protocol this week. We'll see how he progresses for the week, if he will be available for the game or not. So we'll see. I'm sure you guys will ask, but Chido (Awuzie), we should be—haven't made a final determination yet. But if it's not this week, we'll definitely open his return-to-play by next week. So he's coming quickly back to work here hopefully. So that'll be good, we could use some reinforcements to come help us out there. So expect that here in the next week or two for Chido to open his window.

Other than that, I'll say just a couple things about the game first. I thought there was some really good performances by a bunch of guys. I thought our interior of the defensive line was fantastic between Jeff (Simmons) and (T'Vondre) Sweat. They did a really nice job creating pressure. They stuffed the run game for most of the game. It was a really impressive performance by those two. I thought there were some really positive throws that Will (Levis) had on tape this week that gave us some opportunities, some explosive plays. We had eight explosives on offense. Those things are all positive. Clearly, it doesn't really matter whether you agree with them or not, 13 penalties is going to lose you a lot of games. So we got to do a better job having some more discipline, being able to overcome some of those things and not put ourselves in position to get called for penalties that were called. The negative plays offensively are still things that sort of hold us back at times between the sacks and the penalties. Still far too many for us to play a brand of football that can win against a really good team. That's who we've played, a lot of really good teams over the last what feels like month, five weeks or so. Really good football teams, really good defenses, and you're not going to beat those teams with 13 penalties and five sacks. That's just the way it's going to go. You have to be better than that. So those things we have to improve. I also think, too, that a lot of our young players right now—and I know I talked about the things that happen under the surface, things that necessarily aren't out there for everyone in the world. But I look at guys like Jarvis (Brownlee Jr.) and JC (Latham) and Sweat, even Jack Gibbens. I look at the players that—even Darrell Baker coming in, and guys that are playing well, that are growing and developing and putting really good performances—quietly because we're not winning the games—but are quietly putting together good football for us and getting better every week. Those are the things that I like to look at and point to when people ask about the things that are happening underneath the current. That's what I look at and that's what I see with some of these young players really ascending and guys that are stepping up in roles. Even Mike Brown, just the way that he's stepped in and played at the safety spot for us, there's a lot of guys doing really good things for us right now. And again, not enough to win some of these games that we've played in. But guys that I'm excited about their development.

# (on if Will Levis' performance yesterday is made more impressive because the run game didn't have a great day)

No, I mean that's the number one rush defense in football. So we knew it was going to be hard and we tried to find some ways to see if we can manufacture it. But the way the fronts are played, the movement, it's a really difficult team to run the football against and it put us in some tough spots. Our first and second down efficiency was not very good. We found ways to be in some manageable third downs and to convert about 40 percent of our third downs against a top-10 third down defense was encouraging. So Will (Levis) did some good things and didn't have much to lean on outside of just having to face some pressures and make some big throws. And I thought he delivered in a lot of those spots. And there's certainly things he's got to clean up too. It wasn't perfect. There's throws

that I think he can throw better. There's decisions that I think could make it cleaner. But yes, there was some really encouraging things and things that are exciting about how he played in that game.

# (on how much a performance like yesterday's can catapult Will Levis into taking more of the steps he needs to take)

I mean, half the battle is being confident enough to go do it and to see Will's (Levis) growth and put together two much improved games—even look at, in general for our team, the turnover margin. I think three weeks now, we've been even or better, which is a huge departure from what we were early in the season. And Will's as a huge part of that, he's taking care of the football. That last interception, he's trying to do a little too much. But at the end of the day, when the game was tight and we had to make some throws, the ball wasn't in harm's way. And there's a confidence that comes with that. And the more confidence you get, usually the better you end up playing for a lot of reasons. There's a lot of parts to that too. There's the protection direction part, there's the throws part, there's managing all the things you have to manage against a good defense like that with the 0-pressure looks and the—we have usually two plays called on every third down to manage all that stuff, and I thought he did that with a high degree of execution in a lot of those spots during the game. So really encouraging, and he should be confident because there's things that were really good in that game.

# (on if they did anything different formationally yesterday that on the plays where they got flagged for illegal formation)

No, we haven't been flagged for an illegal formation all season. So no, we hadn't. To me, that's a very subjective call and whether they think the guys in the beltline or not, we teach how to line up correctly, we teach where the alignment's supposed to be, and obviously they felt like we weren't there. That's not for me to debate about, they called it, and so we've got to make sure we line up better and our details' better and that we don't put ourselves in position to get those flags. But yeah, I mean, we haven't had a problem with those all season long.

# (on the balance between rotating between right tackle options and settling on one for continuity's sake)

Yeah, we go back and forth with that and what is the best thing? And ultimately, nothing's been good enough. So you keep trying to find something to be good enough that you want to build on and give continuity to. And thus far, it hasn't really had that happen yet. I've not been a part of something that's been so hard to settle down and find some continuity and find some consistency. We just haven't been able to get there.

### (on how much of what he saw from Will Levis yesterday was stuff he hadn't seen before)

I think, kind of coming back to what TD (Turron Davenport) asked about the confidence, I just saw a confidence, probably first and foremost, in the plan. So just the preparation throughout the week, knowing what to do, how to do it, why we had everything, the intent of what we had up and why we were playing those plays the way we did. That part was really good, and then to see him in the game cut it loose and not have a whole lot of fear of failure in those moments was really good to see. And I thought that the moment that that was the best of the whole game for him was when we hit Rid (Calvin Ridley) for that touchdown, it gets called back and then now we're third-and-11. And (Brian) Flores decides to come after us, and we got it wired up. He's got the look, he knows what to do and then he rips the ball under pretty significant duress. It's a 0 pressure, we can't get them all. We got them all blocked, it's not—you got to get the ball out still. And he gets the ball out with pressure and delivers the ball to Bryce (Oliver) and compliment to Bryce as well. Bryce hadn't

repped that play all week. The only reason he was there is because Rid has just scored a 60-yard touchdown and didn't have any juice for the next play. So Bryce steps in there, knows what to do, and I just think that, to me, is what's indicative of the growth there is that there's a confidence and a knowledge of what's being asked, how we're expecting him to do it and then to go do it is always the third step. And he did it in some pretty high leverage spots in the game and that was encouraging.

# (on if Will Levis' improvement with explosive plays due to them scheming them up more or Levis executing those throws better)

It's probably both. I mean, there's probably some things as we've gotten more comfortable with Will (Levis) playing and he's gotten more comfortable and I've gotten a better feel for what he likes and the types of throws that he throws well, I'm trying to put him in that position more often. So that's part of it. The other part of it is we've found ways to get the ball to them, whether that's reps in the process, that's familiarity with what we're trying to get done in the game plan. I think it's a little bit all of those things. Again, I think we still need more. I don't mean to say that we've arrived by any stretch, but there's been some positive developments and I think we got to keep doing that at a more consistent rate.

# (on the extra time he spent with Will Levis preparing for the Vikings defense and if that's something he would consider doing more of in the future)

I would say that we probably didn't put any—it wasn't any different than the normal week. It was more on Will (Levis) to make sure he was really dialed in to the very particular things that we were looking for that week. As far as the structure and the work and what we do on a normal day-to-day basis, I didn't really change necessarily, but it was more about you just have to see a whole lot more against that defense than you do in a normal week against a normal defense. Just because of the multiplicity of the things they do. It was really kind of on Will to really make sure he was dialed into those things. He did a great job and put a lot of time into it. He always does. That's not really been anything different for him. So it was good to see. It was good that he could digest all of it and then go out and do it on game day.

### (on the players' ability to continue to fight through a disappointing season thus far)

Yeah, I think we have a locker room full of pros and they understand what it means to play football in the NFL. They understand that things don't always go your way. And there's a lot of football that gets played over the course of a season and we haven't found a way to fully break through yet. But I think they see and believe in each other, and that, to me, is what gives me confidence in them and gives me clarity that we're doing things the right way, that they do things the right way and that they play for each other. I've always said that the determination of the culture of your team is how connected they are and we talk about it all the time in our team meetings. But that's a group of guys that's connected. They love playing football together. They love coming to work every day. They love being around each other. To me, that's the foundation of what you want your team to look like. When they go out and play the way they play every week, that's not a surprise to me because that's how they practice. That's how they meet. I mean, everything we do, gives me belief that every week we go out there that we're going to have a chance to win and those guys believe that too. That part to me is really encouraging for where we're at to see guys play the way they play. That just confirms for me all the things that I think and that we're made of the right stuff.

# (on if there was a point where he was convinced that the team was bought into his vision and leadership)

Truth be told, I've felt that way since the beginning. I've not wavered on that. I've not felt any different. And you'd have to ask them more on what and how they feel, I don't want to speak for them. But I just think that we do a good job as a coaching staff, as an organization of treating them like men, giving them freedom, working together. And I think in turn, they do their part and they play the way they play because of it. And again, you can you can ask them how they feel. But I felt from the get-go that this was a group of guys that I was going to be proud to coach and proud to be around and excited to go to work with every day and go to battle with on Sundays. It seems like they feel the same way, and again, we don't sit there and tell each other that stuff. But they're made of the right stuff.

# (on if Bryce Oliver's impressive play as a young player makes him want to get a look at other developing players like Cedric Gray or David Martin-Robinson)

Yeah, I don't know that we're necessarily at a juncture where we would just—unless someone wasn't playing well enough. But we're certainly going to need our linebackers with Jack's (Gibbens) injury, we're going to need some guys to step up. Some guys that haven't played as much will probably play a little more and the roles might get divided up. We'll see what that looks like. But yeah, certainly. I mean, Bryce (Oliver) is a guy that I've been kind of excited about since training camp. The more he's played, the more he shows up and he's got a couple of catches in back-to-back weeks and a lot of things about Bryce that have been good. Again another one of those players I think is growing and developing and I think is a guy that can help us down the stretch of the season here in the back half to make some plays, and that's a good thing. The more of those guys we have, the better.

# (on being near the top of the league for penalties and if they are the result of the growing pains of implementing the system he wants versus the way the team plays and the personnel)

Yeah, the penalty thing I think it's partly the demeanor in which we want to play, particularly in the secondary. There is a cost to doing business, if you will, when you're playing aggressive and you're playing press and you're trying to make life hard on receivers, traditionally those teams get called for those penalties quite a bit, but not enough to necessarily ruin a game for the most part. They get called, but they don't call it every play and all those things. The other part of it is, though, that we do need to do a better job of—there's a discipline factor that has to improve. And we can't jump offsides, that can't—you can't do that. Those are things that we can control and we haven't done a good enough job controlling the controllables, if you will. And those things have got to get cleaned up. We've got to do a better job in that area. Again, holding calls, especially on offense are usually technical in nature. Every now and again they just happen, but it's hand placement, it's foot positioning. It's all the things that go into playing the position at a high level, those things that haven't been clean enough. And then sometimes you're just going to have some penalties, we were pretty good there for a while and then it's kind of grown week-by-week. And those are things that we can't have if we want to be in games and have a chance to win against good teams. That was one of the messages today, is that we played a lot of really good football teams in the last month and when you have all those things that pile up negatively, penalties, sacks, things like that, you're putting yourself in position to not win the game. And usually in the NFL you've got to not lose it first before you can actually go win it and then we're putting ourselves in position to lose games. That's ultimately something that we have to improve, and this starts with me.

(on what analytics say about how much a sack can kill a drive and how much does it have to improve for the team to get offensive consistency)

Yeah, the first and second down sacks are the ones that are—third down is what it is—but the first down sacks, the negative plays that put you way off script are the things that we've got to do a better job of because those are the ones that derail drives. And again, you hold the ball in a third down, that happens. But the first and second down sack is pretty critical. The numbers would bear out for the most part that when you go backwards in a drive your chances of scoring points go down dramatically and that's sacks or penalties to me. And I think part of our red zone issues that we've had is that we've been in these kind of fringe, high redzone areas, but we've been in like third-and-10, third-and-12 on like the 20 (-yard line), on the 18, the 15. Those are really difficult spots on the field to—you're already condensed as it is and then you don't have—and it's a long third down. So we've got to find ways to be on schedule a little better than we've been and a huge part of that is the sacks that lead to those kind of derailments of drives.

### (on how much lower chance a drive with a sack has of scoring, percentage-wise)

I don't on top of my head, I can get back to you on it. But off the top of my head, no. I think the probability of scoring with a negative play like a sack—I don't want to put a number out that is inaccurate, it's not good, I know that.

# (on being able to adjust and improve when coming out in the second half this Sunday versus the Vikings and if they did anything different during halftime)

No, our process was the same for the most part. We go through what we think we got to fix from the first half, what plays we're going to be headed into in the second half. What we need to come back to, what things we have to make adjustments on, all those conversations were the same. Did a better job certainly. And even last week, we came out and kicked field goal in the first drive in the third quarter and we only had three more possessions after that. So, I would say that we are getting better in that regard. We're doing a better job of playing at a higher level more consistently over the duration of a game, not for a quarter, for a drive, or for a half. And that's been something that we've really put some emphasis on is that competitive stamina from the first quarter through the end of the game of being able to go out and execute at that consistency that's required.

# (on if he can put a finger on whether this could be the result of the players' approach or the work of the coaching staff)

No, there's nothing that I could point to directly. It's a good question, but I would say that the process for us hasn't really deviated too much. I don't know what the ultimate difference would be, I think guys are—I think we've done a better job just overall playing football on offense the last few weeks and again plenty of things to clean up. But I would say that's probably more that than anything else is that we're just becoming more comfortable and playing better than we were earlier in the season.

# (on five of the last seven games being in the division, and if he uses this as a message of motivation)

At this point, I think the guys know what it is and the important part for us is just winning the next one as opposed to worrying about much else outside of that. And division games are big and they matter and they matter for next year as well. I mean, there's all the things that go into playing in the division that are important and the stakes are a bit higher and they're games that you want to win because none of us like each other very much, that's just how division games go. We've got to find a way to at least make a mark on our division here at the end of the year with all these games coming up. And you want to play well, you want to play well against your divisional teams and you want to

look up at the end of the year and ideally at least split with your division. That would be kind of the bare minimum you would hope to have and see if you can't pick up a few other ones along the way.

# (on he would coach Mike Brown to do anything differently on the fourth down play Brown was flagged for unnecessary roughness)

No, Jim (Wyatt) there's not. I think that what he did was within the letter of the law, was a legal play. I know that they—part of that process was whether he launched or not. I didn't think that was the case, and you got guys running full speed in the end zone, those are just collisions that happen. And I thought it was a really nice play. If he wasn't there, if he didn't make that contact the way he did, the receiver probably catches the ball and for us, that's a hell of a play to dislodge the ball from the receiver on a legal hit and disappointing that it got flagged—I wouldn't tell him to do anything differently. I thought that was a pretty clean and textbook hit from that regard.

### (on the performance of Jerome Baker with the extended snaps yesterday)

Yeah, those are all on the table. Obviously, Jerome's (Baker) played quite a bit of football, stepped in there in that role in the second half of that game and you can see why he's played as much as he's played, I thought he did a good job and then we'll see what that looks like. We got a lot of guys that could fill various roles, even maybe if they're not all playing every down the way that Gibby (Jack Gibbens) was playing, where you can manage those guys because you got—James Williams is up playing on special teams. He's been doing a really nice job. You got Cedric (Gray) that's active and if we can find a role for him. I think that there's some opportunity there for sure.

### (on if it bothered him and the players to see so many Vikings fans in the crowd yesterday)

My experience with those things is that when you play well and you win games, people come. For us to have our Titans fans at the stadium and supporting us, you have to give them something worth supporting. And right now we have to do a better job of that, we've got to win more games to see people support. I've played in this stadium before and it's been a pretty raucous environment. It's been a hard place to play and we've got to do our part to make sure that our fans want to come. And that's all part of it. That's how it is for every team in the league. You put a product out there that people want to watch, they tend to come watch it. Our record and what we've done so far probably isn't what people expected or wanted, nor is it what we were hoping for. And so those are usually what happens in those types of games against fan bases that travel well. And that's a good fan base, Minnesota is a fun place to—they got a good team, they're excited about them and this is a fun city to come visit. And so that's all part of it. It's a great city. It's a great place. I know when I was in Cincinnati, the Bengals fans all look forward to coming down here, too. It's just part of what makes Nashville a great place. And we just got to keep putting our team together and put ourselves in position to win games and those things will work themselves out.

### (on the status of L'Jarius Sneed for this week)

I would say no this week, most likely. But again, hopeful that that's getting closer.

# TENNESSEE TITANS CALLE BY CALLE STATISTICS STATIST STATI

					2024 TI	TANS G	AME-B	Y-GAME	OFFEN	ISIVE S	TATIS <u>T</u>	ICS						
	CHI	7		MIA		BUF	DET		LAC			WAS			<u>N</u>	JAX		
	(e)	Ϋ́	GB	(9)	ΩN	@ B	© (e)	ш	@ 	Z	(6)	(a)	¥	Z.	@	@	HOU	tals
	ω	15	8	98	13 =	20 (e	27 (	3 NE	19	1	7 24	_	8 )	15 (	22	53	오	Tol
	Sept	Sept 15 I	Sept	Sept	Oct	Ogt	Oct	20	No.	> 2	Nov 24 HOU	Dec .	Dec 8 JAX	Dec15 CIN	Dec	Dec	M18	2024 Totals
Points	17	17	14	31	17	10	14	20	17	13								170
1st Qtr	7	7	7	0	7	3	7	7	7	3								55
2nd Qtr	10	3	0	9	3	7	7	0	0	0								39
3rd Qtr	0	7	7	10	7	0	0	3	3	7								44
4th Qtr	0	0	0	12	0	0	0	7	7	3								29
Overtime	0	0	0	0	0	0	0	3	0	0								3
TDs (Ru-P-Ret)	1-1-0	1-1-0	0-2-0	2-0-0	1-1-0	0-1-0	1-1-0	0-2-0	0-2-0	0-1-0								6-12-0
PATs (M/A)	2-2	2-2	2-2	2-2	2-2	1-1	2-2	2-2	2-2	1-1								18-18
2PT Convs (M/A)	0-0	0-0	0-0	0-0	0-0	0-0	0-0	0-0	0-0	0-0								0-0
FGs (M/A)	1-1	1-1	0-0	5-5	1-1	1-1	0-0	2-2	1-2	2-2								14-15
Safeties	0	0	0	1	0	0	0	0	0	0								1
First Downs	16	20	18	16	16	18	23	24	19	11								181
Rushing	9	9	3	8	7	2	9	9	8	3								67
Passing	6	7	14	5	7	13	12	13	10	8								95
Penalty	1	4	1	3	2	3	2	2	1	0								19
3rd Down Conv (M/A)	3-14	5-12	3-9	2-12	4-11	6-16	3-11	7-16	3-9	6-15								42-125
3rd Down Conv Pct	21.43%	41.67%	33.33%	16.67%	36.36%	37.50%	27.27%	43.75%	33.33%	40.00%								33.60%
4th Down Conv (M/A)	1-2	0-1	0-1	1-1	1-1	1-2	1-2	0-1	0-0	0-2								5-13
4th Down Conv Pct	50.00%	0.00%	0.00%	100.00%	100.00%	50.00%	50.00%	0.00%	0.00%	0.00%						_		38.46%
Red Zone Conv (M/A)	1-2	1-4	2-2	2-3	2-2	1-3	2-4	2-5	1-3	0-1 0.00%								14-29
Red Zone Conv Pct	50.00%	25.00% 1-3	100.00%	66.67%	100.00%	33.33%	50.00%	40.00%	33.33%	0.00%						_		48.28%
Goal to Go Conv (M/A) Goal to Go Conv Pct	1-1 100.00%	33.33%	1-1 100.00%	2-3 66.67%	100.00%	0.00%	50.00%	50.00%	0.00%	0.00%								9-15 60.00%
Total Net Yards	244	300	237	244	241	289	416	400	289	294								2954
Total Off. Plays	61	60	53	62	55	67	71	73	51	55								608
Avg. Gain Per Play	4.0	5.0	4.5	3.9	4.4	4.3	5.9	5.5	5.7	5.3								4.9
Net Yards Rushing	140	130	33	142	146	89	158	167	132	33								1170
Total Rushing Plays	26	28	11	40	28	24	32	39	21	19								268
Avg. Gain Per Rush	5.4	4.6	3.0	3.6	5.2	3.7	4.9	4.3	6.3	1.7								4.4
Net Yards Passing	104	170	204	102	95	200	258	233	157	261								1784
Times Sacked	3	4	8	1	0	3	1	1	7	5								33
Yards Lost on Sacks	23	22	56	8	0	15	8	7	18	34								191
Gross Yards Passing	127	192	260	110	95	215	266	240	175	295								1975
Pass Attempts	32	28	34	21	27	40	38	33	23	31								307
Pass Completions	19	19	26	12	16	25	22	20	18	17								194
Completion Pct	59.38%	67.86%	76.47%	57.14%	59.26%	62.50%	57.89%	60.61%	78.26%	54.84%								63.19%
Avg. Gain Per Pass	3.0	5.3	4.9	4.6	3.5	4.7	6.6	6.9	5.2	7.3								5.2
Interceptions	2	1	2	1	1	1	2	1	0	1								12
Fumbles / Fum. Lost	1-1	1-1	1-1	0-0	1-0	4-1	3-2	3-0	1-0	0-0								15-6
Penalties	8	5	2	8	11	8	8	10	9	13								82
PenaltyYards	50	45	15	69	113	52	60	67	68	91								630
Punts	6	5	4	5	5	5	6	5	4	5								50
Gross Punting Average	44.7	45.2	46.8	41.8	57.8	53.2	49.3	46.6	53.5	48.2								48.6
Touchbacks	0	0	0	1	1	0	0 2	1	0	1								4
Inside20	1	1	1	2	0			2	3									13
Punts Blocked	1	1	0	0	0	0 42.0	0 17.7	0 28.8	0 50.0	0 40.8								2
Net Punting Average	34.0 4	38.2 5	43.0	32.4	40.4	42.0	17.7 3	28.8	0	40.8						_		35.9
Punt Returns Punt Return Yards	30	5 37	24	40	9	8	24	7	0	26								24 205
Punt Return Yards Punt Return Avg.	7.5	7.4	12.0	13.3	4.5	4.0	8.0	7.0	0.0	13.0								205 8.5
Fair Catches	7.5	1.4	0	0	4.5 0	4.0 0	8.0	0	2	0								8.5 5
Kickoff Returns	5	2	3	1	0	2	1	2	3	1								20
Kickoff Returns Kickoff Return Yards	127	52	84	21	0	55	29	47	87	23								525
Kickoff Return Avg.	25.4	26.0	28.0	21.0	0.0	27.5	29.0	23.5	29.0	23.0								26.3
Time of Possession	34:53	29:57	27:32	34:52	30:32	32:46	35:37	38:44	29:01	27:29								31:43
Turnover Ratio	-2	-2	-3	0	0	-2	-4	+ 2	0	0								-11

Politics						2024 TI	TANS G	AME-B	Y-GAME	DEFEN	ISIVE S	TAT <u>IST</u> I	CS						
Part		=														۵	×		
Penins				e e		₽					₹	(9)	×	×	z	Z (R)		_	als
Power			151			<u>≥</u> 8			Z Z		_ ∠	4	(9)	A.	2 C			호	Tot
Power		ept	ebt	ebt	ebt	₽ -			8	9	9	% D	ec 1	9 C	607	ec 7	900	18	024
March   Marc	Points											ŽÍ	Δ	Δ	_		Δ	\$	
200																			
331 Gr 7 7 10 7 3 0 0 10 17 7 7 7 7 7 7 7 7 7 7 7 7 7 7 7																			
Oversime   0   0   0   0   0   0   0   0   0			10				10												75
Table	4th Qtr	14	7	3	6	10	17	0	7	7	0								71
PATE MAN	Overtime	0	0	0	0	0	0	0	0	0	0								0
A	· · · · · · · · · · · · · · · · · · ·																		
Stateles 0 0 0 0 0 0 0 0 0 0 0 0 0 0 0 0 0 0 0																			
Selection   O																			l .
First Downs																			
Rushing   6																			
Passing   S   9   6   4   11   14   9   10   8   12																			
Panally	-																		l .
	•						1	3	3	4									
	3rd Down Conv (M/A)	2-13	5-12	5-14	2-12	7-15													39-120
Althoun Conv Pet   100,00%   0,00%   0,00%   33.33%   100,00%   0,00%   100,00%   0,		_																	
Red Zene Conv (MA)	, ,																		
Red Zone Conv Pet																			
Seal to Go Corv (MA)																			
Scalt Rof Corw Prime   0.09%   0.09%   50.09%   100.09																			
Total Off. Plays	· · ·	-																	
Total Off, Plays																			
Net Yards Rushing							54	47	65	57									
Total Rushing Plays	Avg. Gain Per Play	2.8	4.7	6.4	3.4	4.1	7.2	4.8	4.5	5.4	4.7								4.8
Avg. Gain Per Rush         3.8         4.2         5.1         3.5         2.9         3.7         6.8         5.5         3.7         2.5           Net Yards Passing         64         164         190         78         189         315         61         185         164         236           Yards Lost on Sacks         29         12         18         0         8         33         21         0         10           Gross Yards Passing         39         176         202         96         189         323         94         206         164         246           Pass Completions         14         18         19         22         38         33         19         41         18         32         28         28         29         14         18         18         22         21         18         20         18         22         28         18         323         19         41         18         32         28         29         41         18         32         28         14         10         20         20         18         42         20         180         20         20         20         20         20         20 <td>Net Yards Rushing</td> <td>84</td> <td>101</td> <td>188</td> <td>106</td> <td>80</td> <td></td>	Net Yards Rushing	84	101	188	106	80													
Net Yards Passing																			
Times Sacked 2 2 2 3 2 2 0 1 4 4 4 0 2 2 2 3 176 20 143 4 4 4 0 2 2 2 3 176 202 96 189 323 94 206 164 246 1789 Pass Matempts 29 30 19 22 38 33 19 41 18 32 281 281 281 281 281 281 281 281 281 28																			
Yards Lost on Sacks         29         12         12         18         0         8         33         21         0         10         10         143           Gross Yards Passing         93         176         202         96         189         323         94         206         164         246         17789         281         17789         281         68.6         33         50         9.3         2.7         4.1         9.1         6.9         64.06%         48.26%         60.00%         68.42%         55.9         63.64%         57.89%         63.64%         77.73%         77.73%         77.78%         62.50%         6.9         5.5         5.5         5.5         1.1         18.0         48.1         49.1         6.9         6.9         5.5         5.5         5.5         5.5         5.5         5.5         5.5         5.5         5.5         5.3         8 <t< td=""><td>•</td><td></td><td></td><td></td><td></td><td></td><td></td><td></td><td></td><td></td><td></td><td></td><td></td><td></td><td></td><td></td><td></td><td></td><td></td></t<>	•																		
Gross Yards Passing         93         176         202         96         189         323         94         206         164         246         246         281         180         281         281         180         281         281         180         281         180         281         180         281         180         281         180         281         180         281         180         281         180         281         180         281         180         281         481         291         180         20         20         20         20         20         20         20         20         20         33         31         190         11-14         20         22-1         21         0-0         2-1         11-14         20         22-1         21         0-0         2-1         11-14         20         21         11-14         20         21         11-14         20         21         2-1         2-1																			
Pass Attempts         29         30         19         22         38         33         19         41         18         32         281           Pass Completions         14         18         13         14         22         21         15         29         14         20         62.60%         68.40%         68.64%         57.89%         68.64%         78.95%         70.73%         77.78%         62.50%         62.50%         64.06%         64.06%         64.06%         Avg. Gain Per Pass         2.1         5.1         8.6         3.3         5.0         9.3         2.7         4.1         9.1         6.9         5.5         Interceptions         0         0         0         0         1         0         0         2         0         0         0         3.3         5.0         9.3         2.7         4.1         9.1         6.9         5.5         5.5         5.5         5.5         5.5         5.5         5.5         5.5         5.5         7.0         7.0         1.0         0         0         0         0         0         0         0         0         0         0         0         0         0         0         0         0																			
Completion Pct         48.28% 60.00% 68.42% 63.64% 57.89% 63.64% 78.95% 70.73% 77.78% 62.50%         62.50% </td <td>-</td> <td></td>	-																		
Avg. Gain Per Pass	•	-																	_
Interceptions   0	Completion Pct	48.28%	60.00%	68.42%	63.64%	57.89%			70.73%	77.78%									64.06%
Fumbles / Fum. Lost         3-1         0-0         0-0         1-1         0-0         1-0         2-0         2-1         0-0         2-1           Penalties         7         7         10         10         5         5         3         8         5         3           Penalties         7         7         10         10         5         5         3         8         5         3           Penalties         7         7         10         10         5         5         3         8         5         3           Penalties         55         70         75         98         40         40         29         58         30         35           Punts         6         6         6         5         5         5         5         4         3         5           Gross Punting Average         45.0         50.3         48.8         47.6         54.2         39.4         61.0         42.3         38.7         44.4           Touchbacks         1         0         2         0         1         1         0         0         0         1           Punt Relum Average         36.7																			
Penalties         7         7         10         10         5         5         3         8         5         3           PenaltyYards         55         70         75         98         40         40         29         58         30         35           Punts         6         6         6         5         5         5         5         5         4         3         5           Gross Punting Average         45.0         50.3         48.8         47.6         54.2         39.4         61.0         42.3         38.7         44.4           Touchbacks         1         0         2         0         1         1         0         0         0         1         6           Inside20         3         2         0         0         3         1         3         1         3         1         3         1         1         3         1         1         3         1         1         3         1         1         3         1         1         3         1         1         3         1         1         3         1         1         3         1         1         1         3 </td <td></td> <td></td> <td></td> <td></td> <td></td> <td></td> <td></td> <td></td> <td></td> <td>_</td> <td></td> <td></td> <td></td> <td></td> <td></td> <td></td> <td></td> <td></td> <td></td>										_									
PenaltyYards		-																	
Punts         6         6         5         5         5         5         5         4         3         5           Gross Punting Average         45.0         50.3         48.8         47.6         54.2         39.4         61.0         42.3         38.7         44.4         47.6           Touchbacks         1         0         2         0         1         1         0         0         1         6           Inside20         3         2         0         0         3         1         1         3         1         1         3         1         17           Punts Blocked         0 <td< td=""><td></td><td></td><td></td><td></td><td></td><td></td><td></td><td></td><td></td><td></td><td></td><td></td><td></td><td></td><td></td><td></td><td></td><td></td><td></td></td<>																			
Gross Punting Average         45.0         50.3         48.8         47.6         54.2         39.4         61.0         42.3         38.7         44.4         47.6         61.0         42.3         38.7         44.4         47.6         61.0         61.0         62.3         38.7         44.4         47.6         61.0         62.0         62.0         63.0         63.0         63.0         63.0         63.0         63.0         63.0         63.0         63.0         63.0         63.0         64.0         63.0         60.0																			
Touchbacks         1         0         2         0         1         1         0         0         0         1         1         0         0         0         1         1         0         0         0         1         1         0         0         1         1         3         1         1         3         1         1         3         1         1         3         1         1         1         3         1         1         1         3         1         1         1         3         1         1         1         3         1         1         1         3         1         1         1         3         1         1         1         3         1         1         1         3         1         1         1         3         1         1         1         1         0																			
Inside20         3         2         0         0         3         1         3         1         3         1         3         1         1         3         1         1         3         1         1         3         1         1         3         1         1         1         3         1         1         1         3         1         1         1         3         1         1         1         3         1         1         1         3         1         1         1         0<																			
Punts Blocked         0         41.0         41.																			
Net Punting Average         36.7         44.2         36.0         39.6         48.4         33.8         56.2         40.5         38.7         35.2         41.0           Punt Returns         5         3         2         1         4         5         5         2         2         2         2         31           Punt Return Yards         64         35         15         27         67         56         190         69         14         17         554           Punt Return Avg.         12.8         11.7         7.5         27.0         16.8         11.2         38.0         34.5         7.0         8.5         17.9           Fair Catches         0         1         2         1         0         0         1         1         1         1         1         8           Kickoff Returns         2         2         0         0         1         1         1         1         1         9           Kickoff Return Avg.         33.5         28.5         0.0         0.0         27.0         27.0         72.0         0.0         56.0         35.0         35.0         37.9							0		0	0									
Punt Return Yards         64         35         15         27         67         56         190         69         14         17           Punt Return Avg.         12.8         11.7         7.5         27.0         16.8         11.2         38.0         34.5         7.0         8.5           Fair Catches         0         1         2         1         0         0         1         1         1           Kickoff Returns         2         2         0         0         1         1         1         1           Kickoff Return Yards         67         57         0         0         27         27         72         0         56         35           Kickoff Return Avg.         33.5         28.5         0.0         0.0         27.0         27.0         72.0         0.0         56.0         35.0		36.7	44.2	36.0	39.6	48.4													41.0
Punt Return Avg.         12.8         11.7         7.5         27.0         16.8         11.2         38.0         34.5         7.0         8.5           Fair Catches         0         1         2         1         0         0         1         1         1           Kickoff Returns         2         2         0         0         1         1         1         1           Kickoff Return Yards         67         57         0         0         27         27         72         0         56.0         35.0           Kickoff Return Avg.         33.5         28.5         0.0         0.0         27.0         27.0         72.0         0.0         56.0         35.0																			
Fair Catches         0         1         2         1         0         0         1         2         2         2         0         0         1         1         1         1         1         1         1         2         1         2         1         2         2         2         0         0         1         1         1         1         1         1         2         1         2         1         2         1         2         1         2         2         2         0         0         2         2         2         0         0         2         2         2         0         0         2         2         2         0         0         0         2         7         2         0         56         35         3         3         2         3         3         2																			
Kickoff Returns         2         2         0         0         1         1         1         0         1         1         1         9           Kickoff Return Yards         67         57         0         0         27         27         72         0         56         35         341           Kickoff Return Avg.         33.5         28.5         0.0         0.0         27.0         27.0         72.0         0.0         56.0         35.0         35.0	-																		l .
Kickoff Return Yards         67         57         0         0         27         27         72         0         56         35           Kickoff Return Avg.         33.5         28.5         0.0         0.0         27.0         27.0         72.0         0.0         56.0         35.0           37.9																			
Kickoff Return Avg. 33.5 28.5 0.0 0.0 27.0 27.0 72.0 0.0 56.0 35.0 37.9																			_
		_																	
		25:07	30:03																

			202	4 TENNESSEE TI	TANS GAME-BY-G	AME INDIVIDUAL	LEADERS		
Date	Орр	PASSING YDS.	RUSHING YDS.	RUSHING ATT.	RECEPTIONS	RECEIVING YDS.	TOTAL TACKLES	SACKS	INTERCEPTIONS
Sept 8	@ CHI	W. Levis (127)	T. Pollard (82)	T. Pollard (16)	T. Spears (4)	C. Ridley (50)	A. Hooker, H. Landry, K. Murray (6)	H. Landry, S. Joseph-Day (1)	(none)
Sept 15	NYJ	W. Levis (192)	T. Pollard (62)	T. Pollard (17)	T. Pollard (5)	C. Ridley (77)	E. Jones (9)	H. Landry (2)	(none)
Sept 22	GB	W. Levis (260)	T. Pollard (14)	T. Pollard (6)	D. Hopkins (6)	D. Hopkins (73)	E. Jones (13)	K. Murray (2)	(none)
Sept 30	@ MIA	M. Rudolph (85)	T. Pollard (22)	T. Pollard (88)	D. Hopkins, T. Boyd, T. Pollard, T. Spears (2)	D. Hopkins, T. Boyd (31)	K Murray (9)	S. Joseph, H. Landry (1)	(none)
Oct 13	IND	W. Levis (95)	T. Pollard (93)	T. Pollard (17)	D. Hopkins (4)	D. Hopkins (54)	E. Jones (10)	(none)	A. Hooker (1)
Oct 20	@ BUF	M. Rudolph (215)	T. Pollard (61)	T. Pollard (16)	T. Boyd (5)	C. Okonkwo (50)	K. Murray (7)	A. Key (1)	(none)
Oct 27	@ DET	M. Rudolph (266)	T. Pollard (94)	T. Pollard (20)	C. Ridley (10)	C. Ridley (143)	J. Gibbens (8)	A. Key (2)	(none)
Nov 3	NE	M. Rudolph (240)	T. Pollard (128)	T. Pollard (28)	C. Ridley (5)	C. Ridley (73)	J. Gibbens (14)	A. Key, H. Landry, J. Simmons (1)	A. Hooker (2)
Nov 10	@ LAC	W. Levis (175)	T. Spears (47)	T. Pollard (9)	C. Ridley (5)	C. Ridley (84)	J. Gibbens (15)	(none)	(none)
Nov 17	MIN	W. Levis (295)	W. Levis (18)	T. Pollard (9)	C. Ridley (4)	N. Westbrook-Ikhine (117)	K. Murray (10)	A. Key, K. Murray (1)	(none)
Nov 24	@ HOU								
Dec 1	@ WAS								
Dec 8	JAX								
Dec 15	CIN								
Dec 22	@ IND								
Dec 29	@ JAX								
W18	HOU								

				2024 OPPONEN	TS GAME-BY-GAME	INDIVIDUAL LEA	DERS		
Date	Орр	PASSING YDS.	RUSHING YDS.	RUSHING ATT.	RECEPTIONS	RECEIVING YDS.	TOTAL TACKLES	SACKS	INTERCEPTIONS
Sept 8	@ CHI	CWilliams (93)	D. Swift (30)	D. Swift (10)	D. Moore (5)	D. Moore (36)	T. Edwards (15)	D. Taylor (2)	T. Stevenson, J. Johnson (1)
Sept 15	NYJ	A. Rodgers (176)	B. Hall (62)	B. Hall (14)	B. Hall (7)	G. Wilson (57)	Q. Williams (9)	W. McDonald (3)	B. Echols (1)
Sept 22	GB	M. Willis (202)	M. Willis (73)	J. Jacobs (14)	J. Reed (4)	C. Watson (67)	I. McDuffie (9)	P. Smith, D. Wyatt (2)	J. Alexander, X. McKinney (2)
Sept 30	@ MIA	T. Huntley (96)	T. Huntley (40)	D. Achane (10)	J. Waddle, T. Hill (4)	J. Waddle (36)	J. Brooks (13)	J. Brooks (1)	E. Ogbah (1)
Oct 13	IND	J. Flacco (189)	T. Goodson (51)	T. Sermon (18)	J. Downs (7)	J. Downs (66)	Z. Franklin (9)	(none)	J. Blackmon (1)
Oct 20	@ BUF	J. Allen (323)	R. Davis (41)	J. Cook (12)	K. Shakur (7)	K. Coleman (125)	Do. Williams (10)	A. Epenesa, Da. Jones (1)	D. Hamlin (1)
Oct 27	@ DET	J. Goff (85)	J. Gibbs (137)	J. Gibbs (11)	S. LaPorta (6)	S. LaPorta (48)	J. Campbell (10)	A. Anzalone (1)	K. Joseph, T. Nowaske (1)
Nov 3	NE	D. Maye (206)	D. Maye (95)	R. Stevenson (10)	D. Douglas, H. Henry (7)	H. Henry (56)	J. Tavai (11)	D. Wise (1)	J. Tavai (1)
Nov 10	@ LAC	J. Herbert (164)	G. Edwards (55)	J. Dobbins (15)	W. Dissly (5)	L. McConkey (52)	D. Henley (13)	B. Dupree (2)	(none)
Nov 17	MIN	S.Darnold (246)	A. Jones (39)	A. Jones (15)	J. Jefferson (6)	J. Jefferson (81)	A. Van Ginkel (7)	P. Jones, A. Van Ginkel (2)	H. Smith (1)
Nov 24	@ HOU								
Dec 1	@ WAS								
Dec 8	JAX								
Dec 15	CIN								
Dec 22	@ IND								
Dec 29	@ JAX								

W18

HOU

						2024 TENNE	SSEE TITANS	GAME-BY-GAM	IE STARTERS				
BOLD den	otes	s rookie					OFF	ENSE					
Date		Орр	WR	LT	LG	С	RG	RT	TE/OL	WR/TE	QB	WR/TE	RB
Sept 8	@	CHI	C. Ridley	J. Latham	P. Skoronski	L. Cushenberry III	D. Radunz	N. Petit-Frere	C. Okonkwo	T. Boyd	W. Levis	D. Hopkins	T. Pollard
Sept 15		NYJ	C. Ridley	J. Latham	P. Skoronski	L. Cushenberry III	D. Radunz	N. Petit-Frere	C. Okonkwo	T. Boyd	W. Levis	D. Hopkins	T. Pollard
Sept 22		GB	T. Burks	J. Latham	P. Skoronski	L. Cushenberry III	D. Radunz	N. Petit-Frere	J. Duncan	N. Vannett	W. Levis	J. Whyle	T. Pollard
Sept 30	@	MIA	T. Burks	J. Latham	P. Skoronski	L. Cushenberry III	D. Radunz	N. Petit-Frere	C. Okonkwo	T. Boyd	W. Levis	C. Ridley	T. Pollard
Oct 13		IND	C. Ridley	J. Latham	P. Skoronski	L. Cushenberry III	D. Radunz	L. Watson	J. Whyle	N. Vannett	W. Levis	T. Burks	T. Pollard
Oct 20	@	BUF	C. Ridley	J. Latham	P. Skoronski	L. Cushenberry III	D. Radunz	J. Duncan	J. Whyle	N. Vannett	M. Rudolph	D. Hopkins	T. Pollard
Oct 27	@	DET	C. Ridley	J. Latham	P. Skoronski	L. Cushenberry III	D. Radunz	L. Watson	J. Whyle	N. Vannett	M. Rudolph	N. Westbrook-Ikhine	T. Pollard
Nov 3		NE	C. Ridley	J. Latham	P. Skoronski	L. Cushenberry III	D. Brunskill	L. Watson	C. Okonkwo	B. Oliver	M. Rudolph	N. Westbrook-Ikhine	T. Pollard
Nov 10	@	LAC	C. Ridley	J. Latham	P. Skoronski	D. Brunskill	D. Radunz	L. Watson	N. Vannett	T. Boyd	W. Levis	N. Westbrook-Ikhine	T. Pollard
Nov 17		MIN	C. Ridley	J. Latham	P. Skoronski	D. Brunskill	D. Radunz	N. Petit-Frere	N. Vannett	T. Boyd	W. Levis	C. Okonkwo	T. Pollard
Nov 24	@	HOU											
Dec 1	@	WAS											
Dec 8		JAX											
Dec 15		CIN											
Dec 22	@	IND											
Dec 29	@	JAX											
W18		HOU											

<b>BOLD</b> den	otes rookie					DEF	ENSE					
Date	Орр	DL/S/CB	NT/DE	DT/DL	OLB/DE	ILB	ILB	OLB	СВ	СВ	S	S
Sept 8	@ CHI	S. Joseph-Day	T. Sweat	J. Simmons	A. Key	J. Gibbens	K. Murray Jr.	H. Landry III	C. Awuzie	L. Sneed	Q. Diggs	A. Hooker
Sept 15	NYJ	S. Joseph-Day	T. Sweat	J. Simmons	A. Key	E. Jones	K. Murray Jr.	H. Landry III	C. Awuzie	L. Sneed	Q. Diggs	A. Hooker
Sept 22	GB	J. Adams	T. Sweat	J. Simmons	A. Key	E. Jones	K. Murray Jr.	H. Landry III	C. Awuzie	L. Sneed	Q. Diggs	A. Hooker
Sept 30	@ MIA	K. Coburn	T. Sweat	K. Coburn	A. Key	E. Jones	K. Murray Jr.	H. Landry III	J. Brownlee Jr.	L. Sneed	Q. Diggs	A. Hooker
Oct 13	IND	R. McCreary	T. Sweat	J. Simmons	A. Key	E. Jones	K. Murray Jr.	H. Landry III	J. Brownlee Jr.	L. Sneed	Q. Diggs	A. Hooker
Oct 20	@ BUF	R. McCreary	T. Sweat	J. Simmons	S. Joseph-Day	E. Jones	K. Murray Jr.	H. Landry III	J. Brownlee Jr.	D. Baker Jr.	Q. Diggs	A. Hooker
Oct 27	@ DET	S. Joseph-Day	T. Sweat	J. Simmons	A. Key	J. Gibbens	K. Murray Jr.	H. Landry III	J. Brownlee Jr.	D. Baker Jr.	Q. Diggs	A. Hooker
Nov 3	NE	R. McCreary	S. Joseph-Day	J. Simmons	A. Key	J. Gibbens	K. Murray Jr.	H. Landry III	J. Brownlee Jr.	D. Baker Jr.	Q. Diggs	A. Hooker
Nov 10	@ LAC	R. McCreary	T. Sweat	J. Simmons	A. Key	J. Gibbens	K. Murray Jr.	H. Landry III	J. Brownlee Jr.	D. Baker Jr.	M. Brown	A. Hooker
Nov 17	MIN	S. Joseph-Day	T. Sweat	J. Simmons	A. Key	J. Gibbens	K. Murray Jr.	H. Landry III	J. Brownlee Jr.	D. Baker Jr.	M. Brown	A. Hooker
Nov 24	@ HOU											
Dec 1	@ WAS											
Dec 8	JAX											
Dec 15	CIN											
Dec 22	@ IND											
Dec 29	@ JAX											
W18	HOU											

# 2024 TENNESSEE TITANS INDIVIDUAL GAME-BY-GAME PASSING STATISTICS

							W	ILL LE	VIS (QB	)							
											PASSING	ì					
Date		Opp	W-L	GP / GS	Att	Cmp	Pct	Yds	Yd/Att	TD	TD%	Int	Int%	Lg	Sk	Yds	Rat
Sept 8	@	CHI	L	S	32	19	59.4	127	4.0	1	3.1	2	6.3	22	3	23	52.5
Sept 15		NYJ	L	S	28	19	67.9	192	6.9	1	3.6	1	3.6	40t	4	22	84.2
Sept 22		GB	L	S	34	26	76.5	260	7.6	2	5.9	2	5.9	29	8	56	92.8
Sept 30	@	MIA	W	S	4	3	75.0	25	6.3	0	0.0	1	25.0	16	0	0	51.0
Oct 13		IND	L	S	27	16	59.3	95	3.5	1	3.7	1	3.7	23	0	0	63.0
Oct 20	@	BUF	L	IA	0	0	-	0	-	0	-	0	-	0	0	0	-
Oct 27	@	DET	L	IA	0	0	-	0	-	0	-	0	-	0	0	0	-
Nov 3		NE	W	IA	0	0	-	0	-	0	-	0	-	0	0	0	-
Nov 10	@	LAC	L	S	23	18	78.3	175	7.6	2	8.7	0	0.0	41t	7	18	127.4
Nov 17		MIN	L	S	31	17	54.8	295	9.5	1	3.2	1	3.2	98t	5	34	84.7
Nov 24	@	HOU	0	0	0	0	-	0	-	0	-	0	-	0	0	0	-
Dec 1	@	WAS	0	0	0	0	-	0	-	0	-	0	-	0	0	0	-
Dec 8		JAX	0	0	0	0	-	0	-	0	-	0	-	0	0	0	-
Dec 15		CIN	0	0	0	0	-	0	-	0	-	0	-	0	0	0	-
Dec 22	@	IND	0	0	0	0	-	0	-	0	-	0	-	0	0	0	-
Dec 29	@	JAX	0	0	0	0	-	0	-	0	-	0	-	0	0	0	-
W18		HOU	0	0	0	0	-	0	-	0	-	0	-	0	0	0	-
2024 Totals	s		2-8	7 / 7	179	118	65.9	1,169	6.5	8	4.5	8	4.5	98t	27	153	80.5

							MAS	ON RUI	DOLPH (	(QB)							
											PASSING	;					
Date		Opp	W-L	GP/GS	Att	Cmp	Pct	Yds	Yd/Att	TD	TD%	Int	Int%	Lg	Sk	Yds	Rat
Sept 8	@	CHI	L	DNP	0	0	-	0	-	0	-	0	-	0	0	0	-
Sept 15		NYJ	L	DNP	0	0	-	0	-	0	-	0	-	0	0	0	-
Sept 22		GB	L	DNP	0	0	-	0	-	0	-	0	-	0	0	0	-
Sept 30	@	MIA	W	р	17	9	52.9	85	5.0	0	0.0	0	0.0	27	1	8	67.0
Oct 13		IND	L	DNP	0	0	-	0	-	0	-	0	-	0	0	0	-
Oct 20	@	BUF	L	S	40	25	62.5	215	5.4	1	2.5	1	2.5	26	3	15	74.5
Oct 27	@	DET	L	S	38	22	57.9	266	7.0	1	2.6	2	5.3	47	1	8	66.3
Nov 3		NE	W	S	33	20	60.6	240	7.3	2	6.1	1	3.0	25	1	7	90.5
Nov 10	@	LAC	L	DNP	0	0	-	0	-	0	-	0	-	0	0	0	-
Nov 17		MIN	L	DNP	0	0	-	0	-	0	-	0	-	0	0	0	-
Nov 24	@	HOU	0	0	0	0	-	0	-	0	-	0	-	0	0	0	-
Dec 1	@	WAS	0	0	0	0	-	0	-	0	-	0	-	0	0	0	-
Dec 8		JAX	0	0	0	0	-	0	-	0	-	0	-	0	0	0	-
Dec 15		CIN	0	0	0	0	-	0	-	0	-	0	-	0	0	0	-
Dec 22	@	IND	0	0	0	0	-	0	-	0	-	0	-	0	0	0	-
Dec 29	@	JAX	0	0	0	0	-	0	-	0	-	0	-	0	0	0	-
W18		HOU	0	0	0	0	-	0	-	0	-	0	-	0	0	0	-
2024 Totals	5		2-8	4 / 3	128	76	59.4	806	6.3	4	3.1	4	3.1	47	6	38	75.2

Other passers: (none)

### 2024 TENNESSEE TITANS INDIVIDUAL GAME-BY-GAME RUSHING STATISTICS

			<b>JULIUS C</b>	HESTN	UT (RB	)						TONY P	OLLAF	RD (RB)			
					F	RUSHING	}							F	RUSHING	}	
Date		Opp	GP/GS	Att	Yds	Avg	Lg	TD	Date		Opp	GP/GS	Att	Yds	Avg	Lg	TD
Sept 8	@	CHI	р	0	0	-	0	0	Sept 8	@	CHI	S	16	82	5.1	26t	1
Sept 15		NYJ	р	0	0	-	0	0	Sept 15		NYJ	S	17	62	3.6	15	0
Sept 22		GB	р	0	0	-	0	0	Sept 22		GB	S	6	14	2.3	4	0
Sept 30	@	MIA	р	0	0	-	0	0	Sept 30	@	MIA	S	22	88	4.0	41	1
Oct 13		IND	р	1	2	2.0	2	0	Oct 13		IND	S	17	93	5.5	23	1
Oct 20	@	BUF	р	3	15	5.0	8	0	Oct 20	@	BUF	S	16	61	3.8	14	0
Oct 27	@	DET	р	7	32	4.6	9	0	Oct 27	@	DET	S	20	94	4.7	17	0
Nov 3		NE	р	5	22	4.4	12	0	Nov 3		NE	S	28	128	4.6	32	0
Nov 10	@	LAC	р	0	0	-	0	0	Nov 10	@	LAC	S	9	44	4.9	15	0
Nov 17		MIN	р	0	0	-	0	0	Nov 17		MIN	S	9	15	1.7	4	0
Nov 24	@	HOU	0	0	0	-	0	0	Nov 24	@	HOU	0	0	0	-	0	0
Dec 1	@	WAS	0	0	0	-	0	0	Dec 1	@	WAS	0	0	0	-	0	0
Dec 8		JAX	0	0	0	-	0	0	Dec 8		JAX	0	0	0	-	0	0
Dec 15		CIN	0	0	0	-	0	0	Dec 15		CIN	0	0	0	-	0	0
Dec 22	@	IND	0	0	0	-	0	0	Dec 22	@	IND	0	0	0	-	0	0
Dec 29	@	JAX	0	0	0	-	0	0	Dec 29	@	JAX	0	0	0	-	0	0
W18		HOU	0	0	0	-	0	0	W18		HOU	0	0	0	-	0	0
2024 Totals			10 / 0	16	71	4.4	12	0	2024 Totals	S		10 / 10	160	681	4.3	41	3

			TYJAE	SPEAR	S (RB)							WILL	LEVIS	(QB)			
					F	RUSHING	3							F	RUSHING	;	
Date		Opp	GP/GS	Att	Yds	Avg	Lg	TD	Date		Opp	GP/GS	Att	Yds	Avg	Lg	TD
Sept 8	@	CHI	р	4	21	5.3	11	0	Sept 8	@	CHI	S	4	36	9.0	15	0
Sept 15		NYJ	р	6	20	3.3	7	0	Sept 15		NYJ	S	4	38	9.5	21	0
Sept 22		GB	р	2	7	3.5	6	0	Sept 22		GB	S	3	12	4.0	8	0
Sept 30	@	MIA	р	15	39	2.6	9	1	Sept 30	@	MIA	S	2	5	2.5	3	0
Oct 13		IND	р	6	27	4.5	10	0	Oct 13		IND	S	3	15	5.0	7	0
Oct 20	@	BUF	IA	0	0	-	0	0	Oct 20	@	BUF	IA	0	0	-	0	0
Oct 27	@	DET	IA	0	0	-	0	0	Oct 27	@	DET	IA	0	0	-	0	0
Nov 3		NE	IA	0	0	-	0	0	Nov 3		NE	IA	0	0	-	0	0
Nov 10	@	LAC	р	7	47	6.7	19	0	Nov 10	@	LAC	S	5	41	8.2	12	0
Nov 17		MIN	р	3	0	0.0	4	0	Nov 17		MIN	S	7	18	2.6	10	0
Nov 24	@	HOU	0	0	0	-	0	0	Nov 24	@	HOU	0	0	0	-	0	0
Dec 1	@	WAS	0	0	0	-	0	0	Dec 1	@	WAS	0	0	0	-	0	0
Dec 8		JAX	0	0	0	-	0	0	Dec 8		JAX	0	0	0	-	0	0
Dec 15		CIN	0	0	0	-	0	0	Dec 15		CIN	0	0	0	-	0	0
Dec 22	@	IND	0	0	0	-	0	0	Dec 22	@	IND	0	0	0	-	0	0
Dec 29	@	JAX	0	0	0	-	0	0	Dec 29	@	JAX	0	0	0	-	0	0
W18		HOU	0	0	0	-	0	0	W18		HOU	0	0	0	-	0	0
2024 Totals			7 / 0	43	161	3.7	19	1	2024 Totals	s		7 / 7	28	165	5.9	21	0

Other rushers: T. Boyd (1 att, 3 yds) T. Burks (2 att., 1 yd), J. Jackson (1 att, -5 yds), C. Ridley (4 atts., 32 yds, 1 TD), M. Rudolph (13 atts., 61 yds, 1 TD)

### 2024 TENNESSEE TITANS INDIVIDUAL GAME-BY-GAME RECEIVING STATISTICS TYLER BOYD (WR) TREYLON BURKS (WR) RECEIVING RECEIVING GP / GS Avg Date GP / GS TD Date Орр Nο νdς TD Орр Nο γdς Avg Lg Sept 8 CHI 3 18 6.0 0 Sept 8 CHI 2 2.0 0 s 2 26 13.0 17 Λ Λ Λ Λ Λ Sept 15 NYJ Sept 15 NY.I 20 Sept 22 GB 3 33 11.0 0 Sept 22 GB S 9 9.0 9 0 р @ 2 27 MIA S 13 MIA S 31 15.5 0 Sept 30 @ 13 13.0 0 Sept 30 8 0 10.0 10 Oct 13 IND S 3 19 6.3 Oct 13 IND 10 0 Oct 20 ര BLIE р 5 43 8.6 12 Λ Oct 20 ര BLIE Λ Λ Λ Λ Λ Oct 27 DET 3 14 4.7 5 0 Oct 27 DET 0 0 0 0 0 Nov 3 NE 0 0 0 0 Nov 3 NE 0 0 Nov 10 @ LAC S 0 0 0 0 Nov 10 LAC 0 0 0 0 0 17.0 34 30 0 0 Nov 17 MIN S 2 0 Nov 17 MIN 0 0 0 @ HOU Nov 24 0 0 0 0 0 Nov 24 HOU 0 0 0 0 0 Dec 1 @ WAS 0 n 0 0 0 Dec 1 @ WAS n 0 0 0 Ω Dec 8 JAX 0 0 0 0 0 Dec 8 JAX 0 0 0 0 0 Dec 15 CIN 0 0 Dec 15 CIN 0 0 0 0 0 0 Dec 22 IND 0 0 0 Dec 22 IND 0 0 Dec 29 @ .IAX n 0 0 0 Ω Dec 29 @ .IAX Ω 0 O Ω Ω W18 HOU 0 0 0 0 0 W18 HOU 0 0 0 0 0 2024 Totals 10 / 6 23 218 9.5 30 0 2024 Totals 2 8.5 13 0 4 JULIUS CHESTNUT (RB) JOSHUA KELLEY (RB) RECEIVING RECEIVING Date Opp GP / GS No Yds Avg Lg TD Date Opp GP / GS Nο Yds Avg Lg TD Sept 8 CHI 0 0 0 0 Sept 8 CHI Sept 15 NYJ 0 Sept 15 NYJ Sept 22 GB 0 0 0 0 Sept 22 GB р MIA @ MIA Sept 30 @ Sept 30 0 0 0 0 IND IND Oct 13 р 0 0 0 0 Oct 13 Oct 20 @ BLIE q 9.0 q Λ Oct 20 ര BLIE PS Λ Λ Λ Oct 27 @ DET 0 0 0 Oct 27 @ DET DNP 0 0 0 0 0 NE 0 0 0 Nov 3 NE 0 0 0 Nov 3 р LAC Nov 10 LAC ΙA Nov 10 0 0 0 0 0 0 р 0 0 MIN MIN Nov 17 0 0 0 0 Nov 17 IA 0 0 0 0 @ HOLL @ HOU Nov 24 0 0 Λ 0 0 Nov 24 0 0 0 0 0 Dec 1 @ WAS 0 Λ Λ 0 0 Dec 1 @ WAS 0 0 0 0 JAX 0 0 JAX 0 0 0 0 Dec 8 0 0 0 Dec 8 0 Dec 15 CIN 0 0 0 0 0 Dec 15 CIN 0 0 0 0 0 Dec 22 IND 0 0 0 0 Dec 22 IND 0 0 0 0 0 0 @ JAX Dec 29 @ JAX 0 0 0 0 0 Dec 29 0 0 0 0 0 HOU W18 HOU W18 0 0 0 0 0 0 0 2024 Totals 10 / 0 9.0 9 0 2024 Totals 1 / 0 0 0 JHA'QUAN JACKSON (WR) DAVID MARTIN-ROBINSON (TE) RECEIVING RECEIVING Date Opp GP / GS Nο Yds TD Date Opp GP / GS No Yds Avg TD Avg Sept 8 СН 0 0 Sept 8 CHI 0 0 IΑ 0 0 Sept 15 0 0 0 Sept 15 0 0 р GB GB IA Sept 22 0 0 0 0 Sept 22 0 0 0 0 р Sept 30 @ MIA 0 0 0 Λ Sept 30 @ MIA IA 0 Ω Ω Ω IND Oct 13 IND 0 0 -0 0 Oct 13 IA 0 0 0 0 Oct 20 @ BUF 0 0 0 Oct 20 @ BUF IΑ 0 0 0 0 0 @ DET DET Oct 27 0 Oct 27 р NE 8 8.0 0 NE IΑ 0 0 0 0 Nov 3 8 Nov 3 @ LAC Nov 10 LAC IA Nov 10 0 0 0 0 0 0 р 0 0 Nov 17 MIN 0 0 0 0 Nov 17 MIN IA 0 0 0 0 Nov 24 HOU 0 0 0 0 0 Nov 24 HOU 0 0 0 0 0 Dec 1 @ WAS 0 0 Dec 1 @ WAS 0 0 JAX JAX Dec 8 0 0 0 0 Dec 8 0 0 0 0 Dec 15 CIN 0 0 0 0 Dec 15 CIN 0 0 0 0 0 Dec 22 @ IND 0 0 0 0 0 Dec 22 @ IND 0 0 0 0 0 Dec 29 @ JAX 0 n Λ 0 ٥ Dec 29 @ JAX n 0 n 0 0 W18 HOU W18 HOU 0 0 0 0 2024 Totals 8.0 2024 Totals 0 0 10 / 0 8 0 / 0 1 CHIG OKONKWO (TE) **BRYCE OLIVER** (WR) RECEIVING RECEIVING Date GP/GS No Yds TD Date GP/GS No Yds TD Opp Орр Avg CHI 17t Sept 8 15 7.5 Sept 8 CHI 0 Sept 15 NYJ S 3 16 5.3 8 0 Sept 15 NYJ PS 0 0 0 0 Sept 22 GB PS Sept 22 GB 2 15 7.5 8 0 0 0 0 0 MIA MIA PS Sept 30 S 1 5 5.0 5 0 Sept 30 @ 0 0 0 Ω Oct 13 IND 3 6 2.0 5 0 Oct 13 IND PS 0 0 0 0 Oct 20 BUF 50 12.5 26 Oct 20 **a** BUF PS 0 0 0 0 Oct 27 DET 7.0 18 Oct 27 @ DE1 0 0 3 38 12.7 21 Nov 3 0 Nov 3 NE S 0 NE S 0 0 0 11.5 Nov 10 @ LAC 1 14 14.0 14 0 Nov 10 @ LAC 2 23 19 0 Nov 17 MIN S 2 19 9.5 12 0 Nov 17 MIN 33 33.0 33 0 Nov 24 @ HOU 0 0 0 Nov 24 @ HOU 0 0 0 0 0 WAS WAS 0 Dec 1 0 0 0 0 0 Dec 1 0 0 0 0 Dec 8 JAX 0 0 0 0 0 Dec 8 JAX 0 0 0 0 CIN CIN 0 0 0 0 Dec 15 0 0 0 0 Dec 15 0 0 Dec 22 @ IND 0 0 0 0 0 Dec 22 @ IND 0 0 0 0 0 0 Dec 29 @ JAX 0 0 0 0 **Dec 29** @ JAX 0 0 0 0 W18 HOU W18 HOU 0 0 0 2024 Totals 10 / 23 192 8.3 26 2024 Totals 18.7 33 0

### 2024 TENNESSEE TITANS INDIVIDUAL GAME-BY-GAME RECEIVING STATISTICS CALVIN RIDLEY (WR) TONY POLLARD (RB) RECEIVING RECEIVING GP / GS Avg TD Date GP / GS TD Date Орр Nο νdς Lg Орр Nο γdς Avg Lg Sept 8 CHI 3 12 4 0 0 Sept 8 CHI 3 50 16.7 0 Sept 15 NY.I s 5 40 8 N 22 Λ Sept 15 NY.I s 4 77 193 4∩ŧ GB S 12 GB 9 9 Sept 22 3 15 5.0 0 Sept 22 9.0 0 р Sept 30 @ MIA S 2 20 10.0 Sept 30 @ MIA 5.0 5 0 16 0 S 5 IND IND Oct 13 S 3 Oct 13 0 -5 -1.7 1 0 S 0 0 0 Oct 20 @ BLIE S 2 4 2 0 2 Λ Oct 20 @ BUF S 3 42 14 0 33 Λ 0 Oct 27 @ DET S 3 23 7.7 17 0 Oct 27 @ DET S 10 143 14.3 47 Nov 3 NE S 26 8.7 12 Nov 3 NE 5 73 14.6 25 0 @ LAC Nov 10 S 4 19 4.8 15 0 Nov 10 @ LAC S 5 84 16.8 41t 2 MIN MIN S 2 14 7.0 10 Nov 17 4 58 14.5 21 0 Nov 17 0 S @ HOU Nov 24 @ HOU 0 0 0 0 0 Nov 24 0 0 0 0 0 Dec 1 @ WAS 0 n 0 0 Λ Dec 1 @ WAS 0 0 0 0 Dec 8 JAX 0 0 0 0 0 Dec 8 JAX 0 0 0 0 0 CIN CIN 0 0 Dec 15 0 0 Dec 15 Dec 22 @ IND 0 0 0 Dec 22 IND 0 0 0 0 0 0 0 @ JAX Dec 29 @ JAX Dec 29 0 0 0 0 0 0 0 0 0 0 W18 HOU HOU W18 0 0 0 0 0 0 0 0 2024 Totals 10 / 10 30 168 5.6 22 0 2024 Totals 10 / 9 36 541 15.0 47 3 TYJAE SPEARS (RB) NICK WESTBROOK-IKHINE (WR) RECEIVING Date Opp GP / GS No Yds TD Date Opp GP / GS No Yds TD Avg Avg La Sept 8 @ CHI g 4 11 2.8 5 0 Sept 8 @ CHI р 0 0 0 0 Sept 15 NYJ 2 11 5.5 6 0 Sept 15 NYJ p 0 0 0 0 Sept 22 GB 4 54 13.5 29 0 Sept 22 GB 0 0 0 0 Sept 30 MIA 2 0 0.0 5 0 Sept 30 MIA 0 0 0 0 р р IND 0 0 Oct 13 IND 9.0 Oct 13 0 0 9 9t р @ BUE BUF Oct 20 IA 0 Oct 20 @ 10 5.0 6 0 -0 Ω 2 1 Oct 27 @ DFT IA n 0 0 0 Oct 27 @ DET S 2 39 19.5 34 Nov 3 NF IΑ 0 0 0 0 Nov 3 NE S 5 50 10.0 14 1 Nov 10 LAC 1.3 Nov 10 @ LAC s 3 31 10.3 13 0 р Nov 17 MIN 2 4.0 5 Nov 17 MIN 2 117 58.5 98t р р @ HOU Nov 24 @ HOU 0 0 Nov 24 0 0 0 0 0 0 0 0 WAS Dec 1 WAS 0 0 Dec 1 @ 0 0 0 0 Ω @ 0 0 0 Dec 8 JAX 0 Λ Λ 0 0 Dec 8 JAX 0 0 0 0 0 Dec 15 CIN 0 0 0 0 0 Dec 15 CIN 0 0 0 0 0 @ IND @ IND 0 Dec 22 0 Dec 22 0 Dec 29 @ JAX 0 0 0 0 0 Dec 29 @ JAX 0 0 0 0 0 W18 W18 HOU HOU 0 0 0 0 0 0 0 0 0 0 2024 Totals 7 / 0 17 88 5.2 29 n 2024 Totals 10 / 3 15 256 17 1 981 5 NICK VANNET JOSH WHYLE (TE) (TE) RECEIVING RECEIVING GP/GS TD Date GP/GS TD Date Opp No Yds Avg Opp No Yds Avg Sept 8 CHI CHI Sept 8 0 0 0 0 Sept 15 NYJ 2 13 6.5 12 0 Sept 15 NYJ 0 0 0 0 Sept 22 GB S 4 43 10.8 23 0 Sept 22 GB S 2 9 4.5 8 1 Sept 30 @ MIA 5 5.0 5 Sept 30 @ MIA 0 0 0 IND S 2 2.0 2 IND 0 0 Oct 13 1 0 Oct 13 0 0 BUF 3 34 Oct 20 @ BUF 4 25 6.3 0 Oct 20 S 11.3 12 0 S 11 @ DET Oct 27 @ DET S 2 33 16.5 33 0 Oct 27 S 0 0 0 0 Nov 3 NE р 12 12.0 12 0 Nov 3 NE S 2 33 16.5 24 Nov 10 LAC 0 0 0 Nov 10 @ LAC S 0 0 0 0 Nov 17 MIN 6.0 Nov 17 MIN 6.0 0 Nov 24 @ HOU Nov 24 @ HOU 0 0 0 0 0 Dec 1 @ WAS 0 0 Dec 1 @ WAS 0 0 0 0 0 0 0 0 JAX Dec 8 JAX 0 0 Dec 8 0 0 0 0 0 0 0 0 Dec 15 CIN 0 n 0 0 0 Dec 15 CIN 0 0 n 0 0 Dec 22 IND 0 0 0 0 0 Dec 22 @ IND 0 0 0 0 0 Dec 29 JAX 0 0 Dec 29 @ JAX 0 0 W18 HOU W18 HOU 0 0 0 0 0 0

2024 Totals

10 / 7

11

7.6

24

2

Other receivers:(none)

2024 Totals

10 / 4

15

148

9.9

33

0

# 2024 TENNESSEE TITANS INDIVIDUAL GAME-BY-GAME PUNTING

					R۱	AN ST	ONEH	DUSE (	P)					
									PUNTING					
Date		Орр	GP/GS	No.	Yds	Avg	Ret	Yds	R Avg	ТВ	ln	Lg	Blk	Net
Sept 8	@	CHI	р	5	268	53.6	5	64	12.8	0	1	59	1	34.0
Sept 15		NYJ	р	4	226	56.5	3	35	11.7	0	1	63	1	38.2
Sept 22		GB	р	4	187	46.8	2	15	7.5	0	1	57	0	43.0
Sept 30	@	MIA	р	5	209	41.8	1	27	27.0	1	2	64	0	32.4
Oct 13		IND	р	5	289	57.8	4	67	16.8	1	0	75	0	40.4
Oct 20	@	BUF	р	5	266	53.2	5	56	11.2	0	0	62	0	42.0
Oct 27	@	DET	р	6	296	49.3	5	190	38.0	0	2	62	0	17.7
Nov 3		NE	р	5	233	46.6	2	69	34.5	1	2	58	0	28.8
Nov 10	@	LAC	р	4	214	53.5	2	14	7.0	0	3	58	0	50.0
Nov 17		MIN	р	5	241	48.2	2	17	8.5	1	1	62	0	40.8
Nov 24	@	HOU	0	0	0	-	0	0	-	0	0	0	0	-
Dec 1	@	WAS	0	0	0	-	0	0	-	0	0	0	0	-
Dec 8		JAX	0	0	0	-	0	0	-	0	0	0	0	-
Dec 15		CIN	0	0	0	-	0	0	-	0	0	0	0	-
Dec 22	@	IND	0	0	0	-	0	0	-	0	0	0	0	-
Dec 29	@	JAX	0	0	0	-	0	0	-	0	0	0	0	-
W18		HOU	0	0	0	-	0	0	-	0	0	0	0	-
2024 Tota	als		10 / 0	48	2,429	50.6	31	554	17.9	4	13	75	2	35.9

Other Punters: (none)

# 2024 INDIVIDUAL GAME-BY-GAME PUNT AND KICKOFF RETURNS

					IO'AHI	ΙΔΝ.ΙΔ	CKSON	(WR)						
							ETURNS	<u> </u>			KICKO	OFF RET	IIRNS	
Date		Opp	GP/GS	No	FC	Yds	Avg	Lg	TD	No	Yds	Avg	Lg	TD
Sept 8	@	CHI	р	4	1	30	7.5	12	0	5	127	25.4	30	0
Sept 15		NYJ	p	5	1	37	7.4	18	0	1	30	30.0	30	0
Sept 22		GB	р	2	0	24	12.0	13	0	3	84	28.0	33	0
Sept 30	@	MIA	p	3	0	40	13.3	17	0	0	0	-	0	0
Oct 13		IND	p	2	0	9	4.5	11	0	0	0	-	0	0
Oct 20	@	BUF	p	2	0	8	4.0	8	0	2	55	27.5	34	0
Oct 27	@	DET	р	3	1	24	8.0	11	0	1	29	29.0	29	0
Nov 3		NE	р	1	0	7	7.0	7	0	2	47	23.5	24	0
Nov 10	@	LAC	р	0	2	0	-	0	0	1	27	27.0	27	0
Nov 17		MIN	р	2	0	26	13.0	20	0	0	0	-	0	0
Nov 24	@	HOU	0	0	0	0	-	0	0	0	0	-	0	0
Dec 1	@	WAS	0	0	0	0	-	0	0	0	0	-	0	0
Dec 8		JAX	0	0	0	0	-	0	0	0	0	-	0	0
Dec 15		CIN	0	0	0	0	-	0	0	0	0	-	0	0
Dec 22	@	IND	0	0	0	0	-	0	0	0	0	-	0	0
Dec 29	@	JAX	0	0	0	0	-	0	0	0	0	-	0	0
W18		HOU	0	0	0	0	-	0	0	0	0	-	0	0
2024 Totals			10 / 0	24	5	205	8.5	20	0	15	399	26.6	34	0
							ARS (R							
							ETURNS					OFF RET	URNS	
Date		Орр	GP/GS	No	FC	Yds	Avg	Lg	TD	No	Yds	Avg	Lg	TD
Sept 8	@	CHI	р	0	0	0	-	0	0	0	0	-	0	0
Sept 15		NYJ	р	0	0	0	-	0	0	1	22	22.0	22	0
Sept 22	_	GB	р	0	0	0	-	0	0	0	0	-	0	0
Sept 30	@	MIA	р	0	0	0	-	0	0	0	0	-	0	0
Oct 13	_	IND	р	0	0	0	-	0	0	0	0	-	0	0
Oct 20	@	BUF	IA	0	0	0	•	0	0	0	0	•	0	0
Oct 27	@	DET	IA	0	0	0	-	0	0	0	0	-	0	0
Nov 3		NE	IA	0	0	0	-	0	0	0	0	•	0	0
Nov 10	@	LAC	р	0	0	0	-	0	0	0	0	-	0	0
Nov 17		MIN	р	0	0	0	•	0	0	0	0	•	0	0
Nov 24	@	HOU	0	0	0	0	-	0	0	0	0	-	0	0
Dec 1	@	WAS	0	0	0	0	-	0	0	0	0	-	0	0
Dec 8		JAX	0	0	0	0	-	0	0	0	0	-	0	0
Dec 15		CIN	0	0	0	0	-	0	0	0	0	-	0	0
Dec 22	@	IND	0	0	0	0	-	0	0	0	0	-	0	0
Dec 29	@	JAX	0	0	0	0	-	0	0	0	0	-	0	0
W18		HOU	0	0	0	0	-	0	0	0	0	-	0	0
2024 Totals		/4 1	7 / 0	0	0	0	-	0	0	1	22	22.0	22	0

Other returners: T. Burks (1 KO ret., 21 yds), J. Chestnut (3 KO ret., 83 yds)

							TF	RE AVI	ERY (C	B)									
				TA	CKLES						INT	ERCEP	TIONS			FUN	IBLES		
Date		Opp	GP / GS	Tot	Solo	Asst	Sk	Yds	QBP	TFL	No	Yds	Lg	TD	PD	FF	FR	Yds	SpT
Sept 8	@	CHI	PS	0	0	0	0.0	0.0	0	0	0	0	0	0	0	0	0	0	0
Sept 15		NYJ	PS	0	0	0	0.0	0.0	0	0	0	0	0	0	0	0	0	0	0
Sept 22		GB	PS	0	0	0	0.0	0.0	0	0	0	0	0	0	0	0	0	0	0
Sept 30	@	MIA	р	0	0	0	0.0	0.0	0	0	0	0	0	0	0	0	0	0	0
Oct 13		IND	р	0	0	0	0.0	0.0	0	0	0	0	0	0	0	0	0	0	1
Oct 20	@	BUF	р	0	0	0	0.0	0.0	0	0	0	0	0	0	0	0	0	0	0
Oct 27	@	DET	р	0	0	0	0.0	0.0	0	0	0	0	0	0	0	0	0	0	0
Nov 3		NE	IA	0	0	0	0.0	0.0	0	0	0	0	0	0	0	0	0	0	0
Nov 10	@	LAC	р	0	0	0	0.0	0.0	0	0	0	0	0	0	0	0	0	0	1
Nov 17		MIN	р	0	0	0	0.0	0.0	0	0	0	0	0	0	0	0	0	0	0
Nov 24	@	HOU	0	0	0	0	0.0	0.0	0	0	0	0	0	0	0	0	0	0	0
Dec 1	@	WAS	0	0	0	0	0.0	0.0	0	0	0	0	0	0	0	0	0	0	0
Dec 8		JAX	0	0	0	0	0.0	0.0	0	0	0	0	0	0	0	0	0	0	0
Dec 15		CIN	0	0	0	0	0.0	0.0	0	0	0	0	0	0	0	0	0	0	0
Dec 22	@	IND	0	0	0	0	0.0	0.0	0	0	0	0	0	0	0	0	0	0	0
Dec 29	@	JAX	0	0	0	0	0.0	0.0	0	0	0	0	0	0	0	0	0	0	0
W18		HOU	0	0	0	0	0.0	0.0	0	0	0	0	0	0	0	0	0	0	0
2024 Totals	s		6 / 0	0	0	0	0.0	0.0	0	0	0	0	0	0	0	0	0	0	2

								(	CHID	OBE A	WUZII	(CB)	)								
						TAC	KLES						INT	ERCEP	TIONS			FUN	IBLES		
Date		Орр	GI	P / G	S	Tot	Solo	Asst	Sk	Yds	QBP	TFL	No	Yds	Lg	TD	PD	FF	FR	Yds	SpT
Sept 8	@	CHI		S		1	1	0	0.0	0.0	0	0	0	0	0	0	0	0	0	0	0
Sept 15		NYJ		S		2	2	0	0.0	0.0	0	0	0	0	0	0	0	0	0	0	0
Sept 22		GB		S		1	0	1	0.0	0.0	0	0	0	0	0	0	0	0	0	0	0
Sept 30	@	MIA		IR		0	0	0	0.0	0.0	0	0	0	0	0	0	0	0	0	0	0
Oct 13		IND		0		0	0	0	0.0	0.0	0	0	0	0	0	0	0	0	0	0	0
Oct 20	@	BUF		0		0	0	0	0.0	0.0	0	0	0	0	0	0	0	0	0	0	0
Oct 27	@	DET		0		0	0	0	0.0	0.0	0	0	0	0	0	0	0	0	0	0	0
Nov 3		NE		0		0	0	0	0.0	0.0	0	0	0	0	0	0	0	0	0	0	0
Nov 10	@	LAC		0		0	0	0	0.0	0.0	0	0	0	0	0	0	0	0	0	0	0
Nov 17		MIN		0		0	0	0	0.0	0.0	0	0	0	0	0	0	0	0	0	0	0
Nov 24	@	HOU		0		0	0	0	0.0	0.0	0	0	0	0	0	0	0	0	0	0	0
Dec 1	@	WAS		0		0	0	0	0.0	0.0	0	0	0	0	0	0	0	0	0	0	0
Dec 8		JAX		0		0	0	0	0.0	0.0	0	0	0	0	0	0	0	0	0	0	0
Dec 15		CIN		0		0	0	0	0.0	0.0	0	0	0	0	0	0	0	0	0	0	0
Dec 22	@	IND		0		0	0	0	0.0	0.0	0	0	0	0	0	0	0	0	0	0	0
Dec 29	@	JAX		0		0	0	0	0.0	0.0	0	0	0	0	0	0	0	0	0	0	0
W18		HOU		0		0	0	0	0.0	0.0	0	0	0	0	0	0	0	0	0	0	0
2024 Totals			3	1	3	4	3	1	0.0	0.0	0	0	0	0	0	0	0	0	0	0	0

								JERO	OME B	AKER	(LB)									
					TAC	CKLES						INT	ERCEP	TIONS			FUN	IBLES		
Date	Op	p G	P/C	SS	Tot	Solo	Asst	Sk	Yds	QBP	TFL	No	Yds	Lg	TD	PD	FF	FR	Yds	SpT
Oct 27	@ DE	Т	IA		0	0	0	0.0	0.0	0	0	0	0	0	0	0	0	0	0	0
Nov 3	NE		DNF	•	0	0	0	0.0	0.0	0	0	0	0	0	0	0	0	0	0	0
Nov 10	@ LA	0	DNF	•	0	0	0	0.0	0.0	0	0	0	0	0	0	0	0	0	0	0
Nov 17	IIM	١	р		8	4	4	0.0	0.0	1	0	0	0	0	0	0	0	0	0	0
Nov 24	@ HC	U	0		0	0	0	0.0	0.0	0	0	0	0	0	0	0	0	0	0	0
Dec 1	@ WA	S	0		0	0	0	0.0	0.0	0	0	0	0	0	0	0	0	0	0	0
Dec 8	JAX	<	0		0	0	0	0.0	0.0	0	0	0	0	0	0	0	0	0	0	0
Dec 15	CIN	1	0		0	0	0	0.0	0.0	0	0	0	0	0	0	0	0	0	0	0
Dec 22	@ INE	)	0		0	0	0	0.0	0.0	0	0	0	0	0	0	0	0	0	0	0
Dec 29	@ JA	<	0		0	0	0	0.0	0.0	0	0	0	0	0	0	0	0	0	0	0
W18	HO	U	0		0	0	0	0.0	0.0	0	0	0	0	0	0	0	0	0	0	0
2024 Totals		1	1	0	8	4	4	0.0	0.0	1	0	0	0	0	0	0	0	0	0	0

						D/	ARRE	LL BA	KER .	JR. (C	B)								
				TAG	CKLES						INT	ERCEP	TIONS			FUN	/BLES		
Date		Opp	GP / GS	Tot	Solo	Asst	Sk	Yds	QBP	TFL	No	Yds	Lg	TD	PD	FF	FR	Yds	SpT
Sept 8	@	CHI	р	0	0	0	0.0	0.0	0	0	0	0	0	0	0	0	0	0	1
Sept 15		NYJ	р	0	0	0	0.0	0.0	0	0	0	0	0	0	0	0	0	0	2
Sept 22		GB	р	0	0	0	0.0	0.0	0	0	0	0	0	0	0	0	0	0	0
Sept 30	@	MIA	р	3	2	1	0.0	0.0	0	0	0	0	0	0	0	0	0	0	0
Oct 13		IND	р	0	0	0	0.0	0.0	0	0	0	0	0	0	0	0	0	0	1
Oct 20	@	BUF	S	5	5	0	0.0	0.0	0	0	0	0	0	0	0	0	0	0	1
Oct 27	@	DET	S	1	1	0	0.0	0.0	0	0	0	0	0	0	1	0	0	0	0
Nov 3		NE	S	4	4	0	0.0	0.0	0	1	0	0	0	0	0	0	0	0	0
Nov 10	@	LAC	S	1	0	1	0.0	0.0	0	0	0	0	0	0	1	0	0	0	0
Nov 17		MIN	S	4	3	1	0.0	0.0	0	0	0	0	0	0	2	0	0	0	0
Nov 24	@	HOU	0	0	0	0	0.0	0.0	0	0	0	0	0	0	0	0	0	0	0
Dec 1	@	WAS	0	0	0	0	0.0	0.0	0	0	0	0	0	0	0	0	0	0	0
Dec 8		JAX	0	0	0	0	0.0	0.0	0	0	0	0	0	0	0	0	0	0	0
Dec 15		CIN	0	0	0	0	0.0	0.0	0	0	0	0	0	0	0	0	0	0	0
Dec 22	@	IND	0	0	0	0	0.0	0.0	0	0	0	0	0	0	0	0	0	0	0
Dec 29	@	JAX	0	0	0	0	0.0	0.0	0	0	0	0	0	0	0	0	0	0	0
W18		HOU	0	0	0	0	0.0	0.0	0	0	0	0	0	0	0	0	0	0	0
2024 Total	e		10 / 5	18	15	3	0.0	0.0	0	1	0	0	0	0	4	0	0	0	5

						JA	RVIS	BROW	NLEE	JR. (	CB)								
				TAG	CKLES					, ,		ERCEP	TIONS			FUN	IBLES		
Date		Орр	GP / GS	Tot	Solo	Asst	Sk	Yds	QBP	TFL	No	Yds	Lg	TD	PD	FF	FR	Yds	SpT
Sept 8	@	CHI	р	2	2	0	0.0	0.0	0	1	0	0	0	0	0	0	0	0	0
Sept 15		NYJ	р	1	1	0	0.0	0.0	0	0	0	0	0	0	0	0	0	0	1
Sept 22		GB	р	2	2	0	0.0	0.0	1	1	0	0	0	0	0	0	0	0	0
Sept 30	@	MIA	S	5	4	1	0.0	0.0	0	0	0	0	0	0	0	0	0	0	0
Oct 13		IND	S	2	2	0	0.0	0.0	0	0	0	0	0	0	2	0	0	0	0
Oct 20	@	BUF	S	6	5	1	0.0	0.0	0	0	0	0	0	0	2	0	0	0	0
Oct 27	@	DET	S	5	1	4	0.0	0.0	0	1	0	0	0	0	0	0	0	0	0
Nov 3		NE	S	7	6	1	0.0	0.0	0	0	0	0	0	0	1	0	0	0	0
Nov 10	@	LAC	S	5	4	1	0.0	0.0	0	1	0	0	0	0	0	0	0	0	0
Nov 17		MIN	S	2	1	1	0.0	0.0	1	0	0	0	0	0	0	0	0	0	0
Nov 24	@	HOU	0	0	0	0	0.0	0.0	0	0	0	0	0	0	0	0	0	0	0
Dec 1	@	WAS	0	0	0	0	0.0	0.0	0	0	0	0	0	0	0	0	0	0	0
Dec 8		JAX	0	0	0	0	0.0	0.0	0	0	0	0	0	0	0	0	0	0	0
Dec 15		CIN	0	0	0	0	0.0	0.0	0	0	0	0	0	0	0	0	0	0	0
Dec 22	@	IND	0	0	0	0	0.0	0.0	0	0	0	0	0	0	0	0	0	0	0
Dec 29	@	JAX	0	0	0	0	0.0	0.0	0	0	0	0	0	0	0	0	0	0	0
W18		HOU	0	0	0	0	0.0	0.0	0	0	0	0	0	0	0	0	0	0	0
2024 Totals	s		10 / 7	37	28	9	0.0	0.0	2	4	0	0	0	0	5	0	0	0	1

							MI	KE BR	ROWN	(S)									
				TAC	CKLES						INTE	ERCEP	TIONS			FUN	MBLES		
Date		Opp	GP / GS	Tot	Solo	Asst	Sk	Yds	QBP	TFL	No	Yds	Lg	TD	PD	FF	FR	Yds	SpT
Sept 8	@	CHI	р	0	0	0	0.0	0.0	0	0	0	0	0	0	0	0	0	0	1
Sept 15		NYJ	р	0	0	0	0.0	0.0	0	0	0	0	0	0	0	0	0	0	2
Sept 22		GB	р	0	0	0	0.0	0.0	0	0	0	0	0	0	0	0	0	0	0
Sept 30	@	MIA	р	0	0	0	0.0	0.0	0	0	0	0	0	0	0	0	0	0	0
Oct 13		IND	р	0	0	0	0.0	0.0	0	0	0	0	0	0	0	0	0	0	2
Oct 20	@	BUF	р	1	0	1	0.0	0.0	0	0	0	0	0	0	0	0	0	0	1
Oct 27	@	DET	р	0	0	0	0.0	0.0	0	0	0	0	0	0	0	0	0	0	1
Nov 3		NE	р	7	3	4	0.0	0.0	1	0	0	0	0	0	1	0	0	0	0
Nov 10	@	LAC	S	8	5	3	0.0	0.0	0	0	0	0	0	0	0	0	0	0	0
Nov 17		MIN	S	2	1	1	0.0	0.0	0	0	0	0	0	0	0	0	0	0	1
Nov 24	@	HOU	0	0	0	0	0.0	0.0	0	0	0	0	0	0	0	0	0	0	0
Dec 1	@	WAS	0	0	0	0	0.0	0.0	0	0	0	0	0	0	0	0	0	0	0
Dec 8		JAX	0	0	0	0	0.0	0.0	0	0	0	0	0	0	0	0	0	0	0
Dec 15		CIN	0	0	0	0	0.0	0.0	0	0	0	0	0	0	0	0	0	0	0
Dec 22	@	IND	0	0	0	0	0.0	0.0	0	0	0	0	0	0	0	0	0	0	0
Dec 29	@	JAX	0	0	0	0	0.0	0.0	0	0	0	0	0	0	0	0	0	0	0
W18		HOU	0	0	0	0	0.0	0.0	0	0	0	0	0	0	0	0	0	0	0
2024 Totals			10 / 2	18	9	9	0.0	0.0	1	0	0	0	0	0	1	0	0	0	8

						K	EON	DRE C	OBUR	N (DI	_)								
				TAG	CKLES						INT	ERCEP'	TIONS			FUN	MBLES		
Date		Орр	GP/GS	Tot	Solo	Asst	Sk	Yds	QBP	TFL	No	Yds	Lg	TD	PD	FF	FR	Yds	SpT
Sept 8	@	CHI	р	1	0	1	0.0	0.0	1	0	0	0	0	0	0	0	0	0	0
Sept 15		NYJ	р	0	0	0	0.0	0.0	0	0	0	0	0	0	0	0	0	0	0
Sept 22		GB	р	1	0	1	0.0	0.0	0	0	0	0	0	0	0	0	0	0	0
Sept 30	@	MIA	S	0	0	0	0.0	0.0	0	0	0	0	0	0	0	0	0	0	0
Oct 13		IND	IA	0	0	0	0.0	0.0	0	0	0	0	0	0	0	0	0	0	0
Oct 20	@	BUF	IA	0	0	0	0.0	0.0	0	0	0	0	0	0	0	0	0	0	0
Oct 27	@	DET	р	0	0	0	0.0	0.0	0	0	0	0	0	0	0	0	0	0	0
Nov 3		NE	р	0	0	0	0.0	0.0	0	0	0	0	0	0	0	0	0	0	0
Nov 10	@	LAC	р	1	1	0	0.0	0.0	0	0	0	0	0	0	0	0	0	0	0
Nov 17		MIN	р	1	1	0	0.0	0.0	0	0	0	0	0	0	0	0	0	0	0
Nov 24	@	HOU	0	0	0	0	0.0	0.0	0	0	0	0	0	0	0	0	0	0	0
Dec 1	@	WAS	0	0	0	0	0.0	0.0	0	0	0	0	0	0	0	0	0	0	0
Dec 8		JAX	0	0	0	0	0.0	0.0	0	0	0	0	0	0	0	0	0	0	0
Dec 15		CIN	0	0	0	0	0.0	0.0	0	0	0	0	0	0	0	0	0	0	0
Dec 22	@	IND	0	0	0	0	0.0	0.0	0	0	0	0	0	0	0	0	0	0	0
Dec 29	@	JAX	0	0	0	0	0.0	0.0	0	0	0	0	0	0	0	0	0	0	0
W18		HOU	0	0	0	0	0.0	0.0	0	0	0	0	0	0	0	0	0	0	0
2024 Totals			8 / 1	4	2	2	0.0	0.0	1	0	0	0	0	0	0	0	0	0	0

								QUA	NDRE	DIGG	S (S)									
					TAC	KLES						INTE	RCEP	TIONS			FUN	IBLES		
Date		Орр	GP.	/ GS	Tot	Solo	Asst	Sk	Yds	QBP	TFL	No	Yds	Lg	TD	PD	FF	FR	Yds	SpT
Sept 8	@	CHI	;	S	4	3	1	0.0	0.0	0	0	0	0	0	0	0	0	0	0	0
Sept 15		NYJ		S	5	4	1	0.0	0.0	0	0	0	0	0	0	0	0	0	0	0
Sept 22		GB		S	8	7	1	0.0	0.0	0	0	0	0	0	0	0	0	0	0	0
Sept 30	@	MIA		S	4	4	0	0.0	0.0	0	0	0	0	0	0	0	0	0	0	0
Oct 13		IND	;	S	6	6	0	0.0	0.0	0	0	0	0	0	0	0	0	0	0	0
Oct 20	@	BUF	;	S	5	4	1	0.0	0.0	0	0	0	0	0	0	0	0	0	0	0
Oct 27	@	DET	;	S	7	5	2	0.0	0.0	0	0	0	0	0	0	0	0	0	0	0
Nov 3		NE	;	S	3	2	1	0.0	0.0	0	0	0	0	0	0	0	0	0	0	0
Nov 10	@	LAC	-	0	0	0	0	0.0	0.0	0	0	0	0	0	0	0	0	0	0	0
Nov 17		MIN		0	0	0	0	0.0	0.0	0	0	0	0	0	0	0	0	0	0	0
Nov 24	@	HOU		0	0	0	0	0.0	0.0	0	0	0	0	0	0	0	0	0	0	0
Dec 1	@	WAS		0	0	0	0	0.0	0.0	0	0	0	0	0	0	0	0	0	0	0
Dec 8		JAX	-	0	0	0	0	0.0	0.0	0	0	0	0	0	0	0	0	0	0	0
Dec 15		CIN		0	0	0	0	0.0	0.0	0	0	0	0	0	0	0	0	0	0	0
Dec 22	@	IND		0	0	0	0	0.0	0.0	0	0	0	0	0	0	0	0	0	0	0
Dec 29	@	JAX	(	0	0	0	0	0.0	0.0	0	0	0	0	0	0	0	0	0	0	0
W18		HOU		0	0	0	0	0.0	0.0	0	0	0	0	0	0	0	0	0	0	0
2024 Totals			8	/ 8	42	35	7	0.0	0.0	0	0	0	0	0	0	0	0	0	0	0

							A	LI GAY	Æ (OL	В)									
				TAG	CKLES						INT	ERCEP	TIONS			FUN	IBLES	·	
Date		Орр	GP/GS	Tot	Solo	Asst	Sk	Yds	QBP	TFL	No	Yds	Lg	TD	PD	FF	FR	Yds	SpT
Sept 8	@	CHI	IA	0	0	0	0.0	0.0	0	0	0	0	0	0	0	0	0	0	0
Sept 15		NYJ	р	0	0	0	0.0	0.0	0	0	0	0	0	0	0	0	0	0	0
Sept 22		GB	р	1	1	0	0.0	0.0	0	0	0	0	0	0	0	0	0	0	0
Sept 30	@	MIA	IA	0	0	0	0.0	0.0	0	0	0	0	0	0	0	0	0	0	0
Oct 13		IND	р	1	1	0	0.0	0.0	0	0	0	0	0	0	0	0	0	0	0
Oct 20	@	BUF	р	1	1	0	0.0	0.0	0	0	0	0	0	0	0	0	0	0	0
Oct 27	@	DET	р	0	0	0	0.0	0.0	0	0	0	0	0	0	0	0	0	0	0
Nov 3		NE	р	0	0	0	0.0	0.0	0	0	0	0	0	0	0	0	0	0	0
Nov 10	@	LAC	р	0	0	0	0.0	0.0	1	0	0	0	0	0	0	0	0	0	0
Nov 17		MIN	р	2	2	0	0.0	0.0	0	1	0	0	0	0	0	0	0	0	0
Nov 24	@	HOU	0	0	0	0	0.0	0.0	0	0	0	0	0	0	0	0	0	0	0
Dec 1	@	WAS	0	0	0	0	0.0	0.0	0	0	0	0	0	0	0	0	0	0	0
Dec 8		JAX	0	0	0	0	0.0	0.0	0	0	0	0	0	0	0	0	0	0	0
Dec 15		CIN	0	0	0	0	0.0	0.0	0	0	0	0	0	0	0	0	0	0	0
Dec 22	@	IND	0	0	0	0	0.0	0.0	0	0	0	0	0	0	0	0	0	0	0
Dec 29	@	JAX	0	0	0	0	0.0	0.0	0	0	0	0	0	0	0	0	0	0	0
W18		HOU	0	0	0	0	0.0	0.0	0	0	0	0	0	0	0	0	0	0	0
2024 Totals	s		8 / 0	5	5	0	0.0	0.0	1	1	0	0	0	0	0	0	0	0	0

							JAC	K GIB	BENS	(LB)									
				TAC	CKLES						INT	RCEP	TIONS			FUN	MBLES		
Date		Орр	GP/GS	Tot	Solo	Asst	Sk	Yds	QBP	TFL	No	Yds	Lg	TD	PD	FF	FR	Yds	SpT
Sept 8	@	CHI	S	3	1	2	0.0	0.0	2	0	0	0	0	0	0	0	0	0	1
Sept 15		NYJ	р	0	0	0	0.0	0.0	0	0	0	0	0	0	0	0	0	0	1
Sept 22		GB	р	0	0	0	0.0	0.0	0	0	0	0	0	0	0	0	0	0	1
Sept 30	@	MIA	р	0	0	0	0.0	0.0	0	0	0	0	0	0	0	0	0	0	0
Oct 13		IND	р	0	0	0	0.0	0.0	0	0	0	0	0	0	0	0	0	0	0
Oct 20	@	BUF	р	1	1	0	0.0	0.0	0	0	0	0	0	0	0	0	0	0	0
Oct 27	@	DET	S	8	4	4	0.0	0.0	1	0	0	0	0	0	0	0	0	0	0
Nov 3		NE	S	14	4	10	0.5	3.0	1	2	0	0	0	0	0	0	0	0	0
Nov 10	@	LAC	S	15	10	5	0.0	0.0	1	0	0	0	0	0	0	0	0	0	0
Nov 17		MIN	S	0	0	0	0.0	0.0	0	0	0	0	0	0	0	0	0	0	0
Nov 24	@	HOU	0	0	0	0	0.0	0.0	0	0	0	0	0	0	0	0	0	0	0
Dec 1	@	WAS	0	0	0	0	0.0	0.0	0	0	0	0	0	0	0	0	0	0	0
Dec 8		JAX	0	0	0	0	0.0	0.0	0	0	0	0	0	0	0	0	0	0	0
Dec 15		CIN	0	0	0	0	0.0	0.0	0	0	0	0	0	0	0	0	0	0	0
Dec 22	@	IND	0	0	0	0	0.0	0.0	0	0	0	0	0	0	0	0	0	0	0
Dec 29	@	JAX	0	0	0	0	0.0	0.0	0	0	0	0	0	0	0	0	0	0	0
W18		HOU	0	0	0	0	0.0	0.0	0	0	0	0	0	0	0	0	0	0	0
2024 Totals			10 / 5	41	20	21	0.5	3.0	5	2	0	0	0	0	0	0	0	0	3

						J	AYLE	N HAI	RRELL	(OLE	3)								
				TAG	CKLES						INT	ERCEP	TIONS			FUN	MBLES		
Date		Opp	GP/GS	Tot	Solo	Asst	Sk	Yds	QBP	TFL	No	Yds	Lg	TD	PD	FF	FR	Yds	SpT
Sept 8	@	CHI	р	0	0	0	0.0	0.0	0	0	0	0	0	0	0	0	0	0	1
Sept 15		NYJ	р	1	0	1	0.0	0.0	0	0	0	0	0	0	0	0	0	0	0
Sept 22		GB	р	1	0	1	0.0	0.0	0	0	0	0	0	0	0	0	0	0	1
Sept 30	@	MIA	р	0	0	0	0.0	0.0	0	0	0	0	0	0	0	0	0	0	0
Oct 13		IND	р	0	0	0	0.0	0.0	0	0	0	0	0	0	0	0	0	0	0
Oct 20	@	BUF	р	1	1	0	0.0	0.0	0	1	0	0	0	0	0	0	0	0	0
Oct 27	@	DET	р	0	0	0	0.0	0.0	1	0	0	0	0	0	0	0	0	0	1
Nov 3		NE	р	1	0	1	0.0	0.0	0	0	0	0	0	0	0	0	0	0	0
Nov 10	@	LAC	р	2	2	0	0.0	0.0	0	1	0	0	0	0	0	0	0	0	0
Nov 17		MIN	р	1	0	1	0.0	0.0	0	0	0	0	0	0	0	0	0	0	0
Nov 24	@	HOU	0	0	0	0	0.0	0.0	0	0	0	0	0	0	0	0	0	0	0
Dec 1	@	WAS	0	0	0	0	0.0	0.0	0	0	0	0	0	0	0	0	0	0	0
Dec 8		JAX	0	0	0	0	0.0	0.0	0	0	0	0	0	0	0	0	0	0	0
Dec 15		CIN	0	0	0	0	0.0	0.0	0	0	0	0	0	0	0	0	0	0	0
Dec 22	@	IND	0	0	0	0	0.0	0.0	0	0	0	0	0	0	0	0	0	0	0
Dec 29	@	JAX	0	0	0	0	0.0	0.0	0	0	0	0	0	0	0	0	0	0	0
W18		HOU	0	0	0	0	0.0	0.0	0	0	0	0	0	0	0	0	0	0	0
2024 Totals			10 / 0	7	3	4	0.0	0.0	1	2	0	0	0	0	0	0	0	0	3

							AM/	ANI HO	OKER	R (S)									
				TAG	CKLES						INT	RCEP	TIONS			FUN	IBLES		
Date		Орр	GP/GS	Tot	Solo	Asst	Sk	Yds	QBP	TFL	No	Yds	Lg	TD	PD	FF	FR	Yds	SpT
Sept 8	@	CHI	S	6	5	1	0.0	0.0	1	0	0	0	0	0	2	1	0	0	0
Sept 15		NYJ	S	3	3	0	0.0	0.0	1	0	0	0	0	0	0	0	0	0	0
Sept 22		GB	S	5	3	2	0.0	0.0	1	2	0	0	0	0	0	0	0	0	0
Sept 30	@	MIA	S	5	3	2	0.0	0.0	0	0	0	0	0	0	1	0	0	0	0
Oct 13		IND	S	6	4	2	0.0	0.0	1	1	1	30	30	0	1	0	0	0	0
Oct 20	@	BUF	S	3	2	1	0.0	0.0	1	1	0	0	0	0	0	1	0	0	0
Oct 27	@	DET	S	6	4	2	0.0	0.0	0	0	0	0	0	0	0	0	0	0	1
Nov 3		NE	S	5	2	3	0.0	0.0	1	0	2	19	17	0	3	0	0	0	0
Nov 10	@	LAC	S	4	3	1	0.0	0.0	0	0	0	0	0	0	0	0	0	0	0
Nov 17		MIN	S	5	3	2	0.0	0.0	0	0	0	0	0	0	0	0	0	0	0
Nov 24	@	HOU	0	0	0	0	0.0	0.0	0	0	0	0	0	0	0	0	0	0	0
Dec 1	@	WAS	0	0	0	0	0.0	0.0	0	0	0	0	0	0	0	0	0	0	0
Dec 8		JAX	0	0	0	0	0.0	0.0	0	0	0	0	0	0	0	0	0	0	0
Dec 15		CIN	0	0	0	0	0.0	0.0	0	0	0	0	0	0	0	0	0	0	0
Dec 22	@	IND	0	0	0	0	0.0	0.0	0	0	0	0	0	0	0	0	0	0	0
Dec 29	@	JAX	0	0	0	0	0.0	0.0	0	0	0	0	0	0	0	0	0	0	0
W18		HOU	0	0	0	0	0.0	0.0	0	0	0	0	0	0	0	0	0	0	0
2024 Totals	s		10 / 10	48	32	16	0.0	0.0	6	4	3	49	30	0	7	2	0	0	1

						SEB	ASTI	AN JO	SEPH	-DAY	(DL)								
				TAG	CKLES						<u> </u>	ERCEP	TIONS			FUN	IBLES		
Date		Opp	GP / GS	Tot	Solo	Asst	Sk	Yds	QBP	TFL	No	Yds	Lg	TD	PD	FF	FR	Yds	SpT
Sept 8	@	CHI	S	3	2	1	1.0	19.0	2	2	0	0	0	0	1	0	0	0	0
Sept 15		NYJ	S	2	1	1	0.0	0.0	0	0	0	0	0	0	0	0	0	0	0
Sept 22		GB	р	1	0	1	0.0	0.0	0	0	0	0	0	0	0	0	0	0	0
Sept 30	@	MIA	S	6	3	3	1.0	10.0	3	1	0	0	0	0	0	0	0	0	0
Oct 13		IND	р	2	0	2	0.0	0.0	1	0	0	0	0	0	0	0	0	0	0
Oct 20	@	BUF	S	1	0	1	0.0	0.0	2	0	0	0	0	0	0	0	0	0	0
Oct 27	@	DET	S	4	3	1	0.0	0.0	1	0	0	0	0	0	0	0	0	0	0
Nov 3		NE	S	2	0	2	0.5	3.0	3	0	0	0	0	0	0	0	0	0	0
Nov 10	@	LAC	р	3	1	2	0.0	0.0	0	0	0	0	0	0	0	0	0	0	0
Nov 17		MIN	S	1	1	0	0.0	0.0	0	0	0	0	0	0	0	0	0	0	0
Nov 24	@	HOU	0	0	0	0	0.0	0.0	0	0	0	0	0	0	0	0	0	0	0
Dec 1	@	WAS	0	0	0	0	0.0	0.0	0	0	0	0	0	0	0	0	0	0	0
Dec 8		JAX	0	0	0	0	0.0	0.0	0	0	0	0	0	0	0	0	0	0	0
Dec 15		CIN	0	0	0	0	0.0	0.0	0	0	0	0	0	0	0	0	0	0	0
Dec 22	@	IND	0	0	0	0	0.0	0.0	0	0	0	0	0	0	0	0	0	0	0
Dec 29	@	JAX	0	0	0	0	0.0	0.0	0	0	0	0	0	0	0	0	0	0	0
W18		HOU	0	0	0	0	0.0	0.0	0	0	0	0	0	0	0	0	0	0	0
2024 Total	ls		10 / 7	25	11	14	2.5	32.0	12	3	0	0	0	0	1	0	0	0	0

							AR	DEN K	EY (O	LB)									
				TAG	CKLES						INT	ERCEP	TIONS			FUN	IBLES		
Date		Opp	GP / GS	Tot	Solo	Asst	Sk	Yds	QBP	TFL	No	Yds	Lg	TD	PD	FF	FR	Yds	SpT
Sept 8	@	CHI	S	0	0	0	0.0	0.0	1	0	0	0	0	0	1	0	0	0	0
Sept 15		NYJ	S	4	3	1	0.0	0.0	1	0	0	0	0	0	0	0	0	0	0
Sept 22		GB	S	3	2	1	0.0	0.0	5	0	0	0	0	0	0	0	0	0	0
Sept 30	@	MIA	S	1	1	0	0.0	0.0	2	1	0	0	0	0	0	0	1	0	0
Oct 13		IND	S	1	0	1	0.0	0.0	2	0	0	0	0	0	0	0	0	0	0
Oct 20	@	BUF	р	2	2	0	1.0	8.0	3	2	0	0	0	0	0	0	0	0	0
Oct 27	@	DET	S	6	3	3	2.0	9.0	4	2	0	0	0	0	0	1	0	0	0
Nov 3		NE	S	2	2	0	1.0	4.0	5	2	0	0	0	0	0	1	0	0	0
Nov 10	@	LAC	S	2	2	0	0.0	0.0	1	1	0	0	0	0	0	0	0	0	0
Nov 17		MIN	S	5	5	0	1.0	9.0	4	2	0	0	0	0	0	0	0	0	0
Nov 24	@	HOU	0	0	0	0	0.0	0.0	0	0	0	0	0	0	0	0	0	0	0
Dec 1	@	WAS	0	0	0	0	0.0	0.0	0	0	0	0	0	0	0	0	0	0	0
Dec 8		JAX	0	0	0	0	0.0	0.0	0	0	0	0	0	0	0	0	0	0	0
Dec 15		CIN	0	0	0	0	0.0	0.0	0	0	0	0	0	0	0	0	0	0	0
Dec 22	@	IND	0	0	0	0	0.0	0.0	0	0	0	0	0	0	0	0	0	0	0
Dec 29	@	JAX	0	0	0	0	0.0	0.0	0	0	0	0	0	0	0	0	0	0	0
W18		HOU	0	0	0	0	0.0	0.0	0	0	0	0	0	0	0	0	0	0	0
2024 Totals	s		10 / 9	26	20	6	5.0	30.0	28	10	0	0	0	0	1	2	1	0	0

							JAM	IES LY	(NCH	(DL)									
				TAG	CKLES						INT	ERCEP	TIONS			FUN	<b>IBLES</b>		
Date		Орр	GP/GS	Tot	Solo	Asst	Sk	Yds	QBP	TFL	No	Yds	Lg	TD	PD	FF	FR	Yds	SpT
Sept 8	@	CHI	р	0	0	0	0.0	0.0	1	0	0	0	0	0	0	0	0	0	0
Sept 15		NYJ	р	0	0	0	0.0	0.0	1	0	0	0	0	0	0	0	0	0	0
Sept 22		GB	р	0	0	0	0.0	0.0	0	0	0	0	0	0	0	0	0	0	0
Sept 30	@	MIA	р	4	0	4	0.0	0.0	0	0	0	0	0	0	0	0	0	0	0
Oct 13		IND	р	0	0	0	0.0	0.0	0	0	0	0	0	0	0	0	0	0	0
Oct 20	@	BUF	р	2	1	1	0.0	0.0	0	1	0	0	0	0	0	0	0	0	0
Oct 27	@	DET	р	0	0	0	0.0	0.0	0	0	0	0	0	0	0	0	0	0	0
Nov 3		NE	р	1	0	1	0.0	0.0	1	0	0	0	0	0	1	0	0	0	0
Nov 10	@	LAC	р	0	0	0	0.0	0.0	0	0	0	0	0	0	0	0	0	0	0
Nov 17		MIN	р	1	0	1	0.0	0.0	0	0	0	0	0	0	0	0	0	0	0
Nov 24	@	HOU	0	0	0	0	0.0	0.0	0	0	0	0	0	0	0	0	0	0	0
Dec 1	@	WAS	0	0	0	0	0.0	0.0	0	0	0	0	0	0	0	0	0	0	0
Dec 8		JAX	0	0	0	0	0.0	0.0	0	0	0	0	0	0	0	0	0	0	0
Dec 15		CIN	0	0	0	0	0.0	0.0	0	0	0	0	0	0	0	0	0	0	0
Dec 22	@	IND	0	0	0	0	0.0	0.0	0	0	0	0	0	0	0	0	0	0	0
Dec 29	@	JAX	0	0	0	0	0.0	0.0	0	0	0	0	0	0	0	0	0	0	0
W18		HOU	0	0	0	0	0.0	0.0	0	0	0	0	0	0	0	0	0	0	0
2024 Total	e		10 / 0	8	1	7	0.0	0.0	3	1	0	0	0	0	1	0	0	0	0

						H	AROL	D LAN	IDRY I	II (OL	B)								
				TAC	CKLES						INT	ERCEP	TIONS			FUN	IBLES		
Date		Opp	GP / GS	Tot	Solo	Asst	Sk	Yds	QBP	TFL	No	Yds	Lg	TD	PD	FF	FR	Yds	SpT
Sept 8	@	CHI	S	6	3	3	1.0	10.0	3	1	0	0	0	0	0	0	0	0	0
Sept 15		NYJ	S	3	2	1	2.0	12.0	4	2	0	0	0	0	2	0	0	0	0
Sept 22		GB	S	4	3	1	0.0	0.0	2	0	0	0	0	0	0	0	0	0	0
Sept 30	@	MIA	S	5	1	4	1.0	8.0	3	1	0	0	0	0	0	0	0	0	0
Oct 13		IND	S	7	5	2	0.0	0.0	3	2	0	0	0	0	0	0	0	0	0
Oct 20	@	BUF	S	4	1	3	0.0	0.0	3	1	0	0	0	0	1	0	0	0	0
Oct 27	@	DET	S	2	0	2	0.0	0.0	0	0	0	0	0	0	0	0	0	0	0
Nov 3		NE	S	5	4	1	1.0	4.0	6	2	0	0	0	0	1	0	0	0	0
Nov 10	@	LAC	S	5	3	2	0.0	0.0	2	0	0	0	0	0	0	0	0	0	0
Nov 17		MIN	S	6	2	4	0.0	0.0	1	0	0	0	0	0	0	0	0	0	0
Nov 24	@	HOU	0	0	0	0	0.0	0.0	0	0	0	0	0	0	0	0	0	0	0
Dec 1	@	WAS	0	0	0	0	0.0	0.0	0	0	0	0	0	0	0	0	0	0	0
Dec 8		JAX	0	0	0	0	0.0	0.0	0	0	0	0	0	0	0	0	0	0	0
Dec 15		CIN	0	0	0	0	0.0	0.0	0	0	0	0	0	0	0	0	0	0	0
Dec 22	@	IND	0	0	0	0	0.0	0.0	0	0	0	0	0	0	0	0	0	0	0
Dec 29	@	JAX	0	0	0	0	0.0	0.0	0	0	0	0	0	0	0	0	0	0	0
W18		HOU	0	0	0	0	0.0	0.0	0	0	0	0	0	0	0	0	0	0	0
2024 Totals	3		10 / 10	47	24	23	5.0	34.0	27	9	0	0	0	0	4	0	0	0	0

						R	OGE	R MCC	CREAR	Y (CE	3)								
				TAG	CKLES						INT	ERCEP	TIONS			FUN	IBLES		
Date		Opp	GP / GS	Tot	Solo	Asst	Sk	Yds	QBP	TFL	No	Yds	Lg	TD	PD	FF	FR	Yds	SpT
Sept 8	@	CHI	р	5	4	1	0.0	0.0	0	3	0	0	0	0	0	0	0	0	0
Sept 15		NYJ	р	3	3	0	0.0	0.0	1	1	0	0	0	0	0	0	0	0	0
Sept 22		GB	р	2	2	0	0.0	0.0	0	0	0	0	0	0	0	0	0	0	0
Sept 30	@	MIA	р	1	1	0	0.0	0.0	0	0	0	0	0	0	0	0	0	0	0
Oct 13		IND	S	4	2	2	0.0	0.0	0	0	0	0	0	0	0	0	0	0	0
Oct 20	@	BUF	S	0	0	0	0.0	0.0	0	0	0	0	0	0	0	0	0	0	0
Oct 27	@	DET	р	3	3	0	1.0	13.0	1	2	0	0	0	0	0	0	0	0	0
Nov 3		NE	S	3	3	0	0.0	0.0	0	1	0	0	0	0	0	0	0	0	0
Nov 10	@	LAC	S	3	3	0	0.0	0.0	0	1	0	0	0	0	1	0	0	0	0
Nov 17		MIN	р	4	4	0	0.0	0.0	0	1	0	0	0	0	0	0	0	0	0
Nov 24	@	HOU	0	0	0	0	0.0	0.0	0	0	0	0	0	0	0	0	0	0	0
Dec 1	@	WAS	0	0	0	0	0.0	0.0	0	0	0	0	0	0	0	0	0	0	0
Dec 8		JAX	0	0	0	0	0.0	0.0	0	0	0	0	0	0	0	0	0	0	0
Dec 15		CIN	0	0	0	0	0.0	0.0	0	0	0	0	0	0	0	0	0	0	0
Dec 22	@	IND	0	0	0	0	0.0	0.0	0	0	0	0	0	0	0	0	0	0	0
Dec 29	@	JAX	0	0	0	0	0.0	0.0	0	0	0	0	0	0	0	0	0	0	0
W18		HOU	0	0	0	0	0.0	0.0	0	0	0	0	0	0	0	0	0	0	0
2024 Total	s		10 / 4	28	25	3	1.0	13.0	2	9	0	0	0	0	1	0	0	0	0

						KE	NNET	н ми	RRAY	JR. (	LB)								
				TAC	CKLES						INTE	ERCEP	TIONS			FUN	IBLES		
Date		Орр	GP / GS	Tot	Solo	Asst	Sk	Yds	QBP	TFL	No	Yds	Lg	TD	PD	FF	FR	Yds	SpT
Sept 8	@	CHI	S	6	3	3	0.0	0.0	0	0	0	0	0	0	0	0	0	0	0
Sept 15		NYJ	S	8	5	3	0.0	0.0	1	1	0	0	0	0	0	0	0	0	0
Sept 22		GB	S	8	5	3	2.0	10.0	2	1	0	0	0	0	0	0	0	0	0
Sept 30	@	MIA	S	9	6	3	0.0	0.0	2	1	0	0	0	0	0	0	0	0	0
Oct 13		IND	S	8	6	2	0.0	0.0	0	1	0	0	0	0	0	0	0	0	0
Oct 20	@	BUF	S	7	4	3	0.0	0.0	0	0	0	0	0	0	0	0	0	0	0
Oct 27	@	DET	S	1	0	1	0.0	0.0	1	0	0	0	0	0	0	0	0	0	0
Nov 3		NE	S	6	3	3	0.0	0.0	1	0	0	0	0	0	0	0	0	0	0
Nov 10	@	LAC	S	6	3	3	0.0	0.0	0	0	0	0	0	0	0	0	0	0	0
Nov 17		MIN	S	10	5	5	1.0	1.0	1	1	0	0	0	0	0	0	0	0	0
Nov 24	@	HOU	0	0	0	0	0.0	0.0	0	0	0	0	0	0	0	0	0	0	0
Dec 1	@	WAS	0	0	0	0	0.0	0.0	0	0	0	0	0	0	0	0	0	0	0
Dec 8		JAX	0	0	0	0	0.0	0.0	0	0	0	0	0	0	0	0	0	0	0
Dec 15		CIN	0	0	0	0	0.0	0.0	0	0	0	0	0	0	0	0	0	0	0
Dec 22	@	IND	0	0	0	0	0.0	0.0	0	0	0	0	0	0	0	0	0	0	0
Dec 29	@	JAX	0	0	0	0	0.0	0.0	0	0	0	0	0	0	0	0	0	0	0
W18		HOU	0	0	0	0	0.0	0.0	0	0	0	0	0	0	0	0	0	0	0
2024 Totals			10 / 10	69	40	29	3.0	11.0	8	5	0	0	0	0	0	0	0	0	0

									OTI	S REE	SE IV	(LB)									
						TAC	KLES						INTE	ERCEP	TIONS			FUN	<b>IBLES</b>		
Date		Орр	G	P / G	s	Tot	Solo	Asst	Sk	Yds	QBP	TFL	No	Yds	Lg	TD	PD	FF	FR	Yds	SpT
Sept 8	@	CHI		IA		0	0	0	0.0	0.0	0	0	0	0	0	0	0	0	0	0	0
Sept 15		NYJ		р		0	0	0	0.0	0.0	0	0	0	0	0	0	0	0	0	0	0
Sept 22		GB		р		0	0	0	0.0	0.0	0	0	0	0	0	0	0	0	0	0	0
Sept 30	@	MIA		р		0	0	0	0.0	0.0	0	0	0	0	0	0	0	0	0	0	0
Oct 13		IND		р		0	0	0	0.0	0.0	0	0	0	0	0	0	0	0	0	0	1
Oct 20	@	BUF		р		0	0	0	0.0	0.0	0	0	0	0	0	0	0	0	0	0	0
Oct 27	@	DET		р		0	0	0	0.0	0.0	0	0	0	0	0	0	0	0	0	0	0
Nov 3		NE		р		0	0	0	0.0	0.0	0	0	0	0	0	0	0	0	0	0	0
Nov 10	@	LAC		р		0	0	0	0.0	0.0	0	0	0	0	0	0	0	0	0	0	0
Nov 17		MIN		р		0	0	0	0.0	0.0	0	0	0	0	0	0	0	0	0	0	0
Nov 24	@	HOU		0		0	0	0	0.0	0.0	0	0	0	0	0	0	0	0	0	0	0
Dec 1	@	WAS		0		0	0	0	0.0	0.0	0	0	0	0	0	0	0	0	0	0	0
Dec 8		JAX		0		0	0	0	0.0	0.0	0	0	0	0	0	0	0	0	0	0	0
Dec 15		CIN		0		0	0	0	0.0	0.0	0	0	0	0	0	0	0	0	0	0	0
Dec 22	@	IND		0		0	0	0	0.0	0.0	0	0	0	0	0	0	0	0	0	0	0
Dec 29	@	JAX		0		0	0	0	0.0	0.0	0	0	0	0	0	0	0	0	0	0	0
W18		HOU		0		0	0	0	0.0	0.0	0	0	0	0	0	0	0	0	0	0	0
2024 Totals			9	1	0	0	0	0	0.0	0.0	0	0	0	0	0	0	0	0	0	0	1

							L'JAF	RIUS S	NEED	(CB)									
				TAG	CKLES						INT	ERCEP	TIONS			FUN	IBLES	·	
Date		Opp	GP / GS	Tot	Solo	Asst	Sk	Yds	QBP	TFL	No	Yds	Lg	TD	PD	FF	FR	Yds	SpT
Sept 8	@	CHI	S	4	3	1	0.0	0.0	0	0	0	0	0	0	0	0	0	0	0
Sept 15		NYJ	S	3	2	1	0.0	0.0	0	0	0	0	0	0	0	0	0	0	0
Sept 22		GB	S	5	5	0	0.0	0.0	0	1	0	0	0	0	0	0	0	0	0
Sept 30	@	MIA	S	3	2	1	0.0	0.0	0	0	0	0	0	0	0	0	0	0	0
Oct 13		IND	S	8	7	1	0.0	0.0	0	1	0	0	0	0	0	0	0	0	0
Oct 20	@	BUF	IA	0	0	0	0.0	0.0	0	0	0	0	0	0	0	0	0	0	0
Oct 27	@	DET	IA	0	0	0	0.0	0.0	0	0	0	0	0	0	0	0	0	0	0
Nov 3		NE	IA	0	0	0	0.0	0.0	0	0	0	0	0	0	0	0	0	0	0
Nov 10	@	LAC	IA	0	0	0	0.0	0.0	0	0	0	0	0	0	0	0	0	0	0
Nov 17		MIN	IA	0	0	0	0.0	0.0	0	0	0	0	0	0	0	0	0	0	0
Nov 24	@	HOU	0	0	0	0	0.0	0.0	0	0	0	0	0	0	0	0	0	0	0
Dec 1	@	WAS	0	0	0	0	0.0	0.0	0	0	0	0	0	0	0	0	0	0	0
Dec 8		JAX	0	0	0	0	0.0	0.0	0	0	0	0	0	0	0	0	0	0	0
Dec 15		CIN	0	0	0	0	0.0	0.0	0	0	0	0	0	0	0	0	0	0	0
Dec 22	@	IND	0	0	0	0	0.0	0.0	0	0	0	0	0	0	0	0	0	0	0
Dec 29	@	JAX	0	0	0	0	0.0	0.0	0	0	0	0	0	0	0	0	0	0	0
W18		HOU	0	0	0	0	0.0	0.0	0	0	0	0	0	0	0	0	0	0	0
2024 Totals	s		5 / 5	23	19	4	0.0	0.0	0	2	0	0	0	0	0	0	0	0	0

JEFFERY SIMMONS (DL)																			
				TA	CKLES				ininio i	וט (טו		ERCEP	TIONS			FUN	IBLES		
Date		Орр	GP/GS	Tot	Solo	Asst	Sk	Yds	QBP	TFL	No	Yds	Lg	TD	PD	FF	FR	Yds	SpT
Sept 8	@	CHI	S	2	1	1	0.0	0.0	0	1	0	0	0	0	0	0	0	0	0
Sept 15		NYJ	S	5	3	2	0.0	0.0	0	0	0	0	0	0	0	0	0	0	0
Sept 22		GB	S	5	2	3	1.0	2.0	1	1	0	0	0	0	0	0	0	0	0
Sept 30	@	MIA	IA	0	0	0	0.0	0.0	0	0	0	0	0	0	0	0	0	0	0
Oct 13		IND	S	3	3	0	0.0	0.0	3	1	0	0	0	0	0	0	0	0	0
Oct 20	@	BUF	S	2	1	1	0.0	0.0	2	0	0	0	0	0	1	0	0	0	0
Oct 27	@	DET	S	4	3	1	1.0	11.0	3	2	0	0	0	0	0	1	0	0	0
Nov 3		NE	S	5	2	3	1.0	7.0	7	1	0	0	0	0	0	0	1	0	0
Nov 10	@	LAC	S	5	2	3	0.0	0.0	3	0	0	0	0	0	1	0	0	0	0
Nov 17		MIN	S	4	4	0	0.0	0.0	6	0	0	0	0	0	0	1	1	0	0
Nov 24	@	HOU	0	0	0	0	0.0	0.0	0	0	0	0	0	0	0	0	0	0	0
Dec 1	@	WAS	0	0	0	0	0.0	0.0	0	0	0	0	0	0	0	0	0	0	0
Dec 8		JAX	0	0	0	0	0.0	0.0	0	0	0	0	0	0	0	0	0	0	0
Dec 15		CIN	0	0	0	0	0.0	0.0	0	0	0	0	0	0	0	0	0	0	0
Dec 22	@	IND	0	0	0	0	0.0	0.0	0	0	0	0	0	0	0	0	0	0	0
Dec 29	@	JAX	0	0	0	0	0.0	0.0	0	0	0	0	0	0	0	0	0	0	0
W18		HOU	0	0	0	0	0.0	0.0	0	0	0	0	0	0	0	0	0	0	0
2024 Totals	s		9 / 9	35	21	14	3.0	20.0	25	6	0	0	0	0	2	2	2	0	0

T'VONDRE SWEAT (NT)																			
				TAC	CKLES						INTE	ERCEP	TIONS			FUN	IBLES		
Date		Орр	GP / GS	Tot	Solo	Asst	Sk	Yds	QBP	TFL	No	Yds	Lg	TD	PD	FF	FR	Yds	SpT
Sept 8	@	CHI	S	0	0	0	0.0	0.0	2	0	0	0	0	0	0	0	0	0	0
Sept 15		NYJ	S	0	0	0	0.0	0.0	0	0	0	0	0	0	0	0	0	0	0
Sept 22		GB	S	4	3	1	0.0	0.0	1	0	0	0	0	0	0	0	0	0	0
Sept 30	@	MIA	S	6	3	3	0.0	0.0	2	2	0	0	0	0	0	0	0	0	0
Oct 13		IND	S	3	1	2	0.0	0.0	0	0	0	0	0	0	0	0	0	0	0
Oct 20	@	BUF	S	4	1	3	0.0	0.0	3	0	0	0	0	0	0	0	0	0	0
Oct 27	@	DET	S	4	1	3	0.0	0.0	0	0	0	0	0	0	0	0	0	0	0
Nov 3		NE	р	2	2	0	0.0	0.0	0	0	0	0	0	0	0	0	0	0	0
Nov 10	@	LAC	S	3	1	2	0.0	0.0	0	0	0	0	0	0	0	0	0	0	0
Nov 17		MIN	S	5	4	1	0.0	0.0	5	1	0	0	0	0	0	0	0	0	0
Nov 24	@	HOU	0	0	0	0	0.0	0.0	0	0	0	0	0	0	0	0	0	0	0
Dec 1	@	WAS	0	0	0	0	0.0	0.0	0	0	0	0	0	0	0	0	0	0	0
Dec 8		JAX	0	0	0	0	0.0	0.0	0	0	0	0	0	0	0	0	0	0	0
Dec 15		CIN	0	0	0	0	0.0	0.0	0	0	0	0	0	0	0	0	0	0	0
Dec 22	@	IND	0	0	0	0	0.0	0.0	0	0	0	0	0	0	0	0	0	0	0
Dec 29	@	JAX	0	0	0	0	0.0	0.0	0	0	0	0	0	0	0	0	0	0	0
W18		HOU	0	0	0	0	0.0	0.0	0	0	0	0	0	0	0	0	0	0	0
2024 Totals			10 / 9	31	16	15	0.0	0.0	13	3	0	0	0	0	0	0	0	0	0

JAMES WILLIAMS (LB)																			
				TAC	CKLES						INT	RCEP	TIONS	٠		FUN	IBLES		
Date		Орр	GP / GS	Tot	Solo	Asst	Sk	Yds	QBP	TFL	No	Yds	Lg	TD	PD	FF	FR	Yds	SpT
Sept 8	@	CHI	р	0	0	0	0.0	0.0	0	0	0	0	0	0	0	0	0	0	0
Sept 15		NYJ	IA	0	0	0	0.0	0.0	0	0	0	0	0	0	0	0	0	0	0
Sept 22		GB	IA	0	0	0	0.0	0.0	0	0	0	0	0	0	0	0	0	0	0
Sept 30	@	MIA	IA	0	0	0	0.0	0.0	0	0	0	0	0	0	0	0	0	0	0
Oct 13		IND	IA	0	0	0	0.0	0.0	0	0	0	0	0	0	0	0	0	0	0
Oct 20	@	BUF	р	0	0	0	0.0	0.0	0	0	0	0	0	0	0	0	0	0	0
Oct 27	@	DET	р	0	0	0	0.0	0.0	0	0	0	0	0	0	0	0	0	0	0
Nov 3		NE	р	0	0	0	0.0	0.0	0	0	0	0	0	0	0	0	0	0	1
Nov 10	@	LAC	р	0	0	0	0.0	0.0	0	0	0	0	0	0	0	0	0	0	0
Nov 17		MIN	р	0	0	0	0.0	0.0	0	0	0	0	0	0	0	0	0	0	1
Nov 24	@	HOU	0	0	0	0	0.0	0.0	0	0	0	0	0	0	0	0	0	0	0
Dec 1	@	WAS	0	0	0	0	0.0	0.0	0	0	0	0	0	0	0	0	0	0	0
Dec 8		JAX	0	0	0	0	0.0	0.0	0	0	0	0	0	0	0	0	0	0	0
Dec 15		CIN	0	0	0	0	0.0	0.0	0	0	0	0	0	0	0	0	0	0	0
Dec 22	@	IND	0	0	0	0	0.0	0.0	0	0	0	0	0	0	0	0	0	0	0
Dec 29	@	JAX	0	0	0	0	0.0	0.0	0	0	0	0	0	0	0	0	0	0	0
W18		HOU	0	0	0	0	0.0	0.0	0	0	0	0	0	0	0	0	0	0	0
2024 Totals	_		6 / 0	0	0	0	0.0	0.0	0	0	0	0	0	0	0	0	0	0	2

JULIUS WOOD (DB)																			
				TAC	CKLES						INT	ERCEP	TIONS			FUN	IBLES		
Date		Орр	GP/GS	Tot	Solo	Asst	Sk	Yds	QBP	TFL	No	Yds	Lg	TD	PD	FF	FR	Yds	SpT
Sept 8	@	CHI	р	0	0	0	0.0	0.0	0	0	0	0	0	0	0	0	0	0	0
Sept 15		NYJ	IA	0	0	0	0.0	0.0	0	0	0	0	0	0	0	0	0	0	0
Sept 22		GB	IA	0	0	0	0.0	0.0	0	0	0	0	0	0	0	0	0	0	0
Sept 30	@	MIA	IA	0	0	0	0.0	0.0	0	0	0	0	0	0	0	0	0	0	0
Oct 13		IND	р	0	0	0	0.0	0.0	0	0	0	0	0	0	0	0	0	0	0
Oct 20	@	BUF	р	0	0	0	0.0	0.0	0	0	0	0	0	0	0	0	0	0	0
Oct 27	@	DET	р	0	0	0	0.0	0.0	0	0	0	0	0	0	0	0	0	0	0
Nov 3		NE	р	0	0	0	0.0	0.0	0	0	0	0	0	0	0	0	0	0	0
Nov 10	@	LAC	р	0	0	0	0.0	0.0	0	0	0	0	0	0	0	0	0	0	0
Nov 17		MIN	р	0	0	0	0.0	0.0	0	0	0	0	0	0	0	0	0	0	0
Nov 24	@	HOU	0	0	0	0	0.0	0.0	0	0	0	0	0	0	0	0	0	0	0
Dec 1	@	WAS	0	0	0	0	0.0	0.0	0	0	0	0	0	0	0	0	0	0	0
Dec 8		JAX	0	0	0	0	0.0	0.0	0	0	0	0	0	0	0	0	0	0	0
Dec 15		CIN	0	0	0	0	0.0	A1	0	0	0	0	0	0	0	0	0	0	0
Dec 22	@	IND	0	0	0	0	0.0	0.0	0	0	0	0	0	0	0	0	0	0	0
Dec 29	@	JAX	0	0	0	0	0.0	0.0	0	0	0	0	0	0	0	0	0	0	0
W18		HOU	0	0	0	0	0.0	0.0	0	0	0	0	0	0	0	0	0	0	0
2024 Totals			7 / 0	0	0	0	0.0	0.0	0	0	0	0	0	0	0	0	0	0	0

Other Tackles: D. Worley (1 tkl vs. Vikings, 11/17)

Other Sacks: (none)

### 2024 TENNESSEE TITANS GAME-BY-GAME FIELD GOALS AND SCORING BY QUARTER

								TITANS				OPPONENTS			
Date	Орј	1ST	2ND	3RD	4TH	ОТ	TOTAL	TITANS FIELD GOALS	1ST	2ND	3RD	4TH	от	TOTAL	OPPONENTS FG
Sept 8	@ CH	7	10	0	0	0	17	N. Folk (40)	0	3	7	14	0	24	C. Santos (24), (50), (48)
Sept 15	NY	7	3	7	0	0	17	N. Folk (41)	0	7	10	7	0	24	G. Zuerlein (33)
Sept 22	GB	7	0	7	0	0	14	(none)	17	3	7	3	0	30	B. Narveson (21), (26), (47)
Sept 30	@ MIA	0	9	10	12	0	31	N. Folk (53), (52), (47), (51), (29)	0	3	3	6	0	12	J. Sanders (44), (56)
Oct 13	INE	7	3	7	0	0	17	N.Folk (44)	7	3	0	10	0	20	M. Gay (26), (22)
Oct 20	@ BUI	3	7	0	0	0	10	N. Folk (25)	0	7	10	17	0	34	T. Bass (28), (30)
Oct 27	@ DE	7	7	0	0	0	14	(none)	14	21	12	0	0	52	J. Bates (51)
Nov 3	NE	7	0	3	7	3	20	N. Folk (21), (25)	0	3	7	7	0	17	J. Slye 56W, (52)
Nov 10	@ LA0	7	0	3	7	0	17	N. Folk 49WR, (27)	3	10	7	7	0	27	C. Dicker (21), (37)
Nov 17	MIM	3	0	7	3	0	13	N. Folk (30), (43)	7	9	7	0	0	23	J. Romo (40)
Nov 24	@ HO	J													
Dec 1	@ WA	3													
Dec 8	JAX	(													
Dec 15	CIN														
Dec 22	@ INE	)													
Dec 29	@ JAX														
W18	НО	J													
2024 Totals		55	39	44	29	3	170		48	69	70	71	0	263	

Game 1: Tita	ns @ Bear	s, Sept.	8, 2024		
Team .	Qtr	Time	Play Description (Drive Plays-Yards, Time)	Titans	Bears
Titans Titans	1 2	0:41 14:06	T.Pollard 26 yd. run (N.Folk kick) (8-79, 4:45) N.Folk 40 yd. Field Goal (4-1, 1:35)	7 10	0
itans	2	3:44	C.Okonkwo 17 yd. pass from W.Levis (N.Folk kick) (14-73, 8:23)	17	0
ears	2	0:27	C.Santos 24 yd. Field Goal (9-28, 3:17)	17	3
lears lears	3 4	9:07 14:47	J.Owens 21 yd. return of blocked punt (C.Santos kick)	17 17	10 13
Bears	4	9:52	C.Santos 50 yd. Field Goal (11-44, 3:59) C.Santos 48 yd. Field Goal (4-1, 1:52)	17	16
Bears	4	7:35	T.Stevenson 43 yd. interception return (C.Williams-D.Swift pass)	17	24
Same 2: Jets eam	@ Titans, Qtr	Sept. 1		Jets	Titans
itans	1	2:30	C.Ridley 10 yd. run (N.Folk kick) (9-68, 6:38)	0	7
ets	2	1:47	B.Allen 12 yd. pass from A.Rodgers (G.Zuerlein kick) (12-73, 5:05)	7 7	7
itans ets	2	0:00 12:08	N.Folk 41 yd. Field Goal (8-51, 1:47)  B.Hall 26 yd. pass from A.Rodgers (G.Zuerlein kick) (5-70, 2:52)	14	10 10
ets	3	5:58	G.Zuerlein 33 yd. Field Goal (6-15, 2:17)	17	10
itans	3	3:22	C.Ridley 40 yd. pass from W.Levis (N.Folk kick) (5-71, 2:36)	17	17
ets Same 3: Paci		4:31 ans. Sei	B.Allen 20 yd. run (G.Zuerlein kick) (7-74, 4:10)	24	17
eam	Qtr	Time	Play Description (Drive Plays-Yards, Time)	Packers	Titans
ackers itans	1	12:25 7:15	M.Willis 5 yd. run (B.Narveson kick) (6-70, 2:35)	7 7	0 7
ackers	1	1:05	N.Vannett 1 yd. pass from W.Levis (N.Folk kick) (10-70, 5:10) B.Narveson 21 yd. Field Goal (11-67, 6:10)	10	7
ackers	1	0:51	J.Alexander 35 yd. interception return (B.Narveson kick)	17	7
ackers	2	0:00	B.Narveson 26 yd. Field Goal (12-67, 6:02)	20	7
ackers itans	3	8:25 4:55	Em. Wilson 30 yd. pass from M.Willis (B.Narveson kick) (5-36, 3:13)  D. Honkins 11 yd. pass from W. Lovis (N. Folk kick) (7-48, 3:20)	27 27	7 14
ackers	4	3:29	D.Hopkins 11 yd. pass from W.Levis (N.Folk kick) (7-68, 3:30) B.Narveson 47 yd. Field Goal (8-31, 3:11)	30	14
			ept. 30 2024		
eam itans	Qtr 2	Time 14:16	Play Description (Drive Plays-Yards, Time)  N.Folk 53 yd. Field Goal (9-21, 4:58)	Titans 3	Dolphir 0
itans	2	8:20	N.Folk 52 yd. Field Goal (8-19, 4:01)	6	0
olphins	2	4:13	J.Sanders 44 vd. Field Goal (10-44, 4:07)	6	3
itans Jolphins	2	0:00 9:02	N.Folk 47 yd. Field Goal (3-27, 0:16) J.Sanders 56 yd. Field Goal (5-10, 2:38)	9	3 6
itans	3	6:00	J.Sanders 56 yd. Field Goal (5-10, 2:38) T.Spears 7 yd. run (N.Folk kick) (5-70, 3:02)	16	6
itans	3	0:36	N.Folk 51 yd. Field Goal (6-11, 3:44)	19	6
itans	4	10:45	N.Folk 29 yd. Field Goal (8-27, 3:23)	22	6
olphins itans	4 4	3:36 2:27	T.Huntley 1 yd. run (pass failed) (11-70, 7:09) Penalty on T.Huntley enforced in end zone for a Safety	22 24	12 12
itans	4	0:24	T.Pollard 4 yd. run (N.Folk kick) (4-10, 2:03)	31	12
Same 5: Colt	s @ Titans Qtr			Colts	Titans
olts	Qtr 1	11:17	Play Description (Drive Plays-Yards, Time)  J.Downs 22 yd. pass from J.Flacco (M.Gay kick) (10-70, 3:43)	7	0 O
itans	1	6:51	N.Westbrook-Ikhine 9 yd. pass from W.Levis (N.Folk kick) (3-27, 1:31)	7	7
itans	2	11:09	N.Folk 44 yd. Field Goal (15-56, 9:02)	7	10
		0:19	M.Gay 26 yd. Field Goal (10-63, 3:20)		10
	2		T Pollard 22 vd. run (N Folk kick) (14.70, 9:41)	10	
Titans	2 3 4	6:19 14:57	T.Pollard 23 yd. run (N.Folk kick) (14-70, 8:41) M.Gay 22 yd. Field Goal (15-66, 6:22)	10 10 13	17 17
Titans Colts	3	6:19	T.Pollard 23 yd. run (N.Folk kick) (14-70, 8:41)	10	17
itans colts colts Game 6: Tita	3 4 4	6:19 14:57 7:27	T. Pollard 23 yd. run (N.Folk kick) (14-70, 8:41) M. Gay 22 yd. Field Coad (15-66, 6:22) M. Pittman 10 yd. pass from J. Flacco (M. Gay kick) (11-75, 5:23) D, 2024	10 13	17 17
Colts Colts Game 6: Tita	3 4 4 ns @ Bills, Qtr	6:19 14:57 7:27 Oct. 20 Time 2:57	T. Pollard 23 yd. run (N.Folk kick) (14-70, 8:41) M. Gay 22 yd. Field Goal (15-66, 6:22) M.Pittman 10 yd. pass from J.Flacco (M.Gay kick) (11-75, 5:23) D, 2024 Play Description (Drive Plays-Yards, Time) N.Folk 25 yd. Field Goal (13-61, 7:03)	10 13 20 Titans	17 17 17 17 <b>Bills</b>
Colts Colts Colts Game 6: Tital Feam Citans Citans	3 4 4 ns @ Bills, Otr 1 2	6:19 14:57 7:27 Oct. 20 Time 2:57 11:31	T.Pollard 23 yd. run (N.Folk kick) (14-70, 8:41) M. Gay 22 yd. Field Goal (15-66, 6:22) M.Pittman 10 yd. pass from J.Fiacco (M.Gay kick) (11-75, 5:23)  D. 2024 Play Description (Drive Plays-Yards, Time) N.Folk 25 yd. Field Goal (13-61, 7:03) N. Westbrook-ikhine 4 yd. pass from M.Rudolph (N.Folk kick) (8-75, 4:45)	10 13 20 Titans 3 10	17 17 17 17 <b>Bills</b> 0 0
Fitans Colts Colts Game 6: Tital Feam Fitans Fitans Fitans Fitans	3 4 4 ns @ Bills, Qtr 1 2 2	6:19 14:57 7:27 Oct. 20 Time 2:57 11:31 10:04	T. Pollard 23 yd. run (N.Folk kick) (14-70, 8:41) M. Gay 22 yd. Field Goal (15-66, 6:22) M.Pittman 10 yd. pass from J.Flacco (M.Gay kick) (11-75, 5:23)  J. 2024 Play Description (Drive Plays-Yards, Time) N.Folk 25 yd. Field Goal (13-61, 7:03) N. Westbrook-likhine 4 yd. pass from M.Rudolph (N.Folk kick) (8-75, 4:45) J. Cook 11 yd. run (T.Rass kick) (3-61, 1:27)	Titans 3 10 10	17 17 17 17 <b>Bills</b> 0 0 7
Fitans Colts Colts Game 6: Tita Feam Fitans Fitans Bills Bills	3 4 4 ns @ Bills, Otr 1 2	6:19 14:57 7:27 Oct. 20 Time 2:57 11:31	T.Pollard 23 yd. run (N.Folk kick) (14-70, 8:41) M. Gay 22 yd. Field Goal (15-66, 6:22) M.Pittman 10 yd. pass from J.Fiacco (M.Gay kick) (11-75, 5:23)  D. 2024 Play Description (Drive Plays-Yards, Time) N.Folk 25 yd. Field Goal (13-61, 7:03) N. Westbrook-ikhine 4 yd. pass from M.Rudolph (N.Folk kick) (8-75, 4:45)	10 13 20 Titans 3 10	17 17 17 17 <b>Bills</b> 0 0
Colts Colts Colts Colts Colts Comme 6: Tital Colts Col	3 4 4 ns @ Bills, Otr 1 2 2 3 3 4	6:19 14:57 7:27 Oct. 20 Time 2:57 11:31 10:04 10:23 4:12 14:54	T. Pollard 23 yd. run (N.Folk kick) (14-70, 8:41) M. Gay 22 yd. Filed Goal (15-66, 6:22) M. Pittman 10 yd. pass from J. Flacco (M. Gay kick) (11-75, 5:23)  J. 2024 Play Description (Drive Plays-Yards, Time) N. Folk 25 yd. Filed Goal (13-61, 7:03) N. Westbrook-likhine 4 yd. pass from M. Rudolph (N. Folk kick) (8-75, 4:45) J. Cook 11 yd. run (T. Bass kick) (3-61, 1:27) A. Cooper 12 yd. pass from J. Allen (T. Bass kick) (6-41, 2:32) T. Bass 28 yd. Filed Goal (9-64, 3:53) T. Johnson 4 yd. pass from J. Allen (T. Bass kick) (6-56, 2:55)	10 13 20 Titans 3 10 10 10 10	17 17 17 17 <b>Bills</b> 0 0 7 14 17 24
Colts	3 4 4 ns @ Bills, Otr 1 2 2 3 3 4 4	6:19 14:57 7:27 Oct. 20 Time 2:57 11:31 10:04 10:23 4:12 14:54 9:26	T.Pollard 23 yd. run (N.Folk kick) (14-70, 8:41) M. Gay 22 yd. Filed Goal (15-66, 6:22) M.Pittman 10 yd. pass from J.Fiacco (M.Gay kick) (11-75, 5:23) D, 2024 Play Description (Drive Plays-Yards, Time) N. Folk 25 yd. Field Goal (13-61, 7:03) N. Westbrook-Ikhine 4 yd. pass from M.Rudolph (N.Folk kick) (8-75, 4:45) J.Cook 11 yd. run (T.Bass kick) (3-61, 1:27) A. Cooper 12 yd. pass from J.Allen (T.Bass kick) (6-41, 2:32) T.Bass 28 yd. Field Goal (9-64, 3:53) T.J.Johnson 4 yd. pass from J.Allen (T.Bass kick) (6-56, 2:55) T.Bass 30 yd. Field Goal (10-59, 4:59)	Titans  3 10 10 10 10 10 10 10 10 10 10 10 10 10	17 17 17 17 <b>Bills</b> 0 0 7 14 17 24 27
itans cotts cotts came 6: Tital eam itans itans itls iills iills iills iills	3 4 4 ns @ Bills, Otr 1 2 2 3 3 4 4 4	6:19 14:57 7:27 Oct. 20 Time 2:57 11:31 10:04 10:23 4:12 14:54 9:26 1:53	T. Pollard 23 yd. run (N.Folk kick) (14-70, 8:41) M. Gay 22 yd. Filed Goal (15-66, 6:22) M. Pittman 10 yd. pass from J. Flacco (M.Gay kick) (11-75, 5:23) D. 2024 Play Description (Drive Plays-Yards, Time) N. Folk 25 yd. Field Goal (13-61, 7:03) N. Westbrook. Ikhine 4 yd. pass from M. Rudolph (N. Folk kick) (8-75, 4:45) J. Cook 11 yd. run (T. Bass kick) (3-61, 1:27) A. Cooper 12 yd. pass from J. Allen (T. Bass kick) (6-41, 2:32) T. Bass 28 yd. Field Goal (9-64, 3:53) T. J. Johnson 4 yd. pass from J. Allen (T. Bass kick) (6-56, 2:55) T. Bass 30 yd. Field Goal (10-59, 4:59) R. Davis 16 yd. run (T. Bass kick) (6-84, 2:44)	10 13 20 Titans 3 10 10 10 10	17 17 17 17 <b>Bills</b> 0 0 7 14 17 24
Colts Colts Colts Colts Come 6: Tital Feam Citans C	3 4 4 4 ns @ Bills,	6:19 14:57 7:27 Oct. 20 Time 2:57 11:31 10:04 10:23 4:12 14:54 9:26 1:53 s, Oct. 2	T. Pollard 23 yd. run (N.Folk kick) (14-70, 8:41) M. Gay 22 yd. Filed Goal (15-66, 6:22) M. Pittman 10 yd. pass from J. Flacco (M. Gay kick) (11-75, 5:23) D. 2024 Play Description (Drive Plays-Yards, Time) N. Folk 25 yd. Filed Goal (13-61, 7:03) N. Westbrook-ikhine 4 yd. pass from M. Rudolph (N. Folk kick) (8-75, 4:45) J. Cook 11 yd. run (T. Bass kick) (3-61, 1:2?) A. Cooper 12 yd. pass from J. Allen (T. Bass kick) (6-41, 2:32) T. Bass 28 yd. Filed Goal (9-64, 3:53) T. Johnson 4 yd. pass from J. Allen (T. Bass kick) (6-56, 2:55) T. Bass 30 yd. Filed Goal (10-59, 4:59) R. Davis 16 yd. run (T. Bass kick) (5-84, 2:44) Play Description (Drive Plays-Yards, Time)	Titans  3 10 10 10 10 10 10 10 10 10 Titans	17 17 17 17 8 ills 0 0 7 14 17 24 27 34
Colts Fittans Colts Colts Colts Fitans Fittans	3 4 4 ns @ Bills, Qtr 1 2 2 3 3 4 4 4 4 ns @ Lions	6:19 14:57 7:27 Oct. 20 Time 2:57 11:31 10:04 10:23 4:12 14:54 9:26 1:53 s, Oct. 2 Time 10:31	T. Pollard 23 yd. run (N. Folk kick) (14-70, 8:41) M. Gay 22 yd. Filed Goal (15-66, 6:22) M. Pittman 10 yd. pass from J. Fiacco (M. Gay kick) (11-75, 5:23) D. 2024 Play Description (Drive Plays-Yards, Time) N. Folk 25 yd. Field Goal (13-61, 7:03) N. Westbrook-Ikhine 4 yd. pass from M. Rudolph (N. Folk kick) (8-75, 4:45) J. Cook 11 yd. run (T. Bass kick) (3-61, 1:27) A. Cooper 12 yd. pass from J. Allen (T. Bass kick) (6-41, 2:32) T. Bass 28 yd. Field Goal (0-64, 3:53) T. J. Look 10 yd. pass from J. Allen (T. Bass kick) (6-56, 2:55) T. Bass 30 yd. Field Goal (10-59, 4:59) R. Davis 16 yd. run (T. Bass kick) (5-84, 2:44) 27, 2024 Play Description (Drive Plays-Yards, Time) D. Montgomery 7 yd. run (J. Bates kick) (2-23, 0:28)	Titans  10 10 10 10 10 10 10 10 10 10 10 Titans	17 17 17 17 8 iills 0 0 7 7 14 17 24 27 34
Fitans Colts Colts Game 6: Tita Feam Fitans Fitans Bills	3 4 4 4 ns @ Bills,	6:19 14:57 7:27 Oct. 20 Time 2:57 11:31 10:04 10:23 4:12 14:54 9:26 1:53 s, Oct. 2	T. Pollard 23 yd. run (N.Folk kick) (14-70, 8:41) M. Gay 22 yd. Filed Goal (15-66, 6:22) M. Pittman 10 yd. pass from J. Flacco (M. Gay kick) (11-75, 5:23) D. 2024 Play Description (Drive Plays-Yards, Time) N. Folk 25 yd. Filed Goal (13-61, 7:03) N. Westbrook-ikhine 4 yd. pass from M. Rudolph (N. Folk kick) (8-75, 4:45) J. Cook 11 yd. run (T. Bass kick) (3-61, 1:2?) A. Cooper 12 yd. pass from J. Allen (T. Bass kick) (6-41, 2:32) T. Bass 28 yd. Filed Goal (9-64, 3:53) T. Johnson 4 yd. pass from J. Allen (T. Bass kick) (6-56, 2:55) T. Bass 30 yd. Filed Goal (10-59, 4:59) R. Davis 16 yd. run (T. Bass kick) (5-84, 2:44) Play Description (Drive Plays-Yards, Time)	Titans  3 10 10 10 10 10 10 10 10 10 Titans	17 17 17 17 8 ills 0 0 7 14 17 24 27 34
Titans Joits Jame 6: Tital Feam Titans Titans Titans Sills S	3 4 4 ns @ Bills, Qtr 1 2 2 3 3 4 4 4 4 9 ns @ Lions Qtr 1 1 1 2 2 1 3 3 4 4 4 1 1 1 1 1 1 1 1 1 1 1 1 1 1	6:19 14:57 7:27 Oct. 20 Time 2:57 11:31 10:04 10:23 4:12 14:54 9:26 1:53 s, Oct. 2 Time	T. Pollard 23 yd. run (N.Folk kick) (14-70, 8:41) M. Gay 22 yd. Filed Goal (15-66, 6:22) M.Pittman 10 yd. pass from J.Flacco (M.Gay kick) (11-75, 5:23) D. 2024 Play Description (Drive Plays-Yards, Time) N.Folk 25 yd. Filed Goal (13-61, 7:03) N. Westbrook-likhine 4 yd. pass from M.Rudolph (N.Folk kick) (8-75, 4:45) J.Cook 11 yd. run (T.Bass kick) (3-61, 1:27) A.Cooper 12 yd. pass from J.Allen (T.Bass kick) (6-41, 2:32) T. Bass 28 yd. Field Goal (9-64, 3:53) T. J.Johnson 4 yd. pass from J.Allen (T.Bass kick) (6-56, 2:55) T. Bass 30 yd. Field Goal (10-59, 4:59) R. Davis 16 yd. run (T.Bass kick) (5-84, 2:44)  27, 2024 Play Description (Drive Plays-Yards, Time) D.Montgomery 7 yd. run (J.Bates kick) (2-23, 0:28) M. Rudolph 11 yd. run (N.Folk kick) (4-75, 2:13) J.Gibbs 70 yd. run (J.Bates kick) (1-70, 0:10) N.Westbrook-klihine 5 yd. pass from M.Rudolph (N.Folk kick) (7-70, 4:39)	Titans  3 10 10 10 10 10 10 10 10 7 Titans 0 7 7 14	17 17 17 17 17 8 iills 0 0 0 7 14 12 24 22 34 Lions 7 7 7
itans Joilts Joints Joi	3 4 4 4	6:19 14:57 7:27 Oct. 20 Time 2:57 11:31 10:04 10:23 4:12 14:54 9:26 1:53 s, Oct. 2 Time 10:31 4:07 3:57 14:18 12:51	T.Pollard 23 yd. run (N.Folk kick) (14-70, 8:41) M. Gay 22 yd. Filed Goal (15-66, 6:22) M.Pittman 10 yd. pass from J.Fiacco (M.Gay kick) (11-75, 5:23) D. 2024 Play Description (Drive Plays-Yards, Time) N.Folk 25 yd. Field Goal (13-61, 7:03) N.Westbrook-likhine 4 yd. pass from M.Rudolph (N.Folk kick) (8-75, 4:45) J.Cook 11 yd. run (T.Bass kick) (3-61, 1:27) A.Cooper 12 yd. pass from J.Allen (T.Bass kick) (6-41, 2:32) T.Bass 28 yd. Field Goal (9-64, 3:53) T.Johnson 4 yd. pass from J.Allen (T.Bass kick) (6-56, 2:55) T.Bass 30 yd. Field Goal (10-59, 4:59) R.Davis 16 yd. run (T.Bass kick) (5-84, 2:44) Play Description (Drive Plays-Yards, Time) D.Montgomery 7 yd. run (J.Bates kick) (2-23, 0:28) M.Rudolph 11 yd. run (N.Folk kick) (4-75, 2:13) J.Gibbs 70 yd. run (J.Bates kick) (1-70, 0:10) N.Westbrook-likhine 5 yd. pass from M.Rudolph (N.Folk kick) (7-70, 4:39) B.Wright 8 yd. pass from J.Gaff (J.Bates kick) (3-25, 1:27)	Titans  3 10 10 10 10 10 10 10 10 10 7 Titans	17 17 17 17 17 0 0 0 7 14 17 24 27 34 Lions 7 7 7
itans Joilts Jame 6: Tita eam Itans	3 4 4 4	6:19 14:57 7:27 Oct. 20 Time 2:57 11:31 10:04 10:23 4:12 14:54 9:26 1:53 s, Oct. 2 Time 10:31 4:07 3:57 14:18 12:51 11:37	T. Pollard 23 yd. run (N.Folk kick) (14-70, 8:41) M. Gay 22 yd. Filel Goal (15-66, 6:22) M. Pittman 10 yd. pass from J. Flacco (M.Gay kick) (11-75, 5:23)  3, 2024 Play Description (Drive Plays-Yards, Time) N. Folk 25 yd. Filel Goal (3-61, 7:03) N. Westbrook-ikhine 4 yd. pass from M.Rudolph (N.Folk kick) (8-75, 4:45) J. Cook 11 yd. run (T.Bass kick) (3-61, 1:27) A. Cooper 12 yd. pass from J. Allen (T. Bass kick) (6-41, 2:32) T. Bass 28 yd. Filel Goal (9-64, 3:53) T. J. Johnson 4 yd. pass from J. Allen (T. Bass kick) (6-56, 2:55) T. Bass 30 yd. Filel Goal (10-59, 4:59) R. Davis 16 yd. run (T.Bass kick) (5-84, 2:44)  27, 2024 Play Description (Drive Plays-Yards, Time) D. Montgomery 7 yd. run (J. Bates kick) (2-23, 0:28) M. Rudolph 11 yd. run (J. Bates kick) (1-70, 0:10) N. Westbrook-ikhine 5 yd. pass from M. Rudolph (N. Folk kick) (7-70, 4:39) B. Wirght 8 yd. pass from J. Goff (J. Bates kick) (3-25, 1:27) A. St. Brown 1 yd. pass from J. Goff (J. Bates kick) (3-25, 1:27) A. St. Brown 1 yd. pass from J. Goff (J. Bates kick) (4-12, 1:02)	Titans  3 10 10 10 10 10 10 10 10 10 10 7 Titans 0 7 7 14 14 14	17 17 17 17 17 17 0 0 0 0 7 14 17 24 27 34 Lions 7 7 7 7 14 14 12 12 12 12 12 12 12 12 12 12 12 12 12
itans conts	3 4 4 4	6:19 14:57 7:27 Oct. 20 Time 2:57 11:31 10:04 10:23 4:12 14:54 9:26 1:53 s, Oct. 2 Time 10:31 4:07 3:57 14:18 12:51	T. Pollard 23 yd. run (N.Folk kick) (14-70, 8:41) M. Gay 22 yd. Filed Goal (15-66, 6:22) M. Pittman 10 yd. pass from J. Flacco (M. Gay kick) (11-75, 5:23) J. 2024 Play Description (Drive Plays-Yards, Time) N. Folk 25 yd. Filed Goal (13-61, 7:03) N. Westbrook-likhine 4 yd. pass from M. Rudolph (N. Folk kick) (8-75, 4:45) J. Cook 11 yd. run (T. Bass kick) (3-61, 1:27) A. Cooper 12 yd. pass from J. Allen (T. Bass kick) (6-41, 2:32) T. Bass 28 yd. Filed Goal (9-64, 3:53) T. Johnson 4 yd. pass from J. Allen (T. Bass kick) (6-56, 2:55) T. Bass 30 yd. Filed Goal (10-59, 4:59) R. Davis 16 yd. run (T. Bass kick) (5-84, 2:44)  27, 2024 Play Description (Drive Plays-Yards, Time) D. Montgomery 7 yd. run (J. Bates kick) (2:23, 0:28) M. Rudolph 11 yd. run (N. Folk kick) (4-75, 2:13) J. Gibbs 70 yd. run (J. Bates kick) (1-70, 0:10) N. Westbrook-kikhine 5 yd. pass from M. Rudolph (N. Folk kick) (7-70, 4:39) B. Wright 8 yd. pass from J. Coff (J. Bates kick) (3-25, 1:27) A. St. Brown 1 yd. pass from J. Coff (J. Bates kick) (7-22, 3:59)	Titans  3 10 10 10 10 10 10 10 10 10 7 Titans	17 17 17 17 17 0 0 0 7 14 17 24 27 34 Lions 7 7 7
itans controlled contr	3 4 4 4	6:19 14:57 7:27 Oct. 22 Time 2:57 11:31 10:04 4:12 14:54 9:26 1:53 8, Oct. 2 Time 10:31 14:07 3:57 14:18 12:51 11:37 2:18 6:12	T.Pollard 23 yd. run (N.Folk kick) (14-70, 8:41) M. Gay 22 yd. Filel Goal (15-66, 6:22) M.Pittman 10 yd. pass from J.Flacco (M.Gay kick) (11-75, 5:23) D. 2024 Play Description (Drive Plays-Yards, Time) N.Folk 25 yd. Filel Goal (3:4-1, 7:03) N.Westbrook-likhine 4 yd. pass from M.Rudolph (N.Folk kick) (8-75, 4:45) J.Cook 11 yd. run (T.Bass kick) (3-61, 1:27) A.Cooper 12 yd. pass from J.Allen (T.Bass kick) (6-41, 2:32) T.Bass 28 yd. Filel Goal (9-64, 3:53) T.Johnson 4 yd. pass from J.Allen (T.Bass kick) (6-56, 2:55) T.Bass 30 yd. Filel Goal (10-59, 4:59) R.Davis 16 yd. run (T.Bass kick) (5-84, 2:44)  27, 2024 Play Description (Drive Plays-Yards, Time) D.Montgomery 7 yd. run (J.Bates kick) (2-23, 0:28) M.Rudolph 11 yd. run (N.Folk kick) (4-75, 2:13) J.Gibbs 70 yd. run (J.Bates kick) (1-70, 0:10) N.Westbrook-kihnie 5 yd. pass from M.Rudolph (N.Folk kick) (7-70, 4:39) B.Wright 8 yd. pass from J.Goff (J.Bates kick) (3-25, 1:27) A.St. Brown 1 yd. pass from J.Montgomery (J.Bates kick) (7-22, 3:59) K.Raymond 90 yd. pass from D.Montgomery (J.Bates kick) (7-22, 3:59) K.Raymond 90 yd. pass from J.Goff (J.Bates kick) (3-26, 1:25)	Titans 3 10 10 10 10 10 10 10 10 10 7 Titans 0 7 7 14 14 14 14 14 14	17 17 17 17 17 17 17 17 17 18 Bills 0 0 7 7 14 27 34  Lions 7 7 14 21 28 35 42 49
itans controlled contr	3 4 4 4 4 1 2 2 2 2 3 3 3 3 3 3 3 3 3 3 3 3 3 3 3	6:19 14:57 7:27 7:27 7:27 7:27 10:31 10:04 10:23 4:12 9:26 1:53 10:31 4:07 3:57 11:31 11:37 12:51 11:31 11:37 12:18	T.Pollard 23 yd. run (N.Folk kick) (14-70, 8:41) M.Gay 22 yd. Filed Goal (15-66, 6:22) M.Pittman 10 yd. pass from J.Flacco (M.Gay kick) (11-75, 5:23) D. 2024 Play Description (Drive Plays-Yards, Time) N.Folk 25 yd. Filed Goal (13-61, 7:03) N.Westbrook-likhine 4 yd. pass from M.Rudolph (N.Folk kick) (8-75, 4:45) J.Cook 11 yd. run (T.Bass kick) (3-61, 1:27) A.Cooper 12 yd. pass from J.Allen (T.Bass kick) (6-41, 2:32) T.Bass 28 yd. Field Goal (9-64, 3:53) Ty.Johnson 4 yd. pass from J.Allen (T.Bass kick) (6-56, 2:55) T.Bass 30 yd. Field Goal (10-59, 4:59) R.Davis 16 yd. run (T.Bass kick) (5-84, 2:44) 27, 2024 Play Description (Drive Plays-Yards, Time) D.Montgomery 7 yd. run (J.Bates kick) (2-23, 0:28) M.Rudolph 11 yd. run (N.Folk kick) (4-75, 2:13) J.Gibbs 70 yd. run (J.Bates kick) (1-70, 0:10) N.Westbrook-kihnie 5 yd. pass from M.Rudolph (N.Folk kick) (7-70, 4:39) B.Wright 8 yd. pass from J.Goff (J.Bates kick) (3-25, 1:27) A.St. Brown 1 yd. pass from J.Goff (J.Bates kick) (7-22, 3:59) K.Raymond 9 yd. punt fetur (J. Bates kick) K.Raymond 7 yd. pass from J.Goff (J.Bates kick) (3-26, 1:25) J.Bates 51 yd. Field Goal (8-48, 4:00)	Titans  3 10 10 10 10 10 10 10 10 10 7 7 14 14 14 14 14	17 17 17 17 17 8 Bills 0 0 0 7 7 14 4 27 34 14 14 21 12 8 35 5
itans came 6: Tita came 6: Tita cam cam titans tita	3 4 4 4 4 1 2 2 2 2 3 3 3 3 3 3 3 3 3 3 3 3 3 3 3	6:19 14:57 7:27 7:27 7:27 7:27 10:01 10:04 10:23 4:12 11:53 10:04 1:53 5, Oct. 22 11:53 11:31 11:37 14:18 12:46 6:12 1:58 12:41 1:58 12:46 6:12 1:58	T. Pollard 23 yd. run (N.Folk kick) (14-70, 8:41) M. Gay 22 yd. Field Goal (15-66, 6:22) M. Pittman 10 yd. pass from J. Flacco (M.Gay kick) (11-75, 5:23)  3, 2024 Play Description (Drive Plays-Yards, Time) N. Folk 25 yd. Field Goal (3:61, 7:03) N. Westbrook-ikhine 4 yd. pass from M.Rudolph (N.Folk kick) (8-75, 4:45) J. Cook 11 yd. run (T.Bass kick) (3:-61, 1:27) A. Cooper 12 yd. pass from J. Allen (T. Bass kick) (6-41, 2:32) T. Bass 28 yd. Field Goal (9-64, 3:53) T. J. Johnson 4 yd. pass from J. Allen (T. Bass kick) (6-56, 2:55) T. Bass 30 yd. Field Goal (9-59, 4:59) R. Davis 16 yd. run (T.Bass kick) (5:84, 2:44)  27, 2024 Play Description (Drive Plays-Yards, Time) D. Montgomery 7 yd. run (J. Bates kick) (2:23, 0:28) M. Rudolph 11 yd. run (J. Bates kick) (4:75, 2:13) J. Gibbs 70 yd. run (J. Bates kick) (1-70, 0:10) N. Westbrook-ikhine 5 yd. pass from M. Rudolph (N.Folk kick) (7-70, 4:39) B. Wiright 8 yd. pass from J. Goff (J. Bates kick) (3:25, 1:27) A. St. Brown 17 yd. pass from J. Goff (J. Bates kick) (3-25, 1:25) S. La Porta 3 yd. pass from D. Montgomery (J. Bates kick) (4:72, 2:59) K. Raymond 7 yd. pass from J. Goff (J. Bates kick) (3:26, 1:25) J. Bates 51 yd. Field Goal (8-48, 4:00) V. 3, 2024 Play Description (Drive Plays-Yards, Time)	Titans  3 10 10 10 10 10 10 10 10 10 7 Titans  0 7 7 14 14 14 14 14 14 14 14 14 14 14 14 14	17 17 17 17 17 17 17 17 17 17 17 18 1115 0 0 0 7 14 127 34 4 4 14 21 28 35 42 42 49 52 Titans
itans control	3 4 4 4	6:19 14:57 7:27 Oct. 20 Time 2:57 10:04 10:23 10:04 10:23 14:54 9:26 10:31	T.Pollard 23 yd. run (N.Folk kick) (14-70, 8:41) M. Gay 22 yd. Filed Goal (15-66, 6:22) M.Pittman 10 yd. pass from J.Flacco (M.Gay kick) (11-75, 5:23) D. 2024 Play Description (Drive Plays-Yards, Time) N.Folk 25 yd. Filed Goal (3:4-1, 7:03) N.Westbrook-likhine 4 yd. pass from M.Rudolph (N.Folk kick) (8-75, 4:45) J.Cook 11 yd. run (T.Bass kick) (3-61, 1:27) A.Cooper 12 yd. pass from J.Allen (T.Bass kick) (6-41, 2:32) T.Bass 28 yd. Filed Goal (9-64, 3:53) T.Johnson 4 yd. pass from J.Allen (T.Bass kick) (6-56, 2:55) T.Bass 30 yd. Filed Goal (10-59, 4:59) R.Davis 16 yd. run (T.Bass kick) (5-84, 2:44)  27, 2024 Play Description (Drive Plays-Yards, Time) D.Montgomery 7 yd. run (J.Bates kick) (2-23, 0:28) M.Rudolph 11 yd. run (N.Folk kick) (4-75, 2:13) J.Gibbs 70 yd. run (J.Bates kick) (1-70, 0:10) N.Westbrook-kihnie 5 yd. pass from M.Rudolph (N.Folk kick) (7-70, 4:39) B.Wright 8 yd. pass from J.Goff (J.Bates kick) (3-25, 1:27) A.St. Brown 1 yd. pass from J.Goff (J.Bates kick) (4-12, 1:02) S.LaPorta 3 yd. pass from D.Montgomery (J.Bates kick) (7-22, 3:59) K.Raymond 90 yd. punt return (J.Bates kick) (3-26, 1:25) J.Bates 51 yd. Field Goal (8-48, 4:00) v. 3, 2024 Play Description (Drive Plays-Yards, Time) N. Vannett 9 yd. pass from M.Rudolph (N.Folk kick) (8-75, 4:42)	Titans  3 10 10 10 10 10 10 10 10 10 7 Titans 0 7 7 14 14 14 14 14 14 14 14 14 14 14 14 14	17 17 17 17 17 17 17 17 17 17 18  Bills 0 0 7 7 14 12 27 34  Lions 7 7 14 14 21 28 35 42 49 9 52  Titans
itans Joolts Joane 6: Tita eam Jitans	3 4 4 4	6:19 14:57 7:27 Oct. 2C Time 2:57 11:31 10:04 10:23 4:12 14:54 9:26 1:53 1:53 11:37 14:18 12:51 11:38 12:41 12:51 11:38 12:51 11:37 14:18 12:51 11:38	T.Pollard 23 yd. run (N.Folk kick) (14-70, 8:41) M.Gay 22 yd. Field Goal (15-66, 6:22) M.Pittman 10 yd. pass from J.Flacco (M.Gay kick) (11-75, 5:23)  J. 2024 Play Description (Drive Plays-Yards, Time) N.Folk 25 yd. Field Goal (3-61, 7:03) N. Westbrook-likhine 4 yd. pass from M.Rudolph (N.Folk kick) (8-75, 4:45) J. Cook 11 yd. run (T.Bass kick) (3-61, 1:27) A.Cooper 12 yd. pass from J.Allen (T.Bass kick) (6-41, 2:32) T.Bass 28 yd. Field Goal (9-44, 3:53) T.y.Johnson 4 yd. pass from J.Allen (T.Bass kick) (6-56, 2:55) T.Bass 30 yd. Field Goal (9-64, 3:54) T.J. Draws 16 yd. run (T.Bass kick) (5-84, 2:44)  27, 2024 Play Description (Drive Plays-Yards, Time) D.Montgomery 7 yd. run (J.Bates kick) (2-23, 0:28) M.Rudolph 11 yd. run (N.Folk kick) (4-75, 2:13) J.Gibbs 70 yd. run (J.Bates kick) (1-70, 0:10) N. Westbrook-likhine 5 yd. pass from M.Rudolph (N.Folk kick) (7-70, 4:39) B. Wright 8 yd. pass from J.Goff (J.Bates kick) (4-12, 1:02) S.LaPorta 3 yd. pass from D.Montgomery (J.Bates kick) (7-22, 3:59) K.Raymond 7 yd. pass from J.Goff (J.Bates kick) (3-26, 1:25) J.Bates 51 yd. Field Goal (8-48, 4:00)  v. 3, 2024 Play Description (Drive Plays-Yards, Time) N. Vannett 9 yd. pass from M.Rudolph (N.Folk kick) (8-75, 4:42) J.Sive 52 yd. Field Goal (14-46, 5:32)	Titans  3 10 10 10 10 10 10 10 10 10 10 10 11 10 11 11	17 17 17 17 17 17 17 18 Bills 0 0 0 7 14 17 24 27 34  Lions 7 7 7 14 14 28 35 42 49 52 Titans 7 7
Titlans Coolts C	3 4 4 4	6:19 14:57 7:27 Oct. 20 Time 2:57 10:04 10:23 10:04 10:23 14:54 9:26 10:31	T.Pollard 23 yd. run (N.Folk kick) (14-70, 8:41) M. Gay 22 yd. Filed Goal (15-66, 6:22) M.Pittman 10 yd. pass from J.Flacco (M.Gay kick) (11-75, 5:23) D. 2024 Play Description (Drive Plays-Yards, Time) N.Folk 25 yd. Filed Goal (3:4-1, 7:03) N.Westbrook-likhine 4 yd. pass from M.Rudolph (N.Folk kick) (8-75, 4:45) J.Cook 11 yd. run (T.Bass kick) (3-61, 1:27) A.Cooper 12 yd. pass from J.Allen (T.Bass kick) (6-41, 2:32) T.Bass 28 yd. Filed Goal (9-64, 3:53) T.Johnson 4 yd. pass from J.Allen (T.Bass kick) (6-56, 2:55) T.Bass 30 yd. Filed Goal (10-59, 4:59) R.Davis 16 yd. run (T.Bass kick) (5-84, 2:44)  27, 2024 Play Description (Drive Plays-Yards, Time) D.Montgomery 7 yd. run (J.Bates kick) (2-23, 0:28) M.Rudolph 11 yd. run (N.Folk kick) (4-75, 2:13) J.Gibbs 70 yd. run (J.Bates kick) (1-70, 0:10) N.Westbrook-kihnie 5 yd. pass from M.Rudolph (N.Folk kick) (7-70, 4:39) B.Wright 8 yd. pass from J.Goff (J.Bates kick) (3-25, 1:27) A.St. Brown 1 yd. pass from J.Goff (J.Bates kick) (4-12, 1:02) S.LaPorta 3 yd. pass from D.Montgomery (J.Bates kick) (7-22, 3:59) K.Raymond 90 yd. punt return (J.Bates kick) (3-26, 1:25) J.Bates 51 yd. Field Goal (8-48, 4:00) v. 3, 2024 Play Description (Drive Plays-Yards, Time) N. Vannett 9 yd. pass from M.Rudolph (N.Folk kick) (8-75, 4:42)	Titans  3 10 10 10 10 10 10 10 10 10 10 11 11 11	17 17 17 17 17 17 17 17 17 17 18  Bills 0 0 7 7 14 12 27 34  Lions 7 7 14 14 21 28 35 42 49 9 52  Titans
itans controlled contr	3 4 4 4	6:19 14:57 7:27 Oct. 20 Time 2:57 10:04 10:23 10:04 10:23 14:54 10:23 14:54 10:31 10	T.Pollard 23 yd. run (N.Folk kick) (14-70, 8:41) M.Gay 22 yd. Filel Goal (15-66, 6:22) M.Pittman 10 yd. pass from J.Flacco (M.Gay kick) (11-75, 5:23) D. 2024 Play Description (Drive Plays-Yards, Time) N.Folk 25 yd. Field Goal (3-61, 7:03) N.Westbrook-likhine 4 yd. pass from M.Rudolph (N.Folk kick) (8-75, 4:45) J.Cook 11 yd. run (T.Bass kick) (3-61, 1:27) A.Cooper 12 yd. pass from J.Allen (T.Bass kick) (6-41, 2:32) T.Bass 28 yd. Field Goal (4-64, 3:53) Ty.Johnson 4 yd. pass from J.Allen (T.Bass kick) (6-56, 2:55) T.Bass 30 yd. Field Goal (10-59, 4:59) R. Davis 16 yd. run (T.Bass kick) (5-84, 2:44) 27, 2024 Play Description (Drive Plays-Yards, Time) D.Montgomery 7 yd. run (J.Bates kick) (2-23, 0:28) M.Rudolph 11 yd. run (N.Folk kick) (4-75, 2:13) J.Gibbs 70 yd. run (J.Bates kick) (1-70, 0:10) N.Westbrook-kihnie 5 yd. pass from M.Rudolph (N.Folk kick) (7-70, 4:39) B.Wright 8 yd. pass from J.Goff (J.Bates kick) (3-25, 1:27) A.St. Brown 1 yd. pass from J.Goff (J.Bates kick) (3-26, 1:25) J.Bates 51 yd. Field Goal (4-8, 4:00) V. 3, 2024 Play Description (Drive Plays-Yards, Time) N.Vannett 9 yd. pass from M.Rudolph (N.Folk kick) (8-75, 4:42) J.Sive 52 yd. Field Goal (11-46, 5:32) R.Stevenson 1 yd. run (J.Sive kick) (12-70, 7:21) N.Folk 21 yd. Field Goal (11-46, 5:32) R.Stevenson 1 yd. run (J.Sive kick) (12-70, 7:21) N.Folk 21 yd. Field Goal (14-67, 7:05) N.Westbrook-kihnie 6 yd. pass from M.Rudolph (N.Folk kick) (5-26, 2:26)	Titans  3 10 10 10 10 10 10 10 10 10 10  Titans  0 7 7 7 14 14 14 14 14 14 14 14 19 Patriots  0 3 10 10 10 10 10	17 17 17 17 17 17 17 17 17 17 17 17 17 1
itans oldts	3 4 4 4	6:19 14:57 7:27 Oct. 20 Time 2:57 10:23 4:12 14:54 10:23 4:12 14:54 11:53 14:07 14:18 12:46 6:12 11:08 11:31 11:08 11:08 11:18	T. Pollard 23 yd. run (N.Folk kick) (14-70, 8:41) M. Gay 22 yd. Filed Goal (15-66, 6:22) M. Pittman 10 yd. pass from J. Flacco (M. Gay kick) (11-75, 5:23) D. 2024 Play Description (Drive Plays-Yards, Time) N. Folk 25 yd. Filed Goal (13-61, 7:03) N. Westbrook-likhine 4 yd. pass from M. Rudolph (N. Folk kick) (8-75, 4:45) J. Cook 11 yd. run (T. Bass kick) (3-61, 1:27) A. Cooper 12 yd. pass from J. Allen (T. Bass kick) (6-41, 2:32) T. Bass 28 yd. Filed Goal (9-64, 3:53) T. Bass 28 yd. Filed Goal (10-59, 4:59) R. Davis 16 yd. run (T. Bass kick) (5-84, 2:44) Play Description (Drive Plays-Yards, Time) D. Montgomery 7 yd. run (J. Bates kick) (2-23, 0:28) M. Rudolph 11 yd. run (N. Folk kick) (4-75, 2:13) J. Gibbs 70 yd. run (J. Bates kick) (1-70, 0:10) N. Westbrook-kikhine 5 yd. pass from M. Rudolph (N. Folk kick) (7-70, 4:39) B. Wright 8 yd. pass from J. Coff (J. Bates kick) (3-25, 1:27) A. St. Brown 1 yd. pass from J. Coff (J. Bates kick) (4-12, 1:02) S. LaPorta 3 yd. pass from J. Coff (J. Bates kick) (3-26, 1:25) J. Bates 51 yd. Field Goal (8-48, 4:00) v. 3, 2024 Play Description (Drive Plays-Yards, Time) N. Vannett 9 yd. pass from M. Rudolph (N. Folk kick) (6-75, 4:42) J. Sive Sive A. Folk Goal (11-46, 5:32) R. Stevenson 1 yd. run Sive kick) (1-70, 7:21) N. Folk 21 yd. Field Goal (14-67, 7:05) N. Westbrook-kikhie 6 yd. pass from M. Rudolph (N. Folk kick) (6-56, 2:26) R. Stevenson 1 yd. run Sive kick) (1-70, 7:21) N. Folk 21 yd. Field Goal (14-67, 7:05) N. Westbrook-kikhie 6 yd. pass from M. Rudolph (N. Folk kick) (6-56, 2:26) R. Stevenson 5 yd. pass from D. Maye (J. Sive kick) (11-50, 11-45)	Titans  3 10 10 10 10 10 10 10 10 10 10 10 11 11	17 17 17 17 17 17 17 17 17 17 17 18 18 18 0 0 0 7 7 14 17 24 27 34  Lions 7 7 7 14 21 28 35 42 49 49 49 52  Titans 7 7 7 7 7 7 7 7 7 7 7 7 7 7 7 7 7 7 7
itans oldts	3 4 4 4	6:19 14:57 7:27 Oct. 20 Time 2:57 10:02 14:54 10:03 4:12 14:54 1:53 4:12 14:54 1:53 14:18 12:51	T.Pollard 23 yd. run (N.Folk kick) (14-70, 8:41) M.Gay 22 yd. Filel Goal (15-66, 6:22) M.Pittman 10 yd. pass from J.Flacco (M.Gay kick) (11-75, 5:23) D. 2024 Play Description (Drive Plays-Yards, Time) N.Folk 25 yd. Field Goal (3-61, 7:03) N.Westbrook-likhine 4 yd. pass from M.Rudolph (N.Folk kick) (8-75, 4:45) J.Cook 11 yd. run (T.Bass kick) (3-61, 1:27) A.Cooper 12 yd. pass from J.Allen (T.Bass kick) (6-41, 2:32) T.Bass 28 yd. Field Goal (4-64, 3:53) Ty.Johnson 4 yd. pass from J.Allen (T.Bass kick) (6-56, 2:55) T.Bass 30 yd. Field Goal (10-59, 4:59) R. Davis 16 yd. run (T.Bass kick) (5-84, 2:44) 27, 2024 Play Description (Drive Plays-Yards, Time) D.Montgomery 7 yd. run (J.Bates kick) (2-23, 0:28) M.Rudolph 11 yd. run (N.Folk kick) (4-75, 2:13) J.Gibbs 70 yd. run (J.Bates kick) (1-70, 0:10) N.Westbrook-kihnie 5 yd. pass from M.Rudolph (N.Folk kick) (7-70, 4:39) B.Wright 8 yd. pass from J.Goff (J.Bates kick) (3-25, 1:27) A.St. Brown 1 yd. pass from J.Goff (J.Bates kick) (3-26, 1:25) J.Bates 51 yd. Field Goal (4-8, 4:00) V. 3, 2024 Play Description (Drive Plays-Yards, Time) N.Vannett 9 yd. pass from M.Rudolph (N.Folk kick) (8-75, 4:42) J.Sive 52 yd. Field Goal (11-46, 5:32) R.Stevenson 1 yd. run (J.Sive kick) (12-70, 7:21) N.Folk 21 yd. Field Goal (11-46, 5:32) R.Stevenson 1 yd. run (J.Sive kick) (12-70, 7:21) N.Folk 21 yd. Field Goal (14-67, 7:05) N.Westbrook-kihnie 6 yd. pass from M.Rudolph (N.Folk kick) (5-26, 2:26)	Titans  3 10 10 10 10 10 10 10 10 10 10  Titans  0 7 7 7 14 14 14 14 14 14 14 14 17 18 19 10 10 10 10 10 10 10 10 10 10 10 10 10	17 17 17 17 17 17 17 17 17 17 17 17 17 1
itans oldts	3 4 4 4 4	6:19 14:57 7:27 Oct. 20 Time 2:57 11:31 10:04 4:12 9:26 1:53 1:53 14:54 9:26 1:53 15:51 11:37 14:18 12:46 6:12 1:08 ans, No Time 10:18 7:39 4:27 0:00 2:32	T.Pollard 23 yd. run (N.Folk kick) (14-70, 8:41) M.Gay 22 yd. Filed Goal (15-66, 6:22) M.Pittman 10 yd. pass from J.Flacco (M.Gay kick) (11-75, 5:23) D. 2024 Play Description (Drive Plays-Yards, Time) N.Folk 25 yd. Field Goal (3-61, 7:03) N.Westbrook-likhine 4 yd. pass from M.Rudolph (N.Folk kick) (8-75, 4:45) J.Cook 11 yd. run (T.Bass kick) (3-61, 1:27) A.Cooper 12 yd. pass from J.Allen (T.Bass kick) (6-41, 2:32) T. Bass 28 yd. Field Goal (9-64, 3:53) T. Johnson 4 yd. pass from J.Allen (T.Bass kick) (6-56, 2:55) T. Bass 30 yd. Field Goal (9-64, 3:53) T. Bass 30 yd. Field Goal (9-64, 3:59) R. Davis 16 yd. run (T.Bass kick) (5-84, 2:44)  27, 2024 Play Description (Drive Plays-Yards, Time) D.Montgomery 7 yd. run (J.Bates kick) (2-23, 0:28) M. Rudolph 11 yd. run (N.Folk kick) (4-75, 2:13) J.Gibbs 70 yd. run (J.Bates kick) (1-70, 0:10) N.Westbrook-kihnie 5 yd. pass from M.Rudolph (N.Folk kick) (7-70, 4:39) B.Wright 8 yd. pass from J.Goff (J.Bates kick) (3-25, 1:27) A.St. Brown 1 yd. pass from J.Goff (J.Bates kick) (3-26, 1:25) J.Bates 51 yd. Field Goal (8-48, 4:00) v. 3, 2024 Play Description (Drive Plays-Yards, Time) N.Vannett 9 yd. pass from M.Rudolph (N.Folk kick) (6-75, 4:42) J.Sive 52 vd. Field Goal (11-46, 5:32) R. Stevenson 1 yd. run (J.Syekick) (12-70, 7:21) N.Folk 21 yd. Field Goal (14-67, 7:05) N.Vestbrook-kihnie 6 yd. pass from M.Rudolph (N.Folk kick) (6-75, 4:42) J.Sive 52 vd. Field Goal (14-67, 7:05) N.Vestbrook-kihnie 6 yd. pass from D.Maye (J.Sive kick) (11-50, 1:45) N.Folk 25 yd. Field Goal (13-72, 7:28)	Titans  3 10 10 10 10 10 10 10 10 10 10 10 10 10	17 17 17 17 17 17 17 17 17 17 17 17 17 1
itans control	3 4 4 4	6:19 14:57 7:27 Oct. 20 Time 2:57 11:31 10:04 10:23 4:12 7:58 10:34 10:23 11:37 12:51 10:3	T.Pollard 23 yd. run (N.Folk kick) (14-70, 8:41) M.Gay 22 yd. Filel Goal (15-66, 6:22) M.Pittman 10 yd. pass from J.Flacco (M.Gay kick) (11-75, 5:23) D. 2024 Play Description (Drive Plays-Yards, Time) N.Folk 25 yd. Field Goal (3-61, 7:03) N.Westbrook-likhine 4 yd. pass from M.Rudolph (N.Folk kick) (8-75, 4:45) J.Cook 11 yd. run (T.Bass kick) (3-61, 1:27) A.Cooper 12 yd. pass from J.Allen (T.Bass kick) (6-41, 2:32) T.Bass 28 yd. Field Goal (4-64, 3:53) Ty.Johnson 4 yd. pass from J.Allen (T.Bass kick) (6-56, 2:55) T.Bass 30 yd. Field Goal (10-59, 4:59) R. Davis 16 yd. run (T.Bass kick) (5-84, 2:44) 27, 2024 Play Description (Drive Plays-Yards, Time) D.Montgomery 7 yd. run (J.Bates kick) (2-23, 0:28) M.Rudolph 11 yd. run (N.Folk kick) (4-75, 2:13) J.Gibbs 70 yd. run (J.Bates kick) (1-70, 0:10) N.Westbrook-kihnie 5 yd. pass from M.Rudolph (N.Folk kick) (7-70, 4:39) B.Wright 8 yd. pass from J.Goff (J.Bates kick) (3-25, 1:27) A.St. Brown 1 yd. pass from J.Goff (J.Bates kick) (3-25, 1:27) A.St. Brown 1 yd. pass from J.Goff (J.Bates kick) (3-26, 1:25) J.Bates 51 yd. Field Goal (8-48, 4:00) v. 3, 2024 Play Description (Drive Plays-Yards, Time) N.Vannett 9 yd. pass from M.Rudolph (N.Folk kick) (8-75, 4:42) J.Sive 52 yd. Field Goal (11-46, 5:32) R.Stevenson 1 yd. run (J.Sive kick) (12-70, 7:21) N.Folk 21 yd. Field Goal (11-46, 7:705) N.Vestbrook-kihnie 6 yd. pass from M.Rudolph (N.Folk kick) (6-75, 4:42) J.Sive 52 yd. Field Goal (11-46, 7:705) N.Vestbrook-kihnie 6 yd. pass from M.Rudolph (N.Folk kick) (6-75, 4:42) J.Sive 52 yd. Field Goal (14-67, 7:05) N.Folk 21 yd. Field Goal (14-67, 7:05) N.Folk 21 yd. Field Goal (13-72, 7:28)	Titans  3 10 10 10 10 10 10 10 10 10 10 10  Titans  0 7 7 7 14 14 14 14 14 14 14 17 17  Patriots  0 10 10 10 10 10 10 10 10 10 10 10 10	17 17 17 17 17 17 17 17 17 17 17 17 17 1
ittans control of the	3 4 4 4	6:19 14:57 7:27 Oct. 20 Time 2:57 11:31 10:23 4:12 10:23 4:12 10:31 14:54 9:26 1:53 10:31 14:54 10:31 14:18 12:51 11:37 11:37 10:31 14:18 12:46 10:31	T.Pollard 23 yd. run (N.Folk kick) (14-70, 8:41) M. Gay 22 yd. Filed Goal (15-66, 6:22) M.Pittman 10 yd. pass from J.Flacco (M.Gay kick) (11-75, 5:23) D. 2024 Play Description (Drive Plays-Yards, Time) N.Folk 25 yd. Filed Goal (3:4-1, 7:03) N.Westbrook-likhine 4 yd. pass from M.Rudolph (N.Folk kick) (8-75, 4:45) J.Cook 11 yd. run (T.Bass kick) (3-61, 1:27) A.Cooper 12 yd. pass from J.Allen (T.Bass kick) (6-41, 2:32) T.Bass 28 yd. Filed Goal (9-64, 3:53) T.Johnson 4 yd. pass from J.Allen (T.Bass kick) (6-56, 2:55) T.Bass 30 yd. Filed Goal (10-59, 4:59) R.Davis 16 yd. run (T.Bass kick) (5-84, 2:44) Play Description (Drive Plays-Yards, Time) D.Montgomery 7 yd. run (J.Bates kick) (2-23, 0:28) M.Rudolph 11 yd. run (N.Folk kick) (4-75, 2:13) J.Gibbs 70 yd. run (J.Bates kick) (1-70, 0:10) N.Westbrook-kihnie 5 yd. pass from M.Rudolph (N.Folk kick) (7-70, 4:39) B.Wright 8 yd. pass from J.Goff (J.Bates kick) (3-25, 1:27) A.St. Brown 1 yd. pass from J.Goff (J.Bates kick) (4-12, 1:02) S.LaPorta 3 yd. pass from J.Goff (J.Bates kick) (4-12, 1:02) S.LaPorta 3 yd. pass from J.Goff (J.Bates kick) (3-26, 1:25) J.Bates 51 yd. Field Goal (8-48, 4:00) v. 3, 2024 Play Description (Drive Plays-Yards, Time) N. Vannett 9 yd. pass from M.Rudolph (N.Folk kick) (6-75, 4:42) J.Slve 52 yd. Field Goal (11-46, 5:32) R.Stevenson 1 yd. run G.V. Born M.Rudolph (N.Folk kick) (5-26, 2:26) R.Retsvenson 1 yd. run G.V. Born M.Rudolph (N.Folk kick) (5-26, 2:26) R.Stevenson 5 yd. pass from D.Maye (J.Slve kick) (11-50, 1:45) N.Folk 21 yd. Field Goal (13-72, 7:28)  ov. 10, 2024 Play Description (Drive Plays-Yards, Time) C. Dicker 21 yd. Field Goal (12-68, 6:52) C. Riddey 41 yd. pass from D.Maye (J.Slve kick) (7-72, 3:43)	Titans  3 10 10 10 10 10 10 10 10 10 10 10  Titans  0 7 7 7 14 14 14 14 14 14 14 17 17  Patriots  0 3 10 10 10 10 10 10 10 10 10 10 10 10 10	17 17 17 17 17 17 17 17 17 17 17 17 17 1
itans controlled contr	3 4 4 4	6:19 14:57 7:27 Oct. 20 Time 2:57 11:31 10:04 10:23 4:12 10:04 10:23 4:12 10:04 10:31 14:54 10:31 14:07 3:57 10:31 14:18 12:51 10:08 10:18	T.Pollard 23 yd. run (N.Folk kick) (14-70, 8:41) M.Gay 22 yd. Filel Goal (15-66, 6:22) M.Pittman 10 yd. pass from J.Flacco (M.Gay kick) (11-75, 5:23) D. 2024 Play Description (Drive Plays-Yards, Time) N.Folk 25 yd. Field Goal (3:61, 7:03) N.Westbrook-likhine 4 yd. pass from M.Rudolph (N.Folk kick) (8-75, 4:45) J.Cook 11 yd. run (T.Bass kick) (3:61, 1:27) A.Cooper 12 yd. pass from J.Allen (T.Bass kick) (6-41, 2:32) T.Bass 28 yd. Field Goal (9-44, 3:53) T.Johnson 4 yd. pass from J.Allen (T. Bass kick) (6-56, 2:55) T.Bass 30 yd. Field Goal (10-59, 4:59) R. Davis 16 yd. run (T.Bass kick) (5:84, 2:44)  27, 2024 Play Description (Drive Plays-Yards, Time) D.Montgomery 7 yd. run (J.Bates kick) (2-23, 0:28) M.Rudolph 11 yd. run (J.Bates kick) (4:475, 2:13) J.Gibbs 70 yd. run (J.Bates kick) (1-70, 0:10) N.Westbrook-kihnie 5 yd. pass from M.Rudolph (N.Folk kick) (7-70, 4:39) B.Wright 8 yd. pass from J.Goff (J.Bates kick) (3-25, 1:27) A.St. Brown 1 yd. pass from J.Goff (J.Bates kick) (3-26, 1:25) J.Bates 51 yd. Field Goal (1-46, 5:32) M.Rawmond 7 yd. pass from J.Goff (J.Bates kick) (3-26, 1:25) J.Bates 51 yd. Field Goal (11-46, 5:32) R.Stevenson 1 yd. run (J.Stye kick) (12-70, 7:21) N.Folk 21 yd. Field Goal (11-46, 5:32) R.Stevenson 1 yd. run (J.Stye kick) (12-70, 7:21) N.Folk 21 yd. Field Goal (11-46, 5:32) R.Stevenson 5 yd. pass from D.Maye kick) (12-70, 7:21) N.Folk 21 yd. Field Goal (11-46, 5:32) R.Stevenson 5 yd. pass from D.Maye kick) (11-50, 1:45) N.Folk 25 yd. Field Goal (11-26, 6:55) N.Folk 25 yd. Field Goal (11-26, 5:25) R.Stevenson 5 yd. pass from D.Maye (J.Stye kick) (11-50, 1:45) N.Folk 25 yd. Field Goal (17-66, 6:52) C.Ridley 41 yd. pass from W.Levis (N.Folk kick) (7-72, 3:43) C.Dicker 21 yd. Field Goal (17-65, 73, 3-41)	Titans  3 10 10 10 10 10 10 10 10 10 10 10  Titans  0 7 7 14 14 14 14 14 14 14 17 18 19 Patriots 0 3 10 10 10 10 17 17 17  Titans	17 17 17 17 17 17 17 17 17 17 17 17 18 11 0 0 0 7 14 14 27 34 4 21 28 35 42 24 49 52  Titans 7 7 7 10 10 17 17 20  Charge 3 3 3 6
itans collts  same 6: Tital eam  cam  itans itan	3 4 4 4	6:19 14:57 7:27 Oct. 20 Time 2:57 11:31 10:23 4:12 10:23 4:12 10:31 14:54 9:26 1:53 10:31 14:54 10:31 14:18 12:51 11:37 11:37 10:31 14:18 12:46 10:31	T.Pollard 23 yd. run (N.Folk kick) (14-70, 8:41) M. Gay 22 yd. Filed Goal (15-66, 6:22) M.Pittman 10 yd. pass from J.Flacco (M.Gay kick) (11-75, 5:23) D. 2024 Play Description (Drive Plays-Yards, Time) N.Folk 25 yd. Filed Goal (3:4-1, 7:03) N.Westbrook-likhine 4 yd. pass from M.Rudolph (N.Folk kick) (8-75, 4:45) J.Cook 11 yd. run (T.Bass kick) (3-61, 1:27) A.Cooper 12 yd. pass from J.Allen (T.Bass kick) (6-41, 2:32) T.Bass 28 yd. Filed Goal (9-64, 3:53) T.Johnson 4 yd. pass from J.Allen (T.Bass kick) (6-56, 2:55) T.Bass 30 yd. Filed Goal (10-59, 4:59) R.Davis 16 yd. run (T.Bass kick) (5-84, 2:44) Play Description (Drive Plays-Yards, Time) D.Montgomery 7 yd. run (J.Bates kick) (2-23, 0:28) M.Rudolph 11 yd. run (N.Folk kick) (4-75, 2:13) J.Gibbs 70 yd. run (J.Bates kick) (1-70, 0:10) N.Westbrook-kihnie 5 yd. pass from M.Rudolph (N.Folk kick) (7-70, 4:39) B.Wright 8 yd. pass from J.Goff (J.Bates kick) (3-25, 1:27) A.St. Brown 1 yd. pass from J.Goff (J.Bates kick) (4-12, 1:02) S.LaPorta 3 yd. pass from J.Goff (J.Bates kick) (4-12, 1:02) S.LaPorta 3 yd. pass from J.Goff (J.Bates kick) (3-26, 1:25) J.Bates 51 yd. Field Goal (8-48, 4:00) v. 3, 2024 Play Description (Drive Plays-Yards, Time) N. Vannett 9 yd. pass from M.Rudolph (N.Folk kick) (6-75, 4:42) J.Slve 52 yd. Field Goal (11-46, 5:32) R.Stevenson 1 yd. run G.V. Born M.Rudolph (N.Folk kick) (5-26, 2:26) R.Retsvenson 1 yd. run G.V. Born M.Rudolph (N.Folk kick) (5-26, 2:26) R.Stevenson 5 yd. pass from D.Maye (J.Slve kick) (11-50, 1:45) N.Folk 21 yd. Field Goal (13-72, 7:28)  ov. 10, 2024 Play Description (Drive Plays-Yards, Time) C. Dicker 21 yd. Field Goal (12-68, 6:52) C. Riddey 41 yd. pass from D.Maye (J.Slve kick) (7-72, 3:43)	Titans  3 10 10 10 10 10 10 10 10 10 10 10  Titans  0 7 7 14 14 14 14 14 14 14 17 17  Patriots  10 10 10 10 10 10 10 10 10 10 10 10 10	17 17 17 17 17 17 17 17 17 17 17 17 17 1
itans oolts	3 4 4 4	6:19 14:57 7:27 Oct. 20 Time 2:57 11:31 10:04 10:23 4:12 10:04 10:23 4:12 10:04 10:37 4:12 10:08 10:31 11:37 2:18 12:46 6:12 10:08 10:18 7:13 2:18 12:46 6:12 10:08 10:38 12:51 12:51 12:5	T.Pollard 23 yd. run (N.Folk kick) (14-70, 8:41) M.Gay 22 yd. Filed Goal (15-66, 6:22) M.Pittman 10 yd. pass from J.Flacco (M.Gay kick) (11-75, 5:23) D. 2024 Play Description (Drive Plays-Yards, Time) N.Folk 25 yd. Filed Goal (3-61, 7:03) N.Westbrook-likhine 4 yd. pass from M.Rudolph (N.Folk kick) (8-75, 4:45) J.Cook 11 yd. run (T.Bass kick) (3-61, 1:27) A.Cooper 12 yd. pass from J.Allen (T.Bass kick) (6-41, 2:32) T.Bass 28 yd. Field Goal (9-64, 3:53) T.J.Johnson 4 yd. pass from J.Allen (T.Bass kick) (6-56, 2:55) T.Bass 30 yd. Field Goal (9-64, 3:53) T.J.Johnson 4 yd. pass from J.Allen (T.Bass kick) (6-56, 2:55) T.Bass 30 yd. Field Goal (10-59, 4:59) R.Davis 16 yd. run (T.Bass kick) (5-84, 2:44)  27, 2024 Play Description (Drive Plays-Yards, Time) D.Montgomery 7 yd. run (J.Bates kick) (4-75, 2:13) J.Gibbs 70 yd. run (J.Bates kick) (4-75, 2:13) J.Gibbs 70 yd. run (J.Bates kick) (1-70, 0:10) N.Westbrook-kihnie 5 yd. pass from M.Rudolph (N.Folk kick) (7-70, 4:39) B.Wright 8 yd. pass from J.Goff (J.Bates kick) (3-25, 1:27) A.St. Brown 1 yd. pass from J.Goff (J.Bates kick) (3-25, 1:27) A.St. Brown 1 yd. pass from J.Goff (J.Bates kick) (3-26, 1:25) J.Bates 51 yd. Field Goal (1-46, 5:32) N.Raymond 90 yd. punt return (J.Bates kick) (3-26, 1:25) J.Bates 51 yd. Field Goal (1-46, 5:32) N. Vannett 9 yd. pass from M.Rudolph (N.Folk kick) (8-75, 4:42) J.Stye 52 yd. Field Goal (1-46, 5:32) N. Vannett 9 yd. pass from M.Rudolph (N.Folk kick) (6-26, 2:26) R.Stevenson 1 yd. run (J.Stye kick) (1-70, 7:21) N.Folk 21 yd. Field Goal (1-46, 7:705) N. Westbrook-kihne 6 yd. pass from M.Rudolph (N.Folk kick) (6-26, 2:26) R.Stevenson 5 yd. pass from D.Maye (J.Stye kick) (11-50, 1:45) N.Folk 21 yd. Field Goal (14-67, 7:05) N. Westbrook-kihne 6 yd. pass from M.Rudolph (N.Folk kick) (6-72, 2:43) C.Dicker 21 yd. Field Goal (1-62, 7:09) O.J. O.Johnston 14 yd. pass from W.Rudolph (N.Folk kick) (7-72, 3:43) C.Dicker 21 yd. Field Goal (1-62, 7:09) O.Johnston 14 yd. pass from W.Rudolph (N.Folk kick) (7-43, 4:27)	Titans  3 10 10 10 10 10 10 10 10 10 10 10  Titans  0 7 7 7 14 14 14 14 14 14 14 17 17  Patriots  0 3 10 10 10 10 17 17 17  Titans	17 17 17 17 17 17 17 17 17 17 17 17 17 1
itans oldts	3 4 4 4	6:19 14:57 7:27 Oct. 20 Time 2:57 11:31 10:04 4:12 10:23 4:12 5:51 10:31 4:54 9:26 1:53 7:36 10:31 14:54 12:51 10:31 14:18 12:46 6:12 1:08 ans, No Time 10:18 7:13 7:39 7:39 8:08 8:08 8:08 8:08 8:08 8:08 8:08 8:0	T. Pollard 23 yd. run (N.Folk kick) (14-70, 8:41) M. Gay 22 yd. Field Goal (15-66, 6:22) M.Pittman 10 yd. pass from J.Flacco (M.Gay kick) (11-75, 5:23)  J. 2024 Play Description (Drive Plays-Yards, Time) N.Folk 25 yd. Field Goal (3-61, 7:03) N. Westbrook-ikhine 4 yd. pass from M.Rudolph (N.Folk kick) (8-75, 4:45) J. Cook 11 yd. run (T.Bass kick) (3-61, 1:27) A. Cooper 12 yd. pass from J.Allen (T.Bass kick) (6-41, 2:32) T.Bass 28 yd. Field Goal (9-44, 3:53) T.y. Johnson 4 yd. pass from J.Allen (T. Bass kick) (6-56, 2:55) T.Bass 30 yd. Field Goal (9-44, 3:54) T.J. Davis 16 yd. run (T.Bass kick) (5-84, 2:44)  27, 2024 Play Description (Drive Plays-Yards, Time) D. Montgomery 7 yd. run (J.Bates kick) (2-23, 0:28) M.Rudolph 11 yd. run (N.Folk kick) (4-75, 2:13) J.Gibbs 70 yd. run (J. Bates kick) (4-70, 1:0) N. Westbrook-Ikhine 5 yd. pass from M.Rudolph (N.Folk kick) (7-70, 4:39) B.Wirght 8 yd. pass from J.Goff (J.Bates kick) (4-12, 1:02) S.LaPorta 3 yd. pass from D. Montgomery (J.Bates kick) (7-22, 3:59) K.Raymond 9 yd. punt return (J.Bates kick) K.Raymond 7 yd. pass from M.Rudolph (N.Folk kick) K.Raymond 7 yd. pass from M.Rudolph (N.Folk kick) J.Bates 51 yd. Field Goal (1-46, 5:32) R. Stevenson 1 yd. run (J.Styck kick) N. Syle 52 yd. Field Goal (1-46, 7:05) N. Westbrook-Ikhine 6 vd. pass from M.Rudolph (N.Folk kick) (5-26, 2:26) R. Stevenson 7 yd. pass from M.Rudolph (N.Folk kick) (5-26, 2:26) R. Stevenson 7 yd. pass from M.Rudolph (N.Folk kick) (5-26, 2:26) R. Stevenson 7 yd. pass from M.Rudolph (N.Folk kick) (5-26, 2:26) R. Stevenson 7 yd. pass from M.Rudolph (N.Folk kick) (1-50, 1:45) N.Polk 21 yd. Field Goal (1-46, 7:05) N. Westbrook-Ikhine 6 yd. pass from M.Rudolph (N.Folk kick) (1-50, 1:45) N.Folk 21 yd. Field Goal (1-46, 7:05) N. Westbrook-Ikhine 6 yd. pass from M.Rudolph (N.Folk kick) (1-50, 1:45) N.Folk 21 yd. Field Goal (1-62, 7:09) Ov. 10, 2024 Play Description (Drive Plays-Yards, Time) C. Dicker 21 yd. Field Goal (1-1-62, 7:09) O. Johnston 16 yd. pass from M.Folk kick) (1-61, 4:24) N.Folk 21 yd. Field Go	Titans  3 10 10 10 10 10 10 10 10 10 10 10 10  Titans  0 7 7 7 14 14 14 14 14 14 14 17 17  Titans  0 7 7 7 10 10 10 10	17 17 17 17 17 17 17 17 17 17 18 Bills 0 0 7 7 14 17 24 27 34  Lions 7 7 7 14 21 28 35 42 49 952  Titan: 7 7 7 10 17 7 10 17 17 20  Charge 3 3 6 6 13 3 13 20 27
itans olotts  same 6: Tita eam itans harqers itans harqers	1 1 2 2 2 3 3 3 4 4 4 4 5 5 ms @ Char Ott	6:19 14:57 7:27 Oct. 20 Time 2:57 11:31 10:04 4:12 2:57 11:31 10:04 4:12 1:53 11:31 10:04 1:53 11:31 10:04 1:53 11:31 10:31 14:54 12:51 11:37 11:37 11:38 12:46 12:31 11:38 12:46 12:31 11:38 12:48 12:31 11:38 12:48 12:31 11:38 12:48 12:31 11:38 12:48 12:31 11:38 12:48 12:31 11:38 12:48 12:31 11:38 12:48 12:31 11:38 12:48 12:31 11:38 12:48 12:31 11:38 12:48 12:31 11:38 12:48 12:31 11:38 12:48 12:31 11:38 12:48 12:31 11:38 12:48 12:31 13	T. Pollard 23 yd. run (N.Folk kick) (14-70, 8:41) M. Gay 22 yd. Field Goal (15-66, 6:22) M.Pittman 10 yd. pass from J.Flacco (M.Gay kick) (11-75, 5:23)  J. 2024 Play Description (Drive Plays-Yards, Time) N.Folk 25 yd. Field Goal (3-61, 7:03) N. Westbrook-ikhine 4 yd. pass from M.Rudolph (N.Folk kick) (8-75, 4:45) J. Cook 11 yd. run (T.Bass kick) (3-61, 1:27) A. Cooper 12 yd. pass from J.Allen (T.Bass kick) (6-41, 2:32) T.Bass 28 yd. Field Goal (4-4), 3:53) T.y. Johnson 4 yd. pass from J.Allen (T.Bass kick) (6-56, 2:55) T.Bass 30 yd. Field Goal (10-59, 4:59) R. Davis 16 yd. run (T.Bass kick) (5-84, 2:44)  27, 2024 Play Description (Drive Plays-Yards, Time) D. Montgomery 7 yd. run (J.Bates kick) (2-23, 0:28) M.Rudolph 11 yd. run (W.Folk kick) (4-75, 2:13) J. Gibbs 70 yd. run (J. Bates kick) (4-72, 2:13) J. Gibbs 70 yd. run (J. Bates kick) (1-70, 0:10) N. Westbrook-likhine 5 yd. pass from M.Rudolph (N.Folk kick) (7-70, 4:39) B. Wright 8 yd. pass from J. Coff (J.Bates kick) (4-12, 1:02) S.LaPorta 3 yd. pass from J. Coff (J.Bates kick) (4-12, 1:02) S.LaPorta 3 yd. pass from J.Coff (J.Bates kick) (3-26, 1:25) J.Bates 51 yd. Field Goal (1-46, 5:32) M. Raymond 7 yd. pass from M.Rudolph (N.Folk kick) (3-72, 2:59) K. Raymond 7 yd. pass from M.Rudolph (N.Folk kick) (3-76, 1:25) J.Bates 51 yd. Field Goal (1-46, 5:32) R. Stevenson 1 yd. run (J.Styc kick) (12-70, 7:21) N. Folk 21 yd. Field Goal (1-46, 7:05) N. Westbrook-likhine 6 vd. pass from M.Rudolph (N.Folk kick) (5-26, 2:26) R. Stevenson 5 vd. pass from M.Rudolph (N.Folk kick) (1-50, 1:45) N.Folk 21 yd. Field Goal (1-46, 7:05) N. Westbrook-likhine 6 vd. pass from M.Rudolph (N.Folk kick) (1-50, 1:45) N.Folk 21 yd. Field Goal (1-62, 7:02) N. Folk 22 yd. Field Goal (1-62, 7:02) N. Holk 21 yd. Field Goal (1-1-62, 7:05) N. Westbrook-likhine 6 vd. pass from M.Rudolph (N.Folk kick) (7-72, 3:43) C. Dicker 21 yd. Field Goal (1-62, 7:09) O. J. Henbert 4 yd. pass from M.Budolph (N.Folk kick) (7-72, 3:43) C. Dicker 21 yd. Field Goal (1-62, 7:09) O. Johnston 16 yd. pass from M.Budol	Titans  3 10 10 10 10 10 10 10 10 10 10 10  Titans  0 7 7 7 14 14 14 14 14 14 14 17 17  Patriots  0 3 10 10 10 10 17 17 17  Titans	17 17 17 17 17 17 17 17 17 17 17 17 17 1
itans cololls	1 1 2 2 2 3 3 3 4 4 4 4 5 5 ms @ Char Ott	6:19 14:57 7:27 Oct. 20 Time 2:57 11:31 10:04 10:23 4:12 10:04 10:23 4:12 10:08 10:31 10:3	T. Pollard 23 yd. run (N.Folk kick) (14-70, 8:41) M. Gay 22 yd. Field Goal (15-66, 6:22) M.Pittman 10 yd. pass from J.Flacco (M.Gay kick) (11-75, 5:23)  J. 2024 Play Description (Drive Plays-Yards, Time) N.Folk 25 yd. Field Goal (3-61, 7:03) N. Westbrook-ikhine 4 yd. pass from M.Rudolph (N.Folk kick) (8-75, 4:45) J. Cook 11 yd. run (T.Bass kick) (3-61, 1:27) A. Cooper 12 yd. pass from J.Allen (T.Bass kick) (6-41, 2:32) T.Bass 28 yd. Field Goal (9-44, 3:53) T.y. Johnson 4 yd. pass from J.Allen (T. Bass kick) (6-56, 2:55) T.Bass 30 yd. Field Goal (9-44, 3:54) T.J. Davis 16 yd. run (T.Bass kick) (5-84, 2:44)  27, 2024 Play Description (Drive Plays-Yards, Time) D. Montgomery 7 yd. run (J.Bates kick) (2-23, 0:28) M.Rudolph 11 yd. run (N.Folk kick) (4-75, 2:13) J.Gibbs 70 yd. run (J. Bates kick) (4-70, 1:0) N. Westbrook-Ikhine 5 yd. pass from M.Rudolph (N.Folk kick) (7-70, 4:39) B.Wirght 8 yd. pass from J.Goff (J.Bates kick) (4-12, 1:02) S.LaPorta 3 yd. pass from D. Montgomery (J.Bates kick) (7-22, 3:59) K.Raymond 9 yd. punt return (J.Bates kick) K.Raymond 7 yd. pass from M.Rudolph (N.Folk kick) K.Raymond 7 yd. pass from M.Rudolph (N.Folk kick) J.Bates 51 yd. Field Goal (1-46, 5:32) R. Stevenson 1 yd. run (J.Styck kick) N. Syle 52 yd. Field Goal (1-46, 7:05) N. Westbrook-Ikhine 6 vd. pass from M.Rudolph (N.Folk kick) (5-26, 2:26) R. Stevenson 7 yd. pass from M.Rudolph (N.Folk kick) (5-26, 2:26) R. Stevenson 7 yd. pass from M.Rudolph (N.Folk kick) (5-26, 2:26) R. Stevenson 7 yd. pass from M.Rudolph (N.Folk kick) (5-26, 2:26) R. Stevenson 7 yd. pass from M.Rudolph (N.Folk kick) (1-50, 1:45) N.Polk 21 yd. Field Goal (1-46, 7:05) N. Westbrook-Ikhine 6 yd. pass from M.Rudolph (N.Folk kick) (1-50, 1:45) N.Folk 21 yd. Field Goal (1-46, 7:05) N. Westbrook-Ikhine 6 yd. pass from M.Rudolph (N.Folk kick) (1-50, 1:45) N.Folk 21 yd. Field Goal (1-62, 7:09) Ov. 10, 2024 Play Description (Drive Plays-Yards, Time) C. Dicker 21 yd. Field Goal (1-1-62, 7:09) O. Johnston 16 yd. pass from M.Folk kick) (1-61, 4:24) N.Folk 21 yd. Field Go	Titans  3 10 10 10 10 10 10 10 10 10 10 10 10  Titans  0 7 7 7 14 14 14 14 14 14 14 17 17  Titans  0 7 7 7 10 10 10 10	17 17 17 17 17 17 17 17 17 17 17 17 17 1
itans collis col	3 4 4 4	6:19 14:57 7:27 Oct. 20 Time 2:57 11:31 10:04 10:23 4:12 2:57 11:31 14:54 9:26 10:31 14:54 10:31 14:57 10:31 14:58 12:51 10:31 14:18 12:51 10:31 14:18 12:51 10:31 14:18 12:51 10:31 14:18 12:51 10:31 14:18 12:51 10:31 14:18 12:51 10:31 14:18 12:51 10:31 14:18 12:51 10:31 14:18 12:51 10:31 14:18 12:51 10:31 14:18 12:51 10:31 14:18 12:51 10:31 14:18 12:51 10:31 14:18 12:51 10:31 14:18 12:51 10:31 14:31 16:31	T. Pollard 23 yd. run (N.Folk kick) (14-70, 8:41) M. Gay 22 yd. Fileld Goal (15-66, 6:22) M.Pittman 10 yd. pass from J.Flacco (M.Gay kick) (11-75, 5:23) D. 2024 Play Description (Drive Plays-Yards, Time) N.Folk 25 yd. Field Goal (13-61, 7:03) N. Westbrook-ikhine 4 yd. pass from M.Rudolph (N.Folk kick) (8-75, 4:45) J. Cook 11 yd. run (T.Bass kick) (3-61, 1:27) A. Cooper 12 yd. pass from J.Allen (T. Bass kick) (6-41, 2:32) T. Bass 28 yd. Field Goal (9-64, 3:53) T. Johnson 4 yd. pass from J.Allen (T. Bass kick) (6-56, 2:55) T. Bass 30 yd. Field Goal (9-64, 3:54) T. Johnson 4 yd. pass from J.Allen (T. Bass kick) (6-56, 2:55) T. Bass 30 yd. Field Goal (10-59, 4:59) R. Davis 16 yd. run (T.Bass kick) (6:84, 2:44)  27, 2024 Play Description (Drive Plays-Yards, Time) D.Montgomery 7 yd. run (J.Bates kick) (2-23, 0:28) M. Rudolph 11 yd. run (J.Bates kick) (4-15, 2:13) J. Gibbs 70 yd. run (J.Bates kick) (4-17, 0:10) N. Westbrook-ikhine 5 yd. pass from M.Rudolph (N.Folk kick) (7-70, 4:39) B. Wiright 8 yd. pass from J.Goff (J.Bates kick) (3-25, 1:27) A.St. Brown 1 yd. pass from J.Goff (J.Bates kick) (3-25, 1:27) S.LaPorta 3 yd. pass from D.Montgomery (J.Bates kick) (7-22, 3:59) K.Raymond 7 yd. pass from J.Goff (J.Bates kick) (4-12, 1:02) S.LaPorta 3 yd. pass from M.Rudolph (N.Folk kick) K.Raymond 7 yd. pass from M.Rudolph (N.Folk kick) K.Raymond 7 yd. pass from M.Rudolph (N.Folk kick) N. Field Goal (11-46, 5:32) S.Netevenson 1 yd. run (J.Stye kick) (12-70, 7:21) N. Folk 21 yd. Field Goal (11-46, 5:32) N. Westbrook-ikhine 6 yd. pass from M.Rudolph (N.Folk kick) (5-26, 2:26) R. Stevenson 1 yd. run (J.Stye kick) (12-70, 7:21) N. Folk 21 yd. Field Goal (11-67, 7:05) N. Westbrook-ikhine 6 yd. pass from M.Rudolph (N.Folk kick) (5-26, 2:26) R. Stevenson 1 yd. run (J.Stye kick) (11-60, 7:09) Ov. 10, 2024 Play Description (Drive Plays-Yards, Time) C. Dicker 21 yd. Field Goal (11-67, 7:05) N. Hestbrook-ikhine 6 yd. pass from M.Levis (N.Folk kick) (7-72, 3:43) C. Dicker 21 yd. Field Goal (11-68, 6:52) C. Ridley 41 yd. pass from M.Levis	Titans  3 10 10 10 10 10 10 10 10 10 10 10 10  Titans  0 7 7 14 14 14 14 14 14 14 17 17 17  Titans  0 7 7 7 10 10 10 10 10 17  Vikings	17 17 17 17 17 17 17 17 17 17 17 17 18 18 18 0 0 0 7 14 14 27 34 4 24 27 34 4 21 28 35 42 24 49 52  Titans 7 7 7 10 10 17 17 20  Charge 3 3 6 13 3 3 6 13 13 3 20 27 27 Titans 3
Titlans Coolts C	3 4 4 4	6:19 14:57 7:27 Oct. 20 Time 2:57 11:31 10:04 10:23 4:12 10:04 10:23 4:12 10:04 10:31 14:54 10:31 14:54 10:31 12:46 10:31 12:41 10:31 12:48 12:51 10:08 10:18 12:51 10:08 10:18 12:51 10:08 10:18 12:51 10:08 10:18 12:51 10:08 10:18 12:51 10:08 10:18 12:51 10:08 10:18 12:51 10:08 10:18 12:51 10:08 10:1	T. Pollard 23 yd. run (N.Folk kick) (14-70, 8:41) M. Gay 22 yd. Filel Goal (15-66, 6:22) M. Pittman 10 yd. pass from J. Flacco (M.Gay kick) (11-75, 5:23) D. 2024 Play Description (Drive Plays-Yards, Time) N. Folk 25 yd. Fileld Goal (13-61, 7:03) N. Westbrook-likhine 4 yd. pass from M. Rudolph (N. Folk kick) (8-75, 4:45) J. Cook 11 yd. run (T.Bass kick) (3-61, 1:27) A. Cooper 12 yd. pass from J. Allen (T. Bass kick) (6-41, 2:32) T. Bass 28 yd. Field Goal (9-64, 3:53) T. Johnson 4 yd. pass from J. Allen (T. Bass kick) (6-56, 2:55) T. Bass 30 yd. Field Goal (9-64, 3:53) T. Johnson 4 yd. pass from J. Allen (T. Bass kick) (6-56, 2:55) T. Bass 30 yd. Field Goal (10-59, 4:59) R. Davis 16 yd. run (T. Bass kick) (6-84, 2:44)  27, 2024 Play Description (Drive Plays-Yards, Time) D. Montgomery 7 yd. run (J. Bates kick) (4-75, 2:13) J. Gibbs 70 yd. run (J. Bates kick) (4-77, 0:10) N. Westbrook-kihnie 5 yd. pass from M. Rudolph (N. Folk kick) (7-70, 4:39) B. Wright 8 yd. pass from J. Goff (J. Bates kick) (3-25, 1:27) A. St. Brown 1 yd. pass from J. Goff (J. Bates kick) (4-12, 1:02) S. La Porta 3 yd. pass from J. Goff (J. Bates kick) (4-22, 3:59) K. Raymond 90 yd. punt return (J. Bates kick) K. Raymond 7 yd. pass from J. Goff (J. Bates kick) (3-26, 1:25) J. Bates 51 yd. Field Goal (8-48, 4:00)  v. 3, 2024 Play Description (Drive Plays-Yards, Time) N. Vannett 9 yd. pass from M. Rudolph (N. Folk kick) (8-75, 4:42) J. Sive 52 yd. Field Goal (11-46, 5:32) R. Stevenson 1 yd. run (J. Siye kick) (17-70, 7:21) N. Folk 21 yd. Field Goal (14-67, 7:05) N. Westbrook-kihnie 6 yd. pass from M. Rudolph (N. Folk kick) (6-26, 2:26) R. Stevenson 5 yd. pass from D. Maye (J. Siye kick) (11-50, 1:45) N. Folk 21 yd. Field Goal (11-62, 7:09) O. Johnston 16 yd. pass from M. Levis (N. Folk kick) (7-72, 3:43) C. Dicker 21 yd. Field Goal (17-66, 6:52) C. Ridley 14 yd. pass from W. Levis (N. Folk kick) (7-72, 3:43) C. Dicker 21 yd. Field Goal (11-62, 7:09) O. Johnston 16 yd. pass from W. Levis (N. Folk kick) (7-81, 2:35) ov. 17, 2024 Play Description (D	Titans  3 10 10 10 10 10 10 10 10 10 10 10 10  Titans  0 7 7 7 14 14 14 14 14 14 14 17 17  Patriots  0 3 10 10 10 10 17 17 17  Titans  0 7 7 7 10 10 10 17 7 7 7 10 10 10 17 7 7 7	17 17 17 17 17 17 17 17 17 17 17 17 17 1
ittans collts co	3 4 4 4 4	6:19 14:57 7:27 Oct. 20 Time 2:57 11:31 10:04 10:23 4:12 11:53 5, Oct. 2 Time 11:53 5, Oct. 2 11:53 14:07 15:51 10:31 14:07 15:51 10:31 14:07 15:51 10:31 10	T. Pollard 23 yd. run (N.Folk kick) (14-70, 8:41) M.Gay 22 yd. Field Goal (15-66, 6:22) M.Pittman 10 yd. pass from J.Flacco (M.Gay kick) (11-75, 5:23)  D. 2024 Play Description (Drive Plays-Yards, Time) N.Folk 25 yd. Field Goal (13-61, 7:03) N. Westbrook-ikhine 4 yd. pass from M.Rudolph (N.Folk kick) (8-75, 4:45) J.Cook 11 yd. run (T.Bass kick) (3-61, 1:27) A.Cooper 12 yd. pass from J.Allen (T.Bass kick) (6-41, 2:32) T.Bass 28 yd. Field Goal (4-44, 3:53) T.J.Johnson 4 yd. pass from J.Allen (T.Bass kick) (6-56, 2:55) T.Bass 30 yd. Field Goal (10-59, 4:59) R. Davis 16 yd. run (T.Bass kick) (5-84, 2:44)  27, 2024 Play Description (Drive Plays-Yards, Time) D.Montgomery 7 yd. run (J.Bates kick) (2-23, 0:28) M.Rudolph 11 yd. run (N.Folk kick) (4-75, 2:13) J.Gibbs 70 yd. run (J.Bates kick) (4-12, 2:13) J.Gibbs 70 yd. run (J.Bates kick) (4-12, 2:13) J.Gibbs 70 yd. run (J.Bates kick) (1-70, 0:10) N. Westbrook-Ikhine 5 yd. pass from M.Rudolph (N.Folk kick) (7-70, 4:39) B.Wirghl 8 yd. pass from J.Goff (J.Bates kick) (3-25, 1:27) A.St. Brown 1 yd. pass from J.Goff (J.Bates kick) (3-25, 1:27) S.LaPorta 3 yd. pass from J.Goff (J.Bates kick) (4-12, 1:02) S.LaPorta 3 yd. pass from J.Goff (J.Bates kick) (4-12, 1:02) S.LaPorta 3 yd. pass from M.Rudolph (N.Folk kick) K.Raymond 7 yd. pass from M.Rudolph (N.Folk kick) K.Raymond 7 yd. pass from M.Rudolph (N.Folk kick) K.Raymond 7 yd. pass from M.Rudolph (N.Folk kick) S.LaPorta 3 yd. pass from M.Rudolph (N.Folk kick) K.Raymond 7 yd. pass from M.Rudolph (N.Folk kick) K.Raymond 7 yd. pass from M.Rudolph (N.Folk kick) (5-26, 2:26) R.Stevenson 1 yd. run (J.Slye kick) (12-70, 7:21) N.Folk 21 yd. Field Goal (14-64, 5:32) R.Stevenson 1 yd. run (J.Slye kick) (12-70, 7:21) N.Folk 21 yd. Field Goal (16-67, 7:05) N.Westbrook-Ikhine 6 yd. pass from M.Rudolph (N.Folk kick) (7-72, 3:43) C.Dicker 31 yd. Field Goal (15-68, 6:52) C.Ridley 41 yd. pass from M.Buels (N.Folk kick) (17-72, 3:43) C.Dicker 31 yd. Field Goal (16-68, 6:52) C.Ridley 41 yd. pass from S.Barnold (17-69, 8:07)  N.Folk 21 yd. Field	Titans  3 10 10 10 10 10 10 10 10 10 10 10 10 10	17 17 17 17 17 17 17 17 17 17 17 17 17 1
itans olotts olo	3 4 4 4	6:19 14:57 7:27 Oct. 20 Time 2:57 11:31 10:04 10:23 4:12 10:04 10:23 4:12 10:04 10:31 14:54 10:31 14:54 10:31 12:46 10:31 12:41 10:31 12:48 12:51 10:08 10:18 12:51 10:08 10:18 12:51 10:08 10:18 12:51 10:08 10:18 12:51 10:08 10:18 12:51 10:08 10:18 12:51 10:08 10:18 12:51 10:08 10:18 12:51 10:08 10:1	T. Pollard 23 yd. run (N.Folk kick) (14-70, 8:41) M. Gay 22 yd. Filel Goal (15-66, 6:22) M. Pittman 10 yd. pass from J. Flacco (M.Gay kick) (11-75, 5:23) D. 2024 Play Description (Drive Plays-Yards, Time) N. Folk 25 yd. Fileld Goal (13-61, 7:03) N. Westbrook-likhine 4 yd. pass from M. Rudolph (N. Folk kick) (8-75, 4:45) J. Cook 11 yd. run (T.Bass kick) (3-61, 1:27) A. Cooper 12 yd. pass from J. Allen (T. Bass kick) (6-41, 2:32) T. Bass 28 yd. Field Goal (9-64, 3:53) T. Johnson 4 yd. pass from J. Allen (T. Bass kick) (6-56, 2:55) T. Bass 30 yd. Field Goal (9-64, 3:53) T. Johnson 4 yd. pass from J. Allen (T. Bass kick) (6-56, 2:55) T. Bass 30 yd. Field Goal (10-59, 4:59) R. Davis 16 yd. run (T. Bass kick) (6-84, 2:44)  27, 2024 Play Description (Drive Plays-Yards, Time) D. Montgomery 7 yd. run (J. Bates kick) (4-75, 2:13) J. Gibbs 70 yd. run (J. Bates kick) (4-77, 0:10) N. Westbrook-kihnie 5 yd. pass from M. Rudolph (N. Folk kick) (7-70, 4:39) B. Wright 8 yd. pass from J. Goff (J. Bates kick) (3-25, 1:27) A. St. Brown 1 yd. pass from J. Goff (J. Bates kick) (4-12, 1:02) S. La Porta 3 yd. pass from J. Goff (J. Bates kick) (4-22, 3:59) K. Raymond 90 yd. punt return (J. Bates kick) K. Raymond 7 yd. pass from J. Goff (J. Bates kick) (3-26, 1:25) J. Bates 51 yd. Field Goal (8-48, 4:00)  v. 3, 2024 Play Description (Drive Plays-Yards, Time) N. Vannett 9 yd. pass from M. Rudolph (N. Folk kick) (8-75, 4:42) J. Sive 52 yd. Field Goal (11-46, 5:32) R. Stevenson 1 yd. run (J. Siye kick) (17-70, 7:21) N. Folk 21 yd. Field Goal (14-67, 7:05) N. Westbrook-kihnie 6 yd. pass from M. Rudolph (N. Folk kick) (6-26, 2:26) R. Stevenson 5 yd. pass from D. Maye (J. Siye kick) (11-50, 1:45) N. Folk 21 yd. Field Goal (11-62, 7:09) O. Johnston 16 yd. pass from M. Levis (N. Folk kick) (7-72, 3:43) C. Dicker 21 yd. Field Goal (17-66, 6:52) C. Ridley 14 yd. pass from W. Levis (N. Folk kick) (7-72, 3:43) C. Dicker 21 yd. Field Goal (11-62, 7:09) O. Johnston 16 yd. pass from W. Levis (N. Folk kick) (7-81, 2:35) ov. 17, 2024 Play Description (D	Titans  3 10 10 10 10 10 10 10 10 10 10 10 10  Titans  0 7 7 7 14 14 14 14 14 14 14 17 17  Patriots  0 3 10 10 10 10 17 17 17  Titans  0 7 7 7 10 10 10 10 17 7 7 7 10 10 10 17 7 7 7	17 17 17 17 17 17 17 17 17 17 17 17 17 1

# **TITANS-BEARS: GAME SUMMARY**



# Week 1: Titans 17, Bears 24 Sunday, Sept. 8, 2024 • 12:00 p.m. CDT • Soldier Field



The Titans traveled to Chicago to face the Bears in Week 1 of the 2024 season and fell by a score of 24-17. The game was a tale of two halves as the Titans jumped to an early 17-0 lead before giving up 24 unanswered points in the second half.

The game got off to a slow start with both teams punting on their first two possessions. On the Bears second possession, **DL Sebastian Joseph-Day** halted the drive with a 19-yard sack of Caleb Williams that pushed the Bears back to the Tennessee 44-yard line and out of field goal range. Tennessee took over at their own 21-yard line after a Bears holding penalty gave the Titans an extra 10 yards on the punt.

RB Tony Pollard gave the Titans an early 7-0 lead after finding the end zone on a 26-yard touchdown run. The run capped off an eight play, 79-yard drive by the Titans offense in which Pollard racked up 54 yards.

On the ensuing kickoff, RB Julius Chestnut recovered a fumble at the Chicago 23-yard line after the ball bounced off of Bears WR Velus Jones Jr. The Titans cashed in the turnover for three points on a 40-yard field goal by K Nick Folk to go up 10-0 early in the second quarter.

The Titans defense continued their strong performance, forcing another Bears punt on the next possession after CB Jarvis Brownlee made a tackle for a three-yard loss on second-and-one and was on coverage for an incompletion from QB Caleb Williams to WR DeAndre Carter.

Tennessee took over at their own 27-yard line after the punt. **QB Will Levis** then constructed a 14-play, 73-yard drive that culminated in a 17-yard touchdown pass to **TE Chig Okonkwo**. The drive took 8:23 off the clock and saw a 22-yard completion from Levis to **WR Calvin Ridley** on third-and-15 and a three-yard completion to **WR Tyler Boyd** on fourth-and-three to keep the drive alive.

A 24-yard field goal by K Cairo Santos made it 17-3 at the half.

Both teams were forced to punt on their opening second half drives, however **P Ryan Stonehouse** had his punt blocked and picked up by **DB Jonathan Owens** who returned it 21 yards for a touchdown to make it 17-10 with 9:07 left in the third quarter.

Neither team scored again in the third quarter as both teams continued to trade punts. The Bears then cut the lead to 17-13 on a 50-yard field goal by Santos that capped an 11-play, 44-yard drive with 14:51 left in the fourth.

On the next Titans possession, Levis was sacked and fumbled the ball which was recov-

ered by the Bears at Tennessee's 31-yard line. The Titans defense stood stout and forced another Santos field goal, this time from 48 yards to make it 17-16 with 9:52 left.

Facing third-and-six on the next possession, Levis attempted to toss the ball near the sideline to avoid a sack but instead the ball was intercepted by **DB Tyrique Stevensen** who returned it 43 yards for a touchdown. Williams found **RB D'Andre Swift** for the two-point conversion to make it 24-17 with 7:35 left.

Punts by both teams gave the Titans the ball with 2:20 left in the game at their own 18-yard line. Facing fourth-and-10, Levis was intercepted again as he tried to find Boyd down field. Bears then took over with victory formation to seal the loss for the Titans.

	1	2	3	4	Final
Tennessee	7	10	0	0	17
Chicago	0	3	7	14	24

TEAM	SCORING PLAY	TIME
Titans	T.Pollard 26 yd. run (N.Folk kick)	1-0:41
Titans	N.Folk 40 yd Field Goal	2-14:06
Titans	C.Okonkwo 17 yd. pass from W.Levis (N.Folk kick)	2-3:44
Bears	C.Santos 24 yd. Field Goal	2-0:27
Bears	J.Owens 21 yd. return of blocked punt (C.Santos kick)	3-9:07
Bears	C.Santos 50 yd Field Goal	4-14:47
Bears	C.Santos 48 yd. Field Goal	4-9:52
Bears	T.Stevenson 43 yd. interception return (C.Williams-D.Swift pass)	4-7:35

Missed FGs: None Attendance: 59,403 Time of Game: 3:00

Weather: 67°, Mostly Sunny, Wind W 8 mph

Referee: Shawn Smith



### **TEAM STATISTICS**

	Titans	Bears
TOTAL FIRST DOWNS	16	11
THIRD DOWN EFFICIENCY	3-14-21.4% 2	-13-15.4%
FOURTH DOWN EFFICIENCY	1-2-50.0% 2	-2-100.0%
TOTAL NET YARDS	244	148
Plays - Avg.	61-4.0	53-2.8
NET YARDS RUSHING	140	84
Rushes - Avg.	26-5.4	22-3.8
NET YARDS PASSING	104	64
Sacks - Yards Lost	3-23	2-29
PASS ATT-COMP-INT	32-19-2	29-14-0
PUNTS - Avg.	6-44.7	6-45.0
Net Punting Average	34.0	36.7
PUNT RETURNS - Yards	4-30	5-64
KICKOFF RETURNS - Yards	5-127	2-67
INTERCEPTIONS - Yards	0-0	2-52
PENALTIES Number and Yards	8-50	7-55
FUMBLES Number and Lost	1-1	3-1
TOUCHDOWNS	2	2
EXTRA POINTS Made-Attempts	2-2	2-2
RED ZONE EFFICIENCY	1-2-50%	0-1-0%
GOAL TO GO EFFICIENCY	1-1-100%	0-1-0%
SAFETIES	0	0
GIVEAWAYS	3	1
TAKEAWAYS	1	3
TIME OF POSSESSION	34:53	25:07

TITA	NS S	STARTERS				BEARS STARTERS					
OFF	ENS	E	DEFE	NSE		OFF	ENS	E	DEFE	NSE	
TE	85	C.Okonkwo	DE	69	S.Joseph-Day	WR	13	K.Allen	DL	98	M.Sweat
LT	55	J.Latham	DL	93	T.Sweat	WR	2	D.Moore	DL	97	A.Billings
LG	77	P.Skoronski	DT	98	J.Simmons	Т	58	D.Wright	DL	99	G.Dexter
С	79	L.Cushenberry	OLB	49	A.Key	LT	70	B.Jones	DE	95	D.Walker
RG	75	D.Radunz	ILB	56	K.Murray	LG	76	T.Jenkins	LB	53	T.Edwards
RT	78	N.Petit-Frere	ILB	50	J.Gibbens	С	65	C.Shelton	LB	49	T.Edmunds
WR	83	T.Boyd	OLB	58	H.Landry	RG	64	N.Davis	DB	6	K.Gordan
WR	0	C.Ridley	CB	13	C.Awuzie	TE	85	C.Kmet	DB	32	T.Smith
WR	10	D.Hopkins	CB	38	L.Sneed	TE	14	G.Everett	CB	1	J.Johnson
QB	8	W.Levis	S	28	Q.Diggs	QB	18	C.Williams	S	31	K.Byard
RB	20	T.Pollard	S	37	A.Hooker	RB	4	D.Swift	S	9	J.Brisker

ND 20 1.F0	oliaiu	3 3	/ A.IIC	OKEI	
TITAN	NS INDIVIE	DUAL S	TATISTIC	cs	
Rushing	Att	Yds	Avg	Lg	TD
T.Pollard	16	82	5.1	26	1
W.Levis	4	36	9.0	15	0
T.Spears	4	21	5.3	11	0
T.Burks	2	1	0.5	6	0
Total	26	140	5.4	26	1
Passing	Att Cm	p Yds	TD Lg	IN	Rt
W.Levis	32 1	9 127	1 22	2	52.5
Total	32 1	9 127	1 22	2	52.5
Receiving	No	Yds	Avg	Lg	TD
T.Spears	4	11	2.8	5	0

Receiving	No	Yds	Avg	Lg	TD
T.Spears	4	11	2.8	5	0
C.Ridley	3	50	16.7	22	0
T.Boyd	3	18	6.0	11	0
T.Pollard	3	12	4.0	8	0
C.Okonkwo	2	15	7.5	17	1
N.Vannett	2	11	5.5	8	0
D.Hopkins	1	8	8.0	8	0
T.Burks	1	2	2.0	2	0
Total	19	127	6.7	22	1
Interceptions	No	Yds	Avg	Lg	TD
None					

### **Leading Tacklers (Press Box Totals)**

A.Hooker 6-5-1, H.Landry 6-3-3; K.Murray 6-3-3 Sacks: H.Landry 1; S.Joseph-Day 1

FF: A.Hooker FR: None

### BEARS INDIVIDUAL STATISTICS

Rushing		Att	Yds	Avg		Lg	TD
D.Swift		10	30	3.0		20	0
C.Williams		5	15	3.0		11	0
D.Moore		1	14	14.0		14	0
V.Jones		2	11	5.5		6	0
T.Homer		2	10	5.0		6	0
K.Herbert		2	4	2.0		4	0
Total		22	84	3.8		20	0
Passing	Att	Cmp	Yds	TD	Lg	IN	Rt
C.Williams	29	14	93	0	13	0	55.7
Total	29	14	93	0	13	0	55.7

Receiving	No	Yds	Avg	Lg	TD
D.Moore	5	36	7.2	13	0
K.Allen	4	29	7.3	9	0
R.Odunze	1	11	11.0	11	0
V.Jones	1	8	8.0	8	0
D.Carter	1	6	6.0	6	0
C.Kmet	1	4	4.0	4	0
G.Everett	1	-1	-1.0	-1	0
Total	14	93	6.6	13	0

Interceptions	No	Yds	Avg	Lg	TD
T.Stevenson	1	43	43.0	43	1
J.Johnson	1	9	9.0	9	0
Total	2	52	26.0	43	- 1

### **Leading Tacklers (Press Box Totals)**

T.Edwards 15-10-5; J.Brisker 10-5-5

Sacks: D.Taylor 2, G.Dexter 1 FF: D.Taylor 1 FR: T.Edwards 1

# **TITANS-JETS: GAME SUMMARY**



# Week 2: Titans 17, Jets 24 Sunday, Sept. 15, 2024 • 12:00 p.m. CDT • Nissan Stadium



In Week 2 of the 2024 season, the Titans hosted the New York Jets and fell by a score of 24-17. Despite a promising start and gaining more offensive yards than the Jets, costly turnovers and a blocked punt proved to be the difference as Tennessee fell to 0-2.

The Titans got on the board first when **WR Calvin Ridley** took a hand off from **QB Will Levis** 10 yards into the end zone scoring his first career rushing touchdown to give the Titans a 7-0 lead with 2:30 left in the first quarter. The touchdown capped a nine-play, 68-yard drive that also included a 15-yard completion from Levis to Ridley on third down.

The Titans defense then forced the Jets to punt after LB Ernest Jones IV and DT Jeffery Simmons stuffed RB Breece Hall for a two-yard loss on third-and-one. Tennessee's offense took over at their own 16-yard line. The Titans were able to drive down to the Jets seven-yard line with the help of a 15-yard run by RB Tony Pollard, a horse collar tackle penalty by the Jets, a roughing the passer penalty, a 17-yard catch from WR Tyler Boyd and an 11-yard catch from Pollard. But as Levis was being sacked on third down, he tried to pitch the ball back to RB Tyjae Spears which was ruled a fumble and recovered by the Jets at the 12-yard line.

The Titans defense once again forced another three-and-out after OLB Harold Landry III sacked QB Aaron Rodgers for a five-yard loss.

Levis was intercepted on a deep ball to WR Treylon Burks on the next play. The Jets were able to capitalize on this turnover, turning in a 12-play, 73-yard drive capped off by a 12-yard touchdown pass from Rodgers to RB Braelon Allen just 1:47 before halftime to tie the game.

The Titans took a 10-7 lead at halftime, however, on a 41-yard field goal by **K Nick Folk**. Levis connected with Pollard for a 22-yard completion and an unnecessary roughness penalty on the Jets put the Titans in field goal range.

The Jets took their first lead of the day on the first possession of the second half. Facing third-and-15, Simmons was called for a roughing the passer penalty that kept the drive alive. Hall broke through for a 30-yard run before Rodgers found him for a 26-yard completion in the end zone two plays later to make it 14-10 at the 12:08 mark of the third quarter.

Later in the third quarter, **P Ryan Stonehouse** had his punt blocked which gave the Jets the ball at the Tennessee 30-yard line. They cashed in on the mistake with a 33-yard field goal from **K Greg Zuerlein** to take a 17-10 lead with 5:58 left in the third.

The Titans answered on the next possession, scoring on a 40-yard pass from Levis to Ridley, who made the catch between two Jets defenders and rolled into the end zone. The score

capped off a five-play, 71-yard drive to tie the game at 17-17 with 3:22 left in the third. The drive was kept alive on a 21-yard scramble from Levis on a third-and-one.

Both teams punted on their first two possessions of the fourth quarter before the Jets took over at their own 26-yard line. Rodgers constructed a seven-play, 74-yard drive that included a 26-yard completion to **WR Garrett Wilson**, a 19-yard completion to **WR Mike Williams** and was capped by a 20-yard touchdown run by Allen to take the 24-17 lead with 4:31 left in the game.

The Titans drove down to the Jets 10-yard line on 10 plays. But facing first-and-goal in the final minute, they were unable to find the end zone and the Jets ended the game in victory formation

SCORING						
	1	2	3	4	Final	
New York Jets	0	7	10	7	24	
Tennessee	7	3	7	0	17	


AM SC	ORING PLAY	TIME
ans C.R	idley 10 yd. run (N.Folk kick)	1-2:30
s B.Al	len 12 yd. pass from A.Rodgers (G.Zuerlein kick)	2-1:47
ans N.Fo	olk 41 yd. Field Goal	2-0:00
s B.H	all 26 yd. pass from A.Rodgers (G.Zuerlein kick)	3-12:08
s G.Z	uerlein 33 yd. Field Goal	3-5:58
ans C.R	idley 40 yd. pass from W.Levis (N.Folk kick)	3-3:22
s B.Al	len 20 yd. run (G.Zuerlein kick)	4-4:31
	ans C.R is B.Al ans N.Fe is B.H is G.Z ans C.R	ans C.Ridley 10 yd. run (N.Folk kick)  S. B.Allen 12 yd. pass from A.Rodgers (G.Zuerlein kick)  N.Folk 41 yd. Field Goal  S. B.Hall 26 yd. pass from A.Rodgers (G.Zuerlein kick)  G.Zuerlein 33 yd. Field Goal  C.Ridley 40 yd. pass from W.Levis (N.Folk kick)

Missed FGs: None Attendance: 65,509 Time of Game: 3:02

Weather: 80°, Cloudy, Wind S 13 mph

......

Referee: Alan Eck



**TEAM STATISTICS** 

	Jets	Titans
TOTAL FIRST DOWNS	16	20
THIRD DOWN EFFICIENCY	5-12-41.7% 5	5-12-41.7%
FOURTH DOWN EFFICIENCY	0-0-0.0%	0-1-0.0%
TOTAL NET YARDS	265	300
Plays - Avg.	56-4.7	60-5.0
NET YARDS RUSHING	101	130
Rushes - Avg.	24-4.2	28-4.6
NET YARDS PASSING	164	170
Sacks - Yards Lost	2-12	4-22
PASS ATT-COMP-INT	30-18-0	28-19-1
PUNTS - Avg.	6-50.3	5-45.2
Net Punting Average	44.2	38.2
PUNT RETURNS - Yards	3-35	5-37
KICKOFF RETURNS - Yards	2-57	2-52
INTERCEPTIONS - Yards	1-0	0-0
PENALTIES Number and Yards	7-70	5-45
FUMBLES Number and Lost	0-0	1-1
TOUCHDOWNS	3	2
EXTRA POINTS Made-Attempts	3-3	2-2
RED ZONE EFFICIENCY	1-2-50%	1-4-25%
GOAL TO GO EFFICIENCY	0-0-0%	1-3-33%
SAFETIES	0	0
GIVEAWAYS	0	2
TAKEAWAYS	2	0
TIME OF POSSESSION	30:03	29:57

JET	JETS STARTERS						TITANS STARTERS					
OFF	ENS	E	DEFE	NSE		OFF	OFFENSE			DEFENSE		
WR	10	A.Lazard	LB	11	J.Johnson	WR	10	D.Hopkins	DL	69	S.Joseph-Day	
TE	89	J.Ruckert	DL	95	Q.Williams	WR	83	T.Boyd	NT	93	T.Sweat	
LT	77	T.Smith	DL	54	J.Kinlaw	LT	55	J.Latham	DT	98	J.Simmons	
LG	76	J.Simpson	DL	72	M.Clemons	LG	77	P.Skoronski	OLB	49	A.Key	
C	66	J.Tippmann	LB	56	Qi.Williams	С	79	L.Cushenberry	LB	56	K.Murray	
RG	75	A.Vera-Tucker	LB	57	C.Mosley	RG	75	D.Radunz	OLB	58	H.Landry	
RT	78	M.Moses	CB	30	M.Carter	RT	78	N.Petit-Frere	LB	53	E.Jones	
TE	83	T.Conklin	CB	1	A.Gardner	TE	85	C.Okonkwo	CB	13	C.Awuzie	
WR	5	G.Wilson	CB	26	B.Echols	WR	0	C.Ridley	CB	38	L.Sneed	
QB	8	A.Rodgers	S		C.Clark	QB	8	W.Levis	S	28	Q.Diggs	
RB	20	B.Hall	S	22	T.Adams	RB	20	T.Pollard	S	37	A.Hooker	

JETS	INDIVID	UAL ST	ATIST	TICS	
Rushing	Att	Yds	Avg	Lg	TD
B.Hall	14	62	4.4	30	0
B.Allen	7	33	4.7	20	1
G.Wilson	1	5	5.0	5	0
A.Rodgers	2	1	0.5	2	0
Total	24	101	4.2	30	1
Passing	Att Cm	p Yds	TD	Lg IN	Rt
A.Rodgers	30 1	8 176	2	26 0	98.7
Total	30 1	8 176	2	26 0	98.7
Receiving	No	Yds	Avg	Lg	TD
B.Hall	7	52	7.4	26	1
G.Wilson	4	57	14.3	26	0
B.Allen	2	23	11.5	12	1
A.Lazard	2	11	5.5	8	0
M.Williams	1	19	19.0	19	0
T.Conklin	1	10	10,0	10	0
M.Corley	1	4	4.0	4	0
Total	18	176	9.8	26	2
Interceptions	No	Yds	Avg	Lg	TD
B.Echols	-	_	0.0	_	•
D.ECHOIS	1	0	0.0	0	0

<u>Leading Tacklers (Press Box Totals)</u> Qi.Williams 9-8-1; J.Sherwood 9-6-3

Sacks: W.McDonald 3; S.Thomas 1 FF: W.McDonald 1 FR:Oi.Williams 1

### TITANS INDIVIDUAL STATISTICS

Rushing		Att	Yds	Avg		Lg	TD
T.Pollard		17	62	3.6		15	0
W.Levis		4	38	9.5		21	0
T.Spears		6	20	3.3		7	0
C.Ridley		1	10	10.0		10	1
Total		28	130	4.6		21	1
Passing	Att	Cmp	Yds	TD	Lg	IN	Rt
W.Levis	28	19	192	1	40	1	84.2
Total	28	19	192	1	40	1	84.2
Receiving		No	Yds	Avg		Lg	TD
T.Pollard		5	40	8.0		22	0
C.Ridley		4	77	19.3		40	1
C.Okonkwo		3	16	5.3		8	0
T.Boyd		2	26	13.0		17	0
J.Whyle		2	13	6.5		12	0
T.Spears		2	11	5.5		6	0
D.Hopkins		1	9	9.0		9	0
Total		19	192	10.1		40	1
Interceptions		No	Yds	Avg		Lg	TD
None							

### Leading Tacklers (Press Box Totals)

E.Jones 9-6-3; K.Murray 8-5-3

Sacks: H.Landry 2 FF: None FR: None

# **TITANS-PACKERS: GAME SUMMARY**



# Week 3: Titans 14, Packers 30 Sunday, Sept. 22, 2024 • 12:00 p.m. CDT • Nissan Stadium



In Week 3 of the 2024 season, the Titans hosted the Green Bay Packers and fell by a score of 30-14.

The Packers jumped out to an immediate 7-0 lead, scoring on a five-yard run by QB Malik Willis, which capped a six-play, 70-yard drive that saw Willis complete two balls for 30 yards each to open the game.

The Titans responded quickly, as QB Will Levis guided a 10-play, 70-yard drive that ended with a one-yard touchdown completion to TE Nick Vannett. The drive feature a 23-yard completion to TE Josh Whyle and a 20-yard connection to WR Tyler Boyd.

Willis brought the Packers to the Tennessee two-yard line on the next drive with 57 rushing yards but the Titans defense held up and forced a 21-yard field goal from K Brayden Narveson to make it 10-7 with 1:05 left in the first quarter.

Green Bay extended their lead to 17-7 on the next play from scrimmage after CB Jaire Alexander picked off a Levis pass and returned it 35 yards for a touchdown.

After both teams punted to start the second quarter, Green Bay took over at their own 25-yard line with 6:02 left in the half. The Packers were able to drive down to the Tennessee six-yard line, after converting two third-and-longs, and kicked a 26-yard field goal to take a 20-7 lead as time expired on the half.

Tennessee opened the second half with the ball and attempted to convert fourth-and-two on their own 37-yard line, but Levis was sacked and the Titans turned it over on downs

The Titans defense was able to force a 48-yard field goal attempt from Narveson which he missed, but a holding penalty on DT Jeffery Simmons gave the Packers a fresh set of down that they turned into a touchdown with a 30-yard pass from Willis to RB Emanuel Wilson two plays later to make it 27-7 with 8:25 left in the third quarter.

Tennessee showed some life on their next offensive possession, stringing together a seven-play, 68-yard drive that was capped off by an 11-yard touchdown catch by WR DeAndre Hopkins who muscled his way into the end zone to cut the deficit to 27-14 with 4:55 remaining

The Titans defense forced their first three-and-out on the next Green Bay possession and the offense took over at their own 30-yard line. Levis and Hopkins connected for two completions for 35 yards, but Levis was sacked and fumbled which was recovered by the Packers near midfield.

Both teams punted on their first two possessions to open the fourth quarter before Green Bay strung together an eight-play, 31-yard drive which resulted in a 47-yard field goal from Narveson to make it 30-14 with 3:29 left in the game.

Facing third-and-16, Levis took a shot deep, but was intercepted by S Xavier McKinney for the third Titans turnover of the day. The turnover sealed the loss as the Titans fell to 0-3.

SCORING						
	1	2	3	4	Final	
Green Bay	17	3	7	3	30	
Tennessee	7	0	7	0	14	

IEAW	SCORING PLAY	IIIVIE	
Packers	M.Willis 5 yd. run (B.Narveson kick)	1-12:25	
Titans	N.Vannett 1 yd. pass from W.Levis (N.Folk kick)	1-7:15	
Packers	B.Narveson 21 yd. Field Goal	1-1:05	
Packers	J.Alexander 35 yd. interception return (B.Narveson kick)	1-0:51	
Packers	B.Narveson 26 yd. Field Goal	2-0:00	
Packers	Em. Wilson 30 yd. pass from M.Willis (B.Narveson)	3-8:25	
Titans	D.Hopkins 11 yd. pass from W.Levis (N.Folk kick)	3-4:55	
Packers	B.Narveson 47 yd. Field Goal	4-3:29	

Missed FGs: None Attendance: 67,322 Time of Game: 2:53

Weather: 87°, Cloudy, Wind N 8 mph

Referee: Clay Martin



**TEAM STATISTICS** 

	Packers	Titans
TOTAL FIRST DOWNS	16	18
THIRD DOWN EFFICIENCY	5-14-35.7%	3-9-33.3%
FOURTH DOWN EFFICIENCY	0-0-0.0%	0-1-0.0%
TOTAL NET YARDS	378	237
Plays - Avg.	59-6.4	53-4.5
NET YARDS RUSHING	188	33
Rushes - Avg.	37-5.1	11-3.0
NET YARDS PASSING	190	204
Sacks - Yards Lost	3-12	8-56
PASS ATT-COMP-INT	19-13-0	34-26-2
PUNTS - Avg.	5-48.8	4-46.8
Net Punting Average	36.0	43.0
PUNT RETURNS - Yards	2-15	2-24
KICKOFF RETURNS - Yards	0-0	3-84
INTERCEPTIONS - Yards	2-35	0-0
PENALTIES Number and Yards	10-75	2-15
FUMBLES Number and Lost	0-0	1-1
TOUCHDOWNS	3	2
EXTRA POINTS Made-Attempts	3-3	2-2
RED ZONE EFFICIENCY	1-3-33%	2-2-100%
GOAL TO GO EFFICIENCY	1-2-50%	1-1-100%
SAFETIES	0	0
GIVEAWAYS	0	3
TAKEAWAYS	3	0
TIME OF POSSESSION	32:28	27:32

ĺ	PAC	KEF	S STARTER	S			TITANS STARTERS					
I	OFF	ENS	E	DEF	ENSE		OFF			DEFE	ENSE	
I	WR	87	R.Doubs	DE	91	P.Smith	WR	16	T.Burks	NT	93	T.Sweat
I	LT	63	R.Walker	DT	97	K.Clark	TE	81	J.Whyle	DT	98	J.Simmons
I	LG	74	E.Jenkins	DT	93	T.Slaton	LT	55	J.Latham	OLB	49	A.Key
I	С	71	J.Myers	DE	52	R.Gary	LG	77	P.Skoronski	LB	56	K.Murray
I	RG	75	S.Rhyan	LB	7	Q.Walker	С	79	L.Cushenberry	OLB	58	H.Landry
I	RT	50	Z.Tom	LB	45	Er.Wilson	RG	75	D.Radunz	LB	53	E.Jones
I	WR	11	J.Reed	LB	58	I.McDuffie	RT	78	N.Petit-Frere	CB	13	C.Awuzie
I	WR	9	C.Watson	CB	23	J.Alexander	OL	71	J.Duncan	CB	38	L.Sneed
I	TE	85	T.Kraft	CB	21	E.Stokes	TE	84	T.Vannett	S	28	Q.Diggs
I	QB	2	M.Willis	S	29	X.McKinney	QB	8	W.Levis	S	33	J.Adams
1	RB	8	J.Jacobs	S	20	J.Bullard	RB	20	T.Pollard	S	37	A.Hooker

PACKERS INDIVIDUAL STATISTICS											
Rushing		Att	Yds	Avg		Lg	TD				
M.Willis	_	6	73	12.2		29	1				
Em.Wilson		12		4.2		10	0				
J.Jacobs		14	43	3.1		10	0				
J.Reed		2	19	9.5		15	0				
C.Brooks		3	3	1.0		3	0				
Total		37	188	5.1		29	1				
Passing	Att	Cmp		TD	Lg	IN	Rt				
M.Willis	19	13	202	1	37	01	20.9				
Total	19	13	202	1	37	01	20.9				
				_							
Receiving		No	Yds	Avg		Lg	TD				
J.Reed		4	50	12.5		30	0				
C.Watson		2	67	33.5		37	0				
Em.Wilson		2	35	17.5		30	1				
T.Kraft		2	24	12.0		21	0				
R.Doubs		1	18	18.0		18	0				
J.Jacobs		1	5	5.0		5	0				
L.Musgrave		1	3	3.0		3	0				
Total		13	202	15.5		37	1				

X.McKinney	1	0	0.0	0						
Total	2	35	17.5	35						
Leading Tacklers (Press Box Totals)										

I.McDuffie 9-6-3; Q.Walker 6-3-3

Interceptions

FR:L.Van Ness

J.Alexander

Avg

35.0

TD

35

0 0

Yds

35

Sacks: D.Wyatt 2; P.Smith 2; K.Enagbare 1.5; L.Van Ness 1; E.Cooper 0.5; I.McDuffie 0.5; Q.Walker 0.5 FF: K.Enagbare 1

### TITANS INDIVIDUAL STATISTICS

Rushing	A	tt	Yds	Avg		Lg	TD
T.Pollard		6	14	2.3		4	0
W.Levis		3	12	4.0		8	0
T.Spears		2	7	3.5		6	0
Total	1	1	33	3.0		8	0
Passing	Att C	mp	Yds	TD	Lg	IN	Rt
W.Levis	34	26	260	2	29	2	92.8
Total	34	26	260	2	29	2	92.8
Receiving	N	0	2hY	Δνα		lα	TD
Receiving  D. Honkins	N		Yds 73	<b>Avg</b>		<b>Lg</b>	<u>TD</u>
D.Hopkins		6	73	12.2		20	1
D.Hopkins T.Spears		6 4	73 54	12.2 13.5		20 29	1
D.Hopkins		6	73	12.2		20	1
D.Hopkins T.Spears J.Whyle		6 4 4	73 54 43	12.2 13.5 10.8		20 29 23	1 0 0
D.Hopkins T.Spears J.Whyle T.Boyd		6 4 4 3	73 54 43 33	12.2 13.5 10.8 11.0		20 29 23 20	1 0 0 0
D.Hopkins T.Spears J.Whyle T.Boyd T.Pollard		6 4 4 3 3	73 54 43 33 15	12.2 13.5 10.8 11.0 5.0		20 29 23 20 12	1 0 0 0
D.Hopkins T.Spears J.Whyle T.Boyd T.Pollard C.Okonkwo		6 4 4 3 3	73 54 43 33 15	12.2 13.5 10.8 11.0 5.0 7.5		20 29 23 20 12 8	1 0 0 0 0
D.Hopkins T.Spears J.Whyle T.Boyd T.Pollard C.Okonkwo N.Vannett		6 4 4 3 3 2 2	73 54 43 33 15 15	12.2 13.5 10.8 11.0 5.0 7.5 4.5		20 29 23 20 12 8 8	1 0 0 0 0 0

Leading Tacklers (Press Box Totals)

No

Yds

Avg

TD

E.Jones 13-10-3; Q.Diggs 8-7-1; K.Murray 8-5-3

Sacks: K.Murray 2; J.Simmons 1 FF: None FR: None

Interceptions

# TITANS-DOLPHINS: GAME SUMMARY



# Week 4: Titans 31, Dolphins 12 Monday, Sept. 30, 2024 • 7:30 p.m. EDT • Hard Rock Stadium



In Week 4 of the 2024 season, the Titans traveled to Miami to take on the Dolphins on Monday Night Football and won by a score of 31-12 to improve to 1-3 going into their bye week. The Titans were aided by a career-high-tying five field goals from **K Nick Folk**, including three of 50-plus yards, and limiting the Dolphins offense to just 184 total yards.

The first quarter ended scoreless after both teams committed a turnover. QB Will Levis was intercepted by LB Emmanuel Ogbah on the opening drive. But OLB Arden Key got the ball back for the Titans after jumping on a backward pass that was ruled a fumble, ending the Dolphins drive. On the next possession, Levis scrambled and dove for the first down but was marked a yard short and was injured on the play. He would remain out for the rest of the game.

The Titans took a 3-0 lead early in the second quarter on a 53-yard field goal from Folk that capped a nine-play, 21-yard drive orchestrated by **QB Mason Rudolph.** 

Tennessee's defense then came up with a big stop as **S Quandre Diggs**, **CB Jarvis Brownlee Jr**. and **LB Kenneth Murray Jr**. worked to stop **WR Tyreek Hill** short on a fourth-and-one. The stop led to another long field goal from Folk, this one from 52 yards out, to give the Titans a 6-0 lead with 8:20 left in the second stanza. The drive featured four rushes by **RB Tyjae Spears** for 24 yards.

The Dolphins cut the lead to 6-3 on a 44-yard field goal from K Jason Sanders.

With 16 seconds left in the half and no time outs, the Titans offense took the field at their own 44-yard line after the defense forced a three-and-out. Rudolph found **WR Tyler Boyd** for 27 yards and the offense sprinted up the field to spike the ball with one second left on the clock. Folk finished the drive with a 47-yard field goal to give the Titans the 9-3 lead at the half.

Miami made it 9-6 on a 56-yard field goal from Sanders with 9:02 left in the third quarter. The Titans scored their first touchdown of the night on the next possession. A defensive pass interference penalty brought the Titans to the Miami 49-yard line before Pollard broke out for a 41-yard run. Facing first-and-goal at the seven yard line, Spears lined up in Wildcat, took the direct snap and burst into the end zone to make it 16-6 with 6:00 left in the third stanza.

The Titans defense forced another three-and-out with the help of a 10-yard sack by **DE Sebastian Joseph-Day** on the next possession. Folk extended the Titans lead to 19-6 with his fourth field goal of the night, this time from 51 yards out with 36 seconds left in the third.

Tennessee defense came up with their second fourth down stop to open the fourth quarter as LB Ernest Jones IV and DL James Lynch combined to drop RB De'Von Achane for a one-yard loss on fourth-and-one at the Miami 39-yard line. The offense capitalized on the field position with a 29-yard field goal by Folk to make it 22-6 with 10.45 left in the game.

Miami then strung together an 11-yard, 70-play drive capped off by a one-yard touchdown run by **QB Tyler Huntley.** The Dolphins attempted the two-point conversion but **S Quandre Diggs** intercepted the pass to make it 22-12 with 3:36 left.

The Titans then scored on a safety, after pressure from the defense forced an intentional grounding penalty by Huntley in the end zone.

Tennessee closed out the night with a four-yard touchdown run by Pollard to make it 31-12 with 24 seconds left. The Titans earned their first win of the season and the first 30-point offensive performance in over 1,000 days.

SCORING						
	1	2	3	4	Final	
Tennessee	0	9	10	12	31	
Miami	0	3	3	6	12	

IEAM	SCORING PLAY	IIME	
Titans	N.Folk 53 yd. Field Goal	2-14:16	
Titans	N.Folk 52 yd. Field Goal	2-8:20	
Dolphins	J.Sanders 44 yd. Field Goal	2-4:13	
Titans	N.Folk 47 yd. Field Goal	2-0:00	
Dolphins	J.Sanders 56 yd. Field Goal	3-9:02	
Titans	T.Spears 7 yd. run (N.Folk kick)	3-6:00	
Titans	N.Folk 51 yd. Field Goal	3-0:36	
Titans	N.Folk 29 yd. Field Goal	4-10:45	
Dolphins	T.Huntley 1 yd. run (pass failed)	4-3:36	
Titans	Penalty on T.Huntley enforced in end zone for a safety	4-2:27	
Titans	T.Pollard 4 yd. run (N.Folk kick)	4-0:24	

Missed FGs: None Attendance: 65,291 Time of Game: 3:13

Weather: 86°, Partly Cloudy, Wind SE 9 mph

Referee: Clete Blakeman



**TEAM STATISTICS** 

	Titans	Dolphins
TOTAL FIRST DOWNS	16	13
THIRD DOWN EFFICIENCY	2-12-16.7%	2-12-16.7%
FOURTH DOWN EFFICIENCY	1-1-100.0%	1-3-33.3%
TOTAL NET YARDS	244	184
Plays - Avg.	62-3.9	54-3.4
NET YARDS RUSHING	142	106
Rushes - Avg.	40-3.6	30-3.5
NET YARDS PASSING	102	78
Sacks - Yards Lost	1-8	2-18
PASS ATT-COMP-INT	21-12-1	22-14-0
PUNTS - Avg.	5-41.8	5-47.6
Net Punting Average	32.4	39.6
PUNT RETURNS - Yards	3-40	1-27
KICKOFF RETURNS - Yards	1-21	0-0
INTERCEPTIONS - Yards	0-0	1-0
PENALTIES Number and Yards	8-69	10-98
FUMBLES Number and Lost	0-0	1-1
TOUCHDOWNS	2	1
EXTRA POINTS Made-Attempts	2-2	0-1
RED ZONE EFFICIENCY	2-3-67%	1-1-100%
GOAL TO GO EFFICIENCY	2-3-67%	1-1-100%
SAFETIES	1	0
GIVEAWAYS	1	1
TAKEAWAYS	1	1
TIME OF POSSESSION	34:52	25:08

TITAI	NS S	STARTERS				DOLPHINS STARTERS					
OFFENSE			DEFE	NSE		OFF	ENS	E	DEFE	NSE	
WR	0	C.Ridley	DE	69	S.Joseph-Day	WR	10	T.Hill	DT	92	Z.Sieler
TE	85	C.Okonkwo	NT	93	T.Sweat	WR	17	J.Waddle	DT	95	B.Jones
LT	55	J.Latham	DL	91	K.Coburn	LT	52	P.Paul	DT	93	C.Campbell
LG	77	P.Skoronski	OLB	49	A.Key	LG	65	R.Jones	OLB	91	E.Ogbah
С	79	L.Cushenberry	LB	56	K.Murray	С	55	A.Brewer	LB	6	A.Walker
RG	75	D.Radunz	LB	53	E.Jones	RG	74	L.Eichenberg	LB	20	J.Brooks
RT	78	N.Petit-Frere	OLB	58	H.Landry	RT	73	A.Jackson	LB	45	D.Riley
WR	16	T.Burks	CB	29	J.Brownlee	TE	89	J.Hill	CB	5	J.Ramsey
WR	83	T.Boyd	CB	38	L.Sneed	TE	81	D.Smythe	CB	36	S.Duck
QB	8	W.Levis	S	37	A.Hooker	QB	18	T.Huntley	S	8	J.Holland
RB :	20	T.Pollard	S	28	Q.Diggs	RB	28	D.Achane	S	21	J.Poyer

	STATISTICS

Rushing		Att	Yds	Avg		Lg	TD
T.Pollard		22	88	4.0		41	1
T.Spears		15	39	2.6		9	1
C.Ridley		1	10	10.0		10	C
W.Levis		2	5	2.5		3	C
Total		40	142	3.6		41	2
Passing	Att	Cmp	Yds	TD	Lg	IN	Rt
M.Rudolph	17	9	85	0	27	0	67.0
W.Levis	4	3	25	0	16	1	51.0
Total	21	12	110	0	27	1	51.7
Receiving		No	Yds	Avg		Lq	TD
D.Hopkins		2	31	15.5		16	C
							C
T.Boyd		2	31	15.5		27	·
		2	31 20	15.5 10.0		27 16	C
T.Boyd							
T.Boyd T.Pollard		2 2 1	20	10.0		16	C
T.Boyd T.Pollard T.Spears		2	20	10.0		16 5	C
T.Boyd T.Pollard T.Spears T.Burks C.Okonkwo C.Ridley		2 2 1	20 0 13	10.0 0.0 13.0		16 5 13	
T.Boyd T.Pollard T.Spears T.Burks C.Okonkwo		2 2 1 1	20 0 13 5	10.0 0.0 13.0 5.0		16 5 13 5	0
T.Boyd T.Pollard T.Spears T.Burks C.Okonkwo C.Ridley		2 2 1 1	20 0 13 5 5	10.0 0.0 13.0 5.0 5.0		16 5 13 5 5	0000

Leading Tacklers (Press Box Totals)

K.Murray 9-6-3; S.Joseph 6-3-3; T.Sweat 6-3-3

Sacks: H.Landry 1.0; S.Joseph-Day 1.0 FF: None

FR: A.Key 1

### DOLPHINS INDIVIDUAL STATISTICS

Rushing		Att	Yds	Avg		Lg	TD
T.Huntley		8	40	5.0		20	1
J.Wright		9	32	3.6		20	0
T.Hill		3	19	6.3		16	0
D.Achane		10	15	1.5		5	0
Total		30	106	3.5		20	1
Passing	۸ 44	Стр	Yds	TD	۱a	IN	Rt
rassing	Att	Cilip	rus	עו	Lg	III	
T.Huntley	22	14	96	0	18	0	73.3

Total	22	14	96 0	18 0	73.3
Receiving	No	Yd:	s Avg	Lg	TD
J.Waddle		1 36	9.0	18	0
T.Hill	4	1 23	3 5.8	17	0
D.Achane	3	3 14	4.7	5	0
T.Conner	2	2 18	5 7.5	11	0
84344 1 1 1				_	_

ivi.vvasiiiigtori		U	0.0	U	U
Total	14	96	6.9	18	0
Interceptions	No	Yds	Avg	Lg	TD
E.Ogbah	1	0	0.0	Ō	0
Totals	1	0	0.0	0	0

Leading Tacklers (Press Box Totals)

J.Brooks 13-9-4; A.Walker 8-3-5; E.Ogbah 6-3-3

Sacks: J.Brooks 1.0 FF: None

FF: None FR: None

# **TITANS-COLTS: GAME SUMMARY**



# Week 6: Titans 17, Colts 20 Sunday, Oct. 13, 2024 • 12:00 p.m. CDT • Nissan Stadium



In Week 6 of the 2024 NFL season, the Titans hosted division rival Indianapolis and lost by a score of 20-17 to fall to 1-4 on the season.

Indianapolis scored on the opening possession of the game as **QB Joe Flacco** led the Colts 70 yards down field on 10 plays and capped it with a 22-yard touchdown pass to **WR Josh Downs** to take an early 7-0 lead.

The Titans offense was held to a three-and-out and forced to punt on the next possession. The Colts took over at their own 36-yard line. Two plays later, **S Amani Hooker** intercepted a Flacco pass and returned it 30 yards to bring the Titans to the Indianapolis 27-yard line.

**QB Will Levis** found **WR Tyler Boyd** for a quick eight-yard gain before **RB Tony Pollard** broke off for 10 yards to bring Tennessee to the Indianapolis nine-yard line. Levis then found **WR Nick Westbrook-Ikhine** in the end zone for the score on Westbrook-Ikhine's first reception of the season to tie the game at 7-7.

The Colts punted on their next possession and the Titans took over at their own 18-yard line. Levis then constructed a 15-play, 56-yard drive that ran 9:02 off the clock and was capped off by a K Nick Folk 44-yard field goal. The drive featured nine combined rushes from RB Tony Pollard and RB Tyjae Spears.

Both teams then traded punts before Indianapolis got the ball at their own 29-yard line with 3:39 left in the half. Two penalties by the Titans helped bring the Colts to the Titans 15-yard line before **K Matt Gay** tied the game with a 26-yard field goal to make it 10-10 at the half.

The Titans came out of the half with a 14-play, 70-yard touchdown drive to retake the lead. The drive featured three third-down conversions, including the 23-yard touchdown run by Pollard which came on third-and-19. The drive took 8:41 off the clock, making it the longest touchdown drive in time of possession for the Titans this season.

The Colts answered with a long drive of their own. After marching down to the Tennessee two-yard line on 13 plays, Indianapolis was facing third-and-two when **OLB Harold Landry III** and Hooker combined to stuff **RB Trey Sermon** for a two-yard loss that forced another Gay field goal, this time from 22 yards out to make it 17-13 with 14:57 left in the fourth quarter. Indianapolis then took the lead after forcing the Titans to a three-and-out and then driving

to the Tennessee 10-yard line before Flacco found **WR Michael Pittman Jr.** in the end zone to make it 20-17 with 7:27 left in the fourth quarter.

The Titans were unable to rally as the Colts forced two punts, an interception and a stop on the final four Tennessee offensive possessions of the game to drop the Titans to 1-4 on the season.

SCORING						
	1	2	3	4	Final	
Indianapolis	7	3	0	10	20	
Tennessee	7	3	7	0	17	

TEAM	SCORING PLAY	TIME
Colts	J.Downs 22 yd. pass from J.Flacco (M.Gay kick)	1-11:17
Titans	N.Westbrook-Ikhine 9 yd. pass from W.Levis (N.Folk kick)	1-6:51
Titans	N.Folk 44 yd. Field Goal	2-11:09
Colts	M.Gay 26 yd. Field Goal	2-0:19
Titans	T.Pollard 23 yd. run (N.Folk kick)	3-6:19
Colts	M.Gay 22 yd. Field Goal	4-14:57
Colts	M.Pittman 10 yd. pass from J.Flacco (M.Gay kick)	4-7:27

Missed FGs: None Attendance: 64,302 Time of Game: 3:03

Weather: 76°, Sunny, Wind 9 WSW 12 mph

Referee: Brad Rogers



### **TEAM STATISTICS**

	Colts	Titans
TOTAL FIRST DOWNS	20	16
THIRD DOWN EFFICIENCY	7-15-46.7%	4-11-36.4%
FOURTH DOWN EFFICIENCY	1-1-100.0%	1-1-100.0%
TOTAL NET YARDS	269	241
Plays - Avg.	66-4.1	55-4.4
NET YARDS RUSHING	80	146
Rushes - Avg.	28-2.9	28-5.2
NET YARDS PASSING	189	95
Sacks - Yards Lost	0-0	0-0
PASS ATT-COMP-INT	38-22-1	27-16-1
PUNTS - Avg.	5-54.2	5-57.8
Net Punting Average	48.4	40.4
PUNT RETURNS - Yards	4-67	2-9
KICKOFF RETURNS - Yards	1-27	0-0
INTERCEPTIONS - Yards	1-0	1-30
PENALTIES Number and Yards	5-40	11-113
FUMBLES Number and Lost	0-0	1-0
TOUCHDOWNS	2	2
EXTRA POINTS Made-Attempts	2-2	2-2
RED ZONE EFFICIENCY	1-3-33%	
GOAL TO GO EFFICIENCY	0-1-0%	1-1-100%
SAFETIES	0	0
GIVEAWAYS	1	1
TAKEAWAYS	1	1
TIME OF POSSESSION	29:28	30:32

COLTS STARTERS				TITA	NS	STARTERS			
OFFENSE	DEFENSE		OFFENSE			DEFENSE			
WR 11 M.Pittman	DE	51	K.Paye	TE	81	J.Whyle	DT	98	J.Simmons
TE 83 K.Granson	DT	96	T.Bryan	TE	84	N.Vannett	NT	93	T.Sweat
LT 79 B.Raimann	DT	90	G.Stewart	LT	55	J.Latham	OLB	49	A.Key
LG 56 Q.Nelson	DE	54	D.Odeyingbo	LG	77	P.Skoronski	LB	56	K.Murray
C 78 R.Kelly	LB	57	J.Carlies	С	79	L.Cushenberry	LB	53	E.Jones
RG 68 D.Tucker	LB	45	E.Speed	RG	75	D.Radunz	OLB	58	H.Landry
RT 72 B.Smith	LB	44	Z.Franklin	RT	72	L.Watson	CB	29	J.Brownlee
WR 10 A.Mitchell	CB	23	K.Moore	WR	83	T.Boyd	CB	38	L.Sneed
WR 14 A.Pierce	CB	40	J.Jones	WR	0	C.Ridley	CB	21	R.McCreary
QB 15 J.Flacco	SS	20	N.Cross	QB	8	W.Levis	S	37	A.Hooker
RB 27 T.Sermon	S	32	J.Blackmon	RB	20	T.Pollard	S	28	Q.Diggs

Rushing

T Pollard

COLTS	3 INC	IVIDU	JAL S	TATIS	TIC	S	
Rushing		Att	Yds	Avg		Lg	TD
T.Goodson		8	51	6.4		33	0
T.Sermon		18	29	1.6		11	0
J.Flacco		1	1	1.0		1	0
J.Downs		1	-1	-1.0		-1	0
Total		28	80	2.9		33	0
Passing	Att	Cmp	Yds	TD	Lq	IN	Rt
J.Flacco	38	22	189	2	22	1	77.6
Total	38	22	189	2	22	1	77.6
Receiving	ı	No	Yds	Avg		Lg	TD
J.Downs		7	66	9.4		22	1
M.Alie-Cox		4	41	10.3		22	0
			71	10.0		22	U
T.Goodson		4	14	3.5		13	0
T.Goodson M.Pittman		4 3					•
			14	3.5		13	0
M.Pittman		3	14 35	3.5 11.7		13 16	0
M.Pittman A.Ogletree		3	14 35 24	3.5 11.7 12.0		13 16 22	0 1 0
M.Pittman A.Ogletree A.Mitchell		3 2 2	14 35 24 9	3.5 11.7 12.0 4.5		13 16 22 9	0 1 0 0

<u>Leading Tacklers (Press Box Totals)</u> Z.Franklin 9-8-1; N.Cross 8-4-4; J.Jones 7-6-1

Sacks: None FF: D.Odeyingbo 1 FR: None

Totals

### TITANS INDIVIDUAL STATISTICS

Yds

Avg

Att

i.Poliard		17	93	5.5		23	- 1
T.Spears		6	27	4.5		10	0
W.Levis		3	15	5.0		7	0
C.Ridley		1	9	9.0		9	0
J.Chestnut		1	2	2.0		2	0
Total		28	146	5.2		23	1
Passing	Att	Cmp	Yds	TD	Lg	IN	Rt
W.Levis	27	16	95	1	23	1	63.0
Total	27	16	95	1	23	1	63.0
Receiving		No	Yds	Avg		Lg	TD
D.Hopkins		4	54	13.5		23	0
T.Boyd		3	19	6.3		8	0
C.Okonkwo		3	6	2.0		5	0
T.Pollard		3	-5	-1.7		1	0
T.Burks		1	10	10.0		10	0
N.Westbrook-I	khine	e 1	9	9.0		9	1
J.Whyle		1	2	2.0		2	0
Total		16	95	5.9		23	1
Interceptions		No	Yds	Avg		Lg	TD

### Leading Tacklers (Press Box Totals)

E.Jones 10-4-6; L.Sneed 8-7-1; K.Murray 8-6-2

30

30 30.0

30.0

30 0

30 0

Sacks: None FF: None FR: None

A Hooker

**Totals** 

# **TITANS-BILLS: GAME SUMMARY**



# Week 7: Titans 10, Bills 34 Sunday, Oct. 20, 2024 • 1:00 p.m. EDT • Highmark Stadium



In Week 7 of the 2024 season, the Titans traveled to Buffalo and lost by a score of 34-10 Despite a fast start by the Titans in the first half, the Bills went on to score 34 unanswered points and drop the Titans to 1-5 on the season.

After the Titans defense forced two consecutive punts by the Bills, the Titans offense took over at their own 32-yard line. QB Mason Rudolph, who started in place of an injured Will Levis, led Tennessee on a 13-play 61-yard drive that culminated in a 25-yard field goal by K Nick Folk. The drive featured two third down completions from Rudolph: a six-yard pass to WR Nick Westbrook-Ikhine on third-and-three and a 12-yard pass to WR Tyler Boyd on third-and-10.

The Titans defense forced a third consecutive three-and-out on the Bills next possession to give Tennessee the ball at their own 25-yard line. Rudolph found **TE Chig Okonkwo** for a 26-yard gain on the first play of the drive. **RB Tony Pollard** ran for 30 yards on four attempts before Rudolph found Westbrook-Ikhine for a four-yard touchdown to cap the eight-play, 75-yard drive and give the Titans a 10-0 lead with 11:31 left in the second stanza.

The Bills answered quickly on their next possession. **CB Brandon Codrington** took the opening kickoff 27 yards to the Bills 39-yard line. **QB Josh Allen** then found **WR Keon Coleman** for a 44-yard completion before **RB James Cook** finished the drive with an 11-yard touchdown run to cap the three-play, 61-yard drive and make it 10-7 with 10:04 left in the half.

Coming out of halftime, the score remained 10-7 as the Titans started to drive. Facing fourth-and-two at their own 44-yard line, Tennessee elected to go for it but lost three yards on a run by Pollard and turned it over on downs. Buffalo scored six plays later on a pass from Allen to **WR Amari Cooper** to make it 14-10 with 10:23 left in the third.

It went downhill from there for the Titans. Tennessee was forced to punt on their next three possessions while Buffalo used two field goals from **K Tyler Bass** and a touchdown in the same stretch to extend their lead to 27-10 with 9:26 left in the game.

The Titans showed some promise as they drove down to the Bills 20-yard line but **S Damar Hamlin** intercepted a Rudolph pass to give the ball back to the Bills offense with 4:37 left. Buffalo capitalized on the turnover with another touchdown, this one a 16-yard run by **RB Ray Davis**, to give the Bills the 34-10 victory.

SCORING						
	1	2	3	4	Final	
Tennessee	3	7	0	0	10	
Buffalo	0	7	10	17	34	

IEAM	SCORING PLAY	IIME	
Titans	N.Folk 25 yd. Field Goal	1-2:57	
Titans	N.Westbrook-Ikhine 4 yd. pass from M.Rudolph (N.Folk kick)	2-11:31	
Bills	J.Cook 11 yd. run (T.Bass kick)	2-10:04	
Bills	A.Cooper 12 yd. pass from J.Allen (T.Bass kick)	3-10:23	
Bills	T.Bass 28 yd. Field Goal	3-4:12	
Bills	Ty.Johnson 4 yd. pass from J.Allen (T.Bass kick)	4-14:54	
Bills	T.Bass 30 yd. Field Goal	4-9:26	
Bills	R.Davis 16 yd. run (T.Bass kick)	4-1:53	

Missed FGs: None Attendance: 70,842 Time of Game: 3:08

Weather: 66°, Sunny, Wind WSW 12 mph

Referee: John Hussey



### **TEAM STATISTICS**

	Titans	Bills
TOTAL FIRST DOWNS	18	18
THIRD DOWN EFFICIENCY	6-16-37.5% 3	3-10-30.0%
FOURTH DOWN EFFICIENCY	1-2-50.0%	0-0-0.0%
TOTAL NET YARDS	289	389
Plays - Avg.	67-4.3	54-7.2
NET YARDS RUSHING	89	74
Rushes - Avg.	24-3.7	20-3.7
NET YARDS PASSING	200	315
Sacks - Yards Lost	3-15	1-8
PASS ATT-COMP-INT	40-25-1	33-21-0
PUNTS - Avg.	5-53.2	5-39.4
Net Punting Average	42.0	33.8
PUNT RETURNS - Yards	2-8	5-56
KICKOFF RETURNS - Yards	2-55	1-27
INTERCEPTIONS - Yards	0-0	1-0
PENALTIES Number and Yards	8-52	5-40
FUMBLES Number and Lost	4-1	1-0
TOUCHDOWNS	1	4
EXTRA POINTS Made-Attempts	1-1	4-4
RED ZONE EFFICIENCY	1-3-33%	4-6-67%
GOAL TO GO EFFICIENCY	0-0-0%	1-1-100%
SAFETIES	0	0
GIVEAWAYS	2	0
TAKEAWAYS	0	2
TIME OF POSSESSION	32:46	27:14

TITANS STA	RTERS			BILL	S S	TARTERS				
OFFENSE	DEF	DEFENSE			OFFENSE			DEFENSE		
WR 0 C.F	Ridley DE	69	S.Joseph-Day	WR	0	K.Coleman	DE	50	G.Rousseau	
TE 84 N.\	/annett NT	93	T.Sweat	WR	13	M.Hollins	DT	91	E.Oliver	
LT 55 J.L	atham DT	98	J.Simmons	LT	73	D.Dawkins	DT	92	Da.Jones	
LG 77 P.S	koronski OLB	58	H.Landry	LG	76	D.Edwards	DE	94	D.Smoot	
C 79 L.C	ushenberry LB	56	K.Murray	С	66	C.McGovern	MLB	43	T.Bernard	
RG 75 D.F	Radunz LB	53	E.Jones	RG	64	O.Terrence	SLB	42	Do.Williams	
RT 71 J.D	uncan CB	29	J.Brownlee	RT	79	S.Brown	CB	7	Ta.Johnson	
TE 81 J.V	/hyle CB	21	R.McCreary	TE	88	D.Knox	CB	47	C.Benford	
WR 10 D.H	lopkins CB	39	D.Baker	WR	10	K.Shakir	CB	31	R.Douglas	
QB 11 M.I	Rudolph S	37	A.Hooker	QB	17	J.Allen	S	9	T.Rapp	
RB 20 T.P	ollard S	28	Q.Diggs	RB	4	J.Cook	S	3	D.Hamlin	

TE 81 J.Whyle WR 10 D.Hopkins			ИсСrea Закег	ary	TE 88 D.Knox				Benford	
					WR 10 K.Shak	ır			Douglas	3
QB 11 M.Rudolph			Hooker		QB 17 J.Allen		S 9		Rapp	
RB 20 T.Pollard	S 2	28 Q.E	Diggs		RB 4 J.Cook		S 3	D.	Hamlin	
TITANS INDIV		BILLS IN	IDIVID	UAL ST	ATIST	ics				
								_		
Rushing Att	Yds	Avg	Lg	TD	Rushing	Att	Yds	Avg	Lg	TD
T.Pollard 16	61	3.8	14	0	R.Davis	5	41	8.2	22	1
J.Chestnut 3	15	5.0	8	0	J.Cook	12	32	2.7	11	1
M.Rudolph 5	13	2.6	8	0	J.Allen	3	1	0.3	7	0
Total 24	89	3.7	14	0	Total	20	74	3.7	22	2
Passing Att Cn			g IN	Rt	Passing A				Lg IN	Rt
	25 215			74.5		3 2				16.1
Total 40	25 215	1 2	26 1	74.5	Total 3	3 2	1 323	2	57 01	16.1
Receiving No	Yds	Avg	Lg	TD	Receiving	No	Yds	Avg	Lg	TD
T.Boyd 5	43	8.6	12	0	K.Shakir	7	65	9.3	20	0
C.Okonkwo 4	50	12.5	26	0	K.Coleman	4	125	31.3	57	0
			11	0		4		16.5		1
	25	6.3		0	A.Cooper	3	66		27	
	42	14.0	33	-	D.Kincaid	-	52	17.3	25	0
J.Whyle 3	34	11.3	12	0	R.Davis	1	6	6.0	6	0
N.Westbrook-Ikhine 2	10	5.0	6	1	D.Knox	1	5	5.0	5	0
T.Pollard 2	4	2.0	2	0	Ty.Johnson	1	4	4.0	4	1
J.Chestnut 1 D.Hopkins 1	9 -2	9.0 <b>-</b> 2.0	9 6	0	Total	21	323	15.4	57	2

### Leading Tacklers (Press Box Totals)

No

215

Yds

Avg

33

Lq TD

K.Murray 7-4-3; J.Brownlee 6-5-1

Sacks: A.Key 1.0 FF: A.Hooker FR: None

Total

Interceptions

### **Leading Tacklers (Press Box Totals)**

Yds

Avg

0.0

0.0

Do.Williams 10-6-4; T.Bernard 8-6-2

Sacks: A.Epenesa 1.0; Da.Jones 1.0; G.Rousseau 0.5; D.Smoot 0.5 FF: A.Epenesa 1; E.Oliver 1

FR: T.Bernard

Interceptions

D.Hamlin

Totals

# TITANS-LIONS: GAME SUMMARY



# Week 8: Titans 14, Lions 52 Sunday, Oct. 27, 2024 • 1:00 p.m. EDT • Ford Field



In Week 8 of the 2024 season, the Titans traveled to Detroit and lost by a score of 52-14. The Titans defense forced a punt on the Lions first possession, but four plays later QB Mason Rudolph was intercepted by LB Trevor Nowaske at the Titans own 31-yard line. RB

David Montgomery found the end zone two plays later on a seven-yard run to give the Lions an early 7-0 lead with 10:31 left in the first.

Tennessee responded later in the first quarter with a four-play, 75-yard touchdown drive Rudolph connected on a pair of big plays as he found TE Josh Whyle for a 33-yard gain and WR Calvin Ridley for 26 yards before capping it off with an 11-yard rushing touchdown to tie the game 7-7 with 4:07 left in the quarter. It was Rudolph's first career rushing touchdown.

Detroit answered on the next play from scrimmage with a 70-yard touchdown run by RB Jahmyr Gibbs to retake a 14-7 lead.

The Titans then scored less than a minute into the second quarter, on a five-yard touchdown pass from Rudolph to WR Nick Westbrook-Ikhine, which capped off a seven-play, 70yard drive that included four receptions for 79 yards by Ridley.

The Lions scored 38 unanswered points from there to close out the game.

Following a 75-yard kickoff return by CB Khalil Dorsey, the Lions surged back ahead 21-14 on a nine-yard touchdown pass from QB Jared Goff to TE Brock Wright.

Rudolph was intercepted by **S Kerby Joseph** on the next play to give the Lions the ball at the Tennessee 12-yard line. Goff found WR Amon-Ra St. Brown on a one-yard touchdown pass four plays later to give Detroit a 28-14 lead with 11:37 left in the half.

A 64-yard punt return by WR Kalif Raymond set up another Lions score, this one a threeyard pass from Montgomery to TE Sam LaPorta to mkae it 35-14 with 2:18 left in the half.

Titans had a chance to cut the lead at the end of the first half, facing first-and-goal at the Detroit one-yard line, but were unable to capitalize after four consecutive incompletions ended the drive and the half

The Lions made it 42-14 early in the third quarter on a 90-yard punt return for a touchdown by Raymond.

Later in the third, after a lost Ridley fumble put the Lions at the Titans 26-yard line, Goff found Raymond for a seven-yard touchdown completion to make it 49-14 with 6:12 left in the

third quarter.

A 51-yard field goal by K Jake Bates closed out the scoring at 52-14 to drop the Titans to 1-6 on the season.

SCORING						
	1	2	3	4	Final	
Tennessee	7	7	0	0	14	
Detroit	14	21	17	0	52	

TEAM	SCORING PLAY	TIME
Lions	D.Montgomery 7 yd. run (J.Bates kick)	1-10:31
Titans	M.Rudolph 11 yd. run (N.Folk kick)	1-4:07
Lions	J.Gibbs 70 yd. run (J.Bates kick)	1-3:57
Titans	N.Westbrook-Ikhine 5 yd. pass from M.Rudolph (N.Folk kick)	2-14:18
Lions	B.Wright 8 yd. pass from J.Goff (J.Bates kick)	2-12:51
Lions	A.St. Brown. 1 yd pass from J.Goff (J.Bates kick)	2-11:37
Lions	S.LaPorta 3 yd. pass from D.Montgomery	2-2:18
Lions	K.Raymond 90 yd. punt return (J.Bates kick)	3-12:46
Lions	K.Raymond 7 yd. pass from J.Goff (J.Bates kick)	3-6:12
Lions	J.Bates 51 yd. Field Goal	3-1:08

Missed FGs: None Attendance: 64.316 Time of Game: 2:53 Weather: Indoor Referee: Carl Cheffers



TEAM STATISTICS

	Titans	Lions
TOTAL FIRST DOWNS	23	17
THIRD DOWN EFFICIENCY	3-11-27.3%	3-9-33.3%
FOURTH DOWN EFFICIENCY	1-2-50.0%	0-0-0.0%
TOTAL NET YARDS	416	225
Plays - Avg.	71-5.9	47-4.8
NET YARDS RUSHING	158	164
Rushes - Avg.	32-4.9	24-6.8
NET YARDS PASSING	258	61
Sacks - Yards Lost	1-8	4-33
PASS ATT-COMP-INT	38-22-2	19-15-0
PUNTS - Avg.	6-49.3	5-61.0
Net Punting Average	17.7	56.2
PUNT RETURNS - Yards	3-24	5-190
KICKOFF RETURNS - Yards	1-29	1-72
INTERCEPTIONS - Yards	0-0	2-41
PENALTIES Number and Yards	8-60	3-29
FUMBLES Number and Lost	3-2	2-0
TOUCHDOWNS	2	7
EXTRA POINTS Made-Attempts	2-2	7-7
RED ZONE EFFICIENCY	2-4-50%	5-5-100%
GOAL TO GO EFFICIENCY	1-2-50%	4-4-100%
SAFETIES	0	0
GIVEAWAYS	4	0
TAKEAWAYS	0	4
TIME OF POSSESSION	35:37	24:23

TITANS S	TARTERS			LION	NS S	TARTERS				
OFFENSE DEFENSE				OFF	ENS	E	DEFENSE			
WR 0	C.Ridley	DE	69	S.Joseph-Day	TE	87	S.LaPorta	DL	54	A.McNeill
TE 84	N.Vannett	NT	93	T.Sweat	LT	68	T.Decker	DL	98	D.Reader
LT 55 .	J.Latham	DT	98	J.Simmons	LG	60	G.Glasgow	DL	91	L.Onwuzurike
LG 77	P.Skoronski	OLB	58	H.Landry	С	77	F.Ragnow	LB	34	A.Anzalone
C 79	L.Cushenberry	OLB	49	A.Key	RG	71	K.Zeitler	LB	46	J.Campbell
RG 75	D.Radunz	LB	56	K.Murray	RT	58	P.Sewell	LB	69	A.Muhammad
RT 72	L.Watson	LB	50	J.Gibbens	TE	89	B.Wright	LB	53	T.Nowaske
TE 81 .	J.Whyle	S	37	A.Hooker	WR	14	A.St. Brown	DB	32	B.Branch
WR 15	N.Westbrook	S	28	Q.Diggs	WR	17	T.Patrick	S	31	K.Joseph
QB 11	M.Rudolph	CB	39	D.Baker	QB	16	J.Goff	CB	0	T.Arnold
RB 20	T.Pollard	CB	29	J.Brownlee	RB	5	D.Montgomery	CB	23	C.Davis

TITAN	S INI	DIVID	UAL S	TATIS	TIC	s	
Rushing		Att	Yds	Avg		Lg	TD
T.Pollard		20	94	4.7		17	0
J.Chestnut		7	32	4.6		9	0
M.Rudolph		4	29	7.3		14	1
C.Ridley		1	3	3.0		3	0
Total		32	158	4.9		17	1
Passing	Att	Cmp	Yds	TD	La	IN	Rt
M.Rudolph	38	22		1	47	2	66.3
Total	38	22	266	1	47	2	66.3
				-		_	
Receiving		No	Yds	Avg		Lq	TD
C.Ridley		10	143	14.3		47	0
T.Pollard		3	23	7.7		17	0
T.Boyd		3	14	4.7		5	0
N.Westbrook-II	khine	2	39	19.5		34	1
J.Whyle		2	33	16.5		33	0
C.Okonkwo		2	14	7.0		18	0
Total		22	266	12.1		47	1
Interceptions		No	Yds	Avg		Lg	TD
None							
Leading Tackl J.Gibbens 8-4-	4; Q	Diggs	7-6-1				
Sacks: A.Key :	2.0; I	R.McC	Creary	1.0; J.	.Sim	mor	ns

Sacks: A.Key 2.0; R.McCreary 1.0; J.Simmons	
1.0	
FF: A.Key 1; J.Simmons 1	
FR: None	

Rushing	Att	Yds	Avg	Lg	TD
J.Gibbs	11	127	11.5	70	1
D.Montgomery	9	33	3.7	9	1
C.Reynolds	3	3	1.0	3	0
J.Goff	1	1	1.0	1	0
Total	24	164	6.8	70	2
Dessina	Att Cmn	Vda	TD	la IN	D4

LIONS INDIVIDUAL STATISTICS

Passing	Att	Cmp	Yds	TD	Lg	IN	Rt
J.Goff	15	12	85	3	24	01	29.9
H.Hooker	3	2	6	0	4	0	70.1
D.Montgomery	1	1	3	1	3	01	18.8
Total	19	15	94	4	24	01	26.9
Receiving		No	Yds	Avg		Lg	TD
S.LaPorta		6	48	8.0		24	1
K.Raymond		2	14	7.0		7	1
A.St. Brown		2	7	3.5		6	1

6 3.0

8 8.0

6 6.0

0 8

1

0

6 0

Total	15	94	6.3	24	4
Interceptions	No	Yds	Avg	Lg	TD
K.Joseph	1	33	33.0	33	0
T.Nowaske	1	8	8.0	8	0
Totals	2	41	20.5	33	0

Leading Tacklers (Press Box Totals)

J.Campbell 10-5-5; T.Arnold 7-7-0

Sacks: A.Anzalone 1.0 FF: A.Robertson 2 FR: C.Davis 1; I.Thomas 1

I.Williams

D.Montgomery

B.Wright

J.Gibbs

# TITANS-PATRIOTS: GAME SUMMARY



# Week 9: Titans 20, Patriots 17 (OT) Sunday, Nov. 3, 2024 • 12:00 p.m. CST • Nissan Stadium

SCORING



In Week 9 of the 2024 season, the Titans hosted the New England Patriots and won by a score of 20-17 in overtime.

The Titans got off to a fast start. Winning the coin toss, Tennessee elected to received to start the game. **QB Mason Rudolph** guided an eight-play, 75-yard drive on the opening possession, capping it off with a nine-yard touchdown pass to **TE Nick Vannett** to give the Titans a 7-0 lead. The drive featured a 32-yard run by **RB Tony Pollard** to set up goal-to-go.

The Patriots then drove down to the Tennessee 38-yard line. Facing third-and-five, **QB Drake Maye** was sacked for a four-yard loss by **OLB Harold Landry III** forcing the 56-yard field goal attempt which **K Joey Slye** missed to keep the score 7-0 with 7:03 left in the first.

On the first play of the second quarter, **S Amani Hooker** intercepted a Maye pass and returned it 17 yards to the New England 40-yard line. The Titans were unable to capitalize after driving the ball to the Patriots three-yard line, a Rudolph pass went off the hands of **TE Chig Okonkwo** and was intercepted by **LB Jahlani Tava**i in the end zone.

On the Patriots next possession, they cut the lead to 7-3 with a 52-yard field goal by Slye with 7:13 left in the second quarter. Neither team scored again before the halftime break.

At the start of the second half, the Patriots took their only lead of the day on a one-yard touchdown run by **RB Rhamondre Stevenson**, which capped off a 12-play, 70-drive to make it 10-7 with 7:39 left in the third quarter.

Tennessee responded with a long drive of their own, going for 14 plays and 67 yards, which **K Nick Folk** capped off with a 21-yard field goal to make it 10-10 with 34 seconds left in the third quarter. **WR Nick Westbrook-Ikhine** and **WR Tyler Boyd** made key third down conversions to keep the drive alive.

Later in the fourth quarter, **OLB Arden Key** came up with a big defensive play when he sacked Maye and knocked the ball loose in the process. **DT Jeffery Simmons** recovered the fumble at the New England 26-yard line. The Titans cashed in on the turnover five plays later when Rudolph found Westbrook-Ikhine for a six-yard touchdown to take a 17-10 lead with 4:27 left.

Titans defense forced a punt on the Patriots next offensive possession, before the Titans offense went three-and-out and punted the ball back to New England with 1:45 left in the game. New England was able to drive down to the Tennessee five-yard line on 10 plays with no

time outs. Facing third-and-five with the game on the line and the clock running out Maye was able to scramble for almost 12 seconds before finding Stevenson for the five-yard touchdown to send the game to overtime

The Titans responded. Rudolph conducted a 13-play, 72-yard drive after the Titans won the toss and Folk capped it off with a 25-yarder with 2:32 left in overtime to give the Titans the lead. The drive featured two completions to **WR Calvin Ridley** for 30 yards and 36 yards on seven carries for Pollard which forced New England to burn both of their time outs.

The Patriots then took over at their own 30-yard line. Three plays later Hooker came up with his second interception of the day to seal the win for the Titans.

		1	2	3	4	OT	Final	
New Engl	and	0	3	7	7	0	17	
Tennesse	е	7	0	3	7	3	20	
TEAM	SCOR	ING PLA	Υ				TIME	
Titans	N.Vanr	nett 9 yd.	pass fron	n M.Rudo	lph (N.Folk	kick)	1-10:18	
Patriots	J.Slye	52 yd. Fi	eld Goal				2-7:13	
Patriots	R.Stev	enson 1	yd. run (J	.Slye kick	)		3-7:39	
Titans	N.Folk	21 yd. F	ield Goal				3-0:34	
Titans	N.Wes	tbrook-lk	hine 6 yd.	pass fror	n M.Rudol	ph (N.Folk kick)	4-4:27	
Patriots	R.Stev	enson 5	yd. pass f	rom D.Ma	ye (J.Slye	kick)	4-0:00	
Titans	N Folk	25 vd F	ield Goal				5-2:32	

Missed FGs: J.Slye 56WR Attendance: 66,533 Time of Game: 3:19

Weather: 75°, Cloudy, Wind S 10 mph

Referee: Alex Kemp



### **TEAM STATISTICS**

	Patriots	Titans
TOTAL FIRST DOWNS	20	24
THIRD DOWN EFFICIENCY	3-11-27.3% 7	'-16-43.8%
FOURTH DOWN EFFICIENCY	1-1-100.0%	0-1-0.0%
TOTAL NET YARDS	295	400
Plays - Avg.	65-4.5	73-5.5
NET YARDS RUSHING	110	167
Rushes - Avg.	20-5.5	39-4.3
NET YARDS PASSING	185	233
Sacks - Yards Lost	4-21	1-7
PASS ATT-COMP-INT	41-29-2	33-20-1
PUNTS - Avg.	4-42.3	5-46.6
Net Punting Average	40.5	28.8
PUNT RETURNS - Yards	2-69	1-7
KICKOFF RETURNS - Yards	0-0	2-47
INTERCEPTIONS - Yards	1-0	2-19
PENALTIES Number and Yards	8-58	10-67
FUMBLES Number and Lost	2-1	3-0
TOUCHDOWNS	2	2
EXTRA POINTS Made-Attempts	2-2	2-2
RED ZONE EFFICIENCY	2-2-100%	2-5-40%
GOAL TO GO EFFICIENCY	2-2-100%	2-4-50%
SAFETIES	0	0
GIVEAWAYS	3	1
TAKEAWAYS	1	3
TIME OF POSSESSION	29:09	38:44

PATRIO	PATRIOTS STARTERS						TITANS STARTERS				
OFFENSE DEFENSE			OFF	OFFENSE DEFENSE							
WR 3	D.Douglas	DE	99	K.White	WR	15	N.Westbrook	OLB	49	A.Key	
WR 84	K.Bourne	DT	92	D.Godchaux	LT	55	J.Latham	DE	69	S.Joseph-Day	
TE 85	H.Henry	DT	95	D.Ekuale	LG	77	P.Skoronski	DT	98	J.Simmons	
LT 59	V.Lowe	LB	33	A.Jennings	С	79	L.Cushenberry	OLB	58	H.Landry	
LG 74	M.Jordan	LB	53	C.Elliss	RG	60	D.Brunskill	LB	56	K.Murray	
C 77	B.Brown	LB	48	J.Tavai	RT	72	L.Watson	LB	50	J.Gibbens	
RG 64	L.Robinson	CB	31	J.Jones	WR	0	C.Ridley	CB	21	R.McCreary	
RT 71	M.Onwenu	CB	25	M.Jones	TE	85	C.Okonkwo	CB	39	D.Baker	
WR 9	K.Boutte	CB	0	C.Gonzalez	WR	80	B.Oliver	S	37	A.Hooker	
QB 10	D.Maye	S	21	J.Hawkins	QB	11	M.Rudolph	S	28	Q.Diggs	
RB 38	R.Stevenson	S	15	M.Mapu	RB	20	T.Pollard	CB	29	J.Brownlee	

PATRIOTS	INDIVIDUAL	STATISTICS

Rushing		Att	Yds	Avg		.g	TD
D.Maye		8	95	11.9	2	26	0
R.Stevenson		10	16	1.6		5	1
J.Hasty		1	0	0.0		0	0
A.Gibson		1	-1	-1.0		-1	0
Total		20	110	5.5	2	26	1
Passing	Att	Cm	p Yds	TD	Lg	IN	Rt
D.Maye	41	2	9 206	3 1	21	2	69.8
Total	41	2	9 206	5 1	21	2	69.8
Receiving		No	Yds	Avg	L	.g	TD
H.Henry		7	56	8.0	1	3	0
D.Douglas		7	35	5.0	2	21	0
R.Stevenson		5	38	7.6	1	2	1
K.Bourne		4	41	10.3	1	4	0
K.Boutte		2	18	9.0	1	11	0
A.Gibson		1	12	12.0	1	2	0
A.Hooper		1	8	8.0		8	0
J.Bell		1	1	1.0		1	0
J.Hasty		1	-3	-3.0		-3	0
Total		29	206	7.1	2	21	1
Interceptions		No	Yds	Avg	L	.g	TD
J.Tavai		1	0	0.0		0	0
Totals		1	Ŏ	0.0		Õ	Õ
		•	3	0.0		٠	,

# Leading Tacklers (Press Box Totals)

J.Tavai 11-6-5; D.Ekuale 7-3-4

Sacks: D.Wise 1.0 FF: None FR: None

# TITANS INDIVIDUAL STATISTICS

Rushing		Att	Yds	Avg		Lg	TD
T.Pollard		28	128	4.6		32	0
J.Chestnut		5	22	4.4		12	0
M.Rudolph		4	19	4.8		13	0
T.Boyd		1	3	3.0		3	0
J.Jackson		1	-5	-5.0		-5	0
Total		39	167	4.3		32	0
Doccina	Λ 44	Cmn	Yds	TD	۱	IN	Rt
Passing M.Rudolph	Att 33	<b>Cmp</b> 20		2	<b>Lg</b> 25	1	90.5
Total	33	20 <b>20</b>		2	25 25	1	90.5 <b>90.5</b>
iotai	33	20	240		25	1	90.5
Receiving		No	Yds	Avg		Lg	TD
C.Ridley		5	73	14.6		25	0
N.Westbrook-ik	chine	5	50	10.0		14	1
C.Okonkwo		3	38	12.7		21	0
T.Pollard		3	26	8.7		12	0
N.Vannett		2	33	16.5		24	1
J.Whyle		1	12	12.0		12	0
J.Jackson		1	8	8.0		8	0
Total		20	240	12.0		25	2
Interceptions		No_	Yds	Avg		Lg	<u>TD</u>
A.Hooker		2	19	9.5		17	0
Totals		2	19	9.5		17	0

### **Leading Tacklers (Press Box Totals)**

J.Gibbens 14-5-9; J.Brownlee 7-6-1

Sacks: H.Landry 1.0; A.Key 1.0; J.Simmons 1.0; J.Gibbens 0.5; S.Joseph 0,5

FF: A.Key 1 FR: J.Simmons 1

# **TITANS-CHARGERS: GAME SUMMARY**



# Week 10: Titans 17, Chargers 27 Sunday, Nov. 10, 2024 • 1:00 p.m. PST • SoFi Stadium



In Week 10 of the 2024 season, the Titans traveled to Los Angeles and lost by a score of 27-17 to the Chargers.

The Chargers started the game with a 12-play, 68-yard drive that culminated in a 21-yard field goal by **K Cameron Dicker** to take an early 3-0 lead.

The Titans answered immediately, scoring on a 41-yard touchdown strike from **QB Will Levis** to **WR Calvin Ridley**, which capped a seven-play, 72-yard drive on the team's opening possession.

Early in the second quarter, the Chargers drove down to the Tennessee 24-yard line but a pass breakup in the end zone from **CB Roger McCreary** on third down forced another Dicker field goal, this one from 37 yards out to make it 7-6 with 12:07 left in the first half.

On the next possession, the Titans had a chance to extend their lead facing first-and-10 at the Los Angeles 21-yard line. But two penalties pushed Tennessee back to the Los Angeles 39-yard line and **K Nick Folk** missed the 49-yard field goal attempt.

The Chargers then took a 13-7 lead with 1:55 left in the half on a four-yard touchdown run by **QB Justin Herbert**, who scrambled for the score on fourth-and-one.

The Titans went three-and-out on their next possession and the Chargers took over at their own 13-yard line. Three plays later, **DT Jeffery Simmons** sacked Herbert as he was releasing the football. The ball was knocked loose and McCreary picked it up and returned it 20 yards for an apparent touchdown. Officials on the field ruled it a touchdown to make it 13-13. However, the replay official reviewed the fumble ruling and the call was reversed to an incomplete pass leaving the score 13-7 heading into the half.

On the opening drive of the second half, the Titans cut the lead to 13-10 on a 27-yard field goal from Folk, which capped an 11-play, 62-yard drive. Levis completed three passes for 44 yards and added 12 yards rushing on two attempts on the march.

However, **WR Derius Davis** returned the ensuing kickoff 56 yards to the Tennessee 43-yard line. The Chargers extended the lead seven plays later on a 16-yard touchdown pass from Herbert to **WR Quentin Johnson** to make it 20-10 with 3:24 left in the third.

The Titans were forced to punt on their next possession after Levis was sacked twice on the drive and the Chargers took over at their own five-yard line. From there, Los Angeles went

95 yards on 11 plays and capped off the drive with a one-yard touchdown run from **RB Hassan Haskins** to make it 27-10 with 7:39 left in the game.

Later in the fourth quarter, Levis connected with Ridley for a 15-yard touchdown, which capped a nine-play, 61-yard drive to make it 27-17 with just 49 seconds left on the clock. The Chargers recovered Folk's onside kick to seal the victory and drop the Titans to 2-7 on the season.

SCORING						
	1	2	3	4	Final	
Tennessee	7	0	3	7	17	
Los Angeles	3	10	7	7	27	

IEAM	SCORING PLAY	IIME	
Chargers	C.Dicker 21 yd. Field Goal	1-8:08	
Titans	C.Ridley 41 yd. pass from W.Levis (N.Folk kick)	1-4:25	
Chargers	C.Dicker 37 yd. Field Goal	2-12:07	
Chargers	J.Herbert 4 yd. run (C.Dicker kick)	2-1:55	
Titans	N.Folk 27 yd. Field Goal	3-7:51	
Chargers	Q.Johnston 16 yd. pass from J.Herbert (C.Dicker kick)	3-3:24	
Chargers	H.Haskins 1 yd. run (C.Dicker kick)	4-7:39	
Titans	C.Ridley 15 yd. pass from W.Levis (N.Folk kick)	4-0:49	

Missed FGs: Folk 49WR Attendance: 68,796 Time of Game: 2:41

Weather: 73°, Sunny Wind SW 6 mph

Referee: Craig Wrolstad



# TEAM STATISTICS

	Titans	Chargers
TOTAL FIRST DOWNS	19	23
THIRD DOWN EFFICIENCY	3-9-33.3% 4	4-10-40.0%
FOURTH DOWN EFFICIENCY	0-0-0.0%	1-1-100.0%
TOTAL NET YARDS	289	309
Plays - Avg.	51-5.7	57-5.4
NET YARDS RUSHING	132	145
Rushes - Avg.	21-6.3	39-3.7
NET YARDS PASSING	157	164
Sacks - Yards Lost	7-18	0-0
PASS ATT-COMP-INT	23-18-0	18-14-0
PUNTS - Avg.	4-53.5	3-38.7
Net Punting Average	50.0	38.7
PUNT RETURNS - Yards	0-0	2-14
KICKOFF RETURNS - Yards	3-87	1-56
INTERCEPTIONS - Yards	0-0	0-0
PENALTIES Number and Yards	9-68	5-30
FUMBLES Number and Lost	1-0	0-0
TOUCHDOWNS	2	3
EXTRA POINTS Made-Attempts	2-2	3-3
RED ZONE EFFICIENCY	1-3-33%	3-5-60%
GOAL TO GO EFFICIENCY	0-0-0%	1-2-50%
SAFETIES	0	0
GIVEAWAYS	0	0
TAKEAWAYS	0	0
TIME OF POSSESSION	29:01	30:59

TIT	ANS	STARTERS			CHA	CHARGERS STARTERS						
OFFENSE			DEFE	NSE		OFF	OFFENSE			DEFENSE		
WR	15	N.Westbrook	OLB	49	A.Key	WR	1	Q.Johnston	OLB	52	K.Mack	
TE	84	N.Vannett	NT	93	T.Sweat	LT	70	R.Slater	DL	95	P.Ford	
LT	55	J.Latham	DT	98	J.Simmons	LG	77	Z.Johnson	DL	93	O.Ogbonnia	
LG	77	P.Skoronski	OLB	58	H.Landry	С	75	B.Bozeman	OLB	45	T.Tuipulotu	
C	60	D.Brunskill	LB	56	K.Murray	RG	68	J.Salyer	LB	6	D.Perryman	
RG	75	D.Radunz	LB	50	J.Gibbens	RT	76	J.Alt	LB	0	D.Henley	
RT	72	L.Watson	CB	21	R.McCreary	WR	89	J.Reagor	S	3	D.James	
WR	0	C.Ridley	CB	39	D.Baker	TE	81	W.Dissly	S	32	A.Gilman	
WR	83	T.Boyd	CB	29	J.Brownlee	WR	15	L.McConkey	CB	20	C.Hart	
QB	8	W.Levis	S	37	A.Hooker	QB	10	J.Herbert	CB	22	E.Molden	
RB	20	T.Pollard	S	44	M.Brown	RB	27	J.Dobbins	CB	29	T.Still	

# TITANS INDIVIDUAL STATISTICS

Rushing		Att		Yds	Avg		Lg	TD
T.Spears		7		47	6.7		19	0
T.Pollard		9		44	4.9		15	0
W.Levis		5		41	8.2		12	0
Total		21		132	6.3		19	0
Passing	Att	Cı	mp	Yds	TD	Lg	IN	Rt
W.Levis	23		18	175	2	41	01	127.4
Total	23		18	175	2	41	01	127.4
Receiving		No		Yds	Avg		Lg	TD
C.Ridley		5		84	16.8		41	2
T.Pollard		4		19	4.8		15	0
N.Westbrook-Ik	hine	e 3		31	10.3		13	0
T.Spears		3		4	1.3		6	0
B.Oliver		2		23	11.5		19	0
C.Okonkwo		1		14	14.0		14	0
Total		18		175	9.7		41	2
Interceptions		No		Yds	Avg		Lg	TD
None								

# Leading Tacklers (Press Box Totals)

J.Gibbens 15-10-5; M.Brown 7-5-2

Sacks: None FF: None FR: None

# **CHARGERS INDIVIDUAL STATISTICS**

	Att	Yds	Avg		Lg	TD
	10	55	5.5		11	0
	15	50	3.3		12	0
	9	32	3.6		8	1
	1	6	6.0		6	0
	2	4	2.0		3	1
	2	-2	-1.0		1	0
	39	145	3.7		12	2
Att	Cmp	Yds	TD	Lg	IN	Rt
18	14	164	1	37	01	23.1
18	14	164	1	37	01	23.1
	<b>Att</b> 18	15 9 1 2 2 39 Att Cmp	10 55 15 50 9 32 1 6 2 4 2 -2 39 145 Att Cmp Yds 18 14 164	10 55 5.5 15 50 3.3 9 32 3.6 1 6 6.0 2 4 2.0 2 -2 -1.0 39 145 3.7 Att Cmp Yds TD 18 14 164 1	10 55 5.5 15 50 3.3 9 32 3.6 1 6 6.0 2 4 2.0 2 -2 -1.0 39 145 3.7 Att Cmp Yds TD Lg 18 14 164 1 37	10 55 5.5 11 15 50 3.3 12 9 32 3.6 8 1 6 6.0 6 2 4 2.0 3 2 -2 -1.0 1 39 145 3.7 12 Att Cmp Yds TD Lg IN 18 14 164 1 37 01

Total		17 10-		<i>31</i> 0	120.1
Receiving	No	Yds	Avg	Lg	TD
W.Dissly	5	30	6.0	14	0
J.Dobbins	3	5	1.7	4	0
L.McConkey	2	52	26.0	37	0
Q.Johnston	2	24	12.0	16	1
J.Palmer	1	36	36.0	36	0
D.Davis	1	17	17.0	17	0
Total	14	164	11.7	37	1

Yds

Avg

Lg TD

Interceptions
None

# Leading Tacklers (Press Box Totals)

No

D.Henley 13-10-3; E.Molden 8-4-4

Sacks: B.Dupree 2.0; T.Tuipulotu 2.0; J.Bosa 1.0;

P.Ford 1.0; D.Henley 1.0

FF: B.Dupree 1 FR: None

# **TITANS-VIKINGS: GAME SUMMARY**



# Week 11: Titans 13, Vikings 23 Sunday, Nov. 17, 2024 • 12:00 p.m. CST • Nissan Stadium



In Week 11 of the 2024 season, the Titans hosted the Minnesota Vikings and fell by a score of 23-13.

The Titans took an early 3-0 lead on a **K Nick Folk** 30-yard field goal, which was set up by a fumble recovery by **DT Jeffery Simmons**, his second of the season.

However the Vikings answered back quickly on a 47-yard touchdown pass from **QB Sam Darnold** to **WR Jordan Addison** to make it 7-3 with 3:16 left in the first quarter. The scoring drive was kept alive after a pass interference penalty on **CB Jarvis Brownlee Jr.** on an incomplete third-down pass gave the Vikings a fresh set of downs. It was one of 13 penalties called on the Titans for the day.

Another penalty came later in the second quarter as the Titans appeared to come up with a big fourth-down goal-line stop as **S Mike Brown** broke up a pass intended for Addison with a clean, legal hit to the chest which dislodged the football, but flags went flying and an unnecessary roughness penalty gave the Vikings a fresh set of downs on the one-yard line. They scored on the next play with a Darnold one-yard touchdown run.

The Titans went three-and-out on their next offensive possession to give the Vikings the ball at their own 38-yard line with 6:08 left in the half. Minnesota then strung together an 11-play, 40-yard drive that culminated in a 40-yard field goal by **K John Parker Romo** to go into the halftime break with a 16-3 lead.

Both teams traded punts to start the second half and a 47-yard punt by **P Ryan Wright** pinned the Titans at their own two-yard line. But **QB Will Levis** hit **WR Nick Westbrook-Ikhine** streaking down the sideline for the 98-yard touchdown, which tied for the longest reception in franchise history and the longest pass of anyone in the NFL this season.

The excitement in Nissan Stadium was short-lived as Minnesota answered on its next possession with a three-yard touchdown pass from Darnold to **RB Cam Akers** that capped a seven-play, 65-yard drive and extended the Vikings lead to 23-10 with 3:15 left in the third quarter.

On the Titans next drive, Levis found **WR Calvin Ridley** for a 51-yard touchdown but an illegal formation penalty on **T Isaiah Prince** wiped the score off the board and Tennessee was forced to settle for a 43-yard field goal to make it 23-13 to start the fourth quarter.

But the Titans didn't score again as two fourth-down conversion attempts failed and a late interception on a Levis pass sealed the game for the Vikings to drop the Titans to 2-8 on the season.

SCORING					
	1	2	3	4	Final
Minnesota	7	9	7	0	23
Tennessee	3	0	7	3	13

IEAM	SCORING PLAY	IIME	
Titans	N.Folk 30 yd. Field Goal	1-4:39	
Vikings	J.Addison 47 yd. pass from S.Darnold (J.Romo kick)	1-3:16	
Vikings	S.Darnold 1 yd. run (kick failed, hru)	2-7:40	
Vikings	J.Romo 40 yd. Field Goal	2-1:41	
Titans	N.Westbrook-Ikhine 98 yd. pass from W.Levis (N.Folk kick)	3-7:00	
Vikings	C.Akers 3 yd. pass from S.Darnold (J.Romo kick)	3-3:15	
Titans	N.Folk 43 yd. Field Goal	4-14:08	

Missed FGs: None Attendance: 67,686 Time of Game: 3:08

Weather: 66°, Sunny, Wind SSW 7 mph

Referee: Clete Blakeman



# **TEAM STATISTICS**

	Vikings	Titans
TOTAL FIRST DOWNS	24	11
THIRD DOWN EFFICIENCY	5-14-35.7% 6	6-15-40.0%
FOURTH DOWN EFFICIENCY	0-0-0.0%	0-2-0.0%
TOTAL NET YARDS	318	294
Plays - Avg.	67-4.7	55-5.3
NET YARDS RUSHING	82	33
Rushes - Avg.	33-2.5	19-1.7
NET YARDS PASSING	236	261
Sacks - Yards Lost	2-10	5-34
PASS ATT-COMP-INT	32-20-0	31-17-1
PUNTS - Avg.	5-44.4	5-48.2
Net Punting Average	35.2	40.8
PUNT RETURNS - Yards	2-17	2-26
KICKOFF RETURNS - Yards	1-35	1-23
INTERCEPTIONS - Yards	1-0	0-0
PENALTIES Number and Yards	3-35	13-91
FUMBLES Number and Lost	2-1	0-0
TOUCHDOWNS	3	1
EXTRA POINTS Made-Attempts	2-3	1-1
RED ZONE EFFICIENCY	2-2-100%	0-1-0%
GOAL TO GO EFFICIENCY	2-2-100%	0-0-0%
SAFETIES	0	0
GIVEAWAYS	1	1
TAKEAWAYS	1	1
TIME OF POSSESSION	32:31	27:29

VIKING	SS STARTERS				TITA	NS S	STARTERS			
OFFEN	ISE	DEFE	NSE		OFF	ENS	E	DEFE	NSE	
WR 18	3 J.Jefferson	OLB	43	A.Van Ginkel	WR	84	T.Boyd	OLB	58	H.Landry
TE 87	7 T.Hockenson	DL	99	J.Tillery	WR	0	C.Ridley	DE	69	S.Joseph-Day
LT 74	C.Robinson	DL	97	H.Phillips	LT	55	J.Latham	NT	93	T.Sweat
LG 64	B.Brandel	DL	90	J.Bullard	LG	77	P.Skoronski	DT	98	J.Simmons
C 56	G.Bradbury	OLB	58	J.Greenard	С	60	D.Brunskill	OLB	49	A.Key
RG 66	D.Risner	LB	0	I.Pace	RG	75	D.Radunz	LB	56	K.Murray
RT 7	B.O'Neill	LB	51	B.Cashman	RT	78	N.Petit-Frere	LB	50	J.Gibbens
TE 84	J.Oliver	CB	2	S.Gilmore	TE	84	N.Vannett	CB	39	D.Baker
WR 3	J.Addison	CB	7	B.Murphy	TE	85	C.Okonkwo	CB	29	J.Brownlee
QB 14	S.Darnold	S	22	H.Smith	QB	8	W.Levis	S	37	A.Hooker
RB 33	3 A.Jones	S	24	C.Bynum	RB	20	T.Pollard	S	44	M.Brown

VIKING	S IN	DIVID	UAL S	TATI	STIC	cs		TITAN	S INI	DIVID	UAL S	TATIS	TIC	S	
Rushing		Att	Yds	Avg		Lg	TD	Rushing		Att	Yds	Avg		Lg	TD
A.Jones		15	39	2.6		5	0	W.Levis		7	18	2.6		10	0
C.Akers		10	25	2.5		12	0	T.Pollard		9	15	1.7		4	0
S.Darnold		8	18	2.3		6	1	T.Spears		3	0	0.0		4	0
Total		33	82	2.5		12	1	Total		19	33	1.7		10	0
Passing	Att	Cmp	Yds	TD	Lg	IN	Rt	Passing	Att	Cmp	Yds	TD	Lg	IN	Rt
S.Darnold	32	20	246	2	47		107.0	W.Levis	31	17	295	1	98	1	84.7
Total	32	20	246	2	47	01	107.0	Total	31	17	295	1	98	1	84.7
Receiving		No	Yds	Avg		Lg	TD	Receiving		No	Yds	Avg		Lg	TD
J.Jefferson		6	81	13.5		31	0	C.Ridley		4	58	14.5		21	0
J.Addison		3	61	20.3		47	1	N.Westbrook-I	khine	2	117	58.5		98	1
J.Oliver		3	34	11.3		21	0	T.Boyd		2	34	17.0		30	0
T.Hockenson		2	13	6.5		9	0	C.Okonkwo		2	19	9.5		12	0
C.Akers		2	11	5.5		8	1	T.Pollard		2	14	7.0		10	0
T.Sherfield		1	16	16.0		16	0	T.Spears		2	8	4.0		5	0
B.Powell		1	13	13.0		13	0	B.Oliver		1	33	33.0		33	0
J.Mundt		1	13	13.0		13	0	J.Whyle		1	6	6.0		6	0
A.Jones		1	4	4.0		4	0	N.Vannett		1	6	6.0		6	0
Total		20	246	12.3		47	2	Total		17	295	17.4		98	1
Interceptions		No	Yds	Avg		Lg	TD	Interceptions		No	Yds	Avg		Lg	TD
H.Smith		1	0	0.0		0	0	None							
			_			_	_								

# Leading Tacklers (Press Box Totals)Leading Tacklers (Press Box Totals)A.Van Ginkel 8-7-1K.Murray 10-5-5; J.Baker 8-4-4

N.IVIUITAY 10-5-5, J.Dakei 6-4-

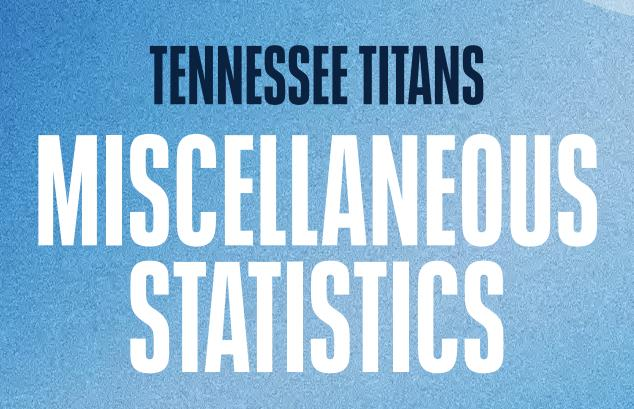
Sacks: P.Jones 2.0; A.Van Ginkel 2.0; B.Cashman

FF: None

FR: None

Sacks: A.Key 1.0; K.Murray 1.0 FF: J.Simmons 1

FR: J.Simmons 1



TENNESSEE TITANS RECORD WHEN																							
	20 W	)24 L	20 W	)23 L	20 W	22 L	20 W	21 L	20 W	20 L	20 W	19 L	20 W	18 L	20 W	17 L	20 W	16 L	20 W	15 L	10 W	-YR. <sup>·</sup> L	TOTAL Pct.
Overall Record Home Away Neutral	2 1 1 0	8 4 4 0	6 5 1 0	11 3 7 1	7 3 4 0	10 5 5 0	12 7 5 0	5 2 3 0	11 5 6 0	5 3 2 0	9 4 5 0	7 4 3 0	9 6 3 0	7 2 4 1	9 6 3 0	7 2 5 0	9 5 4 0	7 3 4 0	3 1 2 0	13 7 6 0	77 43 34 0	80 35 43 2	0.490 0.551 0.442 0.000
By Month September October November December January	1 0 1 0	3 3 2 0	1 2 1 1	2 2 3 4 0	1 4 2 0 0	2 0 2 5 1	2 4 2 2 2	1 1 2 1 0	3 2 3 2 1	0 1 2 2 0	2 2 2 3 0	2 2 1 2 0	3 0 2 4 0	1 3 2 1 0	2 2 3 2 0	1 2 1 3 0	1 3 2 2 1	2 2 2 1 0	1 0 1 1 0	2 3 4 3 1	17 19 19 17 5	16 19 21 22 2	0.515 0.500 0.475 0.436 0.714
vs. AFC South East West North	2 0 2 0 0	4 1 2 1 0	4 1 1 1	8 5 0 0 3	5 3 0 2 0	7 3 1 2 1	8 5 2 1 0	4 1 2 0 1	8 5 1 1	4 1 0 0 3	7 3 0 3 1	5 3 1 1 0	5 3 2 0 0	7 3 2 1 1	8 5 0 0 3	4 1 1 1	6 2 1 2 1	6 4 0 2 0	1 1 0 0 0	11 5 4 1	54 28 9 10 7	60 27 13 9 11	0.474 0.509 0.409 0.526 0.389
vs. NFC South East North West	0 0 0 0	4 0 0 4 0	2 2 0 0 0	3 2 0 0 1	2 0 1 1 0	3 0 3 0 0	4 1 0 0 3	1 0 0 0 1	3 0 0 3 0	1 0 0 1 0	2 2 0 0 0	2 2 0 0 0	4 0 4 0 0	0 0 0 0	1 0 0 0 1	3 0 0 0 3	3 0 0 3 0	1 0 0 1 0	2 2 0 0 0	2 2 0 0 0	23 7 5 7 4	20 6 3 6 5	0.535 0.538 0.625 0.538 0.444
Playing Conditions On grass On synthetic grass Outdoors Indoors Day Night Temp. 85 or higher Temp. 32 or lower	1 1 2 0 1 1 1 0	1 7 7 1 8 0 1 0	1 5 6 0 5 1 0 0	4 7 9 2 10 1 1	5 2 6 1 6 1 0	8 2 10 0 6 4 0	8 4 11 1 9 3 0	3 2 5 0 5 0 0	8 3 9 2 9 2 0	4 1 5 0 3 2 0 1	6 3 7 2 9 0 0	7 0 7 0 6 1 1	7 2 9 0 7 2 1	4 3 5 2 5 2 1 0	8 1 9 0 8 1 1	6 1 6 1 6 1	8 1 8 1 8 1 1	5 2 5 2 7 0 1	2 1 2 1 3 0 0	9 4 11 2 12 1 0	54 23 69 8 65 12 4 3	51 29 70 10 68 12 6	0.514 0.442 0.496 0.444 0.489 0.500 0.400 0.600
In white jerseys In navy jerseys In light blue jerseys	1 1 0	5 2 1	2 3 1	6 4 1	3 2 2	5 4 1	4 5 3	3 2 0	7 3 1	1 2 2	4 3 2	5 1 1	5 3 1	4 2 1	2 6 1	4 1 2	3 4 2	6 1 0	1 2 0	6 6 1	32 32 13	45 25 10	0.416 0.561 0.565
Following a win Following a loss	0 2	2 5	0 6	5 5	5 2	2 7	8 4	3 1	6 4	4 1	4 4	4 3	6 3	3 3	5 4	3	3 6	5 1	0 2	3 10	37 37	34 39	0.521 0.487
Win coin toss Lose coin toss	1 1	4 4	2 4	5 6	2 5	6 4	7 5	2	2 9	3 2	6 3	3 4	4 5	0 7	4 5	4 3	6 3	5 2	2	5 8	36 41	37 43	0.493 0.488
Titans score on 1st drive Opp. scores on 1st drive Titans score first Opponent scores first	1 0 2 0	2 3 4 4	2 3 1 5	7 5 6 5	3 1 5 2	3 4 6 4	2 3 7 5	1 3 2 3	7 1 10 1	1 4 1 4	3 6 3 6	0 2 1 6	5 3 6 3	3 4 3 4	5 3 7 2	1 4 1 6	3 2 6 3	2 6 3 4	1 1 2 1	3 6 5 8	32 23 49 28	23 41 32 48	0.582 0.359 0.605 0.368
Lead after 1 quarter Tied after 1 quarter Trail after 1 quarter	1 1 0	4 1 3	3 1 2	4 1 6	5 2 0	3 4 3	6 2 4	2 0 3	7 2 2	1 0 4	2 5 2	1 3 3	7 0 2	2 0 5	5 3 1	0 2 5	6 1 2	1 0 6	2 0 1	2 3 8	44 17 16	20 14 46	0.688 0.548 0.258
Lead at half Tied at half Trail at half	2 0 0	3 1 4	5 0 1	5 0 6	6 0 1	3 2 5	8 0 4	2 0 3	8 1 2	1 0 4	5 3 1	1 0 6	4 2 3	0 0 7	6 1 2	1 1 5	7 0 2	1 0 6	2 0 1	2 1 10	53 7 17	19 5 56	0.736 0.583 0.233

	20	24	20	23	20	22	20	21	20	20	20	19	20	18	20	17	20	16	20	15	10	-YR.	TOTAL
	W	L	W	L	W	L	W	L	W	L	W	L	W	L	W	L	W	L	w	L	W	L	Pct.
Lead after 3 quarters	1	2	6	3	7	4	8	1	8	0	5	1	6	0	6	1	7	0	2	3	56	15	0.789
Tied after 3 quarters	1	1	0	0	0	2	1	0	1	0	2	1	0	0	1	2	0	0	0	0	6	6	0.500
Trail after 3 quarters	0	5	0	8	0	4	3	4	2	5	2	5	3	7	2	4	2	7	1	10	15	59	0.203
Outcome 7 points or less	1	3	4	6	5	6	6	2	7	2	3	3	4	3	6	4	6	3	2	6	44	38	0.537
Outcome 3 points or less	1	1	2	4	1	3	6	1	4	1	3	2	4 3	3 2	2	1	4	0	1	4	26	19	0.578
•			•							ij.			•			1							
In Overtime	1	0	1	2	0	1	2	1	2	0	0	0	1	0	1	0	0	0	1	0	9	4	0.692
Score 20 or more points	2	0	5	1	4	2	12	1	10	3	9	3	7	1	7	2	6	3	3	3	65	19	0.774
Allow 20 or fewer points	2	1	3	5	6	5	7	1	4	0	6	4	7	2	7	2	5	1	1	4	48	25	0.658
•					_		_									ı							
Outgain opponent	2	3	4	3	2	1	7	3	7	1	4	4	6	1	5	1	5	3	3	4	45	24	0.652
Even yardage	0	0	0	0	0	0	0	0	0	0	0	0	0	0	0	0	0	0	0	0	0	0	0.000
Out-rush opponent	2 2	4 5	4	3 2	6 1	8 2	9	4 1	9	2 1	8 2	3	5 3	1 2	8 2	1 3	8	4 3	3 2	4 5	62 25	34 27	0.646 0.481
Out-pass opponent	2	5	4	2	' '	2	J	'	4	' '		3	J	2	_	3	_	3	_	5	25	21	0.401
+ Turnover Margin	1	0	2	1	3	4	8	1	7	1	5	3	4	1	4	0	5	2	2	1	41	14	0.745
Even turnover margin	1	3	3	4	2	2	2	0	3	1	3	0	5	0	4	3	2	1	0	5	25	19	0.568
- Turnover margin	0	5	1	6	2	4	2	4	1	3	1	4	0	6	1	4	2	4	1	7	11	47	0.190
		_		_		_	۱ ۵		١	_			۱ ۵	_		. 1		_		_			
Titans 300+ yards	1 1	2 6	5 1	3 8	4 3	5 5	8 4	4 1	10 1	2	7	4 3	6	3 4	5 4	4 3	7 2	6 1	3 0	3 10	56 21	36 44	0.609 0.323
Titans –300 yards	1	О	] 1	0	3	5	4	ı	] 1	3		3	3	4	4	3		ı	U	10	21	44	0.323
Titans 30+ rushes	2	1	3	3	4	2	8	3	10	1	5	0	6	1	6	0	5	1	2	1	51	13	0.797
Titans –30 rushes	0	7	3	8	3	8	4	2	1	4	4	7	3	6	3	7	4	6	1	12	26	67	0.280
Time of poss. 30:00 +	2	4	3	5	4	3	9	4	7	0	1	2	6	2	6	1	7	4	3	6	48	31	0.608
Time of poss. – 30:00	0	4	3	6	3	7	3	1	4	5	8	5	3	5	3	6	2	3	0	7	29	49	0.372
Have 100-yard rusher	1	0	3	1	4	5	5	3	8	2	6	0	2	0	3	0	3	2	1	0	36	13	0.735
(D. Foreman)	-	-	-	-	-	-	1	2	0	0	-	-	-	-	-	-	-	-	-	-	1	2	0.333
(D. Henry)	-	-	3	1	4	5	4	1	8	2	6	0	2	0	2	0	0	0	-	-	29	9	0.763
(D. Hilliard)	-	-	-	-	0	0	0	1	-	-	-	-	-	-	-	-	-	-	-	-	0	1	0.000
(M. Mariota)	-	-	-	-	-	-	-	-	-	-	0	0	0	0	0	0	0	0	1	0	1	0	1.000
(D. Murray	<u>-</u>	-	-	-	-	-	-	-	-	-	-	-	-	-	1	0	3	2	-	-	4	2	0.667
(T. Pollard) Have 100-yard receiver	1 0	0 2	2	- 1	2	0	5	- 1	8	3	4	- 1	3	- 1	0	1	4	1	2	2	1 30	0 13	1.000 0.698
(A. Brown)	-	-	-	-	-	-	3	0	3	1	4	1	-	-	-	-	-	-	-	-	10	2	0.833
(T. Burks)	0	0	0	0	1	0	-	-	-	-	-	-	_	_	-	-	-	_	-	-	1	0	1.000
(C. Davis)	-	-	-	-	-	-	-	-	3	2	0	0	2	0	0	0	-	-	-	-	5	2	0.714
(A. Firkser)	-	-	-	-	-	-	0	0	1	0	0	0	0	0	-	-	-	-	-	-	1	0	1.000
(D. Green-Beckham)	-	-	-	-	-	-	-	-	-	-	-	-	-	-	-	-	-	-	1	1	1	1	0.500
(D. Hopkins)	0	0	2	1 -	-	-	1	0	-	-	-	-	-	-	-	-	-	-	-	-	2	1 0	0.667 1.000
(M. Johnson) (J. Jones)	-	-	-	-	_	-	1	0	-	-	_	-	-	-	_	-	_	-	<u>-</u>	-	1	0	1.000
(R. Matthews)	_	_	_	_	_	_		-	-	_	_	_	0	0	0	1	2	1	_	_	2	2	0.500
(K. Raymond)	-	-	-	-	-	-	-	-	1	0	0	0	-	-	-	-	-	-	-	-	1	0	1.000
(C. Ridley)	0	1	-	-	-	-	-	-	-	-	-	-	-	-	-	-	-	-	-	-	0	1	0.000
(T. Sharpe)	-	-	-	-	-	-	-	-	-	-	0	0	0	1	0	0	0	0	-	-	0	1	0.000
(T. Taylor)	-	-	-	-	-	-	-	-	-	-	-	-	1	0	0	0	-	-	-	-	1	0	1.000
(D. Walker) (N. Westbrook-Ikhine)	0	- 1	0	0	1	0	0	- 1	0	- 0	0	0	0	0	0	0	1 -	0	0	1	1	1 2	0.500 0.333
(K. Wright)	-	-	-	-		-	-	-	-	-	_	-	] -	-	_	-	1	0	1	0	2	0	1.000
Have 300-yard passer	0	0	1	0	1	0	1	1	2	1	2	2	1	1	1	1	0	1	1	1	10	8	0.556
(W. Levis)	0	0	1	0	-	-	-	-	-	-	-	-	-	-	-	-	-	-	-	-	1	0	1.000
(M. Mariota)	-	-	-	-	-	-	-	-	-	-	0	1	1	1	1	1	0	1	1	1	3	5	0.375
(R. Tannehill)	-	-	0	0	1	0	1	1	2	1	2	1	-	-	-	-	-	-	-	-	6	3	0.667
Oppon. 100-yard rusher Oppon. 100-yard receiver	0	1	0	2	0	1	1	0	2	1	0	2	1	2	0	1	0	1	0	3 5	4	14 34	0.222 0.460
Oppon. 100-yard receiver Oppon. 300-yard passer	0	1 1	2	5 2	2 3	6 5	3 4	1 1	5 4	2	5 5	3 0	3 2	3 1	2	4 2	5 5	4 2	2	5 1	29 28	34 17	0.460 0.622
appeni ooo jara paoooi	U	•	' '	_	, ,	3	1 -	•	I -T	-		3	1 -	•	ı <i>-</i>	-	1	_	ı <del>-</del>	•	,	••	0.022

# **2024 TENNESSEE TITANS SUPERLATIVES**

# **TITANS**

LONGEST RUN FROM SCRIMMAGE:	41 k	by Ton	y Pollard at Miami, 9/30
-----------------------------	------	--------	--------------------------

LONGEST PASS COMPLETION: 98t by Will Levis to Nick Westbrook-Ikhine vs. Minnesota, 11/17

LONGEST PUNT RETURN:

LONGEST KICKOFF RETURN:

LONGEST INTERCEPTION RETURN:

LONGEST PUNT:

20 by Jha'Quan Jackson vs. Minnesota, 11/17

by Jha'Quan Jackson at Buffalo, 10/20

by Amani Hooker vs. Indianapolis, 10/13

by Ryan Stonehouse vs. Indianapolis, 10/13

LONGEST FIELD GOAL: 53 by Nick Folk at Miami, 9/30

MOST RUSHING ATTEMPTS:

MOST YARDS RUSHING:

MOST PASSES ATTEMPTED:

MOST YARDS PASSING:

MOST YARDS PASSING:

MOST PASSES CAUGHT:

MOST PASSES CAUGHT:

MOST YARDS ON RECEPTIONS:

28 by Tony Pollard vs. New England, 11/3

by Mason Rudolph at Buffalo, 10/20

by Will Levis vs. Minnesota, 11/17

by Calvin Ridley at Detroit, 10/27

143 by Calvin Ridley at Detroit, 10/27

MOST TOUCHDOWN PASSES:
2 Three times, last by Will Levis at L.A. Chargers, 11/10
MOST INTERCEPTIONS THROWN:
2 Three times, last by Mason Rudolph at Detroit, 10/27
MOST RUSHING TOUCHDOWNS:
1 Six times, last by Mason Rudolph at Detroit, 10/27

MOST TOUCHDOWN RECEPTIONS: 2 by Calvin Ridley at L.A. Chargers, 11/10

# **OPPONENTS**

LONGEST RUN FROM SCRIMMAGE: 70t by Jahmyr Gibbs at Detroit, 10/27

LONGEST PASS COMPLETION: 57 by Josh Allen to Keon Coleman at Buffalo, 10/20

LONGEST PUNT RETURN: 90t by Kalif Raymond at Detroit, 10/27
LONGEST KICKOFF RETURN: 72 by Khalil Dorsey at Detroit, 10/27
LONGEST INTERCEPTION RETURN: 43t by Tyrique Stevenson at Chicago, 9/

LONGEST INTERCEPTION RETURN: 43t by Tyrique Stevenson at Chicago, 9/8

LONGEST PUNT: 67 by Jack Fox at Detroit, 10/27 LONGEST FIELD GOAL: 56 by Jason Sanders at Miami, 9/30 MOST RUSHING ATTEMPTS: 18 by Trey Sermon vs. Indianapolis, 10/13

MOST YARDS RUSHING:

127 by Jahmyr Gibbs at Detroit, 10/27

MOST PASSES ATTEMPTED:

41 by Drake Maye vs. New England, 11/3

MOST YARDS PASSING: 323 by Josh Allen at Buffalo, 10/20

MOST PASSES CAUGHT: 7 Five times, last by Hunter Henry and DeMario Douglas vs. N.E., 11/3

MOST YARDS ON RECEPTIONS: 125 by Keon Coleman at Buffalo, 10/20 MOST TOUCHDOWN PASSES: 3 by Jared Goff at Detroit, 10/27 MOST INTERCEPTIONS THROWN: 2 by Drake Maye vs. New England, 11/3

MOST RUSHING TOUCHDOWNS:

1 11 times, last by Sam Darnold vs. Minnesota, 11/17
MOST TOUCHDOWN RECEPTIONS:
1 15 times, last by Cam Akers vs. Minnesota, 11/17

# TITANS HIGHS AND LOWS

	<u>HIGH</u>		<u>LOW</u>	
POINTS:	31	at Miami, 9/30		at Buffalo, 10/20
FIRST DOWNS:	24	vs. New England, 11/3	11	vs. Minnesota, 11/17
NET RUSHING YARDS:	167	vs. New England, 11/3	33	Twice, last vs. Minnesota, 11/17
NET PASSING YARDS:	261	vs. Minnesota, 11/17	95	vs. Indianapolis, 10/13
TOTAL OFFENSE:	416	at Detroit, 10/27	237	vs. Green Bay, 9/22
TOTAL PLAYS:	73	vs. New England, 11/3	51	at L.A. Chargers, 11/10
RUSHING ATTEMPTS:	40	at Miami, 9/30	11	vs. Green Bay, 9/22
PASSING ATTEMPTS:	40	at Buffalo, 10/20	21	at Miami, 9/30
PASSES COMPLETED:	26	vs. Green Bay, 9/22	12	at Miami, 9/30
PASSES HAD INT.:	2	Three times, last at Detroit, 1	0/27 0	at L.A. Chargers, 11/10
FUMBLES LOST:	2	at Detroit, 10/27	0	Five times, last vs. Minnesota, 11/17
NUMBER OF PENALTIES:	13	vs. Minnesota, 11/17	2	vs. Green Bay, 9/22
YARDS PENALIZED:	113	vs. Indianapolis, 10/13	15	vs. Green Bay, 9/22
TIME OF POSSESSION:	38:44	vs. New England, 11/3	27:29	vs. Minnesota, 11/17

# OPPONENTS HIGHS AND LOWS

	<u>HIGH</u>		<u>LOW</u>	
POINTS:	52	at Detroit, 10/27	12	at Miami, 9/30
FIRST DOWNS:	24	vs. Minnesota, 11/17	11	at Chicago, 9/8
NET RUSHING YARDS:	188	vs. Green Bay, 9/22	74	at Buffalo, 10/20
NET PASSING YARDS:	315	at Buffalo, 10/20	61	at Detroit, 10/27
TOTAL OFFENSE:	389	at Buffalo, 10/20	148	at Chicago, 9/8
TOTAL PLAYS:	67	vs. Minnesota, 11/17	47	at Detroit, 10/27
RUSHING ATTEMPTS:	39	at L.A. Chargers, 11/10	20	Twice, last vs. New England, 11/3
PASSING ATTEMPTS:	41	vs. New England, 11/3	18	at L.A. Chargers, 11/10
PASSES COMPLETED:	29	vs. New England, 11/3	13	vs. Green Bay, 9/22
PASSES HAD INT.:	2	vs. New England, 11/3	0	Eight times, last vs. Minnesota, 11/17
FUMBLES LOST:	1	Four times, last vs. Minn., 11/17	0	Six times, last at L.A. Chargers, 11/10
NUMBER OF PENALTIES:	10	Twice, last at Miami, 9/30	3	Twice, last vs. Minnesota, 11/17
YARDS PENALIZED:	98	at Miami, 9/30	29	at Detroit, 10/27
TIME OF POSSESSION:	32:31	vs. Minnesota, 11/17	24:23	at Detroit, 10/27

# **LONGEST 2024 SCORING DRIVES**

Most Plays:	Titans Opponent	15 16	vs. Indianapolis, 10/13, 56 yards, 9:02, FG vs. Minnesota, 11/17, 89 yards, 8:07, TD
Most Yards:	Titans Opponent	98 95	vs. Minnesota, 11/17, 3 plays, 1:30, TD at L.A. Chargers, 11/10, 11 plays, 7:10, TD
Most Time:	Titans Opponent	9:02 8:07	vs. Indianapolis, 10/13, 15 plays, 56 yards, FG vs. Minnesota, 11/17, 16 plays, 89 yards, TD

# **TURNOVER ANALYSIS**

# **PLUS-MINUS TURNOVER RATIO**

	Takeaways	Turnovers	Ratio
1 <sup>st</sup> Half	5	8	-3
1 <sup>st</sup> quarter	4	3	+1
2 <sup>nd</sup> quarter	1	5	-4
2 <sup>nd</sup> Half	1	10	-9
3 <sup>rd</sup> quarter	0	2	-2
4 <sup>th</sup> quarter	1	8	-7
Overtime	1	0	+1
Totals	7	18	-11

# **GAME-BY-GAME TURNOVER RATIO**

Date	Opponent	Takeaways	Turnovers	Ratio	Result
9/8	at Chicago	1	3	-2	L
9/15	vs. N.Y. Jets	0	2	-2	L
9/22	vs. Green Bay	0	3	-3	L
9/30	at Miami	1	1	0	W
10/13	vs. Indianapolis	1	1	0	L
10/20	at Buffalo	0	2	-2	L
10/27	at Detroit	0	4	-4	L
11/3	vs. New England	l 3	1	+2	W
11/10	at L.A. Chargers	0	0	0	L
11/17	vs. Minnesota	1	1	0	L

# **FUMBLES**

<u>Player</u>	Fumbles	Lost
Will Levis	4	3
Mason Rudolph	4	1
Jah'Quan Jackson	3	0
Chig Okonkwo	1	1
Calvin Ridley	1	1
DeAndre Hopkins	1	0
Chig Okonkwo	1	0
TOTALS	15	6
OPPONENTS	11	4

# **BIG PLAYS (30 OR MORE YARDS FROM SCRIMMAGE)**

III ANS B	IG PLAYS	
1.	40	-yard touchdown pass from Will Levis to Calvin Ridley vs. N.Y. Jets, 9/15
2.	41	-yard run by Tony Pollard at Miami, 9/30
3.	33	-yard pass from Mason Rudolph to Josh Whyle at Detroit, 10/27
4.	47	-yard pass from Mason Rudolph to Calvin Ridley at Detroit, 10/27
5.	34	-yard pass from Mason Rudolph to Nick Westbrook-Ikhine at Detroit, 10/27
6.	32	-yard run by Tony Pollard vs. New England, 11/3
7.	41	-yard touchdown pass from Will Levis to Calvin Ridley at L.A. Chargers, 11/10
8.	98	-vard touchdown pass from Will Levis to Nick Westbrook-Ikhine vs. Minnesota, 11/17

9. 33 -yard pass from Will Levis to Bryce Oliver vs. Minnesota, 11/17
10. 30 -yard pass from Will Levis to Tyler Boyd vs. Minnesota, 11/17

# **OPPONENTS BIG PLAYS**

1.	30	-yard run by Breece Hall vs. N.Y. Jets, 9/15
2.	30	-yard pass from Malik Willis to Jayden Reed vs. Green Bay, 9/22
3.	30	-yard pass from Malik Willis to Christian Watson vs. Green Bay, 9/22
4.	37	-yard pass from Malik Willis to Christian Watson vs. Green Bay, 9/22
5.	30	-yard touchdown pass from Malik Willis to Emanuel Wilson vs. Green Bay, 9/22
6.	33	-yard run by Tyler Goodson vs. Indianapolis, 10/13
7.	44	-yard pass from Josh Allen to Keon Coleman at Buffalo, 10/20
8.	57	-yard pass from Josh Allen to Keon Coleman at Buffalo, 10/20
9.	70	-yard touchdown run by Jahmyr Gibbs at Detroit, 10/27
10.	36	-yard pass from Justin Herbert to Josh Palmer at L.A. Chargers, 11/10
11.	37	-yard pass from Justin Herbert to Ladd McConkey at L.A. Chargers, 11/10
12.	47	-yard touchdown pass from Sam Darnold to Jordan Addison vs. Minnesota, 11/17
13.	31	-yard pass from Sam Darnold to Justin Jefferson vs. Minnesota, 11/17
6. 7. 8. 9. 10. 11.	33 44 57 70 36 37 47	-yard run by Tyler Goodson vs. Indianapolis, 10/13 -yard pass from Josh Allen to Keon Coleman at Buffalo, 10/20 -yard pass from Josh Allen to Keon Coleman at Buffalo, 10/20 -yard touchdown run by Jahmyr Gibbs at Detroit, 10/27 -yard pass from Justin Herbert to Josh Palmer at L.A. Chargers, 11/10 -yard pass from Justin Herbert to Ladd McConkey at L.A. Chargers, 11/10 -yard touchdown pass from Sam Darnold to Jordan Addison vs. Minnesota, 11/17

# **INACTIVE PLAYERS**

Date	Opponent	Inactive Players
9/8	at Chicago	Adams, Gaye, Martin-Robinson, Odukoya, Ojukwu, Reese
9/15	vs. N.Y. Jets	Martin-Robinson, Murphy, Odukoya, Ojukwu, Williams, Wood
9/22	vs. Green Bay	Martin-Robinson, Murphy, Odukoya, Ojukwu, Small, Williams, Wood
9/30	at Miami	Duncan, Gaye, Martin-Robinson, Odukoya, Simmons, Williams, Wood
10/13	vs. Indianapolis	Coburn, Duncan, Martin-Robinsin, Murphy, Odukoya, Williams
10/20	at Buffalo	Coburn, Levis, Martin-Robinson, Murphy, Sneed, Spears, Watson
	at Detroit	J. Baker, Levis, Martin-Robinson, Odukoya, Petit-Frere, Sneed, Spears
11/3	vs. New England	Avery, Gray, Levis, Martin-Robinson, Radunz, Sneed, Spears
11/10	at L.A. Chargers	Edwards, Gray, Jeudy-Lally, Kelley, Martin-Robinson, Sneed
11/17	vs. Minnesota	Gray, Hardee Sr., Kelley, Martin-Robinson, Ojukwu, Sneed, Watson

# DRIVE ENGINEERING TITANS

			Drives			D	rives	Ended	ΙΒy.				Points	Points/	Drive
QB	Game	е	Started	TD	FG			DWN	-		GM	HLF	Yield	Drive	Eff.
Levis	9/8 at	CHI	13	2	1	1	6	0	3	0	0	1	17	1.3	23.1%
	9/15	NYJ	11	2	1	1	5	1	2	0	0	0	17	1.5	27.3%
	9/22	GB	11	2	0	0	4	1	3	0	1	0	14	1.3	18.2%
	9/30 at	MIA	2	0	0	0	1	0	1	0	0	0	0	0.0	0.0%
	10/13	IND	11	2	1	1	5	0	1	0	1	1	17	1.5	27.3%
	10/20 at	BUF	-	-	-	-	-	-	-	-	-	-	-	-	-
	10/27 at	DET	-	-	-	-	-	-	-	-	-	-	-	-	-
	11/3	NE	-	-	-	-	-	-	-	-	-	-	-	-	-
	11/10 at	LAC	9	2	1	2	4	0	0	0	0	1	17	1.9	33.3%
	11/17	MIN	11	1	2	2	5	2	1	0	0	0	13	1.2	27.3%
	11/24 at	HOU												-	-
	12/1 at	WAS												-	-
	12/8	JAX												-	-
	12/15	CIN												-	-
	12/22 at	IND												=	-
	12/29 at	JAX												-	-
	1/5	HOU												-	-
	LEVIS T	OTALS	68	11	6	7	30	4	11	0	2	3	95	1.4	25.0%
Rudolph	9/30 at	MIA	11	2	5	5	4	0	0	0	0	0	29	2.6	63.6%
	10/20 at	BUF	12	1	1	1	5	1	2	0	1	1	10	0.8	16.7%
	10/27 at	DET	14	2	0	0	6	1	4	0	1	0	14	1.0	14.3%
	11/3	NE	11	2	2	2	5	1	1	0	0	0	20	1.8	36.4%
F	RUDOLPH T	OTALS	48	7	8	8	20	3	7	0	2	1	73	1.5	31.3%
	TEAM T	OTALS	116	18	14	15	50	7	18	0	4	4	168	1.4	27.6%

# **OPPONENTS**

			Drives			D	rives	Ended	By.				Points	Points/	Drive
QB	Game	е	Started	TD	FG	FGA	PNT	DWN	TRN	SAF	GM	HLF	Yield	Drive	Eff.
Williams	9/8 at (	CHI	10	0	3	3	6	0	0	0	1	0	9	0.9	30.0%
Rodgers	9/15 I	NYJ	11	3	1	1	6	0	0	0	1	0	24	2.2	36.4%
Willis	9/22	GB	10	2	3	3	5	0	0	0	0	0	23	2.3	50.0%
Huntley	9/30 at 1	MIA	13	1	2	2	5	2	1	1	1	0	12	0.9	23.1%
Flacco	10/13	IND	10	2	2	2	5	0	1	0	0	0	20	2.0	40.0%
Allen	10/20 at 1	BUF	11	4	2	2	5	0	0	0	0	0	34	3.1	54.5%
Goff/Hooker	10/27 at 1	DET	13	6	1	1	5	0	0	0	0	1	45	3.5	53.8%
Maye	11/3 I	NE	11	2	1	2	4	0	3	0	0	0	17	1.5	27.3%
Herbert	11/10 at 1	LAC	9	3	2	2	3	0	0	0	1	0	27	3.0	55.6%
Darnold	11/17 I	MIN	12	3	1	1	5	0	1	0	1	1	23	1.9	33.3%
	11/24 at 1	HOU												-	-
	12/1 at	WAS												-	-
	12/8	JAX												-	-
	12/15	CIN												-	-
	12/22 at 1	IND												-	-
	12/29 at 3	JAX												-	-
	1/5 I	HOU												-	-
OPF	PONENTS T	OTALS	110	26	18	19	49	2	6	1	5	2	234	2.1	40.0%

# THIRD DOWN EFFICIENCY

# **TITANS**

		•		•		•				THI	RD D	OWN	AND							•		•	•	
			1	2		3		4		5		6		7		8		9		10-	+	TOT	AL	
Game		Made	Att.	PCT.																				
9/8 at	CHI	1	1	0	0	0	1	0	0	1	2	0	2	0	0	0	1	0	2	1	5	3	14	21.4
9/15	NYJ	2	2	0	1	1	2	0	0	1	1	1	3	0	0	0	1	0	0	0	2	5	12	41.7
9/22	GB	1	1	0	0	1	2	0	0	0	0	0	0	0	1	0	1	1	1	0	3	3	9	33.3
9/30 at	MIA	1	1	0	1	0	1	1	2	0	1	0	2	0	0	0	1	0	0	0	3	2	12	16.7
10/13	IND	0	1	1	1	1	3	1	2	0	0	0	0	0	1	0	0	0	0	1	3	4	11	36.4
10/20 at	BUF	0	2	0	0	4	4	0	2	0	0	0	0	0	0	1	1	0	0	1	7	6	16	37.5
10/27 at	DET	0	2	1	1	1	1	0	0	0	1	0	0	0	1	0	1	1	2	0	2	3	11	27.3
11/3	NE	1	1	1	2	1	2	0	0	1	1	1	1	0	2	0	1	0	1	2	5	7	16	43.8
11/10 at	LAC	0	0	1	1	0	1	0	0	0	0	1	1	1	1	0	1	0	0	0	4	3	9	33.3
11/17	MIN	0	1	1	1	0	0	0	2	1	1	0	2	0	0	0	0	1	1	3	7	6	15	40.0
11/24 at	HOL	J																						
12/1 at	WAS	3																						
12/8	JAX																							
12/15	CIN																							
12/22 at	IND																							
12/29 at	JAX																							
1/5	HOL	J																						
ТО	TALS	6	12	5	8	9	17	2	8	4	7	3	11	1	6	1	8	3	7	8	41	42	125	33.6

Titans third down and 1 - 4: 22 45 48.9
Titans third down and 5 - 9: 12 39 30.8
Titans third down and 10+: 8 41 19.5

# **OPPONENTS**

										THI	RD D	OWN	AND											
			1	2		3		4		5		6		7		8		9		10-	+	ТОТ	AL	
Game		Made	Att.	PCT.																				
9/8 at	CHI	0	1	0	1	0	2	0	1	1	2	0	1	0	0	0	0	0	0	1	5	2	13	15.4
9/15	NYJ	3	4	1	2	0	0	0	0	0	0	0	1	0	0	1	1	0	0	0	4	5	12	41.7
9/22	GB	0	0	1	2	0	2	0	0	0	2	1	2	1	2	0	0	0	0	2	4	5	14	35.7
9/30 at	MIA	1	1	0	1	0	1	0	1	0	0	0	2	0	0	0	1	0	2	1	3	2	12	16.7
10/13	IND	2	2	1	2	0	2	0	0	0	0	0	1	2	3	0	0	1	1	1	4	7	15	46.7
10/20 at	BUF	0	1	0	0	0	1	0	0	0	0	1	2	0	1	1	2	0	0	1	3	3	10	30.0
10/27 at	DET	. 0	0	0	0	1	2	1	2	0	1	0	0	1	1	0	1	0	0	0	2	3	9	33.3
11/3	NE	1	2	0	1	0	0	0	0	1	2	0	0	0	0	0	1	0	0	1	5	3	11	27.3
11/10 at	LAC	2	2	0	1	1	1	0	1	0	2	0	0	0	0	1	1	0	0	0	2	4	10	40.0
11/17	MIN	3	4	0	0	0	1	0	1	0	2	2	2	0	1	0	0	0	1	0	2	5	14	35.7
11/24 at	HOL	J																						
12/1 at	WAS	3																						
12/8	JAX																							
12/15	CIN																							
12/22 at	IND																							
12/29 at	JAX																							
1/5	HOL	J																						
1	ΓΟΤΑΙ	S 12	17	3	10	2	12	1	6	2	11	4	11	4	8	3	7	1	4	7	34	39	120	32.5

 Opponents third down and 1 - 4:
 Made
 Att.
 Pct.

 Opponents third down and 5 - 9:
 18
 45
 40.0

 Opponents third down and 5 - 9:
 14
 41
 34.1

 Opponents third down and 10+:
 7
 34
 20.6

Game	Results	Total Succ. / Att.	TD	FG	FGA	Int	Fum	Dwn	Gm	HIf	Punt	Total Points	Scoring Eff.	T E
9/8 at CHI	Vegnira	Jucc. / Att.	טו	1 0	IGA	mit	rulli	DWII	GIII	1111	runt	FUIIIS	LII.	
Titans:	3 7	2 / 2	1	1	1	0	0	0	0	0	0	10	100.0%	50.
	3	1 / 1	0	1	1	0	0	0	Ō	0	0	3	100.0%	0.0
9/15 NYJ		·												
Titans:	7 Fum 3 Dwn	2 / 4	1	1	1	0	1	1	0	0	0	10	50.0%	25.
Opponents:	7 3	2 / 2	1	1	1	0	0	0	0	0	0	10	100.0%	50.
9/22 GB														
Titans:	7 7	2 / 2	2	0	0	0	0	0	0	0	0	14	100.0%	100
Opponents:	7 3 3	3 / 3	1	2	2	0	0	0	0	0	0	13	100.0%	33.
9/30 at MIA														
Titans:	7 3 7	3 / 3	2	1	1	0	0	0	0	0	0	17	100.0%	66.
	6	1 / 1	1	0	0	0	0	0	0	0	0	6	100.0%	100
10/13 IND														
Titans:		2 / 2	2	0	0	0	0	0	0	0	0	14	100.0%	100
	3 3 7	3 / 3	1	2	2	0	0	0	0	0	0	13	100.0%	33.
10/20 at BUF		_ , .					_	_	_					
	3 7 Int	2 / 3	1	1	1	1	0	0	0	0	0	10	66.7%	33.
	7 7 3 7 3 7	6 / 6	4	2	2	0	0	0	0	0	0	34	100.0%	66.
10/27 at DET	7 7 Dun Eum	2 / 4	2	0	0	0	4	4	0	0	_	1.4	EO 00/	EC
Titans:		5 / 5	2 5	0	0 0	0	1 0	1 0	0	0	0 0	14 35	50.0% 100.0%	50. 100
Opponents:	7 7 7 7	5/5	ა	U	U	U	U	U	U	U	U	ან	100.0%	100
Titans:	7 Int 3 7 3	4 / 5	2	2	2	1	0	0	0	0	0	20	80.0%	40.
	7 7	2 / 2	2	0	0	0	0	0	0	0	0	14	100.0%	100
11/10 at LAC	'	212		0	0	0	- 0	0	- 0	- 0	U	17	100.070	100
Titans:	M 3 7	2 / 3	1	1	2	0	0	0	0	0	0	10	66.7%	33.
	3 3 7 7 7	5 / 5	3	2	2	0	0	Ö	0	0	Ö	27	100.0%	60.
11/17 MIN	· · · · · · · · · · · · · · · · · · ·													
Titans:	3	1 / 1	0	1	1	0	0	0	0	0	0	3	100.0%	0.0
Opponents:	7 7	2 / 2	2	0	0	0	0	0	0	0	0	14	100.0%	100
11/24 at HOU														
Titans:		0 / 0	0	0	0	0	0	0	0	0	0	0	-	
Opponents:		0 / 0	0	0	0	0	0	0	0	0	0	0	-	
12/1 at WAS														
Titans:		0 / 0	0	0	0	0	0	0	0	0	0	0	-	
Opponents:		0 / 0	0	0	0	0	0	0	0	0	0	0	-	
12/8 JAX			_	_	_	_	_	_	_	_		-		
Titans:		0 / 0	0	0	0	0	0	0	0	0	0	0	-	
Opponents:		0 / 0	0	0	0	0	0	0	0	0	0	0	-	
12/15 CIN		0 / 0	0	0	0	0	0	0	0	0	0	0	_	
Titans: Opponents:		0 / 0	0	0	0 0	0	0	0	0	0	0	0	-	
12/22 at IND		0 / 0	U	U	U	U	U	U	U	U	U	U	-	
Titans:		0 / 0	0	0	0	0	0	0	0	0	0	0	_	
Opponents:		0 / 0	0	0	0	0	0	0	0	0	0	0	-	
12/29 at JAX		, v	Ť											
Titans:		0 / 0	0	0	0	0	0	0	0	0	0	0	-	
Opponents:		0 / 0	0	0	Ö	0	0	Ö	0	0	0	0	-	
1/5 HOU														
Titans:		0 / 0	0	0	0	0	0	0	0	0	0	0	-	
Opponents:		0 / 0	0	0	0	0	0	0	0	0	0	0	-	
TOTALS														
Titans:		22 / 29	14	8	9	2	2	2	0	0	0	122	75.9%	48.
Opponents:		30 / 30	20	10	10	0	0	0	0	0	0	169	100.0%	66.

Game	Results	Total Succ. / Att.	TD	FG	FGA	Int	Fum	Dwn	Gm	HIf	Punt	Total Points	Scoring Eff.	TD Eff.
9/8 at CHI														
Titans: 7		1 / 1	1	0	0	0	0	0	0	0	0	7	100.0%	100.0
Opponents: 3		1 / 1	0	1	1	0	0	0	0	0	0	3	100.0%	0.0%
9/15 NYJ Titans: 7 Fun	Durn	1 / 3	4	0	0	0	1	1	0	0	0	7	33.3%	33.3
Opponents:	I DWII	0/0	1 0	0	0	0	0	0	0	0	0	0	-	-
9/22 GB		0 / 0	-			- 0	0	- 0	- 0		0	0		
Titans: 7		1/1	1	0	0	0	0	0	0	0	0	7	100.0%	100.0
Opponents: 7 3		2 / 2	1	1	1	0	0	0	0	0	0	10	100.0%	50.0
9/30 at MIA														
Titans: 7 3	7	3 / 3	2	1	1	0	0	0	0	0	0	17	100.0%	66.7
Opponents: 6		1 / 1	1	0	0	0	0	0	0	0	0	6	100.0%	100.0
10/13 IND														
Titans: 7		1 / 1	1	0	0	0	0	0	0	0	0	7	100.0%	100.0
Opponents: 3		1 / 1	0	1	1	0	0	0	0	0	0	3	100.0%	0.0
10/20 at BUF		0.4.0	_	0	0	_	0	0	0	_	0	0		_
Titans:		0 / 0	0	0	0	0	0	0	0	0	0	0	-	
Opponents: 7  10/27 at DET		1 / 1	1	0	0	0	0	0	0	0	0	7	100.0%	100.
Titans: 7 Dw		1 / 2	1	0	0	0	0	1	0	0	0	7	50.0%	50.0
Opponents: 7 7	7 7	4 / 4	4	0	0	0	0	0	0	0	0	28	100.0%	100.0
11/3 NE	· · · ·	., .									Ů		100.070	
Titans: 7 Int	3 7	3 / 4	2	1	1	1	0	0	0	0	0	17	75.0%	50.0
Opponents: 7 7		2 / 2	2	0	0	0	0	0	0	0	0	14	100.0%	100.
11/10 at LAC														
Titans:		0 / 0	0	0	0	0	0	0	0	0	0	0	-	-
Opponents: 3 7		2 / 2	1	1	1	0	0	0	0	0	0	10	100.0%	50.0
11/17 MIN														
Titans:		0 / 0	0	0	0	0	0	0	0	0	0	0	-	-
Opponents: 7 7 11/24 at HOU		2 / 2	2	0	0	0	0	0	0	0	0	14	100.0%	100.
Titans:		0 / 0	0	0	0	0	0	0	0	0	0	0		
Opponents:		0 / 0	0	0	0	0	0	0	0	0	0	0		-
12/1 at WAS		0 / 0	-			- 0	0	- 0	- 0		0	0		
Titans:		0 / 0	0	0	0	0	0	0	0	0	0	0	-	_
Opponents:		0 / 0	0	0	0	0	0	0	0	0	0	0	-	-
12/8 JAX														
Titans:		0 / 0	0	0	0	0	0	0	0	0	0	0	-	-
Opponents:		0 / 0	0	0	0	0	0	0	0	0	0	0	-	-
12/15 CIN														
Titans:		0 / 0	0	0	0	0	0	0	0	0	0	0	-	-
Opponents:		0 / 0	0	0	0	0	0	0	0	0	0	0	-	-
12/22 at IND		0.4.0	_	0	0	_	0	0	0	_	0	0		
Titans: Opponents:		0 / 0	0	0	0	0	0 0	0	0 0	0	0	0 0	-	-
12/29 at JAX		0 / 0	U	U	U	U	U	U	U	U	U	U		
Titans:		0 / 0	0	0	0	0	0	0	0	0	0	0	_	_
Opponents:		0 / 0	0	0	0	0	0	0	0	0	0	0	-	_
1/5 HOU			Ť						-					
Titans:		0 / 0	0	0	0	0	0	0	0	0	0	0	-	-
Opponents:		0 / 0	Ö	Ō	0	Ō	Ō	0	Ō	0	Ō	Ō	-	
TOTALS														
Titans:		11 / 15	9	2	2	1	1	2	0	0	0	69	73.3%	60.0
Opponents:		16 / 16	12	4	4	0	0	0	0	0	0	95	100.0%	75.0

					<b>TITANS TAK</b>	EAWAYS				
Game	Qtr	Scrim.	Player	Turnover	Caused by	Takeaway	at	Ret. Yds.	Results	Pts
9/8 at CHI	2	TEN 35	V. Jones	Fumble		J. Chestnut	CHI 23	0	Field Goal	3
9/30 at MIA	1	<b>TEN 32</b>	T. Huntley	Fumble		A. Key	TEN 36	0	Punt	0
10/13 vs. IND	1	IND 36	J. Flacco	Interception	n	A. Hooker	TEN 43	30	Touchdown	7
11/3 vs. NE	2	NE 49	D. Maye	Interception	n	A. Hooker	TEN 43	17	Interception	0
11/3 vs. NE	4	NE 32	D. Maye	Fumble	A. Key	J. Simmons	NE 26	0	Touchdown	7
11/3 vs. NE	5	NE 41	D. Maye	Interception	n	A. Hooker	TEN 11	2	Game	0
11/17 vs. MIN	1	TEN 36	S. Darnold	Fumble		J. Simmons	TEN 45	0	Field Goal	3
Takeaway Seas	on To	tals:								
					Takeaways resulte			_		_
	0.	TD	FG	FG Att. Pu		Int. Fum.	Saf.	Game	Half	Pts.
	7	2	2	2 1	0	1 0	0	1	0	20
					TITANS GIVI	EAWAYS				
Game	Qtr	Scrim.		_						
			Player	Turnover	Caused by	Takeaway	at	Ret. Yds.	Results	Pts
9/8 at CHI	4	TEN 48	W. Levis	Fumble	Caused by D. Taylor	<b>Takeaway</b> T. Edwards	at TEN 31	Ret. Yds.	Results Field Goal	
					D. Taylor					Pt: 3
9/8 at CHI 9/8 at CHI 9/8 at CHI	4	TEN 48 TEN 45 TEN 40	W. Levis	Fumble	D. Taylor	T. Edwards	TEN 31	0	Field Goal	3
9/8 at CHI 9/8 at CHI	4	TEN 48 TEN 45 TEN 40	W. Levis W. Levis	Fumble Interception	D. Taylor	T. Edwards T. Stevenson	TEN 31 TEN 43	0 43	Field Goal Touchdown	3
9/8 at CHI 9/8 at CHI 9/8 at CHI	4 4 4	TEN 48 TEN 45 TEN 40 NYJ 6	W. Levis W. Levis W. Levis	Fumble Interception	D. Taylor on on W. McDonald	T. Edwards T. Stevenson J. Johnson	TEN 31 TEN 43 CHI 31	0 43 9	Field Goal Touchdown Game	3 8 0
9/8 at CHI 9/8 at CHI 9/8 at CHI 9/15 vs. NYJ	4 4 4 2	TEN 48 TEN 45 TEN 40 NYJ 6	W. Levis W. Levis W. Levis W. Levis	Fumble Interception Interception Fumble	D. Taylor on W. McDonald	T. Edwards T. Stevenson J. Johnson Qi. Williams	TEN 31 TEN 43 CHI 31 NYJ 12	0 43 9 0	Field Goal Touchdown Game Punt	3 8 0 0
9/8 at CHI 9/8 at CHI 9/8 at CHI 9/15 vs. NYJ 9/15 vs. NYJ	4 4 4 2 2	TEN 48 TEN 45 TEN 40 NYJ 6 TEN 25	W. Levis W. Levis W. Levis W. Levis W. Levis	Fumble Interceptic Interceptic Fumble Interceptic	D. Taylor on W. McDonald	T. Edwards T. Stevenson J. Johnson Qi. Williams B. Echols	TEN 31 TEN 43 CHI 31 NYJ 12 NYJ 27	0 43 9 0	Field Goal Touchdown Game Punt Touchdown	3 8 0 0 7
9/8 at CHI 9/8 at CHI 9/8 at CHI 9/15 vs. NYJ 9/15 vs. NYJ 9/22 vs. GB	4 4 4 2 2 1	TEN 48 TEN 45 TEN 40 NYJ 6 TEN 25 TEN 31	W. Levis W. Levis W. Levis W. Levis W. Levis W. Levis	Fumble Interceptic Interceptic Fumble Interceptic Interceptic	D. Taylor  On  W. McDonald  On  K. Enagbare	T. Edwards T. Stevenson J. Johnson Qi. Williams B. Echols J. Alexander	TEN 31 TEN 43 CHI 31 NYJ 12 NYJ 27 TEN 35	0 43 9 0 0 35	Field Goal Touchdown Game Punt Touchdown Touchdown	3 8 0 0 7 7
9/8 at CHI 9/8 at CHI 9/8 at CHI 9/15 vs. NYJ 9/15 vs. NYJ 9/22 vs. GB 9/22 vs. GB	4 4 4 2 2 1 3	TEN 48 TEN 45 TEN 40 NYJ 6 TEN 25 TEN 31 GB 31	W. Levis	Fumble Interceptic Interceptic Fumble Interceptic Interceptic Fumble	D. Taylor  n  W. McDonald  n  K. Enagbare	T. Edwards T. Stevenson J. Johnson Qi. Williams B. Echols J. Alexander L. Van Ness	TEN 31 TEN 43 CHI 31 NYJ 12 NYJ 27 TEN 35 GB 47	0 43 9 0 0 35	Field Goal Touchdown Game Punt Touchdown Touchdown Punt	3 8 0 0 7 7 0
9/8 at CHI 9/8 at CHI 9/8 at CHI 9/15 vs. NYJ 9/15 vs. NYJ 9/22 vs. GB 9/22 vs. GB 9/22 vs. GB 9/30 at MIA	4 4 4 2 2 1 3 4	TEN 48 TEN 45 TEN 40 NYJ 6 TEN 25 TEN 31 GB 31 TEN 39 MIA 43	W. Levis	Fumble Interceptic Interceptic Fumble Interceptic Interceptic Fumble Interceptic	D. Taylor  On W. McDonald  On K. Enagbare	T. Edwards T. Stevenson J. Johnson Qi. Williams B. Echols J. Alexander L. Van Ness X. McKinney	TEN 31 TEN 43 CHI 31 NYJ 12 NYJ 27 TEN 35 GB 47 GB 18	0 43 9 0 0 35 0	Field Goal Touchdown Game Punt Touchdown Touchdown Punt Punt	3 8 0 0 7 7 7 0 0
9/8 at CHI 9/8 at CHI 9/8 at CHI 9/15 vs. NYJ 9/15 vs. NYJ 9/22 vs. GB 9/22 vs. GB 9/30 at MIA 10/13 vs. IND	4 4 4 2 2 1 3 4 1	TEN 48 TEN 45 TEN 40 NYJ 6 TEN 25 TEN 31 GB 31 TEN 39 MIA 43	W. Levis	Fumble Interceptic Interceptic Fumble Interceptic Interceptic Fumble Interceptic Fumble Interceptic	D. Taylor  On W. McDonald  On K. Enagbare	T. Edwards T. Stevenson J. Johnson Qi. Williams B. Echols J. Alexander L. Van Ness X. McKinney E. Ogbah	TEN 31 TEN 43 CHI 31 NYJ 12 NYJ 27 TEN 35 GB 47 GB 18 MIA 37	0 43 9 0 0 35 0	Field Goal Touchdown Game Punt Touchdown Touchdown Punt Punt Fumble	3 8 0 7 7 7 0 0
9/8 at CHI 9/8 at CHI 9/8 at CHI 9/15 vs. NYJ 9/15 vs. NYJ 9/22 vs. GB 9/22 vs. GB 9/22 vs. GB 9/30 at MIA 10/13 vs. IND 10/20 at BUF	4 4 4 2 2 1 3 4 1 4	TEN 48 TEN 45 TEN 40 NYJ 6 TEN 25 TEN 31 GB 31 TEN 39 MIA 43 TEN 31	W. Levis	Fumble Interceptic Interceptic Fumble Interceptic Interceptic Fumble Interceptic Interceptic Interceptic Interceptic	D. Taylor  On  W. McDonald  On  K. Enagbare  On  On	T. Edwards T. Stevenson J. Johnson Qi. Williams B. Echols J. Alexander L. Van Ness X. McKinney E. Ogbah J. Blackmon	TEN 31 TEN 43 CHI 31 NYJ 12 NYJ 27 TEN 35 GB 47 GB 18 MIA 37 IND 37	0 43 9 0 0 35 0 0	Field Goal Touchdown Game Punt Touchdown Touchdown Punt Punt Fumble Punt	3 8 0 0 7 7 0
9/8 at CHI 9/8 at CHI 9/8 at CHI 9/15 vs. NYJ 9/15 vs. NYJ 9/22 vs. GB 9/22 vs. GB 9/22 vs. GB 9/30 at MIA 10/13 vs. IND 10/20 at BUF	4 4 4 2 2 1 3 4 1 4 2	TEN 48 TEN 45 TEN 40 NYJ 6 TEN 25 TEN 31 GB 31 TEN 39 MIA 43 TEN 31 TEN 31	W. Levis M. Levis M. Rudolph M. Rudolph	Fumble Interceptic Interceptic Fumble Interceptic Interceptic Interceptic Interceptic Interceptic Interceptic Interceptic Interceptic Interceptic Fumble Interceptic	D. Taylor  W. McDonald  W. K. Enagbare  n  n  C. Benford	T. Edwards T. Stevenson J. Johnson Qi. Williams B. Echols J. Alexander L. Van Ness X. McKinney E. Ogbah J. Blackmon T. Bernard	TEN 31 TEN 43 CHI 31 NYJ 12 NYJ 27 TEN 35 GB 47 GB 18 MIA 37 IND 37 TEN 46	0 43 9 0 0 35 0 0 0	Field Goal Touchdown Game Punt Touchdown Touchdown Punt Punt Fumble Punt Punt	3 8 0 0 7 7 7 0 0 0 0 0
9/8 at CHI 9/8 at CHI 9/8 at CHI 9/15 vs. NYJ 9/15 vs. NYJ 9/22 vs. GB 9/22 vs. GB 9/22 vs. GB 9/30 at MIA 10/13 vs. IND 10/20 at BUF 10/20 at BUF	4 4 4 2 2 1 3 4 1 4 2 2	TEN 48 TEN 45 TEN 40 NYJ 6 TEN 25 TEN 31 GB 31 TEN 39 MIA 43 TEN 31 TEN 31 TEN 43 BUF 20	W. Levis M. Levis M. Rudolph M. Rudolph M. Rudolph	Fumble Interceptic Interceptic Fumble Interceptic	D. Taylor  W. McDonald  W. K. Enagbare  On  On  C. Benford	T. Edwards T. Stevenson J. Johnson Qi. Williams B. Echols J. Alexander L. Van Ness X. McKinney E. Ogbah J. Blackmon T. Bernard D. Hamlin T. Nowaske	TEN 31 TEN 43 CHI 31 NYJ 12 NYJ 12 TEN 35 GB 47 GB 18 MIA 37 IND 37 TEN 46 BUF 16	0 43 9 0 0 0 35 0 0 0	Field Goal Touchdown Game Punt Touchdown Touchdown Punt Punt Fumble Punt Punt Punt Touchdown	38 80 00 77 77 00 00 00 77
9/8 at CHI 9/8 at CHI 9/8 at CHI 9/15 vs. NYJ 9/15 vs. NYJ 9/12 vs. GB 9/22 vs. GB 9/22 vs. GB 9/30 at MIA 10/13 vs. IND 10/20 at BUF 10/20 at BUF 10/27 at DET	4 4 4 2 2 1 3 4 1 4 2 4	TEN 48 TEN 45 TEN 40 NYJ 6 TEN 25 TEN 31 GB 31 TEN 39 MIA 43 TEN 31 TEN 31 TEN 43 BUF 20 TEN 32	W. Levis M. Rudolph M. Rudolph M. Rudolph M. Rudolph	Fumble Interceptic Interceptic Fumble Interceptic Interceptic Interceptic Interceptic Interceptic Interceptic Interceptic Interceptic Interceptic Fumble Interceptic	D. Taylor  W. McDonald  W. K. Enagbare  On  On  C. Benford	T. Edwards T. Stevenson J. Johnson Qi. Williams B. Echols J. Alexander L. Van Ness X. McKinney E. Ogbah J. Blackmon T. Bernard D. Hamlin	TEN 31 TEN 43 CHI 31 NYJ 12 NYJ 27 TEN 35 GB 47 GB 18 MIA 37 IND 37 TEN 46 BUF 16 TEN 31	0 43 9 0 0 35 0 0 0 0	Field Goal Touchdown Game Punt Touchdown Touchdown Punt Punt Fumble Punt Punt Touchdown Touchdown	38 80 00 77 77 00 00 00 07 77
9/8 at CHI 9/8 at CHI 9/8 at CHI 9/8 at CHI 9/15 vs. NYJ 9/15 vs. NYJ 9/12 vs. GB 9/22 vs. GB 9/22 vs. GB 9/30 at MIA 10/13 vs. IND 10/20 at BUF 10/20 at BUF 10/27 at DET 10/27 at DET	4 4 4 2 2 1 3 4 1 4 2 4 1 2	TEN 48 TEN 45 TEN 40 NYJ 6 TEN 21 TEN 31 TEN 39 MIA 43 TEN 31 TEN 31 TEN 32 TEN 32 TEN 30 TEN 30 TEN 30	W. Levis M. Rudolph M. Rudolph M. Rudolph C. Ridley	Fumble Interceptic	D. Taylor  W. McDonald  K. Enagbare  In  On  C. Benford  A. Robertson	T. Edwards T. Stevenson J. Johnson Qi. Williams B. Echols J. Alexander L. Van Ness X. McKinney E. Ogbah J. Blackmon T. Bernard D. Hamlin T. Nowaske K. Joseph	TEN 31 TEN 43 CHI 31 NYJ 12 NYJ 27 TEN 35 GB 47 GB 18 MIA 37 IND 37 TEN 46 BUF 16 TEN 31 TEN 45	0 43 9 0 0 35 0 0 0 0 0 0	Field Goal Touchdown Game Punt Touchdown Punt Punt Fumble Punt Punt Touchdown Touchdown	3 8 0 0 7 7 7 0 0 0 0
9/8 at CHI 9/8 at CHI 9/8 at CHI 9/15 vs. NYJ 9/15 vs. NYJ 9/12 vs. GB 9/22 vs. GB 9/22 vs. GB 9/30 at MIA 10/13 vs. IND 10/20 at BUF 10/20 at BUF 10/27 at DET	4 4 4 2 2 1 3 4 1 4 2 4 1 2 3	TEN 48 TEN 45 TEN 40 NYJ 6 TEN 25 TEN 31 GB 31 TEN 39 MIA 43 TEN 31 TEN 43 BUF 20 TEN 32 TEN 30	W. Levis M. Rudolph M. Rudolph M. Rudolph M. Rudolph	Fumble Interceptic	D. Taylor  W. McDonald  M. K. Enagbare  On  On  A. Robertson  A. Robertson	T. Edwards T. Stevenson J. Johnson Qi. Williams B. Echols J. Alexander L. Van Ness X. McKinney E. Ogbah J. Blackmon T. Bernard D. Hamlin T. Nowaske K. Joseph C. Davis	TEN 31 TEN 43 CHI 31 NYJ 12 NYJ 27 TEN 35 GB 47 GB 18 MIA 37 IND 37 TEN 46 BUF 16 TEN 31 TEN 45 TEN 26	0 43 9 0 0 35 0 0 0 0 0	Field Goal Touchdown Game Punt Touchdown Punt Punt Fumble Punt Touchdown Touchdown Touchdown Touchdown Touchdown Touchdown	38 80 00 77 77 00 00 00 07 77 77

Giveaways resulted in ...

 Punt
 Downs
 Int.

 6
 0
 0

Half

0

Pts.

56

Game 2

Saf.

0

Fum.

FG Att.

**FG** 2

**Giveaway Season Totals:** 

**No. TD** 18 7

# FIRST DOWNS EARNED

Total first downs earned (parentheses indicates number earned on third or fourth down)

NAME	RUSHING	<b>PASSING</b>	RECEIVING	<b>PENALTY</b>	TOTAL
Will Levis	15 (8)	52 (16)			67 (24)
Mason Rudolph	6 (4)	43 (12)			49 (16)
Tony Pollard	32 (5)		7 (2)		39 (7)
Calvin Ridley	2		23 (7)		25 (7)
PENALTY				19 (7)	19 (7)
Tyjae Spears	10 (1)		4		14 (1)
Tyler Boyd	1 (1)		11 (6)		12 (7)
Nick Westbrook-Ikhine			12 (5)		12 (5)
DeAndre Hopkins			10 (1)		10 (1)
Josh Whyle			10 (2)		10 (2)
Chig Okonkwo			8 (2)		8 (2)
Nick Vannett			4		4 ()
Treylon Burks			3 (1)		3 (1)
Bryce Oliver			2 (2)		2 (2)
Jha'Quan Jackson			1		1 ()
Julius Chestnut	1				1 ()
TITANS TOTALS	67 (19)	95 (28)	95 (28)	19 (7)	276 (82)

Note: One first down awarded to both passer and receiver on passes resulting in first down.

				KICK	OFF AN	ALYSIS				
					TITANS	3				
		No.		Орр.	Ret.	Ret.			Out of	Onside
FOLK	No.	In EZ	ТВ	Ret.	Yds.	Avg.	FC	Squib	Bounds	Rec. / Att.
9/8 at CHI	4	3	2	2	67	33.5	0	0	0	0 / 0
9/15 NYJ	3	2	1	2	57	28.5	0	0	0	0 / 0
9/22 GB	3	3	3	0	0	-	0	0	0	0/0
9/30 at MIA	7	7	7	0	0	-	0	0	0	0/0
10/13 IND	4	4	3	1	27	27.0	0	0	0	0 / 0
10/20 at BUF	3	2	2	1	27	27.0	0	0	0	0 / 0
10/27 at DET	3	2	2	1	72	72.0	0	0	0	0 / 0
11/3 NE	5	5	5	0	0	-	0	0	0	0/0
11/10 at LAC	4	2	2	1	56	56.0	0	0	0	0 / 1
11/17 MIN	4	4	3	1	35	35.0	0	0	0	0 / 0
11/24 at HOU						-				
12/1 at WAS						-				
12/8 JAX						-				
12/15 CIN						-				
12/22 at IND						-				
12/29 at JAX						-				
1/5 HOU						-				
FOLK TOTALS	40	34	30	9	341	37.9	0	0	0	0 / 1
TEAM TOTALS	40	34	30	9	341	37.9	0	0	0	0 / 1

# **OPPONENTS**

		No.		Titans	Ret.	Ret.			Out of	Onside
	No.	In EZ	ТВ	Ret.	Yds.	Avg.	FC	Squib	Bounds	Rec. / Att.
9/8 at CHI	6	4	1	5	127	25.4	0	0	0	0 / 0
9/15 NYJ	5	4	3	2	52	26.0	0	0	0	0 / 0
9/22 GB	6	5	3	3	84	28.0	0	0	0	0 / 0
9/30 at MIA	5	2	2	1	21	21.0	0	0	0	0 / 1
10/13 IND	5	5	5	0	0	-	0	0	0	0 / 0
10/20 at BUF	7	5	5	2	55	27.5	0	0	0	0 / 0
10/27 at DET	9	9	8	1	29	29.0	0	0	0	0 / 0
11/3 NE	4	4	2	2	47	23.5	0	0	0	0 / 0
11/10 at LAC	6	5	3	3	87	29.0	0	0	0	0 / 0
11/17 MIN	5	4	4	1	23	23.0	0	0	0	0 / 0
11/24 at HOU						-				
12/1 at WAS						-				
12/8 JAX						-				
12/15 CIN						-				
12/22 at IND						-				
12/29 at JAX						-				
1/5 HOU						-				
TOTALS	58	47	36	20	525	26.3	0	0	0	0 / 1

# **INSTANT REPLAY ANALYSIS**

# **CHALLENGES BY TITANS**

Game	Qtr	Time	Dwn	Dist	Play	Review Result	Explanation
9/8 at CHI					(none)		
9/15 vs. NYJ					(none)		
9/22 vs. GB					(none)		
9/30 at MIA					(none)		
10/13 vs. IND	4	12:05	3	7	J. Flacco 7-yard pass to J. Downs for first down	Upheld	J. Downs reached the line to gain
10/20 at BUF	3	:48	3	8	J. Allen 25-yard pass to D. Kincaid to TEN 2	Reversed	J. Kincaid 25-yard grab and fumble out of bounds
10/27 at DET					(none)		
11/3 vs. NE					(none)		
11/10 at LAC					(none)		
11/17 vs. MIN					(none)		

Total challenges by Titans: 2 Calls reversed: 1

# CHALLENGES BY OPPONENTS

Game	Qtr	Time	Dwn	Dist	Play	Review Result	Explanation
9/8 at CHI					(none)		
9/15 vs. NYJ					(none)		
9/22 vs. GB					(none)		
9/30 at MIA	4	15:00	3	2	T. Huntley 1-yard run to MIA 39 on third-and-two	Upheld	T. Huntley 1-yard run short of 1st down
10/13 vs. IND					(none)		
10/20 at BUF					(none)		
10/27 at DET					(none)		
11/3 vs. NE					(none)		
11/10 at LAC					(none)		
11/17 vs. MIN	4	13:25	2	10	S. Darnold incomplete pass to B. Powell	Reversed	B. Powell 13-yard catch to MIN 43

Total challenges by Opponents: 2 Calls reversed: 1

# CHALLENGES BY REVIEW ASSISTANT

CHALLENGES BY	KEVI	EW ASS	ISTAN				
Game	Qtr	Time	Dwn	Dist	Play	Review Result	Explanation
9/8 at CHI	2	1:04	1	10	C. Williams 4-yard pass to C. Kmet to TEN 6	Upheld	C. Kmet secured the catch
9/15 vs. NYJ					(none)		
9/22 vs. GB					(none)		
9/30 at MIA	2	1:09	3	6	M. Rudolph 3-yard pass to C. Okonkwo to MIA 44	Reversed	M. Rudolph incomplete pass
9/30 at MIA	2	1:05	4	6	R. Stonehouse 21-yard punt recovered by TEN at MIA 26	Reversed	R. Stonehouse 21-yard punt downed by M. Brown
10/13 vs. IND					(none)		
10/20 at BUF	4	9:32	3	3	J. Allen 12-yard touchdown pass to K. Coleman	Reversed	J. Allen incomplete pass to K. Coleman
10/27 at DET	2	12:02	3	7	J. Goff 9-yard touchdown pass to S. LaPorta	Reversed	J. Goff 8-yard pass to S. LaPorta to TEN 1
11/3 vs. NE					(none)		
11/10 at LAC	2	:25	2	10	J. Herbert fumbles; McCreary 20-yard return for TD	Reversed	J. Herbert incomplete pass to H. Hurst
11/17 vs. MIN	4	5:37	3	9	S. Darnold fumble recovered by K. Murray Jr.	Reversed	S. Darnold down by contact at TEN 42; no fumble

Total reviews by Assistant: 7 Calls reversed: 6

# TENNESSEE TITANS LAST MARKET SEE THAN SEED OF THE SECOND SEED OF THE SECOND SEED OF THE SECOND SECOND SEED OF THE SECOND 
# **National Football League Game Summary**

NFL Copyright © 2024 by The National Football League. All rights reserved. This summary and play-by-play is for the express purpose of assisting media in their coverage of the game; any other use of this material is prohibited without the written permission of the National Football League.

Date: Sunday, 11/17/2024 Start Time: 12:03 PM CST Minnesota Vikings at Tennessee Titans

at Nissan Stadium, Nashville, TN

**Game Day Weather -**

Temp: 66° F (18.9° C) Humidity: 59%, Wind: SSW 7 mph Game Weather: Sunny Open Stadium on Field Turf

Outdoor Weather: Sunny

Officials -

Referee: Blakeman, Clete (34) Umpire: Campbell, Scott (127) Down Judge: McKenzie, Dana (8) Line Judge: Mapp, Julian (10) Field Judge: Tovar, Karina (91) Side Judge: Coleman, James (95)

Back Judge: Monroe, Jonah (120) Replay Official: Adams, Chad (0)

### Lineups

		Minnesota Vikings					Tenness	ee Titans		
	Offense			Defense			Offense			Defense
WR	18 J.Jefferson	OLB	43	A.Van Ginkel	WR	83	T.Boyd	OLB	58	H.Landry
TE	87 T.Hockenson	DL	99	J.Tillery	WR	0	C.Ridley	DE	69	S.Joseph
LT	74 C.Robinson	DL	97	H.Phillips	LT	55	J.Latham	NT	93	T.Sweat
LG	64 B.Brandel	DL	90	J.Bullard	LG	77	P.Skoronski	DT	98	J.Simmons
С	56 G.Bradbury	OLB	58	J.Greenard	С	60	D.Brunskill	OLB	49	A.Key
RG	66 D.Risner	LB	0	I.Pace	RG	75	D.Radunz	ILB	56	K.Murray
RT	75 B.O'Neill	LB	51	B.Cashman	RT	78	N.Petit-Frere	LB	50	J.Gibbens
TE	84 J.Oliver	CB	2	S.Gilmore	TE	84	N.Vannett	СВ	39	D.Baker
WR	3 J.Addison	CB	7	B.Murphy	TE	85	C.Okonkwo	СВ	29	J.Brownlee
QB	14 S.Darnold	S	22	H.Smith	QB	8	W.Levis	S	37	A.Hooker
RB	33 A.Jones	S	24	C.Bynum	RB	20	T.Pollard	S	44	M.Brown

### **Substitutions** Substitutions

CB 1 S.Griffin, WR 4 B.Powell, LB 6 B.Asamoah, WR 11 T.Sherfield, OLB 15 D.Turner, P 17 R.Wright, S 20 Jy.Ward, CB 21 A.Evans, S 26 Th.Jackson, RB 27 C.Akers, FB 30 C.Ham, RB 32 T.Chandler, S 44 J.Metellus, LS 47 J.McQuaide, OLB 52 Ji.Ward, LB 54 K.Grugier-Hill, DL 61 J.Redmond, G 67 E.Ingram, T 76 D.Quessenberry, WR 83 J.Nailor, TE 86 J.Mundt, OLB 91 P.Jones, K 96 J.Romo, OLB 98 B.Richter

RB 2 T.Spears, P 4 R.Stonehouse, K 6 N.Folk, WR 15 N.Westbrook-Ikhine, LB 17 J.Baker, WR 19 J.Jackson, CB 21 R.McCreary, CB 23 T.Avery, DB 24 J.Wood, CB 35 D.Worley, RB 36 J.Chestnut, LB 41 O.Reese, LS 46 M.Cox, LB 52 J.Williams, LB 57 L.Gifford, C/G 62 C.Levin, G 66 L.Bruss, T 68 I.Prince, WR 80 B.Oliver, TE 81 J.Whyle, DL 91 K.Coburn, OLB 92 J.Harrell, DL 97 J.Lynch, OLB 99 A.Gaye

 Did Not Play -Did Not Play —

QB 12 N.Mullens, G 65 M.Jurgens QB 11 M.Rudolph, CB 32 G.Jeudy-Lally

> Not Active Not Active

3QB 19 B.Rypien, CB 23 F.Moreau, CB 29 D.McGlothern, DL 50 L.Rodriguez, C 69 D.Feeney, T 78 W.Rouse

RB 25 J.Kelley, CB 26 J.Hardee, CB 38 L.Sneed, LB 51 C.Gray, OL 61 J.Ojukwu, T 72 L.Watson, TE 88 D.Martin-Robinson

Field Goals (made ( ) & missed)	Field Goals	(made (	) &	missed)	ı _
---------------------------------	-------------	---------	-----	---------	-----

J.Romo	(4	0)	N.Folk			(30) (43)		
			1	2	3	4	ОТ	Total
VISITOR:	Minnesota Vikings		7	9	7	0	0	23
HOME:	Tennessee Titans		3	0	7	3	0	13

# Scoring Plays

Team	Qtr	Time	Play Description (Extra Point) (Drive Info)	Visitor	Home
Titans	1	4:39	N.Folk 30 yd. Field Goal (11-44, 5:43)	0	3
Vikings	1	3:16	J.Addison 47 yd. pass from S.Darnold (J.Romo kick) (3-70, 1:23)	7	3
Vikings	2	7:40	S.Darnold 1 yd. run (kick failed, hru) (16-89, 8:07)	13	3
Vikings	2	1:41	J.Romo 40 yd. Field Goal (11-40, 4:27)	16	3
Titans	3	7:00	N.Westbrook-Ikhine 98 yd. pass from W.Levis (N.Folk kick) (3-98, 1:30)	16	10
Vikings	3	3:15	C.Akers 3 yd. pass from S.Darnold (J.Romo kick) (7-65, 3:45)	23	10
Titans	4	14:08	N.Folk 43 yd. Field Goal (8-45, 4:07)	23	13
		_			

Paid Attendance: 67,686 Time: 3:08

# Minnesota Vikings vs Tennessee Titans 11/17/2024 at Nissan Stadium

# **Final Individual Statistics**

	Minnesota Vikings										Ter	ness	ee Tit	tans			
RUSHING			ATT	YDS	AVG	LG	TD	RUSH	ING				ATT	YDS	AVG	LG	TD
A.Jones			15	39	2.6	5	0	W.Lev	is				7	18	2.6	10	0
C.Akers			10	25	2.5	12	0	T.Polla	ard				9	15	1.7	4	0
S.Darnold			8	18	2.3	6	1	T.Spea	ars				3	0	0.0	4	0
Total			33	82	2.5	12	1	Total					19	33	1.7	10	0
PASSING	ATT	СМР	YDS	SK/YD	TD L	G IN	RT	PASS	ING		ATT	СМР	YDS	SK/YD	TD I	.G IN	RT
S.Darnold	32	20	246	2/10	2 <b>4</b>	<b>7</b> 0	107.0	W.Lev	is		31	17	295	5/34	1 9	<b>98</b> 1	84.7
Total	32	20	246	2/10	2 4	7 0	107.0	Total			31	17	295	5/34	1	98 1	84.7
PASS RECEIVING		TAR	REC	YDS	AVG	LG	TD	PASS	RECE	IVING		TAR	REC	YDS	AVG	LG	TD
J.Jefferson		8	6	81	13.5	31	0	C.Ridley			6	4	58	14.5	21	0	
J.Addison		8	3	61	20.3	47	1	N.Wes	tbrook	:-Ikhine		6	2	117	58.5	98	1
J.Oliver		3	3	34	11.3	21	0	T.Boy	b			3	2	34	17.0	30	0
T.Hockenson		3	2	13	6.5	9	0	C.Oko				4	2	19	9.5	12	0
C.Akers		2	2	11	5.5	8	1	T.Polla	ard			4	2	14	7.0	10	0
T.Sherfield		1	1	16	16.0	16	0	T.Spea	ars			3	2	8	4.0	5	0
B.Powell		1	1	13	13.0	13	0	B.Olive	er			1	1	33	33.0	33	0
J.Mundt		1	1	13	13.0	13	0	J.Why	le			1	1	6	6.0	6	0
A.Jones		1	1	4	4.0	4	0	N.Van	nett			1	1	6	6.0	6	0
J.Nailor		2	0	0	0.0	0	0										
Total		30	20	246	12.3	47		Total				29	17	295	17.4	98	1
INTERCEPTIONS			NO	YDS	AVG	LG	TD	INTE	RCEP1	TONS			NO	YDS	AVG	LG	TD
H.Smith			1	0	0.0	0	0										
Total			1	0	0.0	0	0	Total					0	0	0	0	0
PUNTING	NO	YDS	AVG	NET	ТВ	IN20	LG	PUNT	ING		NO	YDS	AVG	NET	ТВ	IN20	LG
R.Wright	5	222	44.4	35.2	1	3	66	R.Stor	nehous	е	5	241	48.2	40.8	1	1	62
Total	5	222	44.4	35.2	1	3	66	Total			5	241	48.2	40.8	1	1	62
PUNT RETURNS		NO	YDS	AVG	FC	LG	TD	PUNT	RETU	IRNS		NO	YDS	AVG	FC	LG	TD
B.Powell		2	17	8.5	1	10	0	J.Jack	son			2	26	13.0	0	20	0
[OUT OF BOUNDS]		1	0	0.0	0	0	0	[DOW	NED]			1	0	0.0	0	0	0
[TOUCHBACK]		1	0	0.0	0	0	0	[OUT	OF BO	UNDS]		1	0	0.0	0	0	0
								[TOUC	CHBAC	K]		1	0	0.0	0	0	0
Total		2	17	8.5	1	10	0	Total				2	26	13.0	0	20	0
KICKOFF RETURNS		NO	YDS	AVG	FC	LG	TD	KICK	OFF R	ETURNS		NO	YDS	AVG	FC	LG	TD
T.Chandler		1	35	35.0	0	35	0	J.Ches	tnut			1	23	23.0	0	23	0
[TOUCHBACK]		3	0	0.0	0	0	0	[TOUC	CHBAC	K]		4	0	0.0	0	0	0
Total		1	35	35.0	0	35	0	Total				1	23	23.0	0	23	0
Minnesota V	/ikings																
FUMBLES				FUM	LOST	0	WN-REC	YDS	TD	FORCED	OPP	-REC	YDS	TD	OUT-	BDS	
A.Jones				1	0		1	0	0	0		0	0	0		0	
S.Darnold				1	1		0	-7	0	0		0	0	0		0	
Total				2	! 1		1	-7	0	0		0	0	0		0	
Tennessee 1 FUMBLES	Γitans			ELIM	LOST	•	WN-REC	VDC	TD	FORCED	ODD	-REC	YDS	TD	OUT-	PDC	
				FUM							UPP				001-		
J.Simmons				C	0		0	0	0	1		1	0	0		0	

Total

# Minnesota Vikings vs Tennessee Titans 11/17/2024 at Nissan Stadium

# **Final Team Statistics**

	Visitor Vikings	Home Titans
TOTAL FIRST DOWNS	24	11
By Rushing	5	3
By Passing	12	8
By Penalty	7	0
THIRD DOWN EFFICIENCY	5-14-35.7%	6-15-40.0%
FOURTH DOWN EFFICIENCY	0-0-0.0%	0-2-0.0%
TOTAL NET YARDS	318	294
Total Offensive Plays (inc. times thrown passing)	67	55
Average gain per offensive play	4.7	5.3
NET YARDS RUSHING	82	33
Total Rushing Plays	33	19
Average gain per rushing play	2.5	1.7
Tackles for a loss-number and yards	3-5	5-9
NET YARDS PASSING	236	261
Times thrown - yards lost attempting to pass	2-10	5-34
Gross yards passing	246	295
PASS ATTEMPTS-COMPLETIONS-HAD INTERCEPTED	32-20-0	31-17-1
Avg gain per pass play (inc.# thrown passing)	6.9	7.3
KICKOFFS Number-In End Zone-Touchbacks	5-4-4	4-4-3
PUNTS Number and Average	5-44.4	5-48.2
Had Blocked	0	0
FGs - PATs Had Blocked	0-0	0-0
Net Punting Average	35.2	40.8
TOTAL RETURN YARDAGE (Not Including Kickoffs)	17	26
No. and Yards Punt Returns	2-17	2-26
No. and Yards Kickoff Returns	1-35	1-23
No. and Yards Interception Returns	1-0	0-0
PENALTIES Number and Yards	3-35	13-91
FUMBLES Number and Lost	2-1	0-0
TOUCHDOWNS	3	1
Rushing	1	0
Passing	2	1
EXTRA POINTS Made-Attempts	2-3	1-1
Kicking Made-Attempts	2-3	1-1
FIELD GOALS Made-Attempts	1-1	2-2
RED ZONE EFFICIENCY	2-2-100%	0-1-0%
GOAL TO GO EFFICIENCY	2-2-100%	0-0-0%
SAFETIES	0	0
FINAL SCORE	23	13
TIME OF POSSESSION	32:31	27:29

# Minnesota Vikings vs Tennessee Titans 11/17/2024 at Nissan Stadium

# **Ball Possession And Drive Chart**

# **Minnesota Vikings**

#	Time Recd	Time Lost		How Ball Obtained	Drive Began	# Play	Yds Gain	Yds Pen	Net Yds	1st Down	Last Scrm	How Given Up
1	11:18	10:22	0:56	Punt	MIN 39	3	3	15	18	2	TEN 36	Fumble
2	4:39	3:16		Kickoff	MIN 30	3	54	16	70	2	TEN 47	Touchdown
3	0:47	7:40		Punt	MIN 11	16	84	5	89	7	* TEN 1	Touchdown
4	6:08	1:41	4:27	Punt	MIN 38	11	45	-5	40	4	TEN 22	Field Goal
5	0:22	0:00	0:22	Punt	MIN 20	1	-1	0	-1	0	MIN 20	End of Half
6	15:00	13:14	1:46	Kickoff	MIN 30	3	4	0	4	0	MIN 34	Punt
7	11:06	8:30	2:36	Punt	MIN 34	5	17	0	17	1	<b>TEN 49</b>	Punt
8	7:00	3:15	3:45	Kickoff	MIN 35	7	60	5	65	5	* TEN 3	Touchdown
9	14:08	10:38	3:30	Kickoff	MIN 30	8	24	0	24	2	TEN 46	Punt
10	8:32	5:09	3:23	Downs	MIN 49	5	9	0	9	1	TEN 42	Punt
11	2:23	1:57	0:26	Downs	MIN 48	3	6	-10	-4	0	MIN 44	Punt
12	1:50	0:00	1:50	Interception	MIN 34	3	6	0	6	0	MIN 41	End of Game

(398) Average MIN 33

_			
Tοn	noccoa	: Titans	۰

#	Time Recd	Time Lost		How Ball Obtained	Drive Began	# Play	Yds Gain	Yds Pen	Net Yds	1st Down	Last Scrm	How Given Up
1	15:00	11:18	3:42	Kickoff	TEN 25	6	9	-5	4	1	TEN 29	Punt
2	10:22	4:39	5:43	Fumble	TEN 45	11	44	0	44	3	* MIN 11	Field Goal
3	3:16	0:47		Kickoff	TEN 30	5	19	-10	9	1	TEN 39	Punt
4	7:40	6:08		Kickoff	TEN 30	3	6	0	6	0	TEN 36	Punt
5	1:41	0:22	1:19	Kickoff	TEN 30	6	8	0	8	1	TEN 38	Punt
6	13:14	11:06	2:08	Punt	TEN 20	3	7	0	7	0	TEN 27	Punt
7	8:30	7:00		Punt	TEN 2	3	98	0	98	1	TEN 2	Touchdown
8	3:15	14:08		Kickoff	TEN 30	8	55	-10	45	2	MIN 25	Field Goal
9	10:38	8:32	2:06	Punt	TEN 41	5	10	0	10	1	MIN 43	Downs
10	5:09	2:23	2:46	Punt	TEN 19	6	38	-5	33	1	MIN 48	Downs
11	1:57	1:50	0:07	Punt	TEN 16	1	0	0	0	0	TEN 16	Interception

(288) Average TEN 26

<sup>\*</sup> inside opponent's 20

Time of	Possession by Quarter	1st	2nd	3rd	4th	ОТ	Total
Visitor	Minnesota Vikings	3:06	12:09	8:07	9:09		32:31
Home	Tennessee Titans	11:54	2:51	6:53	5:51		27:29

Kickoff Drive No.-Start Average

Vikings: 4 - MIN 31

Titans: 5 - TEN 29

# Minnesota Vikings vs Tennessee Titans 11/17/2024 at Nissan Stadium

# **Final Defensive Statistics**

Minnesota Vikings			R			S	Special '	Team	IS			Misc								
	TKL	AST	СОМВ	SK	/ YDS	TFL	Q	IN	PD	FF	FR	TKL	AST	FF	FR	BL	TKL	AST	FF	FR
A.Van Ginkel	7	1	8	2	13	3	2	0	0	0	0	0	0	0	0	0	0	0	0	0
P.Jones	4	1	5	2	11	3	5	0	0	0	0	0	0	0	0	0	0	0	0	0
J.Greenard	4	1	5	0	0	1	1	0	0	0	0	0	0	0	0	0	0	0	0	0
B.Murphy	3	2	5	0	0	1	0	0	0	0	0	0	0	0	0	0	0	0	0	0
B.Cashman	2	2	4	1	10	1	1	0	0	0	0	0	0	0	0	0	0	0	0	0
I.Pace	0	4	4	0	0	0	0	0	0	0	0	0	0	0	0	0	0	0	0	0
H.Smith	3	0	3	0	0	0	0	1	2	0	0	0	0	0	0	0	0	0	0	0
S.Gilmore	3	0	3	0	0	0	0	0	0	0	0	0	0	0	0	0	0	0	0	0
J.Metellus	2	1	3	0	0	0	0	0	0	0	0	0	0	0	0	0	0	0	0	0
C.Bynum	1	1	2	0	0	0	0	0	0	0	0	0	0	0	0	0	0	0	0	0
J.Tillery	1	1	2	0	0	0	0	0	0	0	0	0	0	0	0	0	0	0	0	0
Th.Jackson	1	0	1	0	0	0	0	0	0	0	0	0	0	0	0	0	0	0	0	0
J.Redmond	1	0	1	0	0	1	0	0	0	0	0	0	0	0	0	0	0	0	0	0
S.Griffin	1	0	1	0	0	0	0	0	0	0	0	0	0	0	0	0	0	0	0	0
H.Phillips	0	1	1	0	0	0	0	0	0	0	0	0	0	0	0	0	0	0	0	0
Ji.Ward	0	1	1	0	0	0	0	0	0	0	0	0	0	0	0	0	0	0	0	0
B.Richter	0	0	0	0	0	0	0	0	0	0	0	2	0	0	0	0	0	0	0	0
T.Chandler	0	0	0	0	0	0	0	0	0	0	0	1	0	0	0	0	0	0	0	0
A.Jones	0	0	0	0	0	0	0	0	0	0	0	0	0	0	0	0	0	0	0	1
Total	33	16	49	5	34	10	9	1	2	0	0	3	0	0	0	0	0	0	0	1

TKL = Tackle AST = Assist COMB = Combined QH=QB Hit IN = Interception PD = Pass Defense FF = Forced Fumble FR = Fumble Recovery

Tennessee Titans			R	Special Teams						Misc										
	TKL	AST	СОМВ	SK	/ YDS	TFL	QH	IN	PD	FF	FR	TKL	AST	FF	FR	BL	TKL	AST	FF	FR
K.Murray	5	5	10	1	1	1	1	0	0	0	0	0	0	0	0	0	0	0	0	0
J.Baker	4	4	8	0	0	0	1	0	0	0	0	0	0	0	0	0	0	0	0	0
H.Landry	2	4	6	0	0	0	0	0	0	0	0	0	0	0	0	0	0	0	0	0
A.Key	5	0	5	1	9	2	1	0	0	0	0	0	0	0	0	0	0	0	0	0
T.Sweat	4	1	5	0	0	1	1	0	0	0	0	0	0	0	0	0	0	0	0	0
A.Hooker	3	2	5	0	0	0	0	0	0	0	0	0	0	0	0	0	0	0	0	0
J.Simmons	4	0	4	0	0	0	0	0	0	1	1	0	0	0	0	0	0	0	0	0
R.McCreary	4	0	4	0	0	1	0	0	0	0	0	0	0	0	0	0	0	0	0	0
D.Baker	3	1	4	0	0	0	0	0	2	0	0	0	0	0	0	0	0	0	0	0
A.Gaye	2	0	2	0	0	1	0	0	0	0	0	0	0	0	0	0	0	0	0	0
M.Brown	1	1	2	0	0	0	0	0	0	0	0	1	0	0	0	0	0	0	0	0
J.Brownlee	1	1	2	0	0	0	0	0	0	0	0	0	0	0	0	0	0	0	0	0
S.Joseph	1	0	1	0	0	0	0	0	0	0	0	0	0	0	0	0	0	0	0	0
K.Coburn	1	0	1	0	0	0	0	0	0	0	0	0	0	0	0	0	0	0	0	0
D.Worley	1	0	1	0	0	0	0	0	0	0	0	0	0	0	0	0	0	0	0	0
J.Harrell	0	1	1	0	0	0	0	0	0	0	0	0	0	0	0	0	0	0	0	0
J.Lynch	0	1	1	0	0	0	0	0	0	0	0	0	0	0	0	0	0	0	0	0
J.Williams	0	0	0	0	0	0	0	0	0	0	0	1	0	0	0	0	0	0	0	0
B.Oliver	0	0	0	0	0	0	0	0	0	0	0	1	0	0	0	0	0	0	0	0
C.Ridley	0	0	0	0	0	0	0	0	0	0	0	0	0	0	0	0	1	0	0	0
Total	41	21	62	2	10	6	4	0	2	1	1	3	0	0	0	0	1	0	0	0

# Minnesota Vikings vs Tennessee Titans 11/17/2024 at Nissan Stadium

# **First Half Summary**

	PERIOD SCORES		TIME OF POSSESSION
Vikings	7 9 = 16	Vikings	15:15
Titans	$3 \ 0 = 3$	Titans	14:45

Scoring Plays —										
Team	Qtr	Time	Play Description (Extra Point) (Drive Info)	Visitor	Home					
Titans	1	4:39	N.Folk 30 yd. Field Goal (11-44, 5:43)	0	3					
Vikings	1	3:16	J.Addison 47 yd. pass from S.Darnold (J.Romo kick) (3-70, 1:23)	7	3					
Vikings	2	7:40	S.Darnold 1 yd. run (kick failed, hru) (16-89, 8:07)	13	3					
Vikings	2	1:41	J.Romo 40 yd. Field Goal (11-40, 4:27)	16	3					

	Minnesota Vikings	Tennessee Titans
TOTAL FIRST DOWNS	15	6
First Downs Rushing-Passing-by Penalty	4 - 5 - 6	3 - 3 - 0
THIRD DOWN EFFICIENCY	4-7-57.1%	4-9-44.4%
TOTAL NET YARDS	192	86
Total Offensive Plays	33	30
NET YARDS RUSHING	44	28
NET YARDS PASSING	148	58
Gross Yards Passing	148	86
Times thrown-yards lost attempting to pass	0-0	4-28
Pass Attempts-Completions-Had Intercepted	17 - 12 - 0	14 - 7 - 0
Punts-Number and Average	0 - 0.0	4 - 48.8
Penalties-Number and Yards	1 - 10	9 - 71
Fumbles-Number and Lost	1 - 1	0 - 0
Red Zone Efficiency	1-1-100%	0-1-0%
Average Drive Start	MIN 28	TEN 32

	Mi	nnesot	a Vikir	ngs					Tennessee Titans											
RUSHING			ATT	YDS	AVC	3	LG	TD	RUSHING			ATT	YDS	AV	G	LG	TD			
S.Darnold			7	16	2.:	3	6	1	W.Levis			5	19	3.	8	10	0			
A.Jones			6	15	2.	5	4	0	T.Pollard			5	7	1.	4	4	0			
C.Akers			3	13	4.3	3	12	0	T.Spears			2	2	1.	0	4	0			
Total			16	44	2.8	8	12	1	Total		12	28	2.	3	10	0				
PASSING	ATT	СМР	YDS	SK/YD	TD	LG	IN	RT	PASSING	ATT	СМР	YDS	SK/YD	TD	LG	IN	RT			
S.Darnold	17	12	148	0/0	1	47	0	116.8	W.Levis	14	7	86	4/28	0	21	0	69.3			
Total	17	12	148	0/0	1	47	0	116.8	Total	14	7	86	4/28	0	21	0	69.3			
PASS RECEIVING		TAR	REC	YDS	AVC	3	LG	TD	PASS RECEIVING		TAR	REC	YDS	AV	G	LG	TD			
J.Jefferson		6	4	46	11.!	5	31	0	C.Ridley		3	2	37	18.	5	21	0			
J.Addison		5	3	61	20.3	3	47	1	C.Okonkwo		4	2	19	9.	5	12	0			
J.Oliver		2	2	13	6.	5	8	0	N.Westbrook-Ikhine		4	1	19	19.	0	19	0			
T.Sherfield		1	1	16	16.0	0	16	0	J.Whyle		1	1	6	6.	0	6	0			
C.Akers		1	1	8	8.0	0	8	0	T.Spears		1	1	5	5.	0	5	0			
T.Hockenson		2	1	4	4.0	0	4	0	T.Pollard		1	0	0	0.	0	0	0			

Minnesota Vikings		Regular Defensive Plays										Spe	cial Te	ams			Misc				
	TKL	AST	СОМВ	SK	/ YDS	TFL	Q	IN	PD	FF	FR	TKL	AST	FF	FR	BL	TKL	AST	FF	FR	
A.Van Ginkel	6	1	7	2	13	2	2	0	0	0	0	0	0	0	0	0	0	0	0	0	
P.Jones	3	1	4	1	5	2	3	0	0	0	0	0	0	0	0	0	0	0	0	0	
J.Greenard	3	0	3	0	0	0	0	0	0	0	0	0	0	0	0	0	0	0	0	0	
B.Cashman	1	2	3	1	10	1	1	0	0	0	0	0	0	0	0	0	0	0	0	0	
Total	13	4	17	4	28	5	6	0	0	0	0	0	0	0	0	0	0	0	0	0	

Total

12.3

Total

12.3

# Minnesota Vikings vs Tennessee Titans 11/17/2024 at Nissan Stadium

# **First Half Summary**

Tennessee Titans			Regular Defensive Plays								Special Teams						Misc			
	TKL	TKL AST COMB SK / YDS TFL QH IN PD FF F											AST	FF	FR	BL	TKL	AST	FF	FR
K.Murray	2	4	6	0	0	0	0	0	0	0	0	0	0	0	0	0	0	0	0	0
H.Landry	2	3	5	0	0	0	0	0	0	0	0	0	0	0	0	0	0	0	0	0
R.McCreary	3	0	3	0	0	1	0	0	0	0	0	0	0	0	0	0	0	0	0	0
A.Hooker	1	2	3	0	0	0	0	0	0	0	0	0	0	0	0	0	0	0	0	0
Total	8	9	17	0	0	1	0	0	0	0	0	0	0	0	0	0	0	0	0	0

Play By Play First Quarter 11/17/2024

MIN wins the coin toss and elects to defer. TEN elects to Receive, and MIN elects to defend the south goal.

J.Romo kicks 63 yards from MIN 35 to TEN 2. J.Chestnut to TEN 25 for 23 yards (B.Richter). TEN-O.Reese was injured during the play.

Timeout at 14:54.

# Tennessee Titans at 15:00, (1st play from scrimmage 14:54)

1-10-TEN 25	(14:54) (Shotgun) W.Levis pass incomplete short left to T.Pollard.

2-10-TEN 25 (14:50) T.Pollard up the middle to TEN 23 for -2 yards (B.Murphy, A.Van Ginkel).

3-12-TEN 23 (14:16) (Shotgun) W.Levis pass short right to C.Okonkwo pushed ob at TEN 35 for 12 yards (S.Gilmore) [P.Jones].

1-10-TEN 35 (13:37) W.Levis scrambles right end to TEN 37 for 2 yards (J.Greenard).

2-8-TEN 37 (12:56) (Shotgun) PENALTY on TEN-N.Petit-Frere, False Start, 5 yards, enforced at TEN 37 - No Play.

2-13-TEN 32 (12:48) (Shotgun) W.Levis pass short left to C.Okonkwo to TEN 39 for 7 yards (A.Van Ginkel).

3-6-TEN 39 (12:05) (Shotgun) W.Levis sacked at TEN 29 for -10 yards (B.Cashman).

4-16-TEN 29 (11:25) R.Stonehouse punts 32 yards to MIN 39, Center-M.Cox, out of bounds.

Timeout at 11:18.

### Minnesota Vikings at 11:18

1-10-MIN 39 (11:18) S.Darnold pass short left to J.Jefferson pushed ob at MIN 44 for 5 yards (D.Baker).

2-5-MIN 44 (10:48) (No Huddle, Shotgun) S.Darnold scrambles left end pushed ob at MIN 49 for 5 yards (K.Murray).

PENALTY on TEN-K.Murray, Unnecessary Roughness, 15 yards, enforced at MIN 49.

Ρ1

R1

R2

R3

P4

X3

P4

1-10-TEN 36 (10:31) S.Darnold FUMBLES (Aborted) at TEN 42, touched at TEN 43, RECOVERED by TEN-J.Simmons at TEN 45.

Timeout at 10:22.

# Minnesota Vikings

\*\* Injury Update: TEN-O.Reese return is Questionable.

### Tennessee Titans at 10:22

1-10-TEN 45	(10:22) (Shotgun) T.Spears left guard to TEN 49 for 4 yards (J.Greenard)	)

2-6-TEN 49 (9:47) T.Pollard right end to MIN 47 for 4 yards (A.Van Ginkel).

3-2-MIN 47 (9:10) (Shotgun) W.Levis right end to MIN 44 for 3 yards (H.Smith).

1-10-MIN 44 (8:30) (Shotgun) W.Levis scrambles right end pushed ob at MIN 34 for 10 yards (S.Gilmore).

1-10-MIN 34 (7:50) (Shotgun) W.Levis left end to MIN 33 for 1 yard (A.Van Ginkel, P.Jones).

2-9-MIN 33 (7:12) (Shotgun) W.Levis pass incomplete deep middle to N.Westbrook-Ikhine.

3-9-MIN 33 (7:07) (No Huddle, Shotgun) W.Levis pass deep right to C.Ridley to MIN 12 for 21 yards (B.Murphy).

Penalty on MIN-B.Murphy, Defensive Pass Interference, declined.

1-10-MIN 12 (6:41) (Shotgun) T.Pollard right guard to MIN 9 for 3 yards (P.Jones).

2-7-MIN 9 (6:00) (Shotgun) W.Levis left tackle to MIN 6 for 3 yards (A.Van Ginkel).

3-4-MIN 6 (5:19) (Shotgun) W.Levis sacked at MIN 11 for -5 yards (P.Jones).

4-9-MIN 11 (4:42) N.Folk 30 yard field goal is GOOD, Center-M.Cox, Holder-R.Stonehouse.

Timeout at 04:39.

# MIN 0 TEN 3, 11 plays, 44 yards, 5:43 drive, 10:21 elapsed

 $N.Folk\ kicks\ 65\ yards\ from\ TEN\ 35\ to\ end\ zone,$  Touchback to the MIN\ 30.

# Minnesota Vikings at 4:39

1-10-MIN 30	(4:39) A.Jones right tackle to MIN 33 for 3 yards (S.Joseph).
-------------	---

2-7-MIN 33 (4:08) (Shotgun) S.Darnold pass short left to J.Jefferson to MIN 37 for 4 yards (A.Key).

3-3-MIN 37 (3:29) (Shotgun) S.Darnold pass incomplete deep left to J.Jefferson (J.Brownlee).

 $PENALTY\ on\ TEN-J. Brownlee,\ Defensive\ Pass\ Interference,\ 16\ yards,\ enforced\ at\ MIN\ 37\ -\ No\ Play.$ 

1-10-TEN 47 (3:25) S.Darnold pass deep middle to J.Addison for 47 yards, TOUCHDOWN.

J.Romo extra point is GOOD, Center-J.McQuaide, Holder-R.Wright.

Timeout at 03:16.

# MIN 7 TEN 3, 3 plays, 70 yards, 1 penalty, 1:23 drive, 11:44 elapsed

J.Romo kicks 65 yards from MIN 35 to end zone, Touchback to the TEN 30.

# Tennessee Titans at 3:16

1-10-TEN 30 (3:16) T.Pollard left tackle to TEN 31 for 1 yard (I.Pace).

PENALTY on TEN-N. Vannett, Offensive Holding, 10 yards, enforced at TEN 30 - No Play.

	Minnesota Vikings vs Tennessee Titans at Nissan Stadium			
1-20-TEN 20	(2:56) (Shotgun) W.Levis pass deep left to N.Westbrook-Ikhine pushed ob at TEN 39 for 19 yards (C.Bynum).			
2-1-TEN 39	(2:19) T.Pollard up the middle to TEN 41 for 2 yards (I.Pace; B.Cashman).	R5		
<u>1-10-TEN 41</u>	(1:39) T.Spears right guard to TEN 39 for -2 yards (P.Jones, B.Cashman).			
2-12-TEN 39	(1:03) (Shotgun) W.Levis pass incomplete deep left to C.Ridley.			
3-12-TEN 39	(:57) (Shotgun) W.Levis pass incomplete short right to C.Okonkwo [P.Jones].			
4-12-TEN 39	(:54) R.Stonehouse punts 50 yards to MIN 11, Center-M.Cox, fair catch by B.Powell.			
Minnesota Vikings a	Minnesota Vikings at 0:47			
1-10-MIN 11	(:47) A.Jones up the middle to MIN 15 for 4 yards (H.Landry).			
2-6-MIN 15	(:17) (No Huddle, Shotgun) S.Darnold pass incomplete deep left to J.Addison.			
3-6-MIN 15	(:13) (Shotgun) S.Darnold pass short right to T.Sherfield to MIN 31 for 16 yards (R.McCreary).	P5		
END OF QUARTER	R Time First Downs Efficiencies			
	Score Poss R P X T 3 Down 4 Down			

5

1/1

3/6

0/0

0/0

Minnesota Vikings

**Tennessee Titans** 

7

3

3:06

11:54

1

3

2 2 5

2

**Second Quarter** 11/17/2024 **Play By Play** 

Minnesota	Vikinos	continued

<u>1-10-MIN 31</u>	(15:00) (Shotgun) A.Jones right tackle to MIN 32 for 1 yard (K.Murray).	
2-9-MIN 32	(14:36) (No Huddle, Shotgun) S.Darnold scrambles up the middle to MIN 35 for 3 yards (M.Brown).	
3-6-MIN 35	(13:51) (Shotgun) S.Darnold pass deep left to J.Jefferson to TEN 34 for 31 yards (R.McCreary).	P6
1-10-TEN 34	(13:02) S.Darnold pass short left to J.Oliver to TEN 29 for 5 yards (J.Brownlee, K.Murray).	
2-5-TEN 29	(12:19) A.Jones up the middle to TEN 25 for 4 yards (K.Coburn).	
3-1-TEN 25	(11:34) (Shotgun) S.Darnold pass short right to T.Hockenson pushed ob at TEN 21 for 4 yards (H.Landry).	P7
	Timeout #1 by MIN at 10:57.	
1-10-TEN 21	(10:57) (Shotgun) S.Darnold pass incomplete short left to J.Jefferson (D.Baker).	
2-10-TEN 21	(10:54) A.Jones right end to TEN 18 for 3 yards (J.Brownlee; K.Murray).	
3-7-TEN 18	(10:13) (Shotgun) S.Darnold scrambles left end to TEN 12 for 6 yards (H.Landry; J.Baker).	
4-1-TEN 12	(9:40) (No Huddle) S.Darnold up the middle to TEN 12 for no gain (H.Landry).	
	PENALTY on TEN-T.Sweat, Defensive Offside, 5 yards, enforced at TEN 12 - No Play.	X8
<u>1-7-TEN 7</u>	(9:16) (Shotgun) S.Darnold pass short left to J.Jefferson to TEN 1 for 6 yards (J.Harrell; J.Baker).	
2-1-TEN 1	(8:35) (Shotgun) S.Darnold pass incomplete short right to J.Jefferson (D.Baker).	
3-1-TEN 1	(8:31) A.Jones up the middle to TEN 1 for no gain (J.Lynch; A.Hooker).	
4-1-TEN 1	(7:48) S.Darnold pass incomplete short left to J.Addison (M.Brown).	
	PENALTY on TEN-M.Brown, Unnecessary Roughness, 0 yards, enforced at TEN 1 - No Play.	X9,
1-1-TEN 1		X10 R11
1 1 122(1	J.Romo extra point is No Good, Hit Right Upright, Center-J.McQuaide, Holder-R.Wright.	
	whome only point is the cood, the ragin opinion of the Quality, rotter it. This	

Timeout at 07:40.

# MIN 13 TEN 3, 16 plays, 89 yards, 3 penalties, 8:07 drive, 7:20 elapsed

J.Romo kicks 65 yards from MIN 35 to end zone, Touchback to the TEN 30. \*\* Injury Update: TEN-O.Reese has returned to the game.

(1:51) (Shotgun) S.Darnold pass incomplete deep left to J.Addison.

(1:45) J.Romo 40 yard field goal is GOOD, Center-J.McQuaide, Holder-R.Wright.

# Tennessee Titans at 7:40

1-10-TEN 30	(7:40) (Shotgun) T.Pollard up the middle to TEN 30 for no gain (J.Tillery).
2-10-TEN 30	(7:06) (Shotgun) W.Levis pass short middle to J.Whyle to TEN 36 for 6 yards (J.Metellus).
3-4-TEN 36	(6:21) (Shotgun) W.Levis pass incomplete short left to N.Westbrook-Ikhine.
4-4-TEN 36	(6:17) R.Stonehouse punts 51 yards to MIN 13, Center-M.Cox. B.Powell pushed ob at MIN 23 for 10 yards (J.Williams).
	PENALTY on TEN-J. Williams. Horse Collar Tackle. 15 yards. enforced at MIN 23.

Timeout at 06:08.

3-12-TEN 22

4-12-TEN 22

Minnesota Vikings a	Minnesota Vikings at 6:08				
1-10-MIN 38	(6:08) S.Darnold pass short right to C.Akers pushed ob at MIN 46 for 8 yards (A.Hooker).				
2-2-MIN 46	(5:32) C.Akers left end to MIN 47 for 1 yard (H.Landry; J.Baker).				
3-1-MIN 47	(4:52) S.Darnold up the middle to MIN 49 for 2 yards (T.Sweat).	R12			
	Timeout #2 by MIN at 04:04.				
1-10-MIN 49	(4:04) S.Darnold pass short middle to J.Oliver to TEN 43 for 8 yards (K.Murray; T.Sweat).				
2-2-TEN 43	(3:22) C.Akers up the middle to TEN 41 for 2 yards (T.Sweat; S.Joseph).				
	PENALTY on MIN-T.Sherfield, Offensive Holding, 10 yards, enforced at TEN 43 - No Play.				
2-12-MIN 47	(3:00) (Shotgun) S.Darnold pass short right to J.Addison to TEN 37 for 16 yards (K.Murray; A.Hooker).	P13			
1-10-TEN 37	(2:17) S.Darnold pass incomplete short left.				
	PENALTY on TEN-D.Baker, Illegal Contact, 5 yards, enforced at TEN 37 - No Play.	X14			
1-10-TEN 32	(2:11) (Shotgun) S.Darnold pass incomplete short middle to T.Hockenson.				
2-10-TEN 32	(2:07) C.Akers left guard to TEN 20 for 12 yards (D.Baker).	R15			
Two-Minute Warning					
1-10-TEN 20	(2:00) (Shotgun) S.Darnold pass short right to J.Addison to TEN 22 for -2 yards (R.McCreary, H.Landry).				
	Timeout #1 by TEN at 01:55.				
2-12-TEN 22	(1:55) (Shotgun) C.Akers up the middle to TEN 22 for no gain (J.Simmons).				
	Timeout #2 by TEN at 01:51.				

# MIN 16 TEN 3, 11 plays, 40 yards, 1 penalty, 4:27 drive, 13:19 elapsed

J.Romo kicks 65 yards from MIN 35 to end zone, Touchback to the TEN 30.

# Tennessee Titans at 1:41

1-10-TEN 30	(1:41) (Shotgun) W.Levis pass incomplete short right to C.Okonkwo.	
2-10-TEN 30	(1:36) (Shotgun) W.Levis pass short middle to T.Spears to TEN 35 for 5 yards (J.Greenard).	
3-5-TEN 35	(1:16) (No Huddle, Shotgun) W.Levis pass deep right to C.Ridley to MIN 49 for 16 yards (Th.Jackson).	
<u>1-10-MIN 49</u>	(:49) (No Huddle, Shotgun) W.Levis pass incomplete short left to N.Westbrook-Ikhine (H.Smith).	
2-10-MIN 49	(:47) (Shotgun) W.Levis sacked at TEN 46 for -5 yards (A.Van Ginkel).	
	Timeout #3 by TEN at 00:37.	
3-15-TEN 46	(:37) (Shotgun) W.Levis sacked at TEN 38 for -8 yards (A.Van Ginkel).	
	Timeout #3 by MIN at 00:30.	
4-23-TEN 38	(:30) R.Stonehouse punts 62 yards to end zone, Center-M.Cox, Touchback.	

P6

# Minnesota Vikings at 0:22

1-10-MIN 20  $\,$  (:22) S.Darnold kneels to MIN 19 for -1 yards.

END OF QUARTER		Time			owns		Efficiencies	
	Score	Poss	R	P	$\mathbf{X}$	T	3 Down	4 Down
Minnesota Vikings	16	12:09	3	3	4	10	3/6	0/0
Tennessee Titans	3	2:51	0	1	0	1	1/3	0/0

Third Quarter **Play By Play** 11/17/2024

MIN elects to Receive, and TEN elects to defend the North goal.

N.Folk kicks 65 yards from TEN 35 to end zone, Touchback to the MIN 30.

# Minnesota Vikings at 15:00

1-10-MIN 30	(15:00) A.Jones left tackle to MIN 35 for 5 yards (T.Sweat).
2-5-MIN 35	(14:15) S.Darnold pass incomplete short left to J.Addison.
3-5-MIN 35	(14:10) (Shotgun) S.Darnold sacked at MIN 34 for -1 yards (K.Murray).
4-6-MIN 34	(13:22) R.Wright punts 66 yards to end zone, Center-J.McQuaide, Touchback.

Timeout at 13:14.

# Tennessee Titans at 13:14

1-10-TEN 20	(13:14) (Shotgun) W.Levis pass short middle to N.Vannett to TEN 26 for 6 yards (H.Smith, I.Pace).
2-4-TEN 26	(12:41) T.Pollard left end to TEN 29 for 3 yards (I.Pace; J.Metellus).
3-1-TEN 29	(12:01) (Shotgun) W.Levis left tackle to TEN 27 for -2 yards (J.Greenard).
4-3-TEN 27	(11:17) R.Stonehouse punts 46 yards to MIN 27, Center-M.Cox. B.Powell to MIN 34 for 7 yards (B.Oliver).

Timeout at 11:06.

# Minnesota Vikings at 11:06

1-10-	-MIN 34	(11:06) A.Jones left tackle to MIN 33 for -1 yards (J.Simmons). FUMBLES (J.Simmons), and recovers at MIN 37. TEN-J.Gibbens was injured
		during the play.

### Timeout at 10:55.

2-7-MIN 37	(10:41) (Shotgun) S.Darnold pass short right to T.Hockenson to MIN 46 for 9 yards (R.McCreary).	P16
<u>1-10-MIN 46</u>	(10:07) (No Huddle, Shotgun) S.Darnold pass short left to A.Jones to 50 for 4 yards (K.Murray).	
2-6-50	(9:26) A.Jones left tackle to TEN 49 for 1 yard (D.Baker).	

3-5-TEN 49 (8:41) (Shotgun) S.Darnold pass incomplete short right to J.Addison.

4-5-TEN 49 (8:38) R.Wright punts 47 yards to TEN 2, Center-J.McQuaide, downed by MIN-T.Sherfield.

Timeout at 08:30.

# Minnesota Vikings

\*\* Injury Update: TEN-J.Gibbens is Out of the game.

# Tennessee Titans at 8:30

3-10-TEN 2	(7:12) (Shotgun) W.Levis pass deep right to N.Westbrook-Ikhine for 98 yards, TOUCHDOWN.	P7
2-11-TEN 1	(7:55) W.Levis up the middle to TEN 2 for 1 yard (J.Tillery; H.Phillips).	
1-10-TEN 2	(8:30) T.Pollard up the middle to TEN 1 for -1 yards (J.Redmond).	

N.Folk extra point is GOOD, Center-M.Cox, Holder-R.Stonehouse.

J.Romo extra point is GOOD, Center-J.McQuaide, Holder-R.Wright.

# MIN 16 TEN 10, 3 plays, 98 yards, 1:30 drive, 8:00 elapsed

N.Folk kicks 65 yards from TEN 35 to MIN 0. T.Chandler to MIN 35 for 35 yards (M.Brown). TEN-M.Brown was injured during the play.

# Minnesota Vikings at 7:00, (1st play from scrimmage 6:55)

1-10-MIN 35	(6:55) S.Darnold pass deep left to J.Jefferson to TEN 40 for 25 yards (D.Worley) [T.Sweat].	P17
1-10-TEN 40	(6:08) C.Akers up the middle to TEN 41 for -1 yards (T.Sweat).	
2-11-TEN 41	(5:37) (No Huddle, Shotgun) S.Darnold pass incomplete deep right to J.Addison.	
3-11-TEN 41	(5:31) (Shotgun) S.Darnold sacked at TEN 49 for -8 yards (J.Simmons). FUMBLES (J.Simmons) [J.Simmons], and recovers at TEN 49.	
	PENALTY on TEN-J.Brownlee, Illegal Contact, 5 yards, enforced at TEN 41 - No Play.	X18
<u>1-10-TEN 36</u>	(5:11) S.Darnold pass short right to J.Oliver pushed ob at TEN 15 for 21 yards (D.Baker; M.Brown). ** Injury Update: TEN-M.Brown has returned to the game.	P19
<u>1-10-TEN 15</u>	(4:46) (No Huddle) C.Akers right guard to TEN 13 for 2 yards (J.Baker; K.Murray).	
2-8-TEN 13	(4:02) (Shotgun) S.Darnold pass short left to J.Jefferson to TEN 3 for 10 yards (J.Baker).	P20
<u>1-3-TEN 3</u>	(3:19) S.Darnold pass short right to C.Akers for 3 yards, TOUCHDOWN.	P21

# MIN 23 TEN 10, 7 plays, 65 yards, 1 penalty, 3:45 drive, 11:45 elapsed

J.Romo kicks 65 yards from MIN 35 to end zone, Touchback to the TEN 30.

# Tennessee Titans at 3:15

1 e	ennessee Trans at 5:15								
	1-10-TEN 30	(3:15) (Shotgun) W.Levis pass deep left to C.Ridley to TEN 45 for 15 yards (B.Murphy).	P8						
	1-10-TEN 45	(2:38) (Shotgun) W.Levis pass short right to T.Spears to MIN 49 for 6 yards (I.Pace).							
		PENALTY on TEN-I.Prince, Illegal Formation, 5 yards, enforced at TEN 45 - No Play.							
	1-15-TEN 40	(2:11) (Shotgun) W.Levis pass short right to C.Ridley ran ob at TEN 46 for 6 yards.							

# Minnesota Vikings vs Tennessee Titans at Nissan Stadium

2-9-TEN 46	(1:36) (Shotgun) W.Levis pass short left to T.Spears to TEN 49 for 3 yards (C.Bynum; B.Murphy).
3-6-TEN 49	(:54) (Shotgun) W.Levis pass deep middle to C.Ridley for 51 yards, TOUCHDOWN NULLIFIED by Penalty [P.Jones].
	PENALTY on TEN-I.Prince. Illegal Formation. 5 vards. enforced at TEN 49 - No Play.

3-11-TEN 44 (:48) (Shotgun) W.Levis pass deep right to B.Oliver to MIN 23 for 33 yards (S.Griffin).

END OF QUARTER		Time	F	irst D	owns		Efficiencies		
	Score	Poss	R	P	X	T	3 Down	4 Down	
Minnesota Vikings	23	8:07	0	5	1	6	0/2	0/0	
Tennessee Titans	10	6:53	0	3	0	3	2/3	0/0	

P9

Play By Play Tennessee Titans co	•	11/17/2024
1-10-MIN 23	(15:00) (Shotgun) W.Levis pass incomplete short left to T.Spears.	
2-10-MIN 23	(14:56) T.Spears left tackle to MIN 25 for -2 yards (A.Van Ginkel).	
3-12-MIN 25	(14:18) (Shotgun) W.Levis pass incomplete deep middle.	
4-12-MIN 25	(14:12) N.Folk 43 yard field goal is GOOD, Center-M.Cox, Holder-R.Stonehouse.	
Timeout at 14:08.		
	MIN 23 TEN 13, 8 plays, 45 yards, 4:07 drive, 0:52 elapsed	
N.Folk kicks 65 yar	rds from TEN 35 to end zone, Touchback to the MIN 30.	
Minnesota Vikings	s at 14:08	
1-10-MIN 30	(14:08) A.Jones right guard to MIN 30 for no gain (J.Simmons).	
2-10-MIN 30	(13:25) (Shotgun) S.Darnold pass incomplete short middle to B.Powell.  Minnesota challenged the incomplete pass ruling, and the play was REVERSED.  (Shotgun) S.Darnold pass short middle to B.Powell to MIN 43 for 13 yards (J.Baker).	P22
<u>1-10-MIN 43</u>	(13:09) A.Jones left guard to MIN 47 for 4 yards (A.Key).	
2-6-MIN 47	(12:31) A.Jones right tackle to TEN 48 for 5 yards (A.Hooker).	
3-1-TEN 48	(11:46) S.Darnold up the middle to TEN 46 for 2 yards (T.Sweat).	R23
1-10-TEN 46	(11:04) (Shotgun) S.Darnold pass incomplete deep left to J.Nailor.	
	** Injury Update: TEN-T.Spears return is Questionable.	
2-10-TEN 46	(10:57) (Shotgun) S.Darnold pass incomplete short right to J.Nailor.	
3-10-TEN 46	(10:54) (Shotgun) S.Darnold pass incomplete short right [J.Baker].	
4-10-TEN 46	(10:48) R.Wright punts 40 yards to TEN 6, Center-J.McQuaide. J.Jackson ran ob at TEN 26 for 20 yards (T.Chandler).	
	PENALTY on MIN-T.Chandler, Unnecessary Roughness, 15 yards, enforced at TEN 26.	
Tennessee Titans a	at 10:38	
1-10-TEN 41	(10:38) W.Levis pass short left to T.Pollard to MIN 49 for 10 yards (J.Metellus).	P10
<u>1-10-MIN 49</u>	(10:01) T.Pollard left end pushed ob at MIN 45 for 4 yards (H.Smith).	
2-6-MIN 45	(9:19) (Shotgun) W.Levis pass incomplete deep middle to N.Westbrook-Ikhine.	
3-6-MIN 45	(9:14) (Shotgun) T.Pollard up the middle to MIN 43 for 2 yards (Ji.Ward; J.Greenard).	
4-4-MIN 43	(8:36) (Shotgun) W.Levis sacked at MIN 49 for -6 yards (P.Jones).	
Minnesota Vikings	s at 8:32	
1-10-MIN 49	(8:32) C.Akers up the middle to TEN 47 for 4 yards (J.Simmons).	
2-6-TEN 47	(7:50) S.Darnold pass short left to J.Mundt to TEN 34 for 13 yards (J.Baker).	P24
1-10-TEN 34	(7:05) C.Akers up the middle to TEN 30 for 4 yards (K.Murray).	
2-6-TEN 30	(6:21) C.Akers left tackle to TEN 33 for -3 yards (A.Key).	
	** Injury Update: MIN-J.Addison return is Questionable.	
	** Injury Update: MIN-J.Oliver return is Questionable.	
3-9-TEN 33 4-18-TEN 42	(5:37) (Shotgun) S.Darnold sacked at TEN 41 for -8 yards (A.Key). FUMBLES (A.Key) [A.Key], touched at TEN 40, RECOVERED by TEN K.Murray at TEN 40.  The Replay Official reviewed the passer was not down by contact ruling, and the play was REVERSED.  (Shotgun) S.Darnold sacked at TEN 42 for -9 yards (A.Key).  (5:17) R.Wright punts 29 yards to TEN 13, Center-J.McQuaide. J.Jackson pushed ob at TEN 19 for 6 yards (B.Richter).	[-
Tennessee Titans a		
1-10-TEN 19	(5:09) (Shotgun) W.Levis pass incomplete short right [J.Greenard].	
2-10-TEN 19	(5:05) (Shotgun) W.Levis pass short right to T.Boyd to TEN 49 for 30 yards (B.Murphy; I.Pace).	P11
1-10-TEN 49	(4:14) (Shotgun) W.Levis pass incomplete short right to T.Pollard.	
2-10-TEN 49	(4:09) (Shotgun) W.Levis pass short right to N.Westbrook-Ikhine to MIN 28 for 23 yards (C.Bynum).	
	PENALTY on TEN-I.Prince, Illegal Formation, 5 yards, enforced at TEN 49 - No Play.	
2-15-TEN 44	(3:59) (Shotgun) W.Levis pass short right to T.Pollard to TEN 48 for 4 yards (S.Gilmore).	
3-11-TEN 48	(3:13) (Shotgun) W.Levis pass short middle to T.Boyd to MIN 48 for 4 yards (B.Cashman).	
4-7-MIN 48	(2:29) (Shotgun) W.Levis pass short initiate to T.Boyd to Witt 40 for 4 yards (B.Casilinan).	
Minnesota Vikings		
1-10-MIN 48	(2:23) (Shotgun) C.Akers left tackle to TEN 49 for 3 yards (J.Baker, H.Landry).	
1 10 1/1111 70	(2.23) (Shorgan) Chinele left medic to 1211 7/1013 yards (s.Daker, 11.Dahdry).	

2-7-TEN 49

Timeout #1 by TEN at 02:17.

(2:17) C.Akers left guard to TEN 46 for 3 yards (A.Key).

# Minnesota Vikings vs Tennessee Titans at Nissan Stadium

Timeout #2 by TEN at 02:11.

3-4-TEN 46 (2:11) (Shotgun) S.Darnold pass incomplete short left.

PENALTY on MIN-S.Darnold, Intentional Grounding, 10 yards, enforced at TEN 46.

(2:05) R.Wright punts 40 yards to TEN 16, Center-J.McQuaide, out of bounds. 4-14-MIN 44

Two-Minute Warning

# Tennessee Titans at 1:57

1-10-TEN 16 (1:57) (Shotgun) W.Levis pass deep right intended for C.Ridley INTERCEPTED by H.Smith at MIN 34. H.Smith to MIN 34 for no gain

(C.Ridley).

Minnesota Vikings at 1:50

1-10-MIN 34

(1:50) A.Jones up the middle to MIN 37 for 3 yards (A.Hooker).

(1:06) A.Jones left guard to MIN 41 for 4 yards (A.Gaye). 2-7-MIN 37

Timeout #1 by MIN at 00:20.

3-3-MIN 41 (:20) A.Jones up the middle to MIN 40 for -1 yards (A.Gaye).

END OF QUARTER		Time	F	irst D	owns		Efficiencies		
	Score	Poss	R	P	$\mathbf{X}$	T	3 Down	n 4 Down	
Minnesota Vikings	23	9:09	1	2	0	3	1/5	0/0	
Tennessee Titans	13	5:51	0	2	0	2	0/3	0/2	

# **Miscellaneous Statistics Report**

# Minnesota Vikings vs Tennessee Titans 11/17/2024 at Nissan Stadium

Ten Longest	Dlave	for Minn	ocota	Vikinas
ren Londest	PIAVS	TOF MINN	esota	vikinus

Yards	Qtr	Play Start	Play Description
47	1	1-10-TEN 47	(3:25) S.Darnold pass deep middle to J.Addison for 47 yards, TOUCHDOWN.
31	2	3-6-MIN 35	(13:51) (Shotgun) S.Darnold pass deep left to J.Jefferson to TEN 34 for 31 yards (R.McCreary).
25	3	1-10-MIN 35	(6:55) S.Darnold pass deep left to J.Jefferson to TEN 40 for 25 yards (D.Worley) [T.Sweat].
21	3	1-10-TEN 36	(5:11) S.Darnold pass short right to J.Oliver pushed ob at TEN 15 for 21 yards (D.Baker; M.Brown). ** Injury Update: TEN-M.Brown has returned to the game.
20	1	2-5-MIN 44	(10:48) (No Huddle, Shotgun) S.Darnold scrambles left end pushed ob at MIN 49 for 5 yards (K.Murray). PENALTY on TEN-K.Murray, Unnecessary Roughness, 15 yards, enforced at MIN 49.
16	1	3-6-MIN 15	(:13) (Shotgun) S.Darnold pass short right to T.Sherfield to MIN 31 for 16 yards (R.McCreary).
16	2	2-12-MIN 47	(3:00) (Shotgun) S.Darnold pass short right to J.Addison to TEN 37 for 16 yards (K.Murray; A.Hooker).
13	4	2-10-MIN 30	(13:25) (Shotgun) S.Darnold pass incomplete short middle to B.Powell.  Minnesota challenged the incomplete pass ruling, and the play was REVERSED.  (Shotgun) S.Darnold pass short middle to B.Powell to MIN 43 for 13 yards (J.Baker).
13	4	2-6-TEN 47	(7:50) S.Darnold pass short left to J.Mundt to TEN 34 for 13 yards (J.Baker).
12	2	2-10-TEN 32	(2:07) C.Akers left guard to TEN 20 for 12 yards (D.Baker).

# **Ten Longest Plays for Tennessee Titans**

Yards	Qtr	Play Start	Play Description
98	3	3-10-TEN 2	(7:12) (Shotgun) W.Levis pass deep right to N.Westbrook-Ikhine for 98 yards, TOUCHDOWN.
33	3	3-11-TEN 44	(:48) (Shotgun) W.Levis pass deep right to B.Oliver to MIN 23 for 33 yards (S.Griffin).
30	4	2-10-TEN 19	(5:05) (Shotgun) W.Levis pass short right to T.Boyd to TEN 49 for 30 yards (B.Murphy; I.Pace).
21	1	3-9-MIN 33	(7:07) (No Huddle, Shotgun) W.Levis pass deep right to C.Ridley to MIN 12 for 21 yards (B.Murphy).
19	1	1-20-TEN 20	(2:56) (Shotgun) W.Levis pass deep left to N.Westbrook-Ikhine pushed ob at TEN 39 for 19 yards (C.Bynum).
16	2	3-5-TEN 35	(1:16) (No Huddle, Shotgun) W.Levis pass deep right to C.Ridley to MIN 49 for 16 yards (Th.Jackson).
15	3	1-10-TEN 30	(3:15) (Shotgun) W.Levis pass deep left to C.Ridley to TEN 45 for 15 yards (B.Murphy).
12	1	3-12-TEN 23	(14:16) (Shotgun) W.Levis pass short right to C.Okonkwo pushed ob at TEN 35 for 12 yards (S.Gilmore) [P.Jones].
10	1	1-10-MIN 44	(8:30) (Shotgun) W.Levis scrambles right end pushed ob at MIN 34 for 10 yards (S.Gilmore).
10	4	1-10-TFN 41	(10:38) W Levis pass short left to T Pollard to MIN 49 for 10 yards (1 Metellus)

Touchdown Sco	ring Information	Offense	Defense	Special Teams
VISITOR	Minnesota Vikings	3	0	0
HOME	Tennessee Titans	1	0	0

# **Player Scoring Information**

Club	Player	TD	Rush TD	Rec K TD	O TD	Punt In TD	t TD	Fum TD	Misc TD	FG	XP	2Pt Rush	2Pt Rec	Sfty	Points
MIN	S.Darnold	0	1	0	0	0	0	0	0	0	0	0	0	0	6
MIN	J.Addison	0	0	1	0	0	0	0	0	0	0	0	0	0	6
MIN	C.Akers	0	0	1	0	0	0	0	0	0	0	0	0	0	6
MIN	J.Romo	0	0	0	0	0	0	0	0	1	2	0	0	0	5
TEN	N.Folk	0	0	0	0	0	0	0	0	2	1	0	0	0	7
TEN	N.Westbrook-Ikhine	0	0	1	0	0	0	0	0	0	0	0	0	0	6

Possession Detail	First H	First Half S		Half	Game	Game		
	Visitor	Home	Visitor	Home	Visitor	Home		
Largest Lead	13	3	13	0	13	3		
Drives Leading	3	0	7	0	10	0		
Time of Possession Leading	12:56	0:00	17:16	0:00	30:12	0:00		
Largest Deficit	-3	-13	0	-13	-3	-13		
Drives Trailing	1	3	0	6	1	9		
Time of Possession Trailing	1:23	5:20	0:00	12:44	1:23	18:04		
Times Score Tied Up		0		0		0		
Lead Changes		2		0		2		

# **Playtime Percentage**

Percent of playtime per player on offense, defense and special teams (Unofficial)

	Percent of playtime per player on offense, defense and special teams (Unofficial)  Minnesota Vikings  Tennessee Titans										
		Offense	Defense	Special Teams				Offense	Defense		
B.Brandel	G	73 100%		4	15%	D.Brunskill	С	59 100%		3	12%
B.O'Neill	Т	73 100%		4	15%	D.Radunz	Т	59 100%		3	12%
C.Robinson	Т	73 100%		4	15%	J.Latham	Т	59 100%		3	12%
D.Risner	G	73 100%		4	15%	P.Skoronski	G	59 100%		3	12%
G.Bradbury	С	73 100%				W.Levis	QB	59 100%			
S.Darnold	QB	73 100%				C.Ridley	WR	52 88%			
J.Jefferson	WR	72 99%				N.Westbrook-Ikhine	WR	50 85%		1	4%
J.Addison	WR	44 60%				C.Okonkwo	TE	42 71%		10	38%
J.Oliver	TE	41 56%		8	31%	T.Pollard	RB	37 63%			
A.Jones	RB	39 53%				N.Vannett	TE	36 61%		8	31%
T.Hockenson	TE	35 48%				T.Boyd	WR	35 59%			
J.Nailor	WR	32 44%				N.Petit-Frere	Т	30 51%		3	12%
C.Akers	RB	27 37%		4	15%	I.Prince	Т	29 49%			
C.Ham	FB	22 30%		19	73%	T.Spears	RB	26 44%			
J.Mundt	TE	19 26%		8	31%	J.Whyle	TE	14 24%		5	19%
B.Powell	WR	17 23%		5	19%	B.Oliver	WR	2 3%		10	38%
T.Sherfield	WR	16 22%		18	69%	J.Jackson	WR	1 2%		10	38%
T.Chandler	RB	1 1%		13	50%	A.Hooker	FS		73 100%	4	15%
B.Cashman	LB		59 100%			K.Murray	LB		73 100%		
H.Smith	SS		59 100%			D.Baker	СВ		72 99%	6	23%
B.Murphy	CB		56 95%			J.Brownlee	СВ		72 99%	3	12%
S.Gilmore	CB		54 92%			J.Simmons	DT		62 85%	4	15%
A.Van Ginkel	LB		53 90%			J.Baker	LB		61 84%	1	4%
C.Bynum	FS		48 81%			H.Landry	LB		59 81%		
J.Greenard	LB		48 81%			A.Key	LB		58 79%	4	15%
J.Metellus	SS		44 75%		38%	T.Sweat	NT		54 74%	4	15%
P.Jones	LB		44 75%		15%	M.Brown	FS		49 67%	14	54%
I.Pace	LB		38 64%		35%	R.McCreary	СВ		46 63%	11	42%
Ji.Ward	LB		28 47%		12%	S.Joseph	DT		33 45%	4	15%
H.Phillips	NT		27 46%			J.Harrell	LB		25 34%	12	46%
J.Bullard	DE		25 42%			D.Worley	FS		23 32%	14	54%
S.Griffin	CB		23 39% 18 31%		120/	J.Lynch	NT		17 23%	4	15%
J.Tillery D.Turner	DE LB		18 31% 12 20%		12% 50%	J.Gibbens	LB		12 16%	11	42%
J.Redmond	DE		10 17%		12%	K.Coburn	NT		9 12%		
Th.Jackson	FS		3 5%		85%	A.Gaye	DE		5 7%	5	19%
K.Grugier-Hill	LB		3 370	22	85%	J.Williams	LB			23	88%
B.Richter	LB			22	85%	L.Gifford	LB			23	88%
B.Asamoah	LB			22	85%	O.Reese	LB			15	58%
Jy.Ward	SS			18	69%	J.Wood	FS			14	54%
J.Romo	55 K			9	35%	J.Chestnut	RB			12	46%
J.McQuaide	LS			9	35%	T.Avery	СВ			10	38%
A.Evans	СВ			9	35%	R.Stonehouse	Р			8	31%
R.Wright	P			9	35%		LS			8	31%
D.Quessenberry	T			4		N.Folk	K			7	27%
	-			•	3						

G E.Ingram G 15% L.Bruss 3 12%

С C.Levin 3 12%

# TENNESSEE TITANS LAST MALE CHARGE 
#### GAME RECAP: TITANS LOSE 23-13 TO VIKINGS, DROP TO 2-8

#### BY JIM WYATT TENNESSEETITANS.COM NOVEMBER 17, 2024

NASHVILLE – Frustration was on full display on Sunday at Nissan Stadium.

Along with not enough points, once again, for the Tennessee Titans.

On a day when one Titans touchdown was taken off the scoreboard, and another Vikings touchdown was highly debated because of a controversial call, the Titans fell 23-13 to the Vikings.

It left head coach Brian Callahan steaming, and Titans fans disappointed yet again.

"(Players) have every right to be frustrated, and they should be," Callahan said. "Our guys played hard, and they fought the entire game, and kept trying to climb back into it and make plays, and we made quite a few. But we didn't have enough to overcome it and find a way to get into the end zone another time or two. We're disappointed about that part."

With the loss, the Titans dropped to 2-8.

Titans quarterback Will Levis completed 17-of-31 passes for 295 yards with a touchdown and an interception, but he was sacked five times in the contest.

The Titans were flagged 13 times for 91 yards in the contest, and some of them came at inopportune times.

Some were earned, without question.

And, a few questionable ones changed the course of the game.

The Vikings, meanwhile, were penalized just three times for 35 yards in the contest.

"Coach made the comment: Just try to limit your comments, because it's not going to help us at all," Levis said. "We just have to focus on what we can. We feel like everyone in the building is doing the right thing, and is coming to work preparing, and guys are playing their hearts out. At some point or another, things are going to shake in our favor, we feel like. It just hasn't been that way. All you can do is keep putting one foot in front of the other."

This much is not up for debate: This Titans team has been on the wrong end of some controversial calls in back-to-back weeks, and it's made things harder for a team already struggling to find success.

"It's tough," receiver Nick Westbrook-Ikhine said. "But it's part of life. There are things that you can't control, that don't go your way, and you just have to keep rolling, and keep punching, and stay resilient.

"It's how this game is – there's going to be error in it, there's going to be human error. It's not the ref's fault, sometimes it's not their fault, and sometimes it's not our fault. It's just how the game is."

The Titans took a 3-0 lead with 4:39 left in the first quarter on a 30-yard field goal by kicker Nick Folk, which was set up by a fumble recovery by defensive lineman Jeffery Simmons.

The Vikings answered back quickly, however, on a 47-yard touchdown pass from quarterback Sam Darnold to receiver Jordan Addison, which made it 7-3 barely a minute later.

Controversy marred the second quarter, when the Titans were flagged for a highly questionable unnecessary roughness penalty in the end zone on a fourth-and-goal play from the Vikings one-yard line. It happened on a Darnold pass intended for Addison, and Titans safety Mike Brown appeared to break the pass up with a clean, legal hit to the chest of Addison, which dislodged the football.

Callahan erupted on the sideline, and he stormed on the field to let officials know his disapproval. To add insult, he was slapped with an unsportsmanlike conduct penalty.

It didn't matter.

Instead of a Titans stop, the flag gave the Vikings a first-and-goal at the Tennessee 1, and they cashed it on for a one-yard sneak by Darnold on the next play to make it 13-3.

In a pool report after the game, referee Clete Blakeman offered this explanation on the call: "We had two officials call it. Essentially, the defensive player launched into the receiver — who is considered a defenseless player — and there was helmet contact to the chest and neck area."

The Vikings led 16-3 at the half after a 40-yard field goal by Vikings kicker Parker Romo.

The Titans got back in it in a flash, with a 98-yard touchdown strike from Levis to Westbrook-Ikhine, which made it 16-10 with 6:55 left in the third quarter. The play tied for longest reception in franchise history, and it was the second-longest play of any kind in franchise history, trailing only Derrick Henry's memorable 99-yard touchdown run vs the Jaguars.

But the excitement over the play was short-lived, as more frustration for the Titans, and their fans, mounted after cornerback Jarvis Brownlee Jr. was flagged for illegal contact on a third-down play, which kept a Minnesota drive alive.

The Vikings cashed that in for another score – a three-yard touchdown pass from Darnold to running back Cam Akers – to make it 23-10 with 3:15 left in the third quarter.

After a Levis-to-Calvin Ridley touchdown pass was wiped off the board because of an illegal formation penalty, a 43-yard field goal by Folk later made it 23-13 with 14:08 left in the fourth quarter.

But the Titans could get no closer.

"I think there was really good fight throughout the whole game," guard Peter Skoronski said. "We were just killing ourselves. At the end of the day, that's why we lost."

The Titans return to action next Sunday against the Texans in Houston.

###

#### SIX THINGS THAT STOOD OUT FOR THE TITANS IN SUNDAY'S LOSS TO THE VIKINGS

#### BY JIM WYATT TENNESSEETITANS.COM NOVEMBER 17, 2024

NASHVILLE – The Titans lost 23-13 to the Vikings on Sunday at Nissan Stadium.

Here's a look at six things that stood out from the contest:

#### **Bad Call**

Another week, another questionable call that went against the Titans. Coming clean here: I actually thought the officials got it right last week in Los Angeles in ruling Justin Herbert's fumble/incompletion was an incomplete pass. Not sure they should've overturned it with the replay (after help from New York). but nonetheless I felt they got it right. I thought Sunday's call against Titans safety Mike Brown was a horrendous call that changed the complexion of the game early. Officials called Brown unnecessary roughness on a 4thand-goal pass from Sam Darnold to Jordan Addison that should have been an incompletion, and Titans ball. Brown dislodged the football with a clean hit to the chest. The call turned a 7-3 game into a 13-3 game, and it forced the Titans to play catch-up the entire contest. In a pool report, this is what referee Clete Blakeman said after the game: "We had two officials call it. Essentially, the defensive player launched into the receiver - who is considered a defenseless player – and there was helmet contact to the chest and neck area." I'm calling b.s. on this one.

#### Too Many Penalties

The Titans were penalized 13 times for 91 yards on Sunday, while the Vikings were flagged just three times for 35 yards. I'm not going to write in here that the Titans lost because of the refs, because they didn't. And, I'm not going to say some of the calls – other than the

Brown penalty - were necessarily bad calls. Some were judgement calls, and they could've gone either way. I'm just pointing out the penalties played a big role in the football game, resulting in dramatic swings. The Vikings were gifted a score following the Brown penalty, and another Vikings TD scoring drive remained alive because of a penalty on Titans cornerback Jarvis Brownlee Jr., who twice was flagged for pretty weak DPI/illegal contact calls, in my opinion. Also, a Titans touchdown was taken off the scoreboard because tackle Isaiah Prince wasn't on the line of scrimmage. Prince was flagged three times for illegal formation, which wiped out some big plays. He has to know better, or the Titans need to coach him better to keep it from happening multiple times. The Titans also got a pair of 15-yard penalties on late hits by Kenneth Murray and James Williams. Again, some of these calls were right on, and some were debatable. This much is certain: The Titans continue to do things that hurt themselves.

#### Don't Blame Will Levis

Titans quarterback Will Levis has been a punching bag for a lot of fans since he arrived in Nashville, and he's given those that never liked him plenty of ammunition along the way. He's made too many mistakes, and the Titans have lost too often with Levis at the controls. But Levis was hardly the problem on Sunday. I thought he showed guts against a tough Vikings defense, when he was running for his life on a lot of plays. Levis threw for 295 yards and a touchdown, with an interception late. Yes, he was guilty of holding the ball too long once again, but the guy's confidence in what's in front of him has to be shaky because he just can't get too comfortable in the pocket. Levis was sacked five times on Sunday by the Vikings, and on a few plays, he never had a chance. In many of the losses, Levis has been a part of the problem for sure. But if the Titans were better around him. Levis wouldn't catch so much flack so often.

#### Deep Ball to NWI

I could hardly believe my eyes when I saw receiver Nick Westbrook-Ikhine streaking down the sideline on his 98-yard touchdown pass from Levis. On a third-down-play from the two-yard line, Westbrook-Ikhine ran under a beautifully thrown pass from Levis and caught it in between a pair of Vikings defenders before racing for the third quarter score, which cut the lead to 16-10. The 98yarder was tied for longest reception in franchise history, and it was the 2nd-longest play of any kind in franchise history, trailing only Derrick Henry's 99-yard touchdown run vs the Jaguars. Westbrook-Ikhine finished the game with two catches for 117 yards on the day, good for a 58.5-yard average.

#### Gibbens Injury

I wanted to cover my eyes when linebacker Jack Gibbens went down with a lower leg injury, because it was ugly. Teammates surrounded Gibbens when he was injured in the third quarter, and a cart went on the field. Gibbens had his entire leg put in an air cast, and he was carted off. Gibbens had played well after finding his way back into the starting lineup, but now his season is over. "Obviously not good," Callahan said. "Ankle, likely out for the year. So, there's not really much to say about that one. I think you guys all saw it."

#### Showing Some Fight

No one gets any participation trophies in the NFL, and a doubledigit home loss is certainly nothing to brag about. The Titans dropped to 2-8 on Sunday, and it's been a bad season, there's no doubt about it. Still, I thought the Titans showed toughness some on Sunday. displaying resilience on a number of occasions when it looked like they were dead. Despite the adversity. and the calls that went against them, the Titans were just a few plays away from making things really interesting against the Vikings. But they either couldn't get a call, couldn't get a stop, or couldn't make a play, in big moments, and once

again proved to be simply not good enough to win.

###

WILL LEVIS A BRIGHT SPOT AS TENNESSEE TITANS FALL TO MINNESOTA VIKINGS | ESTES

#### BY GENTRY ESTES NASHVILLE TENNESSEAN NOVEMBER 17, 2024

Breaking down the Tennessee Titans' 23-13 loss to the Minnesota Vikings on Sunday at Nissan Stadium:

#### Talking points

This was Will Levis' best start as the Titans' quarterback since his fourtouchdown debut last season. His arm created the team's lone offense on a day it was overwhelmed up front by the Vikings and couldn't run or consistently protect Levis (who was sacked five times). Nonetheless, he hung in there to complete 17 of 31 passes for 295 yards and a 98-yard touchdown to Nick Westbrook-Ikhine. Against a Vikings defense known for its complexity, Levis didn't throw an interception until a desperation deep ball was picked off in the final minutes. He also had a 51-yard TD to Calvin Ridley called back by penalty — which was a theme of the Titans' afternoon.

This game didn't come down solely to a bad penalty call, but it'll be remembered for one. Trailing 7-3 in the second quarter, the Titans got a fourth-and-goal stop on incomplete pass, only to have safety Brown flagged unnecessary roughness on a hard hit on receiver Jordan Addison that looked clean. Vikings quarterback Sam Darnold threw into triple coverage and sent Addison into Brown, who appeared to lead with his shoulder and hit Addison in the chest, jarring the football loose for an incompletion. In response to the call. Titans coach Brian Callahan lost his cool on the sideline — and earned a penalty himself. Next play, Darnold scored a 1-yard TD to make it 13-3.

Right tackle is a mess for the Titans, and it's not getting any better. To close the first half, the Vikings' Andrew Van Ginkel got consecutive sacks and went easily past right tackle Nicholas Petit-Frere, who was back starting because of an injury to Leroy Watson IV. While never a world-beater, Petit-Frere has struggled this season to the point where it's fair to wonder how long the Titans can keep putting him out there. But then his replacement, Isaiah Prince, couldn't line up correctly. Prince twice got an illegal formation penalty to nullify a big pass play. After the second one, the Titans benched him on the fly.

Where the game turned

All those penalties, man.

The fourth-down flag on Brown changed this game. So did a third-quarter, illegal contact penalty on Jarvis Brownlee Jr. — who was covering Justin Jefferson — that nullified a third-down sack by Jeffery Simmons. Big swing there, too, as it would have been a Vikings punt at a time when the Titans had gained momentum. Instead, Minnesota turned the first down into a TD and a 23-10 lead.

Oh, and Levis then had the touchdown to Ridley waved off by an illegal formation penalty on Prince (who was in at right tackle for NPF).

#### Key number

5 — Receiving touchdowns this season for Westbrook-Ikhine. All other Titans have combined for seven.

#### What I liked

We heard all week about how difficult the Vikings' defensive scheme was going to be for Levis. Instead, this was the second encouraging performance in a row for Levis, who has shown clear signs of progress since returning from a shoulder injury. Some good news for the Titans in this otherwise awful season.

What I didn't like

There's a place for Levis' running ability in the offensive scheme, but they went to the well too often Sunday, resulting in excessive punishment for a quarterback already under much duress because of leaky pass protection.

Levis carried it five times on the Titans' first two possessions — including a failed red-zone series in which he ran it on second down but never tried a pass into the end zone. Then the Titans' first drive of the second half ended when Levis was stuffed on a third-and-1 keeper. At that point, Levis and Tony Pollard each had the same total of rushing attempts (six), which didn't make much sense.

###

#### SAM DARNOLD LEADS VIKINGS TO 3RD STRAIGHT WIN, BEATING TITANS 23-13

#### BY TERESA M. WALKER ASSOCIATED PRESS NOVEMBER 18, 2024

NASHVILLE, Tenn. (AP) — Sam Darnold lost a fumble on the Minnesota Vikings' third offensive play.

He more than made up for that turnover for the rest of the game.

Darnold threw for 246 yards and two touchdowns and ran for a score and the Vikings beat the Tennessee Titans 23-13 Sunday.

The Vikings quarterback had been picked off five times over the previous two games, matching his total over the first seven games of the season. Then his toss to Aaron Jones on the Vikings' third offensive play was fumbled and recovered by Jeffery Simmons for the Titans.

Darnold answered right back to help the Vikings (8-2) win their third straight and improve to 5-0 against AFC teams this season. He found Jordan Addison for a 47-yard catchand-run touchdown as the Vikings didn't trail again as they scored 16 straight for a 16-3 halftime lead.

"How he played in those moments was a huge indicator of a guy that had put the work in and was confident and just going out there and do his job ... and then also overcome some things around him to make some plays, which was critical for us," Vikings coach Kevin O'Connell said of Darnold.

Andrew Van Ginkel had his two sacks on back-to-back plays as Minnesota finished with five. Pat Jones II also had two. Harrison Smith clinched the win with an interception with 1:50 left, giving the Vikings' fans that turned this into a near home game another reason to celebrate chanting "SKOL."

"Seeing all the purple when we're on the road like that, it's an awesome feeling knowing we got the best fan base in the National Football League," O'Connell said.

The Titans (2-8) lost their second straight and went winless against the NFC North. They sure made it interesting.

Will Levis threw the longest TD pass in the NFL this season with a 98-yard score. He found Nick Westbrook-Ikhine on the right sideline for the catch-and-run, pulling the Titans within 16-10 midway through the third.

"Luckily put enough on it to get it behind the safety, and Nick made a good catch," Levis said of making the completion when backed up.

It was the Titans' longest pass play since DeAndre Hopkins' 61-yarder on Oct. 29, 2023, against Atlanta in Levis' first NFL start. It tied the longest TD pass in franchise history matching Willard Dewveall's TD catch from Jacky Lee with the then-Houston Oilers on Nov. 25, 1962, against the Chargers.

Levis also had a 51-yard TD pass to Calvin Ridley inside the final minute of the third wiped out by an illegal formation penalty on right tackle Isaiah Prince. They settled for Nick Folk's second field goal, this a 43-yarder.

Down 23-13, they went for it twice on fourth down near midfield. Levis was sacked by Jones on fourth-and-4, and he was forced to throw it away on fourth-and-7 with 2:23 left.

The Titans couldn't stop hurting themselves with too many penalties. Brian Callahan even drew a couple of flags tossed high in the air as the first-year Titans coach vehemently protested a penalty on safety Mike Brown for a hit on Addison in the end zone.

"I saw a hit that was level with the shoulder pads to the body," Callahan said of Brown's hit that drew two flags. "That's what I saw."

Brown loved Callahan having his back: "Honestly, I love it, dog. That just shows how much he's going to fight for us."

Darnold easily scored on a 1-yard keeper. Parker Romo's extra point went off the right upright, but he made up for that with a 40-yard field goal late in the first half.

After Levis' big play, Darnold padded Minnesota's lead to 23-10 with a 3-yard toss to Cam Akers late in the third.

"This was a great win for us," Darnold said.

#### Penalty woes

The Titans just keep hurting themselves. They had nine penalties for 71 yards by halftime. Minnesota didn't draw its first flag until the Titans already had eight. Tennessee finished with 13 penalties for 91 yards compared to three for 35 yards by the Vikings.

Two illegal formation penalties on Prince alone wiped out a TD and a 23-yard reception in the fourth by Westbrook-Ikhine. Levis said Callahan reminded them to limit what they said about officiating and added: "That's not going to help us at all."

#### Injuries

Vikings: Addison dealt with cramping in the fourth quarter. TE Josh Oliver hurt an ankle that will be evaluated back in Minnesota.

Titans: LB Jack Gibbens was carted off the field with his right ankle in an air cast early in the third quarter that Callahan said likely will end his season. ... RB Tyjae Spears left in the second half being evaluated in the concussion protocol and didn't return.

#### Up next

The Vikings wrap up a three-game road swing at Chicago, while the Titans hit the road again visiting AFC South rival Houston.

#### AMID BAD CALLS, TITANS KNOW 'IT'S MORE ABOUT WHAT WE DID WRONG'

#### BY PAUL KUHARSKY PAULKUHARSKY.COM NOVEMBER 17, 2024

NASHVILLE, Tenn. – Would an early 7-point swing have changed the Titans' fortunes Sunday?

We can't know how a 23-13 loss to the Vikings might have unfolded.

But the Titans had a more legitimate complaint with a mid-second quarter call than anything that's gone against them in their 2-8 season.

Mike Brown delivered quite a shot to Jordan Addison in the South end zone early in the second quarter Sunday. But a jarring hit that jolts a guy's head doesn't make it unnecessary roughness.

I've looked at the replay multiple times. Brown didn't leave either foot, and that's what the rule book says is required to qualify as launching.

So when Brown sprang up to deliver the hit, he unleashed his body but didn't leave the ground.

"I saw a hit that was level with the shoulder pads to the body," Brian Callahan said.

Instead of the Titans holding on fourth-and-1 at their 1-yard line, the Vikings got a first down from inside the 1 based on Brown's penalty and Callahan's unsportsmanlike conduct for his ballistic reaction on the officials.

"They get in those moments and they just let you yell at them and they don't really say much, so at that point the call had been made, they already had a first down, so I figured I'd let them hear it," Callahan said. "It wasn't going to cost me anything at that point."



Does it buy Callahan anything with his players, for them to see him in that frame of mind at that moment?

"Maybe, you'll have to ask them, I don't know," he said. "I just was really frustrated in the moment, just that there seems to be a lot of big plays and critical plays in games that get taken away from officiating and that's unfortunate."

Players including Brown, Jeffery Simmons, JC Latham and Nick Westbrook-Ikhine said they appreciated Callahan's fervent defense of his player on the penalty call.

Last week a strip sack by Simmons at Sofi Stadium was returned for a TD against the Chargers, and a replay review overturned it and ruled it an incompletion.

This call was worse.

"Even some of the players I know from Minnesota came up to me and thought it was a bad call," Brown said. "But it's just part of the game. Everything doesn't go your way."

Sam Darnold snuck in on the next play for a 13-3 lead.

While the Titans felt like a more competitive football team at times, it took a beautiful 98-yard pass from Will Levis to Nick Westbrook-Ikhine with poor coverage from Joshua Metellus for them to score a touchdown. They only managed two field goals otherwise.

There were other debatable calls, but there was also easily fixable nonsense.

Isaiah Prince, called up from the practice squad to rotate at right tackle with Nicholas Petit-Frere has a miserable debut.

He was called three times for illegal formation in the second half, which means he lined up too far off the line of scrimmage. The first undid a 6-yard completion to Tyjae Spears, the second a 51-yard TD pass to Calvin Ridley and the third and 23-yard connection to NWI. Three plays and a 95-yard swing between gains lost and penalty yards backed up.

After the third penalty, NFP replaced him in the middle of the series.

There is no getting around the trouble the spot is giving the team, no real solution coming until another free agency period and draft. They have to endure and somehow work around it better than they have, part of which comes from Will Levis being hype aware trouble will come from there quickly and regularly.

When this one was over, Callahan dispirited, the locker room coping, a couple of guys seemed to really be saying the right things and asking good questions after loss No. 8.

Levis and Latham said the officiating element is motivation.

"I'm a competitor you put me in a handicapped situation to go compete, it gives me kind of goosebumps, to go out there," he said. "Out of that penalty was a touchdown (Ridley's undone 51-yard score) so now if we go score or even get a big play, respectfully, it's a big fuck you to everybody. You see it on the guys' faces, when we had that touchdown called back and we went back down (33 yards to Bryce Oliver) you see everybody around us excited and geared up more than ever. 'Try calling this back.'"

Amani Hooker asked the Titans to think about who they are as men.

And Peter Skoronski said he wants to see the Titans deal with bad calls and bad moments better, to just play better football.

"I think shitty teams blame the officiating and there's so much that we have to correct from our standpoint and being better. Skoronski said. "And you're a bad team if you put the game in the hands of the officials and not just get on your stuff and execute, and we didn't do that and we deserve to lose. So, I don't really care about what penalties were called or not. I think it's more about what we did wrong."

They'll need to do more right if they're going to find an upset in Houston next week.

###



# TENNESSEE TITANS Description: The second of 
## **23 TRE AVERY**

**CORNERBACK • 5'11" • 185 LBS** 

COLLEGE: RUTGERS • ACQUIRED: FREE AGENT - 2022

NFL EXPERIENCE (NFL/TITANS): 3/3 • HOMETOWN: BALTIMORE, MD.

GAMES PLAYED/GAMES STARTED: 35/5 (PLAYOFFS: 0/0)



PRO: The Titans signed Tre Avery as an undrafted free agent following the 2022 NFL Draft to add speed and depth to the cornerback room. He won a job in his first training camp and went on to appear in 14 games with three starts as a rookie. In his second season, he participated in 15 games with two starts. Prior to arriving in the NFL, the 5-foot-11-inch, 185-pounder appeared in 35 games with 22 starts over four seasons at Rutgers (2018-21) and totaled 92 career tackles, 4.5 tackles for loss, one sack, four interceptions, 17 passes defensed and one forced fumble.

#### **CAREER HIGHLIGHTS:**

- In 2023, Avery's totals included 31 tackles, two tackles for loss, two passes defensed and two special teams tackles in 15 games.
- In 2022, Avery led the team with nine passes defensed as an undrafted rookie. His total ranked sixth in the NFL among all rookies. He was the first Titans rookie to lead the team in passes defensed since Adoree' Jackson in 2017.

#### **TITANS TIDBITS:**

- Avery initially committed to play football at Ohio State as part of the 2016 signing class, after being recruited by then-defensive coordinator Chris Ash, who departed a few months later to become the head coach at Rutgers. Despite leaving Ohio State prior to his freshman season and instead enrolling at Toledo, Avery maintained a relationship with Ash. Eventually, he joined Ash at Rutgers and went on to play in 35 career games for the Scarlet Knights.
- On Aug. 30, 2022, Avery welcomed a new son, Riley, into the world.
   The following day, he received a call from then-Titans head coach Mike
   Vrabel and then-general manager Jon Robinson that he had made the
   Titans roster as an undrafted rookie.
- In 2024, he started his own streetwear and luxury clothing line called Lignée, which is French for "bloodline."

#### CAREER TRANSACTIONS:

- The Baltimore, Md., native was signed by the Titans as a rookie free agent on May 13, 2022.
- Released by the Titans on Aug. 27, 2024 and signed to the team's practice squad a day later.
- Activated from the practice squad to the active roster standard elevation on Sept. 30, 2024.
- Activated from the practice squad to the active roster standard elevation on Oct. 12, 2024.
- Signed by the Titans to their active roster from the practice squad on Oct. 15, 2024.

#### **SEASON RECAPS:**

**2024 (6/0 - Tennessee):** Spent the first three weeks of the season on the Titans' practice squad. Has tied for the team lead in special teams tackles once in 2024 (at LAC).

- At Miami (9/30), made his season debut as a reserve on special teams.
- Against Indianapolis (10/13), registered a special teams tackle on coverage units.
- At Buffalo (10/20), played as a reserve on special teams.
- At Detroit (10/27), saw action as a reserve on special teams.
- Against New England (11/3), was inactive.
- At L.A. Chargers (11/10), registered a special teams tackle on coverage units.
- Against Minnesota (11/17), played as a reserve on special teams.

**2023 (15/2):** Played in a career-high 15 games with two starts at cornerback. Registered a career-best 31 tackles, two stops for loss, two passes defensed and two special teams tackles. Was inactive for two contests. Led the team in special teams tackles once in 2023 (at MIA).

- Against L.A. Chargers (9/17), saw significant action as a reserve as the nickelback. Finished second on the squad with a career-best eight tackles to go along with a stop for loss and a pass defensed. Stuffed Mike Williams for a one-yard loss on a short pass in the opening stanza. Forced the Chargers to settle for a field goal attempt by breaking up a pass intended for Quentin Johnston in the end zone on third-and-seven in the second quarter.
- At Pittsburgh (11/2), saw significant action as a reserve at cornerback after Sean Murphy-Bunting left the game in the first quarter with an injury and tallied four tackles.
- Against Indianapolis (12/3), saw action as a reserve at cornerback and registered a pass defensed. Broke up a pass intended for Alec Pierce in overtime.
- At Miami (12/11), started at cornerback and notched five tackles. Helped limit the NFL's top-ranked passing offense to 208 net yards. Led the team with two special teams tackles on coverage units.
- Against Houston (12/17), saw significant action as a reserve at cornerback and tallied four tackles, including a stop for loss. Combined with Jaleel Johnson to drop Devin Singletary for a one-yard loss on a rush off left guard in the fourth quarter.
- Against Seattle (12/24), started at cornerback and produced six tackles.

**2022** (14/3): Played in 14 games with three starts during his rookie campaign and led the team with nine passes defensed. Registered 23 tackles, including a stop for loss. Posted six special teams tackles and a fumble recovery on coverage units. Was inactive for two contests and did not play in another game. Led or tied for the the team lead in passes defensed three times in 2022 (at GB, at PHI, vs. DAL). Led the team in special teams tackles twice in 2022 (vs. NYG, vs. DEN).

- Against N.Y. Giants (9/11), made his NFL debut as a reserve on special teams and led the team with three special teams tackles.
- At Buffalo (9/19), made his first career start at cornerback and collected three tackles. Pounced on a fumble after a muffed punt by Amani Hooker early in the fourth quarter.
- Against Denver (11/13), played as a reserve at cornerback. Led the team with two special teams tackles on coverage units.
- At Green Bay (11/17), saw action as a reserve at cornerback and registered a tackle for loss and a team-best two passes defensed. Broke up a pass intended for Allen Lazard along the sideline in the fourth quarter. Stuffed Aaron Jones for a one-yard loss on a short pass in the final quarter. Defended a pass intended for Sammy Watkins in the fourth stanza.
- Against Cincinnati (11/27), played as a reserve at cornerback and collected two tackles with a team-best two passes defensed. Halted a Bengals' drive by breaking up a third-and-13 pass intended for Trenton Irwin in the opening quarter. Defended a pass intended for Irwin in the second stanza.
- At Philadelphia (12/4), saw significant action as a reserve at cornerback and tied for the team lead with seven tackles to go along with a team-best two passes defensed. Ended an Eagles' drive by breaking up a deep pass intended for DeVonta Smith in the third quarter. Broke up a thirdand-10 pass intended for Zach Pascal in the final stanza.
- Against Houston (12/24), started at cornerback and notched two tackles and a pass defensed. Deflected a Davis Mills pass that was then

intercepted by Jack Gibbens in the third guarter.

 Against Dallas (12/29), started at cornerback and tied a career-high with seven tackles and two passes defensed. Broke up a pass intended for Michael Gallup late in the second quarter. Ended a Cowboys' drive by defending a third-and-10 pass intended for Michael Gallup in the fourth quarter.

#### COLLEGE:

- Appeared in 35 games with 22 starts over four seasons at Rutgers (2018-21). Totaled 92 career tackles, 4.5 tackles for loss, one sack, four interceptions, 17 passes defensed and one forced fumble. Added eight kick returns for 169 yards. Transferred to Rutgers in 2017 from Toledo where he did not appear in a game. Transferred to Toledo from Ohio State in 2016 prior to the season.
- As a senior (2021), saw action in 12 games with nine starts and tallied a career-high-tying 37 tackles. Added 1.5 tackles for loss, one interception and six passes defensed.
- As a junior (2020), started all nine games and recorded career-bests with 37 tackles, two tackles for loss and a team-high-tying eight passes defensed. Also tallied one interception. Named third-team All-Big Ten by the league's coaches and media.
- As a sophomore (2019), played in all 12 games and made four starts.
   Posted 17 tackles, one tackle for loss, one sack, a career-best two interceptions, three passes defensed and one forced fumble. Added eight kick returns for 169 yards (21.1-yard avg.) including a long return of 28 yards.
- As a redshirt freshman (2018), appeared in two games and notched one tackle in his first season at Rutgers.
- Transferred to Rutgers in 2017 from Toledo where he did not appear in a game.
- Transferred to Toledo from Ohio State in 2016 prior to the season.
- Graduated from Rutgers in May 2021 with a degree in labor studies and

employment relations.

#### PERSONAL:

- · Has a son, Riley.
- Attended Franklin (Md.) High School where he was named first team allstate and all-metro as a senior after collecting 91 tackles, seven passes defensed and four interceptions.
- Transferred to Franklin from St. Frances Academy (Md.) where he earned honorable mention all-state and all-conference accolades as a junior.
- · Son of Talita Avery.
- Follow Avery on Instagram at @t.avery21 and on X at @t21avery.
- Born Tre Avery on Feb. 26, 1997 in Baltimore, Md.

											П	RE	1	V	Æ	R	Y'	S (	NAE	E-	ΒJ	<b>/-</b> (	GA	M	E			_										
2022 Ten	nessee '	Titans	5																Nov 19	) @ J	lax	L	р	2	2	0	0.0	0.0	0	0	0	0	0	0	0	0	0	0
Date	Opp	W/L	P/S	Tot S	Solo A	Asst	Sk	- Yds	QBP	TFL	Int-	Yds -	TD	PD	FF	FR - \	Yds \$	SpT	Nov 26	Car		W	p	0	0	0	0.0	0.0	0	0	0	0	0	0	0	0	0	0
Sept 11	NYG	L	р	0	0	0	0.0	0.0	0	0	0	0	0	0	0	0	0	3	Dec 3	Ind		L	p	0	0	0	0.0	0.0	0	0	0	0	0	1	0	0	0	0
Sept 19	@ Buf	L	S	3	3	0	0.0	0.0	0	0	0	0	0	0	0	0	0	0	Dec 1	@ N	⁄Iia	W	S	5	5	0	0.0	0.0	0	0	0	0	0	0	0	0	0	2
Sept 25	LV	W	р	0	0	0	0.0	0.0	0	0	0	0	0	0	0	0	0	0	Dec 17	' Hou	ı	L	р	4	3	1	0.0	0.0	0	1	0	0	0	0	0	0	0	0
Oct 2	@ Ind	W	p	0	0	0	0.0	0.0	0	0	0	0	0	0	0	0	0	0	Dec 24	Sea	ı	L	S	6	5	1	0.0	0.0	0	0	0	0	0	0	0	0	0	0
Oct 9	@ Was	W	DNP																Dec 3	@ F	Hou	L	IA															
Oct 23	Ind	W	р	0	0	0	0.0	0.0	0	0	0	0	0	0	0	0	0	0	Jan 7	Jax		W	D	0	0	0	0.0	0.0	0	0	0	0	0	0	0	0	0	0
Oct 30	@ Hou	W	p	0	0	0	0.0	0.0	0	0	0	0	0	0	0	0	0	0	Totals		e	6-11	15/2	31	27	4	0.0	0.0	0	2	0	0	0	2	0	0	0	2
Nov 6	@ KC	L	p	0	0	0	0.0	0.0	0	0	0	0	0	0	0	0	0	1						•			•••	***	•	_	•	•	•		•	-	-	_
Nov 13	Den	W	p	0	0	0	0.0	0.0	0	0	0	0	0	0	0	0	0	2	2024 1	enness	see Ti	itans																
Nov 17	@ GB	W	D.	1	1	0	0.0	0.0	0	1	0	0	0	2	0	0	0	0	Date	Opp	) I	W/L	P/S	Tot 9	Solo A	sst	Sk	- Yds	OBP	TFL	Int-	Yds -	TD I	PD	FF F	FR - Y	ds S	SnT
Nov 27	Cin	L	D	2	1	1	0.0	0.0	0	0	0	0	0	2	0	0	0	0	Sept 8				PS															
Dec 4	@ Phi	L	D	7	6	1	0.0	0.0	0	0	0	0	0	2	0	0	0	0	Sept 1				PS															
Dec 11	Jax	L	ΙÀ																Sept 2		,		PS															
Dec 18	@ LAC	L	IA																Sept 3		Лia	W	D	0	0	0	0.0	0.0	0	0	0	0	0	0	0	0	0	0
Dec 24	Hou	L	S	2	2	0	0.0	0.0	0	0	0	0	0	1	0	0	0	0	Oct 13	Ind		ï	n	0	0	0	0.0	0.0	0	0	0	0	0	0	0	0	0	1
Dec 29	Dal	L	S	7	6	1	0.0	0.0	0	0	0	0	0	2	0	0	0	0	Oct 20	@ E	Buf	Ĺ	D	0	0	0	0.0	0.0	0	0	0	0	0	0	0	0	0	0
Jan 7	@ Jax	L	р	1	1	0	0.0	0.0	0	0	0	0	0	0	0	0	0	0	Oct 27	@ [		ī	n	0	0	0	0.0	0.0	0	0	0	0	0	0	0	0	0	0
Totals		7-10	14/3	23	20	3	0.0	0.0	0	1	0	0	0	9	0	0	0	6	Nov 3	NE		W	ΙÄ	•	·	·	0.0	0.0		·	•	·	•	•	•	•	•	·
																			Nov 10		AC	Ĺ	D	0	0	0	0.0	0.0	0	0	0	0	0	0	0	0	0	1
2023 Ten	nessee .	Titans	3																Nov 17			ī	D	0	0	0	0.0	0.0	0	0	0	0	0	0	0	0	0	0
Date	Opp	W/L	P/S	Tot S	Solo A	Asst	Sk	- Yds	QBP	TFL	Int-	Yds -	TD	PD	FF	FR - \	Yds \$	SpT	Nov 24			-	۲	•	·	·	0.0	0.0		·	•	·	•	•	•	•	•	·
Sept 10	@ NO	Ĺ	IA																Dec 1	@ V																		
Sept 17	LAC	W	р	8	7	1	0.0	0.0	0	1	0	0	0	1	0	0	0	0	Dec 8	Jax																		
Sept 24	@ Cle	L	р	0	0	0	0.0	0.0	0	0	0	0	0	0	0	0	0	0	Dec 15																			
Oct 1	Cin	W	D	0	0	0	0.0	0.0	0	0	0	0	0	0	0	0	0	0	Dec 22																			
Oct 8	@ Ind	L	р	0	0	0	0.0	0.0	0	0	0	0	0	0	0	0	0	0	Dec 29	_																		
Oct 15	Bal	L	р	2	2	0	0.0	0.0	0	0	0	0	0	0	0	0	0	0	Jan 4/																			
Oct 29	Atl	W	D	0	0	0	0.0	0.0	0	0	0	0	0	0	0	0	0	0	Totals			2-8	6/0	0	0	0	0.0	0.0	0	0	0	0	0	0	0	0	0	2
Nov 2	@ Pit	Ĺ	D	4	3	1	0.0	0.0	0	0	0	0	0	0	0	0	0	0	''				0,0	٠	٠	٠	0.0	0.0	•	•	٠	٠	٠	٠	٠	٠	٠	-
Nov 12	@ TB	Ĺ	D	0	0	0	0.0	0.0	0	0	0	0	0	0	0	0	0	0	1																			
	-		'	-		-		- 1										•	I																			

						(E A	VER	Y'5	NFL	SIA	IIS	ICS							
REGUI	LAR SEASON			TAC	KLES						INT	ERCE	PTIOI	NS		FUN	IBLE:	S	
Year	Team	GP	GS	Tot	Solo	Asst	Sk	Yds	QBP	TFL	No	Yds	Lg	TD	PD	FF	FR	Yds	SpT
2022	Tennessee	14	3	23	20	3	0.0	0.0	0	1	0	0	Ō	0	9	0	0	0	6
2023	Tennessee	15	2	31	27	4	0.0	0.0	0	2	0	0	0	0	2	0	0	0	2
2024	Tennessee	6	0	0	0	0	0.0	0.0	0	0	0	0	0	0	0	0	0	0	2
NFL To	otals	35	5	54	47	7	0.0	0.0	0	3	0	0	0	0	11	0	0	0	10

Single-Game Highs
Tackles - 8 vs. L.A. Chargers (9/17/23)
Tackle For Loss - 1 (Three times, last vs. Houston 12/17/23)
Passes Defensed - 2 (Four times, last vs. Dallas 12/29/22)

Special Teams Tackles - 3 vs. N.Y. Giants (9/11/22)

#### **Additional Career Statistics**

Special Teams Fumble Recovery - 1 at Buffalo (9/19/22)

# 39 DARRELL BAKER JR.

CORNERBACK • 6'1" • 190 LBS

COLLEGE: GEORGIA SOUTHERN • ACQUIRED: WAIVERS (IND) - 2024 NFL EXPERIENCE (NFL/TITANS): 2/1 • HOMETOWN: HEPHZIBAH, GA. GAMES PLAYED/GAMES STARTED: 27/11 (PLAYOFFS: 0/0)



PRO: The Titans acquired Darrell Baker Jr. off waivers from the Indianapolis Colts before the start of the 2024 regular season to add depth and experience to the secondary. The Georgia Southern product originally entered the NFL as an undrafted free agent with the Arizona Cardinals in 2022 before being released following training camp. The 6-foot-1-inch, 190-pound cornerback spent the majority his rookie campaign on the Colts' practice squad while appearing in three contests. In 2023, Baker saw action in 14 games with six starts for the Colts and totaled 34 tackles and seven passes defensed.

#### **TITANS TIDBITS:**

• Baker's parents, Darrell Baker Sr. and Johnetta Dixon, are both retired Army veterans. Despite growing up and playing high school football in Hephzibah, Ga., he was born in Panama City, Panama.

#### **CAREER TRANSACTIONS:**

- The Hephzibah, Ga., native was originally signed by the Arizona Cardinals as a rookie free agent on May 13, 2022.
- Waived by the Cardinals on Aug. 29, 2022.
- Signed by the Indianapolis Colts to their practice squad on Sept. 13, 2022.
- Signed by the Colts to their active roster from the practice squad on Dec. 16, 2022.
- Waived by the Colts on Dec. 17 and signed to the team's practice squad a day later.
- Signed by the Colts to their active roster from the practice squad on Dec. 28, 2022.
- Waived by the Colts on Aug. 28, 2024.
- · Claimed off waivers by the Titans on Aug. 29, 2024.

#### **SEASON RECAPS:**

**2024** (10/5 - Tennessee): Ranks third on the team with four special teams tackles. Has led or tied for the team lead in passes defensed three times in 2024 (at DET, at LAC, vs. MIN). Has tied for the team lead in special teams tackles once in 2024 (vs. NYJ).

- At Chicago (9/8), made his Titans debut as a reserve on special teams and collected a tackle on coverage units.
- Against N.Y. Jets (9/15), tied for the team lead with a career-best two special teams tackles.
- Against Green Bay (9/22), saw action as a reserve at cornerback and on special teams.
- At Miami (9/30), played as a reserve at cornerback and totaled three tackles. Stopped Jaylen Waddle for no gain on a short pass in the fourth quarter.
- Against Indianapolis (10/13), registered a special teams tackle on coverage units.
- At Buffalo (10/20), started at cornerback and recorded five tackles with a pass defensed. Ended a Bills' drive by breaking up a third-and-six pass intended for Mack Hollins late in the first quarter. Teamed with Harold Landry III to stop Ray Davis for no gain on a rush off right guard in the third quarter.
- At Detroit (10/27), started at cornerback and amassed a tackle with a pass defensed. Broke up a pass intended for Tim Patrick late in the third quarter.
- Against New England (11/3), started at cornerback and totaled four tackles, including a stop for loss. Stuffed DeMario Douglas for a three-yard loss on a short pass in the fourth quarter.
- At L.A. Chargers (11/10), started at cornerback and posted a tackle with a pass defensed. Broke up a deep pass intended for Joshua Palmer late

in the first half.

 Against Minnesota (11/17), started at cornerback and tallied four tackles with a team-best two passes defensed.

**2023 (14/6 - Indianapolis):** Played in 14 games with six starts and registered 34 tackles and seven passes defensed as well as one special teams stop. Was inactive for three contests.

- At Carolina (11/5), totaled a then career-high six tackles and a pass defensed.
- At Tennessee (12/3), recorded four tackles and set a career-high with two passes defensed.
- At Cincinnati (12/10), collected a career-high with seven tackles to go along with a pass defensed.

**2022** (3/0 - Indianapolis): Saw action as a reserve in three games during his rookie campaign and tallied a fumble recovery. Spent 13 weeks as a member of the Colts' practice squad. Wasn't with a team for the first week of the season after being released by the Arizona Cardinals following training camp.

• Against Houston (1/7), made his NFL debut and recovered a fumble by Keke Coutee and returned in seven yards in the fourth quarter.

#### COLLEGE

- During five playing seasons at Georgia Southern, Baker saw action in 53 games with 23 starts and tallied 111 tackles, 4.5 tackles for loss, 17 passes defensed, three interceptions and two forced fumbles.
- As a super senior (2021), appeared in nine games with eight starts and registered 32 tackles, two tackles for loss, eight passes defensed and a forced fumble.
- As a senior (2020), was named third team All-Sun Belt Conference after starting all 12 games and recording 31 tackles, 1.5 tackles for loss, seven passes defensed and an interception.
- As a junior (2019), saw action in 12 games with three starts and tallied 23 tackles and two passes defensed.
- As a sophomore (2018), appeared in eight games and compiled six tackles with an interception.
- As a redshirt freshman (2017), saw action in all 12 games and tallied 18 tackles, an interception and a forced fumble. Made the Georgia Southern Honor Roll in the spring of 2018.
- As a true freshman (2016), redshirted. Made the Dean's List in the fall and was named to the Sun Belt Conference's Academic Honor Roll for maintaining a 3.0-3.49 GPA for the year.
- Graduated with a degree in interdisciplinary studies from Georgia Southern.

#### **PERSONAL:**

- Attended Hephzibah (Ga.) High School and played four years for Coach William Wardell Harrell.
- Also competed in track and field and was a state champion in 2016 in the long jump.
- Follow Baker on X at @12\_darrell and on Instagram at @dj.darrell.
- Born Darrell Megail Baker Jr. on March 27 in Panama City, Panama.

									D/	۱R	R	<b>=</b> 1	L	E	A	K	4	S J	R.	<b>'S</b> (	GAI	<b>M</b> :	-E	Y-	G/	A N	ΛE											
2022 Inc	lianapolis	Colt	s																1 20	024 Ter	nessee 1	Titans	6															
Date	Opp	W/L	P/S	Tot S	Solo A	sst	Sk	- Yds	QBP	TFL	Int-	Yds	-TD	PD	FF	FR-	Yds	SpT	l D	ate	Opp	W/L	P/S	Tot S	Solo A	sst	Sk	- Yds	QBP	TFL	Int-	Yds -	TD I	PD F	FF F	R - Y	ds S	pT
Dec 17	@ Min	L	р	0	0	0	0.0	0.0	0	0	0	0	0	0	0	0	0	0	S	ept 8	@ Chi	L	р	0	0	0	0.0	0.0	0	0	0	0	0	0	0	0	0	1
Jan 1	@ NYG	L	p	0	0	0	0.0	0.0	0	0	0	0	0	0	0	0	0	0	S	ept 15	NYJ	L	p	0	0	0	0.0	0.0	0	0	0	0	0	0	0	0	0	2
Jan 7	Hou	L	р	0	0	0	0.0	0.0	0	0	0	0	0	0	0	1	7	0	S	ept 22	GB	L	p	0	0	0	0.0	0.0	0	0	0	0	0	0	0	0	0	0
Totals		0-3	3/0	0	0	0	0.0	0.0	0	0	0	0	0	0	0	1	7	0	S	ept 30	@ Mia	W	p	3	2	1	0.0	0.0	0	0	0	0	0	0	0	0	0	0
																			0	ct 13	Ind	L	p	0	0	0	0.0	0.0	0	0	0	0	0	0	0	0	0	1
2023 Inc	lianapolis																		0	ct 20	@ Buf	L	S	5	5	0	0.0	0.0	0	0	0	0	0	0	0	0	0	1
Date	Орр	W/L	P/S	Tot S	Solo A	sst	Sk		QBP	TFL	Int-	Yds	-TD	PD	FF	FR-	Yds	SpT	0	ct 27	@ Det	L	S	1	1	0	0.0	0.0	0	0	0	0	0	1	0	0	0	0
Sept 10	Jax	L	S	4	3	1	0.0	0.0	0	0	0	0	0	0	0	0	0	0	N	lov 3	NE	W	S	4	4	0	0.0	0.0	0	1	0	0	0	0	0	0	0	0
Sept 17	@ Hou	W	p	3	3	0	0.0	0.0	0	0	0	0	0	1	0	0	0	0	N	lov 10	@ LAC	L	S	1	0	1	0.0	0.0	0	0	0	0	0	1	0	0	0	0
Sept 24	@ Bal	W																	N	lov 17	Min	L	S	4	3	1	0.0	0.0	0	0	0	0	0	2	0	0	0	0
Oct 1	LAR	L	IA																N	lov 24	@ Hou																	
Oct 8	Ten	W	p	0	0	0	0.0	0.0	0	0	0	0	0	0	0	0	0	0	D	ec 1	@ Was																	
Oct 15	@ Jax	L	p	0	0	0	0.0	0.0	0	0	0	0	0	0	0	0	0	0	D	ec 8	Jax																	
Oct 22	Cle	L	р	3	3	0	0.0	0.0	0	0	0	0	0	1	0	0	0	0	D	ec 15	Cin																	
Oct 29	NO	L	p	0	0	0	0.0	0.0	0	0	0	0	0	0	0	0	0	0	D	ec 22	@ Ind																	
Nov 5	@ Car	W	S	6	4	2	0.0	0.0	0	0	0	0	0	1	0	0	0	0	D	ec 29	@ Jax																	
Nov 12	@ NE	W	S	4	3	1	0.0	0.0	0	0	0	0	0	0	0	0	0	0	Já	an 4/5	Hou																	
Nov 26	TB	W	S	3	2	1	0.0	0.0	0	0	0	0	0	0	0	0	0	0	T	otals		2-8	10/5	18	15	3	0.0	0.0	0	1	0	0	0	4	0	0	0	5
Dec 3	@ Ten	W	S	4	3	1	0.0	0.0	0	0	0	0	0	2	0	0	0	1	1																			
Dec 10	@ Cin	L	S	7	6	1	0.0	0.0	0	0	0	0	0	1	0	0	0	0	1																			
Dec 16	Pit	W	p	0	0	0	0.0	0.0	0	0	0	0	0	0	0	0	0	0																				
Dec 24	@ Atl	L	IA																																			
Dec 31	LV	W	p	0	0	0	0.0	0.0	0	0	0	0	0	0	0	0	0	0																				
Jan 6	Hou	L	р	0	0	0	0.0	0.0	0	0	0	0	0	1	0	0	0	0																				
Totals		9-8	14/16	34	27	7	0.0	0.0	0	0	0	0	0	7	0	0	0	1																				
																			I																			

				DA	RRE	LL E	BAK	ER J	R.'S	NFL	. ST	ATIS	TIC	S					
REGU	LAR SEASON			TAC	KLES	INT	ERCE	PTIO	NS		FUN	/IBLE	S						
Year	Team	GP	GS	Tot	Solo	Asst	Sk	Yds	QBP	TFL	No	Yds	Lg	TD	PD	FF	FR	Yds	SpT
2022	Indianapolis	3	0	0	0	0	0.0	0.0	0	0	0	0	0	0	0	0	1	7	0
2023	Indianapolis	14	6	34	27	7	0.0	0.0	0	0	0	0	0	0	7	0	0	0	1
2024	Tennessee	10	5	18	15	3	0.0	0.0	0	1	0	0	0	0	4	0	0	0	5
NFL T	otals	27	11	52	42	10	0.0	0.0	0	1	0	0	0	0	11	0	1	7	6

#### Single-Game Highs

Tackles - 7 at Cincinnati (12/10/23)

Passes Defensed - 2 (Twice, last vs. Minnesota 11/17/24)

Fumble Recoveries - 1 vs. Houston (1/8/23) Special Teams Tackles - 2 vs. N.Y. Jets (9/15/24)


# 17 JEROME BAKER

LINEBACKER • 6'2" • 232 LBS

COLLEGE: OHIO STATE • ACQUIRED: TRADE (SEA) - 2024

NFL EXPERIENCE (NFL/TITANS): 7/1 • HOMETOWN: CLEVELAND, OHIO

GAMES PLAYED/GAMES STARTED: 100/87 (PLAYOFFS: 1/1)



PRO: The Titans traded for Jerome Baker in the middle of the 2024 campaign to bring toughness and experience to the inside linebacker position. The 6-foot-2-inch, 232-pounder is a savvy defender who has shown an ability to get to the quarterback during his NFL career. The Ohio State product entered the league as a third-round pick of the Miami Dolphins in 2018. He spent his first six seasons with the club, appearing in 94 games with 82 starts while collecting 581 tackles, 22.5 sacks, five interceptions, 31 stops for loss, 75 quarterback pressures, 21 passes defensed and six forced fumbles. Baker signed as a free agent with the Seattle Seahawks during the 2024 offseason and appeared in five games with the team before being traded to the Titans.

#### **CAREER HIGHLIGHTS:**

- Baker led the Dolphins in tackles for three consecutive seasons from 2019-21, and became the first Dolphins player since 2000 to record 500-plus tackles in the first five years of his career. His 581 career tackles are seventh among his draft class entering the 2024 season.
- In 2021, Baker was named AFC Defensive Player of Month after collecting 16 tackles, 3.5 sacks, eight quarterback pressures and six stops for loss in three contests.

#### TITANS TIDBITS:

- In 2018, Baker established his Expand the Land Foundation to inspire youth and provide mentorship and programming in South Florida and his hometown of Cleveland.
- In 2021, Baker was the Miami Dolphins nominee for the Walter Payton Man of the Year award. During his time in South Florida, he annually held Season of Giving events at local Boys & Girls Clubs to provide holiday gifts for children ages 6-10 and meal distribution for needing families.

#### **CAREER TRANSACTIONS:**

- The Cleveland, Ohio, native was selected by the Miami Dolphins in the third round (73rd overall) in the 2018 NFL Draft.
- Released by the Dolphins on March 5, 2024.
- Signed by the Seattle Seahawks as a free agent on March 17, 2024.
- Traded by the Seahawks along with a Seattle 2025 fourth-round pick to the Titans for linebacker Ernest Jones IV.

#### **SEASON RECAPS:**

**2024** (5/5 - Seattle; 1/0 - Tennessee): Started the first five games of the season for the Seahawks and recorded 37 tackles, a sack, four quarterback pressures, two passes defensed, a forced fumble and a fumble recovery before being traded to the Titans on Oct. 24. Was inactive for two contests with the Seahawks.

- At Detroit (10/27), was inactive.
- Against New England (11/3), dressed but did not play.
- At L.A. Chargers (11/10), dressed but did not play.
- Against Minnesota (11/17), made his Titans debut, seeing significant action as a reserve in his 100th career regular season game and finished second on the squad with eight tackles to go along with a quarterback pressure. Defended a pass intended for Justin Jefferson early in the second quarter. Broke up a pass intended for Jefferson in the end zone in the second stanza.

2023 (13/12, 0/0 - Miami): Played in 13 games with 12 starts and amassed 78 tackles, 1.5 sacks and two interceptions, including one he

returned for a touchdown. Placed on injured reserve on Dec. 9 and missed four contests before being designated to return on Jan. 6. Placed on injured reserve on Jan. 9 and missed the postseason contest.

- Against N.Y. Giants (10/8), registered eight tackles, including 1.5 sacks and two quarterback pressures. Teamed with Eli Apple to sack Daniel Jones in the second quarter. Dropped Jones for a sack in the third stanza.
- At Philadelphia (10/22), registered a season-high 11 tackles and add an interception. Intercepted a Jalen Hurts pass intended for A.J. Brown and returned it 22 yards for a touchdown in the third quarter.
- Against Buffalo (1/7), returned to the lineup after missing four games with an injury and notched nine tackles

2022 (17/17, 1/1 - Miami): Started all 17 games and posted 100 tackles, four sacks, four passes defensed and a forced fumble.

- Against Buffalo (9/25), notched 13 tackles, a half sack and a pass defensed.
- Against Houston (11/27), posted four tackles, a sack and a forced fumble. Strip-sacked Kyle Allen on a third-and-13 play in the fourth quarter to force a punt.
- At L.A. Chargers (12/11), tallied 11 tackles and a sack. Dropped Justin Herbert for a sack in the third quarter.
- At Buffalo (1/15), recorded seven tackles and a sack in his first career postseason contest. Sacked Josh Allen for a loss of seven yards on second-and-eight in the first quarter.

**2021 (16/16 - Miami):** Started 16 games and collected 92 tackles, 5.5 sacks, an interception, four passes defensed and a forced fumble. Was inactive for one contest. Named AFC Defensive Player of the Month for December.

- Against Houston (11/7), notched seven tackles and an interception. Picked off Tyrod Taylor in the second quarter.
- Against N.Y. Jets (12/19), posted seven tackles and two sacks. Dropped Zach Wilson for a nine-yard sack in the second quarter. Sacked Wilson for a loss of 10 yards on third-and-12 in the fourth quarter to force a punt.
- At New Orleans (12/27), recorded six tackles and 1.5 sacks. Sacked lan Book for a loss of seven yards on third-and-six in the first quarter.
   Split a sack of Book with Jevon Holland for a loss of 12 yards in the fourth quarter.
- At Tennessee (1/2), tallied seven tackles and a sack. Dropped Ryan Tannehill for a 10-yard sack on third-and-six in the third quarter.

**2020 (16/11 - Miami):** Played in all 16 games with 11 starts and registered 111 tackles, seven sacks, three passes defensed and two forced fumbles.

- At New England (9/13), set a career-high with 16 tackles to go along with a sack and a forced fumble. Sacked Cam Newton for a loss of nine yards in the first quarter. His 16 tackles were the most by a Dolphins player since 2014.
- At San Francisco (10/11), notched seven tackles and a sack. Dropped C.J. Beathard for a nine-yard sack in the third quarter.
- Against Kansas City (12/13), recorded nine tackles and a career-best 2.5 sacks. Sacked Patrick Mahomes for a loss of 30 yards on third-and-12 in the first quarter. Sacked Mahomes again in the second quarter for a loss of five yards. Teamed with Christian Wilkins on a sack of Mahomes on third-and-six in the fourth quarter. His 30-yard sack is the longest in Dolphins history and longest in the NFL since 2015. Became first NFL player to record at least 2.5 sacks in one game against Mahomes.

**2019 (16/15 - Miami):** Played in 16 games with 15 starts and recorded 124 tackles, 1.5 sacks, an interception, four passes defensed and two forced fumbles. His 124 tackles (74 solo) were 14th in the NFL and first among all players in the 2018 draft class. Served as a team captain.

- At Indianapolis (11/10), totaled eight tackles, a sack and a forced fumble.
   Strip-sacked Brian Hoyer in the second quarter, moving the Colts out of field goal range.
- At N.Y. Giants (12/15), produced 12 tackles, an interception and a pass defensed. Intercepted Eli Manning in the third quarter.
- Against Cincinnati (12/22), notched 12 tackles, a half sack and a pass defensed. Dropped Andy Dalton for a sack on a third-and-10 in the first quarter.

**2018 (16/11 - Miami):** Played in all 16 games with 11 starts as a rookie and posted 76 tackles, three sacks, an interception he returned for a touchdown and three passes defensed. His 76 tackles ranked seventh among rookie linebackers.

- At Cincinnati (10/7), posted six solo tackles, including two sacks.
   Sacked Andy Dalton for a loss of nine yards on third-and-10 in the third quarter, forcing Cincinnati to punt.
   Sacked Dalton again on third-and-one for a loss of 10 yards in the third quarter, holding Cincinnati to a field goal.
- Against N.Y. Jets (11/4), notched five tackles and an interception.
   Picked off Sam Darnold on second-and-nine with 10:56 remaining in the fourth quarter and returned it 25 yards for a touchdown, extending Miami's lead to 13-3.
- At Buffalo (12/30), collected six solo tackles, including a sack. Dropped Josh Allen for a nine-yard loss in the first quarter.

#### COLLEGE:

- Played three seasons at Ohio State (2015-17) and saw action in 33 games with 25 starts. Registered 158 tackles (90 solo), seven sacks, two interceptions, five passes defensed, a forced fumble and three fumble recoveries. Following the 2017 season announced his decision to forgo his remaining eligibility and enter the 2018 NFL Draft.
- As a junior (2017), named honorable mention All-Big Ten after starting 13 games and posting 72 tackles, 3.5 sacks, three passes defensed, a forced fumble and two fumble recoveries.
- As a sophomore (2016), selected honorable mention All-Big Ten after playing in all 13 games with 12 starts and registering 83 tackles, 3.5 sacks, two interceptions, two passes defensed and a fumble recovery.
- As a true freshman (2015), played in seven games and notched three solo tackles.

• Majored in criminology at Ohio State.

#### PERSONAL:

- Attended Benedictine (Cleveland, Ohio) High School and was a Top 10 linebacker prospect nationally.
- As a senior (2014), named first-team Division IV All-State by the Associated Press and earned Co-Defensive Player of the Year honors. His last high school game was a state championship game win. Baker scored twice, including the winning score early in the fourth quarter, to cap a 14-1 season and give Benedictine its seventh state title. He also had 11 stops on defense to earn game MVP honors.
- Son of Theodora and Jerome Baker Sr.
- Follow Baker on Instagram and X at @Lastname\_Baker.
- Born Jerome Baker Jr. on Dec. 25, 1996 in Cleveland, Ohio.

JEROME BAKER'S	GAME-BY-GAME
2018 Miami Dolphins	2022 Miami Dolphins
Date   Opp   W/L   P/S   Tot Solo Asst   Sk - Yds   QBP   TFL   Int- Yds -TD   PD   FF   FR - Yds   SpT	Date   Opp   W/L   P/S   Tot Solo Asst   Sk - Yds   QBP   TFL   Int- Yds - TD   PD   FF   FR - Yds   SpT
Sept 23         Oak         W         S         9         7         2         0.0         0.0         <	Sept 25         Buf         W         S         13         9         4         0.5         0.5         2         1         0         0         1         0         0         0           Sept 29         @Cin         L         S         7         5         2         0.0         0.0         0<
Oct 14 Chi W p 2 2 0 0.0 0.0 0 0 0 0 0 0 0 0 0 0 0 0 0	Oct 16         Min         L         S         2         1         1         0.0         0.0         1         0 <t< td=""></t<>
Nov 11 @GB L S 1 1 0 0.0 0.0 0 0 0 0 0 0 0 0 0 0 0 0 0	Nov 13 Cle W S 7 4 3 0.0 0.0 0 1 0 0 0 1 0 0 0 0 0 Nov 27 Hou W S 4 3 1 1.0 7.0 1 0 0 0 0 0 1 0 0 0 0 0 0 0 0 0 0 0 0
Dec 9         NE         W         p         7         4         3         0.0         0.0         0         0         0         1         0         0         0         0           Dec 16         @Min         L         S         6         4         2         0.0         0.0         1         0	Dec 11         @LAC         L         S         11         6         5         1.0         1.0         1         2         0
Totals 7-9 16/11 76 56 20 3.0 28.0 4 4 1 25 1 3 0 0 0 3 2019 Miami Dolphins	Jan 8 NYJ W S 3 2 1 0.0 0.0 2 0 0 0 0 0 0 0 0 0 0 0 0 Totals 9-8 17/17 100 66 34 4.0 19.5 11 6 0 0 0 4 1 0 0 0 Playoffs
Date         Opp         W/L         P/S         Tot Solo Asst         Sk - Yds         QBP         TFL         Int- Yds -TD         PD         FF FR - Yds         SpT           Sept 8         Bal         L         S         9         2         7         0.0         0.0         2         0 <td< td=""><td>Jan 15 @Buf L S 7 4 3 1.0 7.0 3 1 0 0 0 0 0 0 0 0 0 0 0 0 0 0 0 0 0</td></td<>	Jan 15 @Buf L S 7 4 3 1.0 7.0 3 1 0 0 0 0 0 0 0 0 0 0 0 0 0 0 0 0 0
Sept 22         @Dal         L         S         3         3         0         0.0         0.0         0         0         0         0         1         0	Date         Opp         W/L         P/S         Tot Solo Asst         Sk         - Yds         QBP         TFL         Int - Yds -TD         PD         FF         FR - Yds         SpT           Sept 10         @LAC         W         S         7         4         3         0.0         0.0         0
Oct 28 @Pit L S 9 8 1 0.0 0.0 2 2 0 0 0 0 0 0 0 0 0 Nov 3 NYJ W S 7 5 2 0.0 0.0 1 0 0 0 0 1 0 0 0 0 0 Nov 10 @Ind W S 8 7 1 1.0 13.0 1 0 0 0 0 0 1 0 0 0	Sept 24     Den     W     S     3     1     2     0.0     0.0     3     0
Nov 17 Buf L S 11 4 7 0.0 0.0 0 0 0 0 0 0 0 0 0 0 1 Nov 24 @Cle L S 7 4 3 0.0 0.0 0 0 0 0 0 0 0 0 0 0 0 0 0 0 0	Oct 15 Car W S 5 4 1 0.0 0.0 0 0 0 0 0 0 0 0 0 0 0 0 0 0 0
Dec 8 @NYJ L S 8 4 4 0.0 0.0 2 0 0 0 0 0 0 0 0 0 0 0 0	Nov 5 @KC L S 2 2 0 0.0 0.0 0 0 0 0 0 0 0 0 0 0 0 0 0
Totals 5-11 16/15 124 74 50 1.5 13.0 12 3 1 34 0 4 2 0 0 2  2020 Miami Dolphins	Dec 11 Ten L IR Dec 17 NYJ W IR Dec 24 Dal W IR
Date         Opp         W/L         P/S         Tot Solo Asst         Sk         Yds         QBP         TFL         Int- Yds -TD         PD         FF         FR- Yds         SpT           Sept 13         @NE         L         S         16         12         4         1.0         9.0         2         1         0         0         0         1         0         0         0           Sept 20         Buf         L         S         6         1         5         0.0         0.0         0	Dec 31
Sept 24         @Jax         W         p         8         3         5         0.0         0.0         0         1         0         0         1         0         0         1         0	Playoffs           Jan 13         @KC         L         IR           Totals         0-1         0/0         0         0         0.0         0<
Oct 18 NYJ W S 6 4 2 0.0 0.0 1 0 0 0 0 0 0 0 0 0 0 Nov1 LAR W S 12 5 7 0.0 0.0 1 0 0 0 0 0 2 0 0 0 0 Nov8 @Ari W S 7 7 0 0.0 0.0 0 0 0 0 0 0 0 0 0 0 0 0 0	2024 Seattle Seahawks           Date         Opp         W/L         P/S         Tot Solo Asst         Sk         - Yds         QBP         TFL         Int - Yds - TD         PD         FF         FR - Yds         SpT           Sept 8         Den         W         S         5         3         2         0.0         0.0         1         1         0         0         0         0         1         0         0
Nov 22 @Den L p 2 1 1 0.0 0.0 0 0 0 0 0 0 0 0 0 0 0 0 0 0	Sept 15 @NE W S 4 2 2 0.0 0.0 0 0 0 0 1 0 0 0 0 Sept 22 Mia W IA Sept 30 @Det L IA
Dec 13         KC         L         S         9         5         4         2.5         37.0         3         2         0 <t< td=""><td>Oct 6 NYG L S 14 8 6 1.0 0.0 2 0 0 0 0 0 1 0 0 0 OCT 10 OC</td></t<>	Oct 6 NYG L S 14 8 6 1.0 0.0 2 0 0 0 0 0 1 0 0 0 OCT 10 OC
Jan 3         @Buf         L         S         4         1         3         0.0         0.0         0 <t< td=""><td>Totals 4-3 5/5 37 21 16 1.0 0.0 4 2 0 0 0 2 1 1 0 0  2024 Tennessee Titans  Date Opp W/L P/S Tot Solo Asst Sk - Yds QBP TFL Int- Yds -TD PD FF FR - Yds SpT</td></t<>	Totals 4-3 5/5 37 21 16 1.0 0.0 4 2 0 0 0 2 1 1 0 0  2024 Tennessee Titans  Date Opp W/L P/S Tot Solo Asst Sk - Yds QBP TFL Int- Yds -TD PD FF FR - Yds SpT
Date         Opp         W/L         P/S         Tot Solo Asst         Sk         Yds         QBP         TFL         Int- Yds -TD         PD         FF         FR- Yds         SpT           Sept 12         @NE         W         S         12         9         3         0.0         0.0         1         0 <th>Oct 27</th>	Oct 27
Sept 26         @ LV         L         S         8         5         3         0.0         0.0         1         0	Nov 17 Min L p 8 4 4 0.0 0.0 1 0 0 0 0 0 0 0 0 0 Nov 24 @ Hou  Dec 1 @ Was
Oct 24 Atl L S 1 0 1 0.0 0.0 0 0 0 0 0 0 0 0 0 0 0 0 0	Dec 8       Jax         Dec 15       Cin         Dec 22       @ Ind         Dec 29       @ Jax
Nov 11         Bal         W         S         4         4         0         0.0         0.0         1         0 <t< td=""><td>Jan 4/5 Hou  Totals 1-3 1/0 8 4 4 0.0 0.0 1 0 0 0 0 0 0 0 0 0</td></t<>	Jan 4/5 Hou  Totals 1-3 1/0 8 4 4 0.0 0.0 1 0 0 0 0 0 0 0 0 0
Dec5 NYG W S 3 3 0 0.0 0.0 3 2 0 0 0 0 0 0 0 0 0 0	
Jan 9 NE W S 6 3 3 0.0 0.0 0 0 0 0 0 1 0 0 0 0 Totals 9-7 16/16 92 62 30 5.5 52.0 25 9 1 0 0 4 1 0 0 0	

					JEK	OME	ВА	KEK	'5 N	FL S	IAI	1511	CS						
REGU	LAR SEASON	1		TAC	KLES						INT	ERCE	PTIO	NS		FUN	/BLE	S	
Year	Team	GP	GS	Tot	Solo	Asst	Sk	Yds	QBP	TFL	No	Yds	Lg	TD	PD	FF	FR	Yds	SpT
2018	Miami	16	11	76	56	20	3.0	28.0	4	4	1	25	25t	1	3	0	0	0	3
2019	Miami	16	15	124	74	50	1.5	13.0	12	3	1	34	34	0	4	2	0	0	2
2020	Miami	16	11	111	69	42	7.0	69.5	14	7	0	0	0	0	3	2	0	0	1
2021	Miami	16	16	92	62	30	5.5	52.0	25	9	1	0	0	0	4	1	0	0	0
2022	Miami	17	17	100	66	34	4.0	19.5	11	6	0	0	0	0	4	1	0	0	0
2023	Miami	13	12	78	51	27	1.5	0.0	9	2	2	23	22t	1	3	0	0	0	0
2024	Seattle	5	5	37	21	16	1.0	0.0	4	2	0	0	0	0	2	1	1	0	0
2024	Tennessee	1	0	8	4	4	0.0	0.0	1	0	0	0	0	0	0	0	0	0	0
NFL To	otals	100	87	626	403	223	23.5	182.0	80	33	5	82	34	2	23	7	1	0	6

PLAY	OFFS			TAC	KLES						INT	ERCE	PTIOI	NS		FUN	IBLE:	S	
Year	Team	GP	GS	Tot	Solo	Asst	Sk	Yds	QBP	TFL	No	Yds	Lg	TD	PD	FF	FR	Yds	SpT
2022	Miami	1	1	7	4	3	1.0	7.0	3	1	0	0	0	0	0	0	0	0	0
NFI T	otals	1	1	7	4	3	1.0	7.0	3	1	0	0	0	0	0	0	0	0	0

#### Single-Game Highs

Tackles - 16 at New England (9/13/20) Sacks - 2.5 vs. Kansas City (12/13/20)

Tackle For Loss - 2 (Eight times, last at L.A. Chargers 12/11/22) Interceptions - 1 (Five times, last at N.Y. Jets 11/24/23)

Quarterback Pressures - 3 (Six times, last vs. Denver 9/24/23)

Passes Defensed - 2 (Twice, last at N.Y. Jets 11/24/23)

Forced Fumbles - 1 (Seven times, last vs. N.Y. Giants 10/6/24)

#### **Additional Statistics**

Touchdowns - 2 (25-yard interception return vs. N.Y. Jets, 11/4/18; 22-yard interception return at Philadelphia, 10/22/23) Punt Returns - 1 for 0 yards (2018)

#### **Playoff Single-Game Highs**

Tackles - 7 at Buffalo (1/15/23)

Sacks - 1 at Buffalo (1/15/23)


Tackles For Loss - 1 at Buffalo (1/15/23)

Quarterback Pressures - 3 at Buffalo (1/15/23)

### 83 TYER ROYD

WIDE RECEIVER • 6'2" • 203 LBS

COLLEGE: PITTSBURGH • ACQUIRED: FREE AGENT - 2024
NFL EXPERIENCE (NFL/TITANS): 9/1 • HOMETOWN: CLAIRTON, PA.
GAMES PLAYED/GAMES STARTED: 130/83 (PLAYOFFS: 7/6)



**PRO:** The Titans signed Tyler Boyd as a free agent in the 2024 offseason. The 6-foot-2-inch, 203-pounder joins an experienced wide receiver room where he will add a proven track record of producing in the slot. The University of Pittsburgh product spent his first eight NFL seasons with the Cincinnati Bengals where he appeared in 120 games with 77 starts and recorded 513 receptions for 6,000 yards and 31 touchdowns.

#### **CAREER HIGHLIGHTS:**

- Boyd had four touchdown catches of 50 or more yards from 2021 to 2023, tied for the third most in the NFL in that span.
- Boyd tallied back-to-back 1,000 yard receiving seasons in 2018 (1,028) and 2019 (1,046).

#### **TITANS TIDBITS:**

• During the 2017 season, Boyd caught a 49-yard touchdown from quarterback Andy Dalton against the Ravens on a fourth-and-12 with 44 seconds left in the game that gave Bengals the lead and the eventual win; the victory vaulted Buffalo to a playoff berth, prompting Bills fans to donate more than an estimated \$100,000 to Boyd's charity of choice, the Western Pennsylvania Youth Athletic Association, which his mom used to convert to a year-round, multi-sport organization.

#### **CAREER TRANSACTIONS:**

- The Clairton, Pa., native was selected by the Cincinnati Bengals in the second round (55th overall) of the 2016 NFL Draft.
- Signed by the Titans as a free agent on May 14, 2024.

#### **SEASON RECAPS:**

**2024 (10/6 - Tennessee):** Tied for third on the team with 23 receptions and ranks third on the squad with 218 receiving yards. Has led or tied for the team lead in receptions twice in 2024 (at MIA, at BUF). Has tied for the team lead in receiving yards once in 2024 (at MIA).

- At Chicago (9/8), made his Titans debut as a starter at wide receiver and caught three passes for 18 yards. Extended the Titans' second touchdown drive with a three-yard catch on fourth-and-three in the second quarter.
- Against N.Y. Jets (9/15), started at wide receiver and hauled in two receptions for 26 yards.
- Against Green Bay (9/22), played as a reserve at wide receiver and snared three receptions for 33 yards. Extended the Titans' opening touchdown drive with a 20-yard grab on third-and-nine in the opening stanza
- At Miami (9/30), started at wide receiver and tied for the team lead with two receptions and 31 receiving yards. Set up Nick Folk's field goal before halftime with a 27-yard grab over the middle with one second remaining in the first half.
- Against Indianapolis (10/13), started at wide receiver and caught three passes for 19 yards.
- At Buffalo (10/20), played as a reserve at wide receiver and led the team with five receptions for 43 yards. Extended the Titans' opening scoring drive a 12-yard grab on third-and-10 in the opening stanza.
- At Detroit (10/27), saw action as a reserve at wide receiver and hauled in three passes for 14 yards.
- Against New England (11/3), played as a reserve at wide receiver and carried the ball once for three yards. Kept the Titans' second scoring drive alive with a three-yard run on a third-and-two screen play in the third quarter.
- At L.A. Chargers (11/10), started at wide receiver.

 Against Minnesota (11/17), started at wide receiver and collected two receptions for 34 yards.

**2023 (17/13 - Cincinnati):** Played in all 17 games with 13 starts and recorded 67 receptions for 667 yards and two touchdowns.

- Against Seattle (101/5), notched seven receptions for 38 yards and one touchdown.
- Against Buffalo (11/5), caught three passes for 56 yards, including 32-yard reception on Bengals' final drive to help seal the victory.
- Against Houston (11/12), recorded a season-high 117 receiving yards on eight catches, including 64-yarder late in fourth quarter to set up gametying field goal.
- At Jacksonville (12/4), had five receptions for 37 yards to surpass 500 career receptions.
- Against Minnesota (12/16), had two grabs for 53 yards, including a 44-yarder on third down in overtime to set up game-winning field goal.

**2022** (16/14, 3/3 - Cincinnati): Played in all 16 games with 14 starts during the regular season and tallied 58 receptions for 762 yards and five touchdowns. Started all three postseason contests and had six receptions for 89 yards.

- At Pittsburgh (9/11), tallied four receptions for 33 yards and a touchdown in the season opener.
- At N.Y. Jets (9/25), had four receptions for 105 yards, including a 56-vard touchdown.
- Against Atlanta (10/23), logged a season-high eight receptions for a career-high 155 yards, with a 60-yard touchdown.
- At Kansas City (1/29), had two receptions for 40 yards in the AFC Championship Game.

**2021 (16/10, 4/3 - Cincinnati):** Played in 16 games with 10 starts during the regular season and posted 67 catches for 828 yards and five touchdowns. Did not play in the season finale at Cleveland. Played in all four postseason games, starting three of them. Had 15 receptions for 110 yards and a touchdown.

- At Pittsburgh (9/26), had four receptions for 36 yards and one touchdown.
- Against Jacksonville (9/30), had nine receptions for 118 yards.
- At Denver (12/19), had five receptions for 96 yards and one touchdown.
- Against Baltimore (12/26), tallied three receptions for 85 yards, including a 68-yard catch-and-run touchdown.
- Against Kansas City (1/2), had four receptions and a touchdown to mark the third straight week in which he found the end zone.
- Against Las Vegas (1/15), recorded four receptions for 26 yards and a touchdown in the Wild Card game to extend his streak to four consecutive games in which he played with a touchdown.
- Against L.A. Rams (2/13), started Super Bowl LVI and had five catches for 48 yards.

**2020 (15/8 - Cincinnati):** Played in 15 games with eight starts and tallied 79 receptions for 841 yards and four touchdowns. Also rushed five times for 49 yards and completed one of his two pass attempts for 16 yards. Was inactive for one game.

- At Philadelphia (9/27), had 10 receptions for a season-high 125 yards.
- Against Cleveland (10/25), tied career high with 11 catches for 101 yards and one touchdown. Also completed one pass for 16 yards.
- At Miami (12/6), caught a career-long 72-yard touchdown.

2019 (16/15 - Cincinnati): Played in 16 games with 15 starts. Led team and had career highs in both receptions (90) and receiving yards (1,046).

Had five touchdowns. Became just the sixth Bengal ever to eclipse 1,000 receiving yards in back-to-back seasons.

- Against San Francisco (9/15), caught 10 passes for 122 receiving yards, including a 47-yarder on the first play of second drive to help set up a touchdown
- Against Arizona (10/6), had 123 yards on 10 catches, including gametying 42-yard touchdown with 2:08 left.
- Against Pittsburgh (11/24), had five catches for 101 yards and a touchdown. Grabbed a 47-yard deep pass from Ryan Finley to set up his own 15-yard touchdown grab late in the second quarter.
- At Miami (12/29), caught nine passes for season-high 128 yards and two touchdowns. Both touchdowns came in the second half and helped Cincinnati overcome a 23-point fourth-quarter deficit to force overtime.

**2018** (14/14 - Cincinnati): Started 14 games at wide receiver and led the team in catches (76) and receiving yards (1,028) while tying for the team lead in touchdowns with seven. Tallied three 100-yard games. Suffered a knee injury and was inactive for one game before being placed on injured reserve for the rest of the season.

- At Carolina (9/23), had six catches for 132 yards and one touchdown. It was the first 100-yard game of his career.
- At Atlanta (9/30), had season-high 11 catches, including two fourthdown conversions on Bengals' final drive to set up the game-winning touchdown.
- Against Pittsburgh (10/14), recorded seven receptions for 62 yards and his first multi-touchdown performance of his career.
- Against Tampa Bay (10/28), logged a season-high 138 yards on nine receptions.

**2017 (10/1 - Cincinnati):** Played in 10 games with one start. Had 22 receptions for 225 yards and two touchdowns. Was inactive for six games, including four due to injury.

- Against Cleveland (11/26), had two receptions for 17 yards and a touchdown.
- At Baltimore (12/31), had season highs in catches (five) and receiving yards (91), with one touchdown. His touchdown against the Ravens was a 49-yarder on a fourth-and-12 from Andy Dalton with 44 seconds left that gave Bengals the lead and the eventual win.

**2016 (16/2 - Cincinnati):** Played in all 16 games as a rookie and had 54 catches for 603 yards and one touchdown. His 22 third-down receptions were the most among NFL rookies. Made his NFL debut at N.Y. Jets (9/11). Made his first NFL start against Philadelphia (12/4). Posted his first career touchdown against Buffalo (11/20).

- At N.Y. Jets (9/11), made his NFL debut and had two receptions for 24 yards.
- At New England (10/16), had a then career-high 79 receiving yards on four receptions.
- Against Buffalo (11/20), led the team with six receptions for 54 yards and his first career touchdown, which came on a one-yard catch on third down.

#### **COLLEGE:**

- Played in 38 games with 33 starts over three seasons (2013-15) at Pittsburgh. Compiled 254 receptions for 3,361 yards and 21 touchdowns. Added 63 rushing attempts for 520 yards and one touchdown. Additionally returned 46 kickoffs for 1,124 yards and 27 punts for 238 yards. Finished his collegiate career as Pittburgh's all-time leader in both receptions (254) and receiving yards (3,361) and finished second at Pitt in career all-purpose yards (5,243), trailing only the legendary Tony Dorsett (7,117 from 1973-76). Named All-ACC all three years.
- As a junior (2015), finished with 91 catches for 926 yards (10.2 avg.) and six touchdowns in 12 games. Also was Pitt's second-leading rusher with 349 yards on 40 carries (8.7 avg.). Named a first-team All-ACC wide receiver by the coaches and media for the second consecutive year and third-team All-America selection by Phil Steele. Boyd's 91 catches rank second on Pitt's single-season list, one shy of the school record held by all-time great Larry Fitzgerald (who had 92 in 2003). Boyd led the ACC and ranked seventh nationally with 7.6 receptions per game. Boyd compiled 13 career 100-yard receiving games, second at Pitt only to Larry Fitzgerald (who had 14 from 2002-03).
- As a sophomore (2014), finished the season with 78 catches for 1,261 yards (16.2 avg.) and eight touchdowns. Earned second-team All-America accolades from SI.com as an all-purpose player and was a third-team

All-America pick by Phil Steele as a receiver. Named first team All-ACC as a receiver and second team All-ACC as a return specialist. Became the first player in ACC history to compile 1,000 receiving yards in both his freshman and sophomore seasons. Totaled six 100-yard receiving games on the year. Ranked second in the ACC and 17th nationally with an average of 97.0 receiving yards per game. Led the ACC and ranked 10th nationally with a 27.6-yard kickoff return average (16 for 442 yards). Ranked second in the ACC and 21st nationally with a 10.1-yard punt return average (16 for 162 yards).

- As a freshman (2013), was the nation's most productive freshman receiver, compiling 85 catches for 1,174 yards and seven touchdowns. Set Pittsburgh freshman records for receptions and yards, eclipsing marks held by Larry Fitzgerald. Had five 100-yard receiving games. Also set the Atlantic Coast Conference record for receptions as a freshman. Selected second-team All-ACC by the league's media.
- · Majored in communications at Pittsburgh.

#### **PERSONAL:**

- Attended Clairton (Pa.) High School where he finished career ranking among the most productive performers in Western Pennsylvania annals. Played multiple positions including running back, wide receiver, quarterback, defensive back and punt returner.
- Set a career record for touchdowns (117) in the 10-county Western Pennsylvania Interscholastic Athletic League (WPIAL).
- Rushed for 2,584 yards and 43 touchdowns as a senior.
- Team went 63-1 in high school career, including 48-0 in his three years as a starter.
- · Also lettered in basketball.
- · Has a daughter named Taylen.
- Son of Tonya Payne and Brian Boyd.
- Follow Boyd on Instagram at @tylerboyd and on X at @boutdat\_23.
- Born Tyler Alexander Boyd on Nov. 15, 1994 in Clairton, Pa.

						TY	LER	BO	YD'S	GAMI	E-E	Y-G	AM	E					
2016 Cinc	inna	ti Benga	ls		R	ECEIVING				Nov 24		Pit	L	S	5	101	20.2	47	1
Date		Opp.	W/L	P/S	No	Yds	Avg	Lg	TD	Dec 1		NYJ	W	S	5	59	11.8	17t	1
Sept 11	@	NYJ	W	р	2	24	12.0	14	0	Dec 8	@	Cle	L	S	5	75	15.0	21	0
Sept 18	@	Pit	L	р	6	78	13.0	29	0	Dec 15		NE	L	р	3	26	8.7	16	0
Sept 25		Den	L	р	3	18	6.0	9	0	Dec 22	@	Mia	L	S	9	128	14.2	34t	2
Sept 29		Mia	W	р	1	10	10.0	10	0	Dec 29		Cle	W	S	5	59	11.8	22	0
Oct 9	@	Dal	L	р	3	33	11.0	20	0	Totals			2-14	16/15	90	1046	11.6	47	5
Oct 16	@	NE	L	р	4	79	19.8	30	0										
Oct 23		Cle	W	р	1	3	3.0	3	0	2020 Cin	cinna					RECEIVING			
Oct 30		Was	T	р	5	38	7.6	9	0	Date		Opp.	W/L	P/S	No	Yds	Avg	Lg	TD
Nov 14	@	NYG	L	p	2	12	6.0	11	0	Sept 13	_	LAC	L	S	4	33	8.3	11	0
Nov 20		Buf	L	р	6	54	9.0	13	1	Sept 17	@	Cle	L	S	7	72	10.3	17	1
Nov 27	@	Bal	L	p	5	62	12.4	22	0	Sept 27	@	Phi	T	p	10	125	12.5	25	0
Dec 4	_	Phi	W	S	4	66	16.5	29	0	Oct 4		Jax	W	S	7	90	12.9	20	0
Dec 11	@	Cle	W	p	6	49	8.2	11	0	Oct 11	@	Bal	L	S	4	42	10.5	14	0
Dec 18	_	Pit	L	р	2	13	6.5	8	0	Oct 18	@	Ind	L	S	5	54	10.8	23	0
Dec 24	@	Hou	L	p	2	25	12.5	21	0	Oct 25		Cle	L	p	11	101	9.2	16	1
Jan 1		Bal	W	S	2	39	19.5	26	0	Nov 1		Ten	W	p	6	67	11.2	18	1
Totals			6-9-1	16/2	54	603	11.2	30	1	Nov 15	@	Pit	L	S	6	41	6.8	20	0
2047 01	der	ii Dan	lo.			ECEIVINO				Nov 22 Nov 29	@	Was NYG	L	S	9	85 15	9.4	14	0
2017 Cinc	inna	•		D/C		ECEIVING	A	1	TD		@		L	S		15 72	5.0	9	0
Date Sopt 10		Opp.	W/L	P/S	No 1	Yds	Avg	Lg 11	TD	Dec 6	@	Mia Dal	L L	p	1 5	72 43	72.0	72t	1
Sept 10		Bal	L	P	7	11	11.0	11	0	Dec 13		Dai Pit	W	p			8.6	21	0
Sept 14	@	Hou	L	IA	4	4.4	44.0	4.4	^	Dec 21	@		W	р	0	0	-	-	U
Sept 24	@	GB	L	S	1	11 15	11.0	11	0	Dec 27 Jan 3	@	Hou Bal	VV	IA	1	1	1.0	1	0
Oct 1 Oct 8	w	Cle Buf	W	p	2 2	15 6	7.5 3.0	9 5	0	Totals		Dal	3-11-1	p 15/8	79	841	1.0 10.6	72t	4
Oct 22	@	Pit	VV L	p IA	2	0	3.0	Э	U	Totals			3-11-1	13/0	19	041	10.0	121	4
Oct 22	w	Ind	W	IA						2021 Cin	cinna	ti Bonga	de			RECEIVING			
Nov 5	@		VV L	IA IA						Date	CIIIIa	и венуа Орр.	W/L	P/S	No .	Yds	Avg	۱a	TD
Nov 12	@	Jax Ten	L	IA IA						Sept 12		Min	W	<b>Р/3</b>	3	32	10.7	<b>Lg</b> 18	0
Nov 12 Nov 19	@	Den	W	D IA	1	5	5.0	5	0	Sept 12	@	Chi	L	S	7	73	10.7	22	0
Nov 19 Nov 26	w	Cle	W	þ	2	17	8.5	9	1	Sept 19	@	Pit	W	S	4	36	9.0	17t	1
Dec 4		Pit	L VV	p D	2	15	7.5	12	0	Sept 30	<b>w</b>	Jax	W	S	9	118	13.1	33	0
Dec 4 Dec 10		Chi	Ĺ	p D	1	15	15.0	15	0	Oct 10		GB	Ľ	S	4	24	6.0	9	0
Dec 10 Dec 24		Det	W	þ	5	39	7.8	10	0	Oct 10	@	Det	W	р	1	7	7.0	7	0
Dec 24	@	Bal	W	p D	5	91	18.2	49t	1	Oct 17	@	Bal	W	S	4	39	9.8	25	0
Totals	w	Ddl	6-4	10/1	22	225	10.2	49t	2	Oct 24	@	NYJ	L	S	5	69	13.8	21	1
iotais			0-4	10/1	22	223	10.2	431	2	Nov 7	•	Cle	Ĺ	р	1	11	11.0	11	0
2018 Cinc	inna	fi Ronga	le		P	ECEIVING				Nov 21	@	LV	W	p D	6	49	8.2	14	0
Date	,IIIII (	Opp.	W/L	P/S	No	Yds	Avg	Lg	TD	Nov 28	•	Pit	W	p	2	13	6.5	9	0
Sept 9	@	Ind	W	S	3	26	8.7	17	0	Dec 5		LAC	ï	S	5	85	17.0	32	0
Sept 13	0	Bal	W	S	6	91	15.2	27	1	Dec 12		SF	Ĺ	р	4	55	13.8	29	0
Sept 23	@	Car	L	S	6	132	22.0	49	1	Dec 19	@	Den	W	Ś	5	96	19.2	56t	1
Sept 30	@	Atl	W	S	11	100	9.1	13	0	Dec 26		Bal	W	S	3	85	28.3	68t	1
Oct 7	_	Mia	W	S	4	44	11.0	31	0	Jan 2		KC	W	Š	4	36	9.0	17	1
Oct 14		Pit	L	S	7	62	8.9	16	2	Jan 9	@	Cle	L	DNP					
Oct 21	@	KC	Ĺ	S	3	27	9.0	13	0	Totals			10-7	16/10	67	828	12.4	68t	5
Oct 28		ТВ	W	S	9	138	15.3	28	1	Playoffs									
Nov 11		NO	L	S	3	65	21.7	36	0	Date		Орр.	W/L	P/S	No	Yds	Avg	Lg	TD
Nov 18	@	Bal	L	S	4	71	17.8	32	0	Jan 15		LV	W	S	4	26	6.5	10t	1
Nov 25		Cle	L	S	7	85	12.1	28t	1	Jan 22	@	Ten	W	S	2	17	8.5	10	0
Dec 2		Den	L	S	6	97	16.2	23	0	Jan 30	@	KC	W	р	4	19	4.8	9	0
Dec 9	@	LAC	L	S	3	52	17.3	20	0	Feb 13		LAR	L	S	5	48	9.6	16	0
Dec 16		Oak	W	S	4	38	9.5	21	1	Totals			3-1	4/3	15	110	7.3	16	1
Dec 23	@	Cle	L	IA															
Dec 30	@	Pit	L	IR						2022 Cin	cinna					RECEIVING			
Totals			6-8	14/14	76	1028	13.5	49	7	Date		Орр.	W/L	P/S	No	Yds	Avg	Lg	TD
										Sept 11		Pit	L	р	4	33	8.3	22	1
2019 Cinc	inna	ti Benga				ECEIVING				Sept 18	@	Dal	L	p	2	17	8.5	16	0
Date		Орр.	W/L	P/S	No	Yds	Avg	Lg	TD	Sept 25	@	NYJ	W	S	4	105	26.3	56t	1
Sept 8	@	Sea	L	S	8	60	7.5	14	0	Sept 29	_	Mia	W	S	2	47	23.5	43	0
Sept 15		SF	L	S	10	122	12.2	47	0	Oct 9	@	Bal	L	S	3	32	10.7	18	0
Sept 22	@	Buf	L	S	6	68	11.3	26	0	Oct 16	@	NO	W	S	6	66	11.0	21	0
Sept 30	@	Pit	L	S	3	33	11.0	15	0	Oct 23	_	Atl	W	S	8	155	19.4	60t	1
Oct 6		Ari	L	S	10	123	12.3	42t	1	Oct 31	@	Cle	L	S	3	38	12.7	14	1
Oct 13	@	Bal	L	S	3	10	3.3	5	0	Nov 6	_	Car	W	S	5	44	8.8	15	0
Oct 20	_	Jax	L	S	5	55	11.0	19	0	Nov 20	@	Pit 	W	S	2	42	21.0	27	0
Oct 27	@	LAR	L	S	6	65	10.8	22	0	Nov 27	@	Ten	W	S	2	16	8.0	9	0
				_	^	62	10.3	24	0	Dec 4		KC	W	S	4	60	15.0	19	0
Nov 10	_	Bal	L	S	6					I -							10.0	. •	
	@	Bal Oak	L	S S	1	0	0.0	0	0	Dec 4		Cle	W	S	0	0	-	-	0

						TY	LER	BO	/D'S	GAME	-В	Y-G	AM	Ε					
Dec 18	@	ТВ	W	S	5	35	7.0	13	1	I Dec 23	@	Pit	L	S	5	59	11.8	29	0
Dec 24	@	NE	W	S	3	21	7.0	10	0	Dec 31	@	KC	Ĺ	р	2	29	14.5	23	0
Jan 2		Buf	CAN							Jan 7	_	Cle	W	D	1	4	4.0	4	0
Jan 8		Bal	W	S	5	51	10.2	22	0	Totals			9-8	17/14	67	667	10.0	64	2
Totals			12-4	16/14	58	762	13.1	60t	5										
Playoffs										2024 Ten	nesse	e Titans			RE	CEIVING			
Jan 15		Bal	W	S	3	26	8.7	11	0	Date		Opp.	W/L	P/S	No	Yds	Avg	Lg	TD
Jan 22	@	Buf	W	S	1	23	23.0	23	0	Sept 8	@	Chi	L	S	3	18	6.0	11	0
Jan 29	@	KC	L	S	2	40	20.0	24	0	Sept 15		NYJ	L	S	2	26	13.0	17	0
Totals			2-1	3/3	6	89	14.8	24	0	Sept 22		GB	L	р	3	33	11.0	20	0
										Sept 30	@	Mia	W	S	2	31	15.5	27	0
2023 Cin	cinnat	i Benga			RE	CEIVING				Oct 13		Ind	L	S	3	19	6.3	8	0
Date		Орр.	W/L	P/S	No	Yds	Avg	Lg	TD	Oct 20	@	Buf	L	р	5	43	8.6	12	0
Sept 10	@	Cle	L	S	2	10	5.0	6	0	Oct 27	@	Det	L	р	3	14	4.7	5	0
Sept 17		Bal	L	S	6	52	8.7	13	0	Nov 3		NE	W	р	0	0	-	0	0
Sept 25		LAR	W	S	5	39	7.8	12	0	Nov 10	@	LAC	L	S	0	0	-	0	0
Oct 1	@	Ten	L	S	4	26	6.5	9	0	Nov 17		Min	L	S	2	34	17.0	30	0
Oct 8	@	Ari	W	S	6	39	6.5	14	0	Nov 24	@	Hou							
Oct 15		Sea	W	S	7	38	5.4	9	1	Dec 1	@	Was							
Oct 29	@	SF	W	S	3	40	13.3	22	1	Dec 8		Jax							
Nov 5		Buf	W	S	3	56	18.7	32	0	Dec 15		Cin							
Nov 12		Hou	L	S	8	117	14.6	64	0	Dec 22	@	Ind							
Nov 16	@	Bal	L	S	3	22	7.3	13	0	Dec 29	@	Jax							
Nov 26		Pit	L	p	3	23	7.7	10	0	Jan 4/5		Hou							
Dec 4	@	Jax	W	S	5	37	7.4	10	0	Totals			2-8	10/6	23	218	9.5	30	0
Dec 10		Ind	W	p	2	23	11.5	17	0										
Dec 16		Min	W	S	2	53	26.5	44	0										
										I									

				TY	LER B	OYD'S	NFL	STATIS	TICS					
REGU	LAR SEASON				RECI	EIVING				RUSH	IING			
Year	Team	GP	GS	No	Yds	Avg	Lg	TD	Att	Yds	Avg	Lg	TD	
2016	Cincinnati	16	2	54	603	11.2	30	1	4	58	14.5	39	0	
2017	Cincinnati	10	1	22	225	10.2	49t	2	0	0	-	0	0	
2018	Cincinnati	14	14	76	1,028	13.5	49	7	2	3	1.5	5	0	
2019	Cincinnati	16	15	90	1,046	11.6	47	5	4	23	5.8	10	0	
2020	Cincinnati	15	8	79	841	10.6	72t	4	5	49	9.8	25	0	
2021	Cincinnati	16	10	67	828	12.4	68t	5	2	22	11.0	14	0	
2022	Cincinnati	16	14	58	762	13.1	60t	5	0	0	0.0	0	0	
2023	Cincinnati	17	13	67	667	10.0	64	2	2	11	5.5	6	0	
2024	Tennessee	10	6	23	218	9.5	30	0	1	3	3.0	3	0	
NFL T	otals	130	83	536	6,218	11.6	72t	31	20	169	8.5	39	0	
PLAY	OFFS				REC	EIVING				RUSH	ING			
Year	Team	GP	GS	No	Yds	Avg	Lg	TD	Att	Yds	Avg	Lg	TD	
2021	Cincinnati	4	3	15	110	7.3	16	1	1	3	3.0	3	0	
2022	Cincinnati	3	3	6	89	14.8	24	0	0	0		0	0	
NFL T	otals	7	6	21	199	9.5	24	1	1	3	3.0	3	0	

#### Single-Game Highs

Receptions - 11 (Twice, last vs. Cleveland 10/25/20)

Receiving Yards - 155 vs. Atlanta (10/23/22)

Long Reception - 72t at Miami (12/6/20)

Touchdowns - 2 (Twice, last at Miami 12/22/19)

Rushes - 2 (Twice, last vs. Tennessee 11/1/20)

Rushing Yards - 40 at Cleveland (12/11/16)

Longest Rush - 39 at Cleveland (12/11/16)

#### **Additional Statistics**

Misc. Tackles - 1 (2016), 1 (2017), 2 (2018), 3 (2019), 2 (2020),

1 (2021), 1 (2023)

Pass Attempts - 0 for 1 (2018); 1 for 2 (2020); 1 for 1 (2021), 1

for 1 (2022), 0 for 1 (2023)

Fumble Recoveries - 1 (2018), 1 (2021)

#### **Playoff Single-Game Highs**

Receptions - 5 vs. L.A. Rams (2/13/22)

Receiving Yards - 48 vs. L.A. Rams (2/13/22)

Long Reception - 24 at Kansas City (1/29/23)


Touchdowns - 1 vs. Las Vegas (1/15/22)

# 44 MIKE BROWN

SAFETY • 6'1" • 218 LBS

COLLEGE: MIAMI (OHIO) • ACQUIRED: FREE AGENT - 2022
NFL EXPERIENCE (NFL/TITANS): 2/2 • HOMETOWN: GRAND RAPIDS, MICH.

GAMES PLAYED/GAMES STARTED: 22/3 (PLAYOFFS: 0/0)



PRO: The Titans signed Mike Brown from the Cleveland Browns' practice squad late in the 2022 season to add depth on special teams coverage units and in the secondary. Prior to joining the Titans, the 6-foot-1-inch, 218-pounder played in three games as a rookie with the Browns. In 2023, his first full season with the Titans, Brown appeared in nine contests with one start. The Grand Rapids, Mich., native was originally signed as an undrafted free agent by the Minnesota Vikings following the 2022 NFL Draft and also spent time with the Green Bay Packers during his rookie campaign.

#### **TITANS TIDBITS:**

- His best friend and teammate at Grand Rapids Central Catholic (Mich.)
   High School, offensive lineman Jalen Mayfield, was selected by the
   Atlanta Falcons in the third round of the 2021 NFL Draft.
- He chose No. 3 for his college jersey to represent him, his brother and his mother.

#### **CAREER TRANSACTIONS:**

- The Grand Rapids, Mich., native was originally signed by the Minnesota Vikings as a rookie free agent on May 1, 2022.
- · Released by the Vikings on Aug. 30, 2022.
- Signed by the Green Bay Packers to their practice squad on Sept. 14, 2022.
- Released by the Packers from their practice squad on Sept. 22, 2022.
- Signed by the Minnesota Vikings to their practice squad on Oct. 5, 2022.
- Released by the Vikings from their practice squad on Oct. 18, 2022.
- Signed by the Cleveland Browns to their practice squad on Oct. 25, 2022.
- Activated from the practice squad to the Browns active roster standard elevation on Nov. 19. 2022.
- Activated from the practice squad to the Browns active roster standard elevation on Dec. 3, 2022.
- Activated from the practice squad to the Browns active roster standard elevation on Dec. 10, 2022.
- Signed by the Titans to the team's active roster off of the Browns' practice squad on Jan. 2, 2023.

#### **SEASON RECAPS:**

**2024 (10/2 - Tennessee):** Ranks second on the team with seven special teams tackles. Has led or tied for the team lead in special teams tackles three times in 2024 (vs. NYJ, vs. IND, vs. MIN).

- At Chicago (9/8), saw action as a reserve on special teams and posted a tackle on coverage units.
- Against N.Y. Jets (9/15), tied for the team lead with a career-best two special teams tackles.
- Against Green Bay (9/22), saw action as a reserve on special teams.
- At Miami (9/30), played as a reserve on special teams.
- Against Indianapolis (10/13), led the team with two special teams tackles on coverage units.
- At Buffalo (10/20), played as a reserve at safety and recorded a tackle.
   Notched a special teams tackle on coverage units.
- At Detroit (10/27), collected a special teams tackle on coverage units.
- Against New England (11/3), saw signicant action as a reserve at safety after Quandre Diggs left the game in the second quarter with an injury and totaled a then career-high seven tackles, a pass defensed and a quarterback pressure. Broke up a deep pass intended for Hunter Henry along the sideline in the extra session.
- At L.A. Chargers (11/10), started at safety and finished second on the

squad with a career-high eight tackles.

• Against Minnesota (11/17), started at safety and two tackles. Tied for the team lead with a special teams stop on coverage units.

**2023 (9/1 - Tennessee):** Played in a career-high nine games with a start at safety and collected seven tackles, a quarterback pressure and a pass defensed. Placed on injured reserve on Sept. 26 and missed six games before being designated to return on Nov. 18. Was inactive for two contests. Made his first career NFL start against Seattle (12/24/23).

- Against L.A. Chargers (9/17), played as a reserve at safety and collected a pass defensed. Halted a Chargers' drive by defending a pass intended for Keenan Allen on third-and-seven in the fourth quarter.
- At Jacksonville (11/19), returned to the lineup as a reserve at safety and recorded a career-best two tackles.
- Against Seattle (12/24), made his first career NFL start at safety and produced a career-best four tackles with a quarterback pressure. Stuffed Kenneth Walker III for no gain on a rush off right tackle in the third quarter.

2022 (3/0 - Cleveland; 0/0 - Tennessee): Signed by the Titans from the Cleveland Browns' practice squad prior to the regular season finale. Was inactive in his only contest as a member of the Titans. Saw action as a reserve in three games with the Browns and collected a special teams tackle. Spent one week on the Green Bay Packers' practice squad, two weeks on the Minnesota Vikings' practice squad and six weeks on the Browns' practice squad throughout the season.

#### **COLLEGE:**

- Appeared in 54 games at Miami (Ohio) and registered 197 total tackles,
   passes defensed, four interceptions, 3.5 sacks, a forced fumble and two fumble recoveries.
- As a redshirt senior (2021), started 13 games and recorded 66 tackles,
   2.5 sacks, a forced fumble, a fumble recovery and a pass defensed and
   5 tackles for loss.
- As a senior (2020), started three games in a COVID-19 pandemicshortened season and registered 13 tackles with a sack.
- As a junior (2019), started all 14 games and posted three interceptions with two of them returned for touchdowns. Tied for the most interception return touchdowns in the nation. Notched 56 total tackles, with a season-high seven in both the lowa and Northern Illinois games. Named one of team's Defensive Skill Players of the Year and was also selected Academic All-MAC.
- As a sophomore (2018), played in all 12 games with nine starts and collected 58 tackles, three tackles for loss and one interception.
- As a freshman (2017), appeared in all 12 games and totaled four tackles on the season.
- Majored in sport leadership and management at Miami (Ohio).

#### PERSONAL

- Attended Grand Rapids Catholic Central (Mich.) High School.
- As a senior (2016), was a team captain and earned first-team all-state while leading his team to a state championship. Was named to the West Michigan Dream Team.
- Follow Brown on Instagram at @\_mymike and on X at @mymike\_.
- Born Michael Curtis Brown II on April 7, 1999 in Grand Rapids, Mich.

									MI	K	= [:	3R	20	N	//	ľ	<b>S</b> 1	Ш	ANS	GA	M	Ε. :	Y-	G/	AI	ΛE											
2023 Tei	nessee	Titans	3																2024 T	nnessee '	Titans	3															
Date	Opp	W/L	P/S	Tot S	iolo A	sst	Sk	- Yds	QBP	TFL	Int-	Yds -	TD I	PD	FF	FR-	Yds	SpT	Date	Opp	W/L	P/S	Tot S	olo A	sst	Sk	- Yds	QBP	TFL	Int-	Yds -	-TD	PD	FF F	R-Y	ds S	рT
Sept 10	@ NO	L	р	0	0	0	0.0	0.0	0	0	0	0	0	0	0	0	0	0	Sept 8	@ Chi	L	р	0	0	0	0.0	0.0	0	0	0	0	0	0	0	0	0	1
Sept 17	LAC	W	р	0	0	0	0.0	0.0	0	0	0	0	0	1	0	0	0	0	Sept 15	NYJ	L	D.	0	0	0	0.0	0.0	0	0	0	0	0	0	0	0	0	2
Sept 24	@ Cle	L	р	0	0	0	0.0	0.0	0	0	0	0	0	0	0	0	0	0	Sept 22	GB	L	D	0	0	0	0.0	0.0	0	0	0	0	0	0	0	0	0	0
Oct 1	Cin	W	ΙŔ																Sept 30		W	p	0	0	0	0.0	0.0	0	0	0	0	0	0	0	0	0	0
Oct 8	@ Ind	L	IR																Oct 13	Ind	L	D.	0	0	0	0.0	0.0	0	0	0	0	0	0	0	0	0	2
Oct 15	Bal	L	IR																Oct 20	@ Buf	L	p	1	0	1	0.0	0.0	0	0	0	0	0	0	0	0	0	1
Oct 29	Atl	W	IR																Oct 27	@ Det	L	D.	0	0	0	0.0	0.0	0	0	0	0	0	0	0	0	0	1
Nov 2	@ Pit	L	IR																Nov 3	NE	W	D	7	3	4	0.0	0.0	1	0	0	0	0	1	0	0	0	0
Nov 12	@ TB	L	IR																Nov 10	@ LAC	L	Ś	8	5	3	0.0	0.0	0	0	0	0	0	0	0	0	0	0
Nov 19	@ Jax	L	р	2	1	1	0.0	0.0	0	0	0	0	0	0	0	0	0	0	Nov 17	Min	L	S	2	1	1	0.0	0.0	0	0	0	0	0	0	0	0	0	1
Nov 26	Car	W	p	0	0	0	0.0	0.0	0	0	0	0	0	0	0	0	0	0	Nov 24	@ Hou																	
Dec 3	Ind	L	p	0	0	0	0.0	0.0	0	0	0	0	0	0	0	0	0	0	Dec 1	@ Was																	
Dec 11	@ Mia	W	ΙÀ																Dec 8	Jax																	
Dec 17	Hou	L	IA																Dec 15	Cin																	
Dec 24	Sea	L	S	4	3	1	0.0	0.0	1	0	0	0	0	0	0	0	0	0	Dec 22	@ Ind																	
Dec 31	@ Hou	L	р	1	1	0	0.0	0.0	0	0	0	0	0	0	0	0	0	0	Dec 29	@ Jax																	
Jan 7	Jax	W	р	0	0	0	0.0	0.0	0	0	0	0	0	0	0	0	0	0	Jan 4/5																		
Totals		6-11	9/1	7	5	2	0	0	1	0	0	0	0	1	0	0	0	0	Totals		2-8	10/2	18	9	9	0	0	1	0	0	0	0	1	0	0	0	8
																							-			-		-	•	•	•	Ť		-		-	
																			-																		

					MII	KE B	ROV	NN'S	NF	L ST	ATIS	STIC	S						
REGU	LAR SEASON			TAC	KLES						INT	ERCE	PTIO	NS		FUN	/IBLE	S	
Year	Team	GP	GS	Tot	Solo	Asst	Sk	Yds	QBP	TFL	No	Yds	Lg	TD	PD	FF	FR	Yds	SpT
2022	CLE/TEN	3	0	0	0	0	0.0	0.0	0	0	0	0	0	0	0	0	0	0	1
2023	Tennessee	9	1	7	5	2	0.0	0.0	1	0	0	0	0	0	1	0	0	0	0
2024	Tennessee	10	2	18	9	9	0.0	0.0	1	0	0	0	0	0	1	0	0	0	8
NFL T	otals	22	3	25	14	11	0.0	0.0	2	0	0	0	0	0	2	0	0	0	9

Single-Game Highs
Tackles - 8 at L.A. Chargers (11/10/24)
Passes Defensed - 1 (Twice, vs. New England 11/3/24)
Quarterback Pressures - 1 (Twice, vs. New England 11/3/24)
Special Teams Tackles - 2 (Twice, last vs. Indianapolis (10/13/24)


# 29 JARVIS BROWNLEE JR.

CORNERBACK • 5'10" • 194 LBS

COLLEGE: LOUISVILLE • ACQUIRED: FIFTH ROUND - 2024

NFL EXPERIENCE: ROOKIE • HOMETOWN: MIAMI GARDENS, FLA.

GAMES PLAYED/GAMES STARTED: 10/7 (PLAYOFFS: 0/0)



**PRO:** The Titans selected Jarvis Brownlee Jr. in the fifth round (146th overall) of the 2024 NFL Draft. The 5-foot-10-inch, 194-pounder is an aggressive and quick-footed cornerback known for pressing receivers at the line of scrimmage and having an ultra-competitive demeanor. The Miami, Fla., native was a two-year starter at Louisville and totaled 21 passes defensed, including three interceptions, during his final two collegiate campaigns.

#### **CAREER HIGHLIGHTS:**

- During his final two seasons, Brownlee recorded 21 passes defensed in 24 games.
- In 2022, Brownlee recorded career highs in tackles (66), tackles for loss (2.5) and passes defensed (14). Also tied his career high with two interceptions.
- In 2020, Brownlee recorded an interception and returned it 70 yards for a touchdown.

#### **TITANS TIDBITS:**

- In the summer of 2023, Brownlee did an internship serving kids with disabilities. He is looking forward to continuing this work.
- Brownlee is a huge animal lover. At one point he had a gecko as well as a bearded dragon. He has dreams of being able to own a lion.

#### CAREER TRANSACTIONS:

 The Miami, Fla., native was selected by the Titans in the fifth round (146th overall) of the 2024 NFL Draft.

#### **SEASON RECAPS:**

**2024 (10/7 - Tennessee):** Ranks second on the team with five passes defensed. Has led the team in passes defensed twice in 2024 (vs. IND, at BUF). Made his NFL debut at Chicago (9/8/24).

- At Chicago (9/8), saw action as a reserve at cornerback in his first career NFL contest and posted two tackles, including a stop for loss. Stuffed D'Andre Swift for a three-yard loss on a rush off right end in the second quarter.
- Against N.Y. Jets (9/15), played as a reserve at cornerback and collected a tackle. Notched a special teams stop on coverage units.
- Against Green Bay (9/22), saw significant action as a reserve at cornerback and notched two tackles, including a stop for loss and a quarterback pressure. Stuffed Emanuel Wilson for a five-yard loss on a rush off left guard in the third quarter.
- At Miami (9/30), made his first career NFL start at cornerback and totaled a career-best five tackles. Helped limit the Dolphins to 78 net passing yards.
- Against Indianapolis (10/13), started at cornerback and registered two tackles with a team-best two passes defensed. Broke up a pass intended for Alec Pierce in the second quarter. Ended a Colts' drive by stuffing Adonai Mitchell for no gain on a third-and-10 pass in the second stanza.
   Forced the Colts to settle for a field goal by defending a third-and-three pass intended for Josh Downs late in the first half.
- At Buffalo (10/20), started at cornerback and recorded six tackles with a team-high two passes defensed. Broke up a pass intended for Dalton Kincaid in the third quarter. Defended a pass intended for Keon Coleman near the end zone in the final stanza.
- At Detroit (10/27), started at cornerback and amassed five tackles, including a stop for loss. Teamed with Arden Key to stuff Sam LaPorta for a one-yard loss on a short pass in the second quarter.
- Against New England (11/3), started at cornerback and finished second on the squad with seven tackles to go along with a pass defensed.

- At L.A. Chargers (11/10), started at corneback and posted five tackles, including a stop for loss. Combined with Jeffery Simmons to stonewall J.K. Dobbins for a two-yard loss on a short pass in the third stanza.
- Against Minnesota (11/17), started at cornerback and tallied two tackles to go along with a quarterback pressure.

#### **COLLEGE:**

- Brownlee began his career at Florida State where he spent three seasons before transferring to Louisville for his two final seasons. In five seasons (2019-23), he appeared in 48 games with 37 starts and tallied 174 tackles, 7.5 tackles for loss, one sack, six interceptions, 28 passes defensed, one forced fumble and one fumble recovery.
- **AS A SENIOR (2023),** played in 11 games with nine starts at Louisville and recorded 28 tackles, one tackle for loss, one interception and one fumble recovery. Missed three games with a foot injury.
- At Indiana (9/16), recorded four tackles and a pass breakup.
- Against Boston College (9/23), notched a season-best five tackles.
- At NC State (9/29), totaled two tackles including a tackle for loss.
- Against Notre Dame (10/7), tied his season high with five tackles and recovered a key fumble.
- Against Kentucky (11/25), had three tackles and a critical fourth-quarter interception.
- Against Florida State (12/2), had five tackles and one pass breakup in the ACC Championship game.
- **AS A JUNIOR (2022),** started all 13 games at cornerback for Louisville. Finished third on the team with 66 tackles. Had 2.5 tackles for loss, two interceptions, and 12 pass breakups.
- At Central Florida (9/9), had three tackles, one pass breakup and one interception.
- At Virginia (10/8), had six tackles, one pass breakup and one interception.
- Against Wake Forest (10/29), totaled six tackles and one pass breakup.
- Against James Madison (11/5), had three tackles and three pass breakups.
- At Clemson (11/12), recorded eight tackles, one tackle for loss and one pass breakup.
- Against NC State (11/19), tallied career highs with 11 tackles and four pass breakups.
- At Kentucky (11/26), had eight tackles, including 1.5 for loss.
- **AS A SOPHOMORE (2021),** appeared in all 12 games with 11 starts at Florida State and recorded 51 tackles, including two stops for loss, two interceptions, three pass breakups and one forced fumble.
- Against Notre Dame (9/5), had six tackles including combined stop for loss
- At Wake Forest (9/18), tallied four tackles and one pass breakup.
- Against Louisville (9/25), had three tackles including combined stop for loss.
- Against Massachusetts (10/23), recorded three tackles, one interception and one pass breakup. Returned the interception 70 yards for a touchdown.
- Against Miami (Fla.) (11/13), registered a then career-high 10 tackles.
- At Boston College (11/20), recorded six tackles and one pass breakup.
- At Florida (11/27), had six tackles, including a stop for loss, one forced fumble and one interception.

AS A REDSHIRT FRESHMAN (2020), played in eight games with four

starts at Florida State and recorded 26 tackles, including two stops for loss with a sack, one interception and one pass breakup. Was named co-Devaughn Darling Defense Freshman of the Year.

- Against North Carolina (10/17), had four tackles and one sack.
- At Louisville (10/24), tallied two tackles and one pass breakup.
- Against Pittsburgh (11/7), recorded a season-high eight tackles, including one for a loss.
- At North Carolina State (11/14), recorded his first collegiate interception and had two tackles.

**AS A FRESHMAN (2019)**, appeared in four games at Florida State and made one tackle. Redshirted the season.

• Graduated with a degree in sports management/administration from Louisville in December 2023.

#### PERSONAL:

- Attended Miramar (Fla.) High School as a freshman, Hallandale Broward (Fla.) High School as a sophomore and Carol City (Fla.) High School as a junior and senior.
- Was rated as a four-star prospect by Rivals, and a three-star by 247Sports and ESPN. Ranked as nation's 44th-best cornerback and No. 50 overall prospect in Florida.
- As a senior (2018), was part of a defense that recorded five shutouts

and all allowed an average of 9.8 points per game while leading Miami Carol City to a 9-3 record and Regional Semifinal round of FHSAA 6A state playoffs.

- Recorded longest interception return in Traz-Powell Stadium history as a senior, going 108 yards for a touchdown.
- · Also participated in track and field.
- · Enjoys basketball and golf.
- Follow Brownlee on X at @Jarvisbrownlee3 and on Instagram at @Jarvisbrownleejr
- · Son of Erica Taylor and has seven siblings.
- Born Jarvis Jever Brownlee Jr. on July 13, 2001 in Miami, Fla.

			JA	RVI	S BR	ROWI	NLE	E JR	.'S (	OLL	.EG	E ST	ATIS	STIC	S				
SEASC	ON			TAC	KLES						INT	ERCE	PTIO	NS		FUN	/BLE	S	
Year	Team	GP	GS	Tot	Solo	Asst	Sk	Yds	QBP	TFL	No	Yds	Lg	TD	PD	FF	FR	Yds	Blk
2019	Florida State	4	1	1	1	0	0.0	0.0	0	0.0	0	0	Ö	0	0	0	0	0	0
2020	Florida State	8	4	26	17	9	1.0	6.0	0	2.0	1	0	0	0	2	0	0	0	0
2021	Florida State	12	11	51	30	21	0.0	0.0	0	2.0	2	70	70	1	1	1	0	0	0
2022	Louisville	13	13	66	51	15	0.0	0.0	2	2.5	2	4	4	0	14	0	0	0	0
2023	Louisville	11	9	30	16	14	0.0	0.0	0	1.0	1	18	18	0	7	0	1	0	0
Totals		48	38	174	115	59	1.0	6.0	2	7.5	6	92	70	1	24	1	1	0	0

#### Single-Game Highs

Tackles - 11 vs. NC State (11/19/22)

Interceptions - 1 (Six times, last vs. Kentucky 11/25/23)

Sacks - 1 vs. North Carolina (10/17/20)

Passes Defensed - 4 vs. NC State (11/19/22)

Tackles For Loss - 1.5 at Kentucky (11/26/22) Forced Fumble - 1 at Florida (11/27/21) Fumble Recovery - 1 vs. Notre Dame (10/7/23)

								j	A	SV	IS	В	R	0/	N	NL	Ε	E	JR.	S G	A	M	Œ.	B	<b>Y-</b> (	G/	١M	Ε										
2024 Ter	_			T			01	V I.	000		1.4.3	,,,,,,,,,,,,,,,,,,,,,,,,,,,,,,,,,,,,,,						-	Dec 1	@ Was	S																	
Date		W/L	P/S	Tot S	iolo A	Asst			QBP	IFL	Int - Y	Yds -	ו עו	יו טי	ի իլ -	R - Yd	- '		Dec 8	Jax																		
Sept 8	@ Chi	L	р	2	2	0	0.0	0.0	0	1	0	0	0	0	0	0	0	0	Dec 15	Cin																		
Sept 15	NYJ	L	р	1	1	0	0.0	0.0	0	0	0	0	0	0	0	0	0	1	Dec 22	@ Ind																		
Sept 22	GB	L	р	2	2	0	0.0	0.0	1	1	0	0	0	0	0	0	0	0	Dec 29	@ Jax																		
Sept 30	@ Mia	W	S	5	4	1	0.0	0.0	0	0	0	0	0	0	0	0	0	0	Jan 4/5	Hou																		
Oct 13	Ind	L	S	2	2	0	0.0	0.0	0	0	0	0	0	2	0	0	0	0	Totals		2	2-8 1	10/7	37	28	9	0.0	0.0	2	4	0	0	0	5	0	0	0	1
Oct 20	@ Buf	L	S	6	5	1	0.0	0.0	0	0	0	0	0	2	0	0	0	0																				
Oct 27	@ Det	L	S	5	1	4	0.0	0.0	0	1	0	0	0	0	0	0	0	0																				
Nov 3	NE	W	S	7	6	1	0.0	0.0	0	0	0	0	0	1	0	0	0	0																				
Nov 10	@ LAC	L	S	5	4	1	0.0	0.0	0	1	0	0	0	0	0	0	0	0																				
Nov 17	Min	L	S	2	1	1	0.0	0.0	1	0	0	0	0	0	0	0	0	0																				
Nov 24	@ Hou																																					

				JAR	RVIS	BRO	WN	L = =	JR.	S NI	FL S	TAT	ISTI	CS					
REGU	LAR SEASON			TAC	KLES						INT	ERCE	PTIO	NS		FUN	/BLES	S	
Year	Team	GP	GS	Tot	Solo	Asst	Sk	Yds	QBP	TFL	No	Yds	Lg	TD	PD	FF	FR	Yds	SpT
2024	Tennessee	10	7	37	28	9	0.0	0.0	2	4	0	0	0	0	5	0	0	0	1
NFL T	otals	10	7	37	28	9	0.0	0.0	2	4	0	0	0	0	5	0	0	0	1

#### Single-Game Highs

Tackles - 7 vs. New England (11/3/24)

Tackles For Loss - 1 (Four times, last at L.A. Chargers 11/10/24)

Passes Defensed - 2 (Twice, last at Buffalo 10/20/24)

Special Teams Tackles - 1 vs. N.Y. Jets (9/15/24)

# **BIDANIEL BRUNSKILL**

OFFENSIVE LINE • 6'5" • 300 LBS

COLLEGE: SAN DIEGO STATE • ACQUIRED: UNRESTRICTED FREE AGENT (SF) - 2023 NFL EXPERIENCE (NFL/TITANS): 6/2 • HOMETOWN: VALLEY CENTER, CALIF. GAMES PLAYED/GAMES STARTED: 85/59 (PLAYOFFS: 9/3)



PRO: The Titans signed Daniel Brunskill early in the 2023 free agency period to bring toughness, versatility and experience to the offensive front. In his first campaign with the team, he started 14 games at right guard. The 6-foot-5-inch, 300-pounder entered the NFL as an undrafted free agent with the Atlanta Falcons in 2017. After two seasons on Atlanta's practice squad and a stint in the Alliance of American Football, he found a home with the San Francisco 49ers where he appeared in 61 games with 42 starts from 2019-2022. The San Diego State product and former collegiate tight end has shown versatility during his career having started games at all five positions on the offensive front in his first five NFL campaigns.

#### **TITANS TIDBITS:**

- Brunskill went to San Diego State as a walk-on offensive lineman in 2012. He made the switch to tight end for his first three collegiate seasons and earned a scholarship after the spring semester of 2015. After being named honorable-mention All-Mountain West as a tight end during his junior campaign. Brunskill switched back to offensive line for his final season after depth issues cropped up on the Aztecs' offensive front. He started all 14 games at right tackle as a senior and was named second-team All-Mountain West.
- In February of 2020, Brunskill joined current and former NFL players in Budapest, Hungary, where the group conducted two days of free football camps for men, women and children, while additionally hosting community activities. The camps were organized by American Football Without Barriers, a nonprofit foundation that was co-created by former NFL tight end Gary Barnidge. Its mission is to teach American football to those all around the globe.
- As a member of the Alliance of American Football's (AAF) San Diego Fleet in 2019, Brunskill was coached by former NFL head coach Mike Martz.
- · At the conclusion of his first season in Tennessee, Brunskill was voted by the Nashville media as the recipient of the 2023 Eddie George Good Guy award. The honor is given each season to a player who is helpful in the local reporters' coverage of the Titans.

#### **CAREER TRANSACTIONS:**

- · The Valley Center, Calif., native was originally signed by the Atlanta Falcons as a rookie free agent on May 1, 2017.
- · Waived by the Falcons on Sept. 2, 2017 and signed to the team's practice squad a day later.
- Signed by the Falcons to a future's contract on Jan. 15, 2018.
- · Waived by the Falcons on Sept. 1, 2018 and signed to the team's practice squad a day later.
- Released by the Falcons from their practice squad on Jan. 2, 2019.
- Signed by the San Francisco 49ers as a free agent on April 12, 2019.
- Signed by the Titans as an unrestricted free agent on March 20, 2023.

#### **SEASON RECAPS:**

#### 2024 (10/3 - Tennessee):

- At Chicago (9/8), saw action as a reserve on special teams.
- Against N.Y. Jets (9/15), saw action as a reserve on special teams and limited snaps as a jumbo tight end.
- Against Green Bay (9/22), played as a reserve as an extra tight end and on special teams.
- At Miami (9/30), saw action as a reserve as an extra tackle and on special teams.

- Against Indianapolis (10/13), saw action as a reserve as a jumbo tight end and on special teams.
- At Buffalo (10/20), played significant snaps as a reserve at jumbo tight end.
- At Detroit (10/27), saw action as a reserve as a jumbo tight end.
- Against New England (11/3), started at right guard and helped pave the way for Titans' ball carriers to amass 167 yards on the ground.
- At L.A. Chargers (11/10), started at center.
- Against Minnesota (11/17), started at center.

2023 (14/14 - Tennessee): Started 14 games at right guard and helped open holes for Derrick Henry to finish second in the NFL with 1,167 rushing yards. Was inactive for three contests.

- At New Orleans (9/10), started at right guard in his Titans debut.
- Against L.A. Chargers (9/17), started at right guard and was a part of an offensive front that blocked for a unit that amassed 341 total yards, including 141 yards on the ground.
- Against Cincinnati (10/1), started at right guard and was a member of an offensive line that protected for a group that accumulated 400 total yards, including 173 yards on the ground.
- At Indianapolis (10/8), started at right guard and was a part of an offensive line that allowed just one sack on 35 pass attempts.
- · Against Atlanta (10/29), started at right guard and protected for an offensive unit that accumulated 375 total yards, including a 101-yard rushing performance by Derrick Henry. Help give rookie quarterback Will Levis time to amass 238 passing yards with four touchdown tosses in his first career start.
- Against Indianapolis (12/3), started at right guard and helped open holes for Titans' ball carriers to gain 177 yards on the ground, including 102 yards and two rushing scores from Derrick Henry.
- At Miami (12/11), started at right guard and protected for an offense that amassed a season-best 403 total yards, including a career-high 327 passing yards for Will Levis.

2022 (14/2, 3/0 - San Francisco): Saw action in 14 games with two starts. Started games at right and left guard. Was inactive for the first three games of the season. Appeared as a reserve in all three postseason games.

- Against Miami (12/4), started at right guard and helped open holes for 49ers' rushers to gain 121 rushing yards.
- Against Arizona (1/8), started at left guard in the regular season finale and blocked for a rushing attack that accumulated 169 yards and two scores on the ground.

2021 (17/17, 3/3 - San Francisco): Started all 17 regular season games and all three postseason games at right guard.

- · Against Atlanta (12/19), started at right guard and was a part of an offensive front that allowed zero sacks and blocked for ball carriers to gain 162 rushing yards.
- At Dallas (1/16), started at right guard and was a member of an offensive line that did not allow a sack and opened holes for 169 rushing yards in an NFL Wild Card matchup, marking the first time since 2003 that the 49ers' offensive line did not allow a sack in a postseason game.
- At L.A. Rams (1/30), part of an offensive unit that did not allow a sack in the NFC Championship Game, marking the second time this postseason and first time a team has allowed zero sacks in two-or-more postseason games in the same postseason since the 2018 New England Patriots.

2020 (16/16 - San Francisco): Started all 16 games for the first time in

his career. Made eight starts at right guard and eight starts at center.

- Against L.A. Rams (10/18), blocked for the team to rush for 122 yards and did not allow a sack on 33 pass attempts.
- Against Buffalo (12/7), part of an offensive line that did not allow a sack as Nick Mullens threw for 316 yards.

**2019 (14/7, 3/0 - San Francisco):** Played in 14 games with seven starts along the offensive line in his first season with the 49ers. Appeared in three postseason games.

- Against Cleveland (10/7), helped the 49ers rush for 275 yards and two touchdowns on 40 carries, the most rushing yards by the team in a single game since 2014.
- Against Carolina (10/27), helped the 49ers rush for 232 yards and five touchdowns on 38 carries. The five rushing touchdowns were the most by the 49ers in a single-game since 1992.
- Against Minnesota (1/11), helped the 49ers offense rush for 186 yards and two touchdowns on 47 carries in the NFC Divisional round. The 47 rushing attempts are the most in a postseason game in franchise history and the 186 rushing yards are the fifth-most in a postseason game in franchise history.

**2019 (San Diego Fleet - AAF):** Signed with San Diego of the Alliance of American Football and started eight games at tackle for the Fleet.

2018 (0/0 - Atlanta): Spent the entire season on the team's practice squad.

2017 (0/0 - Atlanta): Spent the entire season on the team's practice squad.

#### **COLLEGE:**

- Appeared in 54 games with 32 starts at San Diego State. Switched from tight end to offensive line prior to his senior season. Finished his career with 15 receptions for 143 yards and three touchdowns.
- At San Diego State, Brunskill was on the Wuerffel Trophy watch list which goes to the athlete who does the most community service, among other attributes. He was also chosen as a Burlsworth nominee which is given to the best college walk-on.
- As a senior (2016), earned second-team All-Mountain West honors after starting all 14 games at right tackle. Was named the team's

offensive lineman of the year and was one of two players to win the team's President's Award (highest standard of athletic and academic excellence).

- As a junior (2015), started all 14 games at tight end and recorded 10 receptions for 112 yds with two receiving scores. Was selected honorable-mention All-Mountain West by the league's media and head coaches.
- As a sophomore (2014), saw action in all 13 games with four starts and posted five catches for 31 yards with a touchdown.
- As a redshirt freshman (2013), played in all 13 games mainly as the blocking tight end.
- · Redshirted in 2012.
- · Majored in civil engineering at San Diego State.

#### **PERSONAL:**

- Attended Valley Center (Calif.) High School where he was a two-year letterwinner.
- As a senior (2011), named a team captain and was selected first-team all-CIF, first-team All-Valley League, first-team All-North County and second-team All-State.
- Also played volleyball, lacrosse and was on the wrestling team.
- Follow Brunskill on Instagram at @dan\_skill.94.
- Born Daniel Zachary Brunskill on Jan. 27, 1994 in San Diego, Calif.

#### DANIEL BRUNSKILL'S NFL STATISTICS

#### GP GS Year Team 2019 San Francisco 14 7 2020 San Francisco 16 16 2021 San Francisco 17 17 2022 San Francisco 2 14 14 2023 Tennessee 14 2024 Tennessee 10 3 **NFL Totals** 85 59 **PLAYOFFS** Year Team **GP** GS 2019 San Francisco 3 0 San Francisco 2021 3 3 San Francisco 2022 0 **NFL Totals**

#### Starts Breakdown:


**REGULAR SEASON** 

2019 - RT 4, LT 1, RG 2; 2020 - RG 8, C 8; 2021 - RG 17 (Playoffs - RG 3); 2022 - RG 1, LG 1; 2023 - RG 14; 2024 - RG 1, C 2

# **65 LOGAN BRUSS**

GUARD • 6'5" • 317 LBS

COLLEGE: WISCONSIN • ACQUIRED: WAIVERS (LAR) - 2024 NFL EXPERIENCE (NFL/TITANS): 2/1 • HOMETOWN: KIMBERLY, WIS. GAMES PLAYED/GAMES STARTED: 9/3 (PLAYOFFS: 0/0)



PRO: The Titans acquired Logan Bruss off waivers from the Los Angeles Rams midway through the 2024 regular season to add depth and experience to the interior of the offensive line. The Wisconsin product originally entered the NFL as a third-round pick of the Rams in 2022 and spent his entire rookie campaign on injured reserve. The 6-foot-5-inch, 317-pounder spent his second season on the Rams' practice squad before seeing action in eight games with three starts for the club earlier in 2024.

#### **TITANS TIDBITS:**

• Logan has a twin brother, Tyler.

#### **CAREER TRANSACTIONS:**

- The Kimberly, Wis., native was selected by the Los Angeles Rams in the third round (104th overall) of the 2022 NFL Draft.
- Waived by the Rams on Aug. 29, 2023 and signed to the team's practice squad a day later.
- Signed by the Rams to a future's contract on Jan. 15, 2024.
- · Waived by the Rams on Nov. 11, 2024.
- · Claimed off waivers by the Titans on Nov. 12, 2024.

#### **SEASON RECAPS:**

**2024 (8/3 - L.A. Rams; 1/0 - Tennessee):** Saw action in eight games with three starts at left guard for the Rams.

 Against Minnesota (11/17), made his Titans debut as a reserve on special teams.

2023 (0/0, 0/0 - L.A. Rams): Spent the entire campaign on the Rams' practice squad.

**2022 (0/0 - L.A. Rams):** Placed on injured reserve on Aug. 30 and missed his entire rookie season.

#### COLLEGE:

- Played four seasons at Wisconsin (2018-2021) appearing in 41 games with 34 starts, including 25 starts at right tackle and six at right guard.
   Was a four-time Academic All-Big Ten selection.
- As a senior (2021), named consensus All-Big Ten second team after starting nine games at right tackle and helping pave the way for the second-best rushing offense in the Big Ten.
- As a junior (2020), selected consensus All-Big Ten third team after playing in all six games. Started the season opener at right tackle before starting five straight games at right guard.
- As a sophomore (2019), saw action in 13 games with 12 starts at right tackle and one start at right guard.
- As a redshirt freshman (2018), played in all 13 games with six starts, including the final three games of season at right tackle. Started three games as a blocking tight end.
- As a true freshman (2017), redshirted.
- Graduated with a degree in industrial engineering from Wisconsin.

#### PERSONAL:

- Attended Kimberly (Wis.) High School and was a unanimous first-team all-state selection as a junior and senior. Was also a two-time all-state selection by the Wisconson Football Coaches Association.
- Was a three-star recruit coming out of high school according to ESPN, Rivals, Scout and 247 Sports.
- · Was a finalist for the Joe Thomas Award presented to the state's top

senior offensive lineman. Additionally, was the FOX Valley Association North Division's Offensive Lineman of the Year as a junior and senior.

- · Selected second team all-conference as a sophomore.
- Was a three-year letter winner in track, earning all-conference honors in the discus and also played basketball.
- Was an honor roll student that received an Academic All-State selection.
- Son of Patrick and Jennifer Bruss.
- Follow Bruss on Instagram and X at @LoganBruss.
- Born Logan Bruss on Oct. 6, 1998 in Kimberly, Wis.

#### **LOGAN BRUSS' NFL STATISTICS**

REGU	LAR SEASON		
Year	Team	GP	GS
2022	L.A. Rams	Injured	Reserve
2023	L.A. Rams	0	0
2024	L.A. Rams	8	3
2024	Tennessee	1	0
NEL T	otale	Q	3

#### Starts Breakdown:

2024 - LG 3

# **36 JULIUS CHESTNUT**

RUNNING BACK • 5'11" • 228 LBS

COLLEGE: SACRED HEART • ACQUIRED: FREE AGENT - 2022

NFL EXPERIENCE (NFL/TITANS): 3/3 • HOMETOWN: BOWIE, MD.

GAMES PLAYED/GAMES STARTED: 19/0 (PLAYOFFS: 0/0)



PRO: The Titans signed Julius Chestnut as an undrafted free agent following the 2022 NFL Draft to provide depth to the running back rotation. The 5-foot-11-inch, 228-pounder possesses excellent play strength as a bigger-bodied running back and also adds value on special teams. In 2023, he appeared in the first three games of the season before suffering a season-ending injury. He appeared in six games as a rookie in 2022, recording nine rushing attempts for 12 yards, three receptions for 41 yards while returning 10 kickoffs for 215 yards. The Bowie, Md., native logged 593 carries for 3,467 yards (5.8-yard avg.) and 29 touchdowns over four seasons at Sacred Heart (2018-21).

#### **CAREER HIGHLIGHTS:**

- As a rookie in 2022, Chestnut saw action in six contests and rushed nine times for 12 yards, caught three passes for 41 yards and returned 10 kickoffs for 215 yards.
- In 2021, Chestnut averaged 205.2 all-purpose yards per contest, which ranked first in the FCS.
- As a sophomore in 2019, Chestnut set career-highs with 293 carries for 1,495 yards and 11 touchdowns. His 1,495 rushing yards were the second-most in program history and third-most in the nation.

#### **TITANS TIDBITS:**

- While at Sacred Heart, Chestnut interned for the school's athletic department and assisted with statistical analysis, marketing, and ticket sales.
- His father, Keith, owns a landscaping company. Throughout high school and college summer breaks, Chestnut would wake up at 5 a.m. to help load trucks and lay mulch.
- Despite having the opportunity to enter the transfer portal and play for a larger program, Chestnut chose to remain at FCS-level Sacred Heart because of his relationships at the school and within the program. "Everybody thinks about it," Chestnut said. "But I was like, why would I leave a place where people love me and care about me? If I left, would I get the same love that I get here? I don't think so. The coaches care about me and I care about them, as well. I've made a lot of good friends here, met a lot of good people, and there are a lot of connections I can make in the outside world from here. So I was like, no no way I can do that."
- In 2022, Chestnut became the second player from Sacred Heart University to appear in an NFL game, joining former Bills defensive back Jon Corto (2008-10).

#### CAREER TRANSACTIONS:

- The Bowie, Md., native was signed by the Titans as an undrafted free agent on May 13, 2022.
- Waived by the Titans on Oct. 1, 2022 and signed to the team's practice squad two days later.
- Activated from the practice squad to the active roster standard elevation on Dec. 3, 2022.
- Activated from the practice squad to the active roster standard elevation on Dec. 10, 2022
- Signed by the Titans to their active roster from the practice squad on Dec. 17, 2022.

#### **SEASON RECAPS:**

#### 2024 (10/0):

• At Chicago (9/8), played as a reserve on special teams and collected a fumble recovery on coverage units. Gave the Titans great field position by pouncing on a Bears fumble at the Chicago 32-yard line during a

kickoff return late in the first quarter.

- Against N.Y. Jets (9/15), saw action as a reserve on special teams.
- Against Green Bay (9/22), played as a reserve on special teams.
- At Miami (9/30), saw action as a reserve on special teams.
- Against Indianapolis (10/13), played as a reserve at running back and rushed once for two yards.
- At Buffalo (10/20), saw action as a reserve at running back and rushed three times for a career-best 15 yards. Snared a nine-yard catch out of the backfield.
- At Detroit (10/27), played as a reserve at running back and rushed a career-best seven times for a career-high 32 yards.
- Against New England (11/3), saw action as a reserve at running back and carried the ball five times for 22 yards.
- At L.A. Chargers (11/10), played as a reserve on special teams.
   Returned two kickoffs for 60 yards, including a long return of 32 yards.
- Against Minnesota (11/17), saw action as a reserve on special teams and returned one kickoff for 23 yards.

**2023 (3/0):** Saw action as a reserve in the first three games and collected two special teams stops. Placed on injured reserve on Sept. 26 and missed the final 14 games of the regular season. Led the team in special teams tackles once in 2023 (vs. LAC).

- At New Orleans (9/10), saw action as a reserve at running back and on special teams.
- Against L.A. Chargers (9/17), led the team with two special teams tackles on coverage units.
- At Cleveland (9/24), saw limited action on special teams before leaving the game with an injury in the first quarter.

**2022 (6/0):** Saw action in six games as a reserve at running back during his rookie campaign. Rushed nine times for 12 yards and caught three passes for 41 yards. Returned 10 kickoffs for 215 yards. Was inactive for the first three games of the season. Spent eight contests on the team's practice squad. Played in his first career NFL contest at Philadelphia (12/4/22).

- At Philadelphia (12/4), made his NFL debut as a reserve at running back and on special teams. Carried the ball fives times for 13 yards.
- Against Jacksonville (12/11), played as a reserve at running back and caught two passes for eight yards out of the backfield. Returned two kickoffs for 53 yards with a long return of 33 yards.
- Against Houston (12/24), returned four kickoffs for 85 yards.
- Against Dallas (12/29), played as a reserve at running back and rushed four times for minus one yard. Hauled in a reception for 33 yards. Returned one kickoff for 25 yards. Set up the Titans' first field goal with a 33-yard gain on a screen pass in the second quarter.
- At Jacksonville (1/7), saw action on special teams and returned two kickoffs for 46 yards.

#### COLLEGE:

- Appeared in 32 games over four seasons at Sacred Heart (2018-21) and logged 593 carries for 3,467 yards (5.8-yard avg.), including a careerlong 86-yard carry, with 29 touchdowns. Made 28 receptions for 412 yards (14.7-yard avg.) and five scores. Added 10 kick returns for 108 yards and two punt returns for 10 yards.
- As a senior (2021), played in five games and posted 91 rushes for 542 yards (6.0-yard avg.) and three touchdowns. Recorded a season-long rush of 39 yards. Caught two passes for 15 yards.
- · As a junior (2020), appeared in four games and rushed 93 times for

717 yards (7.7-yard avg.) and eight scores. Posted a season-long rush of 69 yards and averaged 205.2 all-purpose yards per contest which led the FCS. Added eight catches for 171 yards and three touchdowns including a career-long 60-yard reception. Earned first-team All-American recognition by AP and FCS. Named Northeast Conference Offensive Player of the Year.

- As a sophomore (2019), saw action in 12 games and set career-highs with 293 carries for 1,495 yards and 11 touchdowns. His 1,495 rushing yards were the second-most in program history and third-most in the nation. Logged a career-long 86-yard rush. Also caught a career-high 14 passes for a career-best 179 yards and two scores and added two punt returns for 10 yards. Earned third-team All-American recognition by AP and first-team All-NEC honors. Recorded 100-yard rushing games in nine contests.
- As a freshman (2018), played in 11 games and rushed 116 times for 713 yards with seven touchdowns. Rushed for a season-long gain of 75 yards.
   Made four catches for 47 yards and added 10 kick returns for 108 yards including a long of 29 yards. Also made six tackles and one forced fumble on defense. Named the NEC Offensive Rookie of the Year
- Graduated from Sacred Heart in May 2022 with a degree in economics.

- ball 133 times for 817 yards and 13 touchdowns as a senior.
- · Son of Nichelle and Keith Chestnut.
- · Has one older sister, Torri.
- Follow Chestnut on Instagram at @j.chestnut7 and on X at @juliuschestnut.

• Attended Archbishop Spalding (Md.) High School where he carried the

• Born Julius Chestnut on Oct. 26, 2000 in Bowie, Md.

#### PERSONAL:

								J	JLI	US	C	HES	T	NU.	"S (	A	M	E-	BY-	GA	ME	Ξ								
2022 Ter	nnes	see Tita	ans			RUS	SHING				R	ECEIVI	NG		I 2024	Tenr	nes	see Tit	ans			RU	SHING				R	ECEIVII	NG	
Date		Орр	W/L	P/S	Att	Yds	Avg	Lg	TD	No	Yds	Avg	Lg	TD	Date			Орр	W/L	P/S	Att		Avg	Lq	TD	No	Yds	Avg		TD
Sept 11		NYG	L	IA											Sept	8	@	Chi	L	р	0	0		0	0	0	0	-	0	0
Sept 19	@	Buf	L	IA											Sept	15		NYJ	L	p p	0	0	-	0	0	0	0	-	0	0
Sept 25		LV	W	IA											Sept	22		GB	L	p	0	0	-	0	0	0	0	-	0	0
Oct 2	@	Ind	W	PS											Sept	30	@	Mia	W	p	0	0	-	0	0	0	0	-	0	0
Oct 9	@	Was	W	PS											Oct '	3		Ind	L	p	1	2	2.0	2	0	0	0	-	0	0
Oct 23		Ind	W	PS											Oct 2	.0	@	Buf	L	p	3	15	5.0	8	0	1	9	9.0	9	0
Oct 30	@	Hou	W	PS											Oct 2	7	@	Det	L	p	7	32	4.6	9	0	0	0	-	0	0
Nov 6	@	KC	L	PS											Nov	3		NE	W	p	5	22	4.4	12	0	0	0	-	0	0
Nov 13		Den	W	PS											Nov	10	@	LAC	L	p	0	0	-	0	0	0	0	-	0	0
Nov 17	@	GB	W	PS											Nov	17		Min	L	р	0	0	-	0	0	0	0	-	0	0
Nov 27		Cin	L	PS											Nov	24	@	Hou												
Dec 4	@	Phi	L	p	5	13	2.6	5	0	0	0	-	0	0	Dec	1	@	Was												
Dec 11		Jax	L	p	0	0	-	0	0	2	8	4.0	4	0	Dec	3		Jax												
Dec 18	@	LAC	L	p	0	0	-	0	0	0	0	-	0	0	Dec	15		Cin												
Dec 24		Hou	L	p	0	0	-	0	0	0	0	-	0	0	Dec	22	@	Ind												
Dec 29		Dal	L	p	4	-1	-0.3	1	0	1	33	33.0	33	0	Dec	29	@	Jax												
Jan 7	@	Jax	L	р	0	0	-	0	0	0	0	-	0	0	Jan 4	/5		Hou												
Totals			7-10	6/0	9	12	1.3	5	0	3	41	13.7	33	0	Tota	S			2-8	10/0	16	71	4.4	12	0	1	9	9.0	9	0
2023 Ter	nnes	see Tita	ans			RUS	SHING				R	ECEIVI	NG																	
Date		Opp	W/L	P/S	Att	Yds	Avg	Lg	TD	No	Yds	Avg	Lg	TD	1															
Sept 10	@	NO	L	p	0	0	-	0	0	0	0	-	0	0	1															
Sept 17		LAC	W	p	0	0	-	0	0	0	0	-	0	0																
Sept 24	@	Cle	L	p	0	0	-	0	0	0	0	-	0	0																
Oct 1		Cin				laced or	n injure	d rese		_																				
Totals			1-2	3/0	0	0	-	0	0	0	0	-	0	0																
															I															

				JULIU	S CHE	STNU	T'S N	FL STA	TISTIC	S				
REGU	LAR SEASON				RUSH	HING				RECE	EIVING			
Year	Team	GP	GS	No	Yds	Avg	Lg	TD	Att	Yds	Avg	Lg	TD	
2022	Tennessee	6	0	9	12	1.3	5	0	3	41	13.7	33	0	
2023	Tennessee	3	0	0	0	-	0	0	0	0	-	0	0	
2024	Tennessee	10	0	16	71	4.4	12	0	1	9	9.0	9	0	
NFL To	otals	19	0	25	83	3.3	12	0	4	50	12.5	33	0	

REGU	LAR SEASON		Pί	JNT RET	URNS			KIC	CKOFF RE	ETURNS			
Year	Team	No	FC	Yds	Avg	Lg	TD	No	Yds	Avg	Lg	TD	
2022	Tennessee	0	0	0	-	0	0	10	215	21.5	33	0	
2024	Tennessee	0	0	0	-	0	0	3	83	27.7	32	0	
NFL T	otals	0	0	0	_	0	0	13	298	22.9	33	0	

#### Single-Game Highs

Rushes - 7 at Detroit (10/27/24)

Rushing Yards - 32 at Detroit (10/27/24)

Long Rush - 12 vs. New England (11/3/24)

Receptions - 2 vs. Jacksonville (12/11/22)

Receiving Yards - 33 vs. Dallas (12/29/22)

Long Reception - 33 vs. Dallas (12/29/22)

Kickoff Returns - 4 vs. Houston (12/24/22)

Kickoff Return Yards - 85 vs. Houston (12/24/22)

Long Kickoff Return - 33 vs. Jacksonville (12/11/22)

#### **Additional Statistics**

Special Teams Tackles - 2 (2023)

Special Teams Fumble Recoveries - 1 (2024)


# 91 KEONDRE COBURN

DEFENSIVE LINEMAN • 6'2" • 332 LBS

COLLEGE: TEXAS • ACQUIRED: FREE AGENT - 2023

NFL EXPERIENCE (NFL/TITANS): 2/2 • HOMETOWN: HOUSTON, TEXAS

GAMES PLAYED/GAMES STARTED: 13/1 (PLAYOFFS: 0/0)



**PRO:** The Titans signed Keondre Coburn late in the 2023 campaign to add depth and experience to the defensive front. With five games of NFL experience entering 2024, he has tallied eight total tackles, three quarterback pressures and one tackle for loss. The 6-foot-2-inch, 332-pounder was originally drafted by the Kansas City Chiefs in 2023 and appeared in one game with the club. The University of Texas product has also spent time with the Denver Broncos.

#### **CAREER HIGHLIGHTS:**

- Played in the final four games of the 2023 season with the Titans and recorded a single-game high of four tackles at Houston (12/31/23).
- At Texas, was named second-team All-Big 12 by the league's coaches and the Associated Press in 2022.

#### **TITANS TIDBITS:**

- Coburn's daughter was born just days before he was drafted by the Kansas City Chiefs in 2023.
- Coburn's hidden talents include singing, dancing and playing board and video games.
- Coburn's go-to karaoke song is "Candy Rain" by Soul For Real and his favorite games are Uno, Monopoly and Connect 4.

#### **CAREER TRANSACTIONS:**

- The Houston, Texas, native was originally selected by the Kansas City Chiefs in the sixth round (194th overall) of the 2023 NFL Draft.
- Waived by the Chiefs on Oct. 19, 2023.
- Claimed off waivers by the Denver Broncos on Oct. 20, 2023.
- Waived by the Broncos on Nov. 14, 2023.
- Signed by the Chiefs to their practice squad on Nov. 16, 2023.
- Signed by the Titans to their active roster from the Chiefs' practice squad on Dec. 13, 2023.

#### **SEASON RECAPS:**

#### 2024 (8/1 - Tennessee):

- At Chicago (9/8), played as a reserve on the defensive front and posted a tackle and a quarterback pressure. Created the initial pressure allowing Sebastian Joseph-Day to drop Caleb Williams for a 19-yard sack in the opening quarter.
- Against N.Y. Jets (9/15), saw action as a reserve on the defensive front.
- Against Green Bay (9/22), played as a reserve at nose tackle and notched a tackle. Combined with Ernest Jones IV to stuff Chris Brooks for no gain on a rush up the middle late in the fourth quarter.
- At Miami (9/30), made his first career NFL start at defensive tackle but left the game early in the first quarter with an injury.
- · Against Indianapolis (10/13), was inactive.
- At Buffalo (10/20), was inactive.
- At Detroit (10/27), played as a reserve on the defensive front.
- Against New England (11/3), saw limited action as a reserve on the defensive front.
- At L.A. Chargers (11/10), played as a reserve on the defensive front and posted a tackle.
- Against Minnesota (11/17), saw limited snaps as a reserve on the defensive line and tallied a tackle.

**2023 (1/0 - Kansas City; 0/0 - Denver; 4/0 - Tennessee):** Played as a reserve in four games with the Titans and registered seven tackles with three quarterback pressures. Saw action as a reserve in one contest with the Chiefs and collected a tackle for loss. Was inactive for five games with

the Chiefs and spent four contests on the Chiefs' practice squad. Was inactive for three games with the Broncos. Made his NFL debut against Detroit (9/7/23).

- Against Houston (12/17), made his Titans debut as a reserve at defensive tackle and tallied a tackle to go along with a quarterback pressure.
- Against Seattle (12/24), saw action as a reserve on the defensive front and produced a tackle with a quarterback pressure.
- At Houston (12/31), played as a reserve at defensive tackle and recorded a career-high four tackles with a quarterback pressure. Teamed with Azeez Al-Shaair to stop Dameon Pierce for no gain on a rush off right tackle in the second quarter. Combined with Harold Landry III to stuff Pierce for a one-yard loss on a rush up the middle in the fourth quarter.
- Against Jacksonville (1/7), saw action as a reserve on the defensive front and collected a tackle.

#### **COLLEGE:**

- Was a five-year defensive lineman who played in 51 career games with 45 starts at Texas and was named second-team All-Big 12 by the league's coaches and the Associated Press in 2022.
- As a senior (2022), played in 13 games with 12 starts and totaled 28 tackles, three tackles for loss, 1.5 sacks, a forced fumble and two quarterback hurries. Selected second-team All-Big 12 by both the Big 12 Conference head coaches and the Associated Press. Was tabbed honorable mention Big 12 Defensive Lineman of the Year by the league's
- As a junior (2021), saw action in all 12 games with 11 starts and registered 15 tackles, two tackles for loss, a sack, a quarterback hurry and collected his first career blocked kick. Earned All-Big 12 honorable mention.
- As a sophomore (2020), started all 10 games and logged 25 tackles,
   4.5 tackles for loss, a sack, two pass breakups and a quarterback hurry.
   Earned All-Big 12 honorable mention.
- As a redshirt freshman (2019), played in all 13 games with 12 starts and made 26 tackles, including 18 solo stops, 4.5 tackles for loss, two sacks and a forced fumble.
- As a freshman (2018), played in three games to maintain a redshirt and collected two tackles.
- · Majored in sport management at Texas.

#### **PERSONAL:**

- Attended Westfield (Texas) High School where he was an All-American and three-time all-district honoree.
- Played in the 2018 Under Armour All-America Game and earned Defensive Player of the Year honors from the Touchdown Club of Houston in 2017.
- Named District 16-6A Defensive MVP and first-team all-district. Named first-team "Tops in Texas," and chosen to the 2017 Super Team by Dave Campbell's Texas Football.
- Named first-team All-State by the TWSA and honorable mention All-State by the Associated Press in 2017 after recording 56 tackles, including 20 tackles for loss, 7.5 sacks, two forced fumbles, four pressures and two passes batted down as a senior.
- Tabbed honorable mention 6A All-State by the Texas Sports Writers Association, first-team All-District 16-6A, first-team All-Greater Houston by the Houston Chronicle in 2016. Helped Westfield to a 10-4 overall record, including a 7-0 district mark, a district title, and an appearance in 6A Division II state quarterfinals in 2016.

- Unanimously chosen Defensive Newcomer of the Year in District 16-5A in 2015. Collected 26 tackles, two tackles for loss, a sack and five pressures as a sophomore. Helped Westfield to a 10-2 overall record, including a 6-1 district mark, a share of the district title, and an appearance in the 6A Division II area playoffs.
- Transferred to Westfield after playing his freshman season at Oak Ridge.
- Son of Andre Coburn and Jemimah Allen.
- Siblings are Tre, Andre, Jordan, Klee, Sequoia, Arin and Sanaiya.
- Follow Coburn on Instagram at @thekeondre99.
- Born Keondre Coburn on May 23, 2000 in Los Angeles, Calif.

									K	EC	N	D	R	K	CC	) E	3L	JR	ľS (	AN	Ε	<b>B</b>	Y-C	A	M	E											
2023 Kar	nsas City	/ Chief	fs																2024 Te	nnessee	Titans	6															
Date	Орр	W/L	P/S	Tot S	Solo A	sst	Sk	- Yds	QBP	TFL	Int-	Yds -	TD F	D F	FF	R-۱	/ds	SpT	Date	Орр	W/L	P/S	Tot S	olo A	Asst	Sk	- Yds	QBP	TFL	Int-	Yds -	TD I	PD I	FF F	R - Yo	ds S	pΤ
Sep 7	Det	L	р	1	1	0	0.0	0.0	0	1	0	0	0	0	0	0	0	0	Sept 8	@ Chi	L	p	1	0	1	0.0	0.0	1	0	0	0	0	0	0	0	0	0
Totals		0-1	1/0	1	1	0	0.0	0.0	0	1	0	0	0	0	0	0	0	0	Sept 15	NYJ	L	p	0	0	0	0.0	0.0	0	0	0	0	0	0	0	0	0	0
																			Sept 22	GB	L	p	1	0	1	0.0	0.0	0	0	0	0	0	0	0	0	0	0
2023 Ter	nessee	Titans	i																Sept 30	@ Mia	W	S	0	0	0	0.0	0.0	0	0	0	0	0	0	0	0	0	0
Date	Орр	W/L	P/S	Tot S	Solo A	sst	Sk	- Yds	QBP	TFL	Int-	Yds -	TD F	D F	FF	R-۱	/ds	SpT	Oct 13	Ind	L	IA															
Dec 17	Hou	L	р	1	0	1	0.0	0.0	1	0	0	0	0	0	0	0	0	0	Oct 20	@ Buf	L	IA															
Dec 24	Sea	L	р	1	0	1	0.0	0.0	1	0	0	0	0	0	0	0	0	0	Oct 27	@ Det	L	р	0	0	0	0.0	0.0	0	0	0	0	0	0	0	0	0	0
Dec 31	@ Hou	L	p	4	2	2	0.0	0.0	1	0	0	0	0	0	0	0	0	0	Nov 3	NE	W	p	0	0	0	0.0	0.0	0	0	0	0	0	0	0	0	0	0
Jan 7	Jax	W	p	1	0	1	0.0	0.0	0	0	0	0	0	0	0	0	0	0	Nov 10	@ LAC	L	p	1	1	0	0.0	0.0	0	0	0	0	0	0	0	0	0	0
Totals		1-3	4/0	7	2	5	0.0	0.0	3	0	0	0	0	0	0	0	0	0	Nov 17	Min	L	p	1	1	0	0.0	0.0	0	0	0	0	0	0	0	0	0	0
																			Nov 24	@ Hou																	
																			Dec 1	@ Was																	
																			Dec 8	Jax																	
																			Dec 15	Cin																	
																			Dec 22	@ Ind																	
																			Dec 29	@ Jax																	
																			Jan 4/5	Hou																	
																			Totals		2-8	8/1	4	2	2	0.0	0.0	1	0	0	0	0	0	0	0	0	0

				K	EON	DRE	CO	BUR	N'S	NFL	STA	TIS	rics						
REGUI	LAR SEASON	J		TAC	KLES						INT	ERCE	PTIOI	NS		FUN	/IBLES	S	
Year	Team	GP	GS	Tot	Solo	Asst	Sk	Yds	QBP	TFL	No	Yds	Lg	TD	PD	FF	FR	Yds	SpT
2023	KC/TEN	5	0	8	3	5	0.0	0.0	3	1	0	0	0	0	0	0	0	0	0
2024	Tennessee	8	1	4	2	2	0.0	0.0	1	0	0	0	0	0	0	0	0	0	0
NFL To	otals	13	1	12	5	7	0.0	0.0	4	1	0	0	0	0	0	0	0	0	0

#### **Single-Game Highs**

Tackles - 4 at Houston (12/31/23) Tackles For Loss - 1 vs. Detroit (9/7/23) Quarterback Pressures - 1 (Four times, last at Chicago 9/8/24)

## 45 MORGAN COX

LONG SNAPPER • 6'4" • 233 LBS

COLLEGE: TENNESSEE • ACQUIRED: UNRESTRICTED FREE AGENT (BAL) - 2021 NFL EXPERIENCE (NFL/TITANS): 15/4 • HOMETOWN: COLLIERVILLE, TENN. GAMES PLAYED/GAMES STARTED: 226/0 (PLAYOFFS: 11/0)





**SUPER BOWL: 2012** 



PRO BOWL: 2015, 2016, 2019, 2020, 2022



CAPTAIN: 2023, 2024

PRO: The Titans signed unrestricted free agent Morgan Cox during the 2021 offseason to add a veteran presence and experience to the long snapping position. In his first 14 NFL seasons, the 6-foot-4-inch, 233-pounder appeared in 216 regular season games, including all 17 games with the Titans in 2021, 2022 and 2023. The University of Tennessee product is widely considered one of the best at his position in the NFL and has been selected to five Pro Bowls, four as a member of the Baltimore Ravens and one in 2022 with the Titans. The Collierville, Tenn., native was originally signed as a rookie free agent by the Ravens following the 2010 NFL Draft.

#### **CAREER HIGHLIGHTS:**

- Cox, a five-time Pro Bowler, spent his first 11 NFL seasons (2010-20) with the Baltimore Ravens and appeared in 165 games and 10 postseason contests with the club.
- In 2011, Cox earned the Ravens' Ed Block Courage Award after returning from a significant injury suffered in 2010.

#### TITANS TIDBITS:

- March 7, 2013 was proclaimed "Morgan Cox Day" in his hometown of Collierville. Tenn.
- Cox played an integral part in the Baltimore Ravens' social justice initiatives. In 2018, he participated in the announcement of the HVAC donation from the Players' Social Justice Fund at Lakewood Elementary in Baltimore. In 2017, Cox took part in a police ride along with law enforcement officials in West Baltimore to meet with local youth and discuss topics surrounding social justice.
- Cox was an integral figure in the AFC Pro Bowl team's Kick-Tac-Toe victory at the 2023 Pro Bowl. He nailed all three targets from distance to win the competition for his team.
- Cox's wife, Lauren, is an actress and has appeared in Baltimore filmed TV shows "House of Cards" and "Veep" and on the drama "To-Do."
- Cox served as his high school's newspaper sports editor his final two years at Evangelical Christian High School in Memphis.

#### **CAREER TRANSACTIONS:**

- The Collierville, Tenn., native was originally signed by the Baltimore Ravens as a rookie free agent on May 6, 2010.
- Signed by the Titans as an unrestricted free agent on March 19, 2021.

#### **SEASON RECAPS:**

**2024 (10/0 - Tennessee):** Has led the team in special teams tackles once in 2024 (at MIA). Selected as a team captain by his teammates.

- At Chicago (9/8), saw action as the long snapper.
- Against N.Y. Jets (9/15), played as a reserve at long snapper.
- Against Green Bay (9/22), saw action as a reserve at long snapper.
- At Miami (9/30), served as the team's long snapper and executed the snaps for Nick Folk's five field goals and two extra point makes. Led the team with a special teams stop on coverage units.
- Against Indianapolis (10/13), saw action as a reserve as the long snapper.
- At Buffalo (10/20), played as a reserve at long snapper and posted a special teams tackle.
- At Detroit (10/27), served as the team's long snapper.
- Against New England (11/3), executed all of his snaps, including for Nick

Folk's 25-yard game-winning field goal in overtime.

- At L.A. Chargers (11/10), saw action as the team's long snapper.
- Against Minnesota (11/17), served as the team's long snapper.

**2023 (17/0 - Tennessee):** Appeared in all 17 games for the third consecutive season with the Titans and posted a special teams stop. Helped Nick Folk set a career-high with 96.7 percent accuracy on field goals which led the NFL in 2023. Assisted Ryan Stonehouse in averaging a league-high 53.1 yards per punt in 2023. Selected as a captain by his teammates. Played in his 200th career regular season game at New Orleans (9/10/23).

- At New Orleans (9/10), served as the team's long snapper in his 200th career regular season contest.
- Against L.A. Chargers (9/17), executed all of his snaps, including for Nick Folk's 41-yard game-winning field goal in overtime.
- At Pittsburgh (11/2), executed all of his snaps, including for Nick Folk's record-breaking 36-yard field goal in the first quarter which set a new NFL mark for the most consecutive field goals made under 40 yards (71).
- Against Carolina (11/26), executed all of his snaps, including for Nick Folk's 53-yard field goal just before halftime.
- Against Houston (12/17), saw action as a reserve at long snapper and tallied a special teams stop on coverage units.

**2022 (17/0 - Tennessee):** Named to his fifth career Pro Bowl after playing in all 17 games as the long snapper. Collected a special teams stop.

- Against Indianapolis (10/23), executed all of his snaps, including on all four of Randy Bullock's field goals.
- At Houston (10/30), served as the team's long snapper appearing in his 200th combined regular season (189) and postseason (11) game.
- Against Houston (12/24), saw action as a reserve at long snapper and registered a special teams tackle on coverage units.

**2021 (17/0, 1/0 - Tennessee):** Saw action in all 17 games at long snapper in his first season with the Titans. Registered a special teams tackle. Played as a reserve in the postseason contest.

- Against Arizona (9/12), made his Titans debut handling snapping duties.
- At Seattle (9/19), served as the team's long snapper and produced the snap for Randy Bullock's game-winning 36-yard field goal in overtime.
- At Indianapolis (10/31), saw action as the team's long snapper and executed the snap for Randy Bullock's game-winning 44-yard field goal in overtime.
- Against New Orleans (11/14), saw action as a reserve at long snapper in his 175th career regular season contest.
- At New England (11/28), saw action at long snapper and collected a special teams tackle on coverage units.
- Against San Francisco (12/23), saw action as the team's long snapper and executed the snap for Randy Bullock's game-winning 44-yard field goal
- Against Miami (1/2), served as the team's long snapper and executed the snaps for Randy Bullock's two field goals and four extra point makes.
- Against Cincinnati (1/22), played as a reserve at long snapper in his 11th career postseason contest.

2020 (15/0, 2/0 - Baltimore): Earned his fourth career Pro Bowl selection,

helped Justin Tucker record his fifth consecutive season with at least 130 points, tying the NFL record of consecutive seasons with 130-plus points. Tucker connected on 26 of 29 field goals (89.7 percent) and was 52 of 53 on extra points (98.1 percent). Also snapped on all 51 of Sam Koch's 51 punts, who produced a 44.5 gross average and 42.5 net average. Koch was the NFL's only punter to place at least 20 punts (22) inside in the 20-yard line and have no more than one touchback.

- At Cleveland (12/14), snapped to holder Sam Koch on Justin Tucker's 55-yard game-winning field goal with two seconds remaining to give Baltimore a 45-42 lead in the victory.
- At Tennessee (1/10), snapped for Justin Tucker who drilled two of three field goals, including a 51-yarder to give Baltimore a 20-13 lead in the fourth quarter.

**2019 (16/0, 1/0 - Baltimore):** Selected to his third career Pro Bowl. Saw action in all 16 games and helped Justin Tucker record his fourth consecutive season scoring 141 points, connecting on 28 of 29 field goal attempts and 57 of 59 extra points. The Ravens produced the NFL's No. 1 scoring offense (33.2 ppg) and set a franchise record for points (531).

- Against Arizona (9/15), snapped for Justin Tucker to connect on all three field goal attempts, hitting from 33, 28 and 51 yards in the 23-17 win.
- At Pittsburgh (10/6), snapped for Justin Tucker, who kicked a 46-yard field goal in overtime to seal the Ravens' victory in the 26-23 win.
- Against Cincinnati (10/13), snapped for Justin Tucker, who booted a 40-yard field goal to become the fastest kicker in NFL history (118 games) to score 1,000 career points in the 23-17 victory.
- Against San Francisco (12/1), snapped for Justin Tucker, who nailed a 49-yard boot that marked his second game-winning field goal of the season.

**2018** (16/0, 1/0 - Baltimore): Played in all 16 games and snapped on 65 punts, 36 extra points and 39 field goal attempts, helping the Ravens once again produce one of the NFL's top kicking units with Sam Koch and Justin Tucker. Also posted a special teams tackle.

- Against Buffalo (9/9), snapped on two made field goals from Justin Tucker and helped Sam Koch register five punts for 257 yards (51.4 gross avg.), including three punts inside the 20, in the 47-3 season-opening win.
- Against Denver (9/23), snapped on each of Justin Tucker's two 52-yard field goals in the 27-14 win, which gave Tucker six-career games with multiple 50-plus-yard field goals, the most in NFL history.
- At L.A. Chargers (12/22), snapped on three made field goals, including a season-long-tying 56-yarder from Justin Tucker. Recorded a special teams tackle in the victory.

**2017 (16/0 - Baltimore):** Appeared in all 16 games. Snapped on punts and kicks, helping Sam Koch place a franchise-record and NFL-best 40 punts inside the 20-yard line and Justin Tucker make 34 of 37 field goals (91.9 percent), tying his franchise record of 141 points.

- At Cincinnati (9/10), snapped on two made field goals from Justin Tucker and helped Sam Koch register six punts for 250 yards (41.3 gross avg), including two punts inside the 20-yard line, in the 20-0 seasonopening victory.
- Against Chicago (10/15), handled snapping duties, helping Justin Tucker connect on three field goals and Sam Koch boot seven punts for 386 yards (55.0 avg.).
- At Minnesota (10/22), snapped on three made field goals, including a season-long 57-yarder from Justin Tucker. Added a special teams tackle on coverage.
- At Green Bay (11/19), served as the long snapper and helped Sam Koch place five of seven punts inside the 20, in a shutout victory.
- At Cleveland (12/17), handled snapping duties, helping Sam Koch place four punts inside the 20-yard line, including three punts inside the five-yard line.

**2016 (16/0 - Baltimore):** Earned his second straight Pro Bowl nod after handling all snapping duties and helping Justin Tucker score a franchise record 141 points by connecting on 37 of 38 field goal attempts (lone miss was a block), including 10 of 10 from 50-plus yards. Helped Tucker earn a second Pro Bowl invitation and become a unanimous first-team All-Pro selection.

 Against Cincinnati (11/27), snapped on four made field goals from Justin Tucker, who became the first kicker in NFL history to make three field goals of 50-plus yards in the first half of a game. • Against Philadelphia (12/18), appeared in his 100th career game.

**2015** (16/0 - Baltimore): Named to his first career Pro Bowl after snapping on 74 punts, 29 extra points and 40 field goal attempts. Helped Sam Koch earn first career Pro Bowl invite with 46.7 gross and 42.9 net averages.

• At Miami (12/6), snapped on two field goals and an extra point from Justin Tucker, who became the fastest kicker in NFL history to reach the 500-point milestone (60 games).

**2014 (7/0 - Baltimore):** Saw action in the first seven games of the season, snapping on 21 punts, extra points and 18 field goal attempts, before being placed on injured reserve on Oct. 20.

• Against Atlanta (10/19), snapped on punts, field goal attempts and extra points before leaving the game with a knee injury in the 29-7 victory.

**2013 (16/0 - Baltimore):** Played in all 16 games for the third consecutive season and snapped on 91 punts, 41 field goal attempts and 26 extra points. Tied a career high with two special teams stops.

• At Detroit (12/16), snapped on a franchise-record six made field goals, including a franchise record 61-yard game-winner by Justin Tucker, in the 18-16 victory.

**2012 (16/0, 4/0 - Baltimore):** Saw action in all 16 games at long snapper and tied a career-high with two special teams tackles while snapping on 83 punts, 42 extra points and 33 field goal attempts. Played in all four postseason games, snapping on 16 extra points, 22 punts and four field goal attempts in the Ravens' Super Bowl XLVII title run.

• Against Oakland (11/11), snapped on a franchise-record extra points, punts and field goal attempts, and was a part of the successful fake field goal attempt that Sam Koch ran in for a touchdown in the 55-20 win.

**2011 (16/0, 2/0 - Baltimore):** Saw action in all 16 games for the first time in his career and snapped on 73 punts, 40 extra point attempts and 39 field goal attempts. Appeared as a reserve in both postseason contests.

 Against Pittsburgh (9/11), snapped on punts, field goal attempts and extra points, including a fake punt Sam Koch ran in for a two-point conversion.

**2010 (15/0 - Baltimore):** Saw action in 15 games and posted two special teams tackles before being placed on injured reserve on Dec. 29 missing the final regular season game.

- At N.Y. Jets (9/13), snapped on six punts and a field goal attempt in his NFL debut.
- At Cleveland (12/26), snapped on three punts, both extra point attempts and two field goal attempts after significantly injuring his knee in the second quarter.

#### COLLEGE:

- $\bullet$  Played 39 games in three seasons as the primary long snapper at Tennessee.
- As a senior (2009), handled deep snapper duties on punts, extra points and field goals, the third consecutive year in which he served that role.
   Often led the charge down field on punts and finished the season with three tackles.
- As a junior (2008), saw action in 12 games. Served as Tennessee's deep snapper for all punts and placements for the second year in a row. Contributed four tackles on special teams, tying for seventh in that category.
- As a sophomore (2007), saw action as the deep snapper in all 14 games and helped placekicker Daniel Lincoln to All-America status and consensus Freshman All-SEC honors.
- In 2006, was a squad member.
- As a true freshman (2005), redshirted.
- Graduated with a degree in accounting from Tennessee.

- Attended Evangelical Christian (Memphis, Tenn.) High School, helping guide the Eagles to a state championship appearance as a senior and the semifinal game as a junior.
- As a senior, played center and long snapper earning All-State honorable mention and the Memphis Commercial Appeal Best of Preps Award.
- Began his role as the deep snapper during his junior season of high

#### school.

- Played on the defensive and offensive lines as freshman and sophomore.
- Follow Cox on X and Instagram at @morgancox46.
- Born Morgan Cox on April 26, 1986 in Collierville, Tenn.

### **MORGAN COX'S NFL STATISTICS**

REGU	LAR SEASON				
				SpT	
Year	Team	GP	GS	Tackles	
2010	Baltimore	15	0	1	
2011	Baltimore	16	0	0	
2012	Baltimore	16	0	2	
2013	Baltimore	16	0	2	
2014	Baltimore	7	0	0	
2015	Baltimore	16	0	0	
2016	Baltimore	16	0	2	
2017	Baltimore	16	0	1	
2018	Baltimore	16	0	1	
2019	Baltimore	16	0	0	
2020	Baltimore	15	0	2	
2021	Tennessee	17	0	1	
2022	Tennessee	17	0	1	
2023	Tennessee	17	0	1	
2024	Tennessee	10	0	2	
NFL T	otals	226	0	16	

#### **PLAYOFFS**

				SpT	
Year	Team	GP	GS	Tackles	
2011	Baltimore	2	0	0	
2012	Baltimore	4	0	0	
2018	Baltimore	1	0	0	
2019	Baltimore	1	0	0	
2020	Baltimore	2	0	0	
2021	Tennessee	1	0	0	
NFL T	otals	11	0	0	

### **Additional Statistics**

Fumble Recovery - 1 (2013)

## **6 NICK FOLK**

KICKER • 6'1" • 225 LBS

**COLLEGE: ARIZONA • ACQUIRED: TRADE (NE) - 2023** 

NFL EXPERIENCE (NFL/TITANS): 17/2 • HOMETOWN: SHERMAN OAKS, CALIF.

GAMES PLAYED/GAMES STARTED: 238/0 (PLAYOFFS: 6/0)





**PRO BOWL: 2007** 

PRO: The Titans acquired Nick Folk prior to the start of the 2023 regular season to add stability and veteran experience to the kicking game. During the 2023 season, Folk led the NFL with a career best 96.7 percent accuracy on field goals while connecting on 29 of 30 attempts. He also set a new NFL record with an ongoing streak of 78 consecutive field goals made under 40 yards. Prior to arriving in Tennessee, the 6-foot-1-inch, 225-pounder appeared in 211 games over 15 seasons with the Dallas Cowboys (2007-09), N.Y. Jets (2010-16), Tampa Bay Buccaneers (2017) and New England Patriots (2019-22). The University of Arizona product became the 35th NFL player to reach 300 career field goals and he holds the NFL record with 64 consecutive regular season field goals made under 50 yards.

#### CAREER HIGHLIGHTS:

- Enters the 2024 season 19th in NFL history with 382 career field goals and ranks third among active kickers.
- In 2023, Folk led the NFL with a career-best 96.7 percent accuracy on field goals which also established a new franchise record for a single season.
- Is one of six NFL players to have at least five seasons with 30 field goals.
- Enters the 2024 season with a streak of 78 straight field goals made under 40 yards which is an NFL record.
- Holds the NFL record with 64 consecutive regular season field goals made under 50 yards.

#### **TITANS TIDBITS:**

- Folk is a dual citizen of both the United States and Germany.
- Folk's mother is a direct descendant of William Bradford, an original Mayflower passenger and governor of Plymouth Colony.
- The Children's Tumor Foundation has a special place in Folk's heart. His cousin, Blake, has neurofibromatosis (NF), a genetic disorder that causes tumors to grow on nerves throughout the body. The term NF represents three distinct disorders: NF1, NF2 and schwannomatosis. For Blake, his NF impacts him most where his optic nerves cross in his brain. He currently has five brain tumors. Though NF affects over 2.5 million people worldwide, it is still relatively unknown in the general public. The Children's Tumor Foundation's MAKE NF VISIBLE campaign brings awareness and inclusion to all NF patients. Those with visible signs of NF struggle to be seen as more than just their NF, while patients whose NF is invisible struggle to make others understand. MAKE NF VISIBLE is about seeing NF, and seeing the person living with it. Learn more at makenfvisible.org.

#### **CAREER TRANSACTIONS:**

- The Sherman Oaks, Calif., native was originally selected by the Dallas Cowboys in the sixth round (178th overall) of the 2007 NFL Draft.
- · Waived by the Cowboys on Dec. 22, 2009.
- Signed by the N.Y.Jets as a free agent on Feb. 23, 2010.
- Released by the Jets on Feb. 24, 2017.
- Signed by the Tampa Bay Buccaneers as a free agent on March 20, 2017.
- Released by the Buccaneers on Feb. 22, 2018.
- Signed by the New England Patriots as a free agent on Oct. 30, 2019.

- Released by the Patriots on Nov. 29, 2019 and re-signed by the team on Dec. 7, 2019.
- Released by the Patriots on Sept. 5, 2020 and signed to the team's practice squad a day later.
- Activated from the practice squad to the active roster standard elevation on Sept. 12, 2020.
- Signed by the Patriots to their active roster from the practice squad on Sept. 16, 2020.
- Released by the Patriots on Aug. 31, 2021 and signed to the team's practice squad a day later.
- Activated from the practice squad to the active roster standard elevation on Sept. 11, 2021.
- Activated from the practice squad to the active roster standard elevation on Sept. 18, 2021.
- Signed by the Patriots to their active roster from the practice squad on Sept. 21, 2021.
- Traded by the Patriots to the Titans on Aug. 29, 2023 in exchange for a 2025 seventh-round pick.

#### **SEASON RECAPS:**

**2024 (10/0 - Tennessee):** Has made 84 consecutive field goals on attempts from less than 40 yards which is a new NFL record. His 396 career field goals rank 16th in NFL history. Nailed his 393rd career field goal surpassing Stephen Gostkowski (392) for 16th place in NFL history vs. New England (11/3/24). Named AFC Special Teams Player of the Week for Week 4 after a five field goal performance at Miami (9/30/24). Has tied for the team lead in special teams tackles once in 2024 (at LAC).

- At Chicago (9/8), connected on his lone field goal (40) and both extra point chances. Extended the Titans lead to 10-0 with a 40-yard field goal early in the second quarter.
- Against N.Y. Jets (9/15), made good on his lone field goal (41) and both extra point chances. Gave the Titans a 10-7 lead with a 41-yard field goal as time expired in the first half. With his 384th career field goal, he surpassed Nick Lowery (383) for 18th place in NFL history.
- Against Green Bay (9/22), made both of his extra point chances and registered touchbacks on all three of his kickoffs.
- At Miami (9/30), named AFC Special Teams Player of the Week after matching his career high with five field goals (53, 52, 47, 51, 29) and also made both extra points. Established a career high with three field goals of 50-plus yards in the game. Gave the Titans a 3-0 lead with a 53-yard field goal early in the second quarter. Extended the Titans lead to 6-0 with a 52-yard kick midway through the second stanza. Nailed a 47-yard field goal to increase the Titans lead to 9-6 as time expired in the first half. Booted a 51-yard field goal late in the third quarter to give the Titans a 19-6 advantage. Made a 29-yard kick to increase the Titans lead to 22-6 in the final stanza. Nailed his 387th career field goal surpassing David Akers (386) for 17th place in NFL history.
- Against Indianapolis (10/13), connected on his lone field goal (44) and both extra point chances. Gave the Titans a 10-7 lead with a 44-yard field goal in the second quarter.
- At Buffalo (10/20), made good on his lone field goal (25) and only extra point chance. Got the Titans on the scoreboard with a 25-yard field goal in the opening quarter.
- At Detroit (10/27), made both of his extra point chances and registered touchbacks on two of his three kickoffs.

- Against New England (11/3), connected on a pair of field goals (21, 25) and both extra point chances. Evened the score at 10-10 with a 21-yard field goal late in the third quarter. Gave the Titans a 20-17 lead with a 25-yard field goal with 2:32 left to play in the extra session. Registered his 14th career game-winning field goal, including 13 in the regular season and one in the playoffs. It was his second game-winner since joining the Titans in 2023. Increased his current streak to 20 consecutive field goals made since Nov. 12, 2023, which is the fourth-longest streak of his career and tied for the Titans/Oilers franchise record.
- At L.A. Chargers (11/10), connected on one of two field goals (27) and both extra point chances. Posted a special teams stop on coverage units. Cut the Chargers' lead to 13-10 with a 27-yard field goal in the third quarter.
- Against Minnesota (11/17), made good on both field goal attempts (30, 43) and his lone extra point chance. Gave the Titans an early 3-0 lead with a 30-yard field goal in the first quarter. Cut the Vikings' lead to 23-13 with a 43-yard kick early in the final stanza.
- 2023 (17/0 Tennessee): Saw action in all 17 games in his first season with the Titans. Led the NFL with a career-best 96.7 percent accuracy on field goals. His 96.7 percent accuracy on field goals also established a new franchise record for a single season. Connected on 29 of 30 field goals and 28 of 30 extra point chances for 115 points. It was his 11th career 100-point season and his fourth consecutive season reaching that mark. Punted twice for 81 yards. Named AFC Special Teams Player of the Week after nailing the game-winning field goal against the L.A. Chargers (9/17/23).
- At New Orleans (9/10), made his Titans debut and connected on all five of his field goals (50, 27, 31, 45, 29) which tied his career-high mark. Gave the Titans an early 3-0 lead with a 50-yard field goal in the opening quarter. Increased the Titans lead to 6-3 with a 27-yard field goal in the opening stanza. Nailed a 31-yard field goal to give the Titans a 9-6 halftime advantage. Cut the Saints' lead to 16-12 with a 45-yard field goal early in the fourth quarter. Connected on a 29-yard field goal to pull the Titans to within one at 16-15 with 2:20 remaining in the game.
- Against L.A. Chargers (9/17), named AFC Special Teams Player of the Week after making good on both of his field goals (33, 41) and all three extra point chances. Connected on his 13th career game-winning field goal. Cut the Chargers' lead to 14-10 with a 33-yard field goal as time expired in the first half. Nailed the game-winning, 41-yard field goal midway through the overtime session.
- Against Cincinnati (10/1), made good on both field goals (53, 35) and all three extra point tries. Evened the score at 3-3 with a 53-yard field goal in the opening stanza. Increased the Titans' advantage with a 35-yard field goal in the third quarter.
- At Indianapolis (10/8), made good on all three field goal attempts (27, 53, 34) and his lone extra point chance. Gave the Titans an early 3-0 lead with a 27-yard field goal in the opening quarter. Cut the Colts' lead to 10-6 with a 53-yard field goal in the second stanza. Connected on a 34-yard field goal to get the Titans to within a point at 17-16 late in the third quarter.
- In London, against Baltimore (10/15), connected on all three field goals (26, 27, 38) and his lone extra point chance. Evened the score at 3-3 with a 26-yard field goal in the first quarter. Nailed a 27-yard field goal to cut the Ravens' lead to 18-6 in the third quarter. Made it a one-score game with a 38-yard field goal late in the final stanza.
- At Pittsburgh (11/2), connected on all three field goals (36, 26, 48) and his lone extra point try. Registered his 51st career game with three or more field goals. With a 36-yard field goal in the first quarter, set a new NFL record for the most consecutive field goals made under 40 yards. It was his 71st such field goal without a miss, breaking the mark established by Justin Tucker from 2016 to 2020. Nailed a 36-yard field goal as time expired in the first half to give the Titans a 13-10 halftime advantage. Made good on a 48-yard field goal late in the third quarter to give the Titans a 16-13 lead.
- At Tampa Bay (11/12), made good on two of three field goal attempts (38, 27). Gave the Titans an early 3-0 lead with a 38-yard field goal in the opening stanza. Made 20 consecutive field goals as a member of the Titans, which tied for the longest streak in franchise history before missing a 51-yard attempt in the second quarter. Connected on a 27-yard field goal early in the fourth quarter.
- Against Indianapolis (12/3), nailed both field goal attempts (24, 46) and connected on two of three extra point opportunities. Served as the team's punter after Ryan Stonehouse left the game with an injury in the fourth quarter, marking the first time he punted in 16 NFL seasons. Punted twice

- for 81 yards (40.5 avg.) with a long of 41 yards. Gave the Titans a 10-7 lead with a 24-yard field goal late in the opening quarter. Gave the Titans the lead in overtime with a 46-yard field goal.
- At Miami (12/11), connected on both field goals (28, 23) and both extra point chances. Gave the Titans a 10-7 halftime advantage with a 28-yard field goal as time expired in the second quarter. Nailed a 23-yard field goal to give the Titans a 13-10 lead late in the third quarter.
- Against Houston (12/17), made good on his lone field goal (45) and one of two extra point chances. Reached the 100-point mark (103) for the 11th time in his career and for the fourth consecutive season. Increased the Titans lead to 16-9 with a 45-yard field goal in the fourth quarter.
- **2022 (17/0 New England):** Played in all 17 games and made 32 of 37 field goal attempts and 32 of 35 extra point attempts for 128 total points. Kicked five field goals in two games: against Detroit (10/9) and at the N.Y. Jets (10/30). Was AFC Special Teams Player of the Week for his performance against the Jets.
- At Cleveland (10/16), extended his NFL record to 64 straight field goals made under 50 yards with a 19-yard field goal in the first quarter, but the streak ended in the fourth quarter with a 45-yard field goal that was wide right. It was Folk's first miss from inside the 50-yard line since a 45-yard field goal attempt in the 2020 season-opener against Miami on Sept. 13.
- At Buffalo (1/8), made a 24-yard field goal in the third quarter to extend his streak to 60 straight field goals made under 40 yards. His last miss under 40 yards was a 31-yard field goal attempt on Oct. 12, 2017 against New England when he played for Tampa Bay.
- 2021 (17/0, 1/0 New England): Began the season on the practice squad. Was elevated to the active roster for the first two games before being signed to the 53-man roster on Sept. 21. Played in all 17 regular season games and recorded an NFL-leading 150 points (tied with Daniel Carlson of the Raiders). Finished the season 36 of 39 on field goals and 42 of 47 on extra points. His 92.3 conversion rate was the second-highest of his career, behind the 92.9 mark he set in 2020. Had a career-high 36 field goals, which was second in the NFL. Tied the team record for most 50-yard field goals in a season with five 50-yard field goals. Had four or more field goals in a game five times. Became the 35th NFL player to reach 300 career field goals.
- Against Tampa Bay (10/3), set the Patriots team-record with 36 consecutive field goals with a 27-yarder before missing a 56-yarder with under a minute to go in the game, ending his streak. The 36 straight field goals are tied for the sixth-longest streak in NFL history.
- At Houston (10/10), connected on all four field goals in the victory (52, 52, 32 and 21) and earned AFC Special Teams Player of the Week for his performance.
- Against Tennessee (11/28), connected on five of six field goals (22, 37, 44, 28 and 52) and set a career-high with 18 total points.
- 2020 (16/0 New England): Initially began the season on the practice squad before being added to the 53-man roster prior to the season opener. Played in all 16 games and finished the season 26 of 28 on field goals and 30 of 33 on extra points. The 92.9 field goal conversion rate marked the highest percentage of his career and the third-highest in team history. Finished the season with 26 consecutive made field goals. After missing his first two field goals of the season, Folk did not miss, marking the second-longest field goal streak in team history and the longest streak in his career. Became the first kicker in NFL history to kick two gamewinning field goals as time expired in a single season in NFL history. Kicked a 51-yarder at N.Y. Jets (11/9) and a 50-yarder vs. Arizona (11/29) with no time left to win both contests.
- At N.Y. Jets (11/9), lifted the Patriots to a 30-27 win with a 51-yard field as time expired, the longest game-winning field goal as time expired in team history. Went three for three on field goals overall and made all three extra point attempts. Was named AFC Special Teams Player of the Week.
- Against Arizona (11/29), successfully made both extra point attempts and went two for two on field goals, including a game-winning, walk-off 50-yard field goal as time expired in the win. Was named AFC Special Teams Player of the Week.
- **2019** (7/0, 1/0 New England): Appeared in seven regular season games with the Patriots and successfully converted 14 of 17 field goal attempts and all 12 extra point tries. Was released on Nov. 29 and re-signed on Dec. 7. Saw action in the playoff contest and connected on

both field goals and an extra point.

- At Baltimore (11/3), made his Patriots debut and booted both field goals (22, 19) and made both extra points he attempted in the loss.
- At Philadelphia (11/17), made all three field goals he attempted (35, 22, 39) in the win.
- Against Buffalo (12/21), connected on all four kicks he attempted with three field goals (36, 51, 20) and one extra point in the win. The 51-yard field goal in the third quarter was his season-long.
- Against Tennessee (1/4), made both field goals (36, 21) he attempted and an extra point in the AFC Wild Card loss.

**2018 (0/0):** Was out of the National Football League. Spent the 2019 NFL offseason with the Arizona Hotshots of the Alliance of American Football.

**2017** (4/0 - Tampa Bay): Played in four games for the Buccaneers and converted six of 11 field-goals and seven of nine extra points before suffering a season-ending injury. Placed on injured reserve on Oct. 9 and missed the final 12 contests.

**2016 (16/0 - N.Y. Jets):** Played in all 16 games and made 27 of 31 field goals and 24 of 26 extra points. Posted five games of three or more made field goals.

- At Buffalo (9/15), registered a season-high 13 points, including tying a season-high with four extra points.
- Against New England (11/27), connected on a season-long 51-yard field goal.

**2015** (8/0 - N.Y. Jets): Appeared in eight games for the Jets and converted 13 of 16 field goals and all 19 extra points. Was placed on season-ending injured reserve on Nov. 10.

 At New England (10/25), connected on all three field-goal attempts and both extra-point attempts for a season-high 11 points, including a seasonlong 55-yard field goal.

**2014** (16/0 - N.Y. Jets): Played in all 16 games and successfully made 32 of 39 field goal attempts and all 23 extra points. Had five games of three or more made field goals.

- Against Buffalo (10/26), booted a season-long 55-yard field goal.
- At Minnesota (12/7), connected on a career-high five field goals and an extra point for a season-high 16 points.

**2013 (16/0 - N.Y. Jets):** Saw action in all 16 games and converted 33 of 36 field goals and all 27 extra points for 126 points scored. Had five games of three or more made field goals.

- Against Tampa Bay (9/8), was named AFC Special Teams Player of the Week after successfully booting an extra point and three field goals, including a late-game winner in the season-opening win.
- Against New Orleans (11/3), posted a season-high 14 points on four field-goals and two extra points, earning AFC Special Teams Player of the Week for his efforts.
- At Carolina (12/15), kicked a season-long 54-yard field goal.

2012 (16/0 - N.Y. Jets): Played in all 16 games and converted 21 of 27 field goals and all 30 extra points attempted, finishing the season with 93 points.

- Against Buffalo (9/9), tied a career-high with six extra points made and kicked two field goals in the season-opening win.
- At New England (10/21), tallied a season-high 14 points by connecting on all four field goal attempts and two extra points. Kicked a season-long 54-yard field goal.

2011 (16/0 - N.Y. Jets): Kicked in all 16 games and finished the season making good on 19 of 25 field goals and 44 of 44 on extra points for 101 points.

- Against Jacksonville (9/18), posted a season-high 12 points scored on three field goals and three extra points made.
- At Washington (12/4), booted a season-long 51-yard field goal in the win.

**2010 (16/0, 3/0 - N.Y. Jets):** Played in all 16 regular season contests and successfully converted 30 of 39 field goals and all 37 extra points, tallying 127 points. Saw action in all three playoff games and converted two of three field goals and all eight extra-point attempts.

• Against Minnesota (10/11), notched a single-game career-high 17 points

after kicking five field goals and two extra points in the win. His five field goals made also tied a career high.

• At Denver (10/17), booted a career-long 56-yard field goal.

**2009 (14/0 - Dallas):** Appeared in 14 games for the Cowboys and converted 18 of 28 field-goal attempts and all 36 extra points, finishing the season with 90 points. Released by Dallas on Dec. 22.

• Against Atlanta (10/25), tallied a season-high 13 points on three made field goals and four extra points in the win.

**2008 (16/0 - Dallas):** Played in all 16 games for the Cowboys, scoring 102 points on 20 of 22 field goals and all 42 extra points attempted.

• Against San Francisco (11/23), registered a season-high 15 points on four made field goals and three extra points in the win.

**2007 (16/0, 1/0 - Dallas):** Kicked in all 16 regular season games as a rookie for the Cowboys, posting 131 points on 26 of 31 field goals and 53 of 53 extra points. Successfully converted one field goal and two extra points in the divisional playoffs. Earned Pro Bowl honors and was named to the PFWA All-Rookie Team.

- Against N.Y. Giants (9/9), made his NFL debut and made a single-game career-high six extra points in the season-opening win. Also made one field goal.
- At Buffalo (10/8), named NFC Special Teams Player of the Week for converting all four field-goal attempts and an extra points in the win.

#### **COLLEGE:**

- Played collegiately at Arizona, where he made 30 of 47 field goals, with a long of 53 yards. Also went 79 of 81 on extra points.
- Also had 96 punts for 4,242 yards (44.2 avg.), including a long of 61 yards.
- As a senior (2006), earned first-team All-Pac-10 honors after hitting on 15 of 20 field goal attempts, with a long of 52 yards.
- Earned honorable mention All-Pac-10 honors as a junior (2005), making 31 of 33 extra points and seven of 11 field goals.
- Won the starting kicking job as a sophomore for the Wildcats (2004) and earned All-Pac-10 honorable mention after making eight of 13 field goal attempts and all 18 of his extra points.
- As a redshirt freshman (2003), played in 10 games and took over as the placekicker in the last four contests.
- Majored in marketing at Arizona.

- Attended Notre Dame High School (Sherman Oaks, Calif.), where he was named to the All-California Interscholastic Federation Southern Section second-team kicker and first-team punter.
- Finished his prep career by hitting five-of-nine field goal attempts, including a long of 52 yards.
- Lettered four years in football and soccer.
- Was named to All-Mission League Academic Team and won the Scholar-Athlete Award.
- Married to wife, Julianne.
- Follow Folk on Instagram and Twitter @nickfolk2.
- Born Nicholas Alexander Folk on Nov. 5, 1984 in Los Angeles, Calif.

								NI	CK	FO	LK'	<b>'S</b> (	GAI	ИE	-BY	-G/	AM	E					
2007 Da	llas Cowboys																						
Date	Opp W/L	P. Ma	AT	Ma	FG Att	Pct	1- Ma	·19 Att	20 Ma	-29 Att	30 Ma	-39 Att	40 Ma	-49 Att	5 Ma	0+ Att	LG	Pts	Kick-by-Kick	No	Kid InEZ	koffs TB	PctTB
Sept 9	Opp W/L NYG W	1VI a	Att 6	IVIA 1	1	100.0	1 <b>VI</b> a	0	1 <b>VI</b> a	0	IVIA 1	All	1 <b>VI</b> a	0	1 <b>VI</b> a	0	31	9	31	8	4	1	12.5
Sept 16	@ Mia W	4	4	3	3	100.0	0	0	2	2	0	0	1	1	0	0	47	13	26, 28, 47	8	3	1	12.5
Sept 23	@ Chi W	4	4	2	3	66.7	0	0	0	1	1	1	1	1	0	0	44	10	30, 23b, 44	7	2	0	0.0
Sept 30	StL W	5	5	0	0	-	0	0	0	0	0	0	0	0	0	0	-	5		6	2	1	16.7
Oct 8	@ Buf W	1	1	4	4	100.0	0	0	1	1	1	1	1	1	1	1	53	13	47, 29, 37, 53	4	2	0	0.0
Oct 14	NE L	3	3	2	2	100.0	0	0	1	1	1	1	0	0	0	0	38	9	38, 23	6	1	0	0.0
Oct 21	Min W	3	3	1	2	50.0	0	0	0	0	0	0	1	1	0	1	45	6	50m, 45	5	1	1	20.0
Nov 4	@ Phi W @ NYG W	5 4	5 4	1	1	100.0	0	0	1 0	0	0	0	0 1	0	0	0	22 44	8 7	22 44	7	0	0	0.0
Nov. 11 Nov. 18	Was W	4	4	0	1	100.0	0	0	0	0	0	0	0	0	0	1	44	4	51m	5	1	0	0.0 0.0
Nov 22	NYJ W	4	4	2	2	100.0	0	0	1	1	0	0	1	1	0	0	46	10	46, 27	7	0	0	0.0
Nov 29	GB W	4	4	3	3	100.0	0	0	2	2	0	0	0	0	1	1	51	13	26, 51, 25	8	1	0	0.0
Dec 9	@ Det W	4	4	0	1	0.0	0	0	0	0	0	0	0	0	0	1	-	4	50m	5	1	0	0.0
Dec 16	Phi L	0	0	2	2	100.0	0	0	1	1	1	1	0	0	0	0	33	6	33, 23	3	0	0	0.0
Dec 22	@ Car W	2	2	2	2	100.0	0	0	1	1	0	0	1	1	0	0	37	8	37, 30	5	0	0	0.0
Dec 30	@ Was L	0	0	2	3	66.7	0	0	0	1	2	2	0	0	0	0	37	6	28m, 37, 30	3	0	0	0.0
Totals Playoffs	13-3	53	53	26	31	83.9	0	0	10	12	7	7	7	7	2	5	53	131		93	18	4	4.3
Jan 13	NYG L	2	2	1	1	100.0	0	0	0	0	1	1	0	0	0	0	34	5	34	4	0	0	0.0
Totals	0-1	2	2	1	1	100.0	0	Ō	0	0	1	1	0	Õ	0	Ō	34	5	OT.	4	0	0	0.0
		1								'										1			
2008 Da	llas Cowboys		A T					40	20	20	20	. 20	40	40	_	۸.					V:	.l.affa	
Date	Opp W/L	Ma	AT Att	Ma	FG Att	Pct	Ma	·19 Att	Zu Ma	-29 Att	Ma	-39 Att	40 Ma	-49 Att	Ma	0+ Att	LG	Pts	Kick-by-Kick	No	InEZ	koffs TB	PctTB
Sept 7	@ Cle W	4	4	0	0	- 101	0	0	0	0	0	0	0	0	0	0	-	4	Mick-by-Mick	5	1	0	0.0
Sept 15	Phi W	5	5	2	2	100.0	0	0	0	0	0	0	1	1	1	1	51	11	51, 47	8	0	0	0.0
Sept 21	@ GB W	3	3	2	2	100.0	0	0	1	1	1	1	0	0	0	0	39	9	25, 39	6	0	0	0.0
Sept 28	Was L	3	3	1	1	100.0	0	0	0	0	1	1	0	0	0	0	36	6	36	3	2	0	0.0
Oct 5	Cin W	4	4	1	1	100.0	0	0	0	0	1	1	0	0	0	0	30	7	30	6	2	0	0.0
Oct 12	@ Ari L	3	3	1	2	50.0	0	0	0	0	0	1	0	0	1	1	52	6	37m, 52	4	0	0	0.0
Oct 19 Oct 26	@ StL L TB W	2	2	0 2	1	0.0	0	0	0	0	0 1	0 1	0 1	1	0	0	- 45	2 7	46m 38, 45	3 2	0 1	0	0.0
Nov 2	@ NYG L	2	2	0	0	100.0	0	0	0	0	0	0	0	0	0	0	45	2	30, 43	3	0	0	0.0
Nov 16	@ Was W	2	2	0	0	_	0	0	0	0	0	0	0	0	0	0	_	2		3	0	0	0.0
Nov 23	SF W	3	3	4	4	100.0	0	0	0	0	0	0	4	4	0	0	48	15	48, 41, 47, 42	8	0	0	0.0
Nov 27	Sea W	4	4	2	2	100.0	0	0	0	0	0	0	2	2	0	0	42	10	41, 42	7	1	0	0.0
Dec 7	@ Pit L	1	1	2	2	100.0	0	0	0	0	1	1	1	1	0	0	44	7	44, 33	3	0	0	0.0
Dec 14	NYG W	2	2	0	0	-	0	0	0	0	0	0	0	0	0	0	-	2		4	1	0	0.0
Dec 20	Bal L	3	3	1	1	100.0	0	0	0	0	1	1	0 1	0	0	0	35	6	35	5	0	0	0.0
Dec 28 Totals	@ Phi L	<b>42</b>	42	2 <b>20</b>	2 <b>22</b>	100.0 <b>90.9</b>	0	0 <b>0</b>	0 1	0 1	7	1 8	10	1 11	0 <b>2</b>	0 <b>2</b>	42 <b>52</b>	6 <b>102</b>	37, 42	73	0 <b>8</b>	0	0.0
Totals	• • • • • • • • • • • • • • • • • • • •	72	72			00.0	v	٠					10		-	-	02	102		10	ŭ	٠	0.0
2009 Da	llas Cowboys																						
Doto	Onn W/I	4	AT	Ma	FG Att	Pct		·19 Att	20 Ma	-29 Att	30 Ma	-39 Att	40 Ma	-49 Att	5 Ma	0+ Att	LG	Pts	Kick-by-Kick	No	Kid InEZ	koffs TB	PctTB
Date Sept 13	Opp W/L @ TB W	Ma 4	Att 4	2	2	100.0	<b>Ma</b> 0	0	ivia 1	1	1 <b>VI</b> a	0	1 <b>VI</b> a	0	IVIA 1	1	51	10	51, 22	0	0	0	
Sept 20	NYG L	4	4	1	1	100.0	0	0	0	0	0	0	1	1	0	0	47	7	47	0	0	0	-
Sept 28	Car W	1	1	2	3	66.7	1	1	1	1	0	0	0	1	0	0	24	7	40m, 24, 19	0	0	0	-
Oct 4	@ Den L	1	1	1	1	100.0	0	0	0	0	0	0	1	1	0	0	49	4	49	0	0	0	-
Oct 11	@ KC W	2	2	2	3	66.7	0	0	2	2	0	0	0	1	0	0	28	8	40m, 22, 28	0	0	0	-
Oct 25	Atl W	4	4	3	3	100.0	0	0	0	0	2	2	1	1	0	0	46	13	38, 46, 34	0	0	0	-
Nov 1	Sea W @ Phi W	5	5	1	2	50.0	0	0	0	0 1	0	0	1	2	0	0	40	8	48m, 40	0	0	0	-
Nov 8 Nov 15	@ Phi W @ GB L	2	2 1	2	2	100.0	0	0	1 0	0	1 0	1	0	0 0	0	0	33	8 1	22, 33 38m	0	0	0	-
Nov 13	Was W	1	1	0	1	0.0	0	0	0	0	0	0	0	1	0	0	-	1	46m	0	0	0	-
Nov 26	Oak W	3	3	1	2	50.0	0	0	0	0	1	1	0	1	0	0	36	6	36, 49m	0	0	0	-
Dec 6	@ NYG L	3	3	1	3	33.3	0	0	0	0	1	1	0	1	0	1	34	6	34, 57m, 42m	0	0	0	-
Dec 13	SD L	2	2	1	2	50.0	0	0	0	0	1	1	0	1	0	0	31	5	31, 42m	0	0	0	-
Dec 19	@ NO W	3	3	1	2	50.0	0	0	0	1	0	0	1	1	0	0	44	6	44, 24m	0	0	0	-
Totals	9-5	36	36	18	28	64.3	1	1	5	6 6	leased 6	on De	22, 20 <b>5</b>	12	1	2	51	90		0	0	0	
. otalo	0-0	, 50	-	10	_0	0 110	'			•	•	•	•			-	, ,,	30		, ,	٠	v	

### **NICK FOLK'S GAME-BY-GAME**

2040 113																						
2010 N.Y	. Jets		PAT		FG		1-19	20	-29	30	-39	40	-49	5	0+					Kio	koffs	
Date	Орр	W/L	Ma Att	Ma	Att	Pct	Ma Att	Ma	Att	Ma	Att	Ma	Att	Ma	Att	LG	Pts	Kick-by-Kick	No	InEZ	ТВ	PctTB
Sept 13	Bal	L	0 0			100.0	0 0	2	2	0	0	1	1	0	0	48	9	23, 28, 48	4	0	0	0.0
Sept 19	NE	W	2 2			100.0	0 0	0	0	1	1	1	1	0	0	49	8	49, 36	5	2	0	0.0
Sept 26	@ Mia		4 4			50.0	0 0	0	0	1	1	0	0	0	1	30	7	61b, 30	6	2	0	0.0
Oct 3	@ Buf	W	5 5			50.0	1 1	0	0	0	1	0	0	0	0	19	8	30m, 19	7	1	1	14.3
Oct 11	Min	W	2 2			100.0	0 0	2	2	2	2	0	0	1	1	53	17	25, 53, 22, 34, 31	8	3	0	0.0
Oct 17	@ Den GB	W L	3 3		1 1	100.0	0 0	0	0	0	0 1	0	0	1 0	1	56	6	56	5	5	5	100.0
Oct 31 Nov 7	@ Det	W	0 0 2 2			0.0	0 0	0	0	3	3	0	0	0	0	36	0 11	37m 31, 36, 30	4	0	0	0.0
Nov 14	@ Cle	W	2 2			40.0	0 0	2	3	0	0	0	2	0	0	27	8	27, 48m, 24m, 25, 47m	5	1	1	20.0
Nov 21	Hou	W	3 3			75.0	0 0	0	0	3	3	0	0	0	1	37	12	37, 33, 53m, 30	7	0	0	0.0
Nov 25	Cin	W	3 3			50.0	0 0	1	1	0	0	0	1	0	0	27	6	27, 44m	5	0	0	0.0
Dec 6	@ NE	L	0 0	1		50.0	0 0	0	0	1	1	0	0	0	1	39	3	53m, 39	2	0	0	0.0
Dec 12	Mia	L	0 0	2	2 1	100.0	0 0	0	0	1	1	1	1	0	0	42	6	35, 42	3	1	0	0.0
Dec 19	@ Pit	W	2 2	2	2 1	100.0	0 0	1	1	1	1	0	0	0	0	34	8	25, 34	5	0	0	0.0
Dec 26	@ Chi	L	4 4			100.0	0 0	1	1	1	1	0	0	0	0	34	10	26, 34	7	0	0	0.0
Jan 2	Buf	W	5 5			100.0	0 0	1	1	0	0	0	0	0	0	28	8	28	7	0	0	0.0
Totals		11-5	37 37	30	39	76.9	1 1	10	11	14	16	3	6	2	5	56	127		81	18	7	8.6
Playoffs		14/	, ,		, ,	100.0	0 0	_	_	,	4	^		^		20	-	20	_	^		20.0
Jan 8	@ Ind @ NE	W	2 2		1 1	100.0	0 0	0	0	1	1	0	0	0	0	32	5 4	32 30m	3	2	1	33.3
Jan 16 Jan 23	@ NE @ Pit	W	4 4 2 2		•	0.0	0 0	0	0	0	1 0	1	0	0	0	42	4 5	30m 42	5 4	0	0	0.0
Totals	હાંા	2-1	8 8			66.7	0 0	0	0	1	2	1	1	0	0	42	14	76	12	3	1	8.3
Totalo		- '	, , ,	-	·	00.1	• •	·	•		-	•	• •	٠	Ů	72	17			·		0.0
2011 N.Y	/. Jets																					
			PAT		FG		1-19	1	-29		-39	40			0+						koffs	
Date	Opp	W/L	Ma Att		Att	Pct	Ma Att	Ma	Att	Ma	Att	Ma	Att	Ma	Att	LG	Pts	Kick-by-Kick		InEZ	TB	PctTB
Sept 11	Dal	W	3 3			100.0	0 0	0	0 1	1	1	0	0	1	1	50	9	34, 50	6	5	4 1	66.7
Sept 18 Sept 25	Jax @ Oak	W	3 3 3			100.0 100.0	0 0	1	1	1	0	1 0	1	0	0	45 21	12 6	38, 45, 23 21	5	3 4	2	14.3 40.0
Oct 2	@ Bal	L	2 2			100.0	0 0	0	0	0	0	1	1	0	0	40	5	40	4	0	0	0.0
Oct 9	@ NE	L	3 3		0	-	0 0	0	0	0	0	0	0	0	0	-	3	40	4	3	1	25.0
Oct 17	Mia	W	3 3			100.0	0 0	1	1	0	0	0	0	0	0	28	6	28	5	5	1	20.0
Oct 23	SD	W	3 3			100.0	0 0	0	0	2	2	0	0	0	0	35	9	35, 30	6	6	0	0.0
Nov 6	@ Buf	W	3 3			66.7	0 0	0	0	0	0	1	1	1	2	50	9	49, 50m, 50	6	2	2	33.3
Nov 13	NE	L	2 2	0	1	0.0	0 0	0	1	0	0	0	0	0	0	-	2	24m	3	3	1	33.3
Nov 17	@ Den	L	1 1	2	4	50.0	0 0	1	1	0	0	1	1	0	2	45	7	52m, 21, 61m, 45	4	4	1	25.0
Nov 27	Buf	W	4 4		0	-	0 0	0	0	0	0	0	0	0	0	-	4		5	4	2	40.0
Dec 4	@ Was		4 4			66.7	0 0	0	0	0	0	1	2	1	1	51	10	45, 51, 40m	7	3	0	0.0
Dec 11	KC R	W	5 5		0	-	0 0	0	0	0	0	0	0	0	0	-	5	00.00	6	0	0	0.0
Dec 18	@ Phi	L	1 1	2	2 1	100.0	0 0	1	1	1	1	0	0	0	0	39	7	39, 28	5	2	1	20.0
Dec 24	NYG @ Mia	L	2 2 2 2		1 4 4	0.0	0 0	0	0	0	0	0	1	0	0	31	2 5	44m 31	3	2	0	0.0 33.3
Jan 1 Totals	w IVIId	8-8				<b>76.0</b>	0 0	5	6	6	6	5	7	3	6		101	JΙ	79	49	17	21.5
Totalo		• •	11 11	10	20	70.0	• •	•	v	٠	٠	·	'	Ů	٠	0.			10	40	"	21.0
2012 Ne	w York .	Jets																				
<b>D</b> 4	•	14/7	PAT		FG		1-19	1	-29		-39	40			0+		<b>D</b> .				koffs	D (TD
Date Sept 0	<b>Opp</b> Buf	W/L W	<b>Ma Att</b> 6 6		Att 2 1	Pct 100.0	<b>Ma</b> Att 0 0	<b>Ma</b> 1	Att	<b>Ma</b> 1	Att 1	<b>Ma</b> 0	Att 0	<b>Ma</b> 0	Att 0	<b>LG</b> 39	Pts 12	Kick-by-Kick	<b>NO</b>	InEZ 8	<b>TB</b>	PctTB
Sept 9 Sept 16	@ Pit	vv L	1 1			100.0	0 0	0	1 0	1	1	0	0	0	0	38	12 4	25, 39 38	3	8 2	ს 1	66.7 33.3
Sept 16 Sept 23	@ Mia		2 2			100.0	0 0	1	1	2	2	0	0	0	0	33	11	33, 20, 33	5	5	1	20.0
Sept 30	SF	L	0 0		0		0 0	0	0	0	0	0	0	0	0	-	0	55, 20, 50	1	1	0	0.0
Oct 8	Hou	Ĺ	2 2			100.0	0 0	1	1	0	0	0	0	0	0	21	5	21	3	1	0	0.0
Oct 14	Ind	W	5 5		0	-	0 0	0	0	0	0	0	0	0	0	-	5		6	3	2	33.3
Oct 21	@ NE	L	2 2			100.0	0 0	1	1	0	0	2	2	1	1	54	14	54, 21, 43, 43	8	6	1	12.5
Oct 28	Mia	L	0 0	1	2	50.0	0 0	0	0	1	2	0	0	0	0	38	3	35b, 38	2	0	0	0.0
Nov 11	@ Sea		1 1		0	-	0 0	0	0	0	0	0	0	0	0	-	1		2	0	0	0.0
Nov 18	@ StL	W	3 3			50.0	0 0	0	1	0	0	0	1	2	2	51	9	51, 26b, 51, 44m	6	5	1	16.7
Nov 22	NE	L	2 2			100.0	0 0	0	0	1	1	0	0	0	0	32	5	32	4	0	0	0.0
Dec 2	Ari	W	1 1		2	0.0	0 0	0	0	0	0	0	1	0	1	-	1	46m, 52m	2	1	0	0.0
Dec 9	@ Jax		2 2			100.0	0 0	0	0	0	0	1	1	0	0	44	5	44	4	3	0	0.0
Dec 17 Dec 23	@ Ten SD	L L	1 1 2 2			100.0 100.0	0 0	1 0	1 0	0	0	0 1	0	0	0	22	4 5	22 40	3	1 4	0	0.0
Dec 23	@ Buf		0 0			75.0	0 0	2	2	0	0 1	1	1	0	0	40 47	9	47, 23, 38, 30b	4	2	0	0.0
																		., 20, 00, 000				
Totals	0 - 4.	6-10	30 30	21	27	77.8	0 0	7	8	6	8	5	7	3	4	54	93		66	42	12	18.2

									NIC	CK I	FO	LK'	<b>S</b> (	GAI	ИE	-BY	'-G/	AM	E					
2013 Ne	w York 、	lets																						
			. P/	AΤ		FG		1-	19	20-	29	30	-39	40	-49	5	i0+					Kid	ckoffs	
Date	Орр	W/L	Ma	Att	Ma	Att	Pct	Ma	Att		Att	Ma	Att	Ma	Att	Ma	Att	LG	Pts	Kick-by-Kick	No	InEZ	TB	PctTB
Sept 8	TB	W	1	1	3	3	100.0	0	0	0	0	1	1	2	2	0	0	48	10	43, 30, 48	5	4	2	40.0
Sept 12	@ NE	L	1	1	1	1	100.0	0	0	0	0	1	1	0	0	0	0	37	4	37	3	3	2	66.7
Sept 22	Buf	W	3	3	2	2	100.0	0	0	0	0	1	1	1	1	0	0	47	9	47, 34	5	5	4	80.0
Sept 29	@ Ten	L	1	1	2	2	100.0	0	0	0	0	0	0	2	2	0	0	47	7	45, 47	4	4	4	100.0
Oct 7	@ Atl	W	3	3	3	3	100.0	0	0	1	1	1	1	1	1	0	0	43	12	22, 36, 43	6	5	5	83.3
Oct 13	Pit	L	0	0	2	2	100.0	0	0	1	1	1	1	0	0	0	0	39	6	25, 39	3	2	1	33.3
Oct 20	NE	W	3	3	3	3	100.0	0	0	0	0	2	2	1	1	0	0	42	12	37, 37, 42	7	7	3	42.9
Oct 27	@ Cin	L	0	0	3	3	100.0	0	0	0	0	0	0	2	2	1	1	50	9	45, 47, 50	4	3	0	0.0
Nov 3	NO O	W	2	2	4	4	100.0	0	0	1	1	1	Ì	2	2	0	0	47	14	39, 21, 47, 45	7	5	4	57.1
Nov 17	@ Buf	L	2	2	0	1	0.0	0	0	0	0	0	0	0	1	0	0	-	2	48m	3	3	2	66.7
Nov 24	@ Bal	L	0	0	1	1	100.0	0	0	1	1	0	0	0	0	0	0	27	3	27	2	0	0	0.0
Dec 1	Mia	L	0	0	1	1	100.0	0	0	1	1	0	0	0	0	0	0	20	3	20	2	2	0	0.0
Dec 8	Oak	W	4	4	3	3	100.0	0	0	1	1	0	0	1	1	1	1	51	13	41, 23, 51	8	2	0	0.0
Dec 15	@ Car	L	2	2	2	2	100.0	0	0	0	0	1	1	0	0	1	1	54	8	54, 33	4	2	1	25.0
Dec 22	Cle	W	3	3	1	2	50.0	0	0	1	1	0	0	0	1	0	0	21	6	21, 49m	4	3	1	25.0
Dec 29	@ Mia	W	2	2	2	3	66.7	0 <b>0</b>	0 <b>0</b>	1 8	1 8	1 10	2 11	0	0 <b>14</b>	<u>0</u>	0 <b>3</b>	35 <b>54</b>	8	35m, 35, 26	72	2 <b>52</b>	30	20.0
Totals		8-8	27	27	33	36	91.7	U	U	ð	ŏ	10	11	12	14	3	3	54	126		12	52	30	41.7
2014 Nev	u Vork	lote																						
2014 NG	WIOIK	icis	P/	ΔТ		FG		1-	19	20-	29	30	-39	40	-49	5	i0+					Kid	ckoffs	
Date	Орр	W/L	Ma	Att	Ma	Att	Pct	Ma	Att	1	Att	Ma	Att	Ma	Att	Ma	Att	LG	Pts	Kick-by-Kick	No	InEZ	TB	PctTB
Sept 7	Oak	W	1	1	2	2	100.0	0	0	0	0	0	0	2	2	0	0	45	7	45, 42	5	4	2	40.0
Sept 14	@GB	Ľ	3	3	1	1	100.0	0	0	0	0	0	0	0	0	1	1	52	6	52	5	4	3	60.0
Sept 22	Chi	Ĺ	1	1	4	4	100.0	0	0	2	2	0	0	2	2	0	0	43	13	43, 28, 22, 42	6	4	2	33.3
Sept 28	Det	L	2	2	1	1	100.0	0	0	1	1	0	0	0	0	0	0	27	5	27	4	4	2	50.0
Oct 5	@SD	Ĺ	0	0	0	0	-	0	0	0	0	0	0	0	0	0	0	-	0		1	1	1	100.0
Oct 12	Den	L	2	2	1	1	100.0	0	0	0	0	1	1	0	0	0	0	30	5	30	4	4	2	50.0
Oct 16	@NE	L	1	1	4	5	80.0	0	0	2	2	0	0	2	2	0	1	47	13	22, 47, 46, 27, 58b	6	4	2	33.3
Oct 26	Buf	L	2	2	1	1	100.0	0	0	0	0	0	0	0	0	1	1	55	5	55	4	3	2	50.0
Nov 2	@KC	L	1	1	1	1	100.0	0	0	0	0	1	1	0	0	0	0	39	4	39	2	2	0	0.0
Nov 9	Pit	W	2	2	2	3	66.7	0	0	1	1	1	1	0	1	0	0	30	8	23, 45m, 30	5	4	1	20.0
Nov 24	@Buf	L	0	0	1	1	100.0	0	0	1	1	0	0	0	0	0	0	27	3	27	2	1	1	50.0
Dec 1	Mia	L	1	1	2	4	50.0	0	0	0	0	0	0	2	4	0	0	45	7	40, 48m, 45, 45m	4	0	0	0.0
Dec 7	@Min	L	1	1	5	5	100.0	0	0	2	2	2	2	1	1	0	0	44	16	36, 33, 22, 24, 44	7	3	0	0.0
Dec 14	@Ten	W	1	1	1	2	50.0	0	0	0	0	0	0	0	0	1	2	51	4	53m, 51	0	0	0	0.0
Dec 21	NE	L	1	1	3	4	75.0	0	0	2	2	1	1	0	0	0	1	37	10	26, 23, 37, 52b	5	4	0	0.0
Dec 28	@Mia	W	4	4	3	4	75.0	0	0	2	2	1	1	0	1	0	0	39	13	45m, 26, 23, 39	8	6	3	60.0
Totals		4-12	23	23	32	39	82.1	0	0	13	13	13	13	9	13	3	6	55	119		68	48	21	30.9
004531																								
2015 Ne	w York .	Jets				F0			40	20	20	20	20	40	40	,	٠					IV:	-l#-	
Data	0==	\A//I	P/		Mo	FG	Det		19	20-2			-39		-49		0+	10	Die	Vial by Vial	Na		ckoffs	DetTD
Date Sept 13	<b>Opp</b> Cle	W/L	Ma	Att	Ma	Att	Pct	Ma	Att		Att	Ma	Att	Ma	Att	Ma	Att	LG 24	Pts	Kick-by-Kick		InEZ		PctTB
	@Ind	W	4	4	1	1	100.0 66.7	0	0	0	0	1	1	0	0	0	0	34	7	34 35 49m 46	6	-	5	83.3 20.0
Sept 21		W	2	2	2			0	0	0	0	1	1	1	2	0	0 1	46	8	35, 48m, 46	5		1	
Sept 27	Phi Mio	L W	2	2	1 2	1	100.0 66.7	0	0	0	0	0	0	0 1	0	1	0	53	5	53	3 6	-	0	66.7 0.0
Oct 4	@Mia	W									1				2			48	9	22, 48, 40m,	7			
Oct 18 Oct 25	Was @NE	W	4	4 2	2	3	66.7 100.0	0	0	0	0	2 1	2	0	1 0	0 1	0 1	39 55	10 11	35, 39, 49m 20, 30, 55	5	-	2	28.6 40.0
Nov 1	@Oak	L	2	2	3 2	2	100.0	0	0	0	0	1	1	1	1	0	0	55 40	8	40, 38	5	-	1	20.0
Nov 1	@Oak Jax		0	0	0	0	100.0	0	0	0	0	0		0	0	0	0	40	0	70, JU	0	-	0	
Totals	Jax	5-3		19	13	16	81.3	0	0	2	2	6	0 <b>6</b>	3	6	2	2	55	<b>58</b>		37		13	0.0 <b>35.1</b>
iolais		J*J	13	13	13	10	01.3	U	U	4	2	U	U	J	U	4	4	JJ	Jo		31	•	13	JJ. I

### **NICK FOLK'S GAME-BY-GAME**

0040 11																								
2016 Ne			1	AT		FG			19	20-			-39		-49		i0+						koffs	
Date	Орр	W/L	Ma	Att	Ma	Att	Pct	Ma	Att	Ma	Att	Ma	Att	Ma	Att	Ma	Att	LG	Pts	Kick-by-Kick	No	InEZ	TB	PctTB
Sept 11	Cin	L	1	2	3	4	75.0	0	0	2	3	0	0	1	1	0	0	45	10	22b, 45, 20, 23	6	-	3	50.0
Sep 15	@Buf	W	4	4	3	3	100.0	0	0	2	2	1	1	0	0	0	0	36	13	28, 29, 36	8	-	3	37.5
Sep 25	@KC	L	0	0	1	1	100.0	0	0	1	1	0	0	0	0	0	0	28	3	28	2	-	0	0.0
Oct 2	Sea	L	2	2	1	1	100.0	0	0	0	0	1	1	0	0	0	0	34	5	34	3	-	1	33.3
Oct 9	@Pit	L	1	1	2	2	100.0	0	0	0	0	1	1	1	1	0	0	48	7	35, 48	4	-	3	75.0
Oct 17	@Ari	L	0	0	1	1	100.0	0	0	0	0	1	1	0	0	0	0	39	3	39	2	-	2	100.0
Oct 23	Bal	W	3	3	1	2	50.0	0	0	1	1	0	0	0	0	0	1	22	6	22, 51b	5	-	5	100.0
Oct 30	@Cle	W	4	4	1	1	100.0	0	0	1	1	0	0	0	0	0	0	24	7	24	6	-	4	66.7
Nov 6	@Mia	L	2	2	3	3	100.0	0	0	3	3	0	0	0	0	0	0	28	11	23, 21, 28	6	-	3	50.0
Nov 13 Nov 27	LA NE	L L	0 2	1 2	0 1	0	50.0	0	0	0	0	0	0	0	0	0 1	0 2	- 51	0 5	51, 54b	2	-	3	50.0 75.0
Dec 5	Ind	L	1	1	1	1	100.0	0	0	0	0	1	1	0	0	0	0	38	4	38	3		2	66.7
Dec 11	@SF	W	0	0	3	3	100.0	0	0	0	0	2	2	0	0	1	1	50	9	36, 30, 50	6	_	5	83.3
Dec 17	Mia	L	1	1	2	2	100.0	0	0	0	0	1	1	1	1	0	0	48	7	48, 36,	4	_	0	0.0
Dec 24	@NE	L	0	0	1	2	50.0	0	0	1	1	0	1	0	0	0	0	29	3	13m, 29	2	_	2	100.0
Jan 1	Buf	W	3	3	3	3	100.0	0	0	1	1	2	2	0	0	0	0	36	12	30, 36, 25	6	-	2	33.3
Totals		5-11	24	26	27	31	87.1	0	0	12	13	10	11	3	3	2	4	51	105		69		39	56.5
2017 Tai	mna Bay	/ Bucc	aneers	;																				
2017 101	пра ва	, Daoc		AT		FG		1-	19	20-	-29	30	-39	40	-49	5	i0+					Kio	koffs	
Date	Opp	W/L	Ma	Att	Ma	Att	Pct	Ma	Att	Ma	Att	Ma	Att	Ma	Att	Ma	Att	LG	Pts	Kick-by-Kick	No	InEZ	TB	PctTB
Sept 17	Chi	W	2	3	3	3	100.0	0	0	1	1	0	0	1	1	1	1	50	11	42, 50 23	6	-	4	66.7
Sept 24	@ Min	L	2	2	1	1	100.0	0	0	0	0	0	0	1	1	0	0	40	5	40	4	-	3	75.0
Oct 1	NYG	W	1	2	2	4	50.0	0	0	1	1	1	1	0	2	0	0	34	7	46M, 20, 49M, 34	5	-	5	100.0
Oct 5	NE	L	2	2	0	3	0.0	0	0	0	0	0	1	0	1	0	1	-	2	56M, 49M, 31M	2	-	1	50.0
Totals		2-2	7	9	6	11	54.5	0	0	2	2	7	8	2	5	1	2	50	25		17	-	13	76.5
2019 Ne	w Engla	nd Pat	triots																					
2013 140	w Liigia	iiu i ai		AT		FG		1-	19	20-	-29	30	-39	40	-49	5	i0+					Kio	koffs	
Date	Орр	W/L	Ma	Att	Ma	Att	Pct	Ma	Att	Ma	Att	Ma	Att	Ma	Att	Ma	Att	LG	Pts	Kick-by-Kick	No	InEZ	ТВ	PctTB
												0								•				
N. O												Signed	by the	Patriots	on Oc	t 29								
Nov 3	@ Bal	L	2	2	2	2	100.0	1	1	1	1	Signed 0	by the 0	Patriots 0	on Oo	t 29 0	0	22	8	22, 19	0	-	0	-
Nov 17	@ Bal @ Phi	W	0	2 0	3	2	100.0	0	0	1	1 1	0	0 2	0		0	0	39	9	35, 22, 39	0		0	-
										1 0	1 1 0	0 2 0	0 2 0	0 0 2	0 0 4	0 0 0	0	39 44				-		- - 0.0
Nov 17 Nov 24	@ Phi Dal	W	0	0 1	3	3 4	100.0 50.0	0	0	1 0 Releas	1 1 0	0 2 0 the Patr	0 2 0 iots on	0 0 2 Nov 29	0 0 4	0 0 0 esigned	0 0 I on De	39 44 c 7	9 7	35, 22, 39 44, 46, 48, 42	0	-	0	0.0
Nov 17 Nov 24 Dec 8	@ Phi Dal KC	W W	0 1	0 1 1	3 2 1	3 4 2	100.0 50.0 50.0	0 0	0 0	1 0 Releas 1	1 1 0 ed by	0 2 0 the Patr 0	0 2 0 iots on 0	0 0 2 Nov 29 0	0 0 4 and r 1	0 0 0 esigned 0	0 0 I on De 0	39 44 c 7 29	9 7 4	35, 22, 39 44, 46, 48, 42 41B, 29	0 1		0 0	
Nov 17 Nov 24 Dec 8 Dec 15	@ Phi Dal KC @ Cin	W W L W	0 1 1 4	0 1 1 4	3 2 1 2	3 4 2 2	100.0 50.0 50.0 100.0	0 0 0	0 0 0	1 0 Releas 1	1 0 ed by 1 0	0 2 0 the Patr 0 0	0 2 0 iots on 0 0	0 0 2 Nov 29 0 2	0 0 4 and r 1 2	0 0 0 esigned 0 0	0 0 1 on De 0 0	39 44 c 7 29 46	9 7 4 10	35, 22, 39 44, 46, 48, 42 41B, 29 40, 46	0 1 0 0		0 0 0	0.0 - -
Nov 17 Nov 24 Dec 8 Dec 15 Dec 21	@ Phi Dal KC @ Cin Buf	W W L W	0 1 1 4 1	0 1 1 4 1	3 2 1 2 3	3 4 2 2 3	100.0 50.0 50.0 100.0 100.0	0 0 0 0	0 0 0 0 0	1 0 Releas 1 0	1 0 ed by 1 0	0 2 0 the Patr 0 0	0 2 0 iots on 0 0 1	0 0 2 Nov 29 0 2 0	0 0 4 and r 1 2 0	0 0 0 esigned 0 0	0 0 1 on De 0 0 1	39 44 c 7 29 46 51	9 7 4 10 10	35, 22, 39 44, 46, 48, 42 41B, 29 40, 46 36, 51, 20	0 1 0 0 0 0		0 0 0 0	0.0 - -
Nov 17 Nov 24 Dec 8 Dec 15 Dec 21 Dec 29	@ Phi Dal KC @ Cin	W W L W W L	0 1 1 4 1 3	0 1 1 4 1 3	3 2 1 2 3 1	3 4 2 2 3 1	100.0 50.0 50.0 100.0 100.0 100.0	0 0 0 0 0	0 0 0 0 0	1 0 Releas 1 0 1	1 0 ed by 1 0 1	0 2 0 the Patr 0 0 1	0 2 0 iots on 0 0 1	0 0 2 Nov 29 0 2 0 0	0 0 4 and r 1 2 0	0 0 0 esigned 0 0 1	0 0 1 on De 0 0 1	39 44 c 7 29 46 51 25	9 7 4 10 10 6	35, 22, 39 44, 46, 48, 42 41B, 29 40, 46	0 1 0 0 0 0		0 0 0 0 0	0.0 - - -
Nov 17 Nov 24 Dec 8 Dec 15 Dec 21 Dec 29 Totals	<ul><li>@ Phi</li><li>Dal</li><li>KC</li><li>@ Cin</li><li>Buf</li><li>Mia</li></ul>	W W L W	0 1 1 4 1	0 1 1 4 1	3 2 1 2 3	3 4 2 2 3	100.0 50.0 50.0 100.0 100.0	0 0 0 0	0 0 0 0 0	1 0 Releas 1 0	1 0 ed by 1 0	0 2 0 the Patr 0 0	0 2 0 iots on 0 0 1	0 0 2 Nov 29 0 2 0	0 0 4 and r 1 2 0	0 0 0 esigned 0 0	0 0 1 on De 0 0 1	39 44 c 7 29 46 51	9 7 4 10 10	35, 22, 39 44, 46, 48, 42 41B, 29 40, 46 36, 51, 20	0 1 0 0 0 0		0 0 0 0	0.0 - -
Nov 17 Nov 24 Dec 8 Dec 15 Dec 21 Dec 29 Totals Playoffs	@ Phi Dal KC @ Cin Buf Mia	W W L W W L	0 1 1 4 1 3	0 1 1 4 1 3	3 2 1 2 3 1	3 4 2 2 3 1	100.0 50.0 50.0 100.0 100.0 100.0 <b>82.4</b>	0 0 0 0 0	0 0 0 0 0	1 0 Releas 1 0 1	1 0 ed by 1 0 1	0 2 0 the Patr 0 0 1	0 2 0 iots on 0 0 1	0 0 2 Nov 29 0 2 0 0	0 0 4 and r 1 2 0	0 0 0 esigned 0 0 1	0 0 1 on De 0 0 1	39 44 c 7 29 46 51 25 <b>51</b>	9 7 4 10 10 6	35, 22, 39 44, 46, 48, 42 41B, 29 40, 46 36, 51, 20 25	0 1 0 0 0 0		0 0 0 0 0	0.0
Nov 17 Nov 24 Dec 8 Dec 15 Dec 21 Dec 29 Totals	<ul><li>@ Phi</li><li>Dal</li><li>KC</li><li>@ Cin</li><li>Buf</li><li>Mia</li></ul>	W W L W L <b>4-3</b>	0 1 1 4 1 3 12	0 1 1 4 1 3 12	3 2 1 2 3 1	3 4 2 2 3 1 17	100.0 50.0 50.0 100.0 100.0 100.0	0 0 0 0 0 0	0 0 0 0 0 0	1 0 Releas 1 0 1 1	1 1 0 eed by 1 0 1 1 5	0 2 0 the Patr 0 0 1 0 3	0 2 0 iots on 0 0 1 0	0 0 2 Nov 29 0 2 0 0	0 0 4 and r 1 2 0 0	0 0 0 esigned 0 0 1 0	0 0 0 on De 0 0 1 0	39 44 c 7 29 46 51 25 <b>51</b>	9 7 4 10 10 6 <b>105</b>	35, 22, 39 44, 46, 48, 42 41B, 29 40, 46 36, 51, 20 25	0 1 0 0 0 0		0 0 0 0 0 0	0.0 - - -
Nov 17 Nov 24 Dec 8 Dec 15 Dec 21 Dec 29 Totals Playoffs Jan 4 Totals	@ Phi Dal  KC @ Cin Buf Mia	W W L W L 4-3 L 0-1	0 1 1 4 1 3 12	0 1 1 4 1 3 12	3 2 1 2 3 1 14	3 4 2 2 3 1 17	100.0 50.0 50.0 100.0 100.0 100.0 82.4	0 0 0 0 0 0 0	0 0 0 0 0 0 0	1 0 Releas 1 0 1 1 5	1 0 ed by 1 0 1 5	0 2 0 the Patr 0 0 1 0 3	0 2 0 iots on 0 0 1 0 3	0 0 2 Nov 29 0 2 0 0 10	0 0 4 9 and r 1 2 0 0 0	0 0 0 esigned 0 0 1 0 1	0 0 0 on De 0 0 1 0 <b>1</b>	39 44 c 7 29 46 51 25 <b>51</b>	9 7 4 10 10 6 <b>105</b>	35, 22, 39 44, 46, 48, 42 41B, 29 40, 46 36, 51, 20 25	0 1 0 0 0 0 0		0 0 0 0 0 0 0	0.0 - - - - - 0.0
Nov 17 Nov 24 Dec 8 Dec 15 Dec 21 Dec 29 Totals Playoffs Jan 4	@ Phi Dal  KC @ Cin Buf Mia	W W L W L 4-3 L 0-1	0 1 4 1 3 12 1 triots	0 1 1 4 1 3 12	3 2 1 2 3 1 14	3 4 2 2 3 1 17 2 2	100.0 50.0 50.0 100.0 100.0 100.0 82.4	0 0 0 0 0 0 1	0 0 0 0 0 0 0	1 0 Releas 1 0 1 1 5	1 1 0 eed by 1 0 1 1 <b>5</b>	0 2 0 the Patr 0 0 1 0 3	0 2 0 iots on 0 0 1 0 3	0 0 2 Nov 29 0 2 0 0 10	0 0 4 9 and r 1 2 0 0 0 <b>12</b>	0 0 0 esigned 0 0 1 0 1	0 0 0 0 0 1 0 <b>1</b> 0	39 44 c 7 29 46 51 25 <b>51</b>	9 7 4 10 10 6 <b>105</b>	35, 22, 39 44, 46, 48, 42 41B, 29 40, 46 36, 51, 20 25	0 1 0 0 0 0 0	-	0 0 0 0 0 0	0.0 - - - - - 0.0
Nov 17 Nov 24 Dec 8 Dec 15 Dec 21 Dec 29 Totals Playoffs Jan 4 Totals	@ Phi Dal  KC @ Cin Buf Mia  Ten	W W L W L 4-3 L 0-1	0 1 1 4 1 3 12 1 1 triots	0 1 1 4 1 3 12 1	3 2 1 2 3 1 14 2 2 2	3 4 2 2 3 1 17 2 2	100.0 50.0 50.0 100.0 100.0 100.0 <b>82.4</b> 100.0	0 0 0 0 0 0 0 1	0 0 0 0 0 0 0 1	1 0 Releas 1 0 1 1 5 5 1 1 1 20-	1 1 0 ed by 1 0 1 1 5 1 1 1 1 -29	0 2 0 the Patr 0 0 1 0 3 1	0 2 0 iots on 0 0 1 0 3	0 0 2 Nov 29 0 2 0 0 10	0 0 4 9 and r 1 2 0 0 0 <b>12</b> 0	0 0 0 esigned 0 0 1 0 1	0 0 0 0 0 1 0 1 0	39 44 c 7 29 46 51 25 <b>51</b> 36 36	9 7 4 10 10 6 <b>105</b> 7	35, 22, 39 44, 46, 48, 42 41B, 29 40, 46 36, 51, 20 25 36, 21 36, 21	0 1 0 0 0 0 0 0 0 0 0 0 0 0 0 0 0 0 0 0	- - - - - - - - - - - - - -	0 0 0 0 0 0 0	0.0 - - - - 0.0 0.0
Nov 17 Nov 24 Dec 8 Dec 15 Dec 21 Dec 29 Totals Playoffs Jan 4 Totals 2020 Net	@ Phi Dal  KC @ Cin Buf Mia  Ten  w Engla	W W W L 4-3 L 0-1	0 1 4 1 3 12 1 1 triots P/Ma	0 1 1 4 1 3 12 1 1	3 2 1 2 3 1 14 2 2 2 Ma	3 4 2 2 3 1 17 2 FG Att	100.0 50.0 50.0 100.0 100.0 100.0 <b>82.4</b> 100.0 Pct	0 0 0 0 0 0 1 0 0	0 0 0 0 0 0 1	1 0 Releas 1 0 1 1 5 5 1 1 1 20 Ma	1 1 0 eed by 1 0 1 1 5 1 1	0 2 0 the Patr 0 0 1 0 3 1 1	0 2 0 0 ioiots on 0 0 1 0 3 1 1	0 0 2 Nov 29 0 2 0 0 10 0	0 0 4 9 and r 1 2 0 0 0 12 0 0 14-49 Att	0 0 0 esigned 0 0 1 0 1 0	0 0 0 0 1 0 1 0 0	39 44 c 7 29 46 51 25 <b>51</b> 36 36	9 7 4 10 10 6 105 7 7	35, 22, 39 44, 46, 48, 42 41B, 29 40, 46 36, 51, 20 25 36, 21 36, 21	0 1 0 0 0 0 0 1	-	0 0 0 0 0 0 0	0.0
Nov 17 Nov 24 Dec 8 Dec 15 Dec 21 Dec 29 Totals Playoffs Jan 4 Totals 2020 Net	@ Phi Dal  KC @ Cin Buf Mia  Ten  W Engla  Opp Mia	W W L W W L 4-3 L 0-1 nd Pat	0 1 1 4 1 3 12 1 1 1 triots P	0 1 1 4 1 3 12 1 1 1	3 2 1 2 3 1 14 2 2 2	3 4 2 2 3 1 17 2 2 FG Att	100.0 50.0 100.0 100.0 100.0 82.4 100.0 Pct 50.0	0 0 0 0 0 0 1 0 0	0 0 0 0 0 0 0 0 0 0 0 0 0 0 0 0 0	1 0 Releas 1 0 1 1 5 5 1 1 1 20 Ma 0	1 1 0 ed by 1 0 1 1 5 1 1 1 1 -29	0 2 0 the Patrr 0 0 1 0 3 1 1 1 30 Ma 0	0 2 0 0 0 0 1 0 0 3 3 1 1 1 1 0 0 0 0 0 0 0	0 0 2 Nov 29 0 2 0 0 10 0 40 Ma	0 0 4 9 and r 1 2 0 0 0 12 0 0 14-49 Att 1	0 0 0 esigned 0 0 1 0 1 0 0	0 0 0 0 0 1 0 1 0	39 44 c 7 29 46 51 25 <b>51</b> 36 36	9 7 4 10 10 6 105 7 7	35, 22, 39 44, 46, 48, 42 41B, 29 40, 46 36, 51, 20 25 36, 21 36, 21 Kick-by-Kick 45M	0 1 0 0 0 0 1 1	- - - - - - - Kid	0 0 0 0 0 0 0	0.0
Nov 17 Nov 24  Dec 8 Dec 15 Dec 21 Dec 29 Totals Playoffs Jan 4 Totals  2020 Net  Date Sept 13 Sept 20	@ Phi Dal  KC @ Cin Buf Mia  Ten  W Engla  Opp Mia @ Sea	W W L W W L 4-3 L 0-1 W/L W W L W L W L W L W L W L W L W L W	0 1 1 4 1 3 12 12 1 1 1 triots P/ Ma 3 3 3	0 1 1 4 1 3 12 1 1	3 2 1 2 3 1 14 2 2 2 Ma 0	3 4 2 2 3 1 17 2 FG Att	100.0 50.0 100.0 100.0 100.0 82.4 100.0 100.0 Pct 50.0 50.0	0 0 0 0 0 0 1 0 0	0 0 0 0 0 0 1	1 0 Releas 1 0 1 1 5 5 1 1 1 20 Ma	1 1 0 eed by 1 0 1 1 5 1 1	0 2 0 0 1 1 0 0 3 3 1 1 1 30 Ma 0 0 0	0 2 0 0 0 0 1 0 0 3 3 1 1 1 1 0 0 0 0 0 0 0	0 0 2 Nov 29 0 2 0 0 10 0	0 0 4 9 and r 1 2 0 0 0 12 0 0 14-49 Att	0 0 0 esigned 0 0 1 0 1 0	0 0 0 0 1 0 1 0 1 0 0 0 0 1 0 0	39 44 c 7 29 46 51 25 <b>51</b> 36 36	9 7 4 10 10 6 105 7 7 7 Pts 3 6	35, 22, 39 44, 46, 48, 42 41B, 29 40, 46 36, 51, 20 25 36, 21 36, 21 Kick-by-Kick 45M 51M, 25	0 1 0 0 0 0 0 1	- - - - - - Kic InEZ	0 0 0 0 0 0 0	0.0
Nov 17 Nov 24 Dec 8 Dec 15 Dec 21 Dec 29 Totals Playoffs Jan 4 Totals 2020 Net	@ Phi Dal  KC @ Cin Buf Mia  Ten  W Engla  Opp Mia	W W L W W L 4-3 L 0-1 nd Pat	0 1 1 4 1 3 12 1 1 1 triots P	0 1 1 4 1 3 12 1 1 1 AT Att 3 3 3	3 2 1 2 3 1 1 14 2 2 2 Maa 0 1	3 4 2 2 3 1 17 2 FG Att 1 2	100.0 50.0 100.0 100.0 100.0 82.4 100.0 Pct 50.0	0 0 0 0 0 1 0 0	0 0 0 0 0 0 0 0 0 0	1 0 Releas 1 0 1 1 5 5 1 1 1 20 Ma 0 1	1 1 0 eed by 1 0 1 1 5 5 1 1 1 1 -229 Att 0 1	0 2 0 the Patrr 0 0 1 0 3 1 1 1 30 Ma 0	0 2 0 0 0 0 1 0 0 3 3 1 1 1 1 0 0 0 0 0 0 0	0 0 2 Nov 29 0 2 0 0 10 0 40 Ma	0 0 4 4 9 and r 1 2 0 0 0 12 0 0 14 4 9 Att 1 0 0	0 0 0 0 0 0 0 1 1 0 0 5 5 7 8 9 9 9 9 9 9 9 9 9 9 9 9 9 9 9 9 9 9	0 0 0 0 1 on De 0 0 1 0 0 1 0 0 0 0 0 0 0 0 0 0 0 0 0	39 44 c 7 29 46 51 25 <b>51</b> 36 36	9 7 4 10 10 6 105 7 7	35, 22, 39 44, 46, 48, 42 41B, 29 40, 46 36, 51, 20 25 36, 21 36, 21 Kick-by-Kick 45M	0 1 0 0 0 0 1 1 0	- - - - - Kio InEZ	0 0 0 0 0 0 0 0	0.0
Nov 17 Nov 24  Dec 8 Dec 15 Dec 21 Dec 29 Totals Playoffs Jan 4 Totals  2020 Net  Date Sept 13 Sept 20 Sept 27	@ Phi Dal  KC @ Cin Buf Mia  Ten  W Engla  Opp Mia @ Sea LV	W W L W W L O-1 ond Part W/L W W L W W L W W L W W W L W W W W W	0 1 1 4 1 3 12 1 1 triots P/ Ma 3 3 3 3 3	0 1 1 4 1 1 3 12 1 1 1 1 1 1 1 1 1 1 1 1 1 1 1	3 2 1 2 3 1 14 2 2 2 Maa 0 1 3	3 4 2 2 3 1 17 2 2 FG Att 1 2 3	100.0 50.0 50.0 100.0 100.0 100.0 82.4 100.0 Pct 50.0 50.0 100.0	0 0 0 0 0 0 0 1 1 0 0 0 0 0 0 0 0 0 0 0	0 0 0 0 0 0 0 0 1 1 0 0	1 0 Releas 1 0 1 1 5 5 1 1 1 20 Ma 0 1 1 1	1 1 0 eed by 1 0 1 1 5 5 1 1 1 1 -229 Att 0 1 1	0 2 0 0 1 1 0 0 3 3 1 1 1 1 30 Ma 0 0 2	0 2 0 0 0 1 1 0 3 3 1 1 1	0 0 2 Nov 29 0 2 0 0 10 0 40 Ma	0 0 4 4 9 and r 1 2 0 0 0 12 0 0 14 4 9 Att 1 0 0 0	0 0 0 0 0 0 1 0 0 1 0 0 0 0 0 0 0 0 0 0	0 0 0 0 0 De 0 0 0 1 0 0 0 0 0 0 0 0 0 0 0 0 0 0 0	39 44 c 7 29 46 51 25 51 36 36 36	9 7 4 10 10 6 <b>105</b> 7 7 <b>Pts</b> 3 6 12	35, 22, 39 44, 46, 48, 42 41B, 29 40, 46 36, 51, 20 25 36, 21 36, 21 <b>Kick-by-Kick</b> 45M 51M, 25 33, 23, 32	0 1 0 0 0 0 1 1 0	Kid	0 0 0 0 0 0 0 0	0.0
Nov 17 Nov 24 Dec 8 Dec 15 Dec 21 Dec 29 Totals Playoffs Jan 4 Totals 2020 Net Sept 13 Sept 20 Sept 27 Oct 5	@ Phi Dal  KC @ Cin Buf Mia  Ten  W Engla  Opp Mia @ Sea LV @KC	W W W L L 4-3 L 0-1 1 M Pat W/L W W L L W W L L W L L W L L W L L W L	0 1 1 4 1 3 12 1 1 triots P/ Ma 3 3 3 3 3 3 3 3	0 1 1 4 1 3 12 1 1 1 1 1 1 1 1 1 1 1 1 1 1 1 1	3 2 1 2 3 1 14 2 2 2 Maa 0 1 3 3 1	3 4 2 2 3 1 177 2 2 FG Att 1 2 3 1 1	100.0 50.0 100.0 100.0 100.0 82.4 100.0 Pct 50.0 50.0 100.0 100.0	0 0 0 0 0 0 1 1 0 0	0 0 0 0 0 0 0 0 1 1 0 0 0 0 0 0 0 0 0 0	1 0 Releas 1 0 1 1 5 5 1 1 1 200   Ma	1 1 0 0 eed by 1 0 1 1 5 5 1 1 1 0 0 1 1 1 0 0 1 1 1 0 0 1 1 1 0 0 1 1 1 0 0 1 1 1 0 0 1 1 1 0 0 1 1 1 0 0 1 1 1 0 0 1 1 1 0 1 1 1 0 1 1 1 0 1 1 1 0 1 1 1 1 0 1 1 1 1 0 1 1 1 1 0 1	0 2 0 0 1 1 0 0 3 3 1 1 1 1 30 Ma 0 0 2 0 0	0 2 0 0 1 0 0 3 1 1 1 1	0 0 2 Nov 29 0 2 0 0 10 0 0 40 Ma 0 0	0 0 4 9 and r 1 2 0 0 0 12 0 0 12 0 0 1 1 1 0 0 1 1 0 0 1 1 1 0 0 1 1 1 1 0 0 1	0 0 0 0 0 1 0 0 1 0 0 0 1 0 0 0 0 0 0 0	0 0 0 0 0 0 0 0 0 0 0 0 0 0 0 0 0 0 0	39 44 c 7 29 46 51 25 51 36 36 - 25 33 43	9 7 4 10 10 6 <b>105</b> 7 7 <b>Pts</b> 3 6 6 12 4	35, 22, 39 44, 46, 48, 42 41B, 29 40, 46 36, 51, 20 25 36, 21 36, 21 <b>Kick-by-Kick</b> 45M 51M, 25 33, 23, 32 43	0 1 1 0 0 0 0 0 0 0 0 0 0 0 0 0 0 0 0 0		0 0 0 0 0 0 0 0	0.0
Nov 17 Nov 24 Dec 8 Dec 15 Dec 21 Dec 29 Totals Playoffs Jan 4 Totals 2020 Net Sept 13 Sept 20 Sept 27 Oct 5 Oct 18	@ Phi Dal  KC @ Cin Buf Mia  Ten  W Engla  Opp Mia @ Sea LV @ KC Den	W W W L W W L O-1 O-1 W W L W W L W W L W W L W W L L L L L	0 1 1 4 1 3 12 1 1 1 triots P/ Ma 3 3 3 3 0 0 0 1 1	0 1 1 4 1 3 12 1 1 1 1 1 1 1 1 3 3 3 4 4 1 1 1 1 1 1 1	3 2 1 2 3 1 1 14 2 2 2 MMa 0 1 3 3 1 2 2 2 2	3 4 2 2 3 1 177 2 2 FG Att 1 2 3 3 1 2	100.0 50.0 100.0 100.0 100.0 82.4 100.0 100.0 Pct 50.0 50.0 100.0 100.0 100.0 100.0	0 0 0 0 0 0 1 1 0 0 0 0 0 0 0 0 0 0 0 0	0 0 0 0 0 0 0 0 0 1 1 0 0 0 0 0 0 0 0 0	1 0 Releas 1 0 1 1 1 5 5 1 1 1 200 Ma 0 1 1 1 0 0 0 0	1 1 0 0 eed by 1 0 1 1 5 5 1 1 1 0 0 0 0	0 2 0 0 1 0 0 1 1 0 0 0 1 1 0 0 0 1 1 0 0 0 1 1 0 0 0 1 1 0 0 0 0 0 0 0 0 0 1 1 0 0 0 1 1 1 0 0 1 1 1 0 0 1 1 1 0 0 1 1 1 0 0 1	0 2 0 0 iots on 0 0 1 0 3 3 1 1 1 1 1 1 1 1 1 1 1 1 1 1	0 0 2 Nov 29 0 2 0 0 10 0 0 40 Ma 0 0 0	0 0 4 and r 1 2 0 0 0 12 0 0 0 14 1 0 0 1 1 1 1 1 1 1 1 1 1 1 1	0 0 0 0 0 1 0 1 0 0 1 0 0 0 1 0 0 0 0 0	0 0 0 0 0 0 0 0 0 0 0 0 0 0 0 0 0 0 0	39 44 6 7 29 46 51 25 51 36 36 36	9 7 4 10 10 6 105 7 7 7 Pts 3 6 12 4 6 6 6 7	35, 22, 39 44, 46, 48, 42 41B, 29 40, 46 36, 51, 20 25  36, 21 36, 21  Kick-by-Kick 45M 51M, 25 33, 23, 32 43 41, 38 40, 41 43, 33	0 1 1 0 0 0 0 0 0 0 0 0 0 0 0 0 0 0 0 0		0 0 0 0 0 0 0 0 0 0 0 0 0 0 0 0 0 0 0	0.0
Nov 17 Nov 24  Dec 8 Dec 15 Dec 21 Dec 29 Totals Playoffs Jan 4 Totals  2020 Ne  Date Sept 13 Sept 20 Sept 27 Oct 5 Oct 18 Oct 25 Nov 1 Nov 9	@ Phi Dal  KC @ Cin Buf Mia  Ten  W Engla  Opp Mia @ Sea LV @KC Den SF @ Buf @ NY.	W W W L W W L G-11 W W L W W L W W L L W W L L L L L L W W L L L L L W W W W W M M M M	0 1 1 4 1 3 12 1 1 1 triots P/ Ma 3 3 3 3 3 0 0 0 1 3 3	0 1 1 4 1 3 12 1 1 1 1 3 3 3 4 1 1 0 0 0 1 1 3 3 3 3 4 1 1 0 0 0 1 1 0 0 0 1 1 0 0 0 0 1 0	3 2 1 2 3 1 1 14 2 2 2 2 3 3 1 1 2 2 2 3 3	3 4 2 2 3 3 1 177 2 2 FG Att 1 2 3 3 1 2 2 2	100.0 50.0 100.0 100.0 100.0 82.4 100.0 100.0 Pct 50.0 50.0 100.0 100.0 100.0 100.0	0 0 0 0 0 0 0 0 0 0 0 0 0 0 0 0 0 0 0	0 0 0 0 0 0 0 1 1 0 0 1 19 Att 0 0 0 0 0 0 0 0 0 0 0 0 0 0 0 0 0 0	1 0 Releas 1 0 1 1 1 5 5 1 1 1 1 20 Ma 0 1 1 1 0 0 0 0 0 0 1 1	1 1 0 0 eed by 1 0 1 1 5 5 1 1 1 0 0 0 0 0 0	0 2 0 0 1 0 0 3 3 1 1 1 30 Ma 0 0 2 0 1 0 0 1 0 0 1 0 0 1 0 0 1 0 0 1 0 0 1 0 0 0 1 0 0 0 1 0	0 2 0 0 0 1 0 0 3 1 1 1 0 0 1 1 0 0 1 1 0 0 1 1 0 0 1 1 0 0 1 1 0 0 1 1 0 0 1 1 0 0 1 1 0 0 1 1 0 0 1 1 0 0 1 1 0 0 1 1 0 0 1 1 0 0 1 1 0 1 1 0 1 1 1 0 1	0 0 2 Nov 29 0 2 0 0 10 0 0 40 Ma 0 0 0 1 1 1 2 1 1 2 1 1 1 1 2 1 1 1 1 1	0 0 4 9 and r 1 2 0 0 0 12 0 0 14 1 0 0 0 1 1 1 2 1 1 1 1 1 1 1 1 1 1 1 1	0 0 0 0 0 1 1 0 0 1 0 0 1 0 0 0 0 0 0 0	0 0 0 0 1 0 1 0 0 1 0 0 0 1 0 0 0 0 1 0	39 44 7 29 46 51 25 51 36 36 36 - 25 33 43 41 41 43 51	9 7 4 10 10 6 105 7 7 7 Pts 3 6 6 6 7 12	35, 22, 39 44, 46, 48, 42 41B, 29 40, 46 36, 51, 20 25  36, 21 36, 21  Kick-by-Kick 45M 51M, 25 33, 23, 32 43 41, 38 40, 41 43, 33 45, 29, 51	0 1 1 0 0 0 0 0 0 0 0 0 0 0 0 0 0 0 0 0		0 0 0 0 0 0 0 0 0 0 0 0 0 0 0 0 0 0 0	0.0
Nov 17 Nov 24  Dec 8 Dec 15 Dec 21 Dec 29 Totals Playoffs Jan 4 Totals  2020 Ne  Date Sept 13 Sept 20 Sept 27 Oct 5 Oct 18 Oct 25 Nov 1 Nov 9 Nov 15	@ Phi Dal  KC @ Cin Buf Mia  Ten  W Engla  Opp Mia @ Sea LV @ KC Den SF @ Buf @ NY, Bal	W W W L W W L O-1 W W L W W L W W L L W W L L L L L L L	0 1 1 4 1 3 12 1 1 1 triots P/ Ma 3 3 3 3 3 0 0 0 1 1 3 2 2	0 1 1 4 1 1 3 12 1 1 1 1 1 3 3 3 4 1 1 0 0 0 1 1 0 0 1 1 0 0 0 1 1 0 0 0 1 1 0 0 0 1 1 0 0 0 0 1 0	3 2 1 2 3 1 1 14 2 2 2 2 3 1 1	3 4 2 2 3 3 1 177 2 2 2 5 3 1 1 2 2 2 3 3 1 1	100.0 50.0 100.0 100.0 100.0 82.4 100.0 100.0 Pct 50.0 50.0 100.0 100.0 100.0 100.0 100.0 100.0 100.0	0 0 0 0 0 0 0 0 0 0 0 0 0 0 0 0 0 0 0	0 0 0 0 0 0 0 1 1 0 0 1 19 Att 0 0 0 0 0 0 0 0 0 0 0 0 0 0 0 0 0 0	1 0 Releas 1 0 1 1 1 5 5 1 1 1 1 0 0 0 0 0 0 0 1 1 1 1	1 1 0 0 ed by 1 0 1 1 1 5 5 1 1 1 1 0 0 0 0 0 0 1 1 1	0 2 0 0 1 0 0 3 3 1 1 1 300 Ma 0 0 2 0 1 1 0 0 0 1 1 0 0 0 0 0 0 0 0 0	0 2 0 0 0 1 0 0 1 1 0 0 0 0 0 0 0 0 0 0	0 0 2 Nov 29 0 2 0 0 10 0 0 40 Ma 0 0 1 1 1 2 1 1 2 1 1 1 2 1 1 1 1 1 1 1	0 0 4 9 and r 1 2 0 0 0 12 0 0 14 1 0 0 1 1 1 2 1 1 0 0 0 1 1 1 2 1 1 0 0 0 1 1 1 0 0 0 1 1 1 0 0 0 1 1 1 0 0 0 1 1 1 0 0 0 1 1 1 0 0 0 1 1 1 0 0 0 1 1 1 0 0 0 1 1 1 0 0 0 1 1 1 0 0 0 1 1 1 1 0 0 0 1 1 1 1 0 0 0 1 1 1 1 0 0 0 1 1 1 1 0 0 0 1 1 1 1 0 0 0 1 1 1 1 0 0 0 1 1 1 1 0 0 0 1 1 1 1 0 0 0 1 1 1 1 1 0 0 0 1	0 0 0 0 0 0 1 1 0 0 0 0 0 0 0 0 0 0 1 0 0 0 0 1 0	0 0 0 0 1 0 1 0 0 1 0 0 50+ Att 0 0 0 0 1 0 0 0 0 0 0 0 0 0 0 0 0 0 0	39 44 c 7 29 46 51 25 51 36 36 36 	9 7 4 10 10 6 105 7 7 7 Pts 3 6 6 6 7 12 5 5	35, 22, 39 44, 46, 48, 42 41B, 29 40, 46 36, 51, 20 25  36, 21 36, 21  Kick-by-Kick 45M 51M, 25 33, 23, 32 43 41, 38 40, 41 43, 33 45, 29, 51 20	0 1 1 0 0 0 0 0 0 0 0 0 0 0 0 0 0 0 0 0		0 0 0 0 0 0 0 0 0 0 0 0 0 0 0 0 0 0 0	0.0
Nov 17 Nov 24  Dec 8 Dec 15 Dec 21 Dec 29 Totals Playoffs Jan 4 Totals  2020 Ne  Date Sept 13 Sept 20 Sept 27 Oct 5 Oct 18 Oct 25 Nov 1 Nov 9 Nov 15 Nov 22	@ Phi Dal  KC @ Cin Buf Mia  Ten  W Engla  Opp Mia @ Sea LV @ KC Den SF @ Buf @ NY, Bal @ Hou	W W W L W W L O-1 W W L L W W L L W W L L L L L L L L L	0 1 1 4 1 3 12 1 1 1 triots P/ Ma 3 3 3 3 3 0 0 0 1 1 3 2 2 2	0 1 1 4 1 1 3 12 1 1 1 1 1 3 3 3 4 4 1 0 0 0 1 1 0 0 1 1 0 0 0 1 1 0 0 0 1 1 0 0 0 1 1 0 0 0 0 1 0 0 0 0 0 1 0	3 2 1 2 3 1 1 4 2 2 2 2 3 1 1 2 2 2 3 3 1 2 2 2 3 3 1 2 2 3 3 1 2 2 3 3 1 2 3 3 1 2 3 3 1 2 3 3 1 2 3 3 1 2 3 3 1 2 3 3 1 2 3 3 3 1 2 3 3 3 1 2 3 3 3 1 2 3 3 3 1 2 3 3 3 1 2 3 3 3 1 2 3 3 3 1 2 3 3 3 3	3 4 2 2 3 3 1 177 2 2 FG Att 1 2 2 3 3 1 2 2 2 3 3 1 2	100.0 50.0 100.0 100.0 100.0 82.4 100.0 100.0 Pct 50.0 50.0 100.0 100.0 100.0 100.0 100.0 100.0 100.0 100.0	0 0 0 0 0 0 0 0 0 0 0 0 0 0 0 0 0 0 0	0 0 0 0 0 0 1 1 0 0 1 19 Att 0 0 0 0 0 0 0 0 0 0 0 0 0 0 0 0 0 0	1 0 Releas 1 0 1 1 5 5 1 1 1 20	1 1 0 0 ed by 1 0 1 1 1 5 5 1 1 1 1 0 0 0 0 0 0 1 1 0 0 0 0	0 2 0 0 1 0 0 1 1 0 0 1 1 0 0 0 1 1 0 0 1 1 0 0 1 1 0 0 1 1 0 0 1 1 0 0 0 1 1 0 0 0 1 1 0 0 0 1 1 0 0 0 1 1 0 0 0 1 1 0 0 0 1 1 0 0 0 0 1 1 0 0 0 0 1 1 0 0 0 0 1 1 0 0 0 0 0 1 1 0 0 0 0 0 1 1 0	0 2 0 0 0 0 0 0 0 0 0 0 0 0 0 0 0 0 0 0	0 0 2 Nov 29 0 2 0 0 0 10 0 0 0 40 Ma 0 0 1 1 1 2 1 1 1 2 1 1 1 1 2 1 1 1 1 1	0 0 4 4 9 and r 1 2 0 0 0 12 0 0 12 1 1 0 0 1 1 1 1 2 1 1 1 0 0 1 1	0 0 0 0 0 0 1 0 0 0 0 0 0 0 0 0 0 0 0 0	0 0 0 1 0 1 0 0 1 0 0 50+ Att 0 0 0 0 1 0 0 0 0 0 0 0 0 0 0 0 0 0 0	39 44 c 7 29 46 51 25 51 36 36 36 25 33 43 41 41 43 51 20 45	9 7 4 10 10 6 105 7 7 7 Pts 3 6 6 6 7 12 5 8	35, 22, 39 44, 46, 48, 42 41B, 29 40, 46 36, 51, 20 25  36, 21 36, 21  Kick-by-Kick 45M 51M, 25 33, 23, 32 43 41, 38 40, 41 43, 33 45, 29, 51 20 45, 36	0 1 1 0 0 0 0 0 0 0 0 0 0 0 0 0 0 0 0 0		0 0 0 0 0 0 0 0 0 0 0 0 0 0 0 0 0 0 0	0.0
Nov 17 Nov 24  Dec 8 Dec 15 Dec 21 Dec 29 Totals Playoffs Jan 4 Totals  2020 Ne  Date Sept 13 Sept 20 Sept 27 Oct 5 Oct 18 Oct 25 Nov 1 Nov 9 Nov 15 Nov 22 Nov 29	@ Phi Dal  KC @ Cin Buf Mia  Ten  W Engla  Opp Mia @ Sea LV @ KC Den SF @ Buf @ NYX, Bal @ Hou Ari	W W W L L W W L L W W L L W W L L L L L	0 1 1 4 4 1 3 12 1 1 1 1 triots P/ Ma 3 3 3 3 3 0 0 0 1 1 3 2 2 2 2 2	0 1 1 4 1 3 12 1 1 1 1 1 1 1 1 1 1 1 1 1 1 1 1	3 2 1 2 3 1 14 2 2 2 2 3 3 1 2 2 2 2 2 3 1 2 2 2 2	3 4 2 2 3 3 1 177 2 2 5 FG Att 1 2 2 2 2 3 3 1 2 2 2 2 2	100.0 50.0 100.0 100.0 100.0 82.4 100.0 100.0 Pct 50.0 50.0 100.0 100.0 100.0 100.0 100.0 100.0 100.0 100.0	0 0 0 0 0 0 0 0 0 0 0 0 0 0 0 0 0 0 0	0 0 0 0 0 0 1 1 0 0 1 19 Att 0 0 0 0 0 0 0 0 0 0 0 0 0 0 0 0 0 0	1 0 Releas 1 0 1 1 5 5 1 1 1 1 0 0 0 0 0 0 1 1 1 0 0 1 1	1 1 0 0 eed by 1 0 1 1 1 5 5 1 1 1 0 0 0 0 0 0 1 1 0 0 1	0 2 0 0 1 1 0 0 1 1 0 0 0 0 1 1 0 0 0 0 1 1 0 0 0 0 1 1 0 0 0 0 1 1 0 0 0 0 1 1 0 0 0 0 1 1 0 0 0 0 1 1 0 0 0 0 1 1 0 0 0 0 1 1 0 0 0 0 1 1 0 0 0 0 1 1 0 0 0 0 1 1 0 0 0 0 1 1 0 0 0 0 1 1 0 0 0 0 1 1 0 0 0 0 1 1 0	0 2 0 0 0 1 1 0 0 1 1 0 0 0 1 0 0 0 1 0 0 0 0 1 0	0 0 2 Nov 29 0 2 0 0 0 10 0 0 0 40 Ma 0 0 1 1 1 1 2 1 1 1 1 1 1 1 1 1 1 1 1 1	0 0 4 4 9 and r 1 2 0 0 0 12 0 0 12 1 1 1 1 2 1 1 1 0 0 1 1 0 1 1 0 0 1 0 0 1 0 0 1 0 0 1 0 0 1 0 0 1 0 0 1 0 0 1 0 0 1 0 0 0 1 0 0 0 1 0 0 0 1 0 0 0 0 1 0	0 0 0 0 0 0 1 1 0 0 0 5 <b>Ma</b> 0 0 0 0 0 0 0 0 0 0 0 0 0 0 0 0 0 0 0	0 0 0 0 1 0 1 0 0 1 0 0 50+ Att 0 0 0 0 0 0 0 0 0 0 0 0 0 0 0 0 0 0	39 44 c 7 29 46 51 25 51 36 36 25 33 43 41 41 43 51 20 45 50	9 7 4 10 10 6 105 7 7 7 Pts 3 6 6 7 12 5 8 8 8	35, 22, 39 44, 46, 48, 42 41B, 29 40, 46 36, 51, 20 25  36, 21 36, 21  Kick-by-Kick 45M 51M, 25 33, 23, 32 43 41, 38 40, 41 43, 33 445, 29, 51 20 45, 36 22, 50	0 1 1 0 0 0 0 0 0 0 0 0 0 0 0 0 0 0 0 0		0 0 0 0 0 0 0 0 0 0 0 0 0 0 0 0 0 0 0	0.0
Nov 17 Nov 24  Dec 8 Dec 15 Dec 21 Dec 29 Totals Playoffs Jan 4 Totals  2020 Nev  Date Sept 13 Sept 20 Sept 27 Oct 5 Oct 18 Oct 25 Nov 1 Nov 9 Nov 15 Nov 22 Nov 29 Dec 6	@ Phi Dal  KC @ Cin Buf Mia  Ten  W Engla  Opp Mia @ Sea LV @KC Den SF @ Buf en NY, Bal @ Hoto Ari @ LAC	W W L W W L O-1 w L W W L W W L W W L L L L L L L L W	0 1 1 4 4 1 3 12 1 1 1 1 1 1 1 1 1 1 1 1 1 1 1 1	0 1 1 4 1 3 12 1 1 1 1 1 1 1 1 1 1 1 1 1 1 1 1	3 2 1 2 3 1 14 2 2 2 3 3 1 2 2 2 3 1 2 2 1 1	3 4 2 2 3 3 1 177 2 2 2 3 3 1 2 2 2 3 1 2 2 1 1	100.0 50.0 100.0 100.0 100.0 82.4 100.0 100.0 100.0 100.0 100.0 100.0 100.0 100.0 100.0 100.0 100.0 100.0	0 0 0 0 0 0 0 0 0 0 0 0 0 0 0 0 0 0 0	0 0 0 0 0 0 1 1 0 0 0 0 0 0 0 0 0 0 0 0	1 0 Releas 1 0 1 1 5 5 1 1 1 1 0 0 0 0 0 0 1 1 1 0 0 1 0 1 0 0 1 1 0 0 1 0 0 1 0 1 0 0 1 0 1 0 0 1 0 1 0 0 1 0 0 1 0 1 0 0 1 0 0 1 0 0 1 0 0 1 0 0 1 0 0 1 0 0 1 0 0 1 0 0 0 1 0 0 0 0 1 0	1 1 0 0 ed by 1 0 1 1 1 5 5 1 1 1 1 0 0 0 0 0 0 1 1 0 0 0 0	0 2 0 0 1 1 0 0 0 1 1 0 0 0 0 1 1 0 0 0 0 1 1 0 0 0 0 1 1 0 0 0 0 1 1 0 0 0 0 1 1 0 0 0 0 1 1 0 0 0 0 1 1 0 0 0 0 1 1 0 0 0 0 1 1 0 0 0 0 1 1 0 0 0 0 1 1 0 0 0 0 1 1 0 0 0 0 1 1 0 0 0 0 1 1 0 0 0 0 1 1 0 0 0 0 1 1 0	0 2 0 0 0 1 1 0 0 0 1 1 0 0 0 0 1 1 0 0 0 0 1 1 0 0 0 0 1 1 0 0 0 0 1 1 0 0 0 0 1 1 0 0 0 0 1 1 0 0 0 0 1 1 0 0 0 0 1 1 0 0 0 0 1 1 0 0 0 0 1 1 0 0 0 0 1 1 0 0 0 0 1 1 0 0 0 0 1 1 0 0 0 0 1 1 0 0 0 0 1 1 0 0 0 0 1 1 0	0 0 2 Nov 29 0 2 0 0 0 10 0 0 0 11 1 1 1 2 1 1 1 0 0 0 0	0 0 4 4 9 and r 1 2 0 0 0 12 0 0 12 1 1 1 0 0 1 1 0 0 0 0	0 0 0 0 0 1 0 1 0 0 0 1 0 0 0 0 1 0	0 0 0 0 1 0 1 0 0 1 0 0 50+ Att 0 0 0 0 0 0 0 0 0 0 0 0 0 0 0 0 0 0	39 44 c 7 29 46 51 25 51 36 36 25 33 43 41 41 43 51 20 45 50 32	9 7 4 100 100 6 105 7 7 7 Pts 3 6 6 6 7 7 12 5 8 8 8 9 9	35, 22, 39 44, 46, 48, 42 41B, 29 40, 46 36, 51, 20 25  36, 21 36, 21  Kick-by-Kick 45M 51M, 25 33, 23, 32 43 41, 38 40, 41 43, 33 45, 29, 51 20 45, 36 22, 50 32	0 1 1 0 0 0 0 0 0 0 0 0 0 0 0 0 0 0 0 0		0 0 0 0 0 0 0 0 0 0 0 0 0 0 0 0 0 0 0	0.0
Nov 17 Nov 24  Dec 8 Dec 15 Dec 21 Dec 29 Totals Playoffs Jan 4 Totals  2020 Nev  Date Sept 13 Sept 20 Sept 27 Oct 5 Oct 18 Oct 25 Nov 1 Nov 9 Nov 15 Nov 22 Nov 29 Dec 6 Dec 10	@ Phi Dal  KC @ Cin Buf Mia  Ten  W Engla  Opp Mia @ Sea LV @ KC Den SF @ Buf Bal @ NY, Bal @ Hot Ari @ LAG @ LAF	W W W L L O-1 O-1 W/L W L L L L L L L W W W L L L L L L L	0 1 1 4 4 1 3 12 1 1 1 1 1 1 1 1 1 1 1 1 1 1 1 1	0 1 1 4 1 3 12 1 1 1 1 1 1 1 1 1 1 1 1 1 1 1 1	3 2 1 2 3 1 14 2 2 2 3 1 1 2 2 2 1 1 1	3 4 2 2 3 3 1 177 2 2 5 3 1 1 2 2 2 3 3 1 2 2 2 1 1 1 1	100.0 50.0 100.0 100.0 100.0 82.4 100.0 100.0 100.0 100.0 100.0 100.0 100.0 100.0 100.0 100.0 100.0 100.0 100.0 100.0 100.0	0 0 0 0 0 0 0 0 0 0 0 0 0 0 0 0 0 0 0	0 0 0 0 0 0 1 1 0 0 0 0 0 0 0 0 0 0 0 0	1 0 Releas 1 0 1 1 5 1 1 1 1 5 1 1 1 1 1 1 1 1 1 1	1 1 0 0 eed by 1 0 1 1 5 1 1 1 1 1 1 1 1 1 1 1 1 1 1 1	0 2 0 0 1 0 0 1 0 0 1 0 0 1 0 0 1 0 0 1 0 0 1 0 0 1 0 0 1 0 0 1 0 0 1 0 0 1 0 0 1 0 0 1 0 0 1 0 0 0 1 0 0 0 1 0 0 0 1 0 0 0 1 0 0 0 1 0 0 0 1 0 0 0 1 0 0 0 1 0 0 0 0 1 0 0 0 0 1 0 0 0 0 0 0 1 0	0 2 0 0 0 1 0 0 1 0 0 1 0 0 1 0 0 1 0 0 1 0 0 1 0 0 1 0 0 1 0 0 1 0 0 0 1 0 0 0 1 0 0 0 1 0 0 0 0 1 0	0 0 2 Nov 29 0 2 0 0 0 10 0 0 0 11 1 1 2 1 1 1 0 0 0 0	0 0 4 4 9 and r 1 2 0 0 0 12 0 0 0 14 1 1 0 0 1 1 0 0 0 0 0 0 0 0 0	0 0 0 0 0 1 0 1 0 0 1 0 0 0 1 0 0 0 0 0	0 0 0 0 1 0 1 0 0 1 0 0 50+ Att 0 0 0 0 0 1 0 0 0 0 0 0 0 0 0 0 0 0 0	39 44 c 7 29 46 51 25 51 36 36 25 33 43 41 41 43 51 20 45 50 32 29	9 7 4 100 100 6 105 7 7 7 Pts 3 6 6 12 4 6 6 6 7 12 5 8 8 8 9 3	35, 22, 39 44, 46, 48, 42 41B, 29 40, 46 36, 51, 20 25  36, 21 36, 21  Kick-by-Kick 45M 51M, 25 33, 23, 32 43 41, 38 40, 41 43, 33 45, 29, 51 20 45, 36 22, 50 32 29	0 1 1 0 0 0 0 0 0 0 0 0 0 0 0 0 0 0 0 0		0 0 0 0 0 0 0 0 0 0 0 0 0 0 0 0 0 0 0	0.0
Nov 17 Nov 24  Dec 8 Dec 15 Dec 21 Dec 29 Totals Playoffs Jan 4 Totals  2020 Nev  Date Sept 13 Sept 20 Sept 27 Oct 5 Oct 18 Oct 25 Nov 1 Nov 9 Nov 15 Nov 22 Nov 29 Dec 6 Dec 10 Dec 20	@ Phi Dal  KC @ Cin Buf Mia  Ten  W Engla  Opp Mia @ Sea LV @ KC Den SF @ Buf W NY Bal Hol Ari @ LAC @ LAC @ Mia	W W W L L O-1 O-1 W/L W L L L L L L W W L L L L L L L W W L	0 1 1 4 1 3 12 1 1 1 triots P/ Ma 3 3 3 3 0 0 0 1 1 3 2 2 2 2 6 6 0 0 0	0 1 1 4 1 3 12 1 1 1 1 1 3 3 3 3 4 4 1 0 0 0 1 1 3 3 2 2 6 6 0 0 0 0 0 0 0 0 0 0 0 0 0 0 0 0	3 2 1 2 3 1 14 2 2 2 3 3 1 2 2 2 3 1 1 4 4	3 4 2 2 3 3 1 177 2 2 5 4 1 2 2 2 3 3 1 2 2 2 1 1 4 4	100.0 50.0 100.0 100.0 100.0 82.4 100.0 100.0 100.0 100.0 100.0 100.0 100.0 100.0 100.0 100.0 100.0 100.0 100.0 100.0 100.0 100.0	0 0 0 0 0 0 0 0 0 0 0 0 0 0 0 0 0 0 0	0 0 0 0 0 0 1 1 0 0 0 0 0 0 0 0 0 0 0 0	1 0 Releas 1 0 1 1 5 1 1 1 1 5 1 1 1 1 1 1 1 1 1 1	1 1 0 0 eed by 1 0 1 1 5 1 1 1 1 1 1 1 1 1 1 1 1 1 1 1	0 2 0 0 1 0 0 0 1 0 0 0 1 0 0 0 1 0 0 0 1 0 0 0 1 0 0 0 1 0 0 0 0 1 0	0 2 0 0 0 1 1	0 0 2 Nov 28 0 2 0 0 0 10 0 0 0 1 1 1 2 1 1 1 0 0 0 0	0 0 4 4 9 and r 1 2 0 0 0 12 0 0 0 1 1 1 1 0 0 1 1 0 0 0 3 3	0 0 0 0 0 1 0 0 0 0 0 0 0 0 0 0 0 0 0 0	0 0 0 1 0 1 0 0 1 0 0 50+ Att 0 0 0 0 0 1 0 0 0 0 0 0 0 0 0 0 0 0 0	39 44 c 7 29 46 51 25 51 36 36 25 33 43 41 41 41 43 51 20 45 50 32 29 45	9 7 4 10 10 6 105 7 7 7 Pts 3 6 6 12 4 6 6 6 7 7 12 5 8 8 8 9 9 3 12	35, 22, 39 44, 46, 48, 42 41B, 29 40, 46 36, 51, 20 25  36, 21 36, 21  Kick-by-Kick  45M 51M, 25 33, 23, 32 43 41, 38 40, 41 43, 33 45, 29, 51 20 45, 36 22, 50 32 29 45, 36, 45, 42	0 1 1 0 0 0 0 0 0 0 0 0 0 0 0 0 0 0 0 0		0 0 0 0 0 0 0 0 0 0 0 0 0 0 0 0 0 0 0	0.0
Nov 17 Nov 24  Dec 8 Dec 15 Dec 21 Dec 29 Totals Playoffs Jan 4 Totals  2020 Nev  Date Sept 13 Sept 20 Sept 27 Oct 5 Oct 18 Oct 25 Nov 1 Nov 9 Nov 15 Nov 22 Nov 29 Dec 6 Dec 10 Dec 20 Dec 28	@ Phi Dal  KC @ Cin Buf Mia  Ten  W Engla  Opp Mia @ Sea LV @ KC Den SF @ Buf @ NY, Bal @ Hol Ari @ LAR @ Mia Buf	W W W L W W L C C C C C C C C C C C C C	0 1 1 4 1 3 12 1 1 1 triots P/ Ma 3 3 3 3 0 0 0 1 1 3 2 2 2 2 6 6 0 0 0 0 0 0	0 1 1 4 1 3 12 1 1 1 1 1 1 3 3 3 4 4 1 0 0 0 1 1 3 3 2 2 6 6 0 0 0 1 1 1 0 0 0 0 0 1 1 1 0 0 0 0	3 2 1 2 3 1 14 2 2 2 3 3 1 2 2 2 2 1 1 4 4 1 1	3 4 2 2 3 3 1 177 2 2 FG Att 1 2 2 2 3 3 1 2 2 2 1 1 4 4 1	100.0 50.0 100.0 100.0 100.0 82.4 100.0 100.0 100.0 100.0 100.0 100.0 100.0 100.0 100.0 100.0 100.0 100.0 100.0 100.0 100.0	0 0 0 0 0 0 0 0 0 0 0 0 0 0 0 0 0 0 0	0 0 0 0 0 0 1 1 0 0 0 0 0 0 0 0 0 0 0 0	1 0 Releas 1 0 1 1 5 1 1 1 1 5 1 1 1 1 1 1 1 1 1 1	1 1 0 0 eed by 1 0 1 1 5 1 1 1 1 1 1 1 1 1 1 1 1 1 1 1	0 2 0 0 1 0 0 1 1 0 0	0 2 0 0 1 0 0 0 1 0 0 0 1 0 0 0 1 0 0 0 1 0 0 0 1 0 0 0 1 0 0 0 1 0 0 0 1 0 0 0 0 1 0	0 0 2 Nov 28 0 2 0 0 0 10 0 0 0 1 1 1 2 1 1 1 0 0 0 0	0 0 4 4 9 and r 1 2 0 0 0 12 0 0 0 1 1 1 2 1 1 1 0 0 0 0	0 0 0 0 0 1 0 0 0 0 0 0 0 0 0 0 0 0 0 0	0 0 0 1 0 1 0 0 1 0 0 50+ Att 0 0 0 0 0 1 0 0 0 0 0 0 0 0 0 0 0 0 0	39 44 c 7 29 46 51 25 51 36 36 36 25 33 43 41 41 41 43 51 20 45 50 32 29 45 45	9 7 4 100 100 6 105 7 7 7 Pts 3 6 6 12 4 6 6 6 7 7 12 5 8 8 8 9 3 3 12 3 3	35, 22, 39 44, 46, 48, 42 41B, 29 40, 46 36, 51, 20 25  36, 21 36, 21  Kick-by-Kick 45M 51M, 25 33, 23, 32 43 41, 38 40, 41 43, 33 45, 29, 51 20 45, 36 22, 50 32 29	0 1 1 0 0 0 0 0 0 0 0 0 0 0 0 0 0 0 0 0		0 0 0 0 0 0 0 0 0 0 0 0 0 0 0 0 0 0 0	0.0
Nov 17 Nov 24  Dec 8 Dec 15 Dec 21 Dec 29 Totals Playoffs Jan 4 Totals  2020 Nev  Date Sept 13 Sept 20 Sept 27 Oct 5 Oct 18 Oct 25 Nov 1 Nov 9 Nov 15 Nov 22 Nov 29 Dec 6 Dec 10 Dec 20	@ Phi Dal  KC @ Cin Buf Mia  Ten  W Engla  Opp Mia @ Sea LV @ KC Den SF @ Buf W NY Bal Hol Ari @ LAC @ LAC @ Mia	W W W L L O-1 O-1 W/L W L L L L L L W W L L L L L L L W W L	0 1 1 4 1 3 12 1 1 1 triots P/ Ma 3 3 3 3 0 0 0 1 1 3 2 2 2 2 6 6 0 0 0	0 1 1 4 1 3 12 1 1 1 1 1 3 3 3 3 4 4 1 0 0 0 1 1 3 3 2 2 6 6 0 0 0 0 0 0 0 0 0 0 0 0 0 0 0 0	3 2 1 2 3 1 14 2 2 2 3 3 1 2 2 2 2 1 1 4 4	3 4 2 2 3 3 1 177 2 2 5 4 1 2 2 2 3 3 1 2 2 2 1 1 4 4	100.0 50.0 100.0 100.0 100.0 82.4 100.0 100.0 100.0 100.0 100.0 100.0 100.0 100.0 100.0 100.0 100.0 100.0 100.0 100.0 100.0 100.0 100.0 100.0 100.0	0 0 0 0 0 0 0 0 0 0 0 0 0 0 0 0 0 0 0	0 0 0 0 0 0 1 1 0 0 0 0 0 0 0 0 0 0 0 0	1 0 Releas 1 0 1 1 5 1 1 1 1 5 1 1 1 1 1 1 1 1 1 1	1 1 0 0 eed by 1 0 1 1 5 1 1 1 1 1 1 1 1 1 1 1 1 1 1 1	0 2 0 0 1 0 0 0 1 0 0 0 1 0 0 0 1 0 0 0 1 0 0 0 1 0 0 0 1 0 0 0 0 1 0	0 2 0 0 0 1 1	0 0 2 Nov 28 0 2 0 0 0 10 0 0 0 1 1 1 2 1 1 1 0 0 0 0	0 0 4 4 9 and r 1 2 0 0 0 12 0 0 0 1 1 1 1 0 0 1 1 0 0 0 3 3	0 0 0 0 0 1 0 0 0 0 0 0 0 0 0 0 0 0 0 0	0 0 0 1 0 1 0 0 1 0 0 50+ Att 0 0 0 0 0 1 0 0 0 0 0 0 0 0 0 0 0 0 0	39 44 c 7 29 46 51 25 51 36 36 25 33 43 41 41 41 43 51 20 45 50 32 29 45	9 7 4 10 10 6 105 7 7 7 Pts 3 6 6 12 4 6 6 6 7 7 12 5 8 8 8 9 9 3 12	35, 22, 39 44, 46, 48, 42 41B, 29 40, 46 36, 51, 20 25  36, 21 36, 21 36, 21  Kick-by-Kick  45M 51M, 25 33, 23, 32 43 41, 38 40, 41 43, 33 45, 29, 51 20 45, 36 22, 50 32 29 45, 36, 45, 42 45	0 1 1 0 0 0 0 0 0 0 0 0 0 0 0 0 0 0 0 0		0 0 0 0 0 0 0 0 0 0 0 0 0 0 0 0 0 0 0	0.0

### **NICK FOLK'S GAME-BY-GAME**

2021 140	w Englar	nd Pat	riots																				
	W Ellylai	luru	PA	T		FG		1-19	:	20-29	30	-39	40	-49	5	0+					Kio	koffs	
Date		W/L	Ma	Att	Ma	Att	Pct	Ma At	t Ma	Att	Ma	Att	Ma	Att	Ma	Att	LG	Pts	Kick-by-Kick	No	InEZ	TB	PctTB
Sept 12		L	1	1	3	3	100.0		0 1		1	1	1	1	0	0	42	10	27, 42, 33	0	-	0	-
Sept 19	@ NYJ		1	2	4	4	100.0		0 1		1	1	2	2	0	0	49	13	46, 49, 32, 26	0	-	0	-
Sept 26 Oct 3	NO TB	L	2	1 2	2 1	2	100.0 50.0		0   1 0   1	1	0	0	1	0	0	0 1	45 27	7 5	45, 26 27, 56M	0		0	
Oct 10	@ Hou		1	2	4	4	100.0		0 1	1	1	1	0	0	2	2	52	13	52, 52, 32, 21	0	-	0	
Oct 17	Dal	Ľ	3	3	0	0	-		0 0		0	0	0	0	0	0	-	3	-	0	_	0	-
Oct 24	NYJ	W	6	7	2	2	100.0		0 0		1	1	0	0	1	1	50	12	39, 50	0	-	0	-
Oct 31	@ LAC	W	1	1	4	4	100.0		0 1	1	1	1	2	2	0	0	48	13	24, 48, 48, 30	0	-	0	-
Nov 7	@ Car	W	3	3	1	2	50.0		0 0		1	1	0	0	0	1	37	6	37, 54M	2	-	1	50.0
Nov 14	Cle	W	6	6	1	1	100.0		0 0		1	1	0	0	0	0	38	9	38	2	-	0	0.0
Nov 18 Nov 28	@ Atl Ten	W	1	2	4 5	4	100.0 83.3		0 0		2	2	1	1	1	1 2	53 52	13 18	32, 44, 53, 33 22, 37, 44, 53, 28, 52	1 0		0	0.0
Dec 6	@ Buf	W	0	0	2	2	100.0		0 0		1	1	1	1	0	0	41	6	41, 34	4	-	3	75.0
Dec 18	@ Ind	L	2	2	1	1	100.0		0 1	1	0	0	0	0	0	0	25	5	25	1	-	0	0.0
Dec 26	Buf	L	3	3	0	0	-		0 0	0	0	0	0	0	0	0	-	3	-	0	-	0	-
Jan 2	Jax	W	5	6	1	1	100.0	0 (	0 0	0	0	0	1	1	0	0	43	8	43	0	-	0	-
Jan 9	@ Mia	L	3	3	1	1	100.0		0 0		0	0	1	1	0	0	43	6	43	0	-	0	-
Totals		10-7	42	47	36	39	92.3	0 (	0 9	9	11	11	11	11	5	8	53	150		10	-	4	40.0
Playoffs		-	2	2	4	4	100.0	0 4	0 0	0	0	0	- 1	4	0	0	4.4	F	44	2		^	
Jan 15 Totals	@Buf	<u>L</u>	2	2	1_ 1	1_ 1	100.0		0 0		0	0	1	1	0	0	44 44	<u>5</u> 5	44	2	-	0	0.0
Totals		_		2	'	'	100.0	0 1	0 1 0	U	1 0	U	'	' '	U	0	77	0				U	0.0
2022 Ne	w Englar	nd Pat	riots																				
			PA			FG	_	1-19	100	20-29	4	-39		-49		0+				1		koffs	
Date		W/L	Ma	Att	Ma	Att	Pct	Ma At			Ma	Att	Ma	Att	Ma	Att	LG	Pts	Kick-by-Kick		InEZ	TB	PctTB
Sept 11 Sept 18	@ Mia @ Pit	L W	1 2	1 2	0 1	0	50.0		0 0 1		0	0	0	0	0	0 1	28	1 5	28, 52m	0	0	0	
Sept 16	Bal	L	2	2	2	2	100.0		0 0		1	1	0	0	1	1	50	8	35, 50	0	0	0	
Oct 2	@ GB	Ĺ	3	3	1	1	100.0		0 0		1	1	0	0	0	0	37	6	37	1	NA	0	0.0
Oct 9	Det	W	2	2	5	5	100.0		0 1	1	3	3	1	1	0	0	44	17	37, 32, 44, 37, 29	0	0	0	-
Oct 16	@ Cle	W	5	5	1	2	50.0	1 '	1 0	0	0	0	0	1	0	0	19	8	19, 45m	0	0	0	-
Oct 24	Chi	L	2	2	0	0	-		0 0		0	0	0	0	0	0	-	2		0	0	0	-
Oct 30	@ NYJ		1	1	5	5	100.0		0 0		1	1	3	3	1	1	52	16	31, 42, 49, 45, 52	0	0	0	-
Nov 6 Nov 20	Ind NYJ	W	2	2	4 1	4	100.0 33.3		0 1	1	0	0	3	3	0	0	49	14	34, 46, 23, 25 24, 44m, 43m	0	0 NA	0	-
Nov 24	@ Min	L	2	2	4	4	100.0		0 2	2	1	1	1	1	0	0	24 46	4 14	34, 46, 23, 25	7	NA	1	14.3
Dec 1	Buf			1	1	2	50.0					1		'		0	39	4	48m, 39			0	-
Dec 12		L	1					0 1	0   0	U	1		0	1	0	U		- 4		0			
200 12	@ Ari	L W	3	3	2	2	100.0		0 0 0 1	0 1	1 0	0	0	1	0 1	1	51	9	51, 23	0 5	0 NA	0	0.0
Dec 12					2	2	100.0 100.0	0 (												_	0		0.0 0.0
Dec 18 Dec 24	@ Ari @ LV Cin	W L L	3 1 0	3 1 2	3 0		100.0	0 (	0 1 0 1 0 0	1 1 0	0 0 0	0 0 0	0 1 0	0 1 0	1 1 0	1 1 0	51 54 -	9 10 0	51, 23 24, 47, 54	5 6 0	0 NA NA 0	0 0 0	0.0
Dec 18 Dec 24 Jan 1	@ Ari @ LV Cin Mia	W L L W	3 1 0 2	3 1 2 3	3 0 1	3 0 1	100.0	0 (	0 1 0 1 0 0 0 0	1 1 0	0 0 0 0	0 0 0	0 1 0 1	0 1 0 1	1 1 0 0	1 1 0 0	51 54 - 49	9 10 0 5	51, 23 24, 47, 54 49	5 6 0 5	0 NA NA 0 NA	0 0 0 2	0.0 - 40.0
Dec 18 Dec 24 Jan 1 Jan 8	@ Ari @ LV Cin	W L L W L	3 1 0 2 2	3 1 2 3 2	3 0 1 1	3 0 1 1	100.0 100.0 100.0	0 ( 0 ( 0 ( 0 (	0 1 0 1 0 0 0 0 0 0	1 1 0 0 1	0 0 0 0	0 0 0 0	0 1 0 1 0	0 1 0 1 0	1 1 0 0	1 1 0 0 0	51 54 - 49 24	9 10 0 5 5	51, 23 24, 47, 54	5 6 0 5 5	0 NA NA 0 NA NA	0 0 0 2 0	0.0 - 40.0 0.0
Dec 18 Dec 24 Jan 1	@ Ari @ LV Cin Mia	W L L W	3 1 0 2 2	3 1 2 3	3 0 1	3 0 1	100.0	0 ( 0 ( 0 ( 0 (	0 1 0 1 0 0 0 0	1 1 0 0 1	0 0 0 0	0 0 0	0 1 0 1	0 1 0 1	1 1 0 0	1 1 0 0	51 54 - 49	9 10 0 5	51, 23 24, 47, 54 49	5 6 0 5	0 NA NA 0 NA	0 0 0 2	0.0 - 40.0
Dec 18 Dec 24 Jan 1 Jan 8 Totals	@ Ari @ LV Cin Mia	W L W L	3 1 0 2 2 2	3 1 2 3 2 35	3 0 1 1	3 0 1 1 37	100.0 100.0 100.0	0 ( 0 ( 0 ( 0 ( 1 1	0 1 0 1 0 0 0 0 0 1 1 9	1 1 0 0 1 <b>9</b>	0 0 0 0 0 0	0 0 0 0 0	0 1 0 1 0	0 1 0 1 0	1 1 0 0 0 4	1 1 0 0 0 5	51 54 - 49 24	9 10 0 5 5	51, 23 24, 47, 54 49	5 6 0 5 5	0 NA NA 0 NA NA	0 0 0 2 0	0.0 - 40.0 0.0
Dec 18 Dec 24 Jan 1 Jan 8 Totals	@ Ari @ LV Cin Mia Buf	W L W L 8-9	3 1 0 2 2 32	3 1 2 3 2 35	3 0 1 1 32	3 0 1 1 37	100.0 100.0 100.0 82.9	0 0 0 0 0 0 0 0 0 1 1 1 1-19	0 1 0 1 0 0 0 0 0 0 0 1 1 9	1 1 0 0 1 9	0 0 0 0 0 8	0 0 0 0 8	0 1 0 1 0 10	0 1 0 1 0 14	1 1 0 0 0 4	1 1 0 0 0 5	51 54 - 49 24 <b>54</b>	9 10 0 5 5 128	51, 23 24, 47, 54 49 24	5 6 0 5 5 32	0 NA NA 0 NA NA 10	0 0 2 0 3	0.0 - 40.0 0.0 9.4
Dec 18 Dec 24 Jan 1 Jan 8 Totals 2023 Tel	@ Ari @ LV Cin Mia Buf	W L W L	3 1 0 2 2 32 32 PA	3 1 2 3 2 35	3 0 1 1 32	3 0 1 1 37 FG Att	100.0 100.0 100.0 82.9	0 0 0 0 0 0 0 0 0 1 1 -119 Ma At	0 1 0 1 0 0 0 0 0 0 1 1 9	1 1 0 0 1 9	0 0 0 0 0 0	0 0 0 0 0	0 1 0 1 0	0 1 0 1 0	1 1 0 0 0 4	1 1 0 0 0 5	51 54 - 49 24 <b>54</b>	9 10 0 5 5 <b>128</b>	51, 23 24, 47, 54 49 24 Kick-by-Kick	5 6 0 5 5 32	0 NA NA 0 NA NA 10	0 0 2 0 3	0.0 40.0 0.0 9.4
Dec 18 Dec 24 Jan 1 Jan 8 Totals  2023 Tel  Date Sept 10	@ Ari @ LV Cin Mia Buf  nnessee Opp @ NO	W L W L 8-9 Titans	3 1 0 2 2 2 32 8 PA	3 1 2 3 2 35 T Att 0	3 0 1 1 32 Ma	3 0 1 1 37 FG Att	100.0 100.0 100.0 82.9 Pct	0 0 0 0 0 0 0 0 1 1 1 1 1 1 1 1 1 1 1 1	0 11 0 0 0 0 0 0 0 1 1 9	1 1 0 0 1 9	0 0 0 0 0 8	0 0 0 0 0 8	0 1 0 1 0 10	0 1 0 1 0 14 -49 Att	1 1 0 0 0 4 4 5 Ma	1 0 0 0 5 <b>0</b> + Att	51 54 - 49 24 <b>54</b>	9 10 0 5 5 <b>128</b> Pts	51, 23 24, 47, 54 49 24 <b>Kick-by-Kick</b> 50, 27, 31, 45, 29	5 6 0 5 5 32	0 NA NA 0 NA NA 10	0 0 0 2 0 3 skoffs TB	0.0 40.0 0.0 9.4 PctTB
Dec 18 Dec 24 Jan 1 Jan 8 Totals  2023 Tel  Date Sept 10 Sept 17	@ Ari @ LV Cin Mia Buf  nnessee Opp @ NO	W L W L 8-9	3 1 0 2 2 32 32 PA	3 1 2 3 2 35	3 0 1 1 32	3 0 1 1 37 FG Att	100.0 100.0 100.0 82.9	0 0 0 0 0 0 0 0 0 0 0 0 0 0 0 0 0 0 0	0 11 0 0 0 0 0 0 0 1 1 9	1 1 0 0 1 9 20-29 Att	0 0 0 0 0 8	0 0 0 0 0 <b>8</b> <b>8</b> <b>9-39</b> <b>Att</b>	0 1 0 1 0 10 40 Ma	0 1 0 1 0 14 -49 Att	1 1 0 0 0 4	1 0 0 0 5 <b>0</b>	51 54 - 49 24 <b>54</b>	9 10 0 5 5 <b>128</b>	51, 23 24, 47, 54 49 24 Kick-by-Kick	5 6 0 5 5 32	0 NA NA 0 NA NA 10	0 0 2 0 3 skoffs	0.0 40.0 0.0 9.4
Dec 18 Dec 24 Jan 1 Jan 8 Totals  2023 Tel  Date Sept 10	@ Ari @ LV Cin Mia Buf  nnessee Opp @ NO LAC	W L W L 8-9 Titans	3 1 0 2 2 2 32 32 PA	3 1 2 3 2 35	3 0 1 1 32 Ma 5 2	3 0 1 1 37 FG Att 5 2 1	100.0 100.0 100.0 82.9 Pct 100.0 100.0	0 0 0 0 0 0 0 0 0 0 0 0 0 0 0 0 0 0 0	0 1 0 1 0 0 0 0 0 0 0 1 1 9	1 1 0 0 1 9 20-29 Att 2 0 0	0 0 0 0 0 8 8	0 0 0 0 8 8 9-39 Att	0 1 0 1 0 10 10 40 Ma	0 1 0 14 -49 Att	1 1 0 0 0 4 4 5 Ma	1 1 0 0 0 5 <b>0</b> + Att	51 54 - 49 24 <b>54</b> <b>LG</b> 50 41	9 10 0 5 5 <b>128</b> <b>Pts</b> 15 9	51, 23 24, 47, 54 49 24 <b>Kick-by-Kick</b> 50, 27, 31, 45, 29 33, 41	5 6 0 5 5 32	0 NA NA 0 NA 10 Kid InEZ 2 4	0 0 2 0 3 skoffs TB 1 4	0.0 - 40.0 0.0 <b>9.4</b> PctTB 16.7 80.0
Dec 18 Dec 24 Jan 1 Jan 8 Totals  2023 Tel  Date Sept 10 Sept 17 Sept 24 Oct 1 Oct 8	@ Ari @ LV Cin Mia Buf  nnessee Opp @ NO LAC @ Cle Cin @ Ind	W L W L 8-9  Titans  W/L W L W L W L W L	3 1 0 2 2 32 32 8 PA Ma 0 3 0 3 1	3 1 2 3 2 35 T Att 0 3 0 3 1	3 0 1 1 32 Ma 5 2 1 2 3	3 0 1 1 37 FG Att 5 2 1 2 3	100.0 - 100.0 100.0 82.9 Pct 100.0 100.0 100.0 100.0 100.0	0 0 0 0 0 0 0 0 0 0 0 0 0 0 0 0 0 0 0	100	1 1 0 0 1 9 20-29 Att 2 0 0 0	0 0 0 0 8 8 30 Ma 1 1 0 1	0 0 0 0 8 8 9-39 Att 1 1 0 1	0 1 0 1 0 10 10 Ma 1 1 1 0 0	0 1 0 14 14 -49 Att 1 1 1 0 0	1 1 0 0 0 4 5 Ma 1 0 0 1 1	1 1 0 0 0 5 5 0+ Att 1 0 0 0 1 1	51 54 - 49 24 <b>54</b> <b>54</b> <b>LG</b> 50 41 44 53 53	9 10 0 5 5 <b>128</b> <b>Pts</b> 15 9 3	51, 23 24, 47, 54 49 24 <b>Kick-by-Kick</b> 50, 27, 31, 45, 29 33, 41 44 53, 35 27, 53, 34	5 6 0 0 5 5 32 No 6 5 2 6 6 5	0 NA NA 0 NA 10 Kio InEZ 2 4 2 5 3	0 0 2 0 3 skoffs TB 1 4 1 5 3	0.0 40.0 0.0 9.4 PctTB 16.7 80.0 50.0 83.3 60.0
Dec 18 Dec 24 Jan 1 Jan 8 Totals  2023 Tet  Date Sept 10 Sept 17 Sept 24 Oct 1 Oct 8 Oct 15	@ Ari @ LV Cin Mia Buf  nnessee Opp @ NO LAC @ Cle Cin @ Ind Bal	W L W L W L W L W L W L L W L L W L L L W L L L W L L L W L L L W L L L W L L L W L L W L L L W M L M M M M	3 1 0 2 2 32 32 Ma 0 3 0 3 1	3 1 2 3 2 35 TT Att 0 3 3 0 3 1 1 1	3 0 1 1 32 Ma 5 2 1 2 3 3	3 0 1 1 37 FG Att 5 2 1 2 3 3 3	100.0 100.0 100.0 82.9 Pct 100.0 100.0 100.0 100.0	0 0 0 0 0 0 0 0 0 0 0 0 0 0 0 0 0 0 0	100	1 1 0 0 1 9 20-29 Att 2 0 0 0 1 2	0 0 0 0 0 8 8 30 Ma 1 1 0 1 1	0 0 0 0 8 8 Att 1 1 0 0 1 1	0 1 0 1 0 10 10 Ma 1 1 1 0 0 0 0 0 0 0 0 0 0 0 0 0 0 0 0	0 1 0 14 14 49 Att 1 1 1 0 0 0	1 1 0 0 0 4 5 Ma 1 0 0 1 1 0	1 1 0 0 0 5 5 0 + Att 1 0 0 0 1 1 1 1 0 0 1 0 0 1 1 0 0 1 1 0 0 1 1 1 0 0 1 1 1 0 0 0 1 1 1 0 0 0 0 1 1 0	51 54 - 49 24 <b>54</b> <b>54</b> <b>LG</b> 50 41 44 53 53 38	9 10 0 5 5 128 Pts 15 9 3 9 10 10	51, 23 24, 47, 54 49 24 <b>Kick-by-Kick</b> 50, 27, 31, 45, 29 33, 41 44 53, 35	5 6 0 5 5 32 No 6 5 2 6 5 5 5	0 NA NA 0 NA 10 Kic InEZ 2 4 2 5 3 4	0 0 2 0 3 skoffs TB 1 4 1 5 3 2	0.0 40.0 0.0 <b>9.4</b> PctTB 16.7 80.0 50.0 83.3 60.0 40.0
Dec 18 Dec 24 Jan 1 Jan 8 Totals  2023 Tel  Date Sept 10 Sept 17 Sept 24 Oct 1 Oct 8 Oct 15 Oct 29	@ Ari @ LV Cin Mia Buf  nnessee Opp @ NO LAC @ Cle Cin @ Ind Bal Atl	W L W L W L W L W L W L W W L W W L W W L W	3 1 0 2 2 32 32 Ma 0 3 0 3 1 1 4	3 1 2 3 2 35 TT Att   0 3 3 0 3 1 1 4	3 0 1 1 32 Ma 5 2 1 2 3 3 0	3 0 1 1 37 FG Att 5 2 1 2 3 3 0	100.0 100.0 100.0 82.9 Pct 100.0 100.0 100.0 100.0 100.0	0 0 0 0 0 0 0 0 0 0 0 0 0 0 0 0 0 0 0	100	1 1 0 0 1 9 20-29 Att 2 0 0 0 1 2 0	0 0 0 0 0 8 8 30 Ma 1 1 0 1 1 1	0 0 0 0 0 8 8 9-Att 1 1 1 0 0 1 1 1	0 1 0 1 0 10 10 Ma 1 1 1 0 0 0 0 0	0 1 0 1 1 0 14 -49 Att 1 1 1 0 0 0 0 0 0 0 0 0 0 0 0 0 0 0 0	1 1 0 0 0 4 4 5 Ma 1 0 0 1 1 0 0	1 1 0 0 0 5 5 0 4tt 1 0 0 0 1 1 1 0 0 0 0 0	51 54 - 49 24 54 54 - LG 50 41 44 53 53 38 -	9 10 0 5 5 128 Pts 15 9 3 9 10 10 4	51, 23 24, 47, 54 49 24 <b>Kick-by-Kick</b> 50, 27, 31, 45, 29 33, 41 44 53, 35 27, 53, 34 26, 27, 38	5 6 0 0 5 5 5 32 No 6 5 5 5 5 5 5 5 5	0 NA NA 0 NA NA 10 Kic InEZ 2 4 2 5 5 3 4 4 4	0 0 2 0 3 sekoffs TB 1 4 1 5 3 2 3	0.0 - 40.0 0.0 9.4 PctTB 16.7 80.0 50.0 83.3 60.0 40.0 60.0
Dec 18 Dec 24 Jan 1 Jan 8 Totals  2023 Tel  Date Sept 10 Sept 17 Sept 24 Oct 1 Oct 8 Oct 15 Oct 29 Nov 2	@ Ari @ LV Cin Mia Buf  nnessee Opp @ NO LAC @ Cle Cin @ Ind Bal Atl @ Pit	W L W L W L W L W L W L W L W L W L L W L W L L W L W L L W L W L L W L W L L W L W L L W L W L W L W L W L W L W L W L W L W L W M L W M L W M L W M L W M L W M L W M L W M L W M L W M L W M L W M M M M	3 1 0 2 2 32 32 PA Ma 0 3 0 3 1 1 4 4 1	3 1 2 3 2 35 TT Att   0 3 3 0 3 1 1 4 1 1	3 0 1 1 32 Ma 5 2 1 2 3 3 3 0 3 3	3 0 1 1 37 FG Att 5 2 1 2 3 3 0 0 3	100.0 100.0 100.0 82.9 Pct 100.0 100.0 100.0 100.0 100.0 100.0	1-19 Ma At	100	1 1 0 0 1 9 20-29 Att 2 0 0 0 1 2 0	0 0 0 0 8 8 30 Ma 1 1 0 1 1 1 1 0 2	0 0 0 0 0 8 8 1 1 1 0 1 1 1 0 2	0 1 0 10 10 40 Ma 1 1 1 0 0 0 0 0	0 1 0 14 14 -49 Att 1 1 1 0 0 0 0 1	1 1 1 0 0 0 0 4 4 5 Ma 1 0 0 0 1 1 1 0 0 0 0 0 0 0	1 1 0 0 0 5 5 0 4tt 1 0 0 0 1 1 1 0 0 0 0 0 0 0 0 0 0 0 0	51 54 - 49 24 54 54 50 41 44 53 53 38 - 48	9 10 0 5 5 5 128 Pts 15 9 3 9 10 10 4 10	51, 23 24, 47, 54 49 24 <b>Kick-by-Kick</b> 50, 27, 31, 45, 29 33, 41 44 53, 35 27, 53, 34 26, 27, 38 36, 36, 48	8 No 6 5 2 6 5 5 5 4	0 NA NA 0 NA NA 10 InEZ 2 4 2 2 5 3 3 4 4 4 3 3	0 0 0 2 0 3 3 2 8koffs TB 1 4 1 5 3 2 3 2 3	0.0 - 40.0 0.0 <b>9.4</b> PctTB 16.7 80.0 50.0 83.3 60.0 40.0 60.0 50.0
Dec 18 Dec 24 Jan 1 Jan 8 Totals  2023 Tel  Date Sept 10 Sept 17 Sept 24 Oct 1 Oct 8 Oct 15 Oct 29 Nov 2 Nov 12	@ Ari @ LV Cin Mia Buf  nnessee  Opp @ NO LAC @ Cle Cin @ Ind Bal Atl @ Pit @ TB	W L L W L L W L L W L L W L L L W L	3 1 0 2 2 2 32 32 S PA Ma 0 3 0 3 1 1 1 4 1 0 0	3 1 2 3 3 2 35 TT Att 0 3 0 3 1 1 1 4 1 0 0	3 0 1 1 1 32 Ma 5 2 1 2 3 3 3 0 3 3 2	3 0 1 1 1 37 FG Att 5 2 1 2 3 3 3 0 3 3 3	100.0 100.0 100.0 82.9 Pct 100.0 100.0 100.0 100.0 100.0	1-19 Ma At	100	1 1 0 0 0 1 9 9 Att 2 0 0 0 1 2 0 0 0 1 1 2 0 0 0 1 1	300 0 Ma 1 1 0 1 1 1 0 2 1 1	0 0 0 0 0 8 8 Att 1 1 0 1 1 1 0 2 1	0 1 0 1 10 10 40 Ma 1 1 1 0 0 0 0 0 0 0 0 0 0 0 0 0 0 0 0	0 1 0 14 14 -49 Att 1 1 1 0 0 0 0 0 1 0	1 1 0 0 0 4 4 5 Ma 1 0 0 0 1 1 1 0 0 0 0 0 0 0 0 0 0 0 0	1 1 0 0 0 5 5 0 4 Att 1 0 0 0 1 1 1 0 0 0 0 1 0 0 1 0 0 1 1 0 0 0 1 1 0 0 0 0 0 1 0 0 0 0 0 1 0	51 54 - 49 24 54 54 - LG 50 41 44 53 53 38 -	9 10 0 5 5 128 Pts 15 9 3 9 10 10 4 10 6	51, 23 24, 47, 54 49 24 <b>Kick-by-Kick</b> 50, 27, 31, 45, 29 33, 41 44 53, 35 27, 53, 34 26, 27, 38	No 6 5 2 6 6 5 5 4 3	0 NA NA 0 NA NA 10 InEZ 2 4 4 2 2 5 3 3 4 4 4 3 3 3 3	0 0 0 2 0 3 <b>3</b> <b>!koffs</b> <b>TB</b> 1 4 1 5 3 2 3 2 3	0.0 - 40.0 0.0 <b>9.4</b> PctTB 16.7 80.0 50.0 83.3 60.0 40.0 60.0 50.0 100.0
Dec 18 Dec 24 Jan 1 Jan 8 Totals  2023 Tel  Date Sept 10 Sept 17 Sept 24 Oct 1 Oct 8 Oct 15 Oct 29 Nov 2	@ Ari @ LV Cin Mia Buf  nnessee Opp @ NO LAC @ Cle Cin @ Ind Bal Atl @ Pit	W L W L W L W L W L W L W L W L W L L W L W L L W L W L L W L W L L W L W L L W L W L L W L W L W L W L W L W L W L W L W L W L W M L W M L W M L W M L W M L W M L W M L W M L W M L W M L W M L W M M M M	3 1 0 2 2 32 32 PA Ma 0 3 0 3 1 1 4 4 1	3 1 2 3 2 35 TT Att   0 3 3 0 3 1 1 4 1 1	3 0 1 1 32 Ma 5 2 1 2 3 3 3 0 3 3	3 0 1 1 37 FG Att 5 2 1 2 3 3 0 0 3	100.0 100.0 100.0 82.9 Pct 100.0 100.0 100.0 100.0 100.0 100.0	0 0 0 0 0 0 0 0 0 0 0 0 0 0 0 0 0 0 0	100	1 1 0 0 0 1 9	0 0 0 0 8 8 30 Ma 1 1 0 1 1 1 1 0 2	0 0 0 0 0 8 8 1 1 1 0 1 1 1 0 2	0 1 0 10 10 40 Ma 1 1 1 0 0 0 0 0	0 1 0 14 14 -49 Att 1 1 1 0 0 0 0 1	1 1 1 0 0 0 0 4 4 5 Ma 1 0 0 0 1 1 1 0 0 0 0 0 0 0	1 1 0 0 0 5 5 0 4tt 1 0 0 0 1 1 1 0 0 0 0 0 0 0 0 0 0 0 0	51 54 - 49 24 54 50 41 44 53 53 53 38 - 48 38	9 10 0 5 5 5 128 Pts 15 9 3 9 10 10 4 10	51, 23 24, 47, 54 49 24 <b>Kick-by-Kick</b> 50, 27, 31, 45, 29 33, 41 44 53, 35 27, 53, 34 26, 27, 38 36, 36, 48	8 No 6 5 2 6 5 5 5 4	0 NA NA 0 NA NA 10 InEZ 2 4 2 2 5 3 3 4 4 4 3 3	0 0 0 2 0 3 3 2 8koffs TB 1 4 1 5 3 2 3 2 3	0.0 - 40.0 0.0 <b>9.4</b> PctTB 16.7 80.0 50.0 83.3 60.0 40.0 60.0 50.0
Dec 18 Dec 24 Jan 1 Jan 8 Totals  2023 Tel  Date Sept 10 Sept 17 Sept 24 Oct 1 Oct 8 Oct 29 Nov 2 Nov 12 Nov 19	@ Ari @ LV Cin Mia Buf  nnessee  Opp @ NO LAC @ Cle Cin @ Ind Bal Atl @ Pit @ TB @ Jax	W L L W L W L L W L L L L L L L	3 1 0 2 2 2 32 32 PA Ma 0 3 0 3 1 1 1 4 1 0 0 2 2	3 1 2 3 3 2 35 TT Att 0 3 0 3 1 1 1 4 1 0 0 2 2	3 0 1 1 1 32 Ma 5 2 1 2 3 3 3 0 3 3 2 0	3 0 1 1 37 FG Att 5 2 1 2 3 3 0 0 3 3 0 0	100.0 100.0 100.0 82.9 Pct 100.0 100.0 100.0 100.0 100.0 100.0 100.0 66.7	0 0 0 0 0 0 0 0 0 0 0 0 0 0 0 0 0 0 0	100	1 1 0 0 0 1 9	0 0 0 0 0 0 0 0 0 0 0 0 0 0 0 0 0 0 0	0 0 0 0 0 8 8 Att 1 1 0 1 1 1 0 2 1	0 1 0 1 1 0 10 40 Ma 1 1 1 0 0 0 0 0 0 0 0 0 0 0 0 0 0 0 0	0 1 0 14 14 -49 Att 1 1 1 0 0 0 0 1 0	1 1 0 0 0 0 4 4 5 Ma 1 0 0 0 1 1 1 0 0 0 0 0 0 0 0 0 0 0 0	1 1 0 0 0 5 5 0 4tt 1 0 0 0 1 1 0 0 0 0 1 0 0 0 0 1 0 0 0 0 0 0 1 0	51 54 - 49 24 54 - 50 41 44 53 53 38 - 48 38	9 10 0 5 5 128 Pts 15 9 3 9 10 10 4 10 6 2	51, 23 24, 47, 54 49 24 <b>Kick-by-Kick</b> 50, 27, 31, 45, 29 33, 41 44 53, 35 27, 53, 34 26, 27, 38 36, 36, 48 38, 51wr, 27	5 6 0 5 5 32 No 6 5 2 6 5 5 5 4 3 3	0 NA NA 0 NA NA 10 Kic InEZ 2 4 2 2 5 3 3 4 4 4 3 3 3 1 1	0 0 0 2 0 3 skoffs TB 1 4 1 5 3 2 3 2 3 1	0.0 - 40.0 0.0 <b>9.4</b> PctTB 16.7 80.0 50.0 83.3 60.0 40.0 60.0 50.0 100.0 33.3
Dec 18 Dec 24 Jan 1 Jan 8 Totals  2023 Tel  Sept 10 Sept 17 Sept 24 Oct 1 Oct 8 Oct 15 Oct 29 Nov 12 Nov 19 Nov 26 Dec 3 Dec 11	@ Ari @ LV Cin Mia Buf  nnessee Opp @ NO LAC @ Cle Cin @ Ind Bal Atl @ Pit @ TB @ Jax Car Ind @ Mia	W L L W L L W L L W L L W L L W L L W L W L L W L W L L W W L L W W L L W W L W W L W W L W W M M M M	3 1 0 2 2 2 32 PAA 0 3 0 3 1 1 1 4 1 1 0 0 2 2 2 2 2 2 2 2	3 1 2 3 2 35 T Att 0 3 3 1 1 1 4 4 1 0 0 2 2 2 3 2 2	3 0 1 1 1 32	3 0 1 1 37 FG Att 5 2 1 2 3 3 0 0 3 3 0 0 1 2	100.0 100.0 100.0 82.9 Pct 100.0 100.0 100.0 100.0 100.0 66.7 - 100.0 100.0 100.0 100.0	0 0 0 0 0 0 0 0 0 0 0 0 0 0 0 0 0 0 0	100	1 1 0 0 0 1 1 9	0 0 0 0 0 0 8 3 3 0 0 0 0 0 0 0 0 0 0 0	0 0 0 0 0 8 8 9-39 Att 1 1 1 1 1 1 0 0 2 1 1 0 0 0 0 0 0 0 0 0	0 1 0 1 1 0 10 40 Ma 1 1 1 0 0 0 0 0 0 0 0 0 0 0 0 0 0 0 0	0 1 0 1 1 0 14 49 Att 1 1 1 0 0 0 0 0 0 1 0 0 0 0 0 0 0 0 0	1 1 0 0 0 0 4 4 5 Ma 1 0 0 0 0 0 0 0 0 0 0 0 0 0 0 0 0 0 0	1 1 0 0 0 5 5 0 4tt 1 0 0 0 1 1 1 0 0 0 0 1 1 0 0 0 0 1 1 0 0 0 0 1 1 1 0	51 54 - 49 24 54 54 50 41 44 45 33 38 - 48 38 - 48 38 46 28	9 10 0 5 5 128 Pts 15 9 10 10 4 10 6 2 5 8 8	51, 23 24, 47, 54 49 24 <b>Kick-by-Kick</b> 50, 27, 31, 45, 29 33, 41 44 53, 35 27, 53, 34 26, 27, 38 36, 36, 48 38, 51wr, 27	5 6 0 5 5 5 32 8 8 8 8 8 8 8 8 8 8 8 8 8 8 8 8 8 8	0 NA NA 0 NA NA 10 Kid lnEZ 2 4 4 2 2 5 3 3 4 4 4 3 3 3 1 1 1 5 2 2	0 0 0 2 0 3 3 2 8 1 4 1 5 3 2 3 2 3 1 0 0 5 1 1 0 0 1 0 0 1 0 0 1 0 1 0 0 1 0 0 1 0 0 1 0 1 0 1 0 1 0 1 0 1 0 1 0 1 0 1 0 1 1 1 0 1 1 1 1 0 1	0.0 40.0 0.0 9.4 PctTB 16.7 80.0 50.0 83.3 60.0 40.0 60.0 50.0 100.0 33.3 0.0 83.3 20.0
Dec 18 Dec 24 Jan 1 Jan 8 Totals  2023 Tel  Sept 10 Sept 17 Sept 24 Oct 1 Oct 8 Oct 15 Oct 29 Nov 12 Nov 19 Nov 26 Dec 3 Dec 11 Dec 17	@ Ari @ LV Cin Mia Buf  nnessee Opp @ NO LAC @ Cle Cin @ Ind Bal Atl @ Pit @ TB @ Jax Car Ind @ Mia Hou	W L L W L W L L W L W L L W L	3 1 0 2 2 2 32 S PA 0 3 0 3 1 1 1 4 1 1 0 0 2 2 2 2 2 1 1	3 1 2 3 2 35 TA Att 0 3 3 1 1 1 4 4 1 0 0 2 2 2 3 2 2 2	3 0 1 1 1 32	3 0 1 1 37 FG Att 5 2 1 2 3 3 3 0 1 1 2 2 1 1	100.0 100.0 100.0 82.9 Pct 100.0 100.0 100.0 100.0 100.0 66.7 - 100.0 100.0 100.0 100.0 100.0	0 0 0 0 0 0 0 0 0 0 0 0 0 0 0 0 0 0 0	100	1 1 0 0 0 1 9	0 0 0 0 0 0 0 0 0 0 0 0 0 0 0 0 0 0 0	0 0 0 0 0 8 8 9-39 Att 1 1 1 1 1 0 0 2 1 1 0 0 0 0 0 0 0 0 0 0	0 1 0 1 1 0 10 10 40 Ma 1 1 1 0 0 0 0 0 0 0 0 0 0 0 0 0 0 0 0	0 1 0 1 0 1 4 4 9 Att 1 1 1 0 0 0 0 1 1 0 0 0 1 1 0 0 1 1 0 1 1	1 1 0 0 0 0 4 4 5 Ma 1 0 0 0 0 0 0 0 0 0 0 0 0 0 0 0 0 0 0	1 1 0 0 0 5 5 0 4tt 1 0 0 0 1 1 1 0 0 0 0 1 1 0 0 0 0 0 0	51 54 - 49 24 54 54 54 53 38 - 48 38 - 53 46 28 45	9 10 0 5 5 128 15 9 3 9 10 10 4 10 6 2 5 8 8 8	51, 23 24, 47, 54 49 24 <b>Kick-by-Kick</b> 50, 27, 31, 45, 29 33, 41 44 53, 35 27, 53, 34 26, 27, 38 36, 36, 48 38, 51wr, 27 53 24, 46 28, 23 45	8	0 NA NA 0 NA NA 10 Kid lnEZ 2 4 4 2 2 5 3 3 4 4 4 3 3 3 1 1 1 5 2 3 3	0 0 0 2 0 3 <b>kkoffs</b> <b>TB</b> 1 4 1 5 3 2 2 3 1 0 5 1 1 1 1 1 1 1 1 1 1 1 1 1 1 1 1 1	0.0 40.0 0.0 9.4 PctTB 16.7 80.0 50.0 83.3 60.0 40.0 60.0 50.0 100.0 33.3 0.0 83.3 20.0 25.0
Dec 18 Dec 24 Jan 1 Jan 8 Totals  2023 Tel  Sept 10 Sept 17 Sept 24 Oct 1 Oct 8 Oct 15 Oct 29 Nov 2 Nov 12 Nov 19 Nov 26 Dec 3 Dec 11 Dec 17 Dec 24	@ Ari @ LV Cin Mia Buf  nnessee Opp @ NO LAC @ Cle Cin @ Ind Bal Atl @ Pit @ TB @ Jax Car Ind @ Mia Hou Sea	W L L W L L W L L W L L W L L W L L W L	3 1 0 2 2 2 3 32 PAA 0 3 3 0 3 1 1 4 1 1 0 0 2 2 2 2 2 2 1 2 2 1 2	3 1 2 3 2 35 TA Att 0 3 3 1 1 1 4 4 1 0 0 2 2 2 3 2 2 2 2 2	3 0 1 1 1 32	3 0 1 1 37 FG Att 5 2 1 2 3 3 3 0 1 1 2 2 1 1 1	100.0 100.0 100.0 82.9 Pct 100.0 100.0 100.0 100.0 100.0 66.7 - 100.0 100.0 100.0 100.0 100.0 100.0	0 0 0 0 0 0 0 0 0 0 0 0 0 0 0 0 0 0 0	100	1 1 0 0 0 1 9	0 0 0 0 0 0 0 0 0 0 0 0 0 0 0 0 0 0 0	0 0 0 0 0 8 8 Att 1 1 1 0 0 2 1 0 0 0 0 0 0 0 0 0 0 0 0 0	0 1 0 1 0 1 1 0 1 0 0 0 0 0 1 1 0 0 1	0 1 0 1 1 0 14 1 1 1 1 1 0 0 0 0 0 0 1 1 0 0 0 0	1 1 0 0 0 0 4 4 5 Ma 1 0 0 0 0 0 0 0 0 0 0 0 0 0 0 0 0 0 0	1 1 0 0 0 0 5 5	51 54 - 49 24 54 54 54 53 38 - 48 38 - 53 46 28 45 33	9 10 0 5 5 128 15 9 3 9 10 10 4 10 6 2 5 8 8 8 4 5	51, 23 24, 47, 54 49 24 <b>Kick-by-Kick</b> 50, 27, 31, 45, 29 33, 41 44 53, 35 27, 53, 34 26, 27, 38 36, 36, 48 38, 51wr, 27 53 24, 46 28, 23 45 33	8	0 NA NA 0 NA NA 10 Kid 1nEZ 2 4 4 2 2 5 3 3 4 4 4 3 3 3 1 1 5 5 2 3 3 0	0 0 0 2 0 3 8koffs TB 1 4 1 5 3 2 2 3 2 3 1 0 0 5 1 1 0 0 5 1 1 0 0 0 5 1 1 0 0 0 0	0.0 40.0 0.0 9.4 PctTB 16.7 80.0 50.0 83.3 60.0 40.0 60.0 50.0 100.0 33.3 0.0 83.3 20.0
Dec 18 Dec 24 Jan 1 Jan 8 Totals  2023 Tel  Sept 10 Sept 17 Sept 24 Oct 1 Oct 8 Oct 15 Oct 29 Nov 2 Nov 12 Nov 19 Nov 26 Dec 3 Dec 11 Dec 17 Dec 24 Dec 31	@ Ari @ LV Cin Mia Buf  nnessee Opp @ NO LAC @ Cle Cin @ Ind Bal Atl @ Pit @ TB @ Jax Car Ind @ Mia Hou Sea @ Hou	W L L W L L W L L W L L W L L L L L L L	PAA  PAA  PAA  PAA  PAA  PAA  PAA  PAA	3 1 2 3 2 35 TT Att 0 3 3 1 1 1 4 4 1 0 0 2 2 2 3 3 2 2 2 2 0 0	3 0 1 1 1 32	3 0 1 1 37 FG Att 5 2 1 2 3 3 0 0 1 2 2 1 1 1 1	100.0 100.0 100.0 82.9 Pct 100.0 100.0 100.0 100.0 100.0 66.7 - 100.0 100.0 100.0 100.0 100.0	0 0 0 0 0 0 0 0 0 0 0 0 0 0 0 0 0 0 0	100	1 1 0 0 0 1 9	0 0 0 0 0 0 0 8 3	0 0 0 0 0 8 8 Att 1 1 1 0 0 2 1 0 0 0 0 0 0 0 0 0 0 0 0 0	0 1 0 1 0 1 1 0 0 0 0 0 1 1 0 0 0 0 0 0	0 1 0 14 14 1 1 1 1 0 0 0 0 0 1 0 0 1 1 0 0 1 1 0	1 1 0 0 0 0 4 4 5 Ma 1 0 0 0 0 0 1 1 0 0 0 0 0 1 1	1 1 0 0 0 0 5 5	51 54 - 49 24 54 54 54 53 38 - 48 38 - 53 46 28 45 33 53	9 10 0 5 5 128 15 9 3 9 10 10 4 10 6 6 2 5 8 8 8 4 5 3	51, 23 24, 47, 54 49 24 <b>Kick-by-Kick</b> 50, 27, 31, 45, 29 33, 41 44 53, 35 27, 53, 34 26, 27, 38 36, 36, 48 38, 51wr, 27 53 24, 46 28, 23 45	8	0 NA NA 0 NA NA 10 NA NA 10 NA NA 110 NA NA 110 NA NA 110	0 0 0 2 0 3 <b>3</b> <b>Ekoffs</b> <b>TB</b> 1 4 1 5 3 2 3 2 3 2 3 1 0 5 1 1 0 5 1 1 0 5 1 1 0 1 0 1 0 1 0	0.0 40.0 0.0 9.4 PctTB 16.7 80.0 50.0 83.3 60.0 40.0 60.0 50.0 100.0 33.3 0.0 83.3 20.0 25.0
Dec 18 Dec 24 Jan 1 Jan 8 Totals  2023 Tel  Sept 10 Sept 17 Sept 24 Oct 1 Oct 8 Oct 15 Oct 29 Nov 2 Nov 12 Nov 19 Nov 26 Dec 3 Dec 11 Dec 17 Dec 24	@ Ari @ LV Cin Mia Buf  nnessee  Opp @ NO LAC @ Cle Cin @ Ind Bal Atl @ Pit @ TB @ Jax Car Ind @ Mia Hou Sea @ Hou Jax	W L L W L L W L L W L L W L L W L L W L	3 1 0 2 2 2 3 32 PAA 0 3 3 0 3 1 1 4 1 1 0 0 2 2 2 2 2 2 1 2 2 1 2	3 1 2 3 2 35 TA Att 0 3 3 1 1 1 4 4 1 0 0 2 2 2 3 2 2 2 2 2	3 0 1 1 1 32	3 0 1 1 37 FG Att 5 2 1 2 3 3 3 0 1 1 2 2 1 1 1	100.0 100.0 100.0 82.9 Pct 100.0 100.0 100.0 100.0 100.0 66.7 - 100.0 100.0 100.0 100.0 100.0 100.0	0 0 0 0 0 0 0 0 0 0 0 0 0 0 0 0 0 0 0	100	1 1 0 0 0 1 1 9 Att 2 0 0 0 1 1 2 0 0 0 0 0 0 0 0 0 0 0 0 0	0 0 0 0 0 0 0 0 0 0 0 0 0 0 0 0 0 0 0	0 0 0 0 0 8 8 Att 1 1 1 0 0 2 1 0 0 0 0 0 0 0 0 0 0 0 0 0	0 1 0 1 0 1 1 0 1 0 0 0 0 0 1 1 0 0 1	0 1 0 1 1 0 14 1 1 1 1 1 0 0 0 0 0 0 1 1 0 0 0 0	1 1 0 0 0 0 4 4 5 Ma 1 0 0 0 0 0 0 0 0 0 0 0 0 0 0 0 0 0 0	1 1 0 0 0 0 5 5	51 54 - 49 24 54 54 54 53 38 - 48 38 - 53 46 28 45 33	9 10 0 5 5 128 15 9 3 9 10 10 4 10 6 2 5 8 8 8 4 5	51, 23 24, 47, 54 49 24 <b>Kick-by-Kick</b> 50, 27, 31, 45, 29 33, 41 44 53, 35 27, 53, 34 26, 27, 38 36, 36, 48 38, 51wr, 27 53 24, 46 28, 23 45 33	8	0 NA NA 0 NA NA 10 Kid 1nEZ 2 4 4 2 2 5 3 3 4 4 4 3 3 3 1 1 5 5 2 3 3 0	0 0 0 2 0 3 8koffs TB 1 4 1 5 3 2 2 3 2 3 1 0 0 5 1 1 0 0 5 1 1 0 0 0 5 1 1 0 0 0 0	0.0 40.0 0.0 9.4 PctTB 16.7 80.0 50.0 83.3 60.0 40.0 60.0 50.0 100.0 33.3 0.0 83.3 20.0 25.0

NICK FOLK'S GAME-BY-GAME																								
2024 Tei	nessee	Titans	3																					
			P	ΑT		FG		1.	-19	20	-29	30	-39	40	)-49	5	i0+					Ki	ckoffs	
Date	Орр	W/L	Ma	Att	Ma	Att	Pct	Ma	Att	Ma	Att	Ma	Att	Ma	Att	Ma	Att	LG	Pts	Kick-by-Kick	No	InEZ	TB	PctTB
Sept 8	@ Chi	L	2	2	1	1	100.0	0	0	0	0	0	0	1	1	0	0	40	5	40	4	3	2	50.0
Sept 15	NYJ	L	2	2	1	1	100.0	0	0	0	0	0	0	1	1	0	0	41	5	41	3	2	1	33.3
Sept 22	GB	L	2	2	0	0	-	0	0	0	0	0	0	0	0	0	0	-	2		3	3	3	100.0
Sept 30	@ Mia	W	2	2	5	5	100.0	0	0	1	1	0	0	1	1	3	3	53	17	53, 52, 47, 51, 29	7	7	7	100.0
Oct 13	Ind	L	2	2	1	1	100.0	0	0	0	0	0	0	1	1	0	0	44	5	44	4	4	3	75.0
Oct 20	@ Buf	L	1	1	1	1	100.0	0	0	1	1	0	0	0	0	0	0	25	4	25	3	2	2	66.7
Oct 27	@ Det	L	2	2	0	0	-	0	0	0	0	0	0	0	0	0	0	-	2		3	2	2	66.7
Nov 3	NE	W	2	2	2	2	100.0	0	0	2	2	0	0	0	0	0	0	25	8	21, 25	5	5	5	100.0
Nov 10	@ LAC	L	2	2	1	2	50.0	0	0	1	1	0	0	0	1	0	0	27	5	49wr, 27	4	2	2	50.0
Nov 17	Min	L	1	1	2	2	100.0	0	0	0	0	1	1	1	1	0	0	43	7	30, 43	4	4	3	75.0
Nov 24	@ Hou	I																						
Dec 1	@ Was	S																						
Dec 8	Jax																							
Dec 15	Cin																							
Dec 22	@ Ind																							
Dec 29	@ Jax																							
Jan 4/5	Hou																							
Totals		2-8	18	18	14	15	93.3	0	0	5	5	1	1	5	6	3	3	53	60		40	34	30	75.0

	NICK FULK'S NFL STATISTICS																						
REGU	LAR SEASO	N	P	AT		FG		1-	19	20	-29	30-	39	40	-49	50	)+				Kicko	offs	
Date	Team	GP	Ma	Att	Ma	Att	Pct	Ма	Att	Ма	Att	Ma	Att	Ma	Att	Ma	Att	LG	Pts	No	InEZ	TB F	PctTB
2007	Dallas	16	53	53	26	31	83.9	0	0	10	12	7	7	7	7	2	5	53	131	93	18	4	4.3
2008	Dallas	16	42	42	20	22	90.9	0	0	1	1	7	8	10	11	2	2	52	102	73	8	0	0.0
2009	Dallas	14	36	36	18	28	64.3	1	1	5	6	6	7	5	12	1	2	51	90	0	0	0	-
2010	N.Y. Jets	16	37	37	30	39	76.9	1	1	10	11	14	16	3	6	2	5	56	127	81	18	7	8.6
2011	N.Y. Jets	16	44	44	19	25	76.0	0	0	5	6	6	6	5	7	3	6	51	101	79	49	17	21.5
2012	N.Y. Jets	16	30	30	21	27	77.8	0	0	7	8	6	8	5	7	3	4	54	93	66	42	12	18.2
2013	N.Y. Jets	16	27	27	33	36	91.7	0	0	8	8	10	11	12	14	3	3	54	126	72	52	30	41.7
2014	N.Y. Jets	16	23	23	32	39	82.1	0	0	13	13	7	7	9	13	3	6	55	119	68	48	21	30.9
2015	N.Y. Jets	8	19	19	13	16	81.3	0	0	2	2	6	6	3	6	2	2	55	58	37	10	13	35.1
2016	N.Y. Jets	16	24	26	27	31	87.1	0	0	12	13	10	11	3	3	2	4	51	105	69	33	39	56.5
2017	Tampa Bay		7	9	6	11	54.5	0	0	2	2	1	2	2	5	1	2	50	25	17	3	13	76.5
2019	New Englan		12	12	14	17	82.4	1	1	5	5	3	3	4	7	1	1	51	54	1	0	0	0.0
2020	New Englan		30	33	26	28	92.9	0	0	6	6	7	7	11	12	2	3	51	108	3	0	0	0.0
2021	New Englan		42	47	36	39	92.3	0	0	9	9	11	11	11	11	5	8	53	150	10	6	4	40.0
2022	New Englan	d 17	32	35	32	37	86.5	1	1	9	9	8	8	10	14	4	5	54	128	32	10	3	56.2
2023	Tennessee	17	28	30	29	30	96.7	0	0	9	9	9	9	6	6	5	6	53	115	62	42	32	51.6
2024	Tennessee	10	18	18	14	15	93.3	0	0	5	5	1	1	5	6	3	3	53	60	40	34	30	75.0
NFL T	otals	238	504	521	396	471	84.1	4	4	118	125	119	128	111	147	44	67	56	1,692	803	373	225	28.0

PLAYO	AYOFFS GP			AΤ		FG		1-	19	20	-29	30-	39	40-	49	5	0+				Kick	offs	
Date	Team	GP	Ma	Att	Ma	Att	Pct	Ma	Att	Ma	Att	Ma	Att	Ma	Att	Ma	Att	LG	Pts	No	InEZ	TB	<b>PctTB</b>
2007	Dallas	1	2	2	1	1	100.0	0	0	0	0	1	1	0	0	0	0	34	5	4	0	0	0.0
2010	N.Y. Jets	3	8	8	2	3	66.7	0	0	0	0	1	2	1	1	0	0	42	14	12	3	1	8.3
2019	New England	1	1	1	2	2	100.0	0	0	1	1	1	1	0	0	0	0	36	7	0	0	0	-
2021	New England	1	2	2	1	1	100.0	0	0	0	0	0	0	1	1	0	0	44	5	2	0	0	0.0
Playof	f Totals	6	13	13	6	7	85.7	0	0	1	1	3	4	2	2	0	0	44	31	18	3	1	5.6

#### Single-Game Highs

Field Goals Made - 5 (Six times, last at Miami 9/30/24)

Field Goal Attempts - 6 vs. Tennessee (11/28/21)

Longest Field Goal - 56 at Denver (10/17/10)

PATs Made - 6 (Five times, last vs. Cleveland 11/14/21)

PATs Attempted - 7 vs. N.Y. Jets (10/24/21)

Points - 18 vs. Tennessee (11/28/21)

Special Teams Tackles - 1 (2007), 1 (2008), 1 (2010), 1 (2016), 1 (2024)

#### **Playoff Single-Game Highs**

Field Goals Made - 2 vs. Tennessee (1/4/20)

Field Goal Attempts - 2 vs. Tennessee (1/4/20)

Longest Field Goal - 44 at Buffalo (1/15/22)

PATs Made - 4 at New England (1/16/11)

PATs Attempted - 4 at New England (1/16/11)

Points - 7 vs. Tennessee (1/4/20)

#### **Additional Statistics**

Punts - 2 for 81 yards with a 41-yard long (2023)

#### Regular Season Game-Winning Field Goals (13)\*

10/8/07 at Buffalo (53 yards)

11/7/10 at Detroit (30 yards, OT)

9/11/11 vs. Dallas (50 yards)

9/23/12 at Miami (33 yards, OT)

9/8/13 vs. Tampa Bay (48 yards)

10/7/13 at Atlanta (43 yards)

10/20/13 vs. New England (42 yards, OT)

10/1/17 vs. N.Y. Giants (34 yards)

11/9/20 at N.Y. Jets (51 yards)

11/29/20 vs. Arizona (50 yards)

10/10/21 at Houston (21 yards)

9/17/23 vs. L.A. Chargers (41 yards, OT)

11/3/24 vs. New England (25 yards, OT)

#### Playoff Game-Winning Field Goals (1)\*

1/8/11 at Indianapolis (32 yards)

<sup>\*</sup> A game-winning field goal is defined as one that was the final score of the game and gave the kicker's team the lead at any time in the fourth quarter or overtime.

### 99 ALI GAYE

OUTSIDE LINEBACKER • 6'6" • 265 LBS

COLLEGE: LOUISIANA STATE • ACQUIRED: WAIVERS (HOU) - 2024
NFL EXPERIENCE (NFL/TITANS): 1/1 • HOMETOWN: LYNNWOOD, WASH.

GAMES PLAYED/GAMES STARTED: 8/0 (PLAYOFFS: 0/0)



**PRO:** The Titans acquired Ali Gaye off waivers from the Houston Texans before the start of the 2024 regular season to add versatility and depth to the defensive front seven. The 6-foot-6-inch, 265-pound edge entered the NFL as an undrafted free agent in 2023 and spent his rookie campaign on the Texans' practice squad. The Gambia native was a three-year starter at Louisiana State and totaled 87 career tackles, 18 tackles for loss and seven sacks with the Tigers.

#### **TITANS TIDBITS:**

- Gaye was born in The Gambia and immigrated to the United States with his family when he was 12, settling in Everett, Wash. He began playing American football in eighth grade at the age of 14.
- Gaye was a soccer player when he moved to the United States from Gambia. He stood just 5-foot-5 when he was 12 and had more of a soccer player's body. Trying out for the football team in eighth grade was an "experiment" with the sport. The following year is when Gaye started to grow. He shot up about five inches and put on around 50 pounds his freshman year, eventually measuring in at 6-3, 225 pounds.

#### **CAREER TRANSACTIONS:**

- The Gambia native was originally signed by the Houston Texans as a rookie free agent on May 12, 2023.
- Waived by the Texans on Aug. 29, 2023 and signed to the team's practice squad two days later.
- Signed by the Texans to a future's contract on Jan. 22, 2024.
- Waived by the Texans on Aug. 27, 2024.
- Claimed off waivers by the Titans on Aug. 28, 2024.

#### **SEASON RECAPS:**

2024 (8/0 - Tennessee): Made his NFL debut vs. N.Y. Jets (9/15/24).

- · At Chicago (9/8), was inactive.
- Against N.Y. Jets (9/15), saw action as a reserve at outside linebacker and on special teams in his first career NFL contest.
- Against Green Bay (9/22), played as a reserve at outside linebacker and notched a tackle.
- At Miami (9/30), was inactive.
- Against Indianapolis (10/13), saw action as a reserve at outside linebacker and registered a tackle.
- At Buffalo (10/20), played as a reserve at outside linebacker and recorded a tackle.
- At Detroit (10/27), saw action as a reserve at outside linebacker.
- Against New England (11/3), saw limited action as a reserve at outside linebacker.
- At L.A. Chargers (11/10), played as a reserve at outside linebacker and posted a quarterback pressure.
- Against Minnesota (11/17), saw limited action as a reserve at outside linebacker and tallied two tackles, including a stop for loss. Stuffed Aaron Jones for a one-yard loss on a rush up the middle on the final play of the game.

**2023 (0/0 - Houston):** Spent his entire rookie campaign on the team's practice squad.

#### COLLEGE:

- Gaye spent three seasons at Louisiana State (2020-22) after transferring from Garden City (Kan.) Community College. Appeared in 27 games with 26 starts for the Tigers and amassed 87 career tackles, 18 tackles for loss and seven sacks.
- As a super senior (2022), was named a team captain. Saw action in 13

games with 12 starts and collected 36 total tackles, six tackle for loss and 2.5 sacks.

- As a senior (2021), started all four games he played and recorded 19 tackles, 2.5 tackles for loss and 2.5 sacks. Was injured against Kentucky (10/9) and missed the remainder of the season.
- As a junior (2020), earned second-team All-SEC honors from both the SEC Coaches and the Associated Press in 2020 after starting all 10 games at defensive end. Led the Tigers and ranked sixth in the SEC with 9.5 tackles for loss. Posted 32 tackles, 9.5 tackles for loss and two sacks. Tied for team lead with six passes defensed and led the Tigers with five quarterback hurries. Also had one interception, a fumble recovery and a forced fumble.
- As a sophomore (2019), attended Garden City Community College and was named to the 2019 All-Jayhawk League First Team. Rated the No. 2 JUCO defensive end in the country after tallying 44 tackles, a sack, a forced fumble, a pass breakup and two blocked kicks.
- As a freshman (2018), played at Arizona Western Community College where he saw action in 11 games and notched eight tackles. Transferred after Arizona Western dropped its football program at the conclusion of the season.
- Graduated in August 2022 with a degree in interdisciplinary studies from Louisiana State.

- Attended Edmonds-Woodway High School in the state of Washington and was a three-time All-Wesco 3A/2A South selection as a prep.
- Participated in 2023 Senior Bowl and the 2023 NFL Scouting Combine.
- Played basketball and wrestled in middle school, which he credits along with soccer for helping develop his footwork and agility.
- · His parents live outside of Seattle, Wash.
- Follow Gaye on X and on Instagram at @unos1\_.
- Born Ali Gaye on Nov. 29, 1998 in The Gambia.

												ΑL		G	A	YE	"§	G G	AMI	-B\	<b>Y-</b> (	G/	AN	ΛE														
2024 Tei																			Dec 1	@ Wa	S																	
Date	Opp	W/L	P/S	Tot S	iolo A	sst	Sk	- Yds	QBP	TFL	Int-	Yds -	TD	PD I	FF I	FR - '	Yds (	SpT	Dec 8	Jax																		
Sept 8	@ Chi	L	IA																Dec 15	Cin																		
Sept 15	NYJ	L	р	0	0	0	0.0	0.0	0	0	0	0	0	0	0	0	0	0	Dec 22	@ Ind																		
Sept 22	GB	L	р	1	1	0	0.0	0.0	0	0	0	0	0	0	0	0	0	0	Dec 29	@ Jax																		
Sept 30	@ Mia	W	ΙÀ																Jan 4/5	Hou																		
Oct 13	Ind	L	р	1	1	0	0.0	0.0	0	0	0	0	0	0	0	0	0	0	Totals		2-8	8 8	8/0	5	5	0	0.0	0.0	1	1	0	0	0	0	0	0	0	0
Oct 20	@ Buf	L	p	1	1	0	0.0	0.0	0	0	0	0	0	0	0	0	0	0																				
Oct 27	@ Det	L	p	0	0	0	0.0	0.0	0	0	0	0	0	0	0	0	0	0																				
Nov 3	NE	W	p	0	0	0	0.0	0.0	0	0	0	0	0	0	0	0	0	0																				
Nov 10	@ LAC	L	p	0	0	0	0.0	0.0	1	0	0	0	0	0	0	0	0	0																				
Nov 17	Min	L	D	2	2	0	0.0	0.0	0	1	0	0	0	0	0	0	0	0																				
Nov 24	@ Hou	_	'	_	_	•		,	-			•			-	-	•	-																				
	2																																					

						ALI G	AY	E'S 1	IFL S	STAT	IST	ICS							
REGU	LAR SEASON			TAC	KLES						INT	ERCE	PTIOI	NS		FUN	/IBLE	S	
Year	Team	GP	GS	Tot	Solo	Asst	Sk	Yds	QBP	TFL	No	Yds	Lg	TD	PD	FF	FR	Yds	SpT
2023	Houston	0	0				P	ractice	e Squa	d									
2024	Tennessee	8	0	5	5	0	0.0	0.0	1_	1	0	0	0	0	0	0	0	0	0
NFL To	otals	8	0	5	5	0	0.0	0.0	1	1	0	0	0	0	0	0	0	0	0
	-Game Highs	osota	(11/1	7/2/1\						!	•					•			

Tackles - 2 vs. Minnesota (11/17/24)


Quarterback Pressures - 1 at L.A. Chargers (11/10/24)

Tackles For Loss - 1 vs. Minnesota (11/17/24)

# 5 JACK GIBBENS

LINEBACKER • 6'3" • 242 LBS

COLLEGE: MINNESOTA • ACQUIRED: FREE AGENT - 2022
NFL EXPERIENCE (NFL/TITANS): 2/2 • HOMETOWN: BULVERDE, TEXAS
GAMES PLAYED/GAMES STARTED: 29/20 (PLAYOFFS: 0/0)



**PRO:** The Titans signed Jack Gibbens as an undrafted free agent following the 2022 NFL Draft. The 6-foot-3-inch, 242-pounder was waived during final roster cuts in 2022 and rejoined the practice squad in Week 2. He would eventually appear in five games with two starts as a rookie. In 2023, he won a starting job at inside linebacker during training camp and went on to play in 14 games with 13 starts. Prior to entering the NFL, he appeared in 13 games with 13 starts in one season at Minnesota. The Bulverde, Texas, native transferred to Minnesota after four seasons at Abilene Christian (2017-20) where he saw action in 39 games.

#### **CAREER HIGHLIGHTS:**

• In 2023, Gibbens ranked second on the Titans defense with 92 total tackles. He added one sack, seven quarterback pressures, three tackles for loss, three passes defensed and three stops on special teams.

### TITANS TIDBITS:

- As a rookie, he was nicknamed 'Dr. Gibby' by then-head coach Mike Vrabel because of Gibbens' intelligence.
- Gibbens spent time working as a financial analysis intern and served as a teaching and research assistant during college.
- While in college, Gibbens volunteered with two organizations: New Horizons, which helps children through counseling, foster care, and adoption; and Palm House, which provides neighborhood resources.

#### **CAREER TRANSACTIONS:**

- The Bulverde, Texas, native was signed by the Titans as a rookie free agent on May 13, 2022.
- Waived by the Titans on Aug. 30, 2022.
- Signed by the Titans to the team's practice squad on Sept. 12, 2022.
- Signed by the Titans to the team's active roster off of the practice squad on Dec. 10, 2022.

#### **SEASON RECAPS:**

**2024 (10/5):** Has led the team in tackles three times in 2024 (at DET, vs. NE, at LAC). Has tied for the team lead in special teams tackles once in 2024 (vs. GB).

- At Chicago (9/8), started at linebacker and posted three tackles and two quarterback pressures. Notched a special teams stop on coverage units.
- Against N.Y. Jets (9/15), played as a reserve on special teams and collected a tackle on coverage units. Saw limited snaps at linebacker.
- Against Green Bay (9/22), tied for the team lead with a special teams tackle.
- At Miami (9/30), played as a reserve at linebacker and on special teams.
- Against Indianapolis (10/13), saw action as a reserve on special teams coverage units.
- At Buffalo (10/20), saw action as a reserve at linebacker and recorded a tackle.
- At Detroit (10/27), started at linebacker and led the team with eight tackles to go along with a quarterback pressure.
- Against New England (11/3), started at linebacker and led the team with a then career-high 14 tackles to go along with a half sack, another stop for loss and a quarterback pressure. Stonewalled JaMychal Hasty for a three-yard loss on a short pass in the second quarter. Teamed with Kenneth Murray Jr. to stuff Rhamondre Stevenson for a one-yard loss on a rush off right tackle late in the first half. Combined with Roger McCreary to stop Hunter Henry for no gain on a short pass in the third stanza. Teamed with Sebastian Joseph-Day to drop Drake Maye for a six-yard sack late in the third quarter.

- At L.A. Chargers (11/10), started at linebacker and led the team with a career-best 15 tackles to go along with a quarterback pressure. It was his second consecutive week setting a career high in tackles.
- Against Minnesota (11/17), started at linebacker before leaving the game in the third quarter with an injury.

2023 (14/13): Saw action in 14 games with 13 starts at linebacker and ranked second on the team with a career-high 92 tackles. Added a sack, seven quarterback pressures, three stops for loss, three passes defensed and three special teams stops. Placed on injured reserve on Dec. 23 and missed the final three contests. Led the team in tackles twice in 2023 (vs. CIN, vs. IND). Tied for the team lead in passes defensed once in 2023 (vs. CAR).

- At New Orleans (9/10), started at linebacker and notched six tackles, including a stop for loss. Registered a special teams tackle on coverage units. Teamed with Azeez Al-Shaair to stuff Jamaal Williams for a oneyard loss on a rush off right tackle in the third quarter.
- At Cleveland (9/24), tallied seven tackles to go along with his first two career quarterback pressures. Registered a special teams stop.
- Against Cincinnati (10/1), led the team with a career-high-tying 10 tackles to go along with a pass defensed. Batted down a pass intended for Ja'Marr Chase in the second quarter.
- At Indianapolis (10/8), recorded a career-high-tying 10 tackles.
   Combined with Amani Hooker to stuff Zack Moss for no gain on a rush off left tackle in the second quarter.
- In London, against Baltimore (10/15), registered nine tackles and a quarterback pressure. Forced the Ravens to settle for a field goal by combining with Jaleel Johnson to stonewall Gus Edwards for no gain on a third-and-one rush early in the opening quarter.
- Against Atlanta (10/29), notched five tackles, including his first career sack and a quarterback pressure. Collected his first career sack by dropping Desmond Ridder for a nine-yard loss in the second quarter.
- Against Carolina (11/26), started at linebacker and posted two tackles, a quarterback pressure and a pass defensed. Teamed with Sean Murphy-Bunting to break up a pass intended for Adam Thielen in the second quarter.
- Against Indianapolis (12/3), led the team with a career-high 13 tackles to go along with a pass defensed and a quarterback pressure. Deflected a pass intended for Michael Pittman Jr. early in the second quarter.
- At Miami (12/11), notched five tackles on defense and a special teams stop on coverage units. Stuffed De'Von Achane for no gain on a short pass in the final stanza.
- Against Houston (12/17), tallied eight tackles, including a stop for loss and a quarterback pressure. Teamed with Azeez Al-Shaair to stonewall Andrew Beck for a five-yard loss on a short pass in the second quarter. Combined with Roger McCreary to stuff Devin Singletary for a one-yard loss on a rush off left end in the third quarter.

**2022 (5/2):** Appeared in five games with two starts at linebacker as a rookie and registered 27 tackles, an interception and a special teams stop. Spent 11 games on the team's practice squad before being elevated to the active roster on Dec. 10. Saw action is his first career NFL contest against Jacksonville (12/11/22).

- Against Jacksonville (12/11), made his NFL debut as a reserve at linebacker and on special teams.
- At L.A. Chargers (12/18), played as a reserve at linebacker and recorded six tackles.
- Against Houston (12/24), saw significant action as a reserve at linebacker and notched seven tackles with his first career interception.

Posted a special teams tackle on coverage units. Combined with Denico Autry to stonewall Royce Freeman for a three-yard loss on a rush off left tackle in the third stanza. Intercepted a Davis Mills pass that was deflected by Tre Avery in the third quarter.

- Against Dallas (12/29), made his first career NFL start at linebacker and collected a career-high 10 tackles. Teamed with Teair Tart to stuff Ezekiel Elliott for no gain on a rush off left guard in the opening stanza. Forced a Cowboys' field goal by combining with Tarell Basham to stonewall Elliott for a three-yard loss on a rush up the middle late in the first quarter. Stopped Elliott for no gain on a rush off left end early in the third period.
- At Jacksonville (1/7), started at middle linebacker and totaled four tackles.

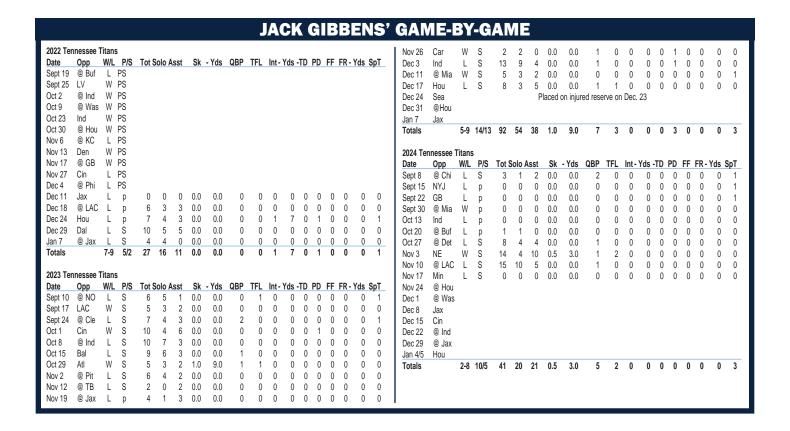
#### **COLLEGE:**

- Appeared in 13 games with 13 starts in one season at Minnesota (2021) and tallied 92 tackles, 4.5 tackles for loss, three passes defensed and one forced fumble. Earned All-Big Ten honorable mention recognition.
- Transferred to Minnesota after playing four seasons at Abilene Christian (2017-20) where he saw action in 39 games and recorded 257 tackles, 22 tackles for loss, seven sacks, five interceptions, 16 passes defensed, one forced fumble, three fumble recoveries and one blocked kick.
- As a redshirt senior (2021), started all 13 games in his lone season at Minnesota and amassed 92 tackles, 4.5 tackles for loss, three passes defensed and one forced fumble. Earned All-Big Ten honorable mention recognition. Transferred to Minnesota from Abilene Christian.
- As a senior (2020), saw action in six contests and notched 49 tackles,
   4.5 tackles for loss, two sacks, one interception, one forced fumble, two fumble recoveries and one blocked kick.
- As a junior (2019), appeared in 12 games and tallied a career-high 104 tackles. Added 8.5 tackles for loss, 2.5 sacks, a career-best two interceptions, eight passes defensed and one fumble recovery.
- As a sophomore (2018), played in 11 games and amassed 77 tackles,
   8.5 tackles for loss, 2.5 sacks, one interception and six passes defensed.

Earned Southland Conference honorable mention accolades.

- As a freshman (2017), saw action in 10 contests and notched 27 tackles, 0.5 tackle for loss and one interception.
- Graduated from Abilene Christian in August 2020 with a degree in accounting and finance.
- Graduated from Minnesota in December 2021 with a master's in accounting.

- Attended Smithson Valley (Texas) High School where he was named first team all-district as a senior.
- His combined stats during his junior and senior seasons included 228 tackles, 28 tackles for loss and seven sacks.
- · Married to Colleen.
- · Has two brothers, Will and Brad, and two sisters, Victoria and Kristin.
- · Son of Dan and Jeri Gibbens.
- Follow Gibbens on X at @johngibbens18 and on Instagram at @jack.gibbens.
- Born John Wyatt Gibbens on Nov. 24, 1998 in Bulverde, Texas.



					JAC	CK GI	<b>IBB</b>	ENS	' NF	L ST	ATIS	TIC	S						
REGUI	LAR SEASON			TAC	KLES						INT	ERCE	PTIO	NS		FUN	/IBLE	S	
Year	Team	GP	GS	Tot	Solo	Asst	Sk	Yds	QBP	TFL	No	Yds	Lg	TD	PD	FF	FR	Yds	SpT
2022	Tennessee	5	2	27	16	11	0.0	0.0	0	0	1	7	7	0	1	0	0	0	1
2023	Tennessee	14	13	92	54	38	1.0	9.0	7	3	0	0	0	0	3	0	0	0	3
2024	Tennessee	10	5	41	20	21	0.5	3.0	5	2	0	0	0	0	0	0	0	0	3
NFL To	otals	29	20	160	90	70	1.5	12.0	12	5	1	7	7	0	4	0	0	0	7

Single-Game Highs
Tackles - 15 at L.A. Chargers (11/10/24)
Sacks - 1 vs. Atlanta (10/29/23)
Interceptions - 1 vs. Houston (12/24/22)

Quarterback Pressures - 2 (Twice, last at Chicago 9/8/24)

Tackles For Loss - 2 vs. New England (11/3/24)


Passes Defensed - 1 (Four times, last vs. Indianapolis 12/3/23) Special Teams Tackles - 1 (Seven times, last vs. Green Bay

9/22/24)

### 57 LUKE GIFFORD

LINEBACKER • 6'3" • 243 LBS

COLLEGE: NEBRASKA • ACQUIRED: UNRESTRICTED FREE AGENT - 2023 (DAL) NFL EXPERIENCE (NFL/TITANS): 6/2 • HOMETOWN: LINCOLN, NEB. GAMES PLAYED/GAMES STARTED: 67/1 (PLAYOFFS: 3/0)



PRO: Luke Gifford joined the Titans as an unrestricted free agent in 2023 after spending his first four seasons with the Dallas Cowboys. The 6-foot-3-inch, 243-pounder is a rangy linebacker that has excelled on special teams coverage units during his NFL career. The Lincoln, Neb., native appeared in 11 games with a start at linebacker during the 2023 season and ranked third on the team in special teams tackles. Gifford, a former rookie free agent, makes his biggest impact as a core member of the Titans' special teams units having collected 36 special teams stops in 57 career games, as well as provide veteran depth in the linebacking corps.

#### **CAREER HIGHLIGHTS:**

• Gifford has either led or finished second on his team in special teams tackles in three of his first four NFL campaigns. He ranked first on the Cowboys with a career-best 12 special teams stops in 2022.

#### **TITANS TIDBITS:**

• Gifford was the recipient of Nebraska's prestigious Sam Foltz Hero 27 Award in 2018 for exceptional leadership, consistent and dedicated community service, and positive influence on the team.

#### **CAREER TRANSACTIONS:**

- The Lincoln, Neb., native was originally signed by the Dallas Cowboys as a rookie free agent on May 1, 2019.
- Signed by the Cowboys as an unrestricted free agent on March 21, 2022.
- Signed by the Titans as an unrestricted free agent on March 20, 2023.
- Released by the Titans on Sept. 3, 2024 and signed to the team's practice squad a day later.
- Activated from the practice squad to the active roster standard elevation on Sept. 7, 2024.
- Activated from the practice squad to the active roster standard elevation on Sept. 14, 2024.
- Activated from the practice squad to the active roster standard elevation on Sept. 21, 2024.
- Signed by the Titans to the active roster from the practice squad on Sept. 27, 2024.

#### **SEASON RECAPS:**

**2024 (10/0 - Tennessee):** Leads the team with 10 special teams tackles. Has led or tied for the team lead in special teams tackles four times in 2024 (vs. NYJ, at BUF, at DET, at LAC).

- At Chicago (9/8), saw action as a reserve on special teams.
- Against N.Y. Jets (9/15), tied for the team lead with two special teams tackles.
- Against Green Bay (9/22), played as a reserve on special teams.
- At Miami (9/30), saw action as a reserve on special teams.
- Against Indianapolis (10/13), registered a special teams tackle on coverage units.
- At Buffalo (10/20), led the team with four special teams tackle on coverage units. It was his second career game with at least four special teams tackles.
- At Detroit (10/27), led the team with two special teams tackles.
- Against New England (11/3), played as a reserve on special teams.
- At L.A. Chargers (11/10), posted a special teams stop on coverage units.
- Against Minnesota (11/17), played as a reserve on special teams.

2023 (11/1 - Tennessee): Played in 11 games with a start at linebacker in his first season with the Titans and ranked third on the team with six

special teams tackles. Was inactive for three games. Placed on injured reserve on Dec. 23 and missed the final three contests. Led the team in special teams tackles twice in 2023 (at CLE, at TB).

- At New Orleans (9/10), made his Titans debut as a reserve on special teams.
- Against L.A. Chargers (9/17), registered a special teams tackle on coverage units.
- At Cleveland (9/24), recorded his first career start, opening the game at outside linebacker. Led the team with two special teams tackles on coverage units.
- Against Atlanta (10/29), played as a reserve on special teams in his 50th career regular season game.
- At Tampa Bay (11/12), led the team with a special teams tackle on coverage units.

**2022 (16/0, 2/0 - Dallas):** Appeared in 16 games as a reserve and led the team with a career-high 12 special teams stops and a forced fumble. Posted five tackles on defense. Was inactive for one contest.

- At Green Bay (11/13), posted a career-best five special teams tackles on coverage units.
- At Minnesota (11/20), notched two special team stops and a forced fumble on coverage units.
- At Washington (1/8), registered two tackles as a reserve linebacker.

**2021 (16/0, 1/0 - Dallas):** Saw action in 16 games as a reserve linebacker and posted six tackles, including a stop for loss. Tied for second on the team with five special teams tackles with a blocked punt. Was inactive for the regular season opener. Played as a reserve in the postseason contest and notched a pair of special teams stops.

- At New England (10/17), blocked his first career punt on a Jake Bailey attempt, recovered it and returned it to the Patriots' 17-yard line.
- At Philadelphia (1/8), posted a career-best three defensive tackles in the regular season finale.
- Against San Francisco (1/16), posted two special teams stops in his playoff debut.

**2020 (8/0 - Dallas):** Played in eight games and finished second on the team with seven special teams tackles. Was inactive for six contests and missed two games because of a league-mandated suspension.

- Against Cleveland (10/4), tallied two special teams stops.
- Against Philadelphia (12/27), registered two special teams tackles on coverage units.

**2019** (6/0 - Dallas): Played as a reserve in six games as a rookie and tied for fourth on the team with six special teams tackles. Was inactive for eight contests, including the first five games of the season. Placed on injured reserve on Dec. 17 and missed the final two games.

- At N.Y. Jets (10/13), made his NFL debut as a reserve on special teams.
- At N.Y. Giants (11/4), saw action as a reserve and posted three special teams stops on coverage units.

#### COLLEGE:

- During a four-year career at Nebraska, played in 29 games with 19 starts and totaled 109 tackles, seven sacks, 19 tackles for loss and three interceptions. Earned honorable-mention All-Big Ten recognition as a senior.
- Received the Pat Clare Award in 2018 as he best exemplified the commitment and courage to overcome injury.
- As a senior (2018), started all 12 games while serving as a team captain

for the Cornhuskers. Set career-highs in tackles (62), sacks (5.5), tackles for loss (13), interceptions (two) and forced a fumble. His 5.5 sacks were the most by a Nebraska linebacker since 2005.

- As a junior (2017), started each of the first seven games at outside linebacker before missing the final five contests because of injury. Totaled 39 tackles with five stops for loss and 1.5 sacks, while recording his first pass breakup and interception.
- As a sophomore (2016), saw limited action as a reserve linebacker in four games, recording an assisted tackle.
- As a redshirt freshman (2015), played in each of the first six games and had seven tackles, including a tackle for a loss before being sidelined for the second half of the season with an injury.
- · Redshirted as a freshman in 2014.
- Earned his degree in business management from Nebraska.

#### **PERSONAL:**

- Attended Southeast (Lincoln, Neb.) High School, playing linebacker while also seeing action on offense.
- As a senior, passed for 970 yards and five touchdowns, while rushing for an additional 742 yards and eight touchdowns, leading Southeast to the

Class A state playoffs. Also starred in the secondary, making 50 tackles with two interceptions and five pass breakups.

- Was a first-team All-Nebraska defensive back selection by the Omaha World-Herald as a senior and also earned Super State accolades from the Lincoln Journal Star.
- As a junior, helped Southeast to a 9-2 record and a trip to the state quarterfinals. Caught seven passes for 125 yards, while also starring in the secondary.
- Was a first-team Super State selection as a junior, and earned secondteam All-Nebraska honors in 2012. Gifford was also a member of the Knights' 2011 state championship team
- Was a multi-sport athlete, competing on the Southeast basketball team.
- Son of Sam and Shannon Gifford.
- Follow Gifford on X at @luke\_gifford and on Instagram at @luke\_gifford.
- Born Luke Gifford on Aug. 28, 1995 in Lincoln, Neb.

2023 Ter	nessee '	Titans	6																2024 Ter	nessee 1	Titans	;														
Date	Opp	W/L	P/S	Tot S	olo A	sst	Sk	- Yds	QBP	TFL	Int-	Yds -	TD F	D I	FF F	R - Y	ds S	pΤ	Date	Орр	W/L	P/S	Tot S	olo As	st	Sk	- Yds	QBP	TFL	Int-	Yds -	TD F	D F	F FR	- Yds	Sp <sup>T</sup>
Sept 10	@ NO	L	р	0	0	0	0.0	0.0	0	0	0	0	0	0	0	0	0	0	Sept 8	@ Chi	L	р	0	0	0	0.0	0.0	0	0	0	0	0	0	0 0	) (	) (
Sept 17	LAC	W	р	0	0	0	0.0	0.0	0	0	0	0	0	0	0	0	0	1	Sept 15	NYJ	L	p	0	0	0	0.0	0.0	0	0	0	0	0	0	0 0	) (	) :
Sept 24	@ Cle	L	S	0	0	0	0.0	0.0	0	0	0	0	0	0	0	0	0	2	Sept 22	GB	L	р	0	0	0	0.0	0.0	0	0	0	0	0	0	0 0	) (	) (
Oct 1	Cin	W	IA																Sept 30	@ Mia	W	p	0	0	0	0.0	0.0	0	0	0	0	0	0	0 0	) (	) (
Oct 8	@ Ind	L	IA																Oct 13	Ind	L	р	0	0	0	0.0	0.0	0	0	0	0	0	0	0 0	) (	) ′
Oct 15	Bal	L	IA																Oct 20	@ Buf	L	p	0	0	0	0.0	0.0	0	0	0	0	0	0	0 0	) (	) i
Oct 29	Atl	W	р	0	0	0	0.0	0.0	0	0	0	0	0	0	0	0	0	0	Oct 27	@ Det	L	р	0	0	0	0.0	0.0	0	0	0	0	0	0	0 0	) (	) 2
Nov 2	@ Pit	L	р	0	0	0	0.0	0.0	0	0	0	0	0	0	0	0	0	0	Nov 3	NE	W	p	0	0	0	0.0	0.0	0	0	0	0	0	0	0 0	) (	) (
Nov 12	@ TB	L	р	0	0	0	0.0	0.0	0	0	0	0	0	0	0	0	0	1	Nov 10	@ LAC	L	p p	0	0	0	0.0	0.0	0	0	0	0	0	0	0 0	) (	) ′
Nov 19	@ Jax	L	р	0	0	0	0.0	0.0	0	0	0	0	0	0	0	0	0	0	Nov 17	Min	L	p	0	0	0	0.0	0.0	0	0	0	0	0	0	0 0	) (	) (
Nov 26	Car	W	р	0	0	0	0.0	0.0	0	0	0	0	0	0	0	0	0	1	Nov 24	@ Hou																
Dec 3	Ind	L	р	0	0	0	0.0	0.0	0	0	0	0	0	0	0	0	0	0	Dec 1	@ Was																
Dec 11	@ Mia	W	p	0	0	0	0.0	0.0	0	0	0	0	0	0	0	0	0	0	Dec 8	Jax																
Dec 17	Hou	L	p	0	0	0	0.0	0.0	0	0	0	0	0	0	0	0	0	1	Dec 15	Cin																
Dec 24	Sea					Pl	laced o	on injure	ed rese	rve on	Dec.	23							Dec 22	@ Ind																
Dec 31	@Hou																		Dec 29	@ Jax																
Jan 7	Jax																		Jan 4/5	Hou																
Totals		5-9	11/1	0	0	0	0.0	0.0	0	0	0	0	0	0	0	0	0	6	Totals		2-8	10/0	0	0	0	0.0	0.0	0	0	0	0	0	0	0 0	) (	) 10

					LUK	(E GI	IFFC	DRD'	'S NI	FL S	TATI	STIC	CS						
REGU	LAR SEASON			TAC	KLES						INT	ERCE	PTIOI	NS		FUN	/BLE	S	
Year	Team	GP	GS	Tot	Solo	Asst	Sk	Yds	QBP	TFL	No	Yds	Lg	TD	PD	FF	FR	Yds	SpT
2019	Dallas	6	0	0	0	0	0.0	0.0	0	0	0	0	Ö	0	0	0	0	0	6
2020	Dallas	8	0	0	0	0	0.0	0.0	0	0	0	0	0	0	0	0	0	0	7
2021	Dallas	16	0	6	5	1	0.0	0.0	0	1	0	0	0	0	0	0	0	0	5
2022	Dallas	16	0	5	3	2	0.0	0.0	0	0	0	0	0	0	0	1	0	0	12
2023	Tennessee	11	1	0	0	0	0.0	0.0	0	0	0	0	0	0	0	0	0	0	6
2024	Tennessee	10	0	0	0	0	0.0	0.0	0	0	0	0	0	0	0	0	0	0	10
NFL T	otals	67	1	11	8	3	0.0	0.0	0	1	0	0	0	0	0	1	0	0	46
PLAYO	OFFS			TAC	KLES	i					INT	ERCE	PTIOI	NS		FUN	/IBLE	S	
Year	Team	GP	GS	Tot	Solo	Asst	Sk	Yds	QBP	TFL	No	Yds	Lg	TD	PD	FF	FR	Yds	SpT
2021	Dallas	1	0	0	0	0	0.0	0.0	0	0	0	0	Ō	0	0	0	0	0	2
2022	Dallas	2	0	0	0	0	0.0	0.0	0	0	0	0	0	0	0	0	0	0	3
NFL T	otals	3	0	0	0	0	0.0	0.0	0	0	0	0	0	0	0	0	0	0	5

### **Single-Game Highs**

Tackles - 3 at Philadelphia (1/8/22)

Tackle for Loss - 1 vs. Philadelphia (9/27/21)

Special Teams Tackles - 5 at Green Bay (11/13/22)

#### **Additional Statistics**

Blocked Punt - 1 at New England (10/17/21)

Special Teams Forced Fumble - 1 at Minnesota (11/20/22)


#### **Playoff Single-Game Highs**

Special Teams Tackles - 2 (Twice, last at Tampa Bay (1/16/23)

### 51 CEDRIC GRAY

LINEBACKER • 6'2" • 234 LBS

COLLEGE: NORTH CAROLINA • ACQUIRED: 4TH ROUND - 2024
NFL EXPERIENCE (NFL/TITANS): ROOKIE • HOMETOWN: CHARLOTTE
N.C. GAMES PLAYED/GAMES STARTED: 0/0 (PLAYOFFS: 0/0)



**PRO:** The Titans selected Cedric Gray in the fourth round of the 2024 NFL Draft. The 6-foot-3-inch, 234-pounder brings a versatile skill set as a defender and is known as a sideline-to-sideline talent that displays speed and athleticism to excel in the NFL. The two-time All-ACC selection recorded 369 tackles, 30 stops for loss, 8.5 sacks and five interceptions in 51 games with the Tar Heels.

#### **TITANS TIDBITS:**

- Gray originally envisioned himself as a wide receiver prior to attending North Carolina, but he went from playing with Drake Maye in youth 7-on-7 camps to practicing against him in college. When he arrived on the Chapel Hill campus from Ardrey Kell High School, he exchanged his 11 jersey number he wore throughout his life — an ode to his favorite player Julio Jones — for No. 33.
- Gray has two older brothers, Devon and Michael Jr., who were "definitely hard on me, definitely rough on me, put a chip on my shoulder, made me tougher. So, I'm appreciative of them, and they definitely attributed to helping to make me who I am."

#### **CAREER TRANSACTIONS:**

• The Charlotte, N.C., native was selected by the Titans in the fourth round (106th overall) of the 2024 NFL Draft.

#### **SEASON RECAPS:**

**2024 (0/0 - Tennessee):** Placed on injured reserve on Aug. 29 and missed the first seven games of the season before being designated to return on Oct. 28.

- Against New England (11/3), was inactive.
- At L.A. Chargers (11/10), was inactive.
- Against Minnesota (11/17), was inactive.

#### COLLEGE:

 Played in 51 games with 37 starts over four seasons at North Carolina and recorded 369 tackles, 30 tackles for loss, 8.5 sacks, five interceptions, 13 passes defensed, six forced fumbles and five fumble recoveries.
 Was a two-time first team All-ACC selection and a 2023 Butkus Award seminfinalist.

**AS A SENIOR (2023),** started all 12 games he appeared in and posted a team-best 121 tackles, five sacks, 11 stops for loss, seven quarterback pressures, two forced fumbles, two fumble recoveries, an interception and four passes defensed. Named first-team All-ACC by the league and the Associated Press. Recorded five double-digit tackle games and ranked second in the ACC with 121 tackles.

- At Pittsburgh (9/23), registered seven tackles, three quarterback pressures, a stop for loss, a fumble recovery and a pass defensed.
- Against Syracuse (10/7), notched eight tackles, one sack, a quarterback pressure and a forced fumble.
- Against Miami (Fla.) (10/14), tallied 10 tackles, a stop for loss, an interception, a fumble recovery and a pass defensed to earn ACC Linebacker of the Week honors.
- Against Virginia (10/21), collected 18 tackles, 1.5 stops for loss and a quarterback pressure to earn Senior Bowl Defensive Player of the Week honors
- Against Campbell (11/4), recorded nine tackles, three stops for loss, two sacks and one forced fumble.
- At North Carolina State (11/25), registered 17 tackles, including a stop for loss and a half sack.

**AS A JUNIOR (2022),** started all 14 games at linebacker and tallied a team-best 145 tackles, a sack, 12 stops for loss, two interceptions, six passes defensed, three forced fumbles and two fumble recoveries. Tabbed first-team All-ACC by the league and the Associated Press. Voted a team captain and was selected the team's William Fuller Defensive MVP. His 145 tackles and 82 solos ranked first among Power 5 players and recorded double-digit tackles in six games.

- At Georgia State (9/10), named ACC Linebacker of the Week after coming up with 14 tackles and two stops for loss.
- Against Virginia Tech (10/1), made eight tackles and collected an interception.
- Against Pittsburgh (10/29), posted a game-high nine tackles, a quarterback hurry and forced and recovered a fumble against Pitt's Israel Abanikanda in the fourth quarter that led to a UNC touchdown three plays later.
- At Virgina (11/5), posted a then career-high 16 tackles, two stops for loss, two passes defensed and a sack
- Against Georgia Tech (11/19), notched 14 tackles to go along with 1.5 stops for loss, a hurry and a pass defensed.
- Against Oregon (12/28), recorded eight tackles, two stops for loss, a pass defensed and a quarterback pressure in the Holiday Bowl.

**AS A SOPHOMORE (2021),** appeared in all 13 games and started the last 11 games at linebacker. Tied for fourth in the ACC with a teamleading 100 tackles and had five stops for loss, 2.5 sacks, three passes defensed, two hurries, two interceptions, one forced fumble and one fumble recovery. Recorded double-figure tackle totals in five of the last eight games.

- Against Miami (Fla.) (10/16), named ACC Linebacker of the Week after his performance against the Hurricanes when he had six tackles, two interceptions and another breakup. His game-saving interception with six seconds left saw Gray become the first UNC player with two interceptions in a game since 2019.
- Against Wake Forest (11/6), led the way with 12 tackles against the Demon Deacons.
- At North Carolina State (11/26), recorded 12 tackles, 1.5 tackles for loss, a half sack, a hurry and a fumble recovery.
- Against South Carolina (12/30), posted a career-high 13 tackles, two stops for loss and one sack in the Duke's Mayo Bowl.

AS A TRUE FRESHMAN (2020), appeared in all 12 games as a linebacker and on special teams.

• Graduated with a degree in sports administration from North Carolina in December 2023.

- Attended Ardrey Kell (Charlotte, N.C.) and was a three-year team captain as a wide receiver and safety. Was a two-way athlete who caught 143 passes for 2,467 yards and 27 touchdowns over three prep seasons and posted 130 tackles, 4.5 sacks, 12 tackles for loss and three interceptions in two years on defense.
- Selected the SoMECK Conference Defensive Player of the year as a senior after leading Ardrey Kell to an 11-2 record and a trip to the second round of the state playoffs. Tallied 70 tackles, 1.5 sacks, six stops for loss, three interceptionss, two passes defensed, a forced fumble and a fumble recovery. Also caught 51 passes for 892 yards and 13 touchdowns.
- As a junior, helped the Knights to a 5-1 conference record and a berth

in the state playoffs. Recorded 60 tackles, three sacks, six stops for loss and eight pressures. Added 55 receptions for 891 yards and 10 scores.

- As a sophomore, made 37 catches for 684 yards and four touchdowns.
- Also played basketball for three seasons.
- Son of Esther Gray and Michael Gray Sr.
- Follow Gray on Instagram at @33.ced and on X at @cedthr33.
- Born Cedric Malik Gray on Oct. 30, 2002 in Fort Washington, Md.

			CI	EDRI	IC GI	RAY	'S C	OLL	EGE	STA	TIST	rics	•					
REGUL	LAR SEASON		TAC	KLES						INT	ERCE	PTIOI	NS		FUN	IBLE:	S	
Year	Team GP	GS	Tot	Solo	Asst	Sk	Yds	QBP	TFL	No	Yds	Lg	TD	PD	FF	FR	Yds	
2020	North Carolina 12	0	3	0	3	0.0	0.0	0	0	0	0	Ō	0	0	0	0	0	
2021	North Carolina 13	11	100	53	47	2.5	18.0	2	7	2	21	21	0	3	1	1	0	
2022	North Carolina 14	14	145	82	63	1.0	7.0	5	12	2	30	17	0	6	3	2	0	
2023	North Carolina 12	12	121	64	57	5.0	48.0	7	11	1	0	0	0	4	2	2	6	
Totals	51	37	369	199	170	8.5	73.0	14	30	5	51	21	0	13	6	5	6	

#### Single-Game Highs

Tackles - 18 vs. Virginia (10/21/23)

Tackle For Loss - 3 vs. Campbell (11/4/23)

Sacks - 2 vs. Campbell (11/4/23)

Interceptions - 2 vs. Miami (Fla.) (10/16/21)

Passes Defensed - 3 vs. Miami (Fla.) (10/16/21) Forced Fumbles - 1 (Six times, last vs. Campbell 11/4/23) Fumble Recoveries - 1 (Five times, last vs. Miami (Fla.)

10/14/23)

#### **CEDRIC GRAY'S GAME-BY-GAME** 2024 Tennessee Titans @ Was Date Opp W/L P/S Tot Solo Asst Sk - Yds QBP TFL Int - Yds -TD PD FF FR - Yds SpT Dec 8 Jax Sept 8 Dec 15 Cin Sept 15 NYJ @ Ind Dec 22 Sept 22 GB L IR Dec 29 @ Jax Sept 30 @ Mia W IR Jan 4/5 Hou Oct 13 Ind L IR 2-8 0/0 0 0 0 0.0 0.0 0 0 0 0 0 0 0 0 0 0 Oct 20 @ Buf L IR Oct 27 @ Det L IR NE W IA Nov 3 @ LAC L IA Nov 10 Nov 17 Min Nov 24 @ Hou

					CEI	DRIC	GR	AY'S	S NF	L ST	ATIS	STIC	S						
REGUI	LAR SEASON			TAC	KLES						INT	ERCE	PTIO	NS		FUN	1BLE	S	
Year	Team	GP	GS	Tot	Solo	Asst	Sk	Yds	QBP	TFL	No	Yds	Lg	TD	PD	FF	FR	Yds	SpT
2024	Tennessee	0	0	0	0	0	0.0	0.0	0	0	0	0	0	0	0	0	0	0	0
NFL To	otals	0	0	0	0	0	0.0	0.0	0	0	0	0	0	0	0	0	0	0	0
<u>Single</u>	-Game Highs																		

Tackles -

Special Teams Tackles -

## **25 JUSTIN HARDEE SR.**

DEFENSIVE BACK • 6'1" • 200 LBS

COLLEGE: ILLINOIS • ACQUIRED: FREE AGENT - 2024

NFL EXPERIENCE (NFL/TITANS): 8/1 • HOMETOWN: CLEVELAND, OHIO
GAMES PLAYED/GAMES STARTED: 102/0 (PLAYOFFS: 7/0)





PRO BOWL: 2022

PRO: The Titans signed Justin Hardee Sr. during the 2024 season to bring experience and savvy to their special teams units. The 6-foot-1-inch, 200-pound defensive back entered the league as an undrafted free agent with the Houston Texans in 2017 before spending his first three seasons with the New Orleans Saints from 2017-20. He spent the last three seasons with the New York Jets where he was named a special teams captain each year with the team (2021-23) and was selected to the Pro Bowl as a special teamer in 2022. Entering 2024, the University of Illinois product played in 100 NFL games and collected 63 special teams tackles, the sixth-most among active players since 2017. Hardee most recently spent the 2024 offseason and training camp with the Cleveland Browns.

#### **TITANS TIDBITS:**

- Hardee played wide receiver in college at Illinois and entered the NFL as an undrafted wide receiver with the Texans in 2017. He switched to cornerback when he signed with the Saints later that season.
- Hardee created the Hardee Cares Foundation, which facilitates programs for youth in New Orleans and his native Cleveland, as well as supporting sarcoidosis awareness to honor his mother, Estella, who passed awary from the disease in 2013.
- Hardee owns a Papa John's franchise in Waveland, Miss. In 2017, he
  joined then teammates Marshon Lattimore and Ted Ginn Jr. at a charity
  event catered by Papa John's and reached out to formers Saints safety
  Malcolm Jenkins, who was also a Papa John's franchise owner. Hardee's
  initial location opened in New Orleans in 2020 before relocating to
  Waveland.

#### **CAREER TRANSACTIONS:**

- The Cleveland, Ohio, native was originally signed by the Houston Texans as a rookie free agent on May 13, 2017.
- · Waived by the Texans on Sept. 2, 2017.
- Signed by the New Orleans Saints to their practice squad on Sept. 7, 2017.
- Signed by the Saints to their active roster from the practice squad on Sept. 23, 2017.
- Signed by the New York Jets as an unrestricted free agent on March 18, 2021.
- Signed by the Cleveland Browns as an unrestricted free agent on April 2, 2024.
- Released by the Browns on Aug. 27, 2024 and signed to the Browns' practice squad a day later.
- Released from the Browns practice squad on Sept. 10, 2024.
- Signed by the Carolina Panthers to their practice squad on Sept. 24, 2024.
- Released from the Panthers' practice squad on Oct. 4, 2024.
- Signed by the Titans to their practice squad on Oct. 29, 2024.
- Signed by the Titans to their active roster from the practice squad on Nov. 2, 2024.

#### **SEASON RECAPS:**

2024 (2/0 - Tennessee; 0/0 - Cleveland; 0/0 - Carolina):

- Against New England (11/3), made his Titans debut as a reserve on special teams.
- At L.A. Chargers (11/10), played as a reserve on special teams.
- Against Minnesota (11/17), was inactive.

**2023 (11/0 - N.Y. Jets):** Played as a reserve in 11 games and finished fifth on the team with five special teams tackles. Voted a special team captain for the third consecutive season. Was placed on injured reserve on Oct. 14 and missed six games before being designated to return on Dec. 2

• Against Washington (12/24), notched at least one special teams tackle for the fourth-straight game, the second-longest streak of his career (seven straight games in 2023).

2022 (17/0 - N.Y. Jets): Played in all 17 games and was selected to his first career Pro Bowl after collecting a career-high 14 special teams tackles on coverage units. His total tied for the sixth-best figure in the NFI

 At Pittsburgh (10/2), forced a fumble on a punt return by Gunner Olszewski that was recovered by the Steelers. It marked his first career forced fumble.

**2021 (16/0 - N.Y. Jets):** Saw action in 16 games, primarily on special teams. Led the team and set a then career mark with 12 special teams tackles. Was placed on the reserve/COVID-19 list for one contest.

 Against Tennessee (10/3), collected a season-high two special teams tackles in punt coverage.

**2020 (10/0, 2/0 - New Orleans):** Appeared in 10 games primarily on special teams and posted eight special teams tackles. Missed five games after being placed on injured reserve on Nov. 6. Designated to return on Dec. 12. Saw action in two postseason games.

 Against Green Bay (9/27), tied a season-high with two special teams tackles in kickoff coverage.

**2019 (16/0, 1/0 - New Orleans):** Appeared in 16 games primarily on special teams for the second consecutive season. Recorded six tackles on defense and five stops on special teams. Appeared as a reserve in the playoff contest.

- At Atlanta (11/28), collected a season-high and team-leading two special teams tackles.
- At Carolina (12/29), registered a career-high six tackles on defense.

2018 (16/0, 2/0 - New Orleans): Appeared in all 16 games primarily on special teams and notched a then career-high with 10 tackles on coverage units. Added nine tackles and his first career interception on defense. Played as a reserve in two postseason contests and collected a special teams stop.

- At N.Y. Giants (9/20), recorded a 10-yard catch from Taysom Hill on a fake punt for a first down.
- Against Washington (10/8), established a career-high with four tackles on defense, including a tackle for loss, dropping Maurice Harris for a oneyard loss. Also recorded two passes defensed, including his first career interception when he stepped in front of an Alex Smith pass and returned it 77 yards to the Washington four-yard line.
- At Minnesota (10/28), tied a career-best with three special teams tackles, including a tackle of punt returner Marcus Sherels at the Vikings' 20-yard line.

2017 (14/0, 2/0 - New Orleans): Played in 14 games, primarily on special teams and tallied nine special teams tackles. Played as a reserve in both

postseason contests and registered a special teams tackle.

- Against Detroit (10/15), set a career-high with three special teams tackles. Corralled Jamal Agnew at the Detroit one-yard line in the fourth quarter of a one-score game. Two plays later, Cameron Jordan returned an interception for a touchdown to secure the 52-38 victory for New Orleans.
- Against Tampa Bay (11/5), blocked a Bryan Anger punt and returned the block for a seven-yard touchdown. It was the first score of a 30-10 win for New Orleans and Hardee's first professional blocked punt return for a touchdown. Was named NFC Special Teams Player of the Week for his performance.

#### **COLLEGE:**

- During four seasons at Illinois, Hardee registerd 72 receptions for 841 yards and one score. Was named Academic All-Big Ten as a redshirt senior (2016). Redshirted his senior season in 2015 due to injury.
- As a redshirt senior (2016), started all 12 games at wide receiver and finished second on the team with 314 receiving yards and third on the squad with 25 receptions.
- · As a senior (2015), redshirted.
- As a junior (2014), saw action in all 13 games with eight starts and tallied 19 catches for 240 yards.
- As a sophomore (2013), appeared in 12 games with one start and recorded 11 receptions for 95 yards. Also notched three special teams tackles.
- As a freshman (2012), saw action in all 12 games with one start and caught 17 balls for 192 yards. Added a special teams tackle.
- Graduated with a degree in communications from Illinois. Also earned

master's degrees in sports management and education.

- Attended Glenville (Ohio) High School and played for Coach Ted Ginn Sr. Was tabbed a two-star recruit by Scout.com and Rivals.com.
- Also competed in track and field and was a state champion in 2011 in the 4x400 meter relay.
- Follow Hardee Sr. on X and on Instagram at @jhardee\_19.
- Son of Arthur Hardee and the late Estella Perryman.
- Has one son, Justin Jr.
- Born Justin Hardee on Feb. 7, 1994 in Cleveland, Ohio.

|             |  |   |               |   
   
  |   |   | | | | | | | | | | | | | | |
  |  | 4   | $\mathbf{\mathcal{L}}$  |  | ~  | ш  | 4  |   |   |  | S GA    | Ш-       | ·      | Ш    | <u>.</u> | Ш      |   
   |  |        |  |        |   |   |      |        |   |   
  |   |
|-------------|--|---|---------------
--
--
--|---|---|---|--|---|---
--|--|--|--|---|---|--|---------|----------|--------|------|----------|--------|---|--|--------
--|--------|---|---|------|--------|---|--
---|
| v Orlean    |  |   |               |   
   
  |   |   | | | | | | | | | | | | | | |
  |  |   |   |  |  |  |  |   |   |  | 2019 Ne | w Orlean |        |      |          |        |   
   |  |        |  |        |   |   |      |        |   |   
  |   |
| Opp         |  |   | Tot S         | olo A   
   
  | sst   | Sk  | - Yds  
  | QBP  | TFL   | Int-  | Yds -  | -TD  | PD I   | F  | R - Yd  | s S   | ρT   | Date    | Орр      |        |      |          |        |   
   | _  |        | QBP  |        |   |   |      |        |   |   
  |   |
| _           |  |   |               |   
   
  |   |   |  
  |  |   |   |  |  |  |  |   |   |  |         |          |        | F    | •        | •      | -   
   |  |        | -  | •      | •   | •   | •    | -      | •   | , ,   
  | 0   |
|             |  |   |               | ^   
   
  | ^   | 0.0   | | | | | | | | | | | | | | |
  |  |   | •   | ^  | ^  | ^  | _  | ^   | ^   | •  |         |          | _      | r    | •        |        |   
   |  |        | •  | 0      | 0   |   | 0    | 0      |   |   
  |   |
|             |  | r   | •             | -   
   
  |   |   |  
  | •  | •   | •   | -  | 0  | 0  | -  | -   | •   | -  |         |          |        | r    | •        | •      | •   
   |  |        | •  | 0      | 0   | 0   | 0    | 0      |   | •   
  | 0 0   |
| · · · · · · |  | r   | •             | •   
   
  | -   |   |  
  | •  | •   | 0   | 0  | 0  | 0  | •  | •   | •   |  |         |          |        | r    | •        | •      | -   
   |  |        | •  | 0      | 0   | 0   | 0    | 0      | 0 (   | ) (   
  | , ,   |
|             |  |   | -             | -   
   
  |   |   |  
  | -  | •   | 0   | 0  | 0  | 0  | -  | •   | •   | -  |         |          |        |      | -        | -      | -   
   |  |        | -  | 0      | 0   | 0   | 0    | 0      | 0 (   | ) (   
  | 0   |
|             |  | r   |               | •   
   
  |   |   |  
  |  | •   | 0   | 0  | 0  | 0  |  | •   | •   | 0  |         |          |        | r    |          | •      | -   
   |  |        | •  | 0      | 0   | 0   | 0    | 0      | 0 (   | ) (   
  | ) 1   |
|             |  | ۲   | •             | •   
   
  |   |   |  
  | •  |   | 0   | 0  | 0  | 0  | •  | •   | •   | 1  |         |          |        | r    | •        | •      | -   
   |  |        | •  | 0      | 0   | 0   | 0    | 0      | 0 (   | ) (   
  | 0   |
|             |  | Ρ   | •             | •   
   
  | -   |   |  
  | U  | •   | 0   | 0  | 0  | 0  | •  | 0   | •   | 0  |         |          | W      | r    | •        | •      | •   
   |  |        | •  | 0      | 0   | 0   | 0    | 0      | 0 (   | ) (   
  | , ,   |
|             |  | r   | •             | •   
   
  |   |   |  
  | •  | •   | 0   | 0  | 0  | 0  |  | •   | •   | •  |         |          | L      |      | •        | •      | -   
   |  |        | •  | 0      | 0   | 0   | 0    | 0      | •   | , ,   
  | 0   |
|             |  | r   |               | •   
   
  |   |   |  
  |  |   | 0   | 0  | 0  | 0  | -  | •   | •   | 0  |         | -        |        | F    |          | •      | •   
   |  |        | •  | 0      | 0   | 0   | 0    | 0      |   | ,   
  | 0 0   |
| -           |  | r   |               | •   
   
  |   |   |  
  |  |   | 0   | 0  | 0  | 0  | 0  | •   | •   | 0  |         |          |        | r    | •        | -      | -   
   |  |        | •  | 0      | 0   | 0   | 0    | 0      |   | ,   
  | , ,   |
|             |  | ۲   | •             | •   
   
  |   |   |  
  | •  | U   | 0   | 0  | 0  | U  | U<br>n   | •   | •   | •  |         | _        | ٧V     | r    | •        | -      | •   
   |  |        | •  | 0      | U   | U   | U    | U      |   | ,   
  | _   |
| _           |  | r   | •             | •   
   
  |   |   |  
  | U  | U   | 0   | 0  | 0  | U<br>N   | U  | •   | •   | 1  |         |          | L      |      | -        | -      | -   
   |  |        | -  | 0      | U   | U   | U    | 0      | 0 (   | ) (   
  |   |
|             |  |   | •             | -   
   
  |   |   |  
  | •  | 0   | U<br>U  | n  | n  | 0  | •  | •   | •   | 2  |         |          |        | F    | •        | -      | -   
   |  |        | -  | 0      | U   | U   | U    | 0      | 0 (   | ) (   
  | 0   |
|             | VV   |   | -             | -   
   
  |   |   |  
  | •  | •   | •   | 0  | 0  | 0  | •  | •   | •   | _  |         |          |        |      | -        |        | -   
   |  |        | •  | 0      | 0   | 0   | 0    | 0      |   | •   
  |   |
| @ ID        | 11-5   |   | _             | _   
   
  |   |   | | | | | | | | | | | | | | |
  |  |   | •   | -  | -  | _  | •  | •   | •   |  |         | @Car     |        | _    | _        | _      |   
   |  |        |  | 0      | 0   | 0   | •    | v      | -   |   
  |   |
|             | 11-3   | 14/0  | U             | U   
   
  | U   | 0.0   | 0.0  
  | U  | U   | U   | U  | U  | U  | U  | U   | U   | 3  |         |          | 13-3   | 10/0 | 0        | 0      | U   
   | 0.0  | 0.0    | U  | U      | U   | U   | U    | U      | 0 (   | , (   
  | J 5   |
| Car         | W  | D   | 0             | 0   
   
  | 0   | 0.0   | 0.0  
  | 0  | 0   | 0   | 0  | 0  | 0  | 0  | 0   | 0   | 1  |         |          | 1      | n    | 0        | 0      | 0   
   | 0.0  | 0.0    | 0  | 0      | 0   | 0   | 0    | 0      | 0 (   | ) (   
  | 0 0   |
| @Min        | L  | p   | 0             | 0   
   
  | 0   | 0.0   | 0.0  
  | 0  | 0   | 0   | 0  | 0  | 0  | 0  | 0   | 0   | 0  |         |          |        | _    | _        |        |   
   |  |        |  | _      | 0   | _   |      |        |   |   
  | 0 0   |
|             | 1-1  | 2/0   | 0             | 0   
   
  | 0   | 0.0   | 0.0  
  | 0  | 0   | 0   | 0  | 0  | 0  | 0  | 0   | 0   | 1  | 1011110 |          | • .    |      | •        | ٠      | •   
   | •.•  | 0.0    | ·  | ·      | •   | ٠   | ٠    | •      | •   |   
  |   |
|             |  |   |               |   
   
  |   |   | | | | | | | | | | | | | | |
  |  |   |   |  |  |  |  |   |   |  | 2020 Ne | w Orlean | s Sair | nts  |          |        |   
   |  |        |  |        |   |   |      |        |   |   
  |   |
|             |  |   |               |   
   
  |   |   |  
  |  |   |   |  |  |  |  |   |   |  | Date    | Орр      | W/L    | P/S  | Tot S    | Solo A | sst   
   | Sk -   | Yds    | QBP  | TFL    | Int-  | Yds ·   | TD F | D I    | F FF  | ? - Yds   
  | s SpT   |
| - 1-1-      |  | P/S   |               |   
   
  |   |   |  
  | -,   |   |   |  |  |  | -  |   |   |  | Sept 13 | TB       | W      | p    | 0        | 0      | 0   
   | 0.0  | 0.0    | 0  | 0      | 0   | 0   | 0    | 0      | 0 (   | ) (   
  | ) 1   |
|             |  | р   | •             | •   
   
  |   |   |  
  | 0  | 0   | •   | •  | 0  | 0  | •  | •   | •   | 2  | Sept 21 | @LV      | L      | р    | 0        | 0      | 0   
   | 0.0  | 0.0    | 0  | 0      | 0   | 0   | 0    | 0      | 0 (   | ) (   
  | ) 1   |
|             |  | р   | •             | -   
   
  |   |   |  
  | •  | •   | •   | •  | 0  | •  | •  | •   | •   | 1  |         | GB       | L      | p    | 0        | 0      | 0   
   | 0.0  | 0.0    | 0  | 0      | 0   | 0   | 0    | 0      | 0 (   | ) (   
  | ) 2   |
|             |  | p   | •             | •   
   
  | -   |   |  
  | •  |   | 0   | 0  | 0  | 0  | •  | •   | •   | 1  | Oct 4   | @Det     | W      | p    | 0        | 0      | 0   
   | 0.0  | 0.0    | 0  | 0      | 0   | 0   | 0    | 0      | 0 (   | ) (   
  | 0 0   |
|             |  | р   | 0             | •   
   
  | -   |   | | | | | | | | | | | | | | |
  | U  | 0   | 0   | 0  | 0  | 0  | •  | •   | •   | 0  | Oct 12  | LAC      | W      | IA   |          |        |   
   |  |        |  |        |   |   |      |        |   |   
  |   |
|             |  | p   | 4             |   
   
  |   |   |  
  | -  | 1   | 1   | 77   | 0  | 2  | •  | -   | -   | -  |         |          | W      | p    | 0        | 0      | 0   
   | 0.0  | 0.0    | 0  | 0      | 0   | 0   | 0    | 0      |   | ) (   
  | 0 0   |
|             |  | p   |               | •   
   
  |   |   |  
  |  | 0   | 0   | 0  | 0  | 0  | 0  | •   | •   | •  | Nov 1   | @Chi     | W      | p    | 0        | 0      | 0   
   | 0.0  | 0.0    | 0  | 0      | 0   | 0   | 0    | 0      | 0 (   | ) (   
  | ) 2   |
| •           |  | p   | 0             | 0   
   
  | 0   | 0.0   | 0.0  
  | 0  | 0   | 0   | 0  | 0  | 0  | 0  | •   | •   | 3  | Nov 8   | @TB      |        |      |          |        |   
   |  |        |  |        |   |   |      |        |   |   
  |   |
|             |  | p   | 0             | 0   
   
  |   |   | | | | | | | | | | | | | | |
  | •  | 0   | 0   | 0  | 0  | 0  | 0  | •   | •   | •  |         |          |        |      |          |        |   
   |  |        |  |        |   |   |      |        |   |   
  |   |
|             |  | p   | 1             | 1   
   
  | -   |   | | | | | | | | | | | | | | |
  | •  | 0   | 0   | 0  | 0  | 0  | 0  | •   | •   | 0  | Nov 22  | Atl      |        |      |          |        |   
   |  |        |  |        |   |   |      |        |   |   
  |   |
|             |  | p   | 1             | 1   
   
  |   |   | | | | | | | | | | | | | | |
  |  |   | 0   | 0  | 0  | 0  |  | •   | •   | 1  |         |          |        |      |          |        |   
   |  |        |  |        |   |   |      |        |   |   
  |   |
|             |  | p   | •             | ٠   
   
  | -   |   | | | | | | | | | | | | | | |
  |  |   | 0   | 0  | 0  | 0  | •  | 0   | •   | 0  | Dec 6   | @Atl     | W      | IR   |          |        |   
   |  |        |  |        |   |   |      |        |   |   
  |   |
|             |  | p   | •             | •   
   
  | -   |   |  
  | U  | •   | 0   | 0  | 0  | 0  | •  | •   | •   | 1  |         | _        | L      | р    | 0        | 0      | 0   
   | 0.0  | 0.0    | 0  | 0      | 0   | 0   | 0    | 0      |   |   
  |   |
| -           |  | r   | •             | -   
   
  |   |   |  
  | •  | •   | 0   | 0  | 0  | 0  | •  | •   | •   | •  |         |          |        | р    | -        | •      | -   
   |  |        | -  | •      | 0   | •   | •    | •      |   |   
  |   |
|             |  | r   | -             | •   
   
  |   |   | | | | | | | | | | | | | | |
  | •  | •   | •   |  |  |  |  | •   | •   |  |         |          |        | р    | -        |        |   
   |  |        | •  | 0      | 0   | •   | 0    | -      |   |   
  |   |
|             |  |   |               |   
   
  |   |   | | | | | | | | | | | | | | |
  | -  | -   | •   | •  | •  | •  | •  | -   | -   | -  |         | @Car     |        | _    | _        | _      |   
   |  |        |  |        |   | _   | •    | 0      |   |   
  | ) 1   |
| Car         |  | _   | _             |   
   
  | _   |   |  
  |  |   | U   | _  | _  |  | -  |   | _   |  |         |          | 12-4   | 10/0 | 0        | 0      | 0   
   | 0.0  | 0.0    | 0  | 0      | 0   | 0   | 0    | 0      | 0 (   | ) (   
  | 8 0   |
|             | 13-3   | 16/0  | 9             | 9   
   
  | U   | 0.0   | 0.0  
  | U  | 2   | 1   | 11   | U  | 2  | U  | U   | U   | 10   |         | 01.      | 14/    |      |          | ^      | ^   
   |  | 0.0    |  |        | •   | •   | _    | •      |   |   
  |   |
| DL:         | 14/  | _   |               | ۸   
   
  | ^   | 0.0   | 0.0  
  |  |   | ٥   | ٥  | 0  | 0  | ٨  | 0   | ^   | ^  |         |          | W      |      | -        |        | -   
   |  |        | -  | •      | •   | -   | •    | -      |   |   
  |   |
| Phi         | W  | p   | 0             | 0   
   
  | 0   | 0.0   | 0.0  
  | 0  | 0   | 0   | 0  | 0  | 0  | 0  | -   | 0   | 0  | Jan 17  | TB       | L      | p    | 0        | 0      | 0   
   | 0.0  | 0.0    | 0  | 0      | 0   | 0   | 0    | 0      |   |   
  | 0 0   |
| LAD         |  |   |               |   
   
  |   |   |  
  |  |   |   |  |  |  |  | (1  | 11  | 1  | Totals  |          |        |      | 0        | 0      | 0   
   | 0.0  | 0.0    | 0  | 0      | 0   | 0   | 0    | 0      |   |   
  | 0 0   |
| LAR         | 1-1  | p   | 0<br><b>0</b> | 0   
   
  | 0   | 0.0   | 0.0  
  | 0  | 0   | 0   | 0  | 0  | 0  | 0  | -   | 0   | 1  | Iotais  |          | 1-1    | 2/0  | U        | U      | U   
   | 0.0  | 0.0    | ٠  | U      | ٠   | U   | U    | U      | 0 (   | ) (   
  | , ,   |
|             | @Min NE @Car @Mia Det @GB Chi TB @Buf Was @LAR Car @Atl NYJ &TB CE @Min Opp TB Cle @Atl @TB CE @Atl @TB CE @Atl @TB CE @Atl @DIA Atl @Cin Phi Atl @Car @DIA CAR @Cin Phi CAR @Car @Car @Car @Car @Car @Car @Car @Car | Min   L   NE   L     QCar   W   QMia   W   QGB   W   Chi   W   TB   W   QBaf   Was   W   QEAR   L   Car   W   QEAR   W   QEAR | Min           | @Min         L         PS           NE         L         PS           @Car         W         P         O           @Mia         W         P         O           Det         W         P         O           @GB         W         P         O           GBH         W         P         O           Buf         W         P         O           @Buf         W         P         O           @LAR         L         P         O           @Atl         L         P         O           @Atl         L         P         O           @Min         L         P         O           @Min         L         P         O           @Atl         W         P         O           @Min         L         P         O           @Atl         W         P         O           @Atl <td>@Min         L         PS           NE         L         PS           @Car         W         P         O         O           @Mia         W         P         O         O           Det         W         P         O         O           @GB         W         P         O         O           Chi         W         P         O         O           Chi         W         P         O         O           Chi         W         P         O         O           Was         W         P         O         O           QLAR         L         P         O         O           QAtl         L         P         O         O           QAtl         L         P         O         O           QETB         L         P         O         O           QMin         L         P         O         O           QEMin         L         P         O         O           QEAtl         W         P         O         O           QAtl         W         P         O         O           &lt;</td> <td>@Min         L         PS           NE         L         PS           @Car         W         P         O         O         O           @Mia         W         P         O         O         O         O         O           @GB         W         P         O</td> <td>@Min NE         L         PS NE           NE         L         PS           @Car         W         P         0         0         0         0           @Mia         W         P         0</td> <td>@Min NE         L PS NE           NE         L PS           @Car         W P O O O O O O O O O O O O O O O O O O</td> <td>@Min NE         L PS NE         NE         L PS NE           @Car         W p         0 0 0 0 0.0 0.0 0.0 0.0 0.0 0.0 0.0 0.0</td> <td>@Min         L         PS           NE         L         PS           @Car         W         p         0         0         0.0         0.0         0.0         0         0           @Mia         W         p         0         0         0.0         0.0         0</td> <td>@Min         L         PS           NE         L         PS           @Car         W         p         0         0         0.0         0.0         0</td> <td>@Min         L         PS           NE         L         PS           @Car         W         P         0         0         0.0         0.0         0</td> <td>@Min         L         PS           NE         L         PS           @Car         W         p         0         0         0.0         0.0         0</td> <td>@Min         L         PS           NE         L         PS           @Car         W         p         0         0         0.0         0.0         0</td> <td>@Min         L         PS           WECar         W         p         0         0         0.0         0.0         &lt;</td> <td>@Min         L         PS           WECar         W         p         0         0         0         0.0         0.0         &lt;</td> <td>@Min         L         PS           NE         L         PS           @Car         W         p         0</td> <td>  Min</td> <td>  Min</td> <td>  Min</td> <td>  Min</td> <td>  Min</td> <td>  Min</td> <td>  Sept   /td> <td>  Sept   Hou   W   P   O   O   O   O   O   O   O   O   O</td> <td>  Sept 1</td> <td>  Sept 9   No.   N</td> <td>  Sept 9</td> <td>  Sept   More   /td> <td>  Seminary   Seminary</td> <td>  Sept</td> <td>  Sept 1</td> <td>  Min   L   PS   NE   NE   L   PS   NE   NE   L   PS   NE   NE   NE   NE   NE   NE   NE   N</td> <td>  Sept 1   Sept 2   Sept 3   Sept 4   Sept 3   Sept 4   Sept 3   Sept 4   S</td> <td>  Seminary   Property   Property</td> | @Min         L         PS           NE         L         PS           @Car         W         P         O         O           @Mia         W         P         O         O           Det         W         P         O         O           @GB         W         P         O         O           Chi         W         P         O         O           Chi         W         P         O         O           Chi         W         P         O         O           Was         W         P         O         O           QLAR         L         P         O         O           QAtl         L         P         O         O           QAtl         L         P         O         O           QETB         L         P         O         O           QMin         L         P         O         O           QEMin         L         P         O         O           QEAtl         W         P         O         O           QAtl         W         P         O         O           < | @Min         L         PS           NE         L         PS           @Car         W         P         O         O         O           @Mia         W         P         O         O         O         O         O           @GB         W         P         O | @Min NE         L         PS NE           NE         L         PS           @Car         W         P         0         0         0         0           @Mia         W         P         0 | @Min NE         L PS NE           NE         L PS           @Car         W P O O O O O O O O O O O O O O O O O O | @Min NE         L PS NE         NE         L PS NE           @Car         W p         0 0 0 0 0.0 0.0 0.0 0.0 0.0 0.0 0.0 0.0 | @Min         L         PS           NE         L         PS           @Car         W         p         0         0         0.0         0.0         0.0         0         0           @Mia         W         p         0         0         0.0         0.0         0 | @Min         L         PS           NE         L         PS           @Car         W         p         0         0         0.0         0.0         0 | @Min         L         PS           NE         L         PS           @Car         W         P         0         0         0.0         0.0         0 | @Min         L         PS           NE         L         PS           @Car         W         p         0         0         0.0         0.0         0 | @Min         L         PS           NE         L         PS           @Car         W         p         0         0         0.0         0.0         0 | @Min         L         PS           WECar         W         p         0         0         0.0         0.0         < | @Min         L         PS           WECar         W         p         0         0         0         0.0         0.0         < | @Min         L         PS           NE         L         PS           @Car         W         p         0 | Min     | Min      | Min    | Min  | Min      | Min    | Sept   Sept | Sept   Hou   W   P   O   O   O   O   O   O   O   O   O | Sept 1 | Sept 9   No.   N | Sept 9 | Sept   More   More | Seminary   Seminary | Sept | Sept 1 | Min   L   PS   NE   NE   L   PS   NE   NE   L   PS   NE   NE   NE   NE   NE   NE   NE   N | Sept 1   Sept 2   Sept 3   Sept 4   Sept 3   Sept 4   Sept 3   Sept 4   S | Seminary   Property   Property |

								J	US	П	N	H	A F	RD	= 1	'§	G	AME	-BY	-G	A	ИE	CO	N.										
2021 Nev	w York J	lets																2023 Ne	w York Je	ets														
Date	Орр		P/S	Tot S	olo As	sst	Sk	- Yds	QBP	TFL	Int-	Yds -1	D P	D FF	FR-	Yds	SpT	Date	Opp		P/S	Tot S	olo Asst	Sk	- Yds	QBP	TFL	Int-	/ds -	TD P	D F	F FR	- Yds	SpT
Sept 12	@Car	L	р	0	0	0	0.0	0.0	0	0	0	0	0	0 0	0	0	1	Sept 11	Buf	W	р	0	0 0	0.0	0.0	0	0	0	0	0	0	0 0	0	0
Sept 19	NE	L	р	0	0	0	0.0	0.0	0	0	0	0	0	0 0	0	0	0	Sept 17	@Dal	L	p	0	0 0	0.0	0.0	0	0	0	0	0	0	0 0	0	0
Sept 26	@Den	L	р	0	0	0	0.0	0.0	0	0	0	0	0	0 0	0	0	0	Sept 24	NE	L	p	0	0 0	0.0	0.0	0	0	0	0	0	0	0 0	0	1
Oct 3	Ten	W	р	0	0	0	0.0	0.0	0	0	0	0	0	0 0	0	0	2	Oct 1	KC	L	p	0	0 0	0.0	0.0	0	0	0	0	0	0	0 0	0	0
Oct 10	@Atl	L	р	0	0	0	0.0	0.0	0	0	0	0	0	0 0	0	0	1	Oct 8	@Den	W	p	0	0 0	0.0	0.0	0	0	0	0	0	0	0 0	0	0
Oct 24	@NE	L	р	0	0	0	0.0	0.0	0	0	0	0	0	0 0	0	0	0	Oct 15	Phi	W	IR													
Oct 31	Cin	W	р	0	0	0	0.0	0.0	0	0	0	0	0	0 0	0	0	1	Oct 29	@NYG	W	IR													
Nov 4	@Ind	L	р	0	0	0	0.0	0.0	0	0	0	0	0	0 0	0	0	1	Nov 6	LAC	L	IR													
Nov 14	Buf	L	р	0	0	0	0.0	0.0	0	0	0	0	0	0 0	0	0	0	Nov 11	@LV	L	IR													
Nov 21	Mia	W	р	0	0	0	0.0	0.0	0	0	0	0	0	0 0 0 0	0	0	0	Nov 19	@Buf	L	IR													
Nov 28 Dec 5	@Hou Phi	L VV	р	0	0	0	0.0	0.0	0	0	0	0		0 0 0 0	0	0	1	Nov 24	Mia	L	IR								^	^	^			
Dec 3	NO	L	p	0	0	0	0.0	0.0	0	0	0	0	•	0 0	-	0	1	Dec 3	Atl	L	р	0	0 0	0.0	0.0	0	0	0	0	0	0	0 (	0	1
Dec 12	@Mia	Ĺ	p R/C	U	U	U	0.0	0.0	U	U	U	U	U	0 0	U	U	1	Dec 10 Dec 17	Hou @Mia	W	р	0	0 0	0.0	0.0	0	0	0	0	0	0	0 0	0	1
Dec 13	Jax	W	D	0	0	0	0.0	0.0	0	0	Λ	٥	Λ	0 0	Λ	0	0	Dec 17	Was	W	p	0	0 0	0.0	0.0	0	0	0	0	0	0	0 0	0	1
Jan 2	TB	Ľ	p	0	0	0	0.0	0.0	0	0	0	0	0	0 0	0	0	1	Dec 24	@Cle	V V	p	0	0 0		0.0	0	0	0	0	0	0	0 0	0	0
Jan 9	@Buf	Ĺ	p	0	0	0	0.0	0.0	0	0	0	0	-	0 0		0	2	Jan 7	@NE	W	p p	0	0 0		0.0	0	0	0	0	0	0	0 0	0	0
Totals	054.		16/0	0	0	0	0.0	0.0	0	0	0	0	_	0 0		0	12	Totals	GIVL	7-10	_	0	0 0		0.0	0	0	0	0	0	•	0 0	0	5
				-	-	•				-	•	•	•		•	•		Totalo			, 0	٠	• •	0.0	0.0	٠	٠	٠	٠	٠	٠	•	٠	Ĭ
2022 Nev	w York J	lets																2024 Cle	veland B	rown	s													
Date	Орр	W/L	P/S	Tot S	olo As	sst	Sk	- Yds	QBP	TFL	Int-	Yds -1	DΡ	D FF	FR-	Yds	SpT	Date	Орр	W/L	P/S	Tot S	olo Asst	Sk	- Yds	QBP	TFL	Int-	/ds -	TD P	D F	F FR	- Yds	SpT
Sept 11	Bal	L	р	0	0	0	0.0	0.0	0	0	0	0	0	0 0	0	0	1	Sept 8	Dal	L	PS													
Sept 18	@Cle	W	р	0	0	0	0.0	0.0	0	0	0	0	0	0 0	0	0	1	Totals		0-1	0/0	0	0 0	0.0	0.0	0	0	0	0	0	0	0 0	0	0
Sept 25	Cin	L	р	0	0	0	0.0	0.0	0	0	0	0	0	0 0	0	0	0																	
Oct 2	@Pit	W	р	0	0	0	0.0	0.0	0	0	0	0	0	0 1	0	0	1		rolina Pa												_			
Oct 9	Mia	W	р	0	0	0	0.0	0.0	0	0	0	0	0	0 0	0	0	1	Date	Орр			Tot S	olo Asst	Sk	- Yds	QBP	TFL	Int -	∕ds -	TD P	D F	F FR	- Yds	SpT
Oct 16	@GB	W	р	0	0	0	0.0	0.0	0	0	0	0	0	0 0	0	0	2	Sept 24	Cin		PS						_	_	_	•	•			
Oct 23 Oct 30	@Den NE	W	p p	0	0	0	0.0	0.0	0	0	0	0	0	0 0	0	0	1	Totals		0-1	0/0	0	0 0	0.0	0.0	0	0	0	0	0	0	0 0	0	0
OCI 30	INE												U																					
Nov 6	Ruf	W		0	0	•			-	-	٥	٥	Λ	0 0	٥	-	1	2024 To		Titom o														CnT.
Nov 6 Nov 20	Buf ⊚NF	W	p	0	0	0	0.0	0.0	0	0	0	0	0	0 0	0	0	1		nnessee '			Tot S	ala Asst	Sh.	- Vds	OPP	TEI	Int -	/de -1	ם חד	ם חו	C CD	- Vdc	
Nov 20	@NE	L	p p	0	0	0	0.0	0.0	0	0	0 0	0 0	0 0	0 0	0 0	0	1 2 0	Date	Орр	W/L	P/S		olo Asst			QBP		Int-					- Yds	- 1
Nov 20 Nov 27	@NE Chi	W	p p p	0 0 0	0 0 0	0 0	0.0 0.0 0.0	0.0 0.0 0.0	0 0 0	0 0	0 0 0	0 0 0	0 0 0	0 0 0 0 0 0	0 0 0	0 0	0	Date Nov 3	Opp NE	W/L W	P/S p	0	0 0	0.0	0.0	0	0	0	0	0	0	0 0	0	0
Nov 20 Nov 27 Dec 4	@NE Chi @Min	L	p p p	0	0 0 0 0	0	0.0 0.0 0.0 0.0	0.0 0.0 0.0 0.0	0 0 0 0	0 0 0 0	0 0 0 0 0	0 0 0 0 0	0 0 0 0	0 0 0 0 0 0 0 0	0 0 0 0	0 0 0 0	_	Date Nov 3 Nov 10	Opp NE @ LAC	W/L W L	<b>P/S</b> p p			0.0							0			- 1
Nov 20 Nov 27 Dec 4 Dec 11	@NE Chi @Min @Buf	L	P P P P	0 0 0 0	0 0 0 0	0 0 0 0	0.0 0.0 0.0 0.0 0.0	0.0 0.0 0.0 0.0 0.0	0 0 0 0	0 0 0 0	0 0 0 0 0	0 0 0 0 0	0 0 0 0	0 0	0 0 0 0 0 0	0 0 0 0	0	Nov 3 Nov 10 Nov 17	Opp NE @ LAC Min	W/L W	P/S p	0	0 0	0.0	0.0	0	0	0	0	0	0	0 0	0	0
Nov 20 Nov 27 Dec 4	@NE Chi @Min	L	p p p	0 0 0 0	0 0 0 0	0 0 0 0	0.0 0.0 0.0 0.0	0.0 0.0 0.0 0.0	0 0 0 0	0 0 0 0	0 0 0 0 0	0 0 0 0 0	0 0 0 0 0		0 0 0 0 0	0 0 0 0	0 0 1	Date Nov 3 Nov 10	Opp NE @ LAC Min @ Hou	W/L W L	<b>P/S</b> p p	0	0 0	0.0	0.0	0	0	0	0	0	0	0 0	0	0
Nov 20 Nov 27 Dec 4 Dec 11 Dec 18	@NE Chi @Min @Buf Det	L	p p p p	0 0 0 0 0	0 0 0 0 0	0 0 0 0 0 0	0.0 0.0 0.0 0.0 0.0 0.0	0.0 0.0 0.0 0.0 0.0 0.0	0 0 0 0 0	0 0 0 0 0	·	0 0 0 0 0 0	0 0 0 0 0 0	0 0	0 0 0 0 0 0	0 0 0 0 0	0 0 1 0	Nov 3 Nov 10 Nov 17 Nov 24 Dec 1	Opp NE @ LAC Min @ Hou @ Was	W/L W L	<b>P/S</b> p p	0	0 0	0.0	0.0	0	0	0	0	0	0	0 0	0	0
Nov 20 Nov 27 Dec 4 Dec 11 Dec 18 Dec 22	@NE Chi @Min @Buf Det Jax	W L L L	p p p p	0 0 0 0 0 0	0 0 0 0 0	0 0 0 0 0	0.0 0.0 0.0 0.0 0.0 0.0 0.0	0.0 0.0 0.0 0.0 0.0 0.0 0.0	0 0 0 0 0	0 0 0 0 0 0	0	0 0 0 0 0 0 0	•	0 0 0 0 0 0	-	0 0 0 0 0 0	0 0 1 0	Nov 3 Nov 10 Nov 17 Nov 24	Opp NE @ LAC Min @ Hou	W/L W L	<b>P/S</b> p p	0	0 0	0.0	0.0	0	0	0	0	0	0	0 0	0	0
Nov 20 Nov 27 Dec 4 Dec 11 Dec 18 Dec 22 Jan 1	@NE Chi @Min @Buf Det Jax @Sea	W L L L L	P P P P P	0 0 0 0 0 0	0 0 0 0 0 0	0 0 0 0 0 0	0.0 0.0 0.0 0.0 0.0 0.0 0.0 0.0	0.0 0.0 0.0 0.0 0.0 0.0 0.0 0.0	0 0 0 0 0 0	0 0 0 0 0 0	0	0 0 0 0 0 0 0	0	0 0 0 0 0 0 0 0	0	0 0 0 0 0 0	0 0 1 0 0 2	Nov 3 Nov 10 Nov 17 Nov 24 Dec 1 Dec 8	Opp NE @ LAC Min @ Hou @ Was Jax	W/L W L	<b>P/S</b> p p	0	0 0	0.0	0.0	0	0	0	0	0	0	0 0	0	0
Nov 20 Nov 27 Dec 4 Dec 11 Dec 18 Dec 22 Jan 1 Jan 8	@NE Chi @Min @Buf Det Jax @Sea	W L L L L	р р р р р	0 0 0 0 0 0	0 0 0 0 0 0	0 0 0 0 0 0 0	0.0 0.0 0.0 0.0 0.0 0.0 0.0 0.0	0.0 0.0 0.0 0.0 0.0 0.0 0.0 0.0	0 0 0 0 0 0 0	0 0 0 0 0 0 0	0 0 0	_	0	0 0 0 0 0 0 0 0	0	0 0 0 0 0 0 0	0 0 1 0 0 2	Nov 3 Nov 10 Nov 17 Nov 24 Dec 1 Dec 8 Dec 15	Opp NE @ LAC Min @ Hou @ Was Jax Cin	W/L W L	<b>P/S</b> p p	0	0 0	0.0	0.0	0	0	0	0	0	0	0 0	0	0
Nov 20 Nov 27 Dec 4 Dec 11 Dec 18 Dec 22 Jan 1 Jan 8	@NE Chi @Min @Buf Det Jax @Sea	W L L L L	р р р р р	0 0 0 0 0 0	0 0 0 0 0 0	0 0 0 0 0 0 0	0.0 0.0 0.0 0.0 0.0 0.0 0.0 0.0	0.0 0.0 0.0 0.0 0.0 0.0 0.0 0.0	0 0 0 0 0 0 0	0 0 0 0 0 0 0	0 0 0	_	0	0 0 0 0 0 0 0 0	0	0 0 0 0 0 0 0	0 0 1 0 0 2	Nov 3 Nov 10 Nov 17 Nov 24 Dec 1 Dec 8 Dec 15 Dec 22 Dec 29	Opp NE @ LAC Min @ Hou @ Was Jax Cin @ Ind	W/L W L	<b>P/S</b> p p	0	0 0	0.0	0.0	0	0	0	0	0	0	0 0	0	0
Nov 20 Nov 27 Dec 4 Dec 11 Dec 18 Dec 22 Jan 1 Jan 8	@NE Chi @Min @Buf Det Jax @Sea	W L L L L	р р р р р	0 0 0 0 0 0	0 0 0 0 0 0	0 0 0 0 0 0 0	0.0 0.0 0.0 0.0 0.0 0.0 0.0 0.0	0.0 0.0 0.0 0.0 0.0 0.0 0.0 0.0	0 0 0 0 0 0 0	0 0 0 0 0 0 0	0 0 0	_	0	0 0 0 0 0 0 0 0	0	0 0 0 0 0 0 0	0 0 1 0 0 2	Nov 3 Nov 10 Nov 17 Nov 24 Dec 1 Dec 8 Dec 15 Dec 22 Dec 29	Opp NE @ LAC Min @ Hou @ Was Jax Cin @ Ind @ Jax	W/L W L L	<b>P/S</b> p p	0	0 0	0.0	0.0	0	0	0	0	0	0 0	0 0	0	0
Nov 20 Nov 27 Dec 4 Dec 11 Dec 18 Dec 22 Jan 1 Jan 8	@NE Chi @Min @Buf Det Jax @Sea	W L L L L	р р р р р	0 0 0 0 0 0	0 0 0 0 0 0	0 0 0 0 0 0 0	0.0 0.0 0.0 0.0 0.0 0.0 0.0 0.0	0.0 0.0 0.0 0.0 0.0 0.0 0.0 0.0	0 0 0 0 0 0 0	0 0 0 0 0 0 0	0 0 0	_	0	0 0 0 0 0 0 0 0	0	0 0 0 0 0 0 0	0 0 1 0 0 2	Date Nov 3 Nov 10 Nov 17 Nov 24 Dec 1 Dec 8 Dec 15 Dec 22 Dec 29 Jan 4/5	Opp NE @ LAC Min @ Hou @ Was Jax Cin @ Ind @ Jax	W/L W L L	P/S P P IA	0 0	0 0 0	0.0	0.0	0	0	0	0 0	0	0 0	0 C	0 0	0

					103			7144	9 M	LS	IAII	ЭШ	<b>5</b>						
REGU	LAR SEASON			TAC	KLES						INT	ERCE	PTIOI	NS		FUN	/IBLES	S	
Year	Team	GP	GS	Tot	Solo	Asst	Sk	Yds	QBP	TFL	No	Yds	Lg	TD	PD	FF	FR	Yds	SpT
2017	New Orleans	14	0	0	0	0	0.0	0.0	0	0	0	0	0	0	0	0	0	0	9
2018	New Orleans	16	0	9	9	0	0.0	0.0	0	2	1	77	77	0	2	0	0	0	10
2019	New Orleans	16	0	6	6	0	0.0	0.0	0	0	0	0	0	0	0	0	0	0	5
2020	New Orleans	10	0	0	0	0	0.0	0.0	0	0	0	0	0	0	0	0	0	0	8
2021	N.Y. Jets	16	0	0	0	0	0.0	0.0	0	0	0	0	0	0	0	0	0	0	12
2022	N.Y. Jets	17	0	0	0	0	0.0	0.0	0	0	0	0	0	0	0	0	0	0	14
2023	N.Y. Jets	11	0	0	0	0	0.0	0.0	0	0	0	0	0	0	0	0	0	0	5
2024	Tennessee	2	0	0	0	0	0.0	0.0	0	0	0	0	0	0	0	0	0	0	0
NFL T	otals	102	0	15	15	0	0.0	0.0	0	2	1	77	77	0	2	0	0	0	63

HISTIN HARDEF'S NEL STATISTICS

PLAY	OFFS			TAC	KLES						INT	ERCE	PTIO	NS		FUN	<b>IBLE</b>	S	
Year	Team	GP	GS	Tot	Solo	Asst	Sk	Yds	QBP	TFL	No	Yds	Lg	TD	PD	FF	FR	Yds	SpT
2017	New Orleans	2	0	0	0	0	0.0	0.0	0	0	0	0	Ō	0	0	0	0	0	1
2018	New Orleans	2	0	0	0	0	0.0	0.0	0	0	0	0	0	0	0	0	0	0	1
2019	New Orleans	1	0	0	0	0	0.0	0.0	0	0	0	0	0	0	0	0	0	0	0
2020	New Orleans	2	0	0	0	0	0.0	0.0	0	0	0	0	0	0	0	0	0	0	0
NFL T	otals	7	0	0	0	0	0.0	0.0	0	0	0	0	0	0	0	0	0	0	2

#### Single-Game Highs

Tackles - 6 at Carolina (12/29/19)

Interceptions - 1 vs. Washington (10/8/18)

Passes Defensed - 2 vs. Washington (10/8/18)

Tackles For Loss - 1 (Twice, last vs. Carolina 12/30/18)

Special Teams Tackles - 2 (Seven times, last at New England 11/20/22)

#### **Additional Statistics**

Special Teams Forced Fumble - 1 at Pittsburgh (10/2/22)

Blocked Punt - 1 vs. Tampa Bay (11/5/17)

Touchdowns - 1 (seven-yard blocked punt return vs.Tampa Bay (11/5/17)

#### **Playoff Single-Game Highs**

Special Teams Tackle - 1 (Twice, last vs. L.A. Rams 1/20/19)

### **92 JAYLEN HARRELL**

OUTSIDE LINEBACKER • 6'4" • 247 LBS

COLLEGE: MICHIGAN • ACQUIRED: 7TH ROUND - 2024

NFL EXPERIENCE (NFL/TITANS): 0/0 • HOMETOWN: TAMPA, FLA.

GAMES PLAYED/GAMES STARTED: 10/0 (PLAYOFFS: 0/0)



PRO: The Titans selected Jaylen Harrell in the seventh round (252nd overall) of the 2024 NFL Draft. The 6-foot-4-inch, 247-pounder brings versatility in both run and pass defense to the linebacker core. A four-year letterman at Michigan, Harrell appeared in 46 games with 31 starts off the edge for the Wolverines. He compiled 78 tackles, 19 tackles for loss, eight sacks, two forced fumbles and three pass breakups in a career that ended in three straight Big Ten Championships (2021-23) and a College Football Playoff National Title (2023).

#### **CAREER HIGHLIGHTS:**

• During his time in Ann Arbor, Harrell was Academic All-Big Ten three times (2021-23) and was selected All-Big Ten honorable mention two times (2022-23).

#### **TITANS TIDBITS:**

- Harrell played with Titans offensive lineman Nicholas Petit-Frere in high school and Titans running back Hassan Haskins in college.
- His father, James, played linebacker in the NFL for the Detriot Lions (1979-83, 85-86) and the Kansas City Chiefs (1987). He also played for the USFL's Tampa Bay Bandits from 1984-85.

#### **CAREER TRANSACTIONS:**

 The Tampa, Fla., native was drafted in the seventh round (252nd overall) of the 2024 NFL Draft.

#### **SEASON RECAPS:**

**2024 (10/0 - Tennessee):** Has tied for the team lead in special teams tackles once in 2024 (vs. GB). Made his NFL debut at Chicago (9/8/24).

- At Chicago (9/8), saw action as a reserve at outside linebacker and on special teams in his first career NFL contest. Posted a stop on coverage units.
- Against N.Y. Jets (9/15), played as a reserve at outside linebacker and collected a tackle.
- Against Green Bay (9/22), saw action as a reserve at outside linebacker and notched a tackle. Tied for the team lead with a special teams stop.
- At Miami (9/30), played as a reserve at outside linebacker and on special teams.
- Against Indianapolis (10/13), saw action as a reserve at outside linebacker and on special teams.
- At Buffalo (10/20), played as a reserve at outside linebacker and recorded a tackle for loss. Shot through the line and stuffed Josh Allen for a four-yard loss on a zone-read run in the third guarter.
- At Detroit (10/27), saw action as a reserve at outside linebacker and amassed a quarterback pressure. Notched a special teams tackle on coverage units.
- Against New England (11/3), played as a reserve at outside linebacker and totaled a tackle.
- At L.A. Chargers (11/10), saw action as a reserve at outside linebacker and posted two tackles, including a stop for loss. Stuffed J.K. Dobbins for a one-vard loss on a rush up the middle in the final stanza.
- Against Minnesota (11/17), played as a reserve at outside linebacker and tallied a tackle.

#### COLLEGE:

 Appeared in 46 games with 31 starts in four years at the University of Michigan (2020-23). Accumulated 78 tackles, 19 tackles for loss, eight sacks, two forced fumbles and three passes defensed while being named All-Big Ten honorable mention two times by coaches and media. During his time in Ann Arbor, Harrell was Academic All-Big Ten three times (2021-23) and All-Big Ten honorable mention twice (2022-23).

**AS A SENIOR (2023)**, started all 15 games for the national champion Wolverines, earning All-Big Ten honorable mention and Academic All-Big Ten honors. Tallied 31 tackles, nine tackles for loss, 6.5 sacks, two forced fumbles and one pass breakup.

- Against UNLV (9/9), set a career-high with five total tackles.
- Against Bowling Green (9/16), tallied two tackles, one of which was a strip
- At Minnesota (10/7), tallied three tackles, one for loss.
- Against Indiana (10/14), got in the backfield for a career-high two sacks and a forced fumble.
- Against Purdue (11/4), recorded three quarterback hurries and two quarterback hits.
- At Penn State (11/11), matched a career-high with five tackles and recorded one sack.
- At Maryland (11/18), recorded a sack for a nine-yard loss.
- Against Ohio State, tallied one tackle and hurried the quarterback late in the game on a game-ending interception.
- Against Iowa (12/2), had 1.5 tackles for loss, a sack and pass defensed to impact the Big Ten Conference title game.
- Against Alabama (1/1), tallied two tackles, one for loss in the Rose Bowl/ CFP Semifinal.
- Against Washington (1/8), contributed one tackle in the CFP National Championship.
- **AS A JUNIOR (2022),** saw action in 13 games with 12 starts at edge. Earned his third varsity letter and was selected All-Big Ten honorable mention after compiling 30 tackles, 7.5 tackles for loss and 3.5 sacks. Added five quarterback hurries and two passes defensed.
- At Colorado State (9/3), shared Defensive Player of the Week honors after tallying eight total pressures, four tackles and recording a half-sack in the win
- Against Connecticut (9/17), made three tackles, hurried the quarterback and recorded a tackle for loss.
- At lowa (10/1), tallied three tackles, a stop for loss and a quarterback hurry.
- At Indiana (10/8), recorded two tackles for loss and a sack.
- Against Illinois (11/19), shared Defensive Player of the Week honors after posting four tackles.
- At Ohio State (11/26), had two stops and a pass break up.
- Against Purdue (12/3), contributed two sacks in the Big Ten Conference Championship Game.
- **AS A SOPHOMORE (2021)**, played in all 14 games and made three starts at linebacker. Amassed 15 tackles and 2.5 tackles for loss, earning his second varsity letter.
- Against Western Michigan (9/4), made his defensive debut at outside linebacker while also playing special teams.
- Against Northen Illinois (9/18), made his first start at outside linebacker and contributed three tackles and a tackle for loss.
- Against Iowa (12/4), started and made four tackles, hurried the quarterback and tallied a tackle for loss in the conference championship game.
- Against Georgia (12/31), made four tackles in the Orange Bowl/CFP Semifinal.

AS A FRESHMAN (2020), earned his first varsity letter after appearing in four games. Made two tackles and shared Defensive Player of the Week

honors for helping prepare the team for the Minnesota game.

- Against Michigan State (10/31), made his college debut and contributed on special teams.
- Graduated with a degree in Sport Management from Michigan in December 2023.

#### **PERSONAL:**

- Attended Berkeley Preparatory School (Tampa, Fla.) and was coached by Dominick Ciao (2016-20). Harrell was a four-year starter on varsity and a team captain his senior year (2020). Playing defensive end, linebacker, running back, fullback and tight end in high school, he helped the Bucks reach the second round of the state Class 3A Playoffs as a senior.
- Ranked a four-star recruit, the 12th-rated wideside defensive end, the 52nd-best recruit in Florida and the 301st overall recruit in the nation by 247Sports composite. A ESPN300 member, he was rated as the No. 4 player at his position, the No. 27 prospect in Florida and the 172nd overall player nationally. Selected MaxPreps Sophomore and Junior All-American and a candidate for the 2019 High School Butkus Award.
- As a junior (2018), posted career-highs with 106 tackles, 20 tackles for loss and five sacks.
- Named the team's defensive MVP in both his junor and senior season.
- Also played basketball in high school.
- Follow Harrell on X at @jayharrell32, on TikTok at @jayh32 and on Instrgram at @\_jayharrell32.

- Son of Aria Siplin and James Harrell. Brother of Dominique and Anthony Harrell.
- Born Jaylen Davon Harrell on May 1, 2002 in Tampa, Fla.

				JAY	LEN	HAI	RRE	LĽS	COI	LEG	E S	TAT	STI	CS					
SEASO	ON					INT	ERCE	PTIO	NS		FUN	<b>IBLE</b>	S						
Year	Team	GP	GS	Tot	Solo	Asst	Sk	Yds	QBP	TFL	No	Yds	Lg	TD	PD	FF	FR	Yds	Blk
2020	Michigan	4	0	2	0	2	0.0	0.0	0	0.0	0	0	Ö	0	0	0	0	0	0
2021	Michigan	14	4	15	5	10	0.0	0.0	0	2.5	0	0	0	0	0	0	0	0	0
2022	Michigan	13	12	30	19	11	3.5	27.0	0	7.5	0	0	0	0	2	0	0	0	0
2023	Michigan	15	15	31	15	16	7.5	55.0	0	10.0	0	0	0	0	1	1	0	0	0
Totals		46	31	78	39	39	11.0	82.0	0	20.0	0	0	0	0	3	1	0	0	0

#### Single-Game Highs

Tackles - 5 (twice) last at Penn State (11/11/23)

Sacks - 2 (twice) last vs. Indiana (10/14/23)

Passes Defensed - 1 (twice) last vs. Iowa (12/2/23)

Forced Fumbles - 1 (twice) last vs Indiana (10/14/23)

Tackles For Loss - 1.0 (five times) last at Minnesota (10/7/23)

									J	A	YL	E۱	I	H	4	RF	RΕ	LĽ	'S G	AMI	E-	BY	-G	A	M	Ε											
2024 Ter				T			01	V.I.	000	T.F.1	1	v 1. •			,	- ·			Dec 1	@ Was																	
Date		W/L	P/S	Tot S	olo A	Asst	Sk	- Yds	QBP	TFL	Int-	Yds -	ו טו	ו טי	-H 1	FR - Y	ds S	ip I	Dec 8	Jax																	
Sept 8	@ Chi	L	р	0	0	0	0.0	0.0	0	0	0	0	0	0	0	0	0	1	Dec 15	Cin																	
Sept 15	NYJ	L	р	1	0	1	0.0	0.0	0	0	0	0	0	0	0	0	0	0	Dec 22	@ Ind																	
Sept 22	GB	L	р	1	0	1	0.0	0.0	0	0	0	0	0	0	0	0	0	1	Dec 29	@ Jax																	
Sept 30	@ Mia	W	р	0	0	0	0.0	0.0	0	0	0	0	0	0	0	0	0	0	Jan 4/5	Hou																	
Oct 13	Ind	L	p	0	0	0	0.0	0.0	0	0	0	0	0	0	0	0	0	0	Totals		2-8	3 10/0	7	3	4	0.0	0.0	1	2	0	0	0	0 0	0	0	3	
Oct 20	@ Buf	L	р	1	1	0	0.0	0.0	0	1	0	0	0	0	0	0	0	0																			
Oct 27	@ Det	L	p	0	0	0	0.0	0.0	1	0	0	0	0	0	0	0	0	1																			
Nov 3	NE	W	р	1	0	1	0.0	0.0	0	0	0	0	0	0	0	0	0	0																			
Nov 10	@ LAC	L	p	2	2	0	0.0	0.0	0	1	0	0	0	0	0	0	0	0																			
Nov 17	Min	L	p	1	0	1	0.0	0.0	0	0	0	0	0	0	0	0	0	0																			
Nov 24	@ Hou																																				
																			I																		

				J	AYLI	EN H	ARI	REL	ĽS N	IFL S	MA	IST	CS						
REGULA	AR SEASON			TAC	KLES						INT	ERCE	PTIOI	NS		FUN	IBLE:	S	
Year	Team	GP	GS	Tot	Solo	Asst	Sk	Yds	QBP	TFL	No	Yds	Lg	TD	PD	FF	FR	Yds	SpT
2024	Tennessee	10	0	7	3	4	0.0	0.0	1	2	0	0	0	0	0	0	0	0	3
NFL Tot	als	10	0	7	3	4	0.0	0.0	1	2	0	0	0	0	0	0	0	0	3

**Single-Game Highs** 

Tackles - 2 at L.A. Chargers (11/10/24)

Tackles For Loss - 1 (Twice, last at L.A. Chargers 11/10/24)

Special Teams Tackles - 1 (Three times, last at Detroit 10/27/24)

## 37 AMANI HOOKER

SAFETY • 5'11" • 210 LBS

COLLEGE: IOWA • ACQUIRED: 4TH ROUND - 2019

NFL EXPERIENCE (NFL/TITANS): 6/6 • HOMETOWN: MINNEAPOLIS, MINN.

GAMES PLAYED/GAMES STARTED: 76/47 (PLAYOFFS: 5/1)



PRO: The Titans traded up to select Amani Hooker with the 116th overall pick in the fourth round of the 2019 NFL Draft. The 5-foot-11-inch, 210-pound defender was coveted for his versatility, having played safety, and a hybrid linebacker/cornerback position at Iowa. Hooker played in 66 games in his first five NFL seasons and amassed 245 tackles, seven interceptions and 22 passes defensed. He will be relied upon for his defensive leadership and saavy ballhawking ability in the Titans' secondary.

#### **CAREER HIGHLIGHTS:**

- In 2023, Hooker started 13 games at safety and ranked fourth on the team with a career-best 80 tackles and finished second on the squad with seven passes defensed.
- In 2020, Hooker tied for the team lead with four interceptions while posting 44 tackles and eight passes defensed.

#### TITANS TIDBITS:

- Hooker was named a finalist for Minnesota's Mr. Football in 2015. Yet he had just two FBS scholarship offers. When the in-state university showed hesitancy after multiple workouts, Hooker knew he belonged at lowa saying, "love who loves me."
- In February 2019, Hooker helped crowdfund about \$1,200 for the Park Center high school football program through a Pledge-It campaign raising a dollar amount for every inch of his vertical jump at the NFL Scouting Combine. His 37-inch jump ranked fifth among safeties and equaled money for better equipment at his alma mater.
- Amani's brother, Quinton, played basketball for North Dakota and helped take the team to the NCAA tournament his senior year. Quinton was Minnesota's Mr. Basketball in high school and currently plays basketball professionally in France.

#### **CAREER TRANSACTIONS:**

• The Minneapolis, Minn., native was selected by the Titans in the fourth round (116th overall) of the 2019 NFL Draft.

#### **SEASON RECAPS:**

**2024 (10/10):** Leads the team with three interceptions and seven passes defensed. Ranks second on the team with 48 tackles. Has tied for the team lead in tackles once in 2024 (at CHI). Has led the team in passes defensed three times in 2024 (at CHI, at MIA, vs. NE).

- At Chicago (9/8), started at safety and tied for the team lead with six tackles and two passes defensed. Added a quarterback pressure and a forced fumble. Broke up a pass intended for Rome Odunze in the first quarter. Combined with Jeffery Simmons to stuff Khalil Herbert for no gain on a third-and-one rush late in the second quarter. Forced an Odunze fumble that was recovered by the Bears late in the second quarter. Defended a pass intended for Keenan Allen in the third stanza.
- Against N.Y. Jets (9/15), started at safety and collected three tackles and a quarterback pressure.
- Against Green Bay (9/22), started at safety and notched five tackles, including a quarterback pressure and a team-high and career-best two stops for loss. Stuffed Josh Jacobs for a one-yard loss on a rush off right guard in the first quarter. Teamed with Ernest Jones IV to stop Emanuel Jones for no gain on a carry up the middle in the opening stanza. Halted a Packers' drive by stonewalling Jacobs for a one-yard loss on a third-and-two rush in the third quarter. Tackled Chris Brooks for no gain on a rush up the middle in the final stanza.
- At Miami (9/30), started at safety and totaled five tackles with a pass

defensed. Helped limit the Dolphins to 78 net passing yards. Broke up a pass intended for Tyreek Hill in the second quarter. Stopped De'Von Achane for no gain on a goalline rush in the final stanza.

- Against Indianapolis (10/13), registered six tackles, including a stop for loss to go along with an interception and a quarterback pressure. Intercepted a Joe Flacco pass intended for Michael Pittman Jr. and returned it 30 yards to the Colts' 27-yard line setting up the Titans' first touchdown of the afternoon in the opening quarter. Combined with Harold Landry III to stop Trey Sermon for a two-yard loss on a rush up the middle late in the third stanza. Stonewalled Sermon for a four-yard loss on a rush off left end late in the game.
- At Buffalo (10/20), recorded three tackles, including a stop for loss to go along with a quarterback pressure and a forced fumble. Forced a Dalton Kincaid fumble near the goalline but the ball went out of bounds late in the third quarter. Stuffed James Cook for a one-yard loss on a rush up the middle late in the final stanza.
- At Detroit (10/27), amassed six tackles and a special teams stop. Teamed with Sebastian Joseph-Day to stonewall Jahmyr Gibbs for no gain on a rush up the middle in the second quarter.
- Against New England (11/3), totaled five tackles, a career-best two
  interceptions, another pass defensed and a quarterback pressure. Halted
  a Patriots' drive by intercepting a Drake Maye pass intended for Ja'Lynn
  Polk on third-and-eight during the first play of the second quarter. Broke
  up a deep pass intended for Kendrick Bourne late in the fourth quarter.
  Sealed the victory by picking off a deep pass intended for Kayshon Boutte
  in overtime. Became the 10th player for the organization in its "Titans era"
  (1999 to present) to reach 10 career interceptions.
- At L.A. Chargers (11/10), posted four tackles.
- Against Minnesota (11/17), tallied five tackles. Teamed with James Lynch to stuff Aaron Jones for no gain on a third-and-goal rush in the second quarter.

2023 (13/13): Started 13 games at safety and ranked fourth on the team with 80 tackles. Finished second on the squad with seven passes defensed. Added an interception, two quarterback pressures and three stops for loss. Posted four tackles, a forced fumble and a fumble recovery on special teams. Rushed once for two yards on a fake punt. Placed on injured reserve on Dec. 22 and missed the final three contests. Led the team in tackles twice in 2023 (at CLE, vs. CAR). Led or tied for the team lead in passes defensed three times in 2023 (at NO, vs. IND, at MIA). Tied for the team lead in special teams tackles twice in 2023 (vs. BAL, vs. IND).

- At New Orleans (9/10), started at safety and notched four tackles, an interception, another pass defensed and a stop for loss. Registered a special teams tackle, forced fumble and fumble recovery on coverage units. Gave the Titans ideal field position by forcing a Rashid Shaheed fumble and recovering the loose ball at the Saints' 24-yard line on the opening kickoff of the contest. Stuffed Shaheed for a one-yard loss on a short pass late in the first quarter. Intercepted a Derek Carr pass intended for Juwan Johnson on third-and-eight late in the opening stanza. Broke up a third-and-seven pass intended for Johnson in the third quarter.
- At Cleveland (9/24), started at safety and led the team with 11 tackles to go along with a quarterback pressure. Combined with Azeez Al-Shaair to drop Kareem Hunt for a one-yard loss on a rush off left tackle in the fourth quarter.
- Against Cincinnati (10/1), posted five tackles, including a stop for loss and a pass defensed. Deflected a pass intended for Tee Higgins at the goalline in the opening quarter. Stuffed Joe Mixon for a two-yard loss on a rush in the final stanza.

- Against Atlanta (10/29), notched seven tackles and a pass defensed. Converted a first down with a two-yard rush on a fake punt on fourth-andone in the opening stanza. Halted a Falcons drive by breaking up a pass intended for Van Jefferson on third-and-10 in the final stanza.
- Against Carolina (11/26), led the team with 10 tackles. Posted a special teams tackle on coverage units. Sealed the victory by dropping DJ Chark Jr. for no gain on a fourth-and-six pass late in the final stanza.
- Against Indianapolis (12/3), registered three tackles and a team-best two passes defensed. Posted a special teams tackle on coverage units.
   Broke up a pass intended for Michael Pittman Jr. in the second quarter.
   Defended a pass intended for Josh Downs late in the second quarter.
   Intercepted a two-point conversion attempt from Gardner Minshew II and raced the length of the field for two points late in the third quarter.
- At Miami (12/11), notched five tackles and a pass defensed. Helped limit the NFL's top-ranked passing offense to 208 net yards. Defended a pass intended for Durham Smythe in the third quarter.
- 2022 (9/9): Started nine games at safety and registered 46 tackles, an interception, four quarterback pressures, a stop for loss, three passes defensed, a forced fumble and a fumble recovery. Was inactive for eight games. Led or tied for the team lead in tackles twice in 2022 (vs. IND, vs. CIN). Tied for the team lead in passes defensed twice in 2022 (vs. NYG, at BUF). Tied for the team lead in quarterback pressures once in 2022 (vs. JAX).
- Against N.Y. Giants (9/11), posted four tackles and an interception. Halted a Giants' scoring drive by intercepting a Daniel Jones pass intended for Saquon Barkley in the end zone in the fourth quarter.
- Against Las Vegas (9/25), notched six tackles and a forced fumble.
   Forced a Josh Jacobs fumble that rolled out of bounds at the Titans' two-yard line early in the fourth quarter.
- Against Indianapolis (10/23), returned to the lineup as a starter at safety
  and tied for the team lead with 10 tackles, including a stop for loss and
  a fumble recovery. Stuffed Deon Jackson for a one-yard loss on a rush
  off right end in the second quarter. Sealed the victory by recovering a
  Michael Pittman fumble that was forced by Terrance Mitchell late in the
  fourth quarter.
- Against Cincinnati (11/27), returned to the lineup and started at safety in his 50th career regular season game. Led the team with eight tackles.
- Against Jacksonville (12/11), posted four tackles and a pass defensed. Tied for the team lead with three quarterback pressures. Broke up a pass intended for Christian Kirk late in the third quarter.
- At Jacksonville (1/7), returned to the lineup as a starter at safety and totaled five tackles.
- **2021 (12/12, 1/1):** Started 12 games at safety and ranked fourth on the team with a career-best 62 tackles. Posted an interception, four passes defensed, a stop for loss and a forced fumble. Placed on injured reserve on Sept. 15 and missed four games before being activated from injured reserve designated to return on Oct. 18. Was inactive for one contest. Started the postseason contest and registered seven tackles, an interception, another pass defensed and a special teams stop. Led or tied for the team lead in tackles twice in 2021 (at LAR, vs. MIA). Led or tied for the team lead in passes defensed twice in 2021 (vs. SF, vs. CIN). Tied for the team lead in special teams tackles once in 2021 (vs. CIN).
- Against Arizona (9/12), started at safety and collected six tackles before leving the game late in the second quarter with an injury. Hauled in a sixyard pass from Matthias Farley on a fake punt late in the first quarter.
- Against Buffalo (10/18), returned to the lineup as a starter at safety and registered nine tackles with a forced fumble. Forced a Zack Moss fumble that landed out of bounds in the opening quarter.
- At Indianapolis (10/31), started at safety and posted four tackles with a pass defensed. Defended a deep pass intended for Mo Alie-Cox late in the second quarter.
- At L.A. Rams (11/7), started at safety and led the team with a careerbest 12 tackles. Stopped Darrell Henderson Jr. short of the first down with a diving tackle on a short third-and-three pass in the fourth quarter.
- Against Jacksonville (12/12), started at safety and posted two tackles with a pass defensed. Broke up a pass intended for James O'Shaughnessy late in the third quarter.
- Against San Francisco (12/23), started at safety and tallied six tackles with an interception while helping limit All-Pro tight end George Kittle to just two receptions for 21 yards. Set up the Titans first touchdown of the evening by intercepting a Jimmy Garoppolo pass intended for Deebo Samuel and returning it 21 yards to the San Francisco 18-yard line in the

third quarter.

- Against Miami (1/2), started at safety and tied for the team lead with six tackles to go along with a pass defensed. Stopped Jaylen Waddle for no gain on a short pass in the first quarter. Defended a pass intended for DeVante Parker in the fourth quarter.
- Against Cincinnati (1/22), made his first career postseason start at safety and registered seven tackles, an interception, another pass defensed and a special teams stop. Halted a Bengals' drive by breaking up a third-and-five pass intended for Tee Higgins in the third quarter.
   Made a diving interception of a Joe Burrow tipped pass that set up the Titans' tying-touchdown late in the third quarter.
- **2020 (16/3, 1/0):** Played in all 16 games with three starts at safety and tied for the team lead with four interceptions. Collected 44 tackles, a stop for loss and eight passes defensed. Ranked fourth on the team with seven special teams tackles. Played as a reserve in the postseason contest. Tied for the team lead in passes defensed twice at 2020 (at BAL, at HOU). Tied for the team lead in special teams tackles once in 2020 (at HOU). Collected his first career interception at Minnesota (9/27/20). Made his first career NFL start at Baltimore (11/22/20).
- Against Jacksonville (9/20), played as a reserve at safety and posted two tackles and a pass defensed. Broke up a deep pass intended for Collin Johnson in the end zone late in the second quarter.
- At Minnesota (9/27), saw action as a reserve at safety and registered a tackle and his first career interception. Sealed the victory by intercepting a deep pass intended for Adam Thielen that was originally deflected by Kevin Byard late in the fourth quarter.
- Against Pittsburgh (10/25), played as a reserve at safety and registered three tackles and two passes defensed, including an interception. Notched a special teams tackle on coverage units. Broke up a pass intended for James Conner in the second quarter. Intercepted a Ben Roethlisberger pass in the end zone that was initially deflected by Jayon Brown late in the final quarter.
- Against Chicago (11/8), played as a reserve at safety and tallied a career-high seven tackles. Registered two special teams tackles on coverage units. Sealed the victory by recovering an onside kick late in the fourth quarter.
- At Baltimore (11/22), made his first career start at safety and totaled six tackles with an interception and another pass defensed. Defended a deep pass intended for Marquise Brown in the end zone in the second quarter. Intercepted Lamar Jackson's deep pass intended for Devin Duvernay late in the third quarter.
- At Jacksonville (12/13), started at safety and notched seven tackles, including a stop for loss. Rushed for a first down on a four-yard carry on a fake punt. Stuffed James Robinson for a one-yard loss on a rush up the middle early in the first quarter.
- At Houston (1/3), saw action as a reserve at safety and notched two tackles and an interception in the Titans' division-clinching victory. Collected a special teams tackle on coverage units. Intercepted a Deshaun Watson pass intended for Brandin Cooks in the first quarter.
- **2019 (16/0, 3/0):** Played as a reserve safety in all 16 games as a rookie and collected 13 tackles. Ranked third on the team with eight special teams tackles. Saw action as a reserve in all three postseason contests and notched three tackles on defense and a special teams stop on coverage units. Caught one pass for 28 yards on a fake punt. Tied for the team lead in special teams tackles five times in 2019 (at JAX, vs. BUF, vs. TB, at IND, at HOU). Appeared in his first career NFL contest at Cleveland (9/8/19).
- At Cleveland (9/8), made his NFL debut as a reserve at safety and on special teams. Notched a stop on special teams coverage units.
- At Jacksonville (9/19), saw action as a reserve at safety and on special teams. Tied for the team lead with a special teams stop.
- At Atlanta (9/29), played as a reserve at safety and registered four tackles.
- Against Tampa Bay (10/27), saw action as a reserve at safety and tallied a tackle. Notched a special teams tackle on coverage units.
- Against Jacksonville (11/24), played as a reserve at safety and on special teams. Notched two tackles on special teams coverage units.
- At Indianapolis (12/1), saw action as a reserve at safety and posted two tackles. Tied for the team lead with a special teams tackle on coverage units.
- At Oakland (12/8), saw significant action as a reserve at safety and amassed three tackles.

- Against Houston (12/15), played as a reserve at safety and on special teams.
- At New England (1/4), saw action as a reserve safety in his postseason debut and posted two tackles.
- At Kansas City (1/19), saw action as a reserve at safety and on special teams. Posted a special teams tackle on coverage units and hauled in his first career reception on a fake punt. Extended the Titans' final touchdown drive with a 28-yard reception from Brett Kern on a fake punt in the fourth quarter.

#### COLLEGE:

- During a three-year career at lowa, played in 36 games with 19 starts and totaled 125 tackles, six interceptions, a sack, 3.5 tackles for loss and nine passes defensed. Declared for the NFL Draft following his junior campaign.
- As a junior (2018), named Tatum-Woodson Defensive Back of the Year in the Big Ten. Selected second team All-America by The Associated Press and USA Today and All-Big Ten by league coaches and media. Selected as Roy Carver Most Valuable Player for the lowa defense. Started all 13 games and shared the team lead with four interceptions and seven pass break-ups, while ranking second with 65 tackles.
- As a sophomore (2017), saw action in 10 games with six starts and recorded 56 tackles, two interceptions with a touchdown return, and two passes defensed. Named to Associated Press All-Bowl team following his performance in Pinstripe Bowl win over Boston College.
- As a freshman (2016), saw action in all 13 games, primarily on special teams, recording three solo tackles and one assist.
- Majored in sports and recreation management with a minor in entrepreneurship at lowa.

- Attended Parker Center (Brooklyn Park, Minn.), High School where he played primarily safety and wide receiver, but also lined up as cornerback, running back, quarterback and linebacker.
- As a senior, was selected Conference MVP, named first team All-State

- and was a finalist for "Mr. Football."
- In his final high school campaign, the team captain set the school record for interceptions in a season (11) and helped team post a 9-3 record, while reaching state playoffs.
- Named second team All-State as a junior and third-team All-State as a sophomore and was selected first team All-Conference for three straight seasons.
- · Also played basketball.
- List of favorites: (TV show) "Naruto"; (movies) "Transformers" series; (musician) Drake; (meal) My mom's chicken and rice; (dessert) My mom's brownies or her scotcheroos; (childhood sports team) Miami Heat because of Dwyane Wade and LeBron James; and (hidden talent) Fortnite.
- Follow Hooker on X @amaniball.
- Follow Hooker on Instagram at @amanihooker27.
- Born Amani Corvelle Hooker on June 14, 1998 in Minneapolis, Minn.

										A	MΑ	N	E	0	Oŀ	(E	R'	S GA	ME	- :	BY-	GA	M	Ε											
2019 Te	nnessee	Titan	s															Jan 9	@ Hou	W	S	2	2	0	0.0	0.0	0	1	0	0	0	0	0 0	0	0
Date	Орр	W/L	. P/S	Tot S	Solo A	Asst		- Yds	QBP	TFL	Int - Y	'ds -Ti	) PD	FF	FR - \	Yds S	βpΤ	Totals			12/12			24	0.0	0.0	0	1	1	21	0		1 0		0
Sept 8	@ Cle	W	p	0	0	0	0.0	0.0	0	0	0	•	0 0	-	0	0	1	Playoffs			_						_								
Sept 15 Sept 19		L	p p	0	0	0	0.0	0.0	0	0	0	0	0 0	0	0	0	0	Jan 22 Totals	Cin	L 0.1	S 1/1	7 <b>7</b>	4	3 3	0.0 <b>0.0</b>	0.0	0 <b>0</b>	0 <b>0</b>	1	15 <b>15</b>	0 <b>0</b>		0 0 <b>0 0</b>		1 1
Sept 19		W	р	4	3	1	0.0	0.0	0	0	0	0	0 0	0	0	0	0	Totals		0-1	1/1	1	4	J	0.0	0.0	U	U	'	13	U	2	0 0	U	'
Oct 6	Buf	L	p	0	0	0	0.0	0.0	0	0	0	0	0 0	0	0	0	1	2022 Tei	nessee '	Titans	S														
Oct 13	@ Den	L	р	0	0	0	0.0	0.0	0	0	0	0	0 0	0	0	0	0	Date	Орр				olo As	st		- Yds								- Yds	
Oct 20 Oct 27	LAC TB	W	p p	1	0	0	0.0	0.0	0	0	0	0	ט ט רור	0	0	0	0	Sept 11 Sept 19	NYG @ Buf	L	S S	4	3 2	1	0.0	0.0	0	0	1	0	0	1	0 0		0
Nov 3	@ Car	Ľ	р	0	0	0	0.0	0.0	0	0	0	0	0 0	0	0	0	0	Sept 15	LV	W	S	6	5	1	0.0	0.0	0	0	0	0	0		1 0		0
Nov 10	KC	W	p	2	1	1	0.0	0.0	0	0	0	0	0 0	0	0	0	0	Oct 2	@ Ind	W	IA	·			0.0	0.0	Ů	·	·	·	·	Ü	. •	·	Ů
Nov 24	Jax	W	p	0	0	0	0.0	0.0	0	0	0	0	0 0	0	0	0	2	Oct 9	@ Was		IA														
Dec 1	@ Ind	W	р	2	2	0	0.0	0.0	0	0	0	0	0	0	0	0	1	Oct 23	Ind	W	S	10	9	1	0.0	0.0	0	1	0	0	0		0 1	0	0
Dec 8 Dec 15	@ Oak Hou	VV I	p p	0	0	2	0.0	0.0	0	0	0	0	0 0	0	0	0	0	Oct 30 Nov 6	@ Hou @ KC	W	S IA	1	1	0	0.0	0.0	0	0	0	0	0	0	0 0	0	0
Dec 22	NO	Ĺ	р	0	0	0	0.0	0.0	0	0	0	0	0 0	-	0	0	0	Nov 13	Den	W	IA														
Dec 29	@ Hou		p	0	0	0	0.0	0.0	0	0	0		0 0		0	0	1	Nov 17	@ GB	W	IA														
Totals		9-7	16/0	13	8	5	0.0	0.0	0	0	0	0	0 0	0	0	0	8	Nov 27	Cin	L	S	8	6	2	0.0	0.0	0	0	0	0	0		0 0	0	0
Playoffs Jan 4	@ NE	W	р	2	0	2	0.0	0.0	0	0	0	0	0 0	0	0	0	0	Dec 4 Dec 11	@ Phi	L	S S	6	4	2	0.0	0.0	1	0	0	0	0		0 0		0
Jan 11	@ Bal	W	p	1	0	1	0.0	0.0	0	0	0		0 0		0	0	0	Dec 11 Dec 18	Jax @ LAC	L	S IA	4	4	U	0.0	0.0	3	U	U	U	U	1	U U	U	U
Jan 19	@ KC	Ľ	р	0	0	0	0.0	0.0	0	0	0		0 0		0	0	1_	Dec 10	Hou	Ĺ	IA														
Totals		2-1	3/0	3	0	3	0.0	0.0	0	0	0	0	0 0	0	0	0	1	Dec 29	Dal	L	IA														
2020 To	nnessee	Titon	•															Jan 7	@ Jax	L	S 9/9	5	5	0 7	0.0	0.0	0 4	0 1	0 1	0	<b>0</b>		0 0		0 <b>0</b>
Date	Opp	W/L		Tot S	Solo A	Asst	Sk	- Yds	QBP	TFL	Int - Y	'ds -Ti	) PD	FF	FR - \	Yds S	Τα	Totals		7-10	9/9	46	39	I	0.0	0.0	4	1	1	U	U	3	1 1	U	U
Sept 14			р	0	0	0	0.0	0.0	0	0	0		0 0		0	0	1	2023 Tei	nessee '	Titans	S														
Sept 20		W	p	2	2	0	0.0	0.0	0	0	0	0	0 1	0	0	0	0	Date	Орр	W/L		Tot S	iolo As		Sk ·		QBP	TFL	Int-	Yds -	TD I	PD F	F FR	- Yds	SpT
Sept 27	@ Min	W	р	1	1	0	0.0	0.0	0	0	1	3	0 1 0 0	0	0	0	0	Sept 10		L	S	4	2	2	0.0	0.0	0	1	1	10	0	2	0 0	0	1
Oct 13 Oct 18	Buf Hou	W	p p	2	2	0	0.0	0.0	0	0	0	0	ט ט רור	0	0	0	0	Sept 17 Sept 24	@ Cle	W	IA S	11	9	2	0.0	0.0	1	0	٥	٥	٥	٥	n n	٥	0
Oct 25	Pit	Ľ	р	3	2	1	0.0	0.0	0	0	1	0	) 2	0	0	0	1	Oct 1	Cin	W	S	5	4	1	0.0	0.0	0	1	0	0	0	1	0 0	0	0
Nov 1	@ Cin	L	p	1	0	1	0.0	0.0	0	0	0	0	0 0	0	0	0	1	Oct 8	@ Ind	L	S	4	2	2	0.0	0.0	0	0	0	0	0	0	0 0	0	0
Nov 8	Chi	W	p	7	5	2	0.0	0.0	0	0	0	0	0 0	0	0	0	2	Oct 15	Bal	L	S	7	6	1	0.0	0.0	0	1	0	0	0	0	0 0	0	1
Nov 12 Nov 22	Ind @ Bal	W	p S	6	3	0	0.0	0.0	0	0	0	6	บ กว	0	0	0	0	Oct 29 Nov 2	Atl @ Pit	W	S S	7	/	0	0.0	0.0	0	0	0	0	0	1	0 0	0	0
Nov 29	@ Ind	W	D	0	0	0	0.0	0.0	0	0	0	0	0 1	0	0	0	0	Nov 12	@ TB	ī	S	5	4	1	0.0	0.0	1	0	0	0	0	0	0 0	0	0
Dec 6	Cle	L	р	2	1	1	0.0	0.0	0	0	0	0	0 0	0	0	0	0	Nov 19	@ Jax	L	S	4	3	1	0.0	0.0	0	0	0	0	0	0	0 0	0	0
Dec 13	@ Jax	W	S	7	5	2	0.0	0.0	0	1	0	0	0 0	0	0	0	0	Nov 26	Car	W	S	10	8	2	0.0	0.0	0	0	0	0	0	0	0 0	0	1
Dec 20	Det	W	S	7 2	5	2	0.0	0.0	0	0	0	-	0 0	-	0	0	0	Dec 3	Ind	L	S	3	2	1	0.0	0.0	0	0	0	0	0	2	0 0	0	1
Dec 27 Jan 3	@ GB @ Hou	L W	p p	2	1	1	0.0	0.0	0	0	1	•	0 0 0 1	0	0	0	1	Dec 11 Dec 17	@ Mia Hou	W	S S	5 8	4 8	1	0.0	0.0	0	0	0	0	0	0	0 0	0	0
Totals			16/3	44	30	14	0.0	0.0	0	1	4		0 8	0	0	0	7	Dec 24	Sea								ed rese			22					
Playoffs			_	٥	0	0	0.0	0.0	0	^	٥	0		0	0	0	٥	Totals		5-9	13/13	80	65	15	0.0	0.0	2	3	1	10	0	7	0 0	0	4
Jan 10 Totals	Bal	0-1	р <b>1/0</b>	0 0	0	0	0.0	0.0	0 0	0 <b>0</b>	0		0 <b>0 0</b>		0	0 <b>0</b>	0	2024 Tel	nessee '	Titane															
				•	•	•	•		•	٠	-		٠	٠	-	-	•	Date	Орр			Tot S	olo As	st	Sk ·	- Yds	QBP	TFL	Int-	Yds -	TD I	PD F	F FR	- Yds	SpT
	nnessee			T-15	S-1 - 1	A =	C.	V.I.	000	TC:	ler .	<del>-</del> -			FP .	/.l. ^	· <b>-</b>	Sept 8	@ Chi	L	S	6	5	1	0.0	0.0	1	0	0	0	0	_	1 0		0
Date Sept 12	Opp Ari	W/L						- Yds 0.0			Int - Y						•	Sept 15 Sept 22		L	S S	3 5	3	0	0.0	0.0	1	0	0	0	0		0 0		0
Sept 19				U	U	U	0.0	5.0	v	U	J	•	. 0	U	J	J	٠	Sept 22	@ Mia	W	S	5	3	2	0.0	0.0	0	0	0	0	0	1	0 0	0	0
Sept 26			IR															Oct 13	Ind	Ĺ	S	6	4	2	0.0	0.0	1	1	1	30	0	1	0 0	0	0
Oct 3	@ NYJ		IR															Oct 20	@ Buf	L	S	3	2	1	0.0	0.0	1	1	0	0	0	0	1 0	0	0
Oct 10 Oct 18	@ Jax Buf	W		9	6	3	0.0	0.0	0	0	0	0	0 0	1	0	0	0	Oct 27	@ Det	L	S	6	4	2	0.0	0.0	0	0	0	0	0	0	0 0	0	1
Oct 24	KC	W		y	U	J	0.0	0.0	U	U	U	U	J (	1	U	U	U	Nov 3 Nov 10	NE @ LAC	W	S S	5 4	2	3	0.0	0.0	1	0	0	19	U N	ა ი	0 0	0	0
Oct 31	@ Ind	W		4	2	2	0.0	0.0	0	0	0	0	0 1	0	0	0	0	Nov 10	Min	Ĺ	S	5	3	2	0.0	0.0	0	0	0	0	0	0	0 0	-	0
Nov 7	@ LAR		S	12	8	4	0.0	0.0	0	0	0	0	0 0	0	0	0	0	Nov 24	@ Hou																
Nov 14	NO	W	S	4	2	2	0.0	0.0	0	0	0	0	0 0	0	0	0	0	Dec 1	@ Was																
Nov 21 Nov 28	Hou @ NE	L	S S	4 5	1 3	3	0.0	0.0	0	0	0	0	0 0 0	0	U n	0	0	Dec 8	Jax Cin																
Dec 12	⊌ NE Jax	W	S	2	2	0	0.0	0.0	0	0	0	0	) 1	0	0	0	0	Dec 15 Dec 22	Cin @ Ind																
Dec 19	@ Pit	Ľ	S	2	1	1	0.0	0.0	0	0	0	0	0 0	0	0	0	0	Dec 22	@ Jax																
Dec 23	SF	W	S	6	2	4	0.0	0.0	0	0			0 1		0	0	0	Jan 4/5																	
Jan 2	Mia	W	S	6	3	3	0.0	0.0	0	0	0	0	0 1	0	0	0	0	Totals		2-8	10/10	48	32	16	0.0	0.0	6	4	3	49	0	7	2 0	0	1

					AWI			MEN	S IV		HAU	1911	C3						
REGU	LAR SEASON	1		TAC	KLES						INT	ERCE	PTIO	NS		FUN	/IBLE	S	
Year	Team	GP	GS	Tot	Solo	Asst	Sk	Yds	QBP	TFL	No	Yds	Lg	TD	PD	FF	FR	Yds	SpT
2019	Tennessee	16	0	13	8	5	0.0	0.0	1	0	0	0	0	0	0	0	0	0	8
2020	Tennessee	16	3	44	30	14	0.0	0.0	0	1 '	4	11	6	0	8	0	0	0	7
2021	Tennessee	12	12	62	38	24	0.0	0.0	0	1 '	1	21	21	0	4	1	0	0	0
2022	Tennessee	9	9	46	39	7	0.0	0.0	4	1 '	1	0	0	0	3	1	1	0	0
2023	Tennessee	13	13	80	65	15	0.0	0.0	2	3	1	10	10	0	7	0	0	0	4
2024	Tennessee	10	10	48	32	16	0.0	0.0	6	4	3	49	30	0	7	2	0	0	1
NFL To	otals	76	47	293	212	81	0.0	0.0	12	10	10	91	30	0	29	4	1	0	20

MANI HAAVED'S NEL STATISTICS

PLAY	OFFS			TAC	KLES						INT	ERCE	PTIO	NS		FUN	/BLE	S	
Year	Team	GP	GS	Tot	Solo	Asst	Sk	Yds	QBP	TFL	No	Yds	Lg	TD	PD	FF	FR	Yds	SpT
2019	Tennessee	3	0	3	0	3	0.0	0.0	0	0	0	0	0	0	0	0	0	0	0
2020	Tennessee	1	0	0	0	0	0.0	0.0	0	0	0	0	0	0	0	0	0	0	0
2021	Tennessee	1	1	7	4	3	0.0	0.0	0	0	1	15	15	0	2	0	0	0	1
NFL T	otals	5	1	10	4	6	0.0	0.0	0	0	1	15	15	0	2	0	0	0	1

#### **Single-Game Highs**

Tackles - 12 at L.A. Rams (11/7/21)

Interceptions - 2 vs. New England (11/3/24)

Passes Defensed - 3 vs. New England (11/3/24)

Quarterback Pressures - 3 vs. Jacksonville (12/11/22)

Forced Fumble - 1 (Four times, last at Buffalo 10/20/24)

Fumble Recovery - 1 vs. Indianapolis (10/23/22)

Special Teams Tackles - 2 (Twice, last vs. Chicago 11/8/20)

#### **Additional Statistics**

Rushes - 1 for 4 yards at Jacksonville (12/13/20); 1 for 2 yards vs. Atlanta (10/29/23)

Receptions - 1 for 6 yards vs. Arizona (9/12/21)

Special Teams Forced Fumble - 1 at New Orleans (9/10/23)

Special Teams Fumble Recovery - 1 at New Orleans (9/10/23)

Defensive Two-Point Conversion - 1 vs. Indianapolis (12/3/23) Misc Tackles - 1 vs. Indianapolis (12/3/23)

#### **Playoff Single-Game Highs**

Tackles - 7 vs. Cincinnati (1/22/22) Interceptions - 1 vs. Cincinnati (1/22/22) Passes Defensed - 2 vs. Cincinnati (1/22/22) Special Teams Tackles - 1 vs. Cincinnati (1/22/22)

#### **Additional Playoff Statistics**

Receptions - 1 for 28 yards at Kansas City (1/19/20); 1 for 6 yards vs. Arizona (9/12/21)

# 19 JHA'QUAN JACKSON

WIDE RECEIVER • 5'9" • 188 LBS
COLLEGE: TULANE • ACQUIRED: 6TH ROUND - 2024
NFL EXPERIENCE (NFL/TITANS): ROOKIE • HOMETOWN: LULING, LA.
GAMES PLAYED/GAMES STARTED: 10/0 (PLAYOFFS: 0/0)



**PRO:** The Titans selected Jha'Quan Jackson in the sixth round of the 2024 NFL Draft. The 5-foot-9-inch, 188-pound possesses a unique blend of speed, ball skills and explosiveness that creates opportunity to compete at wide receiver at the NFL level. The Luling, La., native is an experienced punt and kickoff returner as well. He played five seasons at Tulane (2019-23) where he saw action in 55 games, posting 109 receptions for 1,743 yards and 17 touchdowns.

#### **TITANS TIDBITS:**

- Jackson's uncle is NFL Hall of Fame safety Ed Reed.
- Jackson is a close friend and former roommate of Titans current running back Tyjae Spears at Tulane.
- Jackson is also close with former Titans running back/returner and Hahnville High School alumnus Darius Reynaud. Jackson and Reynaud speak "about once a week ever since I was in high school."

### **CAREER TRANSACTIONS:**

 The Luling, La., native was selected by the Titans in the sixth round (182nd overall) of the 2024 NFL Draft.

#### **SEASON RECAPS:**

2024 (10/0): Made his NFL debut at Chicago (9/8/24).

- At Chicago (9/8), saw action as a reserve as a returner in his first career NFL contest. Brought back five kickoffs for 127 yards and returned four punts for 30 yards.
- Against N.Y. Jets (9/15), returned five punts for 37 yards and one kickoff for 30 yards.
- Against Green Bay (9/22), returned three kickoffs for 84 yards and two punts for 24 yards.
- At Miami (9/30), brought back three punts for 40 yards. Averaged 13.3 yards on three punt returns, including a 17-yarder in the second quarter.
- Against Indianapolis (10/13), returned two punts for nine yards with a long return of 11 yards.
- At Buffalo (10/20), brought back two kickoffs for 55 yards and two punts for eight yards.
- At Detroit (10/27), returned three punts for 24 yards and one kickoff for 29 yards.
- Against New England (11/3), played as a resreve at wide receiver and hauled in his first career reception for eight yards. Rushed once for minus-five yards. Returned two kickoffs for 47 yards and one punt for seven yards.
- At L.A. Chargers (11/10), played as a reserve at wide receiver and on special teams. Returned one kickoff for 27 yards.
- Against Minnesota (11/17), returned two punts for 26 yards with a season-long return of 20 yards.

#### COLLEGE:

• Jackson played five seasons at Tulane, appearing in 55 games and recording 109 receptions for 1,743 yards with 17 touchdowns. Returned 60 punts for 677 yards with a score and 36 kickoffs for 772 yards.

AS A GRADUATE (2023), finished the season with 26 catches for 439 yards and four touchdown catches. Earned an All-AAC third team at punt returner after bringing back nine punts for 110 yards with a long return of 36 yards. Finished seventh in the league in yards per reception (16.88). Named to CSC's Academic All-District Team. Missed four games due to injury.

 Against South Alabama (9/2), posted season-highs in receiving yards (106) and receiving touchdowns (two) in the season-opening victory.

- Against Mississippi (9/9), grabbed four passes for 83 yards with a 41-yard touchdown catch.
- At Southern Mississippi (9/16), hauled in two receptions for 41 yards with a 35-yard touchdown grab.
- At Memphis (10/13), posted a season-high six catches in the win.

AS A SENIOR (2022), played in all 14 games with nine starts at wide receiver and caught 33 passes for 554 yards and three touchdowns. Also returned 21 punts for 213 yards and a touchdown. Named second team All-AAC as a returner. His 886 all-purpose yards (554 receiving, 111 punt, eight rush and 213 kick) were the third-most on the team.

- Against Memphis (10/22), his 90-yard touchdown return was the second-longest in both school and conference history.
- Against Southern California (1/2), his 87-yard touchdown reception in the Goodyear Cotton Bowl tied the Cotton Bowl record and was tied for the third-longest in school history.

**AS A JUNIOR (2021),** showed himself to be one of the most versatile weapons in the American Athletic Conference as he finished the regular season with 1,003 all-purpose yards. Posted 17 receptions for 294 yards with a touchdown. Named Phil Steele All-American Athletic Conference fourth team.

- Against Morgan State (9/11), ran all over the field, hauling in three catches for 21 yards and a touchdown, three kick returns for 59 yards and three punt returns for 36 yards.
- At Ole Miss (9/18), posted a season-high 203 yards off eight kick returns.
- At Southern Methodist (10/21), collected a season-high 93 receiving yards on two receptions.

**AS A SOPHOMORE (2020)**, established himself as one of the Green Wave's most versatile offensive options, finishing the regular season with 788 all-purpose yards. Led the team in touchdown receptions (eight), tied for the lead in receptions (31) and was second on the squad in receiving yards (425).

- At Central Florida (10/24), posted a breakout performance, as he had a 54-yard punt return, totaled a season-high 59 yards receiving and had 67 kickoff return yards en route to a season-high 180 all-purpose yards. Also caught a season-best two touchdowns.
- At East Carolina (11/7), collected a season-best seven receptions for 57 yards
- Against Memphis (12/5), closed out the regular season on a high note, posting three catches for 57 yards with a touchdown.
- Against Nevada (12/22), caught two passes for 69 yards and two touchdowns in the Famous Idaho Potato Bowl.

AS A FRESHMAN (2019), appeared in eight games and posted two catches for 31 yards with a touchdown.

- Against Connecticut (10/12), collected his first career touchdown as he hauled in a 14-yard scoring grab.
- At Temple (11/16), hauled in a season-long 17-yard reception.
- Graduated from Tulane with a degree in communications in May 2023. Current completing a master's degree in sports studies.

- Attended Hahnville (Boutte, La.) High School and led the team to a 6-0 record in 5A District 7, going 12-3 overall in his junior year to earn a spot in the 2017 Allstate Sugar Bowl/LHSAA Non-Select Prep Classic Championship.
- Earned three-star ratings from 247Sports.com and Rivals.com and

ranked 40th in the state of Louisiana according to Rivals and 90th among 2019 recruits on 247Sports.com.

- Also played baseball as a centerfielder and ran track (4x100 and 100-meter dash).
- · Son of Samantha Lewis and Patrick Jackson.
- Has eight siblings (5 sisters and 3 brothers).
- Nicknamed ATM (Automatic Touchdown Machine).
- Follow Jackson on X at @\_Quann4, on TikTok at @jhaquanjackson and on Instagram at @quann.4.
- Born Jha'Quan Brian Jackson on May 15, 2000 in Metairie, La.

			JH/	A'QUAI	N JACK	SON'	s col	LEGE	STATIS	STICS			
					RECF	EIVING				RUSHI	ING		
Year	Team	GP	No	Yds	Avg	Lg	TD	Att	Yds	Avg	Lg	TD	
2019	Tulane	8	2	31	15.5	17	1	0	0	-	0	0	
2020	Tulane	11	31	425	13.7	42t	8	2	31	15.5	17	1	
2021	Tulane	12	17	294	17.3	50	1 '	4	26	6.5	12	0	
2022	Tulane	14	33	554	16.8	87t	3	1	8	8.0	8	0	
2023	Tulane	10	26	439	16.9	48t	4	5	51	10.2	24	0	
Colleg	ge Totals	55	109	1,743	16.0	87t	17	12	116	9.7	24	1	

				PU	NT RETUR	RNS		KI	CKOFF RE	TURNS		
Year	Team	No	Yds	Avg	Lg	TD	No	Yds	Avg	Lg	TD	
2020	Tulane	16	222	13.9	54	0	5	110	22.0	43	0	
2021	Tulane	14	132	9.4	26	0	26	551	21.2	42	0	
2022	Tulane	21	213	10.1	90t	1	5	111	22.2	40	0	
2023	Tulane	9	110	12.2	36	0	0	0	-	0	0	
Colleg	e Totals	60	677	11.3	90t	1	36	772	21.4	43	0	

#### Single-Game Highs

Receptions - 7 (Twice, last at South Florida 10/15/22) Receiving Yards - 106 vs. South Alabma (9/2/23) Long Reception - 87t vs. Southern California (1/2/23)

Receiving Touchdowns - 2 (Three times, last vs. South Alabama 9/2/23)

Rushing Attempts - 2 vs. Alabama-Birmingham (9/30/23) Rushing Yards - 32 vs. Alabama-Birmingham (9/30/23) Long Rush - 24 vs. Alabama-Birmingham (9/30/23)

Rushing Touchdowns - 1 vs. Army (11/14/20)

Punt Returns - 5 vs. Temple (10/31/20)

Punt Return Yards - 89 vs. Memphis (10/22/22)

Long Punt Return - 90t vs. Memphis (10/22/22)

Punt Return Touchdowns - 1 vs. Memphis (10/22/22)

Kickoff Returns - 8 at Mississippi (9/18/21)

Kickoff Return Yards - 203 at Mississippi (9/18/21)

Long Kickoff Return - 43 vs. Memphis (12/5/20)

					J	HA'Q	UAN	JAC	KSO	N'S G	AN	1E-B	Y-C	AME					
2024 Ten	nesse	e Titans			RE	CEIVING				Dec 1	@	Was							
Date		Орр.	W/L	P/S	No	Yds	Avg	Lg	TD	Dec 8		Jax							
Sept 8	@	Chi	L	р	0	0	-	0	0	Dec 15		Cin							
Sept 15		NYJ	L	p	0	0	-	0	0	Dec 22	@	Ind							
Sept 22		GB	L	p	0	0	-	0	0	Dec 29	@	Jax							
Sept 30	@	Mia	W	p p	0	0	-	0	0	Jan 4/5		Hou							
Oct 13		Ind	L	p	0	0	-	0	0	Totals			2-8	10/0	1	8	8.0	8	0
Oct 20	@	Buf	L	p p	0	0	-	0	0										
Oct 27	@	Det	L	p	0	0	-	0	0										
Nov 3		NE	W	p p	1	8	8.0	8	0										
Nov 10	@	LAC	L	p.	0	0	-	0	0										
Nov 17	_	Min	L	p	0	0	-	0	0										
Nov 24	@	Hou		'															
										'									

2024 Tenr	nessee Tita	ans		Р	UNT	RETUR	NS			K	ICKOF	F RETU	RNS		Nov 24	@ Hou													
Date	Орр	W-L	P/S	No	FC	Yds	Avg	Lg	TD	No	Yds	Avg	Lg	TD	Dec 1	@ Was													
Sept 8	@ Chi	L	р	4	1	30	7.5	12	0	5	127	25.4	30	0	Dec 8	Jax													
Sept 15	NYJ	L	p p	5	1	37	7.4	18	0	1	30	30.0	30	0	Dec 15	Cin													
Sept 22	GB	L	p p	2	0	24	12.0	13	0	3	84	28.0	33	0	Dec 22	@ Ind													
Sept 30	@ Mia	W	p.	3	0	40	13.3	17	0	0	0	-	0	0	Dec 29	@ Jax													
Oct 13	Ind	L	p p	2	0	9	4.5	11	0	0	0		0	0	Jan 4/5	Hou													
Oct 20	@ Buf	L	p.	2	0	8	4.0	8	0	2	55	27.5	34	0	Totals		2-8	10/0	24	5	205	8.5	20	0	15	399	26.6	34	(
Oct 27	@ Det	L	p.	3	1	24	8.0	11	0	1	29	29.0	29	0						-				-	1			•	
Nov 3	NE	W	p.	1	0	7	7.0	7	0	2	47	23.5	24	0															
Nov 10	@ LAC	L	p	0	2	0		0	0	1	27	27.0	27	0															
Nov 17	Min	Ĺ	D	2	0	26	13.0	20	0	0	0		0	0															

			J	HA'QI	JAN J	ACKSO	DN'S I	NFL ST	ATISTI	ICS				
REGU	LAR SEASON				RECI	EIVING				RUSH	IING			
Year	Team	GP	GS	No	Yds	Avg	Lg	TD	Att	Yds	Avg	Lg	TD	
2024	Tennessee	10	0	1	8	8.0	8	0	1	-5	-5.0	0	0	
NFL T	otals	10	0	1	8	8.0	8	0	1 1	-5	-5.0	0	0	
REGU	LAR SEASON		Pι	JNT RET	URNS			KIC	KOFF RE	TURNS				
Year	Team	No	FC	Yds	Avg	Lg	TD	No	Yds	Avg	Lg	TD		
2024	Tennessee	24	5	205	8.5	20	0	15	399	26.6	34	0		
NFL T	otals	24	5	205	8.5	20	0	15	399	26.6	34	0		
Single	-Game Highs													
Recep	tions - 1 vs. Nev	w Engl	and (1	1/3/24)			Punt	Returns -	5 vs. N.Y	. Jets (9/	15/24)			
Receiv	ing Yards - 8 vs	s. New	Englar	nd (11/3/2	24)		Punt	Return Ya	rds - 40 a	at Miami	(9/30/24)			
Long F	Reception - 8 vs	. New	Englan	d (11/3/2	24)		Punt	Return Lo	ng - <b>20</b> vs	s. Minnes	sota (11/	17/24)		
Kickoff	Returns - 5 at	Chicag	jo (9/8/	24)										
Kickof	Return Yards -	127 at	Chicag	jo (9/8/24	4)		<u>Addi</u>	tional Sta	<u>tistics</u>					
Kickoff	Return Long -	34 at E	uffalo	(10/20/24	1)		Fumb	le Recove	eries - 2 (2	2024)				
	· ·			-	-									

## 32 GARE JEUDY-LALLY

CORNERBACK • 6'1" • 189 LBS

COLLEGE: TENNESSEE • ACQUIRED: FREE AGENT - 2024 NFL EXPERIENCE (NFL/TITANS): ROOKIE • HOMETOWN: AUSTIN, TEXAS

GAMES PLAYED/GAMES STARTED: 3/0 (PLAYOFFS: 0/0)



PRO: The Titans signed Gabe Jeudy-Lally as an undrafted free agent following the 2024 NFL Draft. The 6-foot-1-inch, 189-pounder totaled 152 tackles, 6.5 tackles for loss, one sack, 16 passes defensed, three interceptions and a forced fumble during his collegiate career with Vanderbilt (2019-21), Brigham Young (2022) and Tennessee (2023).

## **TITANS TIDBITS:**

- · Jeudy-Lally speaks fluent Russian.
- · Jeudy-Lally's mother immigrated to the U.S. from Ukraine and his grandfather played on Ukraine's national soccer team.

## **CAREER TRANSACTIONS:**

- . The Austin, Texas, native was signed by the Titans as an undrafted free agent on May 10, 2024.
- · Released by the Titans on Aug. 27, 2024 and signed to the team's practice squad a day later.
- Activated from the practice squad to the active roster standard elevation on Oct. 19, 2024.
- Signed by the Titans to the active roster from the practice squad on Oct. 26, 2024.

## **SEASON RECAPS:**

2024 (3/0 - Tennessee): Spent the first five games of the season on the team's practice squad. Made his NFL debut at Buffalo (10/20/24).

- At Buffalo (10/20), played as a reserve on special teams in his first career NFL contest.
- At Detroit (10/27), saw action as a reserve on special teams.
- Against New England (11/3), played limited snaps as a reserve on
- At L.A. Chargers (11/10), was inactive.
- Against Minnesota (11/17), dressed but did not play.

2024 Tennessee Titans

Opp

Sept 8

Nov 24

Sept 15 NYJ

Sept 22 GB

Sept 30 @ Mia

@ Chi L

@ Hou

W PS

- As a senior (2023), played in 13 games with 11 starts at Tennessee and ranked fifth on the team with 41 tackles. Recorded four tackles for loss, one sack, one interception, one forced fumble and ranked second on the team in pass breakups with five.
- As a junior (2022), played in all 13 games with 10 starts for Brigham Young and posted 47 tackles, half a sack, and a team-best seven pass
- · As a sophomore (2021), played in 12 games at Vanderbilt and notched with 51 tackles, one pass breakup and one interception.

- · As a redshirt freshman (2020), appeared in seven games with three starts for the Commdores and made 13 tackles, one tackle for loss, one interception and one pass breakup.
- · As a freshman (2019), played in four games before redshirting.
- · Graduated with a degree in human and organizational development with a minor in business from Vanderbilt in May of 2022. Earned a master's in sports management from University of Tennessee in May of 2024.

## PERSONAL:

- · Attended Ardrey Kell (N.C.) High School, where he was a three-star prospect by ESPN.com, Rivals.com and 247Sports.com.
- · Was a two-time all-conference first-team selection that finished his high school career with 103 solo tackles, three interceptions, six fumble recoveries and a 23.7 kickoff return average.
- As a senior, logged 59 tackles, two picks and two fumble recoveries.
- · Son of Thomas and Alla Lally. Has four sisters, Elina, Amanda, Dede and Tara, and two brothers, J.J. and Gianny.
- Follow Jeudy-Lally on X at @Gabejeudy and on Instagram at @gabe\_
- · Born Gabriel Valentin Jeudy-Lally on Feb. 16, 2001 in New York City,

### **GABE JEUDY-LALLY'S GAME-BY-GAME** @ Was W/L P/S Tot Solo Asst Sk - Yds QBP TFL Int - Yds -TD PD FF FR - Yds SpT Dec 8 Jax Dec 15 Cin

@ Ind

@ .lax

Dec 22

Dec 29

I PS Oct 13 Ind Oct 20 @ Buf 0.0 0.0 0 0 Oct 27 @ Det 0 0 0 0 Nov 3 NE W

@ LAC L IA Nov 10 Nov 17 Min

Jan 4/5 2-8 3/0 0 0 0 0.0 0.0

				G	ABE	JEU	DY-	LALI	Y'5	NFL	STA	ATIST	rics	•					
REGU	LAR SEASON			TAC	KLES				INT	ERCE	PTIO	NS		FUN	/IBLES	S			
Year	Team	GP	GS	Tot	Solo	Asst	Sk	Yds	QBP	TFL	No	Yds	Lg	TD	PD	FF	FR	Yds	SpT
2024	Tennessee	3	0	0	0	0	0.0	0.0	0	0	0	0	0	0	0	0	0	0	0
NFL T	otals	3	0	0	0	0	0.0	0.0	0	0	0	0	0	0	0	0	0	0	0

## Single-Game Highs

Tackles -

Tackles For Loss -

Passes Defensed -

Special Teams Tackles -

# **59 SEBASTIAN JOSEPH-DAY**

DEFENSIVE LINE • 6'4" • 310 LBS

COLLEGE: RUTGERS • ACQUIRED: UNRESTRICTED FREE AGENT (SF) - 2024 NFL EXPERIENCE (NFL/TITANS): 6/1 • HOMETOWN: STROUDSBURG, PA. GAMES PLAYED/GAMES STARTED: 81/75 (PLAYOFFS: 7/3)





**SUPER BOWL: 2021** 

PRO: The Titans signed Sebastian Joseph-Day early in the 2024 offseason to bolster the experience, verstaility and depth of the defensive front. The 6-foot-4-inch, 310-pounder entered the NFL as a sixth-round pick of the L.A. Rams in 2018. After not seeing game action his entire rookie campaign, the Rutgers product appeared in 39 regular season games with 38 starts and amassed 137 tackles and six sacks in three seasons (2019-21) with the Rams. Joseph-Day joined the L.A. Chargers during the 2022 offseason and played in 30 regular season games with the club before joining the San Francisco 49ers for the playoff push late in the 2023 regular season.

## **CAREER HIGHLIGHTS:**

- Joseph-Day has played in seven career postseason contests, including two Super Bowls, and captured the Lombardi trophy as a member of the L.A. Rams in 2021.
- In 2022, Joseph-Day started 16 games in his first season with the Chargers and set a career-best with 56 tackles, including eight tackles for loss, two sacks, an interception, a forced fumble and a fumble recovery.
- In 2019, Joseph-Day saw action in all 16 games with 15 starts at nose tackle for the Rams and tallied 44 tackles, two sacks, five stops for loss and a pass defensed.

## **TITANS TIDBITS:**

- While in Los Angeles, Joseph-Day was a co-host of a podcast with boxing legend Mike Tyson. On the podcast, Hotboxin' with Mike Tyson, Joseph-Day and Tyson interviewed Ne-Yo, Hasbulla, The Undertaker, Terrell Owens, T-Pain and Tony Hawk, among others.
- Joseph-Day, who's nickname is 'Bash,' has hosted a digital series called 'Dine N Bash.' The show combines his passion for food and culture, highlighting local Los Angeles restaurants and sharing their origin stories, top dishes and what makes them unique. Joseph-Day began the show during the COVID-19 pandemic as a way to showcase local businesses.

## **CAREER TRANSACTIONS:**

- The Stroudsburg, Pa., native was originally selected by the L.A. Rams in the sixth round (195th overall) of the 2018 NFL Draft.
- Signed by the L.A. Chargers as an unrestricted free agent on March 17, 2022.
- Released by the Chargers on Dec. 22, 2023.
- Signed by the San Francisco 49ers as a free agent on Dec. 27, 2023.
- Signed by the Titans as an unrestricted free agent on March 20, 2024.

## **SEASON RECAPS:**

**2024 (10/7 - Tennessee):** Has tied for the team lead in sacks twice in 2024 (at CHI, at MIA). Has tied for the team lead in quarterback pressures once in 2024 (at MIA).

- At Chicago (9/8), made his Titans debut as a starter at defensive end and posted three tackles, including a sack, another stop for loss, two quarterback pressures and a pass defensed. Dropped Caleb Williams for a 19-yard sack in the opening quarter. Deflected a pass intended for Keenan Allen in the third stanza. Teamed with Ernest Jones IV to stonewall D'Andre Swift for a two-yard loss on the last play of the third quarter.
- Against N.Y. Jets (9/15), started at defensive end and collected two

tackles

- Against Green Bay (9/22), played as a reserve at defensive end and notched a tackle.
- At Miami (9/30), started at defensive end and totaled six tackles, including a sack and a team-high-tying three quarterback pressures. Dropped Tyler Huntley for a 10-yard sack in the third quarter.
- Against Indianapolis (10/13), played as a reserve on the defensive front and registered two tackles with a quarterback pressure.
- At Buffalo (10/20), started at defensive end and recorded a tackle with two quarterback pressures.
- At Detroit (10/27), started at defensive end and amassed four tackles with a quarterback pressure. Teamed with Amani Hooker to stonewall Jahmyr Gibbs for no gain on a rush up the middle in the second quarter.
- Against New England (11/3), started at defensive end and totaled two tackles, a half sack and three quarterback pressures. Teamed with Jack Gibbens to drop Drake Maye for a six-yard sack late in the third quarter.
- At L.A. Chargers (11/10), played as a reserve at defensive end and posted three tackles. Stuffed J.K. Dobbins for no gain on a rush up the middle late in the first half. Teamed with Jeffery Simmons to stop Gus Edwards for no gain on a rush off right tackle in the third quarter. Stonewalled Dobbins for no gain on a rush off left tackle in the final stanza.
- Against Minnesota (11/17), started at defensive end and tallied a tackle.

2023 (14/14 - L.A. Chargers; 2/0, 3/0 - San Francisco): Started the first 14 games of the season with the Chargers and collected 32 tackles, three sacks and 25 quarterback pressures. Released by the Chargers on Dec. 22. Signed by the 49ers as a free agent on Dec. 27 and saw action as a reserve in the final two regular season contests, amassing five tackles. Played as a reserve in all three postseason games and registered three tackles.

- At Minnesota (9/24), registered four tackles, including a five-yard sack of Kirk Cousins in the third quarter.
- Against Dallas (10/16), posted three tackles, including a sack of Dak Prescott.
- At Green Bay (11/19), notched three tackles, including a five-yard sack of Jordan Love early in the second stanza.
- Against L.A. Rams (1/7), registered a season-best five tackles in his second game with the 49ers.
- Against Kansas City (2/11), saw action as a reserve in Super Bowl LVIII and posted a tackle.

**2022** (16/16, 1/1 - L.A. Chargers): Started 16 games along the defensive front in his first season with the Chargers, totaling a career-high 56 tackles, including eight tackles for loss, two sacks, an interception, a forced fumble and a fumble recovery. Became the first interior defensive lineman since 2010 to have 50 tackles, eight tackles for loss and an interception in a single season. Was inactive for one contest. Started the postseason contest and notched three tackles, including a half sack.

- Against Jacksonville (9/25), registered seven tackles and two tackles for loss. Dropped Travis Etienne for a loss of four yards in the fourth quarter.
- At Houston (10/2), logged three solo stops, including a six-yard sack of Davis Mills on third down in the fourth quarter to force a fourth-and-long, which led to a Chargers interception.
- · Against Seattle (10/23), collected four tackles, including the fourth-

quarter stop of Kenneth Walker III behind the goal line to register a safety. Partnered with Troy Reeder on the safety, registering the first of the season for the Bolts and first safety by a Chargers defensive unit since the 2020 season finale.

- Against Kansas City (11/20), tallied four tackles, adding a forced fumble of Patrick Mahomes on a scramble, his first forced fumble since 2020 and first as a member of the Chargers.
- At Arizona (11/27), collected two solo tackles and a fumble recovery in the road win. On Arizona's opening drive, landed on a fumble caused by Derwin James Jr., to corral his first career fumble recovery.
- Against L.A. Rams (1/1), totaled four tackles, including a sack, in his first game against his former team. On third-and-nine in the fourth quarter, dropped Baker Mayfield for a loss of 10 yards, registering his second sack of the season. Contributed to a defense that allowed just 111 net passing yards, the second-fewest allowed in a single game to that point.
- At Denver (1/8), closed out the regular season with his first career interception, while adding one tackle. In the third quarter, hauled in a Russell Wilson deflected pass to log his first career pick, returning the takeaway four yards.
- At Jacksonville (1/14), tallied three tackles, including a half-sack, to go along with a pass defensed in the wild card matchup. Partnered with Kenneth Murray Jr. to drop Trevor Lawrence for a sack in the opening stanza. Notched a pass defensed after deflecting a pass that eventually led to a Drue Tranquill interception.

**2021 (7/7, 1/0 - L.A. Rams):** Started the first seven games and collected 38 tackles and three sacks before suffering an injury. Was inactive for one contest before being placed on injured reserve on Nov. 5. Missed the final nine regular season games and three postseason contests before being designated to return on Feb. 11 in time for Super Bowl LVI.

- At Indianapolis (9/19), collected a career-high nine tackles and brought down Carson Wentz to tally his first sack of the season.
- Against Arizona (10/3), amassed eight tackles in the divisional bout, including a sack of Kyler Murray on a third-and-nine in the third quarter his second-career sack of the Arizona signalcaller.
- Against Detroit (10/24), notched five tackles and a sack of his former teammate Jared Goff in the third quarter.
- Against Cincinnati (2/13), activated off of injured reserve for Super Bowl LVI and aided in the Rams' win over the Bengals to claim the franchise's second world championship.

**2020 (16/16, 2/2 - L.A. Rams):** Started all 16 regular season games and tallied 55 tackles, a sack, a forced fumble and three passes defensed. Started both postseason contests and notched eight tackles.

- Against Dallas (9/13), started the season opener on the defensive line and tallied three tackles with one guarterback hit on Dak Prescott.
- Against N.Y. Giants (10/4), started along the defensive line and posted four solo tackles.
- Against Seattle (11/15), started along the defensive line and recorded three solo tackles in addition to his second-career pass defensed.
- Against San Francisco (11/29), started along the defensive line and recorded seven tackles and the first forced fumble of his career.
- At Seattle (12/27), started along the defensive line and notched three tackles, including a 10-yard sack of Russell Wilson.
- At Seattle (1/9), started on the defensive line in his first postseason appearance and assisted on two tackles.
- At Green Bay (1/16), recorded six tackles in the divisional matchup.

**2019 (16/15 - L.A. Rams):** Appeared in all 16 games with 15 starts at nose tackle and tallied 44 tackles, two sacks, five stops for loss and a pass defensed.

- Against Tampa Bay (9/29), started at nose tackle and recorded his first career sack when he dropped Jameis Winston for a three-yard loss in the opening quarter.
- At Seattle (10/3), started at nose tackle and recorded a then career-high six tackles with a quarterback hit.
- Against San Francisco (10/13), started at nose tackle and tied a then career-high with six tackles, including a tackle for loss and a quarterback hit.
- At Arizona (12/1), started at nose tackle and posted four tackles, including a seven-yard sack of Kyler Murray in the third stanza.

2018 (0/0, 0/0 - L.A. Rams): Spent the entire season on the Rams 53-man roster, but was inactive for all 16 regular season games and three

postseason contests.

## COLLEGE:

- Saw action in 50 career games, including 49 consecutive contests to end his five-year career (2013-17) at Rutgers. Compiled 97 tackles, 3.5 sacks, two passes defensed and two forced fumbles.
- As a senior (2017), started all 12 games at nose tackle and was named honorable mention All-Big Ten in the coaches' vote. Split the Homer Hazel Award as the team's MVP and was honored as the team's recipient of the Big Ten Sportsmanship Award. Totaled 41 tackles with 4.5 for a loss, 1.5 sacks, a pass defensed, a forced fumble and a blocked field goal. Named to the Academic All-Big Ten list for the third-straight year.
- As a junior (2016), played in all 12 games with 11 starts at nose tackle and collected 30 tackles, 3.5 stops for loss, a sack, a forced fumble and a blocked field goal. Named to the Academic All-Big Ten list.
- As a sophomore (2015), started all 12 games at nose tackle and finished third on the team with 5.5 stops for loss to go along with 22 tackles. Was named to the Academic All-Big Ten team.
- As a redshirt freshman (2014), played in all 13 games on the defensive line and registered three total tackles on the season.
- As a freshman (2013), appeared in one game, recording a tackle for loss in collegiate debut. Redshirted after suffering an injury.
- Graduated with a degree in journalism and media studies from Rutgers. Was a graduate student in the labor studies program in his final year with the Scarlet Knights.

- Attended Stroudsburg (Pa.) High School where he was coached by Joe Bernard and was rated as the No. 30 prospect out of the state of Pennsylvania by Rivals.
- As a senior, totaled 40 tackles, with 17 stops for loss, to go with two forced fumbles. Helped lead the Mountaineers to back-to-back Mountain Valley Conference champions with a 10-2 record in his final season. Accepted a bid to play in the Chesapeake Bowl, which is a senior-only high school all-star game presented by the Mid Atlantic Football Foundation and the Maryland Sports Commission.
- As a junior, picked up 25 tackles and six sacks as a part of a defensive unit that held opponents to an average of 13.4 points per game.
- Follow Joseph-Day on X at @SJD\_51 and on Instagram at @sir\_bash\_alot.
- Born Sebastian Joseph on March 21, 1995 in Stroudsburg, Pa.

SEBASTIAN JOSEP	H-DAY'S GAME-BY-GAME
2018 Los Angeles Rams Date Opp W/L P/S Tot Solo Asst Sk - Yds QBP TFL Int- Yds -TD PD FF FR - Yds SpT	Dec 5 Jax Dec 13 @ Ari
Sept 10 @ Oak W IA Sept 16 Ari W IA	Dec 21 Sea Dec 26 @ Min
Sept 23 LAC W IA Sept 27 Min W IA	Jan 2 @ Bal Jan 9 SF
Oct 7 @ Sea W IA Oct 14 @ Den W IA	Totals 7-1 7/7 38 23 15 3.0 18.0 9 3 0 0 0 0 0 0 0 0
Oct 21 @ SF W IA	Playoffs Jan 17 Ari
Nov 4 @ NO L IA	Jan 23 @ TB Jan 30 SF Designated to Return Feb. 11
Nov 11 Sea W IA Nov 19 KC W IA	Feb 13 @ Cin W p 0 0 0 0.0 0.0 0 0 0 0 0 0 0 0 0 0 0 0
Dec 2 @ Det W IA Dec 9 @ Chi L IA	2022 Los Angeles Chargers
Dec 16 Phil L IA Dec 23 @ Ari W IA	Date         Opp         W/L         P/S         Tot Solo Asst         Sk - Yds         QBP         TFL         Int-Yds -TD         PD         FF         FR- Yds         SpT           Sept 11         LV         W         S         0
Dec 30 SF W IA  Totals 13-3 0/0 0 0 0 0.0 0.0 0 0 0 0 0 0 0 0 0 0 0	Sept 15         @ KC         L         S         4         2         2         0.0         0.0         0
Playoffs Jan 12 Dal W IA	Oct 2 @ Hou W S 4 2 2 1.0 6.0 5 2 0 0 0 0 0 0 0 0 O O O O O O Oct 9 @ Cle W S 5 1 4 0.0 0.0 1 0 0 0 0 0 0 0 0 0 O
Jan 20 @ NO W IA Feb 3 NE L IA	Oct 17 Den W S 3 2 1 0.0 0.0 2 0 0 0 0 0 0 0 0 0 0 O O O Ct 23 Sea L S 4 2 2 0.0 0.0 0 1 0 0 0 0 0 0 0 0
Totals 2-1 0/0 0 0 0 0.0 0.0 0 0 0 0 0 0 0 0 0 0	Nov 6 @ Atl W S 2 1 1 0.0 0.0 0 0 0 0 0 0 0 0 0 0 0 0 Nov 13 @ SF L S 4 3 1 0.0 0.0 0 2 0 0 0 0 0 0 0 0
2019 Los Angeles Rams Date Opp W/L P/S Tot Solo Asst Sk - Yds QBP TFL Int-Yds -TD PD FF FR- Yds SpT	Nov 20 KC L S 4 1 3 0.0 0.0 3 0 0 0 0 1 0 0 0 Nov 27 @ Ari W S 2 2 0 0.0 0.0 0 0 0 0 0 0 0 1 0 0
Sept 8         @ Car         W         S         O	Dec 4 @ LV L S 5 1 4 0.0 0.0 2 0 0 0 0 0 0 0 0 0 0 0 0 0 0 0
Sept 22 @ Cle W S 1 0 1 0.0 0.0 0 0 0 0 0 0 0 0 0 0 0 0 Sept 29 TB L S 3 3 0 1.0 3.0 1 2 0 0 0 0 0 0 0 0 0	Dec 18 Ten W S 5 3 2 0.0 0.0 0 1 0 0 0 0 0 0 0 0 0 0 0 0 0 0
Oct 3 @ Sea L S 6 3 3 0.0 0.0 0 0 0 0 0 0 0 0 0 0 0 0 0 0	Jan 1 LAR W S 4 2 2 1.0 10.0 1 1 0 0 0 0 0 0 0 0 Jan 8 @ Den L S 1 0 1 0.0 0.0 2 0 1 4 0 1 0 0 0 0
Oct 20 @ Atl W S 1 1 0 0.0 0.0 0 0 0 0 0 0 0 0 0 0 O O O O Ct 27 Cin W p 1 1 0 0.0 0.0 0 0 0 0 0 0 0 0 0 0 0 0	Totals 10-7 16/16 56 27 29 2.0 16.0 19 9 1 4 0 1 1 1 0 0 Playoffs
Nov 10 @ Pit L S 1 0 1 0.0 0.0 4 0 0 0 0 0 0 0 0 0 Nov 17 Chi W S 5 2 3 0.0 0.0 0 0 0 0 0 0 0 0 0 0	Jan 14 @ Jax L S 3 1 2 0.5 3 1 0 0 0 1 0 0 0 0
Nov 25 Bal L S 3 2 1 0.0 0.0 0 0 0 0 0 0 0 0 0 0 0 0 0 0 0	
Dec 8 Sea W S 1 0 1 0.0 0.0 0 0 0 0 0 0 0 0 0 0	2023 Los Angeles Chargers Date Opp W/L P/S Tot Solo Asst Sk - Yds QBP TFL Int-Yds-TD PD FF FR-Yds SpT
Dec 21 @ SF L S 4 2 2 0.0 0.0 2 1 0 0 0 0 0 0 0	Sept 10 Mia L S 0 0 0 0.0 0.0 1 0 0 0 0 0 0 0 0 0 0 Sept 17 @ Ten L S 4 0 4 0.0 0.0 0 0 0 0 0 0 0 0 0 0 0 0 0
Dec 29         Ari         W         S         3         1         2         0.0         0.0         0 <t< td=""><td>Sept 24 @ Min W S 4 2 2 1.0 5.0 4 2 0 0 0 0 0 0 0 0 0 0 0 0 0 0 0 0 0</td></t<>	Sept 24 @ Min W S 4 2 2 1.0 5.0 4 2 0 0 0 0 0 0 0 0 0 0 0 0 0 0 0 0 0
2020 Los Angeles Rams	Oct 16 Dal L S 3 3 0 1.0 0.0 2 0 0 0 0 0 0 0 0 0 0 O O O Ct 22 @ KC L S 0 0 0 0.0 0.0 3 0 0 0 0 0 0 0 0 0
Date         Opp         W/L         P/S         Tot Solo Asst         Sk         - Yds         QBP         TFL         Int-Yds -TD         PD         FF         FR- Yds         SpT           Sept 13         Dal         W         S         3         2         1         0.0         0.0         1         0 <td>Oct 29 Chi W S 2 1 1 0.0 0.0 1 0 0 0 0 0 0 0 0 0 0 Nov 6 @ NYJ W S 1 0 1 0.0 0.0 3 0 0 0 0 0 0 0 0 0</td>	Oct 29 Chi W S 2 1 1 0.0 0.0 1 0 0 0 0 0 0 0 0 0 0 Nov 6 @ NYJ W S 1 0 1 0.0 0.0 3 0 0 0 0 0 0 0 0 0
Sept 20         @ Phi         W         S         3         3         0         0.0         0.0         0	Nov 12 Det L S 3 1 2 0.0 0.0 0 0 0 0 0 0 0 0 0 0 0 0 0 0 0
Oct 4 NYG W S 4 4 0 0.0 0.0 1 0 0 0 0 0 0 0 0 0 0 0 0 0 0	Nov 26         Bal         L         S         1         0         1         0.0         0.0         2         0 <t< td=""></t<>
Oct 18 @ SF L S 3 2 1 0.0 0.0 2 0 0 0 0 0 0 0 0 0 0 O O O Ct 26 Chi W S 0 0 0 0.0 0.0 2 0 0 0 0 0 0 0 0 0 0	Dec 10         Den         L         S         2         1         1         0.0         0.0         1         0 <t< td=""></t<>
Nov1 @ Mia L S 5 3 2 0.0 0.0 0 0 0 0 0 0 0 0 0 0 0 0 Nov15 Sea W S 3 3 0 0.0 0.0 0 0 0 0 0 0 1 0 0 0 0	Totals 5-9 14/14 32 15 17 3.0 10.0 25 3 0 0 0 0 0 0 0
Nov 23 @ TB W S 3 1 2 0.0 0.0 0 0 0 0 0 0 0 0 0 0 0 0 0 Nov 29 SF L S 7 4 3 0.0 0.0 0 0 0 0 0 0 0 1 0 0 0	2023 San Francisco 49ers  Date Opp W/L P/S Tot Solo Asst Sk - Yds QBP TFL Int - Yds -TD PD FF FR - Yds SpT
Dec 6         @ Ari         W         S         4         1         3         0.0         0.0         <	Dec 31 @ Was W p 0 0 0 0.0 0.0 0 0 0 0 0 0 0 0 0 0 0 0
Dec 20 NYJ L S 7 4 3 0.0 0.0 0 0 0 0 0 0 0 0 0 0 0 0 0 0 0	Totals 1-1 2/0 5 4 1 0.0 0.0 0 0 0 0 0 0 0 0 0 0 Playoffs
Jan 3         Ari         W         S         O         O         O.0         O.0         Q         O <th< td=""><td>Date         Opp         W/L         P/S         Tot Solo Asst         Sk         - Yds         QBP         TFL         Int- Yds -TD         PD         FF         FR- Yds         SpT           Jan 20         GB         W         p         2         2         0</td></th<>	Date         Opp         W/L         P/S         Tot Solo Asst         Sk         - Yds         QBP         TFL         Int- Yds -TD         PD         FF         FR- Yds         SpT           Jan 20         GB         W         p         2         2         0
Playoffs Jan 9 @ Sea W S 2 0 2 0.0 0.0 0 0 0 0 0 0 0 0 0	Jan 28 Det W p 0 0 0 0.0 0.0 0 0 0 0 0 0 0 0 0 0 0 0
Jan 16         @ GB         L         S         6         2         4         0.0         0.0         <	Totals 2-1 3/0 3 2 1 0.0 0.0 0 0 0 0 0 0 0 0 0 0
2021 Los Angeles Rams	
Date         Opp         W/L         P/S         Tot Solo Asst         Sk - Yds         QBP         TFL         Int-Yds -TD         PD         FF         FR-Yds         SpT           Sept 12         Chi         W         S         2         1         1         0	
Sept 19         @ Ind         W         S         9         6         3         1.0         10.0         4         1         0	
Oct 3 Ari L S 8 7 1 1.0 3.0 1 1 0 0 0 0 0 0 0 0 0 Oct 7 @ Sea W S 8 3 5 0.0 0.0 1 0 0 0 0 0 0 0 0 0	
Oct 17 @ NYG W S 3 1 2 0.0 0.0 0 0 0 0 0 0 0 0 0 0 0 0 0 O OCt 24 Det W S 5 3 2 1.0 5.0 5 1 0 0 0 0 0 0 0 0	
Oct 31 @ Hou W IA Nov 7 Ten Placed on injured reserve Nov. 5	
Nov 15 @ SF Nov 28 @ GB	

							SE	B/	15	ΓIÆ	۱N	J	0	SE	I	H	-D	A	"S G	AM	Ξ	<b>B</b> )	<b>/-</b> 0	A	M	E	COI	NT.								
2024 Ter Date	Opp W/L P/S Tot Solo Asst Sk - Yds QBP TFL Int - Yds -TD PD FF FR - Yds SpT De															Nov 24 Dec 1	@ Hou @ Was																			
Sept 8 Sept 15	@ Chi NYJ	L	S	3	2	1	1.0	19.0	2	2	0	0	0	1	0	0	0	0	Dec 8 Dec 15	Jax Cin																
Sept 22 Sept 30	GB @ Mia	L W	p S	1	0	1	0.0	0.0	0	0	0	0	0	0	0	0	0	0	Dec 22 Dec 29	@ Ind @ Jax																
Oct 13 Oct 20	Ind @ Buf	L	p S	2	0	2	0.0	0.0	1	0	0	0	0	0	0	0	0	0	Jan 4/5 Totals	Hou	2_0	10/7	25	11	14	2.5	32.0	12	2	0	0	0	1 (	) ()	0	
Oct 27 Nov 3	@ Det NE	L	S	4	3	1	0.0	0.0	1	0	0	0	0	0	0	0	0	0	Totals		2-0	10/1	23	"	14	2.5	32.0	12	3	U	U	U		, ,	U	U
Nov 10	@ LAC		p	3	1	2	0.0	0.0	0	0	0	0	0	0	0	0	0	0																		
Nov 17	Min	L	8	1	1	0	0.0	0.0	0	0	U	0	U	U	U	U	U	U																		
																			I																	

			•	SEB	ASTI	AN J	OSE	РН-	DAY	'S N	FL S	TAT	IST	CS					
REGUI	LAR SEASON			TAC	KLES						INT	ERCE	PTIOI	NS		FUN	/BLE	S	
Year	Team	GP	GS	Tot	Solo	Asst	Sk	Yds	QBP	TFL	No	Yds	Lg	TD	PD	FF	FR	Yds	SpT
2018	L.A. Rams	0	0	0	0	0	0.0	0.0	0	0	0	0	0	0	0	0	0	0	0
2019	L.A. Rams	16	15	44	25	19	2.0	10.0	10	5	0	0	0	0	1	0	0	0	0
2020	L.A. Rams	16	16	55	35	20	1.0	10.0	9	1	0	0	0	0	3	1	0	0	0
2021	L.A. Rams	7	7	38	23	15	3.0	18.0	14	3	0	0	0	0	0	0	0	0	0
2022	L.A. Charger	s 16	16	56	27	29	2.0	16.0	19	9	1	4	4	0	1	1	1	0	0
2023	LAC/SF	16	14	37	19	18	3.0	10.0	25	3	0	0	0	0	0	0	0	0	0
2024	Tennessee	10	7	25	11	14	2.5	32.0	12	3	0	0	0	0	1	0	0	0	0
NFL To	otals	81	75	255	140	115	13.5	96.0	89	24	1	4	4	0	6	2	1	0	0
PLAYO	OFFS			TAC	KLES						INT	ERCE	PTIO	NS		FUN	/BLE	S	
Year	Team	GP	GS	Tot	Solo	Asst	Sk	Yds	QBP	TFL	No	Yds	Lg	TD	PD	FF	FR	Yds	SpT
2018	L.A. Rams	0	0	0	0	0	0.0	0.0	0	0	0	0	0	0	0	0	0	0	0
2020	L.A. Rams	2	2	8	2	6	0.0	0.0	0	0	0	0	0	0	0	0	0	0	0
2021	L.A. Rams	1	0	0	0	0	0.0	0.0	0	0	0	0	0	0	0	0	0	0	0
2022	L.A. Charger	s 1	1	3	1	2	0.5	3.0	1	0	0	0	0	0	1	0	0	0	0
2023	San Francisc	0 3	0	3	2	1	0.0	0.0	0	0	0	0	0	0	0	0	0	0	0

9 0.5

3.0

## Single-Game Highs

**NFL Totals** 

Tackles - 9 at Indianapolis (9/19/21)

Sacks - 1 (13 times, last at Miami 9/30/24)

7

Interceptions - 1 at Denver (1/8/23)

Forced Fumbles - 1 (Twice, last vs. Kansas City 11/20/22)

14

Fumble Recoveries - 1 at Arizona (11/27/22)

Passes Defensed - 1 (Six times, last at Chicago 9/8/24)

## **Playoff Single-Game Highs**

0 0

Tackles - 6 at Green Bay (1/16/21)

Sacks - 0.5 at Jacksonville (1/14/23)

Passes Defensed - 1 at Jacksonville (1/14/23)

0

0


## **25 JOSHUA KELLEY**

RUNNING BACK • 5'11" • 212 LBS

COLLEGE: UCLA • ACQUIRED: FREE AGENT - 2024

NFL EXPERIENCE (NFL/TITANS): 5/1 • HOMETOWN: LANCASTER, CALIF.

GAMES PLAYED/GAMES STARTED: 55/4 (PLAYOFFS: 1/0)



PRO: The Titans signed Joshua Kelley to the team's practice squad during the 2024 season to add depth and experience to the running backs room. The 5-foot-11-inch, 212-pounder entered the NFL as a fourth-round pick of the L.A. Chargers in 2020. Prior to his arrival in Tennesssee, the UCLA product appeared in 54 career games with four starts for the Chargers and totaled 320 rushing attempts for 1,148 yards with six touchdowns, to go along with 50 receptions for 319 yards.

## **CAREER HIGHLIGHTS:**

- In 2023, Kelley opened the season with a career-high 91 rushing yards on 16 attempts with a touchdown against Miami. He helped propel the offense to become the first NFL team since 2010 to total 230 yards on the ground with two rushing touchdowns on Kickoff Weekend.
- In his first career game in 2020, Kelley ran for 60 yards on 12 carries with a touchdown. He became the first Chargers running back since LaDainian Tomlinson (2001) and only the sixth Chargers running back in the Super Bowl era to log a rushing score in their NFL debut.

## **TITANS TIDBITS:**

 When Kelley finishes his playing career, he wants to be a screenwriter and work on developing stories that people globally can watch and empathize with. In the offseason, Kelley spends his time writing films and is currently working on one now. He picked up the passion while attending UCLA.

## **CAREER TRANSACTIONS:**

- The Lancaster, Calif., native was selected by the L.A. Chargers in the fourth round (112th overall) of the 2020 NFL Draft.
- Signed by the New York Giants as an unrestricted free agent on March 13, 2024.
- Released by the Giants on Aug. 25, 2024
- Signed by the Titans to their practice squad on Oct. 15, 2024.
- Activated from the practice squad to the active roster standard elevation on Oct. 26, 2024.
- Signed by the Titans to their active roster from the practice squad on Nov. 2, 2024.

## **SEASON RECAPS:**

## 2024 (1/0 - Tennessee):

- At Detroit (10/27), dressed but did not play in the contest.
- Against New England (11/3), made his Titans debut as a reserve on special teams.
- At L.A. Chargers (11/10), was inactive.
- Against Minnesota (11/17), was inactive.

2023 (17/3 - L.A. Chargers): Appeared in all 17 games with three starts, totaling 405 yards on 107 rushes with two touchdowns. Added eight receptions for 32 yards.

- Against Miami (9/10), opened the season with a career-high 91 rushing yards on 16 attempts, including a four-yard touchdown in the fourth quarter to give the Chargers the lead. Accounted for a league-leading eight rushing first downs.
- Against Las Vegas (10/1), rushed for 65 yards on 17 carries and three rushing first downs, helping the offense rack up 155 yards on the ground.
- At Kansas City (10/22), led the offense with 75 yards on the ground on seven carries, which included a career-long 49-yard rushing touchdown in the second quarter.
- $\bullet$  At Las Vegas (12/14), had 22 yards on five carries to go along with one reception for six yards.

**2022 (13/1, 1/0 - L.A. Chargers):** Played in 13 games with one start and registered 287 rushing yards on 69 attempts with two touchdowns. Added 14 receptions for 101 yards. Also appeared in the team's postseason contest at Jacksonville. Placed on injured reserve on Oct. 22 and missed four games before being designated to return on Nov. 26.

- Against Las Vegas (9/11), recorded four rushing attempts for 21 yards.
   Added two receptions for 14 yards. Returned one kickoff for 15 yards.
- At Kansas City (9/15), compiled 22 rushing yards on four attempts for a 5.5 average. The 5.5 yards-per-carry was the highest on the team and is the highest in his career when he received at least four rushing attempts.
- At Cleveland (10/9), tallied 49 rushing yards on 10 attempts, including a five-yard touchdown run. Added two receptions for 33 yards, including a season-long 22-yard reception.
- At Las Vegas (12/4), had seven rushes for 30 yards.
- Against Tennessee (12/18), made his first career start at running back. Recorded 10 rushes for 24 yards and a one-yard rushing touchdown on the first offensive drive of the game.
- Against L.A. Rams (1/1), compiled 45 rushing yards on nine attempts.
- At Jacksonville (1/14), recorded seven rushes for 20 yards in the AFC Wild Card matchup. Added one reception for eight yards.

**2021 (10/0 - L.A. Chargers):** Appeared in 10 games and recorded 33 rushes for 102 yards and five receptions for 38 yards. Was inactive for six games. Did not play in one contest.

- Against Cleveland (10/10), totaled two carries for 17 yards with a long rush of 14 yards. In the third quarter, broke off a 14-yard run on secondand-three to jumpstart the Chargers' first scoring drive of the second half.
- At Denver (11/28), had two catches for 15 yards and one rush for five yards. On second-and-19 in the third quarter, took a screen pass 17 yards to set up third-and-two, leading to an eventual Chargers' first down.
- Against N.Y. Giants (12/12), totaled a season-high 38 yards from scrimmage, rushing 10 times for 33 yards and catching one pass for five yards.

**2020 (14/0 - L.A. Chargers):** Appeared in 14 games during his rookie campaign, finishing the second on the team with 354 rushing yards on 111 attempts. Added 23 receptions for 148 yards. Made his NFL debut at Cincinnati (9/13).

- At Cincinnati (9/13), rushed for 60 yards on 12 carries and a touchdown in his first career game.
- Against Kansas City (9/20), rushed for 64 yards on a career-high 23 carries.
- Against Carolina (9/27), had eight carries for 43 yards, recording a careerbest 5.4 yards per carry.
- Against Jacksonville (10/25), recorded a career-high five receptions for 24 yards.
- Against Las Vegas (11/8), tied a career-high with five receptions, logging 31 receiving yards. Had nine rushes for 28 yards. Accumulated three first downs on 14 scrimmage touches.
- At Buffalo (11/29), had seven carries for 35 yards and one touchdown. Recorded his second rushing touchdown of the season, capping a 10-play, 67-yard drive with a one-yard rushing touchdown.

## **COLLEGE:**

• After starting his career at UC Davis (2015-16), Kelley transferred to UCLA as a walk-on and capped his career as a two-time all-conference selection for the Bruins (2018-19). Finished his Bruin career ranked 14th on the all-time school rushing list (2,303). His 25 touchdowns rank 11th on

the school list. Semifinalist for the Burlsworth Trophy as the nation's top walk-on or former walk-on player. Became the eighth running back in UCLA history to have back-to-back 1,000-yard rushing seasons.

- As a senior (2019), started in 11 games and recorded 1,060 yards on 229 carries with 12 touchdowns. Added 11 receptions for 71 yards and one touchdown. Had four 100-yard games on the season. Scored a career-best four rushing touchdowns against Arizona State. Presented the Henry R. Red Sanders Award for Most Valuable Player at the team banquet.
- As a junior (2018), saw action in 11 games with nine starts. Rushed for 1,243 yards on 225 attempts with 12 touchdowns. Had 27 receptions for 193 yards. Ran for the 10th-most yards in school single-season history (1,243). Had six 100-yard rushing games on the year highlighted by a 289-yard effort against Southern California which is the most in the rivalry game by a back from either team. He rushed for at least one touchdown in each of the last eight games of the season. Won the Henry R. Red Sanders Award as the team's most valuable player.
- As a junior (2017), did not see game action in his first year in the program.
- As a sophomore (2016), rushed for 609 yards on 87 carries and score four touchdowns at UC Davis. Averaged 24.3 yards per kickoff return. His longest kick return was 91 yards for a touchdown against Weber State. Ranked No. 26 in the nation in kickoff returns and No. 57 in the nation in all purpose yards (107.18 per game).
- As a true freshman (2015), ran for 530 yards on 106 carries and scored three touchdowns at UC Davis. Averaged 26.1 yards per kickoff return to rank 19th in NCAA, while turning in a season-long return on 56 yards.
- · Graduated with a degree in sociology from UCLA.

## **PERSONAL:**

· Attended Eastside (Lancaster, Calif.) High School and was named first-

team All-Golden League and Golden League Back of the Year as a senior. Finished with over 3,400 career all-purpose yards to his credit, including over 1,000 yards on kickoff, punt and interception returns.

- As a senior (2014), recorded 1,469 rushing yards with 16 touchdowns.
   Registered six 100-yard performances. Caught 19 passes for 352 yards with six touchdowns. On defense, had 49 tackles, an interception and three sacks.
- As a junior (2013), earned second-team All-League honors. Was special teams player of the year.
- · Also ran on the 4x100-relay in track & field.
- Son of Jacqueline.
- Follow Kelley on X at @SmoothplayJK and on Instagram at @joshua\_ kellev .
- Born Joshua Tyler Kelley on Nov. 20, 1997 in Inglewood, Calif.

	JOSHUA KELLEY'	S GAME-BY-GAME	
2020 Los Angeles Chargers	RUSHING RECEIVING	2023 Los Angeles Chargers RUSHING	RECEIVING
Date         Opp         W/L         P/S           Sept 13         @ CIN         W p         P           Sept 20         KC         L p         P           Sept 27         vs         Car         L p         P           Oct 4         @ TB         L p         P         D         <	S         Att         Yds         Avg         Lg         TD         No         Yds         Avg         Lg         TD           12         60         5         26         1         0         0         -         0         0           23         64         2.8         7         0         2         49         24.5         35         0           8         43         5.4         16         0         2         9         4.5         6         0           9         7         0.8         3         0         3         26         8.7         17         0           11         29         2.6         9         0         1         9         9         9         0           7         32         4.6         22         0         5         24         4.8         10         0           8         16         2         6         0         1         -7         -7         -7         -7         0           9         28         3.1         9         0         5         31         6.2         12         0           7         21         3<	Date         Opp         W/L         P/S         Att         Yds         Avg         Lg         TD           Sept 11         Mia         L         p         16         91         5.7         14         1           Sept 17         @ Ten         L         S         13         39         3         15         0           Sept 24         @ Min         W         S         11         12         1.1         4         0           Oct 1         LV         W         S         17         65         3.8         22         0           Oct 16         Dal         L         p         1         2         2.0         2         0           Oct 22         RC         L         p         7         75         10.7         49t         1           Oct 29         Chi         W         p         6         21         3.5         5         0           Nov 6         NYJ         W         p         3         18         6         12         0           Nov 12         Det         L         p         5         16         3.2         4         0           Nov 26<	No         Yds         Avg         Lg         TD           0         0         -         0         0           0         0         -         0         0           1         5         5         5         0           0         0         -         0         0           1         2         2         2         0           0         0         -         0         0           1         4         4         4         0           0         0         -         0         0           2         6         3.0         10         0           2         9         5         12         0           0         0         -         0         0           1         6         6         6         0           0         0         0         0         0           0         0         0         0         0           0         0         0         0         0           0         0         0         0         0           0         0         0         0 <t< td=""></t<>
2021 Los Angeles Chargers	RUSHING RECEIVING	2024 Tennessee Titans RUSHING	RECEIVING
Date   Opp   W/L   P/S	S         Att         Yds         Avg         Lg         TD         No         Yds         Avg         Lg         TD           2         17         8.5         14         0         0         0         -         0         0           4         7         1.8         4         0         0         0         -         0         0           3         6         2.0         0         3         1         4         4         4         0           1         6         6.0         6         0         0         0         -         0         0           7         50         7.1         31         0         2         15         7.5         17         0           10         36         3.6         12         0         0         0         -         0         0           7         71         10.1         58t         1         2         3         1.5         2         0           5         7         1.4         5         0         0         0         0         -         0           12         74         6.2         17	Date	No Yds Avg Lg TD  0 0 - 0 0
Jan 2 Den W p Jan 9 @ LV L DNP	8 34 4.3 9 0 2 16 8 9 0		
Totals 12-5 10/0	0 33 102 3.1 14 0 5 38 7.6 17 0		
Date	4       21       5.3       9       0       2       14       7       10       0         4       22       5.5       8       0       1       3       13.8       46       0         1       -3       -3       -3       0       0       0       -       0       0         4       15       3.8       6       0       1       2       2       2       0         10       49       4.9       16       1       0       0       -       0        0         0       0       -       0       0       2       8       4       8       0         2       4       2       4       0       2       15       7.5       10       0         7       30       4.3       7       0       2       15       7.5       10       0         4       29       7.3       22       0       4       20       5       10t       1         10       24       2.4       4       1       4       31       7.8       11       0         9       45       5.0       12       0 </th <th></th> <th></th>		

JOSHUA KELLEY'S NFL STATISTICS														
REGU	LAR SEASON				RUSI	HING				RECE	IVING			
Year	Team	GP	GS	No	Yds	Avg	Lg	TD	Att	Yds	Avg	Lg	TD	
2020	L.A. Chargers	14	0	111	354	3.2	33	2	23	148	6.4	35	0	
2021	L.A. Chargers	10	0	33	102	3.1	14	0	5	38	7.6	17	0	
2022	L.A. Chargers	13	1	69	287	4.2	22	2	14	101	7.2	22	0	
2023	L.A. Chargers	17	3	107	405	3.8	49t	2	8	32	4.0	6	0	
2024	Tennessee	1	0	0	0	-	0	0	0	0	-	0	0	
NFL T	otals	55	4	320	1,148	3.6	49t	6	50	319	6.4	35	0	
REGU	LAR SEASON		Pι	JNT RET	<b>TURNS</b>			KIC	KOFF RE	TURNS				
REGU <u>Year</u>	LAR SEASON Team	No	Pl FC	JNT RET Yds	TURNS Avg	Lg	TD	KIC No	KOFF RE Yds	TURNS Avg	Lg	TD		
		<b>No</b>				<b>Lg</b> 0	<b>TD</b> 0		_		<b>Lg</b> 21	<b>TD</b> 0		
Year	Team		FC	Yds				No	Yds	Avg				
<u>Year</u> 2020	Team L.A. Chargers	0	<b>FC</b> 0	Yds 0		Ö	0	No	<b>Yds</b> 39	<b>Avg</b> 19.5	21	0		_
<u>Year</u> 2020 2022	Team L.A. Chargers L.A. Chargers L.A. Chargers	0	<b>FC</b> 0 0	<b>Yds</b> 0 0		0	0	No	<b>Yds</b> 39 15	<b>Avg</b> 19.5 15.0	21 15	0		
Year 2020 2022 2023	Team L.A. Chargers L.A. Chargers L.A. Chargers	0 0 0	<b>FC</b> 0 0 0	<b>Yds</b> 0 0 0		0 0 0	0 0 0	No 2 1 1	<b>Yds</b> 39 15 16	Avg 19.5 15.0 16.0	21 15 16	0 0 0		_
Year 2020 2022 2023	L.A. Chargers L.A. Chargers L.A. Chargers L.A. Chargers	0 0 0	<b>FC</b> 0 0 0	<b>Yds</b> 0 0 0		0 0 0 0	0 0 0	No 2 1 1	<b>Yds</b> 39 15 16	Avg 19.5 15.0 16.0	21 15 16 <b>21</b>	0 0 0		
Year 2020 2022 2023 NFL To	L.A. Chargers L.A. Chargers L.A. Chargers L.A. Chargers	0 0 0	<b>FC</b> 0 0 0	<b>Yds</b> 0 0 0	Avg - - - -	0 0 0 0	0 0 0	No 2 1 1	<b>Yds</b> 39 15 16	19.5 15.0 16.0 17.5	21 15 16 <b>21</b>	0 0 0	TD	
Year 2020 2022 2023 NFL To	Team L.A. Chargers L.A. Chargers L.A. Chargers otals  DFFS	0 0 0 0	FC 0 0 0 0	Yds 0 0 0 0	Avg - - - - RUSI	0 0 0 0	0 0 0 <b>0</b>	2 1 1 4	Yds 39 15 16 <b>70</b>	Avg 19.5 15.0 16.0 17.5	21 15 16 21	0 0 0	<b>TD</b> 0	

## Single-Game Highs

Rushes - 23 vs. Kansas City (9/20/20)

Rushing Yards - 91 vs. Miami (9/10/23)

Long Rush - 49t at Kansas City (10/22/23)

Rushing Touchdowns - 1 (Six times, last at Kansas City 10/22/23)

Receptions - 5 (Twice, last vs. Las Vegas 11/8/20)

Receiving Yards - 49 vs. Kansas City (9/20/20)

Long Reception - 35 vs. Kansas City (9/20/20)

Kickoff Returns - 2 at Las Vegas (12/17/20) Kickoff Return Yards - 39 at Las Vegas (12/17/20)

Long Kickoff Return - 21 at Las Vegas (12/17/20)

## **Additional Statistics**

Special Teams Tackles - 1 (2020)

## 49 ARDEN KEY

OUTSIDE LINEBACKER • 6'5" • 240 LBS • COLLEGE: LOUISIANA STATE ACQUIRED: UNRESTRICTED FREE AGENT - 2023 (JAX)
NFL EXPERIENCE (NFL/TITANS): 7/2 • HOMETOWN: ATLANTA, GA.
GAMES PLAYED/GAMES STARTED: 98/31 (PLAYOFFS: 5/0)



PRO: The Titans signed Arden Key early in the 2023 offseason to add experience and bolster the defensive front. The Louisiana State product possesses a unique ability to come off the edge as a pass rusher and use his speed, athleticism and long arms to get to the quarterback. The 6-foot-5-inch, 240-pound defender originally entered the NFL as a third-round pick of the Oakland Raiders in 2018 and spent his first three campaigns with the organization. Over the next two seasons with the San Francisco 49ers (2021) and Jacksonville Jaguars (2022), Key saw action in all 34 contests and amassed 49 tackles, 11 sacks, 10 stops for loss and 63 quarterback pressures.

## **CAREER HIGHLIGHTS:**

- In 2023, Key played in all 17 contests in his first season with the Titans and ranked second on the team with 57 quarterback pressures and third on the squad with six sacks.
- In 2022, Key recorded 27 tackles, 4.5 sacks, five stops for loss and a career-high 38 quarterback pressures in his first season with the Jaguars.
- In 2021, Key notched a career-best 6.5 sacks to go along with 22 tackles and 25 quarterback pressures in his lone season with the 49ers.

### **TITANS TIDBITS:**

- While preparing for the 2018 NFL Draft, Key decided to capitalize on his
  opportunities in the spotlight to help others. Key utilized his long jump at
  the Louisiana State Pro Day to support the organization "No Kid Hungry"
  to raise money for food insecure children and their famillies, raising more
  funds with each inch he jumped.
- His father, Arden Key Sr., played point guard and shooting guard at Jacksonville State and also coached Arden Jr. in football.
- Key comes from a large family that includes four sets of twins, all who share in his athleticism on the basketball court. Arden's twin, Angel, was a cheerleader for her brother's football team.

## **CAREER TRANSACTIONS:**

- The Atlanta, Ga., native was selected by the Oakland Raiders in the third round (87th overall) of the 2018 NFL Draft.
- Released by the Raiders on April 15, 2021.
- Signed by the San Francisco 49ers as a free agent on April 23, 2021.
- Signed by the Jacksonville Jaguars as an unrestricted free agent on March 30, 2022.
- Signed by the Titans as an unrestricted free agent on March 20, 2023.

## **SEASON RECAPS:**

**2024 (10/9 - Tennessee):** Leads the team with 28 quarterback pressures and 10 tackles for loss. Tied for the team lead with five sacks. Has led or tied for the team lead in sacks four times in 2024 (at BUF, at DET, vs. NE, vs. MIN). Has led or tied for the team lead in quarterback pressures three times in 2024 (vs. GB, at BUF, at DET).

- At Chicago (9/8), started at outside linebacker and posted a quarterback pressure with a pass defensed. Batted down a pass intended for Rome Odunze in the final quarter.
- Against N.Y. Jets (9/15), started at outside linebacker and collected four tackles with a quarterback pressure. Teamed with Quandre Diggs to stop Breece Hall for no gain on a rush off left tackle in the third quarter. Combined with Jeffery Simmons to stuff Braelon Allen for no gain on a rush off right guard late in the third stanza.
- Against Green Bay (9/22), started at outside linebacker and notched three tackles with a team-best five quarterback pressures. Teamed with Jeffery Simmons to stuff Emanuel Wilson for no gain on a rush up the

middle in the first quarter.

- At Miami (9/30), started at outside linebacker and totaled a tackle for loss, two quarterback pressures and a fumble recovery. Scooped up a Tyler Huntley lateral at the Titans' 36-yard line in the first quarter. Stuffed Jaylen Wright for a one-yard loss on a rush off left end in the second quarter.
- Against Indianapolis (10/13), started at outside linebacker and registered a tackle with two quarterback pressures.
- At Buffalo (10/20), played as a reserve at outside linebacker and recorded two tackles, including a sack, another stop for loss and a teamhigh-tying three quarterback pressures. Dropped Josh Allen for an eight-yard sack in the second quarter. Combined with Jeffery Simmons to stuff Josh Allen for a two-yard loss on a goalline rush late in the third quarter.
- At Detroit (10/27), started at outside linebacker and amassed a personal-best six tackles, including team-highs with a career-best two sacks, four quarterback pressures and a forced fumble. Came off the edge and dropped Jared Goff for a seven-yard sack on the first play from scrimmage. Ended a Lions' drive by sacking Goff for a five-yard loss and causing a fumble that was recovered by Detroit on third-and-23 in the opneing quarter. Teamed with Jarvis Brownlee Jr. to stuff Sam LaPorta for a one-yard loss on a short pass in the second quarter. Combined with Roger McCreary to stop Craig Reynolds for a two-yard loss on a third-and-five rush in the final stanza.
- Against New England (11/3), started at outside linebacker and totaled two tackles, a sack, another stop for loss, five quarterback pressures and a forced fumble. Stuffed Antonio Gibson for a one-yard loss on a rush up the middle in the third quarter. Came off the edge and sacked Drake Maye for a seven-yard loss and forced a fumble that was recovered by Jeffery Simmons at the Patriots' 26-yard line in the fourth stanza. Became the first Titans player with a strip-sack in consecutive games since Jurrell Casey from Sept. 16-23, 2018.
- At L.A. Chargers (11/10), started at outside linebacker and posted two tackles, including a stop for loss and a quarterback pressure. Stuffed J.K. Dobbins for a one-yard loss on a rush off left end in the opening stanza.
- Against Minnesota (11/17), tallied five tackles, including a sack, another stop for loss and four quarterback pressures. Stonewalled Cam Akers for a three-yard loss on a rush off left tackle in the fourth quarter. Halted a Vikings' drive by dropping Sam Darnold for a nine-yard sack in the final stanza. Recorded his fifth sack in a five-game span.
- 2023 (17/9 Tennessee): Played in all 17 games with nine starts at outside linebacker in his first season with the Titans. Ranked second on the team with 57 quarterback pressures and third on the squad with six sacks. Recorded 30 tackles, four stops for loss, two passes defensed and two forced fumbles. Led or tied for the team lead in quarterback pressures seven times in 2023 (at NO, vs. LAC, vs. BAL, at JAX, at MIA, vs. HOU, vs. JAX). Tied for the team lead in sacks three times in 2023 (at NO, vs. CIN, vs. SEA). Tied for the team lead in passes defensed once in 2023 (vs. JAX). Posted a career-best 11 quarterback pressures at New Orleans (9/10/23).
- At New Orleans (9/10), made his Titans debut and notched four tackles,
   1.5 sacks and a pass defensed to go along with a team-best and career-high 11 quarterback pressures. Dropped Derek Carr for a six-yard sack early in the second quarter. Deflected a ball intended for Michael Thomas on third-and-10 in the second stanza. Teamed with Denico Autry to sack Derek Carr for a seven-yard sack in the second quarter.
- Against L.A. Chargers (9/17), played as a reserve at outside linebacker and tied for the team lead with four quarterback pressures.
- Against Cincinnati (10/1), played as a reserve at outside linebacker and

posted a sack with two quarterback pressures. Dropped Joe Burrow for a 10-yard sack in the final stanza.

- Against Atlanta (10/29), started at outside linebacker and notched two tackles with four quarterback pressures. Teamed with Azeez Al-Shaair to stonewall Tyler Allgeier for a two-yard loss on a rush off right tackle in the second quarter. Combined with Denico Autry to stop Bijan Robinson for no gain on a rush off right tackle late in the second quarter.
- Against Carolina (11/26), saw action as a reserve at outside linebacker and posted two tackles, including a strip-sack and four quarterback pressures. Came off the edge and dropped Bryce Young for an eightyard sack while forcing a fumble that was recovered by Jeffery Simmons at the Panthers' 17-yard line in the second quarter.
- Against Indianapolis (12/3), started at outside linebacker and registered a half sack to go along with five quarterback pressures. Forced the Colts to settle for a field goal by combining with Harold Landry III to sack Gardner Minshew II for a nine-yard loss on third-and-one in the fourth quarter.
- At Miami (12/11), started at outside linebacker and notched two tackles, including a sack and a team-high-tying six quarterback pressures. Dropped Tua Tagovailoa for a five-yard sack in the second quarter.
- Against Seattle (12/24), produced four tackles, including a sack, two quarterback pressures and a forced fumble. Came off the edge and dropped Geno Smith for a seven-yard sack while forcing a fumble that was recovered by the signal caller. Teamed with Denico Autry to stuff Kenneth Walker III for a two-yard loss on a rush up the middle in the third stanza.
- Against Jacksonville (1/7), collected a career-high-tying four tackles, two quarterback pressures and a pass defensed. Knocked down a screen pass intended for Travis Etienne in the opening quarter.

**2022 (17/3, 2/0 - Jacksonville):** Played in all 17 games with three starts and compiled 27 tackles, 4.5 sacks, five stops for loss, a fumble recovery and two passes defensed. Saw action as a reserve in both postseason contests and posted two tackles and a pass defensed.

- Against Denver (10/30), registered two tackles, including a sack.
   Dropped Russell Wilson for a seven-yard sack on third-and-six.
- At Tennessee (12/11), tied a career-high with four tackles to go along with a sack and a fumble recovery. Dropped Ryan Tannehill for a six-yard sack in the third quarter. Recovered a fumble by Derrick Henry early in the final stanza
- Against Dallas (12/18), posted three tackles and a career-best 1.5 sacks. Teamed with Foley Fatukasi to sack Dak Prescott for a threeyard loss in the opening stanza. Dropped Prescott for an eight-yard loss in the third quarter.
- Against Tennessee (1/7), notched three tackles and a career-best nine quarterback pressures.

**2021 (17/0, 3/0 - San Francisco):** Saw action as a reserve in all 17 games and totaled 22 tackles, a career-best 6.5 sacks and one pass defensed. Played in his first three postseason games and collected two tackles

- Against L.A. Rams (11/15), registered two tackles and a sack. Sacked Matthew Stafford for an eight-yard loss in the final stanza.
- Against Atlanta (12/19), posted an 11-yard sack of Matt Ryan on thirdand-eight in the second quarter.
- Against Houston (1/2), notched a nine-yard sack of Davis Mills in the fourth quarter.

**2020 (14/0 - Las Vegas):** Appeared as a reserve in 14 games and registered 15 tackles, two tackles for loss and two passes defensed. Was inactive for two contests.

 Against Kansas City (11/22), notched two tackles, including a stop for loss.

**2019 (7/0 - Oakland):** Appeared in seven games and recorded a then career-high two sacks. Placed on injured reserve on Nov. 7 and missed the final eight games of the season. Was inactive for one contest.

- At Houston (10/27), totaled two tackles and one sack. Dropped Deshaun Watson for a 10-yard sack on third-and-11 in the third quarter.
- Against Detroit (11/3), registered a sack by taking down Matthew Stafford for a loss of 13 yards in his final game of the season because of injury.

2018 (16/10 - Oakland): Appeared in all 16 games as rookie with 10 starts at defensive end. Posted 30 tackles, a sack and a blocked extra

point on special teams.

- Against L.A. Rams (9/10), totaled three tackles in his NFL debut.
- Against Seattle (10/14), made his first career start and registered his first career sack when he took down Russell Wilson for an eight-yard loss. Also recorded a career-high four tackles.
- Against Kansas City (12/2), collected the team's first blocked kick of the season on Harrison Butker's extra-point attempt in the second quarter.

### COLLEGE:

- Played three seasons at Louisiana State (2015-17), appearing in 31 games with 28 starts and posting 130 tackles, 21 sacks and 26.5 tackles for loss.
- Was named Associated Press All-SEC first team in both 2017 and 2016. Earned second-team All-SEC honors from coaches in 2016.
- When he left LSU, his 21 career sacks were tied for third-most in school history with Gabe Northern.
- As a junior (2017), started eight contests and racked up 33 tackles, 5.5 for loss, four sacks and one forced fumble en route to first-team All-SEC honors.
- As a sophomore (2016), named first-team All-SEC after setting the school record with 12 sacks, while also leading the team with 14.5 tackles for loss. Collected 56 total stops and added three forced fumbles, a fumble recovery and three passes defensed.
- As a freshman (2015), appeared in all 12 games, starting the final nine, totaling 41 tackles, five sacks, a pass defensed and a fumble recovery.
   Earned Freshman All-American honors and was named to the SEC All-Freshman team.
- · Majored in interdisciplinary studies at Louisiana State.

- Attended Hapeville Charter Academy in Atlanta, Ga. and was unanimously rated as a four-star prospect by Rivals, 247Sports, Scout and ESPN.
- Was invited to play in the Under Armour All-American Game and was a Class 2A first-team All-State selection. Was a member of Rivals 250, Scout 300, 247Sports Top 247 and ESPN 300.
- · As a senior (2014), tallied 15.5 sacks.
- As a junior (2013), accounted for over 100 tackles and eight sacks.
- As a sophomore (2012), notched 12 sacks.
- Son of Nicole Spencer and Arden Key Sr.
- Follow Key on Instagram at @ardenkey.
- Follow Key on X at @ArdenKeyEl.
- Born Arden Key Jr. on May 3, 1996 in Lithonia, Ga.

ARDEN KEY'S (	GAME-BY-GAME
Date   Opp   W/L   P/S   Tot Solo Asst   Sk - Yds   QBP   TFL   Int- Yds - TD   PD   FF   FR - Yds   SpT	2022 Jacksonville Jaguars   Date   Opp   W/L   P/S   Tot Solo Asst   Sk - Yds   QBP   TFL   Int- Yds -TD   PD   FF   FR - Yds   SPT   Sept 11   @ Was   L   p   0   0   0   0   0   0   0   0   0
Sept 9	Jan 21
2021 San Francisco 49ers   Date   Opp   W/L   P/S   Tot Solo Asst   Sk - Yds   QBP   TFL   Int- Yds -TD   PD   FF   FR - Yds   SpT   Sept 12   @ Det   W   P   1   1   0   0.0   0.0   2   0   0   0   0   0   0   0   0	Oct 13

					A	RDE	N KI	EY'S	NFL	. STA	TIS	TICS							
REGU	LAR SEASON			TAC	KLES						INT	ERCE	PTIO	NS		FUN	/IBLES	s	
Year	Team	GP	GS	Tot	Solo	Asst	Sk	Yds	QBP	TFL	No	Yds	Lg	TD	PD	FF	FR	Yds	SpT
2018	Oakland	16	10	30	21	9	1.0	8.0	13	4	0	0	0	0	0	0	0	0	0
2019	Oakland	7	0	4	3	1	2.0	23.0	14	2	0	0	0	0	0	0	0	0	0
2020	Las Vegas	14	0	15	10	5	0.0	0.0	28	2	0	0	0	0	2	0	0	0	0
2021	San Francisc	ю 17	0	22	11	11	6.5	51.5	25	5	0	0	0	0	1	0	0	0	0
2022	Jacksonville	17	3	27	16	11	4.5	30.5	38	5	0	0	0	0	2	0	1	0	0
2023	Tennessee	17	9	30	17	13	6.0	43.0	57	4	0	0	0	0	2	2	0	0	0
2024	Tennessee	10	9	26	20	6	5.0	30.0	28	10	0	0	0	0	1	2	1	0	0
NFL To	otals	98	31	154	98	56	25.0	186.0	203	32	0	0	0	0	8	4	2	0	0

PLAYO	FFS			TAC	KLES						INT	ERCE	PTIOI	NS		FUN	<b>IBLE</b>	S	
Year	Team	GP	GS	Tot	Solo	Asst	Sk	Yds	QBP	TFL	No	Yds	Lg	TD	PD	FF	FR	Yds	SpT
2021	San Francisc	0 3	0	2	1	1	0.0	0.0	3	0	0	0	Ō	0	0	0	0	0	0
2022	Jacksonville	2	0	2	1	1	0.0	0.0	2	0	0	0	0	0	1	0	0	0	0
NFL To	otals	5	0	4	2	2	0.0	0.0	5	0	0	0	0	0	1	0	0	0	0

## **Single-Game Highs**

Tackles - 6 at Detroit (10/27/24) Sacks - 2 at Detroit (10/27/24)

Quarterback Pressures - 11 at New Orleans (9/10/23)

Forced Fumble - 1 (Four times, last vs. New England 11/3/24)

Fumble Recovery - 1 (Twice, last at Miami 9/30/24)

Passes Defensed - 1 (Eight times, last at Chicago 9/8/24)

## **Additional Career Statistics**

Blocked PAT - 1 (2018)

## **Playoff Single-Game Highs**


Tackles - 1 (Four times, last at Kansas City 1/21/23)

Quarterback Pressures - 1 (Five times, last at Kansas City 1/21/23)

Passes Defensed - 1 vs. L.A. Chargers (1/14/23)

## **58 HAROLD LANDRY III**

OUTSIDE LINEBACKER • 6'2" • 252 LBS
COLLEGE: BOSTON COLLEGE • ACQUIRED: 2ND ROUND - 2018
NFL EXPERIENCE (NFL/TITANS): 7/7 • HOMETOWN: SPRING LAKE, N.C.
GAMES PLAYED/GAMES STARTED: 91/72 (PLAYOFFS: 5/5)





**PRO BOWL: 2021** 

PRO: The Titans traded up to select outside linebacker Harold Landry III with the 41st overall pick in the second round of the 2018 NFL Draft. During his first six NFL seasons, Landry totaled a team-leading 41.5 sacks—good for 11th place on the franchise's all-time career sack list. In the organization's "Titans era" (1999–present), his 41.5 sacks through 2023 trailed only Jevon Kearse (52), Jurrell Casey (51) and Derrick Morgan (44.5). Landry's total included 10.5 sacks in 2023 after missing the entire 2022 campaign due to injury. Prior to the injury, he participated in 64 consecutive contests with 52 straight starts. The 6-foot-2-inch, 252-pound Boston College product possesses a unique ability to bend the edge as a pass rusher and use his speed, athleticism and long arms to get to the quarterback. He signed a multi-year contract extension during the 2022 offseason.

## **CAREER HIGHLIGHTS:**

- In 2023, Landry played in all 17 games after missing the entire 2022 campaign due to injury. He ranked second on the team with 10.5 sacks, producing his second-best career total (12 sacks in 2021). In doing so, he became the NFL's third veteran player since 1982 to miss an entire NFL season and come back the next year to record at least 10 sacks. The only previous players to do so were a pair of New Orleans Saints: Joe Johnson in 2000 (12 sacks) and Charlie Clemons in 2001 (13.5 sacks). Landry's 14 tackles for loss led the defense and matched his career high.
- In 2021, Landry was named to his first career Pro Bowl after ranking 10th in the NFL and leading the team with career-high 12 sacks. He also led the team with 14 tackles for loss and ranked second on the squad with a career-best 49 guarterback pressures.
- In 2021, Landry posted eight consecutive games with at least a half sack, the longest such streak of his career, joining Jevon Kearse (12 consecutive games from 1999 to 2000) as the franchise's only players to accomplish the feat since individual sacks became an official statistic in 1982.
- In 2020, Landry recorded 16 starts for the second consecutive season.
   He led the team with 5.5 sacks, a career-high 32 quarterback pressures and a career-high 10 tackles for loss.
- In 2019, Landry started all 16 games and led the team with a careerhigh nine sacks. He started all three postseason games in 2019 and tallied a team-best eight quarterback pressures.
- In 2018, made his NFL debut and appeared in 15 games on the season.
   His 4.5 sacks tied for third on the team and his 18 quarterback pressures tied for second.

## TITANS TIDBITS:

- Landry could have entered the NFL Draft following his 16.5-sack junior season at Boston College. However, he chose to stay in school and received his degree in communications in December 2017.
- Landry enjoys traveling. One of his favorite getaways is Destin, Fla.
- · He and his son, Greyson, share the same June 5 birthday.
- Landry's 26 career sacks at Boston College were exceeded in school history by only Mathias Kiwanuka (37.5 from 2002-05).
- In 2016, he set a Boston College record and led the nation with 16.5 sacks. His seven forced fumbles also ranked first nationally.

## **CAREER TRANSACTIONS:**

 The Spring Lake, N.C., native was selected by the Titans in the second round (41st overall) of the 2018 NFL Draft.

## **SEASON RECAPS:**

2024 (10/10): Tied for the team lead with five sacks. Ranks second on the squad with 27 quarterback pressures and nine tackles for loss. Ranks third on the squad with 47 tackles. Has tied for the team lead in tackles once in 2024 (at CHI). Has led or tied for the team lead in sacks four times in 2024 (at CHI, vs. NYJ, at MIA, vs. NE). Has led or tied for the team lead in quarterback pressures five times in 2024 (at CHI, vs. NYJ, at MIA, vs. IND, at BUF). Has led the team in passes defensed once in 2024 (vs. NYJ). Moved ahead of Derrick Morgan (44.5) and Ted Washington (45.0) for ninth place in franchise history in career sacks at Miami (9/30/24).

- At Chicago (9/8), started at outside linebacker and tied for the team lead with six tackles, including a sack and a team-best three quarterback pressures. Teamed with Roger McCreary to drop Gerald Everett for a one-yard loss on a short pass in the opening stanza. Ended a Bears' drive by sacking Caleb Williams for a 10-yard loss on third-and-20 in the third quarter.
- Against N.Y. Jets (9/15), collected three tackles and registered teamhighs in sacks (2), quarterback pressures (4) and passes defensed (2). Registered his sixth career game with two or more sacks. Became the first Titans player with two sacks and two passes defensed in a game since defensive end Carlos Hall did so against Philadelphia on Sept. 8, 2002. Dropped Aaron Rodgers for a five-yard sack midway through the second quarter. Batted down a pass intended for Braelon Allen in the second stanza. Deflected a pass intended for Tyler Conklin in the third quarter. On the next play, ended a Jets' drive by sacking Rodgers for a seven-yard loss on third-and-10.
- Against Green Bay (9/22), notched four tackles and two quarterback pressures.
- At Miami (9/30), totaled five tackles, including a sack and a team-high-tying three quarterback pressures. Ended a Dolphins' drive by dropping Tyler Huntley for a nine-yard sack on third-and-six in the opening quarter. Teamed with L'Jarius Sneed to stop Jaylen Wright for no gain on a rush off right end in the second quarter. Supplied the pressure causing Huntley to intentionally ground the ball in the endzone resulting in a safety in the fourth quarter.
- Against Indianapolis (10/13), registered seven tackles, including two stops for loss and a team-high-tying three quarterback pressures. Teamed with Kenneth Murray Jr. to stuff Trey Sermon for no gain on a rush off right tackle in the opening quarter. Stonewalled Sermon for a three-yard loss on a rush off left guard in the second quarter. Combined with Amani Hooker to stop Sermon for a two-yard loss on a rush up the middle late in the third stanza. Tackled Sermon for no gain on a rush off left tackle in the final quarter. Stopped Tyler Goodson for no gain on a carry up the middle late in the game.
- At Buffalo (10/20), recorded four tackles, including a stop for loss, a pass defensed and a team-high-tying three quarterback pressures. Stuffed James Cook for a one-yard loss on a rush up the middle late in the opening quarter. Broke up a pass intended for Dalton Kincaid late in the second stanza. Teamed with Darrell Baker Jr. to stop Ray Davis for no gain on a rush off right guard in the third quarter.

- At Detroit (10/27), amassed two tackles.
- Against New England (11/3), totaled five tackles, a sack, another stopf for loss, six quarterback pressures and a pass defensed. Forced a long Patriots' field goal attempt that was no good with a four-yard sack of Drake Maye on third-and-five in the first stanza. Stopped JaMycal Hasty for no gain on a rush up the middle late in the first half. Deflected a Drake Maye pass intended for Kayshon Boutte late in the fourth quarter.
- At L.A. Chargers (11/10), posted five tackles and two quarterback pressures.
- Against Minnesota (11/17), tallied six tackles with a quarterback pressure. Combined with Roger McCreary to stonewall Jordan Addison for a two-yard loss on a short pass in the second quarter.

2023 (17/10): Returned after missing the entire 2022 season because of injury to play in all 17 games with 10 starts at outside linebacker and led the team with 14 tackles for loss. Ranked second on the team with 10.5 sacks and third on the squad with 48 quarterback pressures. Added 70 tackles. Became the team's first player since Kyle Vanden Bosch (2005 and 2007) with 10 or more sacks in multiple seasons. Led the team in tackles once (at TB). Led or tied for the team lead in sacks seven times (vs. LAC, vs. BAL, vs. ATL, at TB, at MIA, vs. SEA, at HOU). Led or tied for the team lead in quarterback pressures seven times (at PIT, at JAX, vs. IND, at MIA, vs. HOU, at HOU, vs. JAX). Named AFC Defensive Player of the Week after setting a career-high with three sacks at Miami (12/11/23).

- At New Orleans (9/10), returned to the lineup as a starter at outside linebacker after missing the entire 2022 campaign and notched a tackle and four quarterback pressures.
- Against L.A. Chargers (9/17), collected three tackles, including a sack and three quarterback pressures. Forced the Chargers' to settle for the game-tying field goal attempt by dropping Justin Herbert for an eight-yard sack on third-and-three with 20 seconds remaining in regulation.
- In London, against Baltimore (10/15), registered five tackles, including a sack, and a quarterback pressure. Forced the Ravens to settle for a field goal by containing and dropping Lamar Jackson for a four-yard loss on a third-and-one rush in the second quarter. Halted a Ravens' drive by sacking Jackson for a two-yard loss on third-and-nine in the third quarter.
- Against Atlanta (10/29), played as a reserve at outside linebacker and notched five tackles, including a career-high-tying two sacks and five quarterback pressures. Forced the Falcons to settle for a field goal by dropping Desmond Ridder for a three-yard sack on third-and-five in the opening stanza. Sacked Taylor Heinicke for an eight-yard loss midway through the fourth quarter.
- At Tampa Bay (11/12), started at outside linebacker and led the team with a career-best nine tackles, including a sack and three quarterback pressures. Ended a Buccaneers' drive by sacking Baker Mayfield for a seven-yard loss on third-and-11 in the final stanza.
- At Jacksonville (11/19), recorded seven tackles and tied for the team lead with three quarterback pressures. Stopped Travis Etienne for no gain on a short pass in the second quarter. Combined with Arden Key to stuff D'Ernest Johnson for no gain on a rush off left end in the third quarter. Combined with Rashad Weaver to stonewall Tank Bigsby for no gain on a rush off left guard late in the final stanza. Brought down Bigsby for no gain on a rush off right guard late in the fourth quarter.
- Against Indianapolis (12/3), registered eight tackles, including a half sack and a team-high eight quarterback pressures. Forced the Colts to settle for a field goal by combining with Arden Key to sack Gardner Minshew II for a nine-yard loss on third-and-one in the fourth quarter.
- At Miami (12/11), named AFC Defensive Player of the Week after notching five tackles, including a career-best three sacks and a team-high-tying six quarterback pressures. Notched the team's first three-sack performance in the regular season since Jeffery Simmons (three) in 2021. Forced the Dolphins to settle for a field goal with a 10-yard sack of Tua Tagovailoa on third-and-three early in the fourth quarter. Made the Dolphins punt by dropping Tagovailoa for a nine-yard sack on third-and-six in the fourth quarter. Sealed the victory with a three-yard sack of Tagovailoa on fourth-and-two with less than 30 seconds remaining in the contest.
- Against Houston (12/17), tallied six tackles and tied for the team lead with four quarterback pressures. Stuffed Devin Singletary for no gain on a rush off left guard late in the first quarter. Stonewalled Steven Sims for no gain on a short pass in the second stanza. Forced the Texans to settle for a field goal by stopping Singletary for no gain on a third-and-one rush up the middle late in the second quarter. Forced an intentional grounding penalty with his pass rush in the second quarter.

- Against Seattle (12/24), produced four tackles, including a sack, another stop for loss and two quarterback pressures. Stuffed Kenneth Walker III for a two-yard loss on a rush up the middle in the second stanza. Dropped Geno Smith for a six-yard sack late in the fourth quarter.
- At Houston (12/31), recorded five tackles, including a sack, two other stops for loss and a team-best three quarterback pressures. His three tackles for loss tied his career high. Burst into the backfield and dropped Devin Singletary for a three-yard loss on a third-and-one rush late in the second quarter. Sacked C.J. Stroud for a 12-yard loss in the final stanza. Combined with Keondre Coburn to stuff Dameon Pierce for a one-yard loss on a rush up the middle in the fourth quarter.

**2022 (0/0):** Placed on injured reserve on Sept. 2 after suffering an injury in the preseason and missed the entire season.

2021 (17/17, 1/1): Named to his first career Pro Bowl. Started all 17 games at outside linebacker and ranked 10th in the NFL and led the team with career-high 12 sacks. Led the team with 14 tackles for loss. Ranked second on the squad with a career-best 49 quarterback pressures and tied for second on the club with 75 tackles. Added a forced fumble. Started the postseason contest and registered six tackles, including 1.5 sacks, five quarterback pressures and a stop for loss. Led the team in tackles twice (at SEA, at NYJ). Led or tied for the team lead in sacks seven times (vs. ARI, at NYJ, at JAX, vs. BUF, at IND, vs. JAX, vs. MIA). Led or tied for the team lead in quarterback pressures five times (vs. ARI, vs. IND, at NYJ, vs. MIA, vs. CIN).

- Against Arizona (9/12), started at outside linebacker and collected three tackles, including a sack and team-best five quarterback pressures. Chased down Kyler Murray for a two-yard sack in the first quarter.
- At Seattle (9/19), started at outside linebacker and led the team with seven tackles to go along with a quarterback pressure.
- Against Indianapolis (9/26), started at outside linebacker in his 50th career game and tallied four tackles, including a half sack and a careerhigh and team-best 12 quarterback pressures. Combined with Ola Adeniyi to sack Carson Wentz for a 10-yard loss on third-and-10 late in the third quarter.
- At N.Y. Jets (10/3), started at outside linebacker and led the team with seven tackles, including a sack, a team-best five quarterback pressures and two more tackles for loss. Stuffed Michael Carter for a four-yard loss on a short pass in the first quarter. Shot through the line and stonewalled Carter for a two-yard loss on a rush off right guard in the second quarter. Halted a Jets' drive by sacking Zach Wilson for an eight-yard loss on thirdand-six late in the second quarter.
- At Jacksonville (10/10), started at outside linebacker and compiled seven tackles, including a team-high two sacks with three quarterback pressures. Stuffed James Robinson for no gain on a third-and-goal rush from the one-yard line in the second quarter. Dropped Trevor Lawrence for a four-yard sack just before halftime. Ended a Jaguars' drive by sacking Lawrence for a 13-yard loss on third-and-one in the third quarter.
- Against Buffalo (10/18), tied career-highs with eight tackles and two sacks, to go along with another stop for loss and two quarterback pressures. Became Tennessee's first player since Kyle Vanden Bosch in 2005 with two or more sacks in consecutive games. Halted a Bills' drive by sacking Josh Allen for an eight-yard loss on third-and-10 in the first quarter. Dropped Allen for a three-yard sack in the second stanza. Teamed with Naquan Jones to stuff Josh Allen for no gain on a rush up the middle in the third quarter.
- Against Kansas City (10/24), started at outside linebacker and collected a sack for the fourth straight contest. Registered three quarterback pressures. Dropped Patrick Mahomes for an eight-yard sack in the fourth quarter. With 7.5 sacks, he tied William Fuller (1991) and Kyle Vanden Bosch (2005) for most sacks by a Titans player through a season's first seven games since individual sacks became an official statistic in 1982.
- At Indianapolis (10/31), started at outside linebacker and posted five tackles, including a sack in his fifth consecutive contest. Added four quarterback pressures and a forced fumble. Ended a Colts' drive by sacking Carson Wentz for a seven-yard loss on third-and-six in the second quarter. His 8.5 sacks in 2021 are the most by a Titans/Oiler player In the first eight games of a season since individual sacks became an official statistic in 1982. Tracked down a scrambling Carson Wentz and forced a fumble that was recovered by the Colts late in the second quarter.
- At L.A. Rams (11/7), tallied five tackles, including a half sack and four quarterback pressures. Teamed with Denico Autry to sack Matthew Stafford for a six-yard loss on third-and-six late in the third quarter.

- Against New Orleans (11/14), collected five tackles, including a sack and a quarterback pressure. Sacked Trevor Siemian for a three-yard loss late in the second quarter. Registered his eighth consecutive game with at least a half sack, which extended the longest such streak of his career, joining Jevon Kearse (12 consecutive games from 1999 to 2000) as the franchise's only players to accomplish the feat since individual sacks became an official statistic in 1982.
- Against Jacksonville (12/12), posted three tackles, including a sack and two quarterback pressures in the shutout victory. Halted the Jaguars' opening drive by dropping Trevor Lawrence for an eight-yard sack on third-and-11 in the first quarter. With 11 sacks in 2021, became the first Titans player with 11 sacks in a season since Jason Babin had 12.5 sacks in his 2010 Pro Bowl campaign.
- Against Miami (1/2), notched three tackles, a sack and tied for the team lead with two quarterback pressures. Combined with Zach Cunningham to stuff Phillip Lindsay for no gain on a rush up the middle in the first stanza. Forced a long field goal attempt that was no good by dropping Tua Tagovailoa for an eight-yard sack in the third quarter.
- Against Cincinnati (1/22), started at outside linebacker and posted six tackles, including 1.5 sacks and a team-high-tying five quarterback pressures. With 4.5 career postseason sacks in five games, he became the organization's first player with at least four career postseason sacks since individual sacks became an official statistic in 1982. Sacked Joe Burrow for an eight-yard loss in the first quarter. Teamed with Kyle Peko to sack Burrow for a seven-yard loss in the fourth quarter.

2020 (16/16, 1/1): Started all 16 games at outside linebacker and led the team with 5.5 sacks, 32 quarterback pressures and 10 tackles for loss. Notched 69 tackles, an interception and five passes defensed. Started the postseason contest at outside linebacker and led the team with 10 tackles, including a team-high two sacks and four quarterback pressures. Led or tied for the team lead in sacks six times in 2020 (vs. BUF, vs. CHI, at BAL, at IND, at HOU, vs. BAL). Led or tied for the team lead in quarterback pressures 11 times in 2020 (at DEN, vs. JAX, vs. BUF, vs. CHI, at BAL, at IND, vs. CLE, at JAX, vs. DET, at HOU, vs. BAL). Led the team in tackles once in 2020 (vs. BAL). Tied for the team lead in passes defensed twice in 2020 (vs. JAX, at CIN).

- At Denver (9/14), started at outside linebacker and collected four tackles, including a stop for loss and a team-best three quarterback pressures. Stopped Jerry Jeudy for a two-yard loss on a short pass in the fourth quarter.
- Against Jacksonville (9/20), started at outside linebacker and posted five tackles, an interception, three quarterback pressures and two passes defensed. Came off the edge and deflected a pass intended for Collin Johnson in the second quarter. Sealed the victory by intercepting a Gardner Minshew II pass that was deflected by Jeffrey Simmons with 47 seconds remaining in the game.
- Against Buffalo (10/13), started at outside linebacker and tallied three tackles, including a sack. Dipped through the middle and dropped Josh Allen for a 10-yard sack in the second quarter.
- Against Houston (10/18), started at outside linebacker and produced six tackles, including a half sack, a stop for loss and two quarterback pressures. Combined with DaQuan Jones to drop Deshaun Watson for a three-yard sack early in the first quarter. Shot through the line and dropped Duke Johnson for a two-yard loss on a rush up the middle early in the second quarter.
- Against Chicago (11/8), started at outside linebacker and tallied four tackles, including a sack, a team-best four quarterback pressures and a pass defensed. Sacked Nick Foles for a nine-yard loss in the third quarter. Drew an intentional grounding call with a pass rush on Foles in the third quarter. Broke up a third-and-four pass intended for Darnell Mooney in the final quarter.
- Against Indianapolis (11/12), started at outside linebacker and collected five tackles, including a stop for loss. Stuffed Jonathan Taylor for no gain on a rush up the middle in the first stanza. Dropped Jordan Wilkins for a two-yard loss on a rush off right tackle in the fourth quarter.
- At Baltimore (11/22), started at outside linebacker and totaled seven tackles, including a sack and a quarterback pressure. Combined with Rashaan Evans to stuff Lamar Jackson for no gain on a rush early in the fourth quarter. Dropped Jackson for a nine-yard sack on the second play from scrimmage in overtime to help force a three-and-out, which preceded the Titans' game-winning drive.
- At Indianapolis (11/29), started at outside linebacker and recorded a sack and two quarterback pressures. Dropped Jacoby Brissett for a nineyard sack late in the fourth quarter.

- At Green Bay (12/27), started at outside linebacker and tied a careerhigh with eight tackles, including a stop for loss. Stuffed Aaron Jones for a one-yard loss on a rush off right end in the third quarter.
- At Houston (1/3), started at outside linebacker and notched four tackles, including a sack and a team-best five quarterback pressures in the Titans' division-clinching victory. Forced the Texans to settle for a field goal by dropping Deshaun Watson for a seven-yard sack on third-and-10 in the second quarter.
- Against Baltimore (1/10), started at outside linebacker and led the team with 10 tackles, including a team-high two sacks and four quarterback pressures. His two sacks tied the franchise postseason record, as he became the fourth player in team annals to achieve the feat. Teamed with David Long Jr. to stop J.K. Dobbins for no gain on a rush off left tackle early in the second quarter. Sacked Lamar Jackson during the Ravens final drive of the first half. Dropped Jackson for a two-yard loss on a third-and-three rush up the middle in the third quarter. Sacked Jackson for no gain in the final stanza.

2019 (16/16, 3/3): Started all 16 games at outside linebacker and led the team with a career-high nine sacks. Ranked second on the squad with a career-best 28 quarterback pressures. Also notched a career-high 81 tackles, four stops for loss, an interception, a forced fumble and two fumble recoveries. Started all three postseason contests and recorded eight tackles, a sack, a team-best eight quarterback pressures, a stop for loss and a pass defensed. Led or tied for the team lead in sacks eight times in 2019 (vs. IND, at ATL, vs. BUF, vs. TB, at CAR, vs. KC, vs. JAX, at IND). Led or tied for the team lead in quarterback pressures nine times in 2019 (vs. LAC, at CAR, vs. KC, vs. JAX, at IND, vs. HOU, at NE, at BAL, at KC).

- Against Indianapolis (9/15), started at outside linebacker and tallied six tackles, including a sack, a tackle for loss and a fumble recovery.
   Recovered a Jacoby Brissett fumble midway through the third quarter.
   Dropped Marlon Mack for no gain on a rush off left end in the final quarter.
   Ended a Colts' drive by sacking Brissett on third-and-five in the fourth quarter. Stonewalled Mack for a three-yard loss on a rush off left guard in the fourth stanza.
- At Atlanta (9/29), started at outside linebacker and registered five tackles, including a team-best and career-high two sacks. Sacked Matt Ryan for a six-yard loss in the third quarter. Ended a Falcons' drive by dropping Ryan for a nine-yard sack on fourth-and-one in the third stanza.
- Against Buffalo (10/6), started at outside linebacker and notched seven tackles, including a sack, a stop for loss and a quarterback pressure.
   Ended a Bills' drive by coming off the edge and sacking Josh Allen for a six-yard loss on third-and-four early in the third quarter. Teamed with Reggie Gilbert to stuff Frank Gore for a one-yard loss on a rush off left end late in the fourth quarter.
- Against L.A. Chargers (10/20), started at outside linebacker and posted three tackles, while tying for the team lead with four quarterback pressures. Teamed with Jeffery Simmons to stonewall Melvin Gordon for a one-yard loss on a rush off right tackle in the opening quarter.
- Against Tampa Bay (10/27), started at outside linebacker and tallied five tackles, including a sack, a forced fumble and a fumble recovery. Combined with Kevin Byard to stuff Ronald Jones for a two-yard loss on a rush up the middle in the first quarter. Came off the edge and sacked Jameis Winston while forcing a fumble that he recovered at the Buccaneers' 36-yard line in the final stanza.
- At Carolina (1/3), started at outside linebacker and produced seven tackles, a sack, an interception, two quarterback pressures and a stop for loss. Collected his first career interception by picking off a Kyle Allen pass that was initially tipped by Kenny Vaccaro on third-and-nine in the opening stanza. Dropped Kyle Allen for an eight-yard sack early in the second quarter. Stonewalled Kyle Allen for a two-yard loss on a bootleg run late in the game.
- Against Kansas City (11/10), started at outside linebacker and registered three tackles, including a sack and a team-high three quarterback pressures. Registered a sack in his third consecutive game. Came off the edge and sacked Patrick Mahomes for an eight-yard loss late in the second quarter.
- Against Jacksonville (11/24), started at outside linebacker and notched eight tackles, including a sack and a team-high three quarterback pressures. Knocked the Jaguars out of field goal range by dropping Nick Foles for an eight-yard sack on third-and-15 in the opening stanza. Recorded his fourth consecutive game with at least one sack.
- At Indianapolis (12/1), started at outside linebacker and posted seven tackles, a sack and a team-best four quarterback pressures. Combined

with Austin Johnson to stuff Jonathan Williams for a two-yard loss on a rush off right end late in the first quarter. Dropped Jacoby Brissett for a two-yard sack early in the third quarter. Extended his streak of consecutive games with a sack to five. Stonewalled Jordan Wilkins for no gain on a rush off left end late in the third quarter.

- At Oakland (12/8), started at outside linebacker and amassed five tackles and two quarterback pressures. Dropped Jalen Richard for no gain on a rush off left tackle in the second stanza.
- At Houston (12/29), started at outside linebacker and recorded three tackles and two quarterback pressures. Teamed with Kenny Vaccaro to stuff Taiwan Jones for no gain on a rush off right end in the third quarter.
- At New England (1/4), started at outside linebacker in his postseason debut and posted a tackle, a pass defensed and a team-high three quarterback pressures. Halted a Patriots' drive by stuffing Elandon Roberts for no gain on a third-and-one rush in the second stanza. Broke up a pass intended for Mohamed Sanu Jr. late in the third quarter.
- At Baltimore (1/11), started at outside linebacker and recorded five tackles, including a sack, a stop for loss and three quarterback pressures. Ended a Ravens' drive by stuffing Lamar Jackson for no gain on a fourth-and-one quarterback sneak in the third quarter. Sacked Lamar Jackson for a one-yard loss on a scramble play late in the fourth quarter.

2018 (15/3): Played in 15 games with three starts at outside linebacker as a rookie. Tied for third on the team with 4.5 sacks and tied for second on the squad with 18 quarterback pressures. Collected 46 tackles, two stops for loss, two passes defensed and a forced fumble. Notched four special teams tackles on coverage units. Was inactive for the regular season opener. Was inactive for one game. Led or tied for the team lead in sacks four times (vs. PHI, at DAL, vs. WAS, vs. IND). Led or tied for the team lead in quarterback pressures three times (at IND, at NYG, vs. IND). Tied for the team lead in special teams tackles once (at BUF). Saw action in his first career NFL game against Houston (9/16/18). Registered his first career sack against Philadelphia (9/30/18). Made his first career start at N.Y. Giants (12/16/18).

- Against Houston (9/16), made his NFL debut as a reserve at outside linebacker and tallied a tackle and two quarterback pressures.
- At Jacksonville (9/23), played as a reserve at outside linebacker and posted three tackles and a quarterback pressure. Halted a Jaguars' drive by stonewalling T.J. Yeldon for no gain on a short pass on third-and-10 late in the second quarter.
- Against Philadelphia (9/30), played as a reserve at outside linebacker and notched four tackles, including a sack, a stop for loss, a forced fumble and a quarterback pressure. Dropped Jay Ajayi for a two-yard loss on a short pass in the first quarter. Came off the edge and strip-sacked Carson Wentz and the fumble was recovered by Derrick Morgan at the Eagles' 35-yard line early in the fourth quarter.
- At Dallas (11/5), played as a reserve at outside linebacker and posted four tackles, including a sack, a stop for loss and a quarterback pressure.
   Stuffed Ezekiel Elliott for a two-yard loss on a rush off left tackle in the first stanza. Halted a Cowboys' drive by dropping Dak Prescott for an eight-yard sack in the fourth quarter.
- At Houston (11/26), saw action as a reserve at outside linebacker and recorded a career-best six tackles, including a half sack. Teamed with Bennie Logan to drop Alfred Blue for a two-yard loss on a rush off right tackle late in the third quarter. Ended a Texans' drive by combining with Brian Orakpo to sack Deshaun Watson for an eight-yard loss on thirdand-three late in the third quarter.
- At N.Y. Giants (12/16), made his first career NFL start at outside linebacker and posted two tackles and a team-best nine quarterback pressures in the Titans' first shutout win since 2000. Stuffed Saquon Barkley for no gain on a rush up the middle in the second quarter.
- Against Washington (12/22), started at outside linebacker and totaled five tackles, including a sack. Came off the edge and dropped Josh Johnson for a 10-yard sack on third-and-nine in the fourth quarter.
- Against Indianapolis (12/30), started at outside linebacker and registered four tackles, including a sack and a quarterback pressure. Halted a Colts' drive by coming off the edge and dropping Andrew Luck for a seven-yard sack on third-and-three early in the fourth quarter.

## COLLEGE

• In 46 career games playing defensive end for Boston College, he totaled 160 tackles, 26 sacks, 47.5 tackles for loss, seven passes defensed, 10 forced fumbles, one fumble recovery and one interception. His sack total and tackles for loss total ranked second in Eagles history.

- As a senior (2017), played and started eight games before a seasonending ankle injury ended his year. Finished second on the team with five sacks and totaled 38 tackles, 8.5 tackles for loss and two passes defensed. Named third-team All-ACC and SBNation honorable mention All-American.
- As a junior (2016), played in all 13 games and recorded 12 starts. Set the school's single-season record with 16.5 sacks, which led the nation. Recorded seven forced fumbles, which also led the country, while his 22 tackles for loss ranked fifth nationally and ranked second all-time for the Eagles. His numerous honors included Walter Camp second-team All-America, AP second-team All-America, Phil Steele fourth-team All-America, second-team All-ACC (Atlantic Coast Sports Media Association and head coaches), AP and Phil Steele first-team All-ACC, the Division I Gold Helmet of the Year and the George "Bulger" Lowe awards.
- As a sophomore (2015), appeared in all 12 games with 11 starts, including the final nine games of the season. Recorded 60 tackles, 15.5 tackles for a loss, 4.5 sacks, three forced fumbles and one fumble recovery. Earned honorable mention All-ACC honors from the league's coaches. He was a member of a defense that was ranked first nationally in total defense (254.3 yards per game). In the ACC, tied for fourth in forced fumbles and tied for eighth in tackles for loss.
- As a freshman (2014), appeared in all 13 games and recorded 11 tackles and 1.5 tackles for a loss.
- Graduated from Boston College with a degree in communications in December 2017.

- He and his wife, Danielle, have two sons, Greyson and Ollie.
- At Pine Forest (Fayetteville, N.C.) High School, earned Semper Fi All-America honors as a senior in 2013. Also garnered Associated Press All-State and first-team All-Conference honors in 2013. Ranked seventh among all high school players in North Carolina by Rivals.com. Named the 2013 Mid-South Defensive Player of the Year. Finished the 2013 campaign with 96 tackles (78 solo), 15 tackles for a loss and 17 sacks.
- Tallied second-team All-Conference honors in 2012.
- List of favorites: (TV show) "Suits"; (movie) "Transformers"; (musicians) 21 Savage and Drake; (song on his pregame playlist) "Dreams and Nightmares" by Meek Mill; (meal) Honeycomb cereal; (dessert) vanilla ice cream; and (throwback jersey) Dwyane Wade's Marquette jersey.
- He is the son of Doreen and Harold Landry.
- Follow Landry on X and Instagram at @haroldlandry.
- Born Harold Antonio Landry III on June 5, 1996 in Spring Lake, N.C.

HAROLD LANDRY II	I'S GAME-BY-GAME
2018 Tennessee Titans	2021 Tennessee Titans
Date Opp W/L P/S Tot Solo Asst Sk - Yds QBP TFL Int - Yds -TD PD FF FR - Yds SpT Sept 9 @ Mia L IA	Date         Opp         W/L         P/S         Tot Solo Asst         Sk         - Yds         QBP         TFL         Int - Yds - TD         PD         FF         FR - Yds         SpT           Sept 12         Ari         L         S         3         3         0         1.0         2.0         5         1         0
Sept 16 Hou W p 1 0 1 0.0 0.0 2 0 0 0 0 0 0 0 0	Sept 19 @ Sea W S 7 4 3 0.0 0.0 1 0 0 0 0 0 0 0 0
Sept 23         @ Jax         W         p         3         2         1         0.0         0.0         1         0	Sept 26 Ind W S 4 1 3 0.5 5.0 12 0 0 0 0 0 0 0 0 0
Sept 30 Phi W p 4 3 1 1.0 5.0 1 1 0 0 0 0 1 0 0 0 0 0 0 0 0 0 0 0 0	Oct 3
Oct 14 Bal L p 2 1 1 0.0 0.0 0 0 0 0 1 0 0 0	Oct 18 Buf W S 8 5 3 2.0 11.0 2 1 0 0 0 0 0 0 0
Oct 21 @ LAC L p 2 0 2 0.0 0.0 0 0 0 0 0 0 0 0 0 1   Nov 5 @ Dal W p 4 2 2 1.0 8.0 1 1 0 0 0 0 0 0 0 0	Oct 24 KC W S 1 1 0 1.0 8.0 3 1 0 0 0 0 0 0 0 0 O O O O O O O O O O O
Nov 11 NE W p 2 1 1 0.0 0.0 1 0 0 0 0 0 0 0 0	Nov 7 @ LAR W S 5 3 2 0.5 3.0 4 0 0 0 0 0 0 0 0
Nov 18 @ Ind L p 3 2 1 0.0 0.0 1 0 0 0 0 0 0 0 0 1  Nov 26 @ Hou L p 6 4 2 0.5 4.0 0 0 0 0 0 0 0 0 0	Nov 14 NO W S 5 4 1 1.0 3.0 1 1 0 0 0 0 0 0 0 0
Nov 26 @ Hou L p 6 4 2 0.5 4.0 0 0 0 0 0 0 0 0 0 0 0 0 0 0 0 0 0 0	Nov 21 Hou L S 5 5 0 0.0 0.0 1 2 0 0 0 0 0 0 0 0 Nov 28 @ NE L S 3 2 1 0.0 0.0 0 0 0 0 0 0 0 0 0 0
Dec 6 Jax W p 0 0 0 0.0 0.0 0 0 0 0 1 0 0 0 1	Dec 12 Jax W S 3 2 1 1.0 8.0 2 1 0 0 0 0 0 0 0
Dec 16 @ NYG W S 2 1 1 0.0 0.0 9 0 0 0 0 0 0 0 0 0 0 0 0 0 0 0	Dec 19 @ Pit L S 2 2 0 0.0 0.0 1 0 0 0 0 0 0 0 0 0 Dec 23 SF W S 3 1 2 0.0 0.0 1 0 0 0 0 0 0 0 0 0
Dec 30 Ind L S 4 3 1 1.0 7.0 1 0 0 0 0 0 0 0 0	Jan 2 Mia W S 3 1 2 1.0 8.0 2 1 0 0 0 0 0 0 0
Totals 9-7 15/3 46 26 20 4.5 34.0 18 2 0 0 0 2 1 0 0 4	Jan 9 @ Hou W S 4 3 1 0.0 0.0 2 0 0 0 0 0 0 0 0 0 0 0 0 0 0 0
2019 Tennessee Titans	Totals 12-5 17/17 75 52 23 12.0 80.0 49 14 0 0 0 0 1 0 0 0 Playoffs
Date Opp W/L P/S Tot Solo Asst Sk - Yds QBP TFL Int- Yds -TD PD FF FR- Yds SpT	Jan 22 Cin L S 6 3 3 1.5 11.5 5 1 0 0 0 0 0 0 0 0
Sept 8         @ Cle         W         S         5         3         2         0.0         0.0         1         0	Totals 0-1 1/1 6 3 3 1.5 11.5 5 1 0 0 0 0 0 0 0 0
Sept 19 @ Jax L S 4 2 2 0.0 0.0 0 1 0 0 0 0 0 0 0	2023 Tennessee Titans
Sept 29 @ Atl W S	Date         Opp         W/L         P/S         Tot Solo Asst         Sk - Yds         QBP         TFL         Int- Yds -TD         PD         FF         FR- Yds         SpT           Sept 10         @ NO         L         S         1         1         0         0.0         0         4         0<
Oct 13 @ Den L S 7 6 1 0.0 0.0 1 0 0 0 0 0 0 0 0	Sept 17 LAC W S 3 1 2 1.0 8.0 3 1 0 0 0 0 0 0 0
Oct 20 LAC W S 3 2 1 0.0 0.0 4 0 0 0 0 0 0 0 0 0 0 Oct 27 TB W S 5 4 1 1.0 6.0 0 0 0 0 0 0 1 1 0 0	Sept 24 @ Cle L p 2 1 1 0.0 0.0 0 0 0 0 0 0 0 0 0 0 0 0 0 0
Oct 27 TB W S 5 4 1 1.0 6.0 0 0 0 0 0 0 1 1 0 0 Nov 3 @ Car L S 7 6 1 1.0 8.0 2 1 1 0 0 1 0 0 0	Oct 1 Cin W S 2 1 1 0.0 0.0 1 0 0 0 0 0 0 0 0 0 0 0 0 0
Nov 10 KC W S 3 2 1 1.0 8.0 3 0 0 0 0 0 0 0 0 0	Oct 15 Bal L S 5 5 0 1.0 2.0 1 2 0 0 0 0 0 0 0
Nov 24 Jax W S 8 6 2 1.0 8.0 3 0 0 0 0 0 0 0 0 0 0 0 0 0 0 0 0 0 0	Oct 29 Atl W p 5 5 0 2.0 11.0 5 2 0 0 0 0 0 0 0 0 Nov 2 @ Pit L p 1 0 1 0.0 0.0 2 0 0 0 0 0 0 0 0 0
Dec 8 @ Oak W S 5 4 1 0.0 0.0 2 0 0 0 0 0 0 0 0	Nov 12 @ TB L S 9 4 5 1.0 7.0 3 1 0 0 0 0 0 0 0 0
Dec 15         Hou         L         S         4         3         1         0.0         0.0         3         0 <t< td=""><td>Nov19 @ Jax L S</td></t<>	Nov19 @ Jax L S
Dec 29 @ Hou W S 3 1 2 0.0 0.0 2 0 0 0 0 0 0 0 0	Nov 26 Car W S 3 2 1 0.0 0.0 1 0 0 0 0 0 0 0 0 0 0 0 0 0 0
Totals 9-7 16/16 81 56 25 9.0 53.0 28 4 1 0 0 1 1 2 0 0	Dec 11 @ Mia W p 5 4 1 3.0 22.0 6 3 0 0 0 0 0 0 0 0
Playoffs	Dec 17 Hou L S 6 5 1 0.0 0.0 4 0 0 0 0 0 0 0 0 0 0 0 0 0 0 0
Jan 11 @ Bal W S 5 4 1 1.0 1.0 3 1 0 0 0 0 0 0 0	Dec 31 @ Hou L p 5 3 2 1.0 12.0 3 3 0 0 0 0 0 0 0
Jan 19 @ KC L S 2 1 1 0.0 0.0 2 0 0 0 0 0 0 0 0 0 0 0 0 0 0 0	Jan 7         Jax         W         S         O         O         O.O.         O.O.         Q         O         <
2020 Tennessee Titans  Date Opp W/L P/S Tot Solo Asst Sk - Yds QBP TFL Int-Yds -TD PD FF FR-Yds SpT	2024 Tennessee Titans  Date Opp W/L P/S Tot Solo Asst Sk - Yds QBP TFL Int - Yds -TD PD FF FR - Yds SpT
Sept 14 @ Den W S 4 4 0 0.0 0.0 3 1 0 0 0 0 0 0 0	Sept 8 @ Chi L S 6 3 3 1.0 10.0 3 1 0 0 0 0 0 0 0
Sept 20 Jax W S 5 2 3 0.0 0.0 3 0 1 0 0 2 0 0 0 0 Sept 27 @ Min W S 5 3 2 0.0 0.0 3 0 0 0 0 1 0 0 0 0	Sept 15         NYJ         L         S         3         2         1         2.0         12.0         4         2         0         0         2         0         0         0         0         0           Sept 22         GB         L         S         4         3         1         0.0         0.0         2         0
Oct 13 Buf W S 3 3 0 1.0 10.0 1 1 0 0 0 0 0 0 0	Sept 30 @ Mia W S 5 1 4 1.0 8.0 3 1 0 0 0 0 0 0 0 0
Oct 18 Hou W S 6 5 1 0.5 1.5 2 1 0 0 0 0 0 0 0 0 Oct 25 Pit L S 3 3 0 0.0 0.0 1 1 0 0 0 0 0 0 0 0	Oct 13 Ind L S 7 5 2 0.0 0.0 3 2 0 0 0 0 0 0 0
Nov1 @ Cin L S 5 3 2 0.0 0.0 0 0 0 0 0 1 0 0 0 0 0	Oct 20 @ Buf L S 4 1 3 0.0 0.0 3 1 0 0 0 1 0 0 0 0 Oct 27 @ Det L S 2 0 2 0.0 0.0 0 0 0 0 0 0 0 0 0 0 0
Nov 8 Chi W S 4 3 1 1.0 9.0 4 1 0 0 0 1 0 0 0	Nov 3 NE W S 5 4 1 1.0 4.0 6 2 0 0 0 1 0 0 0
Nov 12 Ind L S 5 4 1 0.0 0.0 0 1 0 0 0 0 0 0 0 0 0 Nov 22 @ Bal W S 7 4 3 1.0 9.0 1 1 0 0 0 0 0 0 0 0	Nov 10 @ LAC L S
Nov 29 @ Ind W S 1 1 0 1.0 9.0 2 1 0 0 0 0 0 0 0	Nov 24 @ Hou
Dec 6         Cle         L         S         3         2         1         0.0         0.0         1         0 <th< td=""><td>Dec 1 @ Was Dec 8 Jax</td></th<>	Dec 1 @ Was Dec 8 Jax
Dec 20 Det W S 4 1 3 0.0 0.0 3 0 0 0 0 0 0 0 0 0	Dec 15 Cin
Dec 27 @ GB L S 8 3 5 0.0 0.0 0 1 0 0 0 0 0 0 0 0 0 0 0 0 0 0	Dec 22 @ Ind
Jan 3 @ Hou W S 4 3 1 1.0 7.0 5 1 0 0 0 0 0 0 0 0 0 0 Totals 11-5 16/16 69 46 23 5.5 45.5 32 10 1 0 0 5 0 0 0 0	Dec 29 @ Jax Jan 4/5 Hou
Playoffs	Totals 2-8 10/10 47 24 23 5.0 34.0 27 9 0 0 0 4 0 0 0 0
Jan 10         Bal         L         S         10         8         2         2.0         0.0         4         1         0         <	

				H	ARO	LD L	ANI	DRY	III'S	NFL	ST	ATIS	TIC	S					
REGU	LAR SEASON	ī		TAC	KLES						INT	ERCE	PTIO	NS		FUN	<b>MBLES</b>	S	
Year	Team	GP	GS	Tot	Solo	Asst	Sk	Yds	QBP	TFL	No	Yds	Lg	TD	PD	FF	FR	Yds	SpT
2018	Tennessee	15	3	46	26	20	4.5	34.0	18	2	0	0	Ō	0	2	1	0	0	4
2019	Tennessee	16	16	81	56	25	9.0	53.0	28	4	1	0	0	0	1	1	2	0	0
2020	Tennessee	16	16	69	46	23	5.5	45.5	32	10	1	0	0	0	5	0	0	0	0
2021	Tennessee	17	17	75	52	23	12.0	80.0	49	14	0	0	0	0	0	1	0	0	0
2022	Tennessee	0	0	0	0	0	0.0	0.0	0	0	0	0	0	0	0	0	0	0	0
2023	Tennessee	17	10	70	45	25	10.5	72.5	48	14	0	0	0	0	0	0	0	0	0
2024	Tennessee	10	10	47	24	23	5.0	34.0	27	9	0	0	0	0	4	0	0	0	0
NFL To	otals	91	72	388	249	139	46.5	319.0	202	53	2	0	0	0	12	3	2	0	4

PLAY	DFFS			TAC	KLES						INT	ERCE	PTIOI	NS		FUN	/IBLE	S	
Year	Team	GP	GS	Tot	Solo	Asst	Sk	Yds	QBP	TFL	No	Yds	Lg	TD	PD	FF	FR	Yds	SpT
2019	Tennessee	3	3	8	6	2	1.0	1.0	8	1	0	0	Ō	0	1	0	0	0	0
2020	Tennessee	1	1	10	8	2	2.0	0.0	4	1	0	0	0	0	0	0	0	0	0
2021	Tennessee	1	1	6	3	3	1.5	11.5	5	1	0	0	0	0	0	0	0	0	0
NFL T	otals	5	5	24	17	7	4.5	12.5	17	3	0	0	0	0	1	0	0	0	0

## Single-Game Highs

Tackles - 9 at Tampa Bay (11/12/23)

Sacks - 3 at Miami (12/11/23)

Quarterback Pressures - 12 vs. Indianapolis (9/26/21)

Interceptions - 1 (Twice, last vs. Jacksonville 9/20/20)

Forced Fumbles - 1 (Three times, last at Indianapolis 10/31/21)

Fumble Recovery - 1 (Twice, last vs. Tampa Bay 10/27/19)

Passes Defensed - 2 (Twice, last vs. N.Y. Jets 9/15/24)

## Playoff Single-Game Highs

Tackles - 10 vs. Baltimore (1/10/21) Sacks - 2 vs. Baltimore (1/10/21)

Quarterback Pressures - 5 vs. Cincinnati (1/22/22)

Passes Defensed - 1 at New England (1/4/20)

## 55 JC LATHAM

TACKLE • 6'6" • 342 LBS

COLLEGE: ALABAMA • ACQUIRED: 1ST ROUND - 2024
NFL EXPERIENCE (NFL/TITANS): ROOKIE • HOMETOWN: OAK CREEK, WIS.
GAMES PLAYED/GAMES STARTED: 10/10 (PLAYOFFS: 0/0)



**PRO:** The Titans selected Alabama's JC Latham with the seventh overall pick in the 2024 NFL Draft. The 6-foot-6-inch, 342-pound offensive lineman brings elite power, playing strength and violent hands to his position. A two-year starter at right tackle, Latham is expected to make the transition to left tackle in the NFL, a position he played in high school. A native of Oak Creek, Wis., Latham ended his Crimson Tide career with 27 consecutive starts at right tackle.

## **CAREER HIGHLIGHTS:**

- Latham became the first Titans rookie to start at left tackle in Week 1 since Michael Roos in 2005.
- In 27 starts at Alabama, Latham allowed only four sacks during his collegiate career while tallying 60 knockdown blocks.

## **TITANS TIDBITS:**

- Latham enrolled at IMG Academy intending to play defensive line, but injuries to three teammates forced him to move to offensive line two weeks before the start of his junior season.
- One of Latham's talents off the field his cooking. He believes 'no one can make your food the way you like it better than you.' His go-to dish is hot honey jerk chicken over rice and mac and cheese.
- Latham's ideal festival lineup would be NBA YoungBoy, Lil Baby and Drake.
- Latham enjoys playing video games in his free time including Madden, NBA 2K and Call of Duty.

## **CAREER TRANSACTIONS:**

• The Oak Creek, Wis., native was selected by the Titans in the first round (seventh overall) of the 2024 NFL Draft.

## **SEASON RECAPS:**

2024 (10/10 - Tennessee): Made his NFL debut at Chicago (9/8/24).

- At Chicago (9/8), started at left tackle in his first career NFL contest and helped open holes for Titans' ball carriers to gain 140 rushing yards on 26 carries with a touchdown. Became the first Titans rookie to start at left tackle in Week 1 since Michael Roos in 2005.
- Against N.Y. Jets (9/15), started at left tackle.
- Against Green Bay (9/22), started at left tackle.
- At Miami (9/30), started at left tackle and cleared the way for Titans' rushers to gain 142 yards on the ground with a pair of rushing scores.
- Against Indianapolis (10/13), started at left tackle and was a member of an offensive front that did not allow a sack on 27 pass attempts.
- At Buffalo (10/20), started at left tackle.
- At Detroit (10/27), started at left tackle and helped open holes for Titans' rushers to gain 158 yards on the ground.
- Against New England (11/3), started at left tackle and helped pave the way for Titans' ball carriers to amass 167 yards on the ground.
- At L.A. Chargers (11/10), started at left tackle. Recovered a Will Levis fumble and rumbled for nine yards in the fourth quarter.
- Against Minnesota (11/17), started at left tackle. Started for the 10th consecutive game, becoming the franchise's seventh rookie offensive lineman since 1980 to log starts in each of the team's first 10 contests.

## COLLEGE

• Latham played in 41 games with 27 consecutive starts at right tackle for Alabama over three seasons (2021-23). He was selected as a second-team All-American his junior season as well as All-SEC first team. Began his collegiate career as a key reserve before earning the starting right

tackle role.

AS A JUNIOR (2023), selected as a second team All-American and All-SEC first team after starting all 13 games at right tackle. He recorded 41 knockdown blocks across 813 snaps for an average of 3.2 per contest. Allowed just two sacks in 408 pass sets. Was selected as the SEC Offensive Lineman of the Week following his play against Arkansas which saw him open holes for 177 rushing yards and 238 yards through the air, while not allowing a single sack, pressure or quarterback hit.

**AS A SOPHOMORE (2022),** started all 13 games at right tackle and recorded 29 knockdown blocks on the year. Was part of a line that blocked for the No. 4 scoring offensive (41.1 ppg), No. 11 total offense (477.1 ypg), No. 19 passing offense (281.6 ypg) and the No. 36 rushing attack (195.5 ypg).

**AS A TRUE FRESHMAN (2021),** appeared in 14 games as a key reserve for the Alabama offensive front as a right guard. Saw significant action on the Crimson Tide's PAT and field goal units on special teams.

• Graduated with a degree in communications for the University of Alabama in 2024.

- Finished his high school career as the nation's top-ranked offensive lineman by all major outlets. Was a unanimous five-star prospect, the nation's No. 2 prospect overall and the No. 1 offensive lineman on the 247Composite.Garnered offers from nearly every major program including Louisiana State, Notre Dame, Ohio State and Wisconsin before committing to Alabama.
- Began his high school career at Catholic Memorial (Oak Creak, Wis.) where he was primarily a defensive lineman, helping the Crusaders to a 13-1 record and the Wisconsin Division 2 state championship as a sophomore.
- Started practicing on the offensive line during the playoff run and got his first game action at offensive tackle during a historic come from behind win in the title game after trailing 24-0 in the second half.
- Transferred to IMG Academy for his final two years of high school where he earned the starting job at left tackle his junior year. As a senior, he was named first team All-State and Under Armour All-American.
- Follow Latham on X at @TKJaayy, on Instagram at @t.k.jay and on Tiktok at @tkjaayyy.
- Born Jerome C. Latham on Feb. 8, 2003 in Meridian, Miss.

## **JC LATHAM'S COLLEGE STATISTICS**

REGU	LAR SEASON			
Year	Team	GP	GS	
2021	Alabama	14	0	
2022	Alabama	13	13	
2023	Alabama	14	14	
Collec	e Totals	41	27	

Starts Breakdown:

2022 - RT 13; 2023 - RT 14

## **JC LATHAM'S NFL STATISTICS**

_	_				_			
R	F	ഭ	и	ΙΔ	R	SE	Δς	ON

Year	Team	GP	GS	
2024	Tennessee	10	10	
NFI T	otals	10	10	

## Starts Breakdown:

2024 - LT 10

## **Additional Statistics:**

Fumble Recoveries - 1 (2024)

## **62 COREY LEVIN**

CENTER/GUARD • 6'4" • 307 LBS

COLLEGE: CHATTANOOGA • ACQUIRED: FREE AGENT - 2021 NFL EXPERIENCE (NFL/TITANS): 6/6 • HOMETOWN: DACULA, GA. GAMES PLAYED/GAMES STARTED: 64/4 (PLAYOFFS: 1/0)



**PRO:** The Titans originally selected Corey Levin in the sixth round (217th overall) of the 2017 NFL Draft. He re-joined the Titans in 2021 after being claimed off waivers from the N.Y. Jets. The 6-foot-4-inch, 307-pounder has the versatility to play along the offensive line at both guard and center. A native of Dacula, Ga., Levin has appeared in 61 games for the Titans and also spent time with the Denver Broncos, Chicago Bears and New England Patriots.

## **CAREER HIGHLIGHTS:**

• In 2022, Levin appeared in all 17 games for the first time in his career and started the final three contests at center.

## **TITANS TIDBITS:**

- Levin is the first member of his immediate family to graduate from college.
- A multi-sport athlete in high school, Levin also competed in baseball as a pitcher and third baseman.
- A four-year starter at Chattanooga, Levin first began playing football at age five.

## CAREER TRANSACTIONS:

- The Dacula, Ga., native was selected by the Titans in the sixth round (217th overall) of the 2017 NFL Draft.
- Waived by the Titans on Aug. 31, 2019.
- Claimed off waivers by the Denver Broncos on Sept. 1, 2019.
- Waived by the Broncos on Sept. 14, 2019 and signed to the team's practice squad three days later.
- Signed by the Chicago Bears to their active roster from the Broncos' practice squad on Nov. 30, 2019.
- Released by the Bears on Sept. 3, 2020.
- Signed by the New England Patriots to their practice squad on Sept. 9, 2020.
- Released by the Patriots from their practice squad on Sept. 11, 2020.
- Signed by the N.Y. Jets as a free agent on April 8, 2021.
- · Released by the Jets on Aug. 30, 2021.
- Claimed off waivers by the Titans on Sept. 1, 2021.
- Released by the Titans on Sept. 6, 2021 and signed to the team's practice squad two days later.
- Signed by the Titans to their active roster from the practice squad on Oct. 8, 2021.
- Released by the Titans on March 21, 2022.
- Signed by the Titans as a free agent on March 22, 2022.
- · Signed by the Titans as a free agent on April 1, 2023.
- Released by the Titans on Aug. 30, 2023 and resigned by the team a day later.
- Signed by the Titans as a free agent on July 25, 2024.
- Released by the Titans on Aug. 27, 2024 and signed to the team's practice squad a day later.
- Activated from the practice squad to the active roster standard elevation on Nov. 2, 2024.
- Activated from the practice squad to the active roster standard elevation on Nov. 9, 2024.
- Signed by the Titans to their active roster from the practice squad on Nov. 16, 2024.

## **SEASON RECAPS:**

2024 (3/0 - Tennessee): Spent the first seven games of the season on

the team's practice squad.

- Against New England (11/3), saw signicant action as a reserve at center after Lloyd Cushenberry III left the game with an injury in the third quarter and helped pave the way for Titans' ball carriers to amass 167 yards on the ground.
- At L.A. Chargers (11/10), saw limited action as a reserve on special teams
- Against Minnesota (11/17), played as a reserve on special teams.

**2023 (16/0 - Tennessee):** Saw action as a reserve in 16 games. Did not play in the regular season opener.

- In London, against Baltimore (10/15), played as a reserve on special teams in his 50th career regular season game.
- At Pittsburgh (11/2), saw limited action as a reserve at left guard after Peter Skoronski left the game with an injury in the second quarter.
- Against Seattle (12/24), played as a reserve on special teams and registered a fair catch on kickoff return.
- At Houston (12/31), saw action as a reserve on special teams.
- Against Jacksonville (1/7), played as a reserve on special teams.

**2022 (17/3 - Tennessee):** Saw action in all 17 games while starting the final three contests at center.

- At Buffalo (9/19), saw significant action as a reserve at center in the second half.
- At L.A. Chargers (12/18), saw action as a reserve at right guard after Nate Davis left the game with an injury.
- Against Houston (12/24), started at center for the first time in his career and blocked for Derrick Henry to rush for 126 yards on 23 carries with a touchdown.
- Against Dallas (12/29), started at center.
- At Jacksonville (1/7), started at center and helped open holes for Derrick Henry to amass 109 rushing yards.

2021 (12/0, 1/0 - Tennessee): Saw action as a reserve in 12 games. Spent the first four weeks of the season on the team's practice squad. Dressed but did not play in one game. Played as a reserve in the postseason contest.

- At Jacksonville (10/10), entered the game at left guard in the third quarter after Rodger Saffold left the contest with an injury.
- Against Houston (11/21), saw limited action as a reserve on special teams and one snap as an extra tight end.
- At New England (11/28), played as a reserve at center for the final series.
- Against Cincinnati (1/22), made his postseason debut as a reserve on special teams.

2020 (0/0 - New England): Spent two days on the Patriots' practice squad.

**2019 (0/0 - Denver; 0/0 - Chicago):** Was inactive for the regular season opener with the Broncos and then spent the next 10 weeks on the team's practice squad. Signed by the Bears to their active roster from the Broncos' practice squad. Was inactive for three contests and did not play in the regular season finale for the Bears.

**2018 (16/1 - Tennessee):** Played in all 16 games with a start at left guard. Saw action in his first career NFL game at Miami (9/9/18). Made his first career NFL start at L.A. Chargers in London (10/21/18).

• At Miami (9/9), made his NFL debut as a reserve on special teams.

- At Jacksonville (9/23), saw action as a reserve for two snaps at left guard when Quinton Spain left the game briefly.
- Against Baltimore (10/14), entered the game as a reserve at left guard after Quinton Spain left the contest in the third guarter with an injury.
- At Los Angeles Chargers in London (10/21), made his first career NFL start at left guard and helped block for Titans' ball carriers to gain 164 yards on the ground.
- Against N.Y. Jets (12/2), entered the game at the start of the third quarter at center.
- Against Jacksonville (12/6), played limited snaps as a reserve at center.
- Against Washington (12/22), played limited snaps as an extra offensive lineman and on special teams.
- Against Indianapolis (12/30), entered the game late in the fourth quarter at left guard after Quinton Spain left the contest with an injury.

**2017 (0/0, 0/0 - Tennessee):** Did not play in two games and was inactive for 14 contests. Was inactive for both postseason games.

- Against Baltimore (11/5), suited up but did not play.
- Against Cincinnati (11/12), did not play.

## COLLEGE:

- In four seasons at Chattanooga (2013-16), Levin appeared in 52 career games with 51 starts, 45 of which were consecutive. A three-year starter on the offensive line, Levin proved his versatility making starts at left guard and at both left and right tackle. Three of Chattanooga's top five rushing totals in school history came with Levin starting on the offensive line, and he is one of only five three-time All-Americans in school history.
- As a senior (2016), started all 13 games with 12 coming at left guard and one at right tackle. Named first-team All-American by the American Football Coaches Association and earned second-team All-American honors from the Associated Press. Also named first team All-SoCon by the league's coaches and media for the second consecutive year.
- As a junior (2015), started all 13 games with seven starts at left tackle and six at left guard. Named first-team All-American by the AFCA and second-team All-American by the Associated Press. Earned the Jacobs Blocking Award for the second consecutive year and became the first player in Chattanooga history to win that honor twice.

CODEV LEVING NEL STATISTICS

- As a sophomore (2014), started all 14 games with three starts at left tackle and 11 at left guard. Earned the Jacobs Blocking Award given to the top offensive lineman in the Southern Conference and was the first Moc to win the award since 1983. Named first-team All-SoCon by the league's coaches and media and earned third-team All-American honors by Sports Network.
- As a redshirt freshman (2013), appeared in all 12 games with 11 starts at left tackle. Named to the Southern Conference All-Freshman Team as well as the College Sports Journal FCS National All-Freshman Second Team.
- As a freshman (2012), redshirted.
- Graduated from Chattanooga in December 2016 with a degree in exercise science.

- Attended Dacula (Ga.) High School where he was named team captain and made the Gwinnett County All-Star team.
- · Son of Grant and Linda Levin.
- Has three older sisters, Jennifer, Heather and Tiffany.
- His late father, Grant, played golf at Florida International.
- List of favorites: (TV shows) "Shameless" and "True Detective: Season 1"; (movie) "Varsity Blues"; (musician) Travis Scott; (athlete as a child) Ed Reed; and (food) pizza.
- Follow Levin on Twitter and Instagram at @Coreylevin62.
- Born Corey Michael Levin on Aug. 12, 1994 in Dacula, Ga.

	COREY LEV	IN'S	NFL S	TATISTICS	•
REGU	LAR SEASON				
Year	Team	GP	GS		
2017	Tennessee	0	0		
2018	Tennessee	16	1		
2019	DEN/CHI	0	0		
2020	New England	Prac	Squad		
2021	Tennessee	12	0		
2022	Tennessee	17	3		
2023	Tennessee	16	0		
2024	Tennessee	3	0	-	
NFL T	otals	64	4		
PLAY	OFFS				
Year	Team	GP	GS		
2017	Tennessee	0	0		
2021	Tennessee	1	0	-	
NFL T	otals	1	0		
	<u>Breakdown:</u> LG 1; 2022 - C 3				
	onal Career Stat Tackles - 1 (2018)		22)		

# B WILL LEVIS

QUARTERBACK • 6'4" • 229 LBS
COLLEGE: KENTUCKY • ACQUIRED: 2ND ROUND - 2023
NFL EXPERIENCE (NFL/TITANS): 2/2 • HOMETOWN: MADISON, CONN.
GAMES PLAYED/GAMES STARTED: 16/16 (PLAYOFFS: 0/0)





CAPTAIN: 2024

PRO: The Titans selected Will Levis in the second round (33rd overall) of the 2023 NFL Draft. The 6-foot-4-inch, 229-pounder is a strongarmed signal caller that displays leadership under center, accuracy from the pocket and grit as a runner. As a rookie in 2023, Levis took the quarteback reigns midway through the season, starting nine games and throwing for 1,808 yards with eight touchdowns for a 84.2 passer rating. A native of Madison, Conn., he spent two seasons at Kentucky, after transferring from Penn State. During his two seasons as the Wildcats' starting signal caller, he directed the program to 17 victories and a pair of bowl appearances. He was the fourth quarterback drafted in 2023 after the Titans traded up in the second round to select him.

### **CAREER HIGHLIGHTS:**

- In his debut season in 2023, Levis recorded starts in all nine games in which he appeared and his passing totals included 255 attempts, 149 completions, 1,808 yards with eight touchdowns. His 84.2 passer rating was the second best in franchise history by a rookie quarterback, and the number also ranked first in NFL history among second-round quarterbacks in their rookie season (minimum 200 attempts).
- Levis made his first career NFL start against Atlanta (10/29/23) and completed 19 of 29 passes for 238 yards with four touchdowns for a 130.5 passer rating. He became the third player in NFL history to record four touchdown passes in his NFL debut, joining Minnesota's Fran Tarkenton and the Titans' Marcus Mariota. His passer rating of 130.5 was the best in franchise history among qualifying players (minimum 20 attempts) in the first start of a rookie season.
- Levis engineered his first career NFL game-winning drive at Miami (12/11/23), by completing 23 of 38 passes for 327 yards with a touchdown. He got the Titans to within one score with a three-yard touchdown toss to DeAndre Hopkins in the fourth quarter and made it a six-point game at 27-21 with a two-point conversion pass to Nick Westbrook-Ikhine in the corner of the end zone in the fourth quarter. Levis then kickstarted the Titans' game-winning touchdown drive with a 36-yard connection to Hopkins late in the final stanza. In the process, Levis became the first NFL rookie quarterback to pass for 300 or more yards on Monday Night Football.
- Levis finished his career with a 17-7 record as a starter at Kentucky, tying Terry Wilson for the second-most quarterback wins since 1993.

## **TITANS TIDBITS:**

- Levis comes from a family of athletes. His great grandfather, Alva Kelley, was an All-America football player at Cornell University and won a National Championship in 1939. His mother, Beth Kelley Levis, was a two-time All-America soccer player at Yale and has been inducted into the Connecticut Girls' Soccer Association Hall of Fame. His father, Mike, was a tight end at Denison University. His uncle, David Kelley, also was an Academic All-America football player at Yale.
- Levis has used his platform to make a difference in the community. He set up a Cameo campaign to raise money for flood victims in eastern Kentucky in 2022 and organized an autograph signing with fellow teammates to gather funds for tornado victims in western Kentucky in 2021. He has also volunteered with Amachi, an organization that aims to assist children affected by incarceration.
- The best advice Levis has ever received is "never give up." His grandfather used to end every sentence he ever had with him with those words and it took him a while to realize how meaningful they are, but he

now uses it as his personal mantra. It is the impetus behind the tattoo on his arm "2nd Chronicles 15:7." The verse says, "But as for you, stay strong and do not give up, for your effort will be rewarded."

- Levis hosted QBMotion for a LAUNCH Series camp, May 10-11 2024, at Lipscomb Academy in Nashville.
- Levis was a special guest at Special Olympics of Tennessee's Summer Games Opening Ceremonies in 2024. He shook hands, took photos, signed autographs and had conversations with a majority of the athletes participating in the games.

### **CAREER TRANSACTIONS:**

• The Madison, Conn., native was selected by the Titans in the second round (33rd overall) of the 2023 NFL Draft.

## **SEASON RECAPS:**

2024 (7/7): Established a new career-high with a 78.3 completion percentage at L.A. Chargers (11/10/24). Has led the team in rushing yards once in 2024 (vs. MIN). Selected as a team captain by his teammates.

- At Chicago (9/8), started at quarterback and completed 19 of 32 passes for 127 yards with a touchdown and two interceptions. Rushed four times for a then career-best 36 yards. Extended the Titans' second touchdown drive with a pair of conversions: a 22-yard strike to Calvin Ridley on third-and-15 and a three-yard pass to Tyler Boyd on fourth-and-three in the second quarter. Gave the Titans a 17-0 advantage with a 17-yard touchdown pass to Chig Okonkwo in the second stanza.
- Against N.Y. Jets (9/15), connected on 19 of 28 passes for 192 yards with a touchdown and an interception. Rushed four times for a then career-high 38 yards. Kept the Titans' opening touchdown drive alive with a 15-yard connection to Calvin Ridley on third-and-five in the opening quarter. Extended the Titans' second scoring drive with a 22-yard toss to Tony Pollard on third-and-three just before halftime. Converted a third-and-one with a 21-yard scramble during the Titans' scoring drive in the third stanza. Evened the score at 17-17 with a 40-yard touchdown bomb to Ridley down the right sideline in the third quarter.
- Against Green Bay (9/22), completed 26 of 34 passes for 260 yards with two touchdowns and two interceptions for a 92.8 passer rating. His 76.5 completion percentage established a new career high (minimum of 20 pass attempts). Rushed three times for 12 yards. Extended the Titans' opening touchdown drive with a pair of third-down conversions: a 20-yard strike to Tyler Boyd on third-and-nine and a seven-yard toss to Josh Whyle on third-and-three in the opening stanza. Evened the score at 7-7 with a one-yard touchdown pass to Nick Vannett in the back of the end zone in the first quarter. Kept the Titans second touchdown drive alive with a one-yard sneak on third-and-one in the third stanza. Cut the lead to 27-14 with an 11-yard touchdown pass to DeAndre Hopkins in the third quarter.
- At Miami (9/30), started at quarterback and completed three of four passes for 25 yards with an interception before leaving the game with an injury after the second series in the first quarter. Rushed twice for five vards.
- Against Indianapolis (10/13), started at quarterback and connected on 16 of 27 passes for 95 yards with a touchdown and an interception.
   Rushed three times for 15 yards. Evened the score at 7-7 with a nineyard touchdown strike to Nick Westbrook-Ikhine in the first quarter. Kept the Titans' second touchdown drive alive with a pair of conversions: a five-yard toss to Chig Okonkwo on third-and-four and a 10-yard pass to

Treylon Burks on fourth-and-one in the third guarter.

- At Buffalo (10/20), was inactive.
- At Detroit (10/27), was inactive.
- Against New England (11/3), was inactive.
- At L.A. Chargers (11/10), completed 18 of 23 passes for 175 yards with two touchdowns for a 127.4 passer rating. Rushed five times for a career-best 41 yards. His 127.4 passer rating ranked second in his career in a game with at least 20 attempts. Established a career high with a 78.3 completion percentage. Gave the Titans a 7-3 lead with a 42-yard touchdown strike to Calvin Ridley in the opening quarter. Extended the Titans' second scoring drive with a five-yard run on third-and-two in the third quarter. Kept the Titans' final touchdown drive alive with a 19-yard toss to Bryce Oliver on third-and-six in the final stanza. Connected with Ridley for a 15-yard touchdown pass late in the fourth quarter.
- Against Minnesota (11/17), connected on 17 of 31 passes for a season-best 295 yards with a career-long 98-yard touchdown and an interception. Set a career high with an average of 9.52 yards per pass attempt. Rushed seven times for a team-high 18 yards. Extended the Titans' opening scoring drive with a pair of conversions: a three-yard run on third-and-two and a 21-yard hookup with Calvin Ridley on third-and-nine in the opening quarter. Found a streaking Nick Westbrook-Ikhine down the right sideline for a 98-yard touchdown pass midway through the third quarter. It tied for the longest pass in franchise history, matching Jacky Lee's 98-yard touchdown pass to Willard Dewveall against San Diego on Nov. 25, 1962. Kept the Titans' final scoring drive alive with a 33-yard connection to Bryce Oliver on third-and-11 on the last play of the third quarter.

**2023 (9/9):** Started nine games at quarterback as a rookie and completed 149 of 255 passes for 1,808 yards with eight touchdowns and four interceptions for a 84.2 passer rating. Rushed 25 times for 57 yards with a touchdown. Was inactive for eight contests, including the first six games of the season. Has registered one career game with at least 300 passing yards (at MIA). Has engineered one career game-winning drive (at MIA), defined as when the team trailed or was tied in the fourth quarter or overtime. Made his NFL debut and first career start against Atlanta (10/29/23).

- At New Orleans (9/10), was inactive as the third quarterback.
- Against L.A. Chargers (9/17), was inactive as the third quarterback.
- At Cleveland (9/24), was inactive as the third quarterback.
- Against Cincinnati (10/1), was inactive as the third quarterback.
- At Indianapolis (10/8), was inactive as the third quarterback.
- In London, against Baltimore (10/15), was inactive as the third quarterback.
- Against Atlanta (10/29), made his first career NFL start and completed 19 of 29 passes for 238 yards with four touchdowns for a 130.5 passer rating. His passer rating of 130.5 was the best in franchise history among qualifying players (minimum 20 attempts) in the first start of a rookie season. Became the third player in NFL history to record four touchdown passes in his NFL debut, joining Minnesota's Fran Tarkenton and the Titans' Marcus Mariota. Rushed seven times for 11 yards. Extended the Titans' opening touchdown drive with a five-yard toss to Derrick Henry on third-and-one in the first quarter. Gave the Titans a 7-3 lead with his first career touchdown pass, a 47-yard bomb to DeAndre Hopkins, late in the first quarter. Kept the Titans' second touchdown drive alive with a four-yard pass to Chig Okonkwo on third-and-one in the second stanza. Found Hopkins across the middle for a 16-yard touchdown pass and a 14-3 lead in the second quarter. Increased the Titans lead to 21-9 with a 61-yard strike to Hopkins late in the third quarter. Kept the Titans' final touchdown drive alive with a 10-yard toss to Okonkwo on third-and-four in the final stanza. Fired his fourth touchdown of the day, a 33-yard deep shot to Nick Westbrook-Ikhine, to give the Titans a 28-16 advantage in the fourth quarter.
- At Pittsburgh (11/2), made his first career road NFL start and completed 22 of 39 passes for 262 yards with an interception. Rushed once for two yards. Extended the Titans' touchdown drive with a pair of third-down conversions: a 23-yard pass to Nick Westbrook-Ikhine on third-and-13 and a five-yard connection to DeAndre Hopkins on third-and-three in the second quarter. In the final minute of the first half, recorded completions of 24 and 21 yards to Kyle Philips on consecutive plays to help set up a field goal.
- At Jacksonville (11/19), completed 13 of 17 passes for 158 yards with two touchdowns for a 143.8 passer rating. Got the Titans on the scoreboard with a 43-yard touchdown toss to DeAndre Hopkins on the

- final play of the third quarter. Set up the Titans second touchdown with a 49-yard deep ball to Chris Moore in the final stanza. Found Jeffery Simmons for a two-yard touchdown pass in the fourth quarter.
- Against Carolina (11/26), completed 18 of 28 passes for 185 yards in the victory. Extended the Titans' opening touchdown drive with a 12-yard pass to Chris Moore on third-and-three in the first quarter. Helped set up the Titans' first touchdown with a 25-yard connection to Chig Okonkwo down to the Panthers' one-yard line. Set up the Titans' field goal just before halftime with an 18-yard strike to Nick Westbrook-Ikhine on third-and-one with less than 10 seconds remaining in the second stanza.
- Against Indianapolis (12/3), connected on 16 of 33 passes for 224 yards with a touchdown. Rushed twice for five yards with a first down. Set up the Titans first touchdown of the afternoon with a 39-yard pass to Chig Okonkwo in the opening quarter. Had the presence of mind to run down field and pounce on his own fumble after a strip-sack in the opening quarter. Extended the Titans' second scoring drive with a 12-yard toss to Chris Moore on third-and-nine in the first stanza. Extended the Titans' final touchdown drive with a seven-yard pass to Tyjae Spears on third-and-six in the fourth quarter. Evened the score at 25-25 with a three-yard touchdown strike to DeAndre Hopkins in the fourth stanza.
- At Miami (12/11), completed 23 of 38 passes for 327 yards with a touchdown and an interception. Became the first NFL rookie quarterback to pass for 300 or more yards on Monday Night Football. Became the franchise's first rookie starting quarterback to win a primetime game since the 1970 AFL-NFL merger. Rushed four times for 15 yards. Extended the Titans' opening touchdown drive with a 10-yard pass to Tyjae Spears on third-and-seven in the second quarter. Set up the Titans field goal just before halftime with a 45-yard bomb to DeAndre Hopkins down to the Miami 10-yard line late in the second quarter. Kept the Titans' thirdquarter scoring drive alive with a 30-yard toss to Tyjae Spears on thirdand-six in the third stanza. Converted a third-and-four with a seven-yard pass to Chig Okonkwo during a Titans' touchdown drive in the fourth quarter. Got the Titans to within one score with a three-vard touchdown toss to DeAndre Hopkins in the fourth quarter. Made it a six-point game at 27-21 with a two-point conversion pass to Nick Westbrook-Ikhine in the corner of the end zone in the fourth guarter. Kickstarted the Titans' game-winning touchdown drive with a 36-yard connection to Hopkins late in the final stanza.

## COLLEGE:

- Played two seasons at Kentucky after spending his first three collegiate seasons at Penn State. In four total seasons on the field, he appeared in 39 games with 26 starts, completing 479 of 738 passes for 5,876 yards with 46 passing touchdowns. Totaled 312 rushes for 742 yards with 17 rushing scores. Levis finished his career with a 17-7 record as a starter at Kentucky, tying Terry Wilson for the second-most quarterback wins since 1993. Accounted for 54 total touchdowns at Kentucky (43 passing and 11 rushing) and tallied 5,233 passing yards for the Wildcats, finishing sixth on the program's all-time list. Levis, a two-time team captain for the Wildcats, notched six 300-yard passing games at Kentucky, the fourth-most in school history.
- As a senior (2022), started 11 games at quarterback and connected on 185 of 283 passes for 2,406 yards with 19 passing scores, while ranking fourth in the SEC in pass efficiency (151.9). Finished fifth in the SEC with 19 passing scores.
- As a junior (2021), transferred from Penn State to Kentucky and was elected a team captain for his initial campaign with the Wildcats. Started in all 13 games and helped lead UK to 10 wins for the fourth time in school history. Totaled 3,203 yards total offense, the seventh player in school history to reach 3,000 yards of total offense in a season. Completed 233 of 353 passes for 2,826 yards and 24 passing scores. Registered 107 rushes for 376 yards and a team-high tying nine rushing touchdowns. Ranked in the top 10 in several statistical categories in the SEC, including fourth in offense touchdowns (33), fifth in pass completions (233) and sixth in total offensive yards (3,203), total passing yards (2,827), pass attempts (353) and passing touchdowns (24).
- As a sophomore (2020), played in eight games with one start at quarterback for Penn State and connected on 33 of 55 passes for 421 yards with a score. Rushed 82 times for 260 yards with three touchdowns. At Michigan (11/28), rushed for 25 yards on six carries with a two-yard rushing touchdown, helping the Nittany Lions win 27-17 in "The Big House."
- As a redshirt freshman (2019), appeared in seven games with one start at quarterback for Penn State. Completed 28 of 47 passes for 223 yards

with two touchdowns and two interceptions. Totaled 213 rushing yards on 51 carries with three scores.

- As a freshman (2018), redshirted at Penn State.
- Graduated in May of 2021 from Penn State's Smeal College of Business in three years with a degree in finance. Graduated with a master's degree in finance from Kentucky's Gatton School of Business and Economics in December of 2022.

## PERSONAL:

- Was a three-year letter winner at Xavier (Middletown, Conn.) High School.
- As a senior captain (2017), earned second-team Walter Camp All-Connecticut honors after breaking Xavier's records for passing yards (2,793), passing touchdowns (27) and completions in a season.
- Named the Hartford Courant's Offensive Player of the Year and an All-Courant first-team selection.
- As a junior (2016), registered 1,972 passing yards with 19 passing touchdowns and six rushing touchdowns.
- Carried a 4.0 grade-point average during his prep career, winning the

Brother Celestine Academic Award, while also being chosen as an All-SCC Tier 1 academic athlete in 2017.

- Member of the National Honor Society and was a Ryken Scholar.
- Also lettered in baseball at Xavier.
- Son of Beth and Michael Levis and has three younger sisters: Kelley, Jilllian and Claire.
- Follow Levis on X, Instagram and TikTok at @will\_levis.
- Born Will Donovan Levis on June 27, 1999 in Newton, Mass.

								WI	LL I	LEV	/IS'	GA	ME	-BY	-GAI	ИΕ						
2023 Ten	nesse	e Titans	;				P	ASSING									RI	JSHING			COMBINE	D RUSH + PASS
Date		Орр	W/L	P/S	Att	Cmp	Pct	Yds Y	/ds/Att	TD	Int	Lg	Sk	Lst	Rating	Att	Yds	Avg	Lg	TD	Yards	Touchdowns
Sept 10	@	NO	L	IA								-			-			-				
Sept 17		LAC	W	IA																		
Sept 24	@	Cle	L	IA																		
Oct 1		Cin	W	IA																		
Oct 8	@	Ind	L	IA																		
Oct 15		Bal	L	IA																		
Oct 29		Atl	W	S	29	19	65.5	238	8.2	4	0	61t	2	12	130.5	7	11	1.6	5	0	249	47, 16, 61, 33
Nov 2	@	Pit	L	S	39	22	56.4	262	6.7	0	1	29	4	27	66.4	1	2	2.0	2	0	264	
Nov 12	@	TB	L	S	39	19	48.7	199	5.1	0	1	29	4	32	53.3	0	0	-	0	0	199	
Nov 19	@	Jax	L	S	17	13	76.5	158	9.3	2	0	49	2	15	143.8	4	2	0.5	4	0	160	43, 2
Nov 26		Car	W	S	28	18	64.3	185	6.6	0	0	25	1	1	83.2	3	-3	-1.0	-1	0	182	
Dec 3		Ind	L	S	33	16	48.5	224	6.8	1	0	39	6	20	80.9	2	5	2.5	6	0	229	3
Dec 11	@	Mia	W	S	38	23	60.5	327	8.6	1	1	45	1	7	86.2	4	15	3.8	11	0	342	3
Dec 17		Hou	L	S	26	17	65.4	199	7.7	0	1	37	7	61	72.4	4	25	6.3	11	1	224	1r
Dec 24		Sea	L	IA																		
Dec 31	@	Hou	L	S	6	2	33.3	16	2.7	0	0	12	1	10	42.4	0	0	-	0	0	16	
Jan 7		Jax	W	IA																		
Totals			6-11	9/9	255	149	58.4	1,808	7.1	8	4	61t	28	185	84.2	25	57	2.3	11	1	1,865	
2024 Ten	nesse	e Titans					Р	ASSING									RI	JSHING			COMBINE	D RUSH + PASS
Date		Орр	W/L	P/S	Att	Cmp	Pct		/ds/Att	TD	Int	Lg	Sk	Lst	Rating	Att	Yds	Avg	Lg	TD	Yards	Touchdowns
Sept 8	@	Chi	L	S	32	19	59.4	127	4.0	1	2	22	3	23	52.5	4	36	9.0	15	0	163	17
Sept 15		NYJ	L	S	28	19	67.9	192	6.9	1	1	40t	4	22	84.2	4	38	9.5	21	0	230	40
Sept 22		GB	L	S	34	26	76.5	260	7.6	2	2	29	8	56	92.8	3	12	4.0	8	0	272	1, 11
Sept 30	@	Mia	W	S	4	3	75.0	25	6.3	0	1	16	0	0	51.0	2	5	2.5	3	0	30	
Oct 13		Ind	L	S	27	16	59.3	95	3.5	1	1	23	0	0	63.0	3	15	5.0	7	0	110	9
Oct 20	@	Buf	L	IA																		
Oct 27	@	Det	L	IA																		
Nov 3		NE	W	IA																		
Nov 10	@	LAC	L	S	23	18	78.3	175	7.6	2	0	41t	7	18	127.4	5	41	8.2	12	0	216	41, 15
Nov 17		Min	L	S	31	17	54.8	295	9.5	1	1	98t	5	34	84.7	7	18	2.6	10	0	313	98
Nov 24	@	Hou																				
Dec 1	@	Was																				
Dec 8		Jax																				
Dec 15		Cin																				
Dec 22	@	Ind																				
Dec 29	@	Jax																				
		Hou																				
Jan 4/5		Hou																				

### WILL LEVIS' NFL STATISTICS **REGULAR SEASON PASSING RUSHING** Year Team GP/GS Att Cmp Pct Yds Yd/Att INT Sk Yds Rat TD TD Lg Att Yds Avg 2023 TEN 9/9 255 149 58.4 1,808 7.1 8 4 61t 28 185 84.2 25 57 2.3 11 1 2024 TEN 7/7 179 118 65.9 1,169 6.5 8 8 98t 27 153 80.5 28 165 5.9 21 0 **NFL Totals** 16/16 434 267 61.5 2,977 6.9 16 12 98t 55 338 82.7 53 222 4.2 21 1

Regular Season Career record as starter: 4-12 (.250)

## Single-Game Highs

Attempts - 39 (Twice, last at Tampa Bay 11/12/23)

Completions - 26 vs. Green Bay (9/22/24)

Passing Yards - 327 at Miami (12/11/23)

Touchdown Passes - 4 vs. Atlanta (10/29/23)

Long Completion - 98t vs. Minnesota (11/17/24)

Completion Percentage - 78.3 at L.A. Chargers (11/10/24)

Rushes - 7 vs. Atlanta (10/29/23)

Rushing Yards - 41 at L.A. Chargers (11/10/24)

Long Rush - 21 vs. N.Y. Jets (9/15/24)

Rushing Touchdowns - 1 vs. Houston (12/17/23)

## **Additional Statistics**

Fumble Recoveries - 2 (2023), 1 (2024)

## 97 JAMES LYNCH

DEFENSIVE LINEMAN • 6'4" • 295 LBS
COLLEGE: BAYLOR • ACQUIRED: FREE AGENT - 2024
NFL EXPERIENCE (NFL/TITANS): 4/1 • HOMETOWN: ROUND ROCK, TEXAS
GAMES PLAYED/GAMES STARTED: 47/3 (PLAYOFFS: 1/0)



PRO: The Titans signed James Lynch to the team's practice squad prior to the start of the 2024 season to bring depth to the defensive line. The 6-foot-4-inch, 295-pounder originally entered the league as a fourth-round draft pick of the Minnesota Vikings in 2020. He played in 37 games with three starts during his first three seasons in Minnesota (2020-22), totaling 53 tackles, four tackles for loss and two sacks. The Baylor product missed the entire 2023 campaign after suffering a season-ending during training camp.

## **TITANS TIDBITS:**

- While participating in the 2020 NFL Combine, Lynch partnered with Uplifting Athletes to raise money for the rare disease community.
- Lynch's middle name, Husker, was given to him by his father Tim who played linebacker at Nebraska.

## **CAREER TRANSACTIONS:**

- The Round Rock, Texas, native was selected by the Minnesota Vikings in the fourth round (130th overall) of the 2020 NFL Draft.
- Released by the Vikings on Aug. 27, 2024.
- Signed by the Titans to their practice squad on Aug. 29, 2024.
- Activated from the practice squad to the active roster standard elevation on Sept. 7, 2024.
- Signed by the Titans to the active roster from the practice squad on Sept. 11, 2024.

## **SEASON RECAPS:**

## 2024 (10/0 - Tennessee):

- At Chicago (9/8), made his Titans debut as a reserve on the defensive front and posted a quarterback pressure.
- Against N.Y. Jets (9/15), played as a reserve on the defensive front and collected a quarterback pressure.
- Against Green Bay (9/22), saw action as a reserve at defensive end.
- At Miami (9/30), played as a reserve at defensive end and totaled four tackles. Combined with Kenneth Murray Jr. to stop Jaylen Wright for no gain on a rush off right end late in the third quarter. Halted a Miami drive by teaming with Ernest Jones IV to stuff De'Von Achane for a one-yard loss on a fourth-and-one rush off right tackle in the final stanza.
- Against Indianapolis (10/13), saw limited action as a reserve on the defensive front.
- At Buffalo (10/20), played as a reserve on the defensive line and recorded two tackles, including a stop for loss. Dropped James Cook for a four-yard loss on a rush off left tackle late in the third quarter.
- At Detroit (10/27), saw action as a reserve on the defensive line.
- Against New England (11/3), played as a reserve on the defensive front and totaled a tackle, a quarterback pressure and a pass defensed. Batted down a pass intended for Kayshon Boutte in the second stanza.
- At L.A. Chargers (11/10), played as a reserve on the defensive front.
- Against Minnesota (11/17), saw action as a reserve on the defensive line and tallied a tackle. Teamed with Amani Hooker to stuff Aaron Jones for no gain on a third-and-goal rush in the second quarter.

**2023 (0/0 - Minnesota):** Spent the entire season on injured reserve after suffering an injury during training camp.

**2022** (15/2, 1/0 - Minnesota): Appeared in 15 games with two starts and collected 20 tackles and a tackle for loss. Also saw action as a reserve in the postseason contest.

• At Buffalo (11/13), tied a career-high with five tackles.

• Against NY Giants (1/15), recorded a tackle in his playoff debut.

**2021 (13/1 - Minnesota):** Saw action in 13 games with one start. Set a career-high with 30 tackles. Was inactive for the first four games of the season. Recorded his first start against San Francisco (11/28).

- At Carolina (10/17), recorded two tackles and a sack, bringing down Sam Darnold for an eight-yard loss.
- Against San Francisco (11/28), made his first start at defensive tackle and collected five tackles.

**2020 (9/0 - Minnesota):** Played in nine games as a rookie, recording two tackles and a sack. Was inactive for six contests, including the first for games of the season. Did not play in another contese. Made his NFL debut at Seattle (10/11) on Sunday Night Football.

 Against Seattle (10/11), registered two tackles and one sack, corralling Russell Wilson for an eight-yard loss.

### COLLEGE:

- After a three-year career at Baylor, Lynch left as the school's all-time sack leader, racking up 23 sacks in 38 games. Lynch helped revitalize the program and culminated his career by being named Consensus All-American as a junior in 2019. He posted 101 tackles, 33.5 tackles for loss, seven passes defensed, three forced fumbles, three fumble recoveries and three blocked kicks.
- As a junior (2019), started all 14 games at defensive end. Led the team with 13.5 sacks. Added 41 tackles, five passes defensed, three forced fumbles and 13 quarterback hurries. Also blocked three kicks and finished with 13.5 tackles for loss, good for third-most in school history for a single season. Earned Big 12 Defenisve Player of the Year honors and was named first team All-American.
- As a sophomore (2018), started started all 13 games and totaled 40 tackles, nine tackles for loss, two passes defensed and a team-leading 5.5 sacks. Was an All-Big 12 first team selection by the Associated Press and Tribune-Herald and an Academic All-Big 12 second-team honoree.
- As a freshman (2017), played in 11 games as a defensive tackle and racked up 20 tackles, five tackles for loss, one fumble. Led all conference freshman with three sacks.
- · Majored in pre-business at Baylor.

- Attended Round Rock (Texas) High School and was rated the nation's 31st-best defenisve tackle prospect in the 2017 recruiting class by 247Sports.com. Was also ranked the No. 50 recruit in the state of Texas.
- As a senior (2016), was named District 13-6A Defensive Lineman of the Year for the second straight year and led Round Rock to the D1 playoffs after an eight sack season.
- As a junior (2015), totaled 41 tackles and six sacks and earned District 13-6A Defensive Lineman of the Year honors. Also earned second-team All-Central Texas by AP.
- As a sophomore (2014), earned 2014 All-District 13-6A second-team honors.
- Son of Tim and Sherri Lynch. His brother, Dustin, played at Texas State.
- Follow Lynch on X at @JamesHusker38 and on Instagram at @ james\_husker38.
- Born James Husker Lynch on Jan. 20, 1999 in Round Rock, Texas.

										J	Αľ	ME	S	L	YN	IC	H'S	GA	ME-	B/	<b>Y-G</b>	A	ИE													
2020 Mir	nesota '	Vikino	ıs															I 2022 Mi	nnesota V	/ikinc	15															
Date	Opp			Tot S	olo A	Asst	Sk	- Yds	QBP	TFL	Int-	Yds -	TD F	D F	F FR	- Yds	SpT	Date	Opp		P/S	Tot 9	Solo As	st	Sk	- Yds	OBP	TFL	Int-	Yds -	-TD	PD	FF F	R - Y	ds Sr	т
Sept 13	GB	L	IA														•	Sept 11		W	D	1	0	1	0.0	0.0	1	0	0	0	0	0	0	0	0	0
Sept 20	@ Ind	L	IA															Sept 19	@ Phi	L	p	0	0	0	0.0	0.0	0	0	0	0	0	0	0	0	0	0
Sept 27	Tenn	L	IA															Sept 25	Det	W	D	1	0	1	0.0	0.0	0	0	0	0	0	0	0	0	0	0
Oct 4	@ Hou	W	IA															Oct 2	@ NO	W	p	1	0	1	0.0	0.0	0	0	0	0	0	0	0	0	0	0
Oct 11	@ Sea	L	р	1	1	0	1.0	8.0	1	1	0	0	0	0	0 0	0	0	Oct 9	Chi	W	p	1	1	0	0.0	0.0	0	0	0	0	0	0	0	0	0	0
Oct 18	Atl	L	р	0	0	0	0.0	0.0	0	0	0	0	0	0	0 0	0	0	Oct 16	@ Mia	W	р	1	1	0	0.0	0.0	1	0	0	0	0	0	0	0	0	0
Nov 1	GB	W	р	0	0	0	0.0	0.0	0	0	0	0	0	0	0 0	0	0	Oct 30	Ari	W	p	1	1	0	0.0	0.0	0	0	0	0	0	0	0	0	0	0
Nov 8	Det	W	IA															Nov 6	@ Was	W	Š	2	1	1	0.0	0.0	0	0	0	0	0	0	0	0	0	0
Nov 16	@ Chi	W	IA															Nov 13	@ Buf	W	р	5	4	1	0.0	0.0	1	1	0	0	0	0	0	0	0	0
Nov 22	Dal	L	p	1	1	0	0.0	0.0	0	0	0	0	0	0	0 0	0	0	Nov 20	Dal	W	p p	1	1	0	0.0	0.0	0	0	0	0	0	0	0	0	0	0
Nov 29	Car	W	p	0	0	0	0.0	0.0	0	0	0	0	0	0	0 0	0	0	Nov 24	NE	W	Ś	2	1	1	0.0	0.0	0	0	0	0	0	0	0	0	0	0
Dec 6	Jax	W	DNP	0	0	0	0.0	0.0	0	0	0	0	0	0	0 0	0	0	Dec 4	NYJ	W	р	1	0	1	0.0	0.0	0	0	0	0	0	0	0	0	0	0
Dec 13	@ TB	L	p	1	0	1	0.0	0.0	0	0	0	0	0	0	0 0	0	0	Dec 11	@ Det	L	р	1	1	0	0.0	0.0	0	0	0	0	0	0	0	0	0	0
Dec 20	Chi	L	p	0	0	0	0.0	0.0	0	0	0	0	0	0	0 0	0	0	Dec 17	Ind	W	p	2	0	2	0.0	0.0	1	0	0	0	0	0	0	0	0	0
Dec 25	@ NO	L	p	0	0	0	0.0	0.0	0	0	0	0	0	0	0 0	0	0	Dec 24	NYG	W	S	0	0	0	0.0	0.0	0	0	0	0	0	0	0	0	0	0
Jan 3	@ Det	W	р	0	0	0	0.0	0.0	0	0	0	0	0	0	0 (		0	Jan 1	@ GB	L	IA	4	3	1	0.0	0.0	0	1	0	0	0	0	0	0	0	0
Totals		7-9	9/0	3	2	1	1.0	8.0	1	1	0	0	0	0	0 0	0	0	Jan 8	@ Chi	W	IA	0	0	0	0.0	0.0	0	0	0	0	0	0	0	0	0	0
																		Totals		13-4	15/2	20	11	9	0.0	0.0	4	1	0	0	0	0	0	0	0	0
2021 Mir			,	T. ( 0			01	V I.	000	<b>TF</b> 1		V I.				VI.	O T	l																		
Date	Opp		P/S	10t S	010 <i>F</i>	ASSt	SK	- Yas	QBP	IFL	int-	Yas -	ו עו	ר ע	r rk	- Yas	Spi		nnessee 1																	_
Sept 12	@ Cin	L																Date	Opp	W/L			Solo As				QBP	TFL	Int-	Yds ·	-TD	PD	FF F	R - Y	ds Sp	_
Sept 19	@ Ari Sea	L W																Sept 8	@ Chi	L	р	0	0	0	0.0	0.0	1	0	0	0	0	0	0	0	0	0
Sept 26 Oct 3	Cle	L	IA IA															Sept 15		L	р	0	0	0	0.0	0.0	1	0	0	0	0	0	0	0	0	0
Oct 10	Det	W		2	4	4	0.0	0.0	٥	٥	٥	٥	٥	٥	n 1	0	٥	Sept 22		L	р	0	0	0	0.0	0.0	0	0	0	0	0	0	0	0	0	0
Oct 17	@ Car	W	p p	2	1	1	1.0	8.0	1	1	0	0	0	0	י נו ט	0	0	Sept 30	@ Mia	W	р	4	0	4	0.0	0.0	0	0	0	0	0	0	0	0	0	0
Oct 17	@ Cai	L	р	0	0	0	0.0	0.0	1	0	0	0	0	0	n c	) 0	0	Oct 13	Ind	L	р	0	0	1	0.0	0.0	0	0	0	0	0	0	0	0	0	0
Nov 7	@ Bal	Ĺ	р	3	1	2	0.0	0.0	0	0	0	n	0	0	o t	) 0	0	Oct 20	@ Buf @ Det	L	p	2	1			0.0	U 4	ı	U	0	0	0	U	U	U n	0
Nov 14	@ LAC		p D	4	3	1	0.0	0.0	U	0	0	n	٥	0	n r	, 0	0	Oct 27 Nov 3	@ Det NE	W	p n	1	0	0	0.0	0.0	1	0	U N	0	0	1	U N	U	U N	0
Nov 14	GB	W	p D	2	2	0	0.0	0.0	0	0	0	0	0	0	n r	) 0	0	Nov 10	@ LAC	L	p n	0	0	0	0.0	0.0	1	0	U N	0	0	1	U N	U	0	0
Nov 28	@ SF	Ľ	S	5	3	2	0.0	0.0	0	0	0	0	0	0	nr	. o	0	Nov 10	@ LAC	L	p	1	0	1	0.0	0.0	0	0	n	0	0	U N	0	U	•	0
Dec 5	@ Det	Ĺ	D	0	0	0	0.0	0.0	0	0	0	0	0	0	nr	) 0	0	Nov 17	@ Hou	L	Р	1	U	1	0.0	0.0	U	U	U	U	U	U	U	U	U	v
		W	D	2	1	1	0.0	0.0	1	0	0	0	0	0	) (	) 0	0	Dec 1	@ Was																	
Dec 9	VS PIT		۲	_		4	0.0	0.0	0	0	0	0	0	0	n n	. o	0	Dec 8	⊎ was Jax																	
Dec 9 Dec 20	vs Pit Chi		n	3	2					J	•		0	0	n	) 0	0	Dec 15	Cin																	
Dec 9 Dec 20 Dec 26	VS PIT Chi LAR	W	p p	3	2	0	0.0	0.0	0	()	0	0	()	()	, ,		U	• DCC 13																		
Dec 20 Dec 26	Chi LAR	W	p	3 1 4	1	0	0.0		0	0	0	0	0	0	ם נ		0	Dec 22																		
Dec 20	Chi	W L L		1	2 1 3 0	1		0.0 0.0 0.0	0 0 1	0 1 0	0 0	0 0	0	0	0 0	0	0	Dec 22 Dec 29	@ Ind																	
Dec 20 Dec 26 Jan 2	Chi LAR @ GB	W L L W	p p	1	1	0 1 0	0.0	0.0		0 1 0	0 0 0	0 0 0	0 0 0	0 0 0	0 0 0 0 <b>0 1</b>	0	•	Dec 29	@ Ind @ Jax																	
Dec 20 Dec 26 Jan 2 Jan 9	Chi LAR @ GB	W L L W	p p p	1 4 0	1 3 0	1	0.0 0.0 0.0	0.0			0 0 0	_	0 0	0 0 0	0 0 0 0 <b>0 1</b>	0	0_		@ Ind	2-8	10/0	8	1	7	0.0	0.0	3	1	0	0	0	1	0	0	0	0

					JAI	MES	LYN	CH'S	S NF	L SI	ATI	STIC	S						
REGU	LAR SEASON			TAC	KLES						INT	ERCE	PTION	NS		FUN	/IBLE	S	
Year	Team	GP	GS	_	Solo	Asst	Sk	Yds	QBP	TFL	No	Yds	Lq	TD	PD	l FF	FR	Yds	SpT
2020	Minnesota	9	0	3	2	1	1.0	8.0	1	1	0	0	0	0	0	0	0	0	0
2021	Minnesota	13	1	30	18	12	1.0	8.0	4	2	0	0	0	0	0	0	1	0	0
2022	Minnesota	15	2	20	11	9	0.0	0.0	4	1	0	0	0	0	0	0	0	0	0
2023	Minnesota	0	0				Ir	njured	Reserv	ve									
2024	Tennessee	10	0	8	1	7	0.0	0.0	3	1	0	0	0	0	1	0	0	0	0
NFL T	otals	47	3	61	32	29	2.0	16.0	12	5	0	0	0	0	1	0	1	0	0
											•					•			
PLAY	OFFS			TAC	KLES						INT	ERCE	OITG	NS		FUN	/BLE	S	
PLAYO Year	OFFS Team	GP	GS		_	Asst	Sk	Yds	QBP	TFL		ERCEI Yds	PTION	NS TD	PD	FUN FF		S Yds	SpT
		<b>GP</b> 1	<b>GS</b> 0		_		<b>Sk</b>	<b>Yds</b> 0.0	<b>QBP</b> 0	<b>TFL</b> 0					<b>PD</b> 0				<b>SpT</b> 0
Year	Team Minnesota	<b>GP</b> 1			Solo						No	Yds	Lg	TD		FF	FR	Yds	
<u>Year</u> 2022	Team Minnesota	1	0	Tot 1	Solo 0	Asst 1	0.0	0.0	0	0	<b>No</b>	Yds 0	<b>Lg</b>	<b>TD</b>	0	<b>FF</b> 0	<b>FR</b> 0	<b>Yds</b> 0	0
Year 2022 NFL To	Team Minnesota	1	0	Tot 1	Solo 0	Asst 1	0.0	0.0	0	0	<b>No</b>	Yds 0	<b>Lg</b>	<b>TD</b>	0	<b>FF</b> 0	<b>FR</b> 0	<b>Yds</b> 0	0
Year 2022 NFL To Single	Team Minnesota otals	1 1	0 <b>0</b>	Tot 1	0 0	Asst 1	0.0	0.0	0 <b>0</b>	0 <b>0</b>	0 0	Yds 0	0 0	0 0	<b>0</b>	0 0	6 0	<b>Yds</b> 0	0
Year 2022 NFL To Single Tackles	Team Minnesota otals -Game Highs	1 <b>1</b> st at	0 <b>0</b> Buffalo	Tot 1 1 0, 11/1	Solo 0 0	1 1	0.0	0.0	0 <b>0</b>	0 <b>0</b>	0 0	9 0 0	0 0	0 0	<b>0</b>	0 0	6 0	<b>Yds</b> 0	0
Year 2022 NFL To Single Tackles Tackles	Team Minnesota otals -Game Highs s - 5 (Twice, la	1 1 st at	0 0 Buffalo	Tot 1 1 0, 11/1 last at	0 0 13/22)	1 1	0.0	0.0	0 <b>0</b> Pas	0 0 ses De	No 0 0	9 0 0	0 0 0	0 0 0	<b>0</b>	0 0	6 0	<b>Yds</b> 0	0
Year 2022 NFL To Single Tackles	Team Minnesota otals -Game Highs s - 5 (Twice, la	1 <b>1</b> st at	0 <b>0</b> Buffalo	Tot 1 1 0, 11/1	Solo 0 0	1 1	0.0	0.0	0 <b>0</b>	0 <b>0</b>	0 0	9 0 0	0 0	0 0	<b>0</b>	0 0	6 0	<b>Yds</b> 0	0
Year 2022 NFL To Single Tackles Tackles Sacks	Team Minnesota otals  -Game Highs s - 5 (Twice, la for Loss - 1 (F	1 1 st at	0 0 Buffalo	Tot 1 1 0, 11/1 last at	Solo 0 0 13/22) t Buffa 7/21)	1 1	0.0	0.0	0 <b>0</b> Pas	0 0 ses De	No 0 0 efense	9	Lg 0 0 vs. Ne	TD 0 0	0 0 gland	0 0	6 0	<b>Yds</b> 0	0



COLLEGE: TEMPLE • ACQUIRED: FREE AGENT - 2024
NFL EXPERIENCE (NFL TITANS): ROOKIE • HOMETOWN: LANCASTER, PA.

GAMES PLAYED/GAMES STARTED: 0/0 (PLAYOFFS: 0/0)

**PRO:** The Titans signed David Martin-Robinson as a rookie free agent following the 2024 NFL Draft. The 6-foot-3-inch, 248-pounder made the Titans' 53-man roster out of training camp following a stellar preseason that saw him lead the team in receptions and receiving yards. Martin-Robinson caught 94 balls for 1,177 yards with six touchdowns at Temple, becoming the third Owls tight end to eclipse 1,000 career receiving yards and first tight end in school history to have 90 career receptions.

## **TITANS TIDBITS:**

 Martin-Robinson spent 2022 spring break in Rome as part of Temple's Study Abroad program.

## **CAREER TRANSACTIONS:**

• The Lancaster, Pa., native was signed by the Titans as an undrafted free agent on May 10, 2024.

## **SEASON RECAPS:**

## 2024 (0/0):

- At Chicago (9/8), was inactive.
- Against N.Y. Jets (9/15), was inactive.
- Against Green Bay (9/22), was inactive.
- At Miami (9/30), was inactive.
- Against Indianapolis (10/13), was inactive.
- At Buffalo (10/20), was inactive.
- At Detroit (10/27), was inactive.
- Against New England (11/3), was inactive.
- At L.A. Chargers (11/10), was inactive.
- Against Minnesota (11/17), was inactive.

## **COLLEGE:**

- Appeared in 47 games at tight end over six seasons at Temple (2018-23) and caught 94 balls for 1,177 yards and six touchdowns for the Owls.
   He became the third Temple tight end to eclipse 1,000 career receiving yards and first tight end in school history to have 90 career receptions.
- As a graduate (2023), appeared in all 12 games, making 40 receptions for 537 yards and four touchdowns. Earned second team All-AAC after leading the team in receptions and tying for the lead in receiving scores.
- As a redshirt senior (2022), tallied then career-highs with 33 catches for 366 yards and two touchdowns. Appeared in nine games and was named fourth team All-AAC by Phil Steele.

- As a redshirt junior (2021), appeared in five games, totaling 61 yards on four receptions. Lettered after missing time with a injury.
- As a redshirt sophomore (2020), appeared in four games and recorded
   11 receptions for 147 yards. Named to the AAC All-Academic team.
- As a redshirt freshman (2019), played in a career-high 13 games with six starts and made five catches for 64 yards.
- As a freshman (2018), was one of five freshman to see game action, appearing in four games before eventually redshirting.
- Graduated from Temple with a degree in psychology in Febrary 2023.

- Attended Hempfield (Pa.) High School and played wide receiver, running back, linebacker, safety and was a four-time letterwinner and two-time all-conference selection.
- As a senior, scored 11 touchdowns to go with 53 tackles, two interceptions and one forced fumble.
- Also played basketball and participated in track and field.
- Son of Michele Martin and Andre Robinson and has one sister.
- Follow Martin-Robinson on Instagram and X at @DMR717\_\_.
- Born David Martin-Robinson on December 26, 1999 in Lancaster, Pa.

2024 Ten	nesse	e Titans			RE	CEIVING				Dec 1	@	Was						
Date		Opp.	W/L	P/S	No	Yds	Avg	Lg	TD	Dec 8		Jax						
Sept 8	@	Chi	L	IA				_		Dec 15		Cin						
Sept 15		NYJ	L	IA						Dec 22	@	Ind						
Sept 22		GB	L	IA						Dec 29	@	Jax						
Sept 30	@	Mia	W	IA						Jan 4/5		Hou						
Oct 13	_	Ind	L	IA						Totals			2-8	0/0	0	0	0	0
Oct 20	@	Buf	L	IA														
Oct 27	@	Det	Ī	IA														
Nov 3	9	NE	W	IA														
Nov 10	@	LAC	ï	IA														
Nov 17	۳	Min	ī	IA														
Nov 24	@	Hou	_	IΛ														

REGU	LAR SEASON				REC	EIVING				RUSH	ING			
Year	Team	GP	GS	No	Yds	Avg	Lg	TD	Att	Yds	Avg	Lg	TD	
2024	Tennessee	0	0	0	0	-	Ö	0	0	0	-	Ō	0	
NFL T	otals	0	0	0	0	-	0	0	0	0	-	0	0	


Single-Game Highs
Receptions -

Receiving Yards -Long Reception -Receiving Touchdowns -

<u>Additional Statistics</u> Special Teams Tackles -

## **ZI ROGER McCREARY**

CORNERBACK • 5'11" • 190 LBS
COLLEGE: AUBURN • ACQUIRED: 2ND ROUND - 2022
NFL EXPERIENCE (NFL/TITANS): 3/3 • HOMETOWN: MOBILE, ALA.
GAMES PLAYED/GAMES STARTED: 42/32 (PLAYOFFS: 0/0)



PRO: The Titans selected Roger McCreary in the second round (35th overall) of the 2022 NFL Draft. The 5-foot-11-inch, 190-pounder is a physical, athletic cornerback that is known for always being around the ball. McCreary has been a mainstay in the Titans defensive backfield during his first two NFL campaigns, having played in 32 games with 28 starts while collecting a team-best 170 tackles to go along with two interceptions, two sacks and 14 passes defensed. The Mobile, Ala., native was a two-year starter at Auburn and notched an impressive 22 passes defensed, including four interceptions, during his final two collegiate campaigns.

## **CAREER HIGHLIGHTS:**

- In 2023, McCreary ranked third on the team with 86 tackles while posting two sacks, an interception, four quarterback pressures, seven stops for loss, six passes defensed and a forced fumble.
- In 2022, McCreary was one of only three rookie cornerbacks in the NFL to start all 17 games. He finished third on the team with 85 tackles, and ranked second on the squad with eight passes defensed, which included an interception.

## **TITANS TIDBITS:**

- McCreary's pregame ritual in college was eating two plates of baked beans with sugar the night before a game. The tradition started when he got to Auburn and he says Bush's baked beans are his favorite.
- · McCreary enjoys singing in his free time.
- His uncle, Angelo James, was a defensive back for the Philadelphia Eagles.

## **CAREER TRANSACTIONS:**

• The Mobile, Ala., native was selected by the Titans in the second round (35th overall) of the 2022 NFL Draft.

## **SEASON RECAPS:**

**2024 (10/4):** Tied for second on the club with nine tackles for loss. Has tied for the team lead in passes defensed once in 2024 (at LAC).

- At Chicago (9/8), saw significant action as a reserve at nickelback and posted five tackles, including a team-best and career-high three tackles for loss. Teamed with Harold Landry III to drop Gerald Everett for a oneyard loss on a short pass in the opening stanza. Stuffed D'Andre Swift for a four-yard loss on a rush off left guard late in the second quarter. Stonewalled DJ Moore for a one-yard loss on a short pass late in the final stanza.
- Against N.Y. Jets (9/15), played as a reserve as the nickel and collected three tackles, including a stop for loss and a quarterback pressure. Read the run and stonewalled Breece Hall for a six-yard loss on a carry off left end in the fourth quarter.
- Against Green Bay (9/22), saw significant action as a reserve at cornerback and notched two tackles.
- At Miami (9/30), played as a reserve at cornerback and totaled a tackle. Helped limit the Dolphins to 78 net passing yards.
- Against Indianapolis (10/13), made his first start of the season as the nickelback and registered four tackles. Combined with Ernest Jones IV to stuff Trey Sermon for no gain on a rush off right tackle in the fourth quarter.
- At Buffalo (10/20), started at cornerback.
- At Detroit (10/27), played as a reserve as the nickelback and amassed three tackles, including a sack, another stop for loss and a quarterback pressure. Dropped Jared Goff for a 13-yard sack in the opening quarter. Combined with Arden Key to stop Craig Reynolds for a two-yard loss on

a third-and-five rush in the final stanza.

- Against New England (11/3), started at nickelback and totaled three tackles, including a stop for loss. Combined with Jack Gibbens to stop Hunter Henry for no gain on a short pass in the third stanza. Stonewalled DeMario Douglas for a one-yard loss on a short pass in the fourth quarter.
- At L.A. Chargers (11/10), started at nickelback and posted three tackles, including a stop for loss and a pass defensed. Stonewalled Jalen Reagor for a three-yard loss on a rush off right end early in the second quarter. Forced the Chargers to settle for a field goal by breaking up a deep third-and-five pass intended for Will Dissly in the end zone in the second quarter.
- Against Minnesota (11/17), played as a reserve at cornerback and tallied four tackles, including a stop for loss. Combined with Harold Landry III to stonewall Jordan Addison for a two-yard loss on a short pass in the second quarter.

**2023 (15/11):** Played in 15 games with 11 starts at cornerback and finished third on the team with 86 tackles. Posted two sacks, an interception, four quarterback pressures, seven stops for loss, six passes defensed and a forced fumble. Was inactive for two contests. Led or tied for the team lead in sacks twice in 2023 (at CLE, at IND). Tied for the team lead in passes defensed four times in 2023 (at TB, vs. CAR, at MIA, vs. JAX).

- At Cleveland (9/24), played as a reserve at cornerback and finished second on the team with 10 tackles, including his first career sack and two quarterback pressures. Combined with Azeez Al-Shaair to stonewall Jerome Ford for no gain on a rush off left guard in the opening stanza. Posted his first career sack by dropping Deshaun Watson for an eight-yard loss in the third stanza.
- At Indianapolis (10/8), started at cornerback and recorded eight tackles, a sack and a forced fumble. Dropped Anthony Richardson for a sack and forced a fumble that went out of bounds for a 17-yard loss in the second quarter. Combined with Kevin Byard to stop Zack Moss for no gain on a rush up the middle in the final quarter.
- At Tampa Bay (11/12), collected five tackles and his first interception of the season. Halted the Buccaneers' opening drive by intercepting a Baker Mayfield deep pass intended for Deven Thompkins on third-and-15.
- At Miami (12/11), notched seven tackles with a pass defensed. Helped limit the NFL's top-ranked passing offense to 208 net yards. Stuffed Raheem Mostert for no gain on a rush off right end in the first stanza. Halted a Dolphins' drive by breaking up a pass intended for De'Von Achane on third-and-seven late in the second quarter.
- Against Houston (12/17), tallied seven tackles, including a stop for loss and a pass defensed. Combind with Jack Gibbens to stuff Devin Singletary for a one-yard loss on a rush off left end in the third quarter. Forced the Texans' to settle for a field goal by breaking up a pass intended for Noah Brown on third-and-nine in the third quarter.
- At Houston (12/31), recorded seven tackles, including two stops for loss. Stopped Devin Singletary for no gain on a short pass in the second quarter. Combined with Azeez Al-Shaair to stuff Nico Collins for a two-yard loss on a short pass late in the second stanza. Teamed with Al-Shaair to stonewall Dameon Pierce for a one-yard loss on a rush off left end in the fourth quarter.
- Against Jacksonville (1/7), collected nine tackles and a pass defensed.
   Broke up a pass intended for Calvin Ridley late in the third quarter.

**2022 (17/17):** Started all 17 games at cornerback as a rookie and ranked third on the team with 85 tackles. Finished second on the squad with eight passes defensed. Registered an interception, two stops for loss and

a quarterback pressure. Was one of three players on the team to start all 17 games, and he became the first Titans rookie cornerback since 2017 to start every game. Led or tied for the team lead in tackles three times in 2022 (at BUF, vs. LV, at IND). Led or tied for the team lead in passes defensed three times in 2022 (vs. LV, at LAC, at JAX).

- Against N.Y. Giants (9/11), made his NFL debut as a starter at cornerback and posted two tackles.
- At Buffalo (9/19), started at cornerback and led the team with a careerbest 11 tackles. Stuffed Zach Moss for no gain on a rush off right end in the opening stanza.
- Against Las Vegas (9/25), started at cornerback and led the team with 10 tackles to go along with his first career pass defensed. Defended a pass intended for Keelan Cole in the end zone on third-and-10 late in the fourth quarter.
- At Indianapolis (10/2), tied for the team lead with seven tackles, including a stop for loss. Teamed with Kevin Byard to stop Parris Campbell for a two-yard loss on a short pass in the third quarter. Stuffed Nyheim Hines for a three-yard loss on a short pass in the final stanza.
- At Kansas City (11/6), produced eight tackles and collected his first career interception. Teamed with Jeffery Simmons to stuff Clyde Edwards-Helaire for no gain on a rush off right tackle late in the first quarter. Notched his first career interception by picking off a Patrick Mahomes pass intended for Travis Kelce in the third quarter.
- At Green Bay (11/17), registered five tackles, including a stop for loss. Combined with Sam Okuayinonu to stuff Aaron Jones for a four-yard loss on a rush off right end in the third quarter.
- Against Cincinnati (11/27), collected two tackles with a pass defensed.
   Halted a Bengals' drive by breaking up a third-and-six pass intended for Hayden Hurst in the second stanza.
- At L.A. Chargers (12/18), recorded three tackles and a team-high two passes defensed. Ended a potential Chargers' scoring drive by catching a Justin Herbert pass and lateraling it to Joshua Kalu before landing out of bounds which resulted in an interception in the end zone right before halftime. Forced a Chargers' punt by breaking up a third-and-eight pass intended for Mike Williams in the third quarter.
- At Jacksonville (1/7), totaled a tackle and a pass defensed. Forced the Jaguars to settle for a field goal by breaking up a third-and-three pass intended for Christian Kirk in the end zone on the first play of the fourth quarter.

## COLLEGE:

- During four seasons at Auburn, McCreary appeared in 43 games with 23 starts and posted 135 tackles, six interceptions, 35 passes defensed, 10 stops for loss, a forced fumble and two fumble recoveries.
- As a senior (2021), started 12 games at cornerback and collected 49 tackles, two interceptions, a sack, two stops for loss and a team-best 16 passes defensed. Named a first-team All-America by The Athletic, Associated Press, ESPN and Reese's Senior Bowl. Was a Bednarik Award semifinalist.
- As a junior (2020), started 10 games at cornerback and amassed 45 tackles, three interceptions, seven stops for loss, six passes defensed and a forced fumble. Named SEC Academic Honor Roll.
- As a sophomore (2019), played in 13 games with a start at cornerback and posted 36 tackles, an interception, 12 passes defensed, a stop for loss and a fumble recovery.
- As a true freshman (2018), saw action in seven games and registered five tackles and a pass defensed.
- Graduated with a degree in interdisciplinary studies in August 2021 from Auburn.

- Attended Williamson (Mobile, Ala.) High School.
- As a senior (2017), named first-team Class 5A All-State after collecting eight interceptions and more than 100 tackles. Also had more than 2,100 offensive yards and was named Optimist Club Player of the Year.
- · Also participated in track and field, basketball and baseball.
- Enjoys bowling and playing golf.
- Has two dogs Trouble (Boxer) and Ash (Yorkie/Shih Tzu mix).
- Follow McCreary on X at @RogerJamez and on Instagram at @rod\_james251.
- · Son of Felicia James and has a sister, Tadaisha.
- Born Roger Lee McCreary on Feb. 10, 1999 in Mobile, Ala.

									R	00	ĝΕ	R	N	lc	C	RI	=/4	\R	ľS (	AN	1 =	-B	Y-C	ÀÁ	M	Ξ											
2022 Ten																		_	Nov 19	@ Jax	L	S	4	3	1	0.0	0.0	0	0	0	0	0	0	0	0	0	0
Date	Орр	W/L	P/S	Tot S	iolo A	lsst	Sk	- Yds	QBP	TFL	Int-	Yds -	TD	PD I	F	-R - Y	ds S	SpT	Nov 26	Car	W	р	4	3	1	0.0	0.0	0	1	0	0	0	1	0	0	0	0
Sept 11	NYG	L	S	2	1	1	0.0	0.0	0	0	0	0	0	0	0	0	0	0	Dec 3	Ind	L	S	5	3	2	0.0	0.0	0	0	0	0	0	1	0	0	0	0
Sept 19	@ Buf	L	S	11	11	0	0.0	0.0	0	0	0	0	0	0	0	0	0	0	Dec 11	@ Mia	W	S	7	5	2	0.0	0.0	0	0	0	0	0	1	0	0	0	0
Sept 25	LV	W	S	10	9	1	0.0	0.0	0	0	0	0	0	1	0	0	0	0	Dec 17	Hou	L	S	7	7	0	0.0	0.0	0	1	0	0	0	1	0	0	0	0
Oct 2	@ Ind	W	S	7	5	2	0.0	0.0	0	1	0	0	0	0	0	0	0	0	Dec 24	Sea	L	S	7	5	2	0.0	0.0	0	0	0	0	0	0	0	0	0	0
Oct 9	@ Was	W	S	2	2	0	0.0	0.0	1	0	0	0	0	0	0	0	0	0	Dec 31	@ Hou	L	S	7	6	1	0.0	0.0	0	2	0	0	0	0	0	0	0	0
Oct 23	Ind	W	S	5	5	0	0.0	0.0	0	0	0	0	0	1	0	0	0	0	Jan 7	Jax	W	S	9	6	3	0.0	0.0	0	0	0	0	0	1	0	0	0	0
Oct 30	@ Hou	W	S	6	4	2	0.0	0.0	0	0	0	0	0	0	0	0	0	0	Totals		6-11	15/11	86	62	24	2.0	25.0	4	7	1	18	0	6	1	0	0	0
Nov 6	@ KC	L	S	8	6	2	0.0	0.0	0	0	1	4	0	1	0	0	0	0	1																		
Nov 13	Den	W	S	5	3	2	0.0	0.0	0	0	0	0	0	0	0	0	0	0	2024 Te	nnessee	Titan:	S															
Nov 17	@ GB	W	S	5	4	1	0.0	0.0	0	1	0	0	0	0	0	0	0	0	Date	Opp	W/L	P/S	Tot S	Solo A	Asst	Sk	- Yds	QBP	TFL	Int-	Yds	-TD	PD	FF I	R - Y	ds S	βpT
Nov 27	Cin	L	S	2	2	0	0.0	0.0	0	0	0	0	0	1	0	0	0	0	Sept 8	@ Chi	L	р	5	4	1	0.0	0.0	0	3	0	0	0	0	0	0	0	0
Dec 4	@ Phi	L	S	4	4	0	0.0	0.0	0	0	0	0	0	0	0	0	0	0	Sept 15	NYJ	L	p	3	3	0	0.0	0.0	1	1	0	0	0	0	0	0	0	0
Dec 11	Jax	L	S	5	4	1	0.0	0.0	0	0	0	0	0	0	0	0	0	0	Sept 22	GB	L	р	2	2	0	0.0	0.0	0	0	0	0	0	0	0	0	0	0
Dec 18	@ LAC	L	S	3	2	1	0.0	0.0	0	0	0	0	0	2	0	0	0	0	Sept 30	@ Mia	W	p	1	1	0	0.0	0.0	0	0	0	0	0	0	0	0	0	0
Dec 24	Hou	L	S	5	4	1	0.0	0.0	0	0	0	0	0	0	0	0	0	0	Oct 13	Ind	L	S	4	2	2	0.0	0.0	0	0	0	0	0	0	0	0	0	0
Dec 29	Dal	L	S	3	3	0	0.0	0.0	0	0	0	0	0	1	0	0	0	0	Oct 20	@ Buf	L	S	0	0	0	0.0	0.0	0	0	0	0	0	0	0	0	0	0
Jan 7	@ Jax	L	S	1	1	0	0.0	0.0	0	0	0	0	0	1	0	0	0	0	Oct 27	@ Det	L	р	3	3	0	1.0	13.0	1	2	0	0	0	0	0	0	0	0
Totals		7-10	17/17	84	70	14	0.0	0.0	1	2	1	4	0	8	0	0	0	0	Nov 3	NE	W	Ś	3	3	0	0.0	0.0	0	1	0	0	0	0	0	0	0	0
																			Nov 10	@ LAC	L	S	3	3	0	0.0	0.0	0	1	0	0	0	1	0	0	0	0
2023 Ten	nessee	Titans	i																Nov 17	Min	L	р	4	4	0	0.0	0.0	0	1	0	0	0	0	0	0	0	0
Date	Opp	W/L	P/S	Tot S	iolo A	sst	Sk	- Yds	QBP	TFL	Int-	Yds -	TD	PD I	F	R - Y	ds S	SpT	Nov 24	@ Hou																	
Sept 10	@ NO	L	p	0	0	0	0.0	0.0	0	0	0	0	0	0	0	0	0	0	Dec 1	@ Was																	
Sept 17	LAC	W	S	6	4	2	0.0	0.0	0	1	0	0	0	0	0	0	0	0	Dec 8	Jax																	
Sept 24	@ Cle	L	р	10	5	5	1.0	8.0	2	1	0	0	0	0	0	0	0	0	Dec 15	Cin																	
Oct 1	Cin	W	S	6	4	2	0.0	0.0	0	1	0	0	0	0	0	0	0	0	Dec 22	@ Ind																	
Oct 8	@ Ind	L	S	8	7	1	1.0	17.0	1	0	0	0	0	0	1	0	0	0	Dec 29	@ Jax																	
Oct 15	Bal	L	р	1	0	1	0.0	0.0	1	0	0	0	0	0	0	0	0	0	Jan 4/5	Hou																	
Oct 29	Atl	W	ΙÀ																Totals		2-8	10/4	28	25	3	1.0	13.0	2	9	0	0	0	1	0	0	0	0
Nov 2	@ Pit	L	IA																																		
Nov 12	@ TB	L	S	5	4	1	0.0	0.0	0	0	1	18	0	1	0	0	0	0																			
																			-																		

				R	OGE	R Mo	:CR	EAR	Y'S	NFL	STA	TIST	[[CS	•					
REGUI	LAR SEASON			TAC	KLES						INT	ERCE	PTIO	NS		FUN	/IBLE	S	
Year	Team	GP	GS	Tot	Solo	Asst	Sk	Yds	QBP	TFL	No	Yds	Lg	TD	PD	FF	FR	Yds	SpT
2022	Tennessee	17	17	84	70	14	0.0	0.0	1	2	1	4	4	0	8	0	0	0	0
2023	Tennessee	15	11	86	62	24	2.0	25.0	4	7	1	18	18	0	6	1	0	0	0
2024	Tennessee	10	4	28	25	3	1.0	13.0	2	9	0	0	0	0	1	0	0	0	0
NFL To	otals	42	32	198	157	41	3.0	38.0	7	18	2	22	18	0	15	1	0	0	0

<u>Single-Game Highs</u> Tackles - 11 at Buffalo (9/19/22)

Interceptions - 1 (Twice, last at Tampa Bay 11/12/23)


Sacks - 1 (Three times, last at Detroit 10/27/24)
Quarterback Pressures - 2 at Cleveland (9/24/23)
Tackles for Loss - 3 at Chicago (9/8/24)

Forced Fumbles - 1 at Indianapolis (10/8/23) Passes Defensed - 2 at L.A. Chargers (12/18/22)

# 56 KENNETH MURRAY JR.

LINEBACKER • 6'2" • 241 LBS

COLLEGE: OKLAHOMA • ACQUIRED: UNRESTRICTED FREE AGENT (LAC) - 2024 NFL EXPERIENCE (NFL/TITANS): 5/1 • HOMETOWN: MISSOURI CITY, TEXAS GAMES PLAYED/GAMES STARTED: 69/63 (PLAYOFFS: 1/1)





**CAPTAIN: 2024** 

PRO: The Titans signed Kenneth Murray Jr. as an unrestricted free agent early in the 2024 offseason to bring speed, toughness and experience to the inside linebacker position. The 6-foot-2-inch, 241-pounder is a sideline-to-sideline defender with an uncanny knack for finding the ball carrier. The University of Oklahoma product entered the NFL as a first-round pick of the L.A. Chargers in 2020. He spent his first four seasons with the club, appearing in 59 games with 53 starts while amassing 321 tackles, five sacks, two interceptions, 21 stops for loss, 33 quarterback pressures, 10 passes defensed and a forced fumble.

## **CAREER HIGHLIGHTS:**

- In 2023, Murray tied a career-best with 107 tackles to go along with a career-high three sacks.
- In 2020, Murray was named to the PFWA all-rookie team after leading the Chargers with a franchise rookie record 107 tackles, which was the second highest rookie total in the NFL.

## **TITANS TIDBITS:**

- Murray's family adopted three special needs children when he was 10 years old, and he has used his love for them and his family to motivate his success on the gridiron.
- In the summer of 2019, Murray performed CPR to revive an unresponsive woman on a street corner in Norman, Okla.
- In 2017, Murray became the first true freshman to start a season opener at inside linebacker for the Oklahoma Sooners since 1975.
- Murray is a certified scuba diver.

## **CAREER TRANSACTIONS:**

- The Missouri City, Texas, native was selected by the Los Angeles Chargers in the first round (23rd overall) in the 2020 NFL Draft.
- Signed by the Titans as an unrestricted free agent on March 14, 2024.

## **SEASON RECAPS:**

**2024 (10/10 - Tennessee):** Leads the team with 69 tackles. Tied for third on the squad with three sacks. Has led or tied for the team lead in tackles four times in 2024 (at CHI, at MIA, at BUF, vs. MIN). Has led or tied for the team lead in sacks twice in 2024 (vs. GB, vs. MIN). Selected as a team captain by his teammates.

- At Chicago (9/8), made his Titans debut as a starter at linebacker and tied for the team lead with six tackles
- Against N.Y. Jets (9/15), started at linebacker and collected eight tackles, including a stop for loss and a quarterback pressure. Shot through the line and stuffed Breece Hall for a two-yard loss on a rush up the middle in the opening stanza. Combined with Ernest Jones IV to stop Hall for no gain on a third-and-11 pass late in the third quarter.
- Against Green Bay (9/22), started at linebacker and notched eight tackles, including a career-high two sacks to go along with two quarterback pressures. Dropped Malik Willis for a 10-yard sack in the second quarter. Registered his second sack of Willis later in the second stanza.
- At Miami (9/30), led the team with nine tackles, including a stop for loss and two quarterback pressures. Halted a Dolphins' drive by teaming with T'Vondre Sweat to stuff Jaylen Wright for a one-yard loss on a third-and-eight rush late in the second quarter. Combined with James Lynch to stop Wright for no gain on a rush off right end late in the third quarter.
- Against Indianapolis (10/13), registered eight tackles, including a stop

for loss. Teamed with Harold Landry III to stuff Trey Sermon for no gain on a rush off right tackle in the opening quarter. Stonewalled Tyler Goodson for a six-yard loss on a screen pass in the first stanza. Stopped Tyler Goodson for no gain on a short pass in the third quarter.

- At Buffalo (10/20), led the team with seven tackles. Logged his fifth consecutive game with at least seven tackles, which is the best such streak of his career.
- At Detroit (10/27), amassed a tackle and a quarterback pressure.
- Against New England (11/3), totaled six tackles and a quarterback pressure. Teamed with Jack Gibbens to stuff Rhamondre Stevenson for a one-yard loss on a rush off right tackle late in the first half.
- At L.A. Chargers (11/10), posted six tackles.
- Against Minnesota (11/17), led the team with 10 tackles, including a sack and a quarterback pressure. Ended a Vikings' drive by dropping Sam Darnold for a sack on third-and-five early in the third quarter.

2023 (15/15 - L.A. Chargers): Started 15 games at linebacker and totaled 107 tackles, seven stops for loss, three sacks, an interception and three passes defensed. Was inactive for the final two regular season contests.

- At Tennessee (9/17), secured 10 tackles, including a sack of Ryan Tannehill. On a fourth-down pass attempt on Tennessee's opening drive of the game, blitzed up the middle and dropped Tannehill for a loss of six yards. Supplied an additional tackle for loss, which occured on a fourth-quarter run stop of Derrick Henry for a loss of three yards.
- At Minnesota (9/24), posted a team-high nine tackles in the winning effort, including one tackle for loss, as well as an interception. Thwarted Minnesota's late-game effort with a game-sealing interception of Kirk Cousins at the goal line with seven seconds remaining in regulation.
- Against Dallas (10/16), led the defense with nine tackles, including a stop for loss, in the Monday Night Football matchup. Stopped Tony Pollard for a loss of two yards late in the second quarter.
- At Kansas City (10/22), totaled eight tackles, including a nine-yard sack of Patrick Mahomes on third down in the third quarter.
- At Green Bay (11/19), led the defense with 10 tackles, his second 10-plus tackle outing of the season. Contributed to a defense that finished the game with seven tackles for loss.
- Against Denver (12/10), led the defense with a season-high 12 tackles, adding a sack. Dropped Russell Wilson on third down in the second quarter, collecting his third sack of the season.

**2022 (17/16, 1/1 - L.A. Chargers):** Appeared in all 17 games with 16 starts at linebacker and posted 76 tackles, including a sack, an interception, seven stops for loss, three passes defensed and a forced fumble

- At Houston (10/2), started at linebacker and tallied five tackles. Helped the Chargers defense limit the Texans to seven points in the first half, the fewest allowed by the defense in the first half since the beginning of the 2021 season.
- Against Seattle (10/23), recorded five tackles and tallied his first career interception, coming off of a deflection from Asante Samuel Jr.
- At Las Vegas (12/4), totaled three tackles and his first career forced fumble, jarring the ball loose from Josh Jacobs.
- Against Tennessee (12/18), recorded seven tackles, a stop for loss and a pass defensed. Supported a defense that allowed just one third-down conversion in the first three quarters and didn't allow a point in the first quarter for the third-straight week.

- At Indianapolis (12/26), posted six tackles and a sack for eight yards.
- At Jacksonville (1/14), tallied eight tackles and a half sack with Sebastian Joseph-Day.

2021 (11/6 - L.A. Chargers): Appeared in 11 games with six starts and totaled 31 tackles, two of which registered as tackles for loss. Placed on injured reserve on Oct. 4 and missed five contests before being designated to return on Nov. 13. Spent one game on the reserve/COVID-19 list.

- At Washington (9/12), secured a team-high nine tackles in the season opener and helped anchor a defensive unit that held Washington to just 133 yards passing.
- At Kansas City (9/26), started at linebakcer and notched two tackles, while helping anchor a defensive unit that held Patrick Mahomes to 5.9 yards per attempt, the third-lowest output of his career, as the unit forced four Chiefs turnovers, the most takeaways by the Chargers in a single game since 2018.

**2020** (16/16 - L.A. Chargers): Started all 16 games at middle linebacker as a rookie and led the Chargers with 107 total tackles, the most by a rookie in franchise history. Finished second among all rookies in the NFL with his 107 total tackles, as his 68 solo tackles also were the second-most among rookies in 2020. Selected to the Professional Football Writers of America All-Rookie team.

- At Cincinnati (9/13), made his NFL debut and posted eight tackles, including three stops on a critical fourth quarter drive to thwart a Bengals comeback attempt.
- Against Kansas City (9/20), logged 10 total tackles in an overtime matchup against the reigning Super Bowl champions. Recorded his first career pass defensed on the final drive of regulation, batting a ball away from Tyreek Hill to force the incompletion.
- Against N.Y. Jets (11/22), amassed seven total tackles to help the Chargers defense limit the Jets, securing the team's third win of the season.
- Against New England (12/6), led the Chargers with a career-high 14 total tackles. Recorded the first sack of his career, dropping Cam Newton for a loss of four yards in the second quarter. Two of his 14 total tackles resulted in a loss of yardage, marking a career and season-best mark of two tackles for loss.

#### COLLEGE:

- Started all 42 games during his three-year career at Oklahoma and registered 335 tackles and 37 tackles for loss. Tied for 11th in school history in career tackles (ninth among linebackers) and ranked eighth among Sooners linebackers with 9.5 career sacks.
- As a junior (2019), selected Associated Press first-team All-Big 12 and

first-team All-Big 12 from the conference coaches. Named Associated Press third-team All-America after registering 102 tackles, four sacks, 17 tackles for loss and four passes defensed.

- As a sophomore (2018), named Associated Press second-team All-Big 12 and second-team All-Big 12 from the conference coaches after posting 155 stops, the most tackles by a Sooner since 2007. Added 4.5 sacks, 12.5 tackles for loss, a pair of pass breakups and a fumble recovery.
- As a true freshman (2017), started all 14 games and recorded 78 tackles, 7.5 tackles for loss, a sack, a forced fumble and a fumble recovery. Earned co-Big 12 Defensive Freshman of the Year and honorable mention All-Big 12 by the conference coaches. Selected to the Football Writers Association of America Freshman All-America team and USA Today Freshman All-America.
- Earned a degree in communications from Oklahoma in December 2019.

- Attended Elkins (Missouri City, Texas) High School and was ranked as the No. 34 player in Texas by Rivals.
- As a senior, recorded 104 tackles, four sacks, six passes defensed and a forced fumble.
- Also lettered in track & field. Ran the 100-meter dash, the 4x100-meter relay and the 4x200-meter relay.
- Follow Murray on X at @KennethMurray.
- Follow Murray on Instagram at @kmurr9y\_.
- Born Kenneth Rogers Murray Jr. on Nov. 16, 1998 in Houston, Texas.

		KENNETH MURRA   Angeles Chargers   Opp   W/L   P/S   Tot Solo Asst   Sk - Yds   QBP   TFL   Int- Yds - TD   PD   FF   FR- Yds   S   QEP   TFL   Int- Yds - TD   PD   TT   TT   TT   TT   TT   TT														Υ.	R.'S	G/	M	E-	ВΥ	-G	A	MI	Ξ										
2020 Los	s Angele	s Cha	rgers															2023 Lo	s Angele	s Cha	argers														
Date Cont 12									_								_	Date	Opp		P/S		Solo A										FR-		_
Sept 13 Sept 20	₩CIII KC	L	S	10	6	4	0.0	0.0	0	0	0	-		0	0	0	0	Sept 10 Sept 17		L L	S S	3 10	2 5	1 5	0.0 1.0	0.0 6.0	0 1	0 2	0	0		0 0 0 0	0	0	0
Sept 27	Car	Ĺ	S	5	2	3	0.0	0.0	0	1	0	0		0	0	0	0	Sept 24		W	S	9	8	1	0.0	0.0	0	1	1	0	0	1 0	0	0	0
Oct 04	@TB	L	S	10	6	4	0.0	0.0	0	0	0	0	0 0	0	0	0	0	Oct 01	LV	W	S	4	2	2	0.0	0.0	2	0	0	0	0	1 0	0	0	0
Oct 12	@NO	L W	S S	5 5	2	3	0.0	0.0	1	0	0	0 (	) 1	0	0	0	0	Oct 16	Dal	L	S	9	8	1	0.0	0.0	1	1	0	0	0	0 0	0	0	0
Oct 25 Nov 01	Jax @Den	L	S	5 4	3	2	0.0	0.0	0	0	0	0 1	ו כ	0	0	0	0	Oct 22 Oct 29	@KC Chi	L W	S S	8 9	6	1	1.0	9.0	1	0	0	0	0	0 0 1 n	0	0	0
Nov 08	LV	Ĺ	S	4	2	2	0.0	0.0	0	0	0	0 (	0 0	0	0	0	0	Nov 06	@NYJ	W	S	8	7	1	0.0	0.0	0	0	0	0	0	0 0	0	0	0
Nov 15	@Mia	L	S	4	2	2	0.0	0.0	1	0	0	0	0 0	0	0	0	0	Nov 12	Det	L	S	5	4	1	0.0	0.0	0	1	0	0	0	0 0	0	0	0
Nov 22	NYJ @Buf	W L	S S	7 5	4	3	0.0	0.0	0	1	0	0 (	0 0	0	0	0	0	Nov 19	@GB	L	S	10	6	4	0.0	0.0	2	0	0	0	0	0 0	0	0	0
Nov 29 Dec 06	W Bui	L	S	14	12	1	0.0	4.0	2	2	0	0 1	0 0	0	0	0	0	Nov 26 Dec 03	Bal @NE	L W	S S	6 7	5 5	1	0.0	0.0	0 2	0	0	0	0	U U N N	0	0	0
Dec 13	Atl	W	S	6	4	2	0.0	0.0	0	0	0	0	0 0	0	0	0	0	Dec 03	Den	Ľ	S	12	9	3	1.0	0.0	1	0	0	0	0	0 0	0	0	0
Dec 17	@LV	W	S	8	6	2	0.0	0.0	0	1	0	0	0 0	0	0	0	0	Dec 14	@LV	L	S	3	2	1	0.0	0.0	0	0	0	0	0	1 0	0	0	0
Dec 27	Den @KC	W	S	9	7	2	0.0	0.0	0	0	0	-	0 0	0	0	0	0	Dec 23	Buf	L	S	4	3	1	0.0	0.0	2	0	0	0	0	0 0	0	0	0
Jan 03 Totals	@NC		S 16/16	3 1 <b>07</b>	1 68	2 <b>39</b>	0.0 <b>1.0</b>	0.0 <b>4.0</b>	4	5	0		0 <b>3</b>	0	0	0 <b>0</b>	0	Dec 31 Jan 07	@Den KC	L L	IA IA														
					•••	••		•		·	·			٠	٠	٠	•	Totals	INO		15/15	107	79	28	3.0	15.0	13	7	1	0	0	4 0	0	0	0
2021 Los Date	•		rgers P/S	Tot 9	Solo A	No c t	Sk	- Yds	QBP	TFL	Int - Y	de -TI	חם ו		FR-	Vdc	CnT	2024 T		Titon															
Sept 12	Opp @Was		S	9	5	4	0.0	0.0	1	0	0	0 (		0	0	0	0 0	2024 16 Date	nnessee Opp	W/L		Tot 9	Solo A	sst	Sk	- Yds	QBP	TFL	Int-	Yds -	TD P	) FF	FR-	Yds 9	SpT
Sept 19	Dal	L	S	8	5	3	0.0	0.0	0	1	0	0	0 0		0	0	0	Sept 8	@ Chi	L	S	6	3	3	0.0	0.0	0	0	0	0	0	0 0	0	0	0
Sept 26	@KC	W	S	2	1	1	0.0	0.0	0	0	0	0	0 0	0	0	0	0	Sept 15		L	S	8	5	3	0.0	0.0	1	1	0	0	0	0 0	0	0	0
Oct 04	LV Cle	W	IR IR															Sept 22		L	S	8	5	3	2.0	10.0	2	1	0	0	0	0 0	0	0	0
Oct 10 Oct 17	@Bal	L	IR IR															Sept 30 Oct 13	@ Mia Ind	W	S S	9	6 6	3	0.0	0.0	2	1	0	0	0	U U N N	0	0	0
Oct 31	NE	Ĺ	IR															Oct 20	@ Buf	Ĺ	S	7	4	3	0.0	0.0	0	0	0	0	0	0 0	0	0	0
Nov 07	@Phi	W	IR															Oct 27	@ Det	L	S	1	0	1	0.0	0.0	1	0	0	0	0	0 0	0	0	0
Nov 14	Min	L	S	4	3	1	0.0	0.0	1	1	0	0		0	0	0	0	Nov 3	NE	W	S	6	3	3	0.0	0.0	1	0	0	0	0	0 0	0	0	0
Nov 21 Nov 28	Pit @Den	W L	S	0	0	0	0.0	0.0	1	0	0	0 1	0 0	0	0	0	0	Nov 10 Nov 17	@ LAC Min	L L	S S	6 10	3 5	3 5	0.0	0.0 1.0	0	0	0	0	-	0 0 0 0	0	0	0
Dec 05	@Cin	W	р	0	0	0	0.0	0.0	0	0	0	0	0 0	0	0	0	0	Nov 24	@ Hou	_	3	10	Ü	5	1.0	1.0	'	,	U	U	U	0 0	U	U	U
Dec 12	NYG	W	p	0	0	0	0.0	0.0	1	0	0	0	0 0	0	0	0	0	Dec 1	@ Was																
Dec 16	KC	L	p	0	0	0	0.0	0.0	0	0	0	0		0	0	0	0	Dec 8	Jax																
Dec 26 Jan 09	@Hou @LV	L	S	2 5	0 2	2	0.0	0.0	1	0	0	-	0 0	0	0	0	0	Dec 15 Dec 22	Cin @ Ind																
Totals	02.		11/6	31	17	14	0.0	0.0	7	2	0	0	_		0	0	0	Dec 29	@ Jax																
2022 Los	Δnaolo	e Cha	rnore															Jan 4/5 Totals	Hou	2.0	10/40	60	40	20	2 0	44.0	8	5	0	0	0	0 0	^	0	
Date	Opp		P/S	Tot S	Solo A	Asst	Sk	- Yds	QBP	TFL	Int - Y	ds -TI	PD	FF	FR-	Yds	SpT	Totals		2-0	10/10	09	40	29	3.0	11.0	0	b	U	U	U	U U	0	U	U
Sept 11	LV	W	S	5	3	2	0.0	0.0	0	0	0	0	0 (	0	0	0	0																		
Sept 15	@KC	L	S	3	1	2	0.0	0.0	0	0	0	-	0 0	0	0	0	0																		
Sept 25 Oct 02	Jax @Hou	L W	S S	3 5	2	1	0.0	0.0	0	1	0	0 1	0 0	0	0	0	0																		
Oct 09	@Cle	W	S	4	3	1	0.0	0.0	0	0	0	0	0	0	0	0	0																		
Oct 17	Den	W	S	5	4	1	0.0	0.0	1	0	0	0	0 0	0	0	0	0																		
Oct 23	Sea	L	S	5	5	0	0.0	0.0	0	0	1	16	) 1	0	0	0	0																		
Nov 06 Nov 13	@Atl @SF	W L	p S	6 5	5	1 ว	0.0	0.0	1	1	0	0	0 1	0	0	0	0																		
Nov 20	₩3F KC	L	S	0	0	0	0.0	0.0	0	0	0	0	) 0	0	0	0	0																		
Nov 27	@Ari	W	S	7	3	4	0.0	0.0	0	0	0	0	) 1	0	0	0	0																		
Dec 04	@LV	L	S	3	2	1	0.0	0.0	0	0	0	0	0 0	1	0	0	0																		
Dec 11 Dec 18	Mia Ten	W	S S	7	6 ⊿	1	0.0	0.0	0	0	U U	0 1	ງ 0 ງ 1	0	U U	0	0																		
Dec 16	@Ind	W	S	6	5	1	1.0	8.0	2	1	0	0	) ()	0	0	0	0																		
Jan 01	LAR	W	S	3	1	2	0.0	0.0	1	0	0	0	0	0	0	0	0																		
Jan 08	@Den	L	S	2	1	1	0.0	0.0	2	0	0		0 0		0	0	0_																		
Totals Playoffs		10-7	17/16	76	50	26	1.10	8.0	9	7	1	16	3	1	0	0	0																		
Jan 14	@Jax	L	LB	8	2	6	0.5	3.0	1	0	0	0 (	0 (	0	0	0	0																		
Totals			1/1	8	2	6	0.5	3.0	1	0	0		0 0		0	0	0																		
																		1																	

												TATI							
REGUL	AR SEASON			TAC	KLES						INT	ERCE	PTIO	NS		FUN	IBLE:	S	
Year	Team	GP	GS	Tot	Solo	Asst	Sk	Yds	QBP	TFL	No	Yds	Lg	TD	PD	FF	FR	Yds	SpT
2020	L.A. Chargers	16	16	107	68	39	1.0	4.0	4	5	0	0	0	0	3	0	0	0	0
2021	L.A. Chargers	11	6	31	17	14	0.0	0.0	7	2	0	0	0	0	0	0	0	0	0
2022	L.A. Chargers	17	16	76	50	26	1.0	8.0	9	7	1	16	16	0	3	1	0	0	0
2023	L.A. Chargers	15	15	107	79	28	3.0	15.0	13	7	1	0	0	0	4	0	0	0	0
2024	Tennessee	10	10	69	40	29	3.0	11.0	8	5	0	0	0	0	0	0	0	0	0
NFL Tot	tals	69	63	390	254	136	8.0	38.0	41	26	2	16	16	0	10	1	0	0	0
PLAYO Voor	FFS	GP	GS.	_	KLES		S۲		ORP	TEI I		ERCE		NS TD	ΡN		IBLE:	S Vde	

3.0

6 0.5

## Single-Game Highs

**NFL Totals** 

Tackles - 14 vs. New England (12/6/20) Sacks - 2 vs. Green Bay (9/22/24)

Tackle For Loss - 2 (Four times, last at Kansas City 10/22/23)

2022 L.A. Chargers 1 1 8 2 6 0.5 3.0

Interceptions - 1 (Twice, last at Minnesota 9/24/23)

Quarterback Pressures - 2 (Four times, last at Miami 9/30/24)

Passes Defensed - 1 (10 times, last at Las Vegas 12/14/23)

Forced Fumbles - 1 at Las Vegas (12/4/22)

### **Playoff Single-Game Highs**

0

0

1

Tackles - 8 at Jacksonville (1/14/23) Sacks - 0.5 at Jacksonville (1/14/23)

Quarterback Pressures - 1 at Jacksonville (1/14/23)

0 0 0

0

0


## **61 JOHN OJUKWU**

OFFENSIVE LINEMAN • 6'5" • 309 LBS

COLLEGE: BOISE STATE • ACQUIRED: FREE AGENT 2023

NFL EXPERIENCE (NFL/TITANS): 1/1 • HOMETOWN: BOISE, IDAHO

GAMES PLAYED/GAMES STARTED: 7/3 (PLAYOFFS: 0/0)



**PRO:** The Titans signed John Ojukwu as a rookie free agent following the 2023 NFL Draft. The 6-foot-5-inch, 309-pound offensive lineman brings size and power to the position. He started the final three games of his rookie season at jumbo tight end. The Boise, Idaho native played in 56 games with 51 starts, including 18 at right tackle and 33 at left tackle, over six seasons at Boise State.

#### **CAREER HIGHLIGHTS:**

 Ojukwu ended his Boise State career with 43 consecutive starts. He was named a team captain and All-Mountain West first team selection his senior year.

#### **TITANS TIDBITS:**

- As a junior in high school, Ojukwu weighed only 185 pounds. Knowing that he needed to gain weight to have a chance in college, he ate large amounts of food and constantly worked out. He gained close to 100 pounds in nine months with a diet that included a daily gallon of milk and sometimes whole pizzas.
- In high school, Ojukwu interned for Boise State University's sports performance department.

#### **CAREER TRANSACTIONS:**

- The Boise, Idaho native was signed by the Titans as a rookie free agent on May 12, 2023.
- Waived by the Titans on Aug. 29, 2023 and signed to the team's practice squad the next day.
- Signed by the Titans to the active roster from the practice squad on Dec. 23, 2023.
- Waived by the Titans on Oct. 8, 2024 and signed to the team's practice squad two days later.
- Signed by the Titans to the active roster from the practice squad on Oct. 26, 2024.

#### **SEASON RECAPS:**

2024 (4/0): Spent two weeks on the team's practice squad.

- At Chicago (9/8), was inactive.
- Against N.Y. Jets (9/15), was inactive.
- Against Green Bay (9/22), was inactive.
- At Miami (9/30), made his season debut as a reserve on special teams and as an extra lineman in jumbo packages.
- At Detroit (10/27), rotated in at right tackle and helped open holes for Titans' rushers to gain 158 yards on the ground.
- Against New England (11/3), played as a reserve at right tackle and as a jumbo tight end and helped pave the way for Titans' ball carriers to amass 167 yards on the ground.
- At L.A. Chargers (11/10), saw action as a reserve at right tackle.
- Against Minnesota (11/17), was inactive.

**2023 (3/3):** Started the final three games at jumbo tight end as a rookie. Spent the first 14 games on the team's practice squad. Made his NFL debut and his first career start against Seattle (12/24/23).

- Against Seattle (12/24), started as a jumbo tight end in his first career NFL contest.
- At Houston (12/31), started at jumbo tight end.
- Against Jacksonville (1/7), started at jumbo tight end and helped block for Titans' ball carriers to gain 175 yards on the ground, including a season-high 153 rushing yards by Derrick Henry.

#### **COLLEGE:**

- Played in 56 games with 51 starts over six seasons (2017-22) at Boise State. He made 18 starts as a right tackle during his first two seasons before transitioning to left tackle to start 33 games in his final three seasons. Ended his career with 43 consecutive starts.
- As a graduate (2022), Ojukwu was the only Bronco to start all 14 games on offense. He allowed zero sacks, had zero false starts and zero holding penalties. Was named a team captain and selected to the All-Mountain West first team.
- As a senior (2021), started all 12 games at left tackle. Was named to the All-Mountain West first team.
- As a junior (2020), started all seven games at left tackle. Was named to the All-Mountain West second team.
- As a sophomore (2019), started all 11 games at right tackle. Provided protection for a Bronco offense that ranked 14th in the country in scoring (36.8 ppg).
- As a redshirt freshman (2018), appeared in 12 games, making seven starts at right tackle. Part of a Bronco line that produced a 1,000-yard rusher for the 10th-straight season. Provided protection at right tackle for Mountain West Player of the Year Brett Rypien, as the Bronco passing offense ranked 18th in the country (292.0 ypg).
- As a freshman (2017), redshirted.
- Graduated with a degree in kinesiology from Boise State in December 2022.

#### PERSONAL:

- Attended Boise State (Idaho) High School and became a varsity starter as a sophomore, playing both ways as an offensive tackle and defensive lineman. Also lettered in wrestling and track.
- Earned first-team All-State and All-Conference honors as a senior in 2016. Rated a three-star recruit according to Scout and 247sports.
- Played in the East-West Shrine All-Star game following his senior season.
- Siblings are Elizabeth and Robbie.
- $\bullet\,$  Follow Ojukwu on X at @ojukwu1john and at on Instagram @ojukwujoh.
- Born John Francis Chudi Ojukwu on Jan. 9, 1999 in Atlanta, Ga.

## **JOHN OJUKWU'S NFL STATISTICS**

GS

GP

### REGULAR SEASON Year Team

NFL T	otals	7	3
2024	Tennessee	4	0
2023	Tennessee	3	3
i oui	Iouiii	٥.	-

#### **Starts Breakdown:**


2023 - TE 3

## **85 CHIG OKONKWO**

TIGHT END • 6'3" • 238 LBS

COLLEGE: MARYLAND • ACQUIRED: 4TH ROUND - 2022 NFLEXPERIENCE (NFL/TITANS): 3/3 • HOMETOWN: POWDER SPRINGS, GA.

GAMES PLAYED/GAMES STARTED: 44/24 (PLAYOFFS: 0/0)



PRO: The Titans selected Chig Okonkwo ("CHIGG oh-KAHN-kwoh") in the fourth round (143rd overall) of the 2022 NFL Draft to bring both receiving athleticism and blocking ability to the tight ends unit. In his first two seasons, Okonkwo played in 34 games with 19 starts and registered 978 yards on 86 receptions with four touchdowns. The Powder Springs, Ga., native appeared in 37 games with 20 starts over four seasons (2018-21) at Maryland and caught 77 passes for 717 yards and eight touchdowns.

#### **CAREER HIGHLIGHTS:**

- As a rookie in 2022, Okwonko was named to the Pro Football Writers of America All-Rookie team. He saw action in all 17 games and totaled 32 receptions for 450 yards with three touchdowns. His yardage total ranked second on the team and established a new record for franchise rookie tight ends.
- In 2021, Okonkwo's 52 receptions ranked second-most by a tight end in a single season in Maryland history, behind only Frank Wycheck (58; 1990). Okonkwo's 447 receiving yards were the most by a Terps tight end since Vernon Davis (871; 2005).

#### **TITANS TIDBITS:**

- Okonkwo's father, Charlton, passed away of a heart attack when Okonkwo was 15. According to his mother, Isioma, who emigrated from Nigeria, "In our culture, the boys, even if they're young or not, they're always considered more important. When my husband passed, the people who came let him know that he's the man and now he has the responsibility to take care of his mom and his sisters." According to Okonkwo, "In our culture, [being] the man in the house is a really big deal. As the only male, I was the one giving my mom support."
- Okonkwo sat out the 2020 season with myocarditis due to COVID.
- Okonkwo is a cat lover and has a feline named Sage.
- Okonkwo and his two sisters played tennis growing up at the encouragement of their father. Okonkwo played from the time he was five or six until he was 12.
- He was a member of the Big Ten's Anti-Hate and Anti-Racism Coalition.
- · In his free time, Okonkwo enjoys watching anime.

#### **CAREER TRANSACTIONS:**

• The Powder Springs, Ga., native was selected by the Titans in the fourth round (143rd overall) of the 2022 NFL Draft.

#### **SEASON RECAPS:**

**2024 (10/5):** Tied for third on the team with 23 receptions. Ranks third on the squad with 173 receiving yards. Has led the team in receiving yards once in 2024 (at BUF).

- At Chicago (9/8), started at tight end and snared two catches for 15 yards with a touchdown. Posted a special teams tackle on coverage units.
   Gave the Titans a 17-0 advantage with a leaping 17-yard touchdown grab in the second stanza.
- Against N.Y. Jets (9/15), started at tight end and hauled in three receptions for 16 yards. Reached the 1,000-yard receiving mark for his career (1,009), becoming the franchise's 15th tight end to reach the plateau
- Against Green Bay (9/22), played as a reserve at tight end and snared two receptions for 15 yards.
- At Miami (9/30), started at tight end and hauled in one reception for five vards.
- Against Indianapolis (10/13), played as a reserve at tight end and caught

three passes for six yards. Kept the Titans' second touchdown drive alive with a five-yard grab on third-and-four in the third quarter.

- At Buffalo (10/20), played as a reserve at tight end and snared four receptions for a team-best 50 receiving yards. Reached the 100-reception mark for his career. Posted a special teams tackle on coverage units. Kickstarted the Titans' touchdown drive with a 26-yard grab late in the opening stanza.
- At Detroit (10/27), saw action as a reserve at tight end and caught two passes for 14 yards. Amassed a special teams tackle.
- Against New England (11/3), started at tight end and collected three receptions for 38 yards. Caught a 21-yard pass in the third quarter to set up a first-and-goal.
- At L.A. Chargers (11/10), played as a reserve at tight end and hauled in one pass for 14 yards.
- Against Minnesota (11/17), started at tight end and snared two receptions for 19 yards.

2023 (17/11): Played in all 17 games with 11 starts at tight end and ranked second on the team with 54 receptions and 528 receiving yards with a touchdown. Rushed twice for six yards. Collected a special teams tackle. Led or tied for the team lead in receptions four times in 2023 (vs. LAC, vs. ATL, vs. CAR, vs. SEA). Led the team in receiving yards once in 2023 (vs. SEA).

- Against L.A. Chargers (9/17), tied for the team lead with four catches for 35 yards. Snared a 20-yard reception during the Titans' second touchdown drive in the third quarter.
- At Indianapolis (10/8), started at tight end and hauled in five passes for 33 yards. Hauled in a six-yard pass on third-and-two during the Titans' opening scoring drive in the first quarter.
- Against Atlanta (10/29), started at tight end and tied for the team lead with four receptions for 23 yards. Kept the Titans' second touchdown drive alive with a four-yard catch on third-and-one in the second stanza. Took a handoff and rushed for four yards and a first down on third-and-one in the second quarter. Extended the Titans' final touchdown drive with a 10-yard grab on third-and-four in the final stanza.
- Against Carolina (11/26), saw action as a reserve at tight end and tied for the team lead with four receptions for 45 yards. Posted a special teams tackle on coverage units. Helped set up the Titans' first touchdown with a 25-yard grab down to the Panthers' one-yard line.
- Against Indianapolis (12/3), started at tight end and caught three passes for 62 yards. Set up the Titans first touchdown of the afternoon with a 39-yard catch to the Colts' 22-yard line in the opening quarter.
- At Miami (12/11), snared five passes for 46 yards. Converted a thirdand-four with a seven-yard catch during a Titans' touchdown drive in the fourth quarter. Helped set up the Titans' game-winning touchdown with a 16-yard reception late in the final stanza.
- Against Seattle (12/24), led the team with a career-high-tying six receptions and 63 receiving yards with his first touchdown of the season. Gave the Titans a 7-0 lead with a 12-yard touchdown catch from Derrick Henry early in the second quarter.
- Against Jacksonville (1/7), collected two receptions for 36 yards.
   Hauled in a 21-yard reception down to the Jaguars' 32-yard line during the Titans' opening scoring drive in the first quarter. Extended the Titans' third touchdown drive with a 15-yard grab on third-and-one in the second stanza.

**2022 (17/8):** Named to the Pro Football Writers of America All-Rookie team. Played in all 17 games with eight starts and set a franchise rookie tight end record and ranked second on the team with 450 receiving yards.

Ranked fifth on the squad with 32 receptions. Added three receiving touchdowns. Tied for fifth on the team with seven special teams tackles. Rushed three times for two yards. Okonkwo was one of the NFL's most productive tight ends during the second half of his rookie season. From Week 9 through the end of the season, his 398 receiving yards ranked fifth in the NFL. Led or tied for the team lead in receptions three times in 2022 (at PHI, vs. JAX, at LAC). Led the team in receiving yards four times in 2022 (at IND, at KC, at PHI, at JAX). Led or tied for the team lead in special teams tackles twice in 2022 (at PHI, vs. HOU).

- Against N.Y. Giants (9/11), made his NFL debut as a reserve at tight end and registered his first career reception for 11 yards in the fourth quarter.
- At Indianapolis (10/2), made his first career start at tight end and led the team with 38 receiving yards on three catches, including his first career touchdown grab. Set up the Titans' second touchdown with a 23-yard grab down the left sideline. Increased the Titans' lead to 24-3 with an eight-yard touchdown grab over the middle in the second quarter. Sealed the victory with a seven-yard grab on third-and-four late in the fourth quarter allowing the Titans to run out the clock.
- At Kansas City (11/6), started at tight end and led the team with 48 receiving yards. Snared a reception on a tight end screen and raced 48 yards on the Titans' first play from scrimmage. Helped flip field position by keeping a 57-yard punt out of the end zone that was then downed at the Kansas City three-yard line late in the second quarter.
- Against Denver (11/13), started at tight end and snared a 41-yard reception. Extended the Titans' final scoring drive with a 41-yard catchand-run reception to the Broncos' 20-yard line on third-and-four in the fourth quarter.
- At Philadelphia (12/4), led the team with four receptions and 68 receiving yards. Tied for the team lead with two special teams tackles on coverage units. Set up a Titans' field goal with a 41-yard catch-and-run reception in the second quarter.
- Against Jacksonville (12/11), played as a reserve at tight end and led the team with six catches for 45 yards with a touchdown. Gave the Titans' a 14-7 lead with a 10-yard touchdown reception late in the first quarter. Snared a two-point conversion in the fourth quarter.
- At L.A. Chargers (12/18), started at tight end and tied for the team lead with four receptions for 54 yards. Registered a special teams tackle. Set up the Titans' final touchdown with a 28-yard reception down to the Chargers' 21-yard line in the fourth quarter.
- At Jacksonville (1/7), started at tight end and tied for the team lead with four catches for a team-best 42 receiving yards with a touchdown.
   Extended the Titans' opening scoring drive with a 10-yard grab on thirdand-two in the first stanza. Gave the Titans a 10-0 advantage with a 21-yard touchdown with an over-the-shoulder grab in the end zone in the second quarter.

#### COLLEGE:

• In four seasons at Maryland (2018-21), Okonkwo appeared in 37 games with 20 starts and tallied 77 receptions for 717 yards and eight touchdowns, and added three carries for 72 yards and three scores, including a career-long rush of 54 yards. Did not play during the 2020

season because of myocarditis due to COVID.

- As a senior (2021), started all 13 games and posted career-high marks with 52 catches for 447 yards and a team-leading five touchdowns. His 52 receptions ranked second-most by a tight end in a single season in Maryland history behind only Frank Wycheck (58; 1990), and his 447 receiving yards were the most by a Terps tight end since Vernon Davis (871: 2005).
- As a junior (2020), sat out the season with myocarditis due to COVID.
- As a sophomore (2019), appeared in all 12 games with three starts and tallied 19 catches for 201 yards and two touchdowns. Ranked second on the squad in receptions and third on the team in receiving yards.
- As a freshman (2018), saw action in 12 contests and made four starts.
   Amassed six catches for 69 yards and a score, and rushed three times for 72 yards and three touchdowns, including a career-long rush of 54 yards.
- Graduated from Maryland in May 2021 with a degree in kinesiology and also pursued a graduate degree in technology entrepreneurship.

- Attended Hillgrove (Ga.) High School where he was a consensus threestar recruit.
- Also competed in basketball and track and field (triple jump).
- · He has two older sisters.
- Son of the late Charlton and Isioma Okonkwo.
- Follow Okonkwo on Instagram at @Chig and on X at @ChigTweets.
- Born Chigoziem Charlton Okonkwo on Sept. 8, 1999 in Powder Springs, Ga.

						CHI	g ok	ONK	(WO	S GAI	ИE	-BY	-GA	ME					
2022 Ten	nesse	e Titans			RE	CEIVING				Nov 26		Car	W	р	4	45	11.3	25	0
Date		Орр.	W/L	P/S	No	Yds	Avg	Lq	TD	Dec 3		Ind	L	Ś	3	62	20.7	39	0
Sept 11		NYG	L	р	1	11	11.0	11	0	Dec 11	@	Mia	W	р	5	46	9.2	16	0
Sept 19	@	Buf	L	р	0	0	-	0	0	Dec 17		Hou	L	S	3	36	12.0	22	0
Sept 25		LV	W	p	0	0	-	0	0	Dec 24		Sea	L	S	6	63	10.5	17	1
Oct 2	@	Ind	W	S	3	38	12.7	23	1	Dec 31	@	Hou	L	S	3	34	11.3	21	0
Oct 9	@	Was	W	р	0	0	-	0	0	Jan 7		Jax	W	р	2	36	18.0	21	0
Oct 23		Ind	W	S	0	0	-	0	0	Totals			6-11	17/11	54	528	9.8	39	1
Oct 30	@	Hou	W	р	1	3	3.0	3	0										
Nov 6	@	KC	L	S	1	48	48.0	48	0	2024 Ten	nesse	e Titans			RE	CEIVING			
Nov 13		Den	W	S	1	41	41.0	41	0	Date		Орр.	W/L	P/S	No	Yds	Avg	Lg	TD
Nov 17	@	GB	W	S	1	31	31.0	31	0	Sept 8	@	Chi	L	S	2	15	7.5	17t	1
Nov 27		Cin	L	р	3	35	11.7	17	0	Sept 15		NYJ	L	S	3	16	5.3	8	0
Dec 4	@	Phi	L	р	4	68	17.0	41	0	Sept 22		GB	L	р	2	15	7.5	8	0
Dec 11		Jax	L	р	6	45	7.5	15	1	Sept 30	@	Mia	W	S	1	5	5.0	5	0
Dec 18	@	LAC	L	S	4	54	13.5	28	0	Oct 13		Ind	L	р	3	6	2.0	5	0
Dec 24		Hou	L	р	1	10	10.0	10	0	Oct 20	@	Buf	L	р	4	50	12.5	26	0
Dec 29		Dal	L	S	3	24	8.0	12	0	Oct 27	@	Det	L	р	2	14	7.0	18	0
Jan 7	@	Jax	L	S	3	42	14.0	21t	1_	Nov 3		NE	W	S	3	38	12.7	21	0
Totals			7-10	17/8	32	450	14.1	48	3	Nov 10	@	LAC	L	р	1	14	14.0	14	0
										Nov 17		Min	L	S	2	19	9.5	12	0
2023 Ten	nesse					CEIVING				Nov 24	@	Hou							
Date		Орр.	W/L	P/S	No	Yds	Avg	Lg	TD	Dec 1	@	Was							
Sept 10	@	NO	L	S	0	0	-	0	0	Dec 8		Jax							
Sept 17		LAC	W	S	4	35	8.8	20	0	Dec 15	_	Cin							
Sept 24	@	Cle	L	S	3	7	2.3	6	0	Dec 22	@	Ind							
Oct 1		Cin	W	р	3	29	9.7	13	0	Dec 29	@	Jax							
Oct 8	@	Ind	L	S	5	33	6.6	11	0	Jan 4/5		Hou							
Oct 15		Bal	L	p	2	18	9.0	11	0	Totals			2-8	10/5	23	192	8.3	26	1
Oct 29	_	Atl	W	S	4	23	5.8	12	0										
Nov 2	@	Pit	L	S	3	28	9.3	12	0										
Nov 12	@	TB	L	S	3	27	9.0	15	0										
Nov 19	@	Jax	L	р	1	6	6.0	6	0	I									

				CHIC	G OKO	NKWO	'S NF	L STAT	ristic:	5				
REGU	LAR SEASON				RECI	EIVING				RUSH	ING			
Year	Team	GP	GS	No	Yds	Avg	Lg	TD	Att	Yds	Avg	Lg	TD	
2022	Tennessee	17	8	32	450	14.1	48	3	3	2	0.7	6	0	
2023	Tennessee	17	11	54	528	9.8	39	1	2	6	3.0	4	0	I
2024	Tennessee	10	5	23	192	8.3	26	1	0	0	-	0	0	
NFL T	otals	44	24	109	1,170	10.7	48	5	5	8	1.6	6	0	

## Single-Game Highs

Receptions - 6 (Twice, last vs. Seattle 12/24/23)

Receiving Yards - 68 at Philadelphia (12/4/22)

Long Reception - 48 at Kansas City (11/6/22)

Receiving Touchdowns - 1 (Five times, last at Chicago 9/8/24)

## **Additional Statistics**

Special Teams Tackles - 7 (2022); 1 (2023), 3 (2024)

Fumble Recoveries - 1 (2023)

## **BO BRYCE OLIVER**

WIDE RECEIVER • 6'1" • 213 LBS

COLLEGE: YOUNGSTOWN STATE • ACQUIRED: FREE AGENT - 2024

NFL EXPERIENCE (NFL/TITANS): ROOKIE • HOMETOWN: FORT LAUDERDALE, FLA

GAMES PLAYED/GAMES STARTED: 3/1 (PLAYOFFS: 0/0)



PRO: The Titans signed Bryce Oliver as an undrafted free agent in 2024 and kept him on the practice squad following training camp. The 6-foot-1-inch, 213-pounder possesses the size and strength to compete at wide receiver at the NFL level. The Fort Lauderdale, Fla., native played three seasons at Youngstown State where he saw action in 33 games and racked up 147 receptions for 2,065 yards and 26 touchdowns. Also played two seasons at Kentucky before transferring to the Penguins.

#### TITANS TIDBITS:

 Oliver broke the Youngstown State school record for career receiving touchdowns with 26. He recorded three seasons tallying eight or more touchdowns.

#### CAREER TRANSACTIONS:

- The Fort Lauderdale, Fla., native was originally signed by the Titans as a rookie free agent on May 10, 2024.
- Released by the Titans on Aug. 27, 2024 and signed to the team's practice squad a day later.
- Signed by the Titans to their active roster from the practice squad on Nov. 2, 2024.

#### **SEASON RECAPS:**

**2024 (3/1 - Tennessee):** Has tied for the team lead in special teams tackles twice in 2024 (vs. NE, vs. MIN). Spent the first seven games of the season on the team's practice squad. Made his NFL debut and his first career start against New England (11/3/24).

- Against New England (11/3), started at wide receiver in his first career NFL contest. Registered a special teams tackle on coverage units.
- At L.A. Chargers (11/10), played as a reserve at wide receiver and snared two receptions for 23 yards. Kept the Titans' final touchdown drive alive with his first career reception, a 19-yard grab, on third-and-six in the final stanza.
- Against Minnesota (11/17), saw action as a reserve at wide receiver and snared one pass for 33 yards. Tied for the team lead with a special teams stop on coverage units. Kept the Titans' final scoring drive alive with a 33-yard grab on third-and-11 on the last play of the third quarter.

#### **COLLEGE**:

 Appeared in 33 games over three seasons at Youngstown State (2021-23) where he caught 147 balls for 2,065 yards and 26 touchdowns. Oliver broke the Penguins record for career receiving touchdowns (26) after having at least eight scores in each of his three seasons. Transferred to Youngstown State after three seasons at Kentucky (2018-20) where he played in 20 games and compiled eight receptions for 125 yards with one score.

**AS A GRADUATE (2023),** played in 13 games at Youngstown State and recorded career-highs in receptions (64) and receiving yards (978). Had eight touchdowns on the year. Named second team All-MVFC.

AS A SENIOR (2022), started all 11 games at receiver and was the first Youngstown State wideout since 2010 to be named first team All-MVFC. Caught 59 passes for 821 yards and 10 touchdowns. Had six or more catches in five games, with a high of 12 receptions against Southern Illinois.

**AS A JUNIOR (2021)**, played in nine games with six starts in his first season at Youngstown State. Finished second on the team in receptions (24) and led the team in touchdowns (eight). The eight touchdowns were the most in a season by a Penguin since 2011. Transferred to Youngstown State following the 2020 season.

AS A REDSHIRT SOPHOMORE (2020), played in six games at Kentucky and totaled two catches for 14 yards.

AS A REDSHIRT FRESHMAN (2019), appeared in 12 games for Kentucky, recording six catches for 111 yards with a touchdown for the Wildcats.

#### AS A FRESHMAN (2018), redshirted.

• Graduated from Youngstown State with a degree in general studies in December 2022.

- Attended Dillard (Fla.) High School and amassed 76 receptions for 1,112 yards and five touchdowns in 2016 while leading the Panthers to a district championship.
- Coached by Lorenzo Davis.
- Was a dual-sport athlete, also playing basketball.
- Son of Theresa Oliver.
- Follow Oliver on X at @Oliver8Bryce and on Instagram at @bryceo\_\_.
- Born Bryce Oliver on May 19, 2000 in Fort Lauderdale, Fla.

			E	BRYCE	OLIVE	ER'S (	COLLE	GE ST	<b>TATISTI</b>	CS			
					RECE	EIVING				RUSHI	ING		
<u>Year</u>	Team	GP	No	Yds	Avg	Att	Yds	Avg	Lg	TD			
2018	Kentucky	2	0	0	-	-	0	0	0	-	Ō	0	
2019	Kentucky	12	6	111	18.5	44	1 '	0	0	-	0	0	
2020	Kentucky	6	2	14	7.0	8	0	0	0	-	0	0	
2021	Youngstown	9	24	266	11.1	35	8	0	0	-	0	0	
2022	Youngstown	11	59	821	13.9	57	10	0	0	-	0	0	
2023	Youngstown	13	64	978	15.3	71	8	0	0		0	0	
Colleg	ge Totals	53	155	2190	14.1	44	27	0	0	-	0	0	

### Single-Game Highs

Receptions - 12 vs. Southern Illinois (11/19/22)

Receiving Yards - 181 vs. Duquesne (11/25/23) Long Reception - 71 vs. Robert Morris (9/16/23)

Receiving Touchdowns - 2 (Eight times, last vs. at Murray State

11/18/23)

2024 Ten	nesse	e Titans			RF	CEIVING		DLIV		I Dec 1	@	Was							
	110000		\A//I	D/C	No		Arm	1	TD	Dec 8	•	Jax							
Date		Орр.	W/L	P/S	NO	Yds	Avg	Lg	TD										
Sept 8	@	Chi	L	PS						Dec 15		Cin							
Sept 15		NYJ	L	PS						Dec 22	@	Ind							
Sept 22		GB	L	PS						Dec 29	@	Jax							
Sept 30	@	Mia	W	PS						Jan 4/5		Hou							
Oct 13	_	Ind	ï	PS						Totals			2-8	3/1	3	56	18.7	33	0
Oct 20	@	Buf	ī	PS											-	• • • • • • • • • • • • • • • • • • • •			
Oct 27	@	Det	ī	PS															
	w		L.							1									
Nov 3		NE	W	S	0	0	-	0	0	1									
Nov 10	@	LAC	L	р	2	23	11.5	19	0										
Nov 17		Min	L	p	1	33	33.0	33	0										
Nov 24	@	Hou		'						1									

				BRY	CE OL	.IVER	'S NF	L STATI	ISTICS					
REGU	LAR SEASON				RECI	EIVING				RUSH	ING			
Year	Team	GP	GS	No	Yds	Avg	Lg	TD	Att	Yds	Avg	Lg	TD	
2024	Tennessee	3	1	3	56	18.7	33	0	0	0	-	0	0	
NFL T	otals	3	1	3	56	18.7	33	0	0	0	-	0	0	

## Single-Game Highs

Receptions - 2 at L.A. Chargers (11/10/24)

Receiving Yards - 33 vs. Minnesota (11/17/24)

Long Reception - 33 vs. Minnesota (11/17/24)

Receiving Touchdowns -

## **Additional Career Statistics**

Special Teams Tackles - 2 (2024)

# 78 NICHOLAS PETIT-FRERE

OFFENSIVE LINEMAN • 6'5" • 316 LBS
COLLEGE: OHIO STATE • ACQUIRED: 3RD ROUND - 2022
NFL EXPERIENCE (NFL/TITANS): 3/3 • HOMETOWN: TAMPA, FLA.
GAMES PLAYED/GAMES STARTED: 28/23 (PLAYOFFS: 0/0)



PRO: The Titans used their third-round selection in the 2022 NFL Draft on offensive lineman Nicholas Petit-Frere. The 6-foot-5-inch, 316-pounder from Ohio State brings strength and athleticism to the position group. As a rookie, he started 16 games at right tackle and helped running back Derrick Henry rush for 1,538 yards, which ranked second in the NFL. In 2023, Petit-Frere appeared in just three games and finished his second NFL campaign on injured reserve. The Tampa, Fla., native played in 35 games with the Buckeyes and was a member of three consecutive Big Ten Conference championship teams.

#### **CAREER HIGHLIGHTS:**

• As a rookie in 2022, Petit-Frere started 16 games at right tackle. He joined Michael Roos (2005), Chance Warmack (2013) and Jack Conklin (2016) as the only offensive linemen in the franchise's "Titans era" (1999–present) to start at least 16 games as a rookie.

#### **TITANS TIDBITS:**

- Petit-Frere was about 270 pounds when he arrived at Ohio State, and it
  took him a while to get to his current weight of around 315 pounds. During
  the COVID-19 pandemic, he learned how to cook to help him continue
  his weight progress. He still enjoys cooking to this day, especially a lot of
  pastas, but says he can cook anything. He really enjoys trying out new
  recipes.
- Petit-Frere is trying to learn how to play the piano after playing the cello in middle school.
- Petit-Frere worked for Metropolitan Ministries in high school and would like to continue to be involved in education and causes to help underprivileged children and victims of domestic violence.

#### **CAREER TRANSACTIONS:**

• The Tampa, Fla., native was selected by the Titans in the third round (69th overall) of the 2022 NFL Draft.

#### **SEASON RECAPS:**

#### 2024 (9/5):

- At Chicago (9/8), started at right tackle and helped open holes for Titans' ball carriers to gain 140 rushing yards on 26 carries with a touchdown.
- Against N.Y. Jets (9/15), started at right tackle.
- Against Green Bay (9/22), started at right tackle.
- At Miami (9/30), started at right tackle and cleared the way for Titans' rushers to gain 142 yards on the ground with a pair of rushing scores.
- Against Indianapolis (10/13), saw action as a reserve on special teams.
- At Buffalo (10/20), played right tackle after Jaelyn Duncan left the game after the first series with an injury.
- At Detroit (10/27), was inactive.
- Against New England (11/3), saw action as a reserve on special teams.
- At L.A. Chargers (11/10), saw limited action as a reserve on special teams.
- Against Minnesota (11/17), started at right tackle and rotated reps throughout the game.

**2023 (3/2):** Saw action in three games with two starts at right tackle. Was suspended by the NFL for the first four games of the regular season for gambling. Was not activated for another game. Placed on injured reserve on Nov. 11 and missed the final nine contests.

- In London, against Baltimore (10/15), entered the game as a reserve at left tackle early in the third quarter.
- Against Atlanta (10/29), started at left tackle and protected for an

offensive unit that accumulated 375 total yards, including a 101-yard rushing performance by Derrick Henry. Helped give rookie quarterback Will Levis time to amass 238 passing yards with four touchdown tosses in his first career start. Moved to right tackle late in the second quarter after Chris Hubbard left the game with an injury.

• At Pittsburgh (11/2), started at right tackle but left the game early in the second quarter with an injury.

**2022 (16/16):** Started 16 games at right tackle as a rookie and helped open holes for Derrick Henry to finish second in the NFL with 1,538 rushing yards. Was inactive for one contest.

- Against N.Y. Giants (9/11), made his NFL debut as a starter at right tackle and was a part of an offensive line that allowed just one sack for zero yards on 33 pass attempts.
- Against Las Vegas (9/25), started at right tackle and was a member of an offensive front that allowed just one sack on 27 pass attempts.
- At Indianapolis (10/2), started at right tackle and helped open holes for Derrick Henry to amass 114 rushing yards on 22 carries with a touchdown.
- At Washington (10/9), started at right tackle and helped create running lanes for Derrick Henry to post 102 yards on the ground with two rushing scores
- At Houston (10/30), started at right tackle and helped open holes for Titans' ball carriers to gain 314 rushing yards, the second-highest total in franchise history, including a 219-yard, two-touchdown perfomance by Derrick Henry.
- Against Denver (11/13), started at right tackle and was a part of an offensive front that allowed just one sack on 36 pass attempts.
- At Green Bay (11/17), started at right tackle and blocked for an offense that amassed 408 total yards with four touchdowns.
- At L.A. Chargers (12/18), started at right tackle and opened holes for Derrick Henry to amass 104 rushing yards on 21 carries with a touchdown.
- Against Houston (12/24), started at right tackle and blocked for Derrick Henry to rush for 126 yards on 23 carries with a touchdown. Left the game in the third quarter with an injury.
- At Jacksonville (1/7), started at right tackle and helped open holes for Derrick Henry to amass 109 rushing yards.

#### COLLEGE:

- Played parts of four seasons at Ohio State and saw action in 35 career games with 20 starts. Was a member of three consecutive Big Ten Conference championship teams (2018-20) and was a part of two Ohio State teams that qualified for the College Football Playoffs (2019-2020).
- As a junior (2021), named first team All-Big Ten by both the coaches and media after starting all 12 games at left tackle. Earned first-team All-American honors by the Football Writers Association of America and CBS Sports. Helped Ohio State rank No. 1 in the nation in total offense and scoring offense. Was on the 2021 Outland Trophy watch list.
- As a sophomore (2020), received second-team All-Big Ten honors after starting seven games at right tackle for the eighth-ranked rushing attack in the country. Selected an Ohio State scholar-athlete and named Academic All-Big Ten.
- As a redshirt freshman (2019), saw action in 13 games with one start at left tackle against Northwestern.
- As a true freshman (2018), played in three games as a reserve before being redshirted. Named an Ohio State scholar-athlete.
- · Graduated in the Fall of 2021 with a bachelor's degree in business

marketing from Ohio State.

#### PERSONAL:

- Attended Berkeley Prep (Tampa, Fla.) and was the nation's consensus top-ranked offensive tackle prospect with ESPN, Rivals and 247Sport.
- Was a consensus five-star recruit and one of just three offensive tackles in the 2018 class to receive a five-star designation. Was selected to the Under Armour All-America Game.
- As a senior (2017), was named a finalist for the Franklin D. Watkins Memorial Trophy Award, given to the top African-American high school football player in the country.
- As a junior (2016), helped lead the Buccaneers to the Class 3A state semifinals.
- Also played basketball for three years and participated in track and field as a senior.
- · Was nicknamed The Law Firm in high school.

## • Is the son of Loris Petit-Frere, who is a first-generation American from Haiti.

- Last name is pronounced puh-TEET FRAIR.
- Follow Petit-Frere on X at @NicholasPetit.
- Follow Petit-Frere on Instagram at @nicholas\_petitfrere.
- Born Nicholas Petit-Frere on Sept. 15, 1999 in Port St. Lucie, Fla.

NICHOLAS	PETIT	-ERIER	E'S N	FL STA		C5
----------	-------	--------	-------	--------	--	----

REGU	LAR SEASON			
Year	Team	GP	GS	
2022	Tennessee	16	16	
2023	Tennessee	3	2	
2024	Tennessee	9	5	_
NFL T	otals	28	23	

### **Starts Breakdown:**

2022 - RT 16; 2023 - LT 1, RT 1; 2024 - RT 5


#### **Additional Career Statistics**

Tackles - 1 (2022)

## ZO TONY POLLARD

RUNNING BACK • 6'0" • 209 LBS

COLLEGE: MEMPHIS • ACQUIRED: UNRESTRICTED FREE AGENT (DAL) - 2024 NFL EXPERIENCE (NFL/TITANS): 6/1 • HOMETOWN: MEMPHIS, TENN. GAMES PLAYED/GAMES STARTED: 89/33 (PLAYOFFS: 4/1)



PRO: The Titans signed Tony Pollard early in the 2024 offseason to add experience and a playmaking threat to the offensive backfield. The 6-foot, 209-pounder entered the NFL as a fourth-round pick of the Dallas Cowboys in 2019. The Memphis product served primarily as a backup during his first three seasons with the Cowboys before enjoying a breakout 2022 campaign with 1,007 rushing yards and 12 total touchdowns which led to his first career Pro Bowl nod. Dallas used the franchise tag on Pollard heading into the 2023 season, and he responded with 1,005 yards on the ground and six scores.

#### **CAREER HIGHLIGHTS:**

- In 2023, Pollard started all 17 games for the first time in his career and led the Cowboys with 1,005 rushing yards on a career-high 252 carries with six touchdowns.
- In 2022, Pollard was selected to his first career Pro Bowl after rushing 193 times for 1,007 yards and nine scores, while averaging 5.2 yards-percarry to rank third in the NFL.
- Pollard had a memorable 100-yard kickoff return for a touchdown against the Las Vegas Raiders on Thanksgiving Day in 2021.

#### **TITANS TIDBITS:**

- Pollard's family owns Pollard's Bar-B-Q restaurant in his hometown of Memphis. Starting from humble beginnings, Pollard's was first established as a mobile catering business in 1995. As the demand for their unique southern style of Memphis BBQ grew, Pollard's reopened in the fall of 1996 as a small carry-out catering business. In 2011, Pollard's answered the overwhelming demands of its growing customer base by becoming a dine-in restaurant. With the new expansion came bigger and better things, such as an expanded menu and an upscale renovation by Food Network's Robert Irvine from Restaurant Impossible.
- Pollard was a dynamic kickoff returner at the collegiate level, tying a FBS record with seven career kickoff returns for touchdowns during his Memphis career.

#### **CAREER TRANSACTIONS:**

- The Memphis, Tenn., native was selected by the Dallas Cowboys in the fourth round (128th overall) the 2019 NFL Draft.
- Designated by the Cowboys as the non-exclusive franchise player on March 6, 2023 and signed the franchise tag tender on March 23, 2023.
- Signed by the Titans as an unrestricted free agent on March 14, 2024.

#### **SEASON RECAPS:**

2024 (10/10 - Tennessee): Leads the team with 681 rushing yards and three rushing touchdowns. Ranks second on the team with 30 receptions. Has eight career 100-yard rushing games, including one in 2024 (vs. NE). Has led the team in rushing yards eight times in 2024 (at CHI, vs. NYJ, vs. GB, at MIA, vs. IND, at BUF, at DET, vs. NE). Has led or tied for the team lead in receptions twice in 2024 (vs. NYJ, at MIA).

- At Chicago (9/8), made his Titans debut as the starter at running back and led the team with 82 rushing yards on 16 times with a touchdown.
   Snared three receptions for 12 yards out of the backfield. Gave the Titans an early 7-0 lead with a 26-yard touchdown jaunt off left guard late in the first quarter.
- Against N.Y. Jets (9/15), started at running back and carried the ball 17 times for a team-high 62 yards. Led the team with five receptions for 40 yards. Extended the Titans' second scoring drive with a 22-yard grab down the right sideline on third-and-three just before halftime.
- Against Green Bay (9/22), rushed six times for 14 yards and caught three

passes for 15 yards.

- At Miami (9/30), led the team with 88 rushing yards on 22 carries with a touchdown. Tied for the team lead with two receptions for 20 yards. Registered his 18th career game with at least 100 scrimmage yards. Setup the Titans' first touchdown with a 41-yard jaunt off left tackle to the Dolphins' seven-yard line in the third quarter. Sealed the victory with a four-yard touchdown run on fourth-and-goal late in the final stanza.
- Against Indianapolis (10/13), rushed 17 times for a team-high 93 yards with a touchdown. Snared three receptions out of the backfield. Extended a Titans' scoring drive with a seven-yard run on third-and-three in the second quarter. Gave the Titans a 17-10 advantage with a 23-yard touchdown scamper on third-and-19 in the third stanza.
- At Buffalo (10/20), led the team with 61 rushing yards on 16 carries and in the process reached 4,000 rushing yards for his career. Hauled in two receptions out of the backfield.
- At Detroit (10/27), led the team with 94 rushing yards on 20 carries. Caught three passes for 23 yards.
- Against New England (11/3), rushed a career-high 28 times for a season-best 128 yards. Hauled in three receptions for 26 yards. His 154 scrimmage yards were the second-best scrimmage yard total of his career. Set up the Titans' opening touchdown with a 32-yard rumble down to the Patriots' nine-yard line in the first quarter. Extended the Titans' game-winning drive with a nine-yard run up the middle on third-and-three in overtime.
- At L.A. Chargers (11/10), started at running back and carried the ball nine times for 44 yards. Hauled in four passes for 19 yards.
- Against Minnesota (11/17), started at running back and rushed nine times for 15 yards. Grabbed two receptions for 14 yards.

2023 (17/17, 1/1 - Dallas): Started all 17 games for the first time in his career and led the team with 1,005 rushing yards on a career-high 252 carries with six touchdowns. Also finished third on the offense with a career-best 55 receptions for 311 yards (fifth). Combined with his 1,007 rushing yards in 2022, became the sixth running back in team history to have consecutive 1,000-yard seasons, joining Calvin Hill, Tony Dorsett, Emmitt Smith, DeMarco Murray and Ezekiel Elliott. Started the postseason contest and carried the ball 15 times for 56 yards to go along with seven receptions for 29 yards.

- At N.Y. Giants (9/10), rushed for 70 yards on 14 carries and totaled two touchdowns on the ground, his fourth career game with multiple rushing touchdowns.
- Against N.Y. Jets (9/17), tallied a career-high 25 carries for 72 yards and caught seven passes for 37 yards for a career-high 32 total touches.
- At Arizona (9/24), carried the ball 23 times for a season-best 122 yards (5.3 avg.) third-most rushing yards in a game of his career. It also marked his seventh career 100-yard rushing game and his first since he had 115 yards at Green Bay (11/13/22).
- At L.A. Chargers (10/16), finished with 110 scrimmage yards (30 rushing; 80 receiving), his third game of the season 15th of his career with 100-plus scrimmage yards. Had a 60-yard reception second-longest catch of his career
- Against Washington (11/23), recorded 13 carries for 79 yards and a touchdown while catching six passes for 24 yards, his fourth game with 100 scrimmage yards in 2023 and 16th of his career.
- Against Seattle (11/30), notched 20 carries for 68 yards and a touchdown.
   Marked his third consecutive game with a rushing touchdown, a career-long touchdown streak.
- At Washington (1/7), recorded 17 carries for 70 yards and a score, adding two catches for 16 yards. Eclipsed 1,000 rushing yards on the

season (1,005) to become the sixth running back in team history to have consecutive 1,000-yard seasons.

 Against Green Bay (1/14), made his first career postseason start in the Wild Card Playoff Game and rushed 15 times for 56 yards and a touchdown while catching seven passes for 29 yards. His seven receptions tied for the second-most by a running back in a postseason game in team history.

2022 (16/4, 2/0 - Dallas): Earned his first Pro Bowl nod after seeing action in 16 games with four starts at running back. Set the tone for the Dallas rushing attack, toting the rock 193 times for 1,007 yards - his first career 1,000-yard season - and nine scores, averaging 5.2 yards-per-carry to rank third in the NFL. Also caught a then career-high tying 39 passes for a career-best 371 yards and three scores. Combining his rushing and receiving average, he led the NFL with 5.94 yards-per-touch. Was inactive for one contest. Appeared as a reserve in both postseason games and amassed 21 carries for 99 yards while adding five catches for 23 yards.

- At N.Y. Giants (9/26), led the team with 105 yards (8.1 avg.) on 13 carries.
- At L.A. Rams (10/9), provided 86 yards on eight carries with a 57-yard rushing score the second-longest rushing score of his career.
- Against Chicago (10/30), carried the ball 14 times for 131 yards and a career-best three rushing scores the first Cowboy with three rushing scores since Dak Prescott had three at Atlanta (9/20/20).
- At Green Bay (11/13), toted the rock a career-high 22 times for 115 yards and a score, topping 3,000 career scrimmage yards in the process.
- At Minnesota (11/20), finished with a career-high 189 scrimmage yards (109 receiving; 80 rushing) and two receiving scores. Became the fourth NFL player since 1990 with at least 75 rushing yards, 100 receiving yards and two touchdowns in a game, joining Joey Galloway, Todd Gurley and LaDainian Tomlinson.
- At Jacksonville (12/14), led the offense with 19 carries for 75 yards and caught four passes for 31 yards his seventh game with 100 scrimmage yards.
- At Washington (1/8/23), rushed seven times for 19 yards to surpass 1,000 yards on the ground for the first time in his career.
- At Tampa Bay (1/26), led all rushers with 77 yards on 15 carries in the Wild Card Game.

2021 (15/0, 1/0 - Dallas): Appeared as a reserve in 15 games and rushed for 719 yards and two touchdowns on 130 carries. Caught 39 passes for 337 yards. Also recorded 17 kick returns for 481 yards with a touchdown while tying for second on the team with five special teams tackles. Was inactive for two contests. Saw action in his first career playoff contest and rushed four times for 14 yards and added two receptions for 12 yards.

- At L.A. Chargers (9/19), collected 109 yards and a score on 13 carries and caught three balls for 31 yards in the win.
- Against N.Y. Giants (10/10), produced 14 carries for 75 yards as he teamed with Ezekiel Elliott to give Dallas 200 total rushing yards for the second consecutive game.
- Against Las Vegas (11/25), posted his first career kick return for a touchdown, taking a return back 100 yards. Finished the Thanksgiving Day game with three returns for 129 yards, 10 rushes for 36 yards, four receptions for 32 yards and two special teams tackles.
- At New Orleans (12/2), had a career-long 58-yard scoring jaunt, finishing with 71 yards on seven carries, catching two passes for three yards and returning one kick for 22 yards.
- At N.Y. Giants (12/19), led the team with 74 yards on 12 rushes and caught three passes for 13 yards.
- Against Arizona (1/2), produced nine rushing yards and 49 receiving yards, topping 1,000 scrimmage yards for the season - his first career 1,000-scrimmage yard campaign.

2020 (16/2 - Dallas): Played in all 16 games with two starts at running back and rushed for 435 yards and four touchdowns on 101 carries while catching 28 passes for 193 yards and a touchdown. Finished fourth in the NFL with 766 kickoff return yards and tied for second in the league with 32 returns.

- Against Atlanta (9/20), logged his first career start as Dallas opened the game with two running backs. Topped 100 kickoff return yards for the first time in his career.
- At Washington (10/15), notched a season-long kickoff return of 67 yards.
- At Philadelphia (11/1), rushed seven times for 40 yards, caught two passes for 24 yards and returned three kicks for 49 yards.
- At Minnesota (11/22), rushed five times for 60 yards with a 42-yard touchdown.
- At Baltimore (12/8), posted a season-high 126 kickoff return yards.

2019 (15/0 - Dallas): Saw action as a reserve in 15 games as a rookie and rushed 86 times for 455 yards with two touchdowns. Added 15 catches for 107 yards with a score. Returned 14 kickoffs for 245 yards. Was inactive for one contest.

- Against N.Y. Giants (9/8), made his NFL debut in the opener and had 24 yards on 13 carries.
- Against Miami (9/22), tallied his first career 100-yard outing and touchdown, finishing the game with 103 rushing yards and a score. Teamed with Ezekiel Elliott (125) to mark the fourth time in franchise history the Cowboys had a pair of 100-yard rushers in the same game.
- At Detroit (11/17), posted his first career receiving touchdown on a 21-yard pass from Dak Prescott. Along with Ezekiel Elliott's receiving score, it marked the first time since 2001 Dallas had two running backs each with a receiving touchdown.
- Against the L.A. Rams (12/15), collected a season-high 131 yards on 12 carries with a touchdown. Scored on a 44-yard scamper late in the fourth quarter.

#### COLLEGE:

- In three playing seasons at Memphis (2016-18), Pollard played in 40 games and totaled 139 carries for 973 yards with nine rushing touchdowns and added 1,292 yards on 104 career receptions with nine receiving scores. He was considered one of the best kickoff return specialists in college football, tying a FBS record with seven career kick-return touchdowns, 87 kickoff returns (second in school history), 2,616 kickoff return yards (second in school history), 30.1 kick-return average (school record). He finished his career ranked second in school history with 4,680 all-purpose yards.
- As a junior (2018), saw action in 14 games and set career-bests with 78 rush attempts for 552 yards and six touchdowns, while adding 39 catches for 458 yards and three touchdowns through the air. Returned 27 kickoffs for 667 yards with a touchdown.
- As a sophomore (2017), played in all 13 games and registered 22 kick returns for 881 yards, 30 rushes for 230 yards, 36 receptions for 536 yards and one punt return for two yards. Logged a team-high 1,649 all-purpose yards which was the fourth-most for a season in school history. Led the nation in kick-return average at 40.0 yards per return and tied for FBS lead with four kick returns for touchdowns. Finished as the team's second-leading receiver with 536 yards on 36 catches and the squad's third-leading rusher with 230 yards.
- As a redshirt freshman (2016), played in all 13 games and made seven starts at running back. Made an immediate impact in his first collegiate season as one of college football's top kick returners. Ranked among FBS leaders in kick return total yards (2nd; 1,068), kick return average (8th; 28.1 ypr), kick return touchdowns (2nd; 2) and total kick returns (6th; 38). Rushed for 159 yards on 31 carries with a score. Ranked third on the squad with 29 catches for 298 yards and two touchdowns.
- As a true freshman (2015), redshirted.
- Graduated from Memphis with a degree in sport and leisure management.

- Attended Melrose (Memphis, Tenn.) High School, where he was a twoway all-district selection at both wide receiver and defensive back.
- As a senior (2014), registered over 1,200 receiving yards and 20 touchdowns. Named to The Commercial Appeal 2014 Class 4A-5A Best of the Preps Team after helping the Golden Wildcats to an 8-3 record and a state playoffs appearance. Selected to play in the AutoZone Liberty Bowl All-Star Game.
- As a junior (2013), helped lead Melrose to an 8-4 record and a TSSAA Class 5A state playoffs berth.
- Son of Torria and Tarrance Pollard. Has two siblings, Tneshia and Terrion.
- Follow Pollard on X at @Tp\_5 and on Instagram at @playmaker\_tp.
- Born Tony Randall Pollard on April 30, 1997 in Memphis, Tenn.

								ГО	NY	PO	)LL	AF	RD"	S GAI	M	E-B	Y-C	AN	ЛE									
2019 Dallas		•		RUSH	HING						ECEIVII			2022 Da	llas		•			HING						ECEIVIN		
Date Sont 9	Opp	W/L	P/S	Att	Yds	Avg	Lg	TD O	No	Yds	Avg			Date Sont 11		<b>Opp</b> TB	W/L	<b>P/S</b>	Att 6	Yds 8	Avg	Lg	<b>TD</b>	No	Yds	Avg 7		TD_
Sept 8 Sept 15 @	NYG Was	W	p p	13 4	24 22	1.8 5.5	6 10	0	0	0	3	0	0	Sept 11 Sept 18		Cin	W	5 p	9	43	1.3 4.8	9 17	1	2 4	14 55	13.8		0
Sept 22	Mia	W	p	13	103	7.9	28	1	3	25	8.3	12	0	Sept 26	@	NYG	W	p	13	105	8.1	46	0	0	0	-		0
Sept 29 @		L	p	0	0	-	0	0	0	0	-	0	0	Oct 2	•	Was	W	р	8	6	0.8	9	0	1	2	2	2	0
Oct 6	GB NYJ	L	p n	4	19 13	4.8 4.3	7 10	0	0	0	-	0	0	Oct 9 Oct 16	@	LAR Phi	W	p n	8 11	86 44	10.8 4	57t 15	1	0 2	0 8	4	0 8	0
Oct 13 @ Oct 20	≗ NYJ Phi	W	p p	8	13 28	4.3 3.5	10 11	0	0	0	-	0	0	Oct 16	w	Det	W	p p	12	83	6.9	28	0	2	8 26	13	8 19	0
Nov 4 @		W	p	3	21	7	10	0	1	9	9	9	0	Oct 30		Chi	W	S	14	131	9.4	54t	3	1	16	16		0
Nov 10	Min	L	p	1	-4	-4	-4	0	0	0	-	0	0	Nov 13	@	GB	L	S	22	115	5.2	14	1	3	13	4.3		0
Nov 17 @		W	р	2	12	6	7	0	4	44	11	21t	1	Nov 20	@	Min	W	р	15	80	5.3	20	0	6	109	18.2	68t	2
Nov 24 @ Nov 28	NE Buf	L	p p	4	19 7	4.8 2.3	8	0	3	9	3	8	0	Nov 24 Dec 4		NYG Ind	W	p S	18 12	60 91	3.3 7.6	13 30t	0 2	2 2	1 15	0.5 7.5	_	0
Dec 5 @		Ĺ	ΙA	Ū	,	2.0	7	١		U		v	U	Dec 11		Hou	W	р	10	42	4.2	18	1	4	20			1
Dec 15	LAR	W	р	12	131	10.9	44t	1	2	12	6	8	0	Dec 18	@	Jax	L	p	19	75	3.9	21	0	4	31	7.8	11	0
Dec 22 @		L	р	2	0	0	1	0	0	0	-	0	0	Dec 24	•	Phi	W	р	9	19	2.1	8	0	6	61	10.2	13	0
Dec 29	Was	W 8-8	р <b>15/0</b>	14 <b>86</b>	60 <b>455</b>	4.3 <b>5.3</b>	11 44t	0 <b>2</b>	15	5 <b>107</b>	5_ <b>7.1</b>	5 <b>21t</b>	0 1	Dec 29 Jan 8	@	Ten Was	W	AI q	7	19	2.7	5	0	0	0	_	0	0
Totals		0-0	13/0	00	400	ე.ა	441	4	15	107	1.1	Zit	1	Totals	w	VVas	12-5	16/4	193	1.007	5.2	57t	9	39	371	9.5		3
2020 Dallas	s Cowbo	ys		RUSH	ЛING					R	ECEIVII	NG		Playoffs	i		12.		100	.,	V	•	•	••	•	۷.٠		
Date	Орр	W/L	P/S	Att	Yds	Avg	Lg	TD	No	Yds	Avg	Lg	TD	Jan 16	@	TB	W	p	15	77	5.1	18	0	3	12	4.0		0
Sept 13 @		L W	p S	2	10 6	5 3	6 3	0	2	22	11	18 3	0	Jan 22 Totals	@	SF	<u>L</u> 1-1	p <b>2/0</b>	6 <b>21</b>	22 <b>99</b>	3.7 <b>4.7</b>	10 <b>18</b>	0 <b>0</b>	5	11 23	5.5 <b>4.6</b>		0 <b>0</b>
Sept 20 Sept 27 @	Atl 9 Sea	VV L	5 p	0	0	-	0	0	1	-5	-5	-5	0	IUlais			1-1	2/0	41	33	4.1	10	U	5	23	4.0	0	U
Oct 4	Cle	Ĺ	p	3	16	5.3	8	1	1	16	16	16	0	2023 Da	llas	Cowbo	ys		RUS	HING					R	ECEIVIN	NG	
Oct 11	NYG	W	p	6	30	5	13	0	2	2	1	9	0	Date		Орр	W/L	P/S	Att	Yds	Avg	Lg	TD	No	Yds	Avg	_	TD
Oct 19	Ari	L	р	10	31	3.1	12	0	2	9	4.5	5	0	Sept 10	@	NYG	W	S	14	70	5	25	2	2	12	6		0
Oct 25 @ Nov 1 @		L	p	8 7	16 40	2 5.7	6 14	0	1	6 24	6 12	6 14	0	Sept 17 Sept 24	@	NYJ Ari	W	S S	25 23	72 122	2.9 5.3	23 31	0	7 3	37 -1	5.3 -0.3		0
Nov 1 @ Nov 8	y Phi Pit	L	p p	9	40 57	5.7 6.3	14 20	0	1	1	12 1	14 1	0	Oct 1	w.	NE NE	W	S	23 11	47	5.3 4.3	16	0	3	-1 13	-0.3 4.3	6	0
Nov 22 @		W	р	5	60	12	42t	1	0	0	-	0	0	Oct 8	@	SF	L	S	8	29	3.6	10	0	4	35	8.8		0
Nov 26	Was	L	р	4	12	3	5	0	2	10	5	6	0	Oct 16	@	LAC	W	S	15	30	2	7	0	6	80	13.3	60	0
Dec 8 @		L	p	8	22	2.8	12	0	1	6	6	6	0	Oct 29	ৰ	LAR	W	S	12	53	4.4	13	0	1	2	2		0
Dec 13 @ Dec 20	② Cin SF	W	p S	11 12	39 69	3.5 5.8	17 40t	0 2	2 6	9 63	4.5 10.5	7t 30	1 0	Nov 5 Nov 12	@	Phi NYG	L W	S S	12 15	51 55	4.3 3.7	15 15	0	3	12 0	4	8 0	0
Dec 20 Dec 27	SF Phi	W	5 p	9	12	5.8 1.3	40t 7	0	1	8	10.5	30 8	0	Nov 12 Nov 19	@	Car	W	S	12	55 61	3. <i>1</i> 5.1	22	1	4	19	4.8	12	0
Jan 3 @		L	р	5	15	3	6	0	3	19	6.3	10	0	Nov 23	,	Was	W	S	13	79	6.1	27	1	6	24	4	10	0
Totals		6-10	16/2	101	435	4.3	42t	4	28	193	6.9	30	1	Nov 30		Sea	W	S	20	68	3.4	16	1	3	15	5	12	0
2024 Dallas	- Cowbe		DI	TOUING						В	-COEIVI	'NIC		Dec 10	<u>a</u>	Phi	W	S	16	59	3.7	11	0	7	37	5.3	8	0
2021 Dallas Date	s Cowbo	oys W/L	P/S	USHING Att	yds	Avg	Lg	TD	No	Yds	ECEIVII Avg	ING Lg	TD	Dec 17 Dec 24	@	Buf Mia	L I.	S S	11 12	52 38	4.7 3.2	11 7	0	2	5 5	2.5 5	5 5	0
Sept 9 @		L	p	3	14	4.7	11	0	4	29	7.3	11	0	Dec 24	٥	Det	W	S	16	49	3.1	18	0	1	0	0		0
Sept 19 @	2 LAC	W	p	13	109	8.4	28	1	3	31	10.3	13	0	Jan 7	@	Was	W	S	17	70	4.1	12	1	2	16	8	12	0
Sept 27	Phi	W	р	11	60			0	1	5	5	•	0	Totals			12-5	17/17	252	1005	4.0	31	6	55	311	5.7	60	0
Oct 3 Oct 10	Car NYG	W	p p	10 14	67 75	6.7 5.4	18 17	0	0 4	0 28	7	0 13	0	Playoffs Jan 14	•	GB	ı	S	15	56	3.7	11	1	7	29	4.1	9	0
	NIG NE	W	p	10	41	4.1	9	0	3	22	7.3	13	0	Totals		05	0-1	1/1	15	56	3.7	11	1		29	4.1		0
Oct 31 @	2 Min	W	p	7	26	3.7	7	0	1	1	1	1	0															
Nov 7	Den	L	р	4	11	2.8	8	0	1	32	32	32	0	2024 Te	nnes			7/0	44		SHING		ŦD.	Late		ECEIVIN		
Nov 14 Nov 21 @	Atl 2 KC	W L	p n	11 7	42 50	3.8 7.1	15 31	0	6 2	56 20	9.3 10	19 14	0	Date Sept 8	<u></u>	<b>Opp</b> Chi	W/L L	<b>P/S</b> S	<b>Att</b> 16	<b>Yds</b> 82	<b>Avg</b> 5.1	<b>Lg</b> 26t	<b>TD</b>	<b>No</b> 3	<b>Yds</b> 12	<b>Avg</b> 4.0	Lg T	T <b>D</b> 0
Nov 25	y KC LV	L	p p	10	36	3.6	12	0	4	32	8	13	0	Sept 6	w	NYJ	L	S	17	62	3.6	15	0	5	40	8.0		0
	® NO	W	p	7	71	10.1	58t	1	2	3	1.5		0	Sept 22		GB	Ĺ	S	6	14	2.3	4	0	3	15	5.0	12	0
Dec 12 @		W	ΙÄ										_	Sept 30	@	Mia	W	S	22	88	4.0	41	1	2	20	10.0		0
Dec 19 @		W	р	12	74	6.2		0	3	13	4.3		0	Oct 13	a	Ind Buf	L	S	17	93 61	5.5	23	1	3	-5 1	-1.7		0
Dec 26 Jan 2	Was Ari	W L	p p	8	34 9	4.3	9 5	0	2 3	16 49	8 16.3		0	Oct 20 Oct 27	@	Buf Det	l.	S S	16 20	61 94	3.8 4.7	14 17	0	2 3	4 23	2.0 7.7		0
	2 Phi	W	ΙA								10.0	0.		Nov 3		NE	W	S	28	128	4.6	32	0	3	26	8.7		0
Totals		12-5	15/0	130	719	5.5	58t	2	39	337	8.6	32	0	Nov 10	@	LAC	L	S	9	44	4.9	15	0	4	19	4.8		0
Playoffs	C.F.		_	4	4.4	0.5	0	0		40	0.0	40	^	Nov 17	<u>a</u>	Min	L	S	9	15	1.7	4	0	2	14	7.0	10	0
Jan 16 Totals	SF	0-1	p 1/1	4 4	14 14	3.5 <b>3.5</b>	8 8	0 <b>0</b>	2 2	12 <b>12</b>	6.0 <b>6.0</b>			Nov 24 Dec 1	@	Hou Was												
เบเดเอ		V-1	1/1	7	17	3.5	U	v	· ·	14	0.0	IV	U	Dec 1	<u>w</u>	Jax												
1														Dec 15		Cin												
														Dec 22	@	Ind												
														Dec 29	@	Jax												
														Jan 4/5 Totals		Hou	2-8	10/10	160	681	4.3	41	3	30	168	5.6	22	0
														1 10000				10,	1.			•	•	1 00		•		٠
4																												

				TON	Y POL	LARD	'S NF	L STAT	ISTIC:	S				
REGU	LAR SEASON				RUSI	HING				RECE	IVING			
Year	Team	GP	GS	Att	Yds	Avg	Lg	TD	No	Yds	Avg	Lg	TD	
2019	Dallas	15	0	86	455	5.3	44t	2	15	107	7.1	21t	1	
2020	Dallas	16	2	101	435	4.3	42t	4	28	193	6.9	30	1	
2021	Dallas	15	0	130	719	5.5	58t	2	39	337	8.6	32	0	
2022	Dallas	16	4	193	1,007	5.2	57t	9	39	371	9.5	68t	3	
2023	Dallas	17	17	252	1,005	4.0	31	6	55	311	5.7	60	0	
2024	Tennessee	10	10	160	681	4.3	41	3	30	168	5.6	22	0	
NFL T	otals	89	33	922	4,302	4.7	58t	26	206	1,487	7.2	68t	5	
REGU	LAR SEASON		Pl	JNT RET	TURNS			KIC	KOFF R	ETURNS				
<u>Year</u>	Team	No	FC	Yds	Avg	Lg	TD	No	Yds	Avg	Lg	TD		
2019	Dallas	0	0	0	-	0	0	14	245	17.5	30	0		
2020	Dallas	0	0	0	-	0	0	32	766	23.9	67	0		
2021	Dallas	0	0	0	-	0	0	17	489	28.8	100t	1		
NFL T	otals	0	0	0	-	0	0	63	1,500	23.8	100t	1		
PLAY	DEE6				RUSI	LING				DECE	IVING			
		0.0	00	۱ ۸٬٬			1	TD	l No				TD	
<u>Year</u>	Team	GP	GS	Att	<u>Yds</u>	Avg	<u>Lg</u>	TD	No	<u>Yds</u>	Avg	<u>Lg</u>	TD	—
2021	Dallas	1	0	4	14	3.5	8	0	2	12	6.0	10	0	
2022	Dallas	2	0	21	99	4.7	18	0	5	23	4.6	8	0	
2023	Dallas	1	1	15	56	3.7	11	1	7	29	4.1	9	0	—
NFL T	otais	4	1	40	169	4.2	18	1	14	64	4.6	10	0	
PLAY	OFFS		Pl	JNT RET	URNS			KIC	KOFF R	ETURNS				
Year	Team	No	FC	Yds	Avg	Lg	TD	No	Yds	Avg	Lg	TD		
2021	Dallas	0	0	0	-	0	0	2	50	25.0	32	0		_
NFL T	otals	0	0	0	-	0	0	2	50	25.0	32	0		_
								•						

#### Single-Game Highs

Rushes - 28 vs. New England (11/3/24)

Rushing Yards - 131 (Twice, last vs. Chicago 10/30/22)

Long Rush - 58t at New Orleans (12/2/21)

Touchdowns - 3 vs. Chicago (10/30/22)

Receptions - 7 (Twice, last vs. Philadelphia 12/10/23)

Receiving Yards - 109 at Minnesota (11/20/22)

Long Reception - 68t at Minnesota (11/20/22)

Touchdowns - 2 at Minnesota (11/20/22)

Kickoff Returns - 5 vs. Atlanta (9/20/20)

Kickoff Return Yards - 129 vs. Las Vegas (11/25/21)

Long Kickoff Return - 100t vs. Las Vegas (11/25/21)

Kickoff Return Touchdowns - 1 vs. Las Vegas (11/25/21)

### **Additional Statistics**

Tackles - 1 (2019); 1 (2020)

Two-Point Conversions - 1 run (2019), 1 run (2023)

Fumble Recoveries - 1 (2021), 1 (2024)

#### **Playoff Single-Game Highs**

Rushes - 15 (Twice, last vs. Green Bay 1/14/24)

Rushing Yards - 77 at Tampa Bay (1/16/24)

Long Rush - 18 at Tampa Bay (1/16/23)

Touchdowns - 1 vs. Green Bay (1/14/24)

Receptions - 7 vs. Green Bay (1/14/24)

Receiving Yards - 29 vs. Green Bay (1/14/24)

Long Reception - 10 vs. San Francisco (1/16/22)

Kickoff Returns - 2 vs. San Francisco (1/16/22)

Kickoff Return Yards - 50 vs. San Francisco (1/16/22)

Long Kickoff Return - 32 vs. San Francisco (1/16/22)

## **68 ISAIAH PRINCE**

OFFENSIVE TACKLE • 6'7" • 305 LBS
COLLEGE: OHIO STATE • ACQUIRED: FREE AGENT - 2024
NFL EXPERIENCE (NFL/TITANS): 4/1 • HOMETOWN: GREENBELT, MD.
GAMES PLAYED/GAMES STARTED: 22/6 (PLAYOFFS: 4/4)



**PRO:** The Titans signed Isaiah Prince during the 2024 season to add depth to the offensive front. The Greenbelt, Md., native originally entered the NFL as a sixth-round draft pick of the Miami Dolphins in 2019. The Ohio State product has appeared in 21 games with six starts all at right tackle. The 6-foot-7-inch, 305-pounder started and played every snap for the Cincinnati Bengals during their postseason run to Super Bowl LVI.

#### **CAREER HIGHLIGHTS:**

• In 2021, Prince started and played every snap at right guard during the Cincinnati Bengals run to Super Bowl LVI. He aided the blocking effort for an offense that helped Joe Burrow set team records for passer rating (108.3), passing yards (4611) and passing touchdowns (34), while also paving the way for Joe Mixon's 1,205 rushing yards and 16 total touchdowns.

#### **TITANS TIDBITS:**

Prince was part of the 2015 Ohio State recruiting class with Joe Burrow;
 both lived on the same door floor and became close friends. Titans linebacker Jerome Baker was also part of that class.

#### **CAREER TRANSACTIONS:**

- The Greenbelt, Md, native was orginally selected by the Miami Dolphins in the sixth round (202nd overall) of the 2019 NFL Draft.
- Released by the Dolphins on Dec. 5, 2019.
- Claimed off waivers by the Cincinnati Bengals on Dec. 6, 2019.
- Released by the Bengals on Nov. 11, 2022 and signed to the team's practice squad a day later.
- Signed by the Denver Broncos to a future's contract on Feb. 1, 2023.
- Released by the Broncos on Aug. 27, 2023.
- Signed by the Atlanta Falcons as a free agent on Aug. 30, 2023.
- Released by the Falcons on Sept. 27, 2023.
- Signed by the Titans to the team's practice squad on Oct. 22, 2024.
- Activated from the practice squad to the active roster standard elevation on Nov. 16, 2024.

### **SEASON RECAPS:**

**2024 (1/0 - Tennessee):** Signed to the Titans' practice squad on Oct. 22 and spent three games in that capacity.

• Against Minnesota (11/17), made his Titans debut as a reserve at right tackle and rotated reps throughout the game.

**2023 (2/0 - Atlanta):** Played in two games on special teams units before being waived on Sept. 27.

**2022 (0/0 - Cincinnati):** Placed on injured reserve and missed the first 10 games of the season before being released and spending the rest of the season on the practice squad.

**2021 (15/4, 4/4 - Cincinnati ):** Played in 15 games with four starts at right tackle. Was inactive for one game and did not play in another contest. Started all four postseason contests at right tackle and played every offensive snap, including in Super Bowl LVI.

2020 (0/0 - Cincinnati): Opted out of the season because of COVID-19.

**2019** (4/2 - Miami, 0/0 - Cincinnati): Played in four games with two starts at right tackle for the Dolphins. Did not play in one game and was inactive for nine other contests with Miami. Acquired by the Bengals off waivers on

Dec. 6 and was inactive for all four games with Cincinnati.

• Against L.A. Chargers (9/29), made his NFL debut and first career start at right tackle.

#### **COLLEGE:**

- Played four seasons (2015-18) at Ohio State, appearing in 54 games with 41 starts. Served as the starting right tackle in his final three seasons, starting 41 consecutive games to finish his scareer. Won consecutive Big Ten championships (2017-18).
- Helped register bowl game wins over No. 8 Notre Dame (2016 Fiesta Bowl), No. 8 Southern California (2018 Cotton Bowl) and No. 9 Washington (2019 Rose Bowl). Also played in four victories over Michigan.
- As a senior (2018), was named team captain and earned first-team All-Big Ten Conferene honors from the coaches. Helped the team ranked third in the conference for fewest sacks allowed, while setting Big Ten records for pass completions, yards and touchdowns.
- As a junior (2017), was named third-team All-Big Ten Conference.
- Was the only member of the 2015 recruiting class who played in every game over four seasons.
- Majored in sport industry at Ohio State.

#### PERSONAL:

- Attended Eleanor Roosevelt (Greenbelt, Md.) High School.
- As a senior (2015), earned first-team All-State honors after helping the Raiders to an 11-1 record.
- Named All-Metor three times by the Washington Post.
- Was considered the No. 1 prospect in the state of Marlyland and a No.
- 4 offensive tackle prospect by Rivals.
- Son of Marjorie and Anthony Prince.
- Follow Prince on X at @ThePrince\_59
- Born Isaiah Prince on July 29, 1997 in Greenbelt, Md.

## **ISAIAH PRINCE'S NFL STATISTICS**

REGU	LAR SEASON		
Year	Team	GP	GS
2019	Miami	4	2
2020	Cincinnati	0	0
2021	Cincinnati	15	4
2022	Cincinnati	0	0
2023	Atlanta	2	0
2024	Tennessee	1	0
NFL T	otals	22	6

#### **PLAYOFFS**

Year	Team	GP	GS
2021	Cincinnati	4	4
NFI T	otals	4	4

#### Starts Breakdown:

2019 - RT 1, TE 1; 2021 - RT 4 (Playoffs - RT 4)

## 75 DILLON RADUNZ

OFFENSIVE LINEMAN • 6'6" • 301 LBS

COLLEGE: NORTH DAKOTA STATE • ACQUIRED: 2ND ROUND - 2021 NFL EXPERIENCE (NFL/TITANS): 4/4 • HOMETOWN: BECKER, MINN. GAMES PLAYED/GAMES STARTED: 48/25 (PLAYOFFS: 0/0)



PRO: The Titans used their second-round selection in the 2021 NFL Draft on offensive lineman Dillon Radunz (pronounced "RAY-dinz"), who brings athleticism and versatility to the position group. During his first three seasons, the 6-foot-6-inch, 301-pounder appeared in 39 games with 16 starts, including a career-best 11 starts in 2023. His experience through his first three campaigns included multiple starts at four different positions on the offensive line—every position other than center. A native of Becker, Minn., Radunz declared for the NFL Draft after North Dakota State's lone fall game his senior season, choosing to forego the Bisons' spring football schedule.

#### **CAREER HIGHLIGHTS:**

- In 2023, Radunz returned from a season-ending knee injury during the previous season to record career highs with 16 games played and 11 starts. He logged starts at four different offensive line positions: seven starts at right tackle, two starts at left guard, one start at left tackle and one start at right guard.
- In 2022, Radunz set a career high with four starts, including two starts at right guard and two starts at left guard.
- In 2021, Radunz logged his first career NFL start at left tackle on Thursday Night Football against San Francisco (12/23).

#### TITANS TIDBITS:

- Radunz has a long history with the jersey number 75. At Becker (Minn.) High School, No. 75 was passed down from the previous player of the year to him. After he won the player of the year award, he passed it on to the next winner. Then he was issued the number at North Dakota State and later passed it on to his younger brother, Nick.
- The community fellowship program Alcoholics Anonymous has a special place in Radunz's life due to his father's struggles with alcoholism. His father, Jeff, passed away at the age of 45 in an alcohol-related incident when Dillon was 12.
- During the COVID-19 pandemic in 2020-21, Radunz took up golfing and went hog hunting for the first time in Oklahoma. He is also trying to learn how to play the guitar.
- He was voted by his teammates as the Ed Block Courage Award winner for the Titans in 2023 after coming back from a knee injury that he suffered in 2022.

#### **CAREER TRANSACTIONS:**

 The Becker, Minn., native was selected by the Titans in the second round (53rd overall) of the 2021 NFL Draft.

### **SEASON RECAPS:**

#### 2024 (9/9):

- At Chicago (9/8), started at right guard and helped open holes for Titans' ball carriers to gain 140 rushing yards on 26 carries with a touchdown.
- Against N.Y. Jets (9/15), started at right guard.
- Against Green Bay (9/22), started at right guard.
- At Miami (9/30), started at right guard and cleared the way for Titans' rushers to gain 142 yards on the ground with a pair of rushing scores.
- Against Indianapolis (10/13), started at right guard and was a member of an offensive front that did not allow a sack on 27 pass attempts.
- At Buffalo (10/20), started at right guard.
- At Detroit (10/27), started at right guard and helped open holes for Titans' rushers to gain 158 yards on the ground.
- Against New England (11/3), was inactive.
- At L.A. Chargers (11/10), started at right guard.

• Against Minnesota (11/17), started at right guard.

**2023 (16/11):** Returned from a significant knee injury at the end of the 2022 campaign to play in 16 games with 11 starts and helped open holes for Derrick Henry to finish second in the NFL with 1,167 rushing yards. Made starts at four spots on the offensive front: right tackle (seven), left guard (two), right guard (one) and left tackle (one). Was inactive for the regular season opener.

- Against L.A. Chargers (9/17), returned to the lineup and saw significant action as a reserve at left guard and was a part of an offensive front that blocked for a unit that amassed 341 total yards, including 141 yards on the ground.
- Against Cincinnati (10/1), started at left guard and was a member of an offensive line that protected for a group that accumulated 400 total yards, including 173 yards on the ground.
- At Pittsburgh (11/2), saw significant action as a reserve at right tackle after Nicholas Petit-Frere left the game with an injury early in the second quarter. Also saw a snap at right guard when Daniel Brunskill missed a play because of injury.
- At Tampa Bay (11/12), started at right guard. Moved to left tackle in the second quarter after Andre Dillard left the game with an injury.
- Against Indianapolis (12/3), started at right tackle and helped open holes for Titans' ball carriers to gain 177 yards on the ground, including 102 yards and two rushing scores from Derrick Henry.
- At Miami (12/11), started at right tackle and protected for an offense that amassed a season-best 403 total yards, including a career-high 327 passing yards for Will Levis.
- Against Seattle (12/24), started at right tackle and helped open holes for Titans' rushers to gain 162 yards on the ground.
- Against Jacksonville (1/7), started at right tackle and helped block for Titans' ball carriers to gain 175 yards on the ground, including a season-high 153 rushing yards by Derrick Henry.

**2022 (11/4):** Saw action in 11 games with four starts, two at left guard and two at right guard. Also saw action as a reserve at left tackle. Did not play in three games. Placed on injured reserve on Dec. 21 and missed the final three contests.

- At Washington (10/9), made his first start of the season at right guard and helped create running lanes for Derrick Henry to post 102 yards on the ground with two rushing scores.
- Against Indianapolis (10/23), started at right guard and blocked for Derrick Henry to collect 128 yards on the ground.
- At Green Bay (11/17), made his first career start at left guard and blocked for an offense that amassed 408 total yards with four touchdowns.

**2021 (12/1, 0/0):** Played in 12 games with one start at left tackle during his rookie campaign. Was inactive for five regular season games and the postseason contest. Made his NFL debut at Seattle (9/19/21). Made his first career NFL start against San Francisco (12/23/21).

- At Seattle (9/19), saw action in his first NFL contest on special teams.
- Against Kansas City (10/24), saw significant action at left guard after Rodger Saffold III left the game with an injury. Played limited snaps at right guard after Nate Davis left the game briefly with an injury. Helped block for an offense that registered 369 total yards while only allowing one sack on 28 pass attempts.
- At L.A. Rams (11/7), saw action on special teams and as an extra tight end in jumbo sets.
- Against San Francisco (12/23), made his first career NFL start at left tackle. Helped the Titans convert a season-high nine third downs on 16

attempts in the game, while scoring on four of its five possessions in the second half.

#### COLLEGE:

- Played parts of four seasons at North Dakota State and saw action in 33 career games with 32 starts. Was a member of four Missouri Valley Football Conference championship teams and three NCAA Division I football national championships. Selected as a two-time FCS All-American and 2019 consensus first-team pick.
- As a senior (2020), made his 32nd consecutive and final start at left tackle for the Bison in the Oct. 3 season opener. Participated in the 2021 Reese's Senior Bowl.
- As a junior (2019), was a consensus first team All-American by the Associated Press, AFCA, STATS, HERO Sports, FCS Athletic Directors Association, Walter Camp Football Foundation, Phil Steele and Athlon Sports. Named All-Missouri Valley Football Conference first team after starting all 16 games at left tackle. NDSU rushed for a school-record 4,601 yards and ranked fourth in the FCS with 287.6 rushing yards per game.
- As a sophomore (2018), named All-Missouri Valley Football Conference second team after starting all 15 games at left tackle. Selected HERO Sports FCS sophomore All-American.
- As a redshirt freshman (2017), suffered a season-ending injury in the season opener.
- As a true freshman (2016), redshirted.
- Graduated in December 2020 with a bachelor's degree in industrial engineering and management from North Dakota State.

#### PERSONAL:

- · Married to Abbi.
- Attended Becker (Minn.) High School and was a two-year starting left

## tackle for the back-to-back Minnesota Class 4A state champions in 2014 and 2015. His team went 25-1 over the two title-winning seasons.

- As a senior (2015), was a Top 10 finalist for Mr. Football in Minnesota while helping pave the way for a team that rushed for 3,091 yards and passed for 2,251 yards with 77 touchdowns.
- In 2015, was a team captain and district MVP who earned all-state recognition from the Associated Press, KARE-11 TV and Minnesota Vikings along with all-conference and all-metro honors.
- As a defensive lineman, finished his high school career with 99 solo tackles and 64 assisted tackles, including 14 quarterback sacks.
- Was named all-conference in basketball, where he was a three-year starter.
- Also competed in track and field and was a sixth-place finisher in the shot put at the 2015 Class 2A state meet.
- Has an older sister, Danielle, and a younger brother, Nick, who is an offensive lineman who joined the North Dakota State football program in spring 2020.
- · Last name is pronounced RAY-dinz.
- Follow Radunz on X at @DillonRadunz.
- Follow Radunz on Instagram at @dillon.radunz.
- Born Dillon Jeffrey Radunz on March 28, 1998 in St. Cloud, Minn.

DI	LLON RAD	UNZ	S NF	L STATISTICS
REGU	LAR SEASON			
Year	Team	GP	GS	
2021	Tennessee	12	1	
2022	Tennessee	11	4	
2023	Tennessee	16	11	
2024	Tennessee	9	9	
NFL T	otals	48	25	
PLAY		0.0	00	
	Team	GP	GS	
	Tennessee	0	0	_
NFL T	otais	0	0	
2021 -	<u>Breakdown:</u> LT 1; 2022 - RG 2024 - RG 9	6 - 2, LG	- 2; 202	23 - LG 2, RG 1, LT 1,
	onal Career Sta ackles - 1 (2021		3), 1 (2	2024)

## 41 OTIS REESE IV

LINEBACKER • 6'3" • 214 LBS

COLLEGE: MISSISSIPPI • ACQUIRED: FREE AGENT - 2023

NFL EXPERIENCE (NFL/TITANS): 2/2 • HOMETOWN: LEESBURG, GA.

GAMES PLAYED/GAMES STARTED: 16/3 (PLAYOFFS: 0/0)



**PRO:** The Titans signed Otis Reese IV as a rookie free agent after the 2023 NFL Draft. The 6-foot-3-inch, 214-pounder made the 53-man roster out of training camp and brings a versatile skill set as a defender and also adds value on special teams. As a rookie, he appeared in seven games with three starts at linebacker and registered 16 tackles while also contributing five special teams stops. The Leesburg, Ga., native played in 25 games with one start over two seasons at Georgia before transferring to Mississippi where he recorded 198 tackles, 10 stops for loss, 4.5 sacks, two interceptions, eight passes defensed, a forced fumble and a fumble recovery in 29 games over three seasons.

#### **TITANS TIDBITS:**

- Played safety during his college career, but made the transition to linebacker once he arrived with the Titans.
- When asked what he would be if not an NFL player, Reese said he never considered a plan B. "If I didn't make it, I was going to keep trying until I did."

#### **CAREER TRANSACTIONS:**

- The Leesburg, Ga., native was signed by the Titans as an undrafted free agent on May 12, 2023.
- Waived by the Titans on Sept. 22, 2023 and signed to the team's practice squad four days later.
- Signed by the Titans to their active roster from the practice squad on Dec. 6, 2023.

#### **SEASON RECAPS:**

#### 2024 (9/0):

- At Chicago (9/8), was inactive.
- Against N.Y. Jets (9/15), made his season debut as a reserve on special teams.
- Against Green Bay (9/22), played as a reserve on special teams.
- At Miami (9/30), saw action as a reserve on special teams.
- Against Indianapolis (10/13), registered a special teams tackle on coverage units.
- At Buffalo (10/20), played as a reserve on special teams.
- At Detroit (10/27), saw action as a reserve on special teams.
- Against New England (11/3), played as a reserve on special teams.
- At L.A. Chargers (11/10), saw action as a reserve on special teams.
- Against Minnesota (11/17), played as a reserve on special teams.

**2023** (7/3): Played in seven games with three starts at linebacker as a rookie and registered 16 tackles. Tied for fourth on the team with five special teams tackles. Spent 10 games on the team's practice squad. Tied for the team lead in special teams tackles three times in 2023 (vs. SEA, at HOU, vs. JAX). Made his NFL debut at New Orleans (9/10/23). Posted his first career NFL start against Seattle (12/24/23).

- At New Orleans (9/10), played as a reserve on special teams and notched a special teams stop in his first career NFL contest.
- Against Seattle (12/24), made his first career NFL start at linebacker and produced three tackles. Registered a special teams tackle on coverage units.
- At Houston (12/31), started at linebacker and recorded nine tackles. Posted a special teams stop on coverage units.
- Against Jacksonville (1/7), started at linebacker and collected four tackles. Tied for the team lead with two special teams tackles on coverage units. Stuffed Travis Etienne for no gain on a short pass in the final stanza.

#### COLLEGE:

- Played in 29 games with 27 starts over three seasons at Mississippi and recorded 198 tackles, 10 tackles for loss, 4.5 sacks, two interceptions, eight passes defensed, a forced fumble and a fumble recovery. Transferred to Mississippi from Georgia following the 2019 season. Saw action in 25 games with one start over two seasons at Georgia and recorded 16 tackles.
- As a graduate (2022), started all 11 games and finished second on the team with 84 total tackles, with eight coming for a loss. Added three sacks, one interception, one fumble recovery and four passes defensed.
- As a senior (2021), started in all 13 games in the secondary. Recorded 90 tackles, two tackles for loss, 1.5 sacks and one forced fumble. Helped Ole Miss defense hold eight opponents to 21 points or less.
- As a junior (2020), was ineligible to play due to transfer rules until the final three games of the season. Started at the star position in all three games he was eligible and finished with 24 tackles, an interception and two passes defensed. Transferred to Mississippi from Georgia following the 2019 season.
- As a sophomore (2019), appeared in 14 games for the Bulldogs and recorded three tackles.
- As a freshman (2018), played in 11 games with one start and recorded 13 tackles at Georgia.
- Graduated with a degree in multi-disciplinary studies from Mississippi in May 2023.

- Was a consensus 4-star prospect coming out of Lee County (Ga.) High School and was ranked as the No. 5 outside linebacker nationally, No. 87 overall prospect nationally and the No. 12 prospect in Georgia by 247Sports.
- Helped lead Lee County to a 14-1 season and the GHSA Class 6A Title as a senior in 2017. Named to the USA Today 2017 All-USA Georgia first team defense.
- Honored as the 2017 Class 6A Defensive Player of the Year by both the Atlanta Journal-Constitution and the Georgia Sports Writers Association, in addition to being named a member of the 2017 All-State Class 6A first team defense by both the AJC and GSWA.
- Played a wide range of defensive positions in high school.
- Named an all-state first team defensive back by both the AP and AJC in 2016. Recorded 65 tackles, 10 stops for loss, as well as five sacks and three interceptions as a junior.
- Son of Otis Reese and Tonya Jamison.
- Follow Reese on Instagram at @otreese.
- Born Otis Sylvester Reese IV on July 2, 1998 in Leesburg, Ga.

										0	П	S	R	Ξ	={	E		V'S	GA	ME-	B	Y-C	A	M	=											
2023 Ten	nessee	Titans	6																2024 Te	nnessee '	Titans	6														
Date	Орр	W/L	P/S	Tot S	Solo	Asst	Sk	- Yds	QBP	TFL	Int-	Yds	-TD	PD	FF	FR - '	Yds	SpT	Date	Opp	W/L	P/S	Tot S	olo A	sst	Sk	- Yds	QBP	TFL	Int-	Yds -	-TD	PD	FF F	? - Yds	SpT
Sept 10	@ NO	L	р	0	0	0	0.0	0.0	0	0	0	0	0	0	0	0	0	1	Sept 8	@ Chi	L	IA														
Sept 17	LAC	W	р	0	0	0	0.0	0.0	0	0	0	0	0	0	0	0	0	0	Sept 15	NYJ	L	р	0	0	0	0.0	0.0	0	0	0	0	0	0	0	) (	0 (
Sept 24	@ Cle	L	PS																Sept 22	GB	L	p	0	0	0	0.0	0.0	0	0	0	0	0	0	0	) (	0 (
Oct 1	Cin	W	PS																Sept 30	@ Mia	W	р	0	0	0	0.0	0.0	0	0	0	0	0	0	0	) (	0 (
Oct 8	@ Ind	L	PS																Oct 13	Ind	L	p	0	0	0	0.0	0.0	0	0	0	0	0	0	0	) (	) 1
Oct 15	Bal	L	PS																Oct 20	@ Buf	L	p	0	0	0	0.0	0.0	0	0	0	0	0	0	0	) (	0 (
Oct 29	Atl	W	PS																Oct 27	@ Det	L	р	0	0	0	0.0	0.0	0	0	0	0	0	0	0	) (	0 (
Nov 2	@ Pit	L	PS																Nov 3	NE	W	p	0	0	0	0.0	0.0	0	0	0	0	0	0	0	) (	0 (
Nov 12	@ TB	L	PS																Nov 10	@ LAC	L	р	0	0	0	0.0	0.0	0	0	0	0	0	0	0	) (	0 (
Nov 19	@ Jax	L	PS																Nov 17	Min	L	p	0	0	0	0.0	0.0	0	0	0	0	0	0	0	) (	0 (
Nov 26	Car	W	PS																Nov 24	@ Hou																
Dec 3	Ind	L	PS																Dec 1	@ Was																
Dec 11	@ Mia	W	р	0	0	0	0.0	0.0	0	0	0	0	0	0	0	0	0	0	Dec 8	Jax																
Dec 17	Hou	L	р	0	0	0	0.0	0.0	0	0	0	0	0	0	0	0	0	0	Dec 15	Cin																
Dec 24	Sea	L	S	3	2	1	0.0	0.0	0	0	0	0	0	0	0	0	0	1	Dec 22	@ Ind																
Dec 31	@ Hou	L	S	9	3	6	0.0	0.0	0	0	0	0	0	0	0	0	0	1	Dec 29	@ Jax																
Jan 7	Jax	W	S	4	3	1	0.0	0.0	0	0	0	0	0	0	0	0	0	2	Jan 4/5	Hou																
Totals		6-11	7/3	16	8	8	0.0	0.0	0	0	0	0	0	0	0	0	0	5	Totals		2-8	9/0	0	0	0	0.0	0.0	0	0	0	0	0	0	0	) (	) 1
																			I																	

					OTIS	S RE	ESE	EIV'	S NF	L ST	ATI	STIC	S						
REGUI	LAR SEASON			TAC	KLES						INT	ERCE	PTIOI	NS		FUN	/IBLE	S	
Year	Team	GP	GS	Tot	Solo	Asst	Sk	Yds	QBP	TFL	No	Yds	Lg	TD	PD	FF	FR	Yds	SpT
2023	Tennessee	7	3	16	8	8	0.0	0.0	0	0	0	0	Ō	0	0	0	0	0	5
2024	Tennessee	9	0	0	0	0	0.0	0.0	0	0	0	0	0	0	0	0	0	0	1
NFL To	otals	16	3	16	8	8	0.0	0.0	0	0	0	0	0	0	0	0	0	0	6

<u>Single-Game Highs</u> Tackles - 9 at Houston (12/31/23) Special Teams Tackles - 2 vs. Jacksonville (1/7/24)

# CALVIN RIDLEY

WIDE RECEIVER • 6'1" • 190 LBS

COLLEGE: ALABAMA • ACQUIRED: UNRESTRICTED FREE AGENT (JAX) - 2024 NFL EXPERIENCE (NFL/TITANS): 6/1 • HOMETOWN: FORT LAUDERDALE, FLA. GAMES PLAYED/GAMES STARTED: 76/61 (PLAYOFFS: 0/0)



PRO: The Titans signed Calvin Ridley as an unrestricted free agent early in the 2024 offseason. The 6-foot-1-inch, 190-pounder brings a veteran presence to the receiving corps and is considered by many as one of the best route runners in the NFL. The University of Alabama product has a knack for finding the end zone, having scored at least seven receiving touchdowns in four of the five seasons he has played. Ridley entered the league as the 26th overall pick in the 2018 NFL Draft and spent his first four seasons with the Atlanta Falcons before being traded to the Jacksonville Jaguars in 2023.

#### **CAREER HIGHLIGHTS:**

- In 2023, Ridley started all 17 games for the first time in his career and led the Jaguars with 1,016 receiving yards on 76 catches with a team-best eight receiving scores.
- In 2020, Ridley had his most productive campaign with career-highs in receptions (90) and receiving yards (1,374) to go along with nine touchdowns.
- In 2018, Ridley was named to the Professional Football Writers of America All-Rookie team after snaring 64 passes for 821 yards with a career-best 10 receiving touchdowns.

#### **TITANS TIDBITS:**

- Ridley and his younger brothers spent parts of their childhood growing
  up in foster homes in Fort Lauderdale, Fla. He says that's when football
  saved his life. The Ridley brothers were moved to SOS Children's Village
  in Coconut Creek, Fla a small complex with 10 houses and around 150
  apartments. He used to wake up in the morning and bang on all the doors,
  rounding up everybody to play football. At that time, he realized if he had
  football, he'd be alright.
- When he was younger, Ridley played Pop Warner football in the same league as Baltimore Ravens quarterback Lamar Jackson, Kansas City Chiefs wide receiver Marquise Brown and Ravens cornerback Trayvon Mullen, in the Pompano Beach area of Florida just four miles from the high school he would attend.
- Ridley's younger brother, Riley, played college football at Georgia and was drafted by the Chicago Bears in the fourth round of the 2019 NFL Draft.

#### **CAREER TRANSACTIONS:**

- The Fort Lauderdale, Fla., native was selected by the Atlanta Falcons in the first round (26th overall) of the 2018 NFL Draft.
- Suspended by the NFL for gambling on March 7, 2022.
- Traded by the Falcons to the Jacksonville Jaguars on Nov. 1, 2022.
- Signed by the Titans as an unrestricted free agent on March 15, 2024.

#### **SEASON RECAPS:**

2024 (10/9 - Tennessee): Leads the squad with 36 receptions and 541 receiving yards. Ranks second on the team with three receiving scores. Has 16 career 100-yard receiving games, including one in 2024 (at DET). Has led the team in receiving yards five times in 2024 (at CHI, vs. NYJ, at DET, vs. NE, at LAC). Has led or tied for the team lead in receptions four times in 2024 (at DET, vs. NE, at LAC, vs. MIN).

- At Chicago (9/8), made his Titans debut as a starter at wide receiver and led the team with 50 receiving yards on three catches. Extended the Titans' second touchdown drive with a 22-yard grab on third-and-15 in the second quarter
- Against N.Y. Jets (9/15), started at wide receiver and led the team with 77 receiving yards on four catches with a touchdown. Rushed once for 10 yards with his first career rushing score. Became the first Titans wide receiver with a rushing touchdown and a receiving touchdown in the same

game since Nate Washington accomplished the feat against Indianapolis on Oct. 30, 2011. Kept the Titans' opening touchdown drive alive with a 15-yard grab on third-and-five in the opening quarter. Gave the Titans a 7-0 lead with a 10-yard touchdown scamper on a jet sweep in the opening stanza. Evened the score at 17-17 with a diving 40-yard touchdown catch down the right sideline in the third quarter.

- Against Green Bay (9/22), saw significant action as a reserve at wide receiver and caught one pass for nine yards.
- At Miami (9/30), started at wide receiver and snared one pass for five yards. Rushed once for 10 yards.
- Against Indianapolis (10/13), started at wide receiver and rushed once for nine yards.
- At Buffalo (10/20), started at wide receiver and caught three passes for 42 yards.
- At Detroit (10/27), started at wide receiver and led the team with a career-high-tying 10 catches for 143 yards. Carried the ball once for three yards. Set up the Titans' opening touchdown with a 26-yard grab down to the Lions' 11-yard line in the first quarter. Snared four passes for 79 yards, including a 47-yard bomb during the Titans' second touchdown drive. Became the only Titans/Oilers player with six or more receptions in the first quarter of a game since at least 1978.
- Against New England (11/3), tied for the team lead with five receptions for a team-best 73 yards. Converted a third-and-five with a leaping 14-yard grab during the Titans' game-winning scoring drive in overtime.
- At L.A. Chargers (11/10), led the team with five catches, 84 receiving yards and two receiving scores. Logged his seventh career game with two or more touchdown receptions and his first such game as a member of the Titans. Gave the Titans a 7-3 lead with a 42-yard touchdown grab in the opening quarter. Hauled in a 15-yard touchdown pass late in the fourth quarter.
- Against Minnesota (11/17), led the team with four catches for 58 yards.
   Extended the Titans' opening scoring drive with a 21-yard grab in traffic on third-and-nine in the opening quarter. Tallied his fifth consecutive game with a catch of at least 20 yards, matching his career-best streak (2018 and 2023).

**2023 (17/17 - Jacksonville):** Started all 17 games at wide receiver in his only season with the Jaguars and produced 76 receptions for a team-high 1,016 yards with a team-best eight receiving scores.

- At Indianapolis (9/10), made his Jaguars debut and hauled in a seasonbest eight catches for 101 yards, including a nine-yard scoring grab from Trevor Lawrence in the opening quarter.
- At Buffalo (10/8), posted seven receptions for 122 receiving yards.
- Against Tennessee (11/19), registered seven catches for 103 yards, including scoring grabs of three and 20 yards.
- At Houston (11/26), notched five receptions for 89 yards with a one-yard touchdown grab.
- At Tampa Bay (12/24), posted six catches for 90 yards with a pair of scoring strikes from 18 and one yard in the second half.
- At Tennessee (1/7), snared six passes for 106 yards with a 59-yard touchdown grab in the second stanza.

**2022 (0/0 - Atlanta; 0/0 - Jacksonville):** Suspended by the NFL for the entire season for gambling. Traded by the Falcons on Nov. 1 to the Jaguars for 2023 and 2024 draft picks.

**2021 (5/5 - Atlanta):** Started five games at wide receiver and caught 31 passes for 281 yards with two receiving scores. Was inactive for two games. Spent the final 10 games on the team's non-football injury list.

- At Tampa Bay (9/19), notched seven receptions for 63 yards with a threeyard touchdown pass from Matt Ryan.
- At N.Y. Giants (9/26), hauled in a season-best eight catches for 61 yards.
- At Miami (10/24), snared four passes for 26 yards with a five-yard touchdown catch from Matt Ryan.

**2020 (15/15 - Atlanta):** Started 15 games at wide receiver and tallied single-season career-highs with 90 receptions and 1,374 receiving yards to go along with nine touchdown catches. Eclipsed 100 receiving yards in eight games in 2020, the most in the NFL and the third-most in a single season in franchise history. Was inactive for one contest.

- Against Seattle (9/13), posted nine catches for 130 yards with two touchdown receptions.
- At Dallas (9/20), registered seven receptions for 109 yards with two receiving scores.
- Against Chicago (9/27), recorded his third consecutive 100-yard receiving performace with 110 yards on five catches.
- Against Carolina (10/11), hauled in eight passes for 136 yards.
- Against New Orleans (12/6), notched five catches for 108 receiving yards.
- At L.A. Chargers (12/13), tallied eight receptions for 124 yards with a 39-yard scoring catch.
- Against Tampa Bay (12/20), set single-game career highs with 10 receptions and 163 receiving yards, including a 12-yard touchdown reception from Matt Ryan.
- At Kansas City (12/27), collected five receptions for 130 yards.

2019 (13/10 - Atlanta): Saw action in 13 games with 10 starts and totaled 63 receptions for a then career-high 866 yards and seven touchdowns. Placed on injured reserve on Dec. 10 and missed the final three regular season games.

- At Minnesota (9/8), hauled in four catches for 64 yards, including a 20-yard touchdown pass from Matt Ryan in the fourth quarter.
- Against Philadelphia (9/15), collected eight receptions for 105 yards with a 34-yard touchdown grab.
- At Houston (10/6), snared five catches for 88 yards with a 29-yard scoring grab.
- At Carolina (11/17), posted eight receptions for a season-best 143 receiving yards with a touchdown.
- Against New Orleans (11/28), recorded eight catches for 91 yards.

2018 (16/5 - Atlanta): Played in all 16 games with five starts at wide receiver and led all rookie receivers in the NFL with 821 receiving yards and a team-high 10 receiving touchdowns. Posted 64 receptions. Named to the All-Rookie team by the Professional Football Writers of America. Set an NFL rookie record with six receiving scores in a team's first four games.

- Against Carolina (9/16), hauled in four catches for 64 yards, including his first career NFL touchdown on an 11-yard pass from Matt Ryan in the second quarter.
- Against New Orleans (9/23), became the first Falcons rookie to record three receiving touchdowns in a game and the seventh player to do so in franchise history. Notched seven catches for 146 yards, including a careerlong 75-yard score.
- Against Cincinnati (9/30), posted four receptions for 54 yards with two touchdowns.
- At Washington (11/4), tallied six receptions for 71 yards, including a 41-yard touchdown grab.
- At New Orleans (11/22), notched eight catches for 93 yards with a score.
- At Carolina (12/23), registered three receptions for 90 yards including a touchdown. Tied a career-long with a 75-yard scoring grab from Matt Ryan in the third quarter.

#### COLLEGE:

 Played in 44 games over three seasons (2015-17) at Alabama and finished his career second in Crimson Tide history with 224 receptions and

- 19 receiving touchdowns. He also ranked third with 2,781 receiving yards, while totaling eight career 100-yard receiving games to tie for third in the Alabama record books.
- As a junior (2017), named first team All-SEC by the coaches after leading the Tide with 63 catches for 967 yards and five touchdown receptions. His 967 yards were good for third in the SEC while his 63 receptions ranked sixth in the conference. Collected a team-high 15 explosive receptions of 20-plus yards and led all wideouts with 41 catches that went for a first down or a touchdown.
- As a sophomore (2016), posted 72 catches for 769 yards with seven touchdowns. Notched five or more catches in 20 of his 30 career games played and 39 of his receptions went for a first down or a touchdown. Also rushed five times for 21 yards and a touchdown.
- As a true freshman (2015), selected to the SEC All-Freshman team and the All-SEC second team by the Associated Press after setting the Alabama single-season freshman receiving record with 1,045 yards, eclipsing the previous mark of 1,000 held by Amari Cooper (2012). Reeled in a team-leading 89 catches with 17 of his grabs going for 15-plus yards, including five of his seven scores. Had a team-leading 44 receptions for a first down or score and recorded five or more catches in nine of his 11 starts and 11 games overall.

- Attended Monarch (Coconut Creek, Fla.) where he was ranked as the nation's top-ranked wide receiver by ESPN, 247Sports and Rivals.
- Participated in the 2014 Under Armour All-America Game and invited to Nike's "The Opening" where he captured MVP honors.
- As a senior (2014), was only able to play three games due to Florida age restriction rules, which doesn't allow anyone over the age of 19 and nine months to be eligible. Hauled in 18 passes for 420 yards and four touchdowns.
- As a junior (2013), named a second-team All-State selection after catching 41 passes for 1,131 yards and 12 touchdowns.
- Follow Ridley on X at @CalvinRidley1 and on Instagram at @justdoit\_cb3.
- Born Calvin Orin Ridley on Dec. 20, 1994 in Fort Lauderdale, Fla.

						CAL	.VIN	RIDI	LEY'S	GAN	IE.	BY-	GA	ME					
2018 Atla	nta Fa	alcons			RE	CEIVING													
Date Sont 6	@	Opp.	W/L	P/S	No	Yds	Avg	Lg	TD_	2021 Atla	nta F		\A//I	D/C		ECEIVING	Δνα	۱a	TD
Sept 6 Sept 16	@	Phi Car	L W	p p	0 4	0 64	16.0	22	0	Date Sept 12		Opp. Phi	W/L L	<b>P/S</b>	<b>No</b> 5	<b>Yds</b> 51	<b>Avg</b> 10.2	<b>Lg</b> 16	<b>TD</b> 0
Sept 23		NO	Ľ	p	7	146	20.9	75t	3	Sept 19	@	TB	Ĺ	S	7	63	9.0	22	1
Sept 30		Cin	L	р	4	54	13.5	30t	2	Sept 26	@	NYG	W	S	8	61	7.6	20	0
Oct 7	@	Pit	L	р	4	38	9.5	21	0	Oct 3		Was	L	S	7	80	11.4	21	0
Oct 14 Oct 22		TB NYG	W W	p	3 5	47 43	15.7 8.6	22 19	0	Oct 10 Oct 24	@	NYJ Mia	W	IA S	4	26	6.5	11	1
Nov 4	@	Was	W	p p	6	43 71	11.8	40t	1	Oct 24	w	Car	L	IA	4	20	0.5	- 11	'
Nov 11	@	Cle	Ľ	S	3	37	12.3	31	0	Nov 7	@	NO	W	NFI					
Nov 18		Dal	L	р	3	32	10.7	14	0	Nov 14	@	Dal	L	NFI					
Nov 22	@	NO	L	p	8	93	11.6	50	1	Nov 18		NE	L	NFI					
Dec 2	@	Bal	L	S	3 1	22	7.3	10	0	Nov 28	@	Jax	W	NFI					
Dec 9 Dec 16	@	GB Ari	L W	S S	5	10 42	10.0 8.4	10 14	0	Dec 5 Dec 12	@	TB Car	L W	NFI NFI					
Dec 10	@	Car	W	р	3	90	30.0	75t	1	Dec 12	@	SF	Ľ	NFI					
Dec 30	@	TB	W	S	5	32	6.4	12	1	Dec 26		Det	W	NFI					
Totals			7-9	16/5	64	821	12.8	75t	10	Jan 2	@	Buf	L	NFI					
0040 Atlant	F					-051/11/0				Jan 9		NO		NFI	24	204	0.4	20	
2019 Atla Date	nta F		W/L	P/S	No RE	CEIVING Yds	Δνα	La	TD	Totals			7-10	5/5	31	281	9.1	22	2
Sept 8	@	Opp. Min	VV/L	S	4	64	<b>Avg</b> 16.0	<b>Lg</b> 20t	1	2023 Jac	ksonv	ille Jaqu	ıars		R	ECEIVING			
Sept 15	Ü	Phi	W	S	8	105	13.1	34t	1	Date		Opp.	W/L	P/S	No	Yds	Avg	Lg	TD
Sept 22	@	Ind	L	p	1	6	6.0	6	0	Sept 10	@	Ind	W	S	8	101	12.6	29	1
Sept 29		Ten	L	S	3	32	10.7	21	0	Sept 17		KC	L	S	2	32	16.0	26	0
Oct 6	@	Hou	L	S	5	88	17.6	29t	1	Sept 24		Hou	L	S	3	40	13.3	21	0
Oct 13 Oct 20	@	Ari LAR	L	S	4	48 30	12.0 7.5	23 14	1 0	Oct 1 Oct 8	@	Atl Buf	W	S S	2 7	38 122	19.0 17.4	30t 32	1 0
Oct 27		Sea	Ĺ	p p	4	70	17.5	30	0	Oct 15	<b>w</b>	Ind	W	S	4	30	7.5	10	0
Nov 10	@	NO	W	S	3	28	9.3	15	o l	Oct 19	@	NO	W	S	1	5	5.0	5	0
Nov 17	@	Car	W	S	8	143	17.9	36	1	Oct 29	@	Pit	W	S	6	83	13.8	27	0
Nov 24		TB	L	S	6	85	14.2	21t	1	Nov 12		SF	L	S	2	20	10.0	11	0
Nov 28		NO	L	S	8	91	11.4	18	0	Nov 19	_	Ten	W	S	7	103	14.7	34	2
Dec 8 Dec 15	@	Car SF	W W	S IR	5	76	15.2	18	1	Nov 26 Dec 4	@	Hou Cin	W	S S	5 4	89 26	17.8 6.5	45 21	1 0
Dec 13	w	Jax	W	IR						Dec 4	@	Cle	Ĺ	S	4	53	13.3	16	0
Dec 29	@	TB	W	IR						Dec 17	Ŭ	Bal	Ĺ	S	5	39	7.8	13	0
Totals			7-9	13/10	63	866	13.7	36	7	Dec 24	@	TB	L	S	6	90	15.0	25	2
0000 441										Dec 31		Car	W	S	4	39	9.8	14	0
2020 Atla Date	nta F		W/L	P/S	No RE	CEIVING Yds	Avg	La	TD	Jan 7 Totals	@	Ten	9-8	S 17/17	6 <b>76</b>	106 <b>1016</b>	17.7 <b>13.4</b>	59t <b>59t</b>	<u> </u>
Sept 13		Opp. Sea	VV/L	S	9	130	14.4	<b>Lg</b> 22	2	Iotais			3-0	11/11	70	1010	13.4	331	۰
Sept 20	@	Dal	Ĺ	S	7	109	15.6	25	2	2024 Ten	nesse	e Titans			R	ECEIVING			
Sept 27		Chi	L	S	5	110	22.0	63	0	Date		Орр.	W/L	P/S	No	Yds	Avg	Lg	TD
Oct 5	@	GB	L	S	0	0	-	0	0	Sept 8	@	Chi	L	S	3	50	16.7	22	0
Oct 11	@	Car	L \\/	S	8	136	17.0	26 19	0	Sept 15		NYJ GB	L	S	4 1	77 9	19.3 9.0	40t 9	1 0
Oct 18 Oct 25	w	Min Det	W L	S S	6 5	61 69	10.2 13.8	18 27	1	Sept 22 Sept 30	@	Mia	W	p S	1	9 5	9.0 5.0	9 5	0
Oct 29	@	Car	W	S	3	42	14.0	19	Ó	Oct 13	٣	Ind	Ľ	S	0	0	-	0	0
Nov 8	-	Den	W	IA	-		***			Oct 20	@	Buf	Ĺ	S	3	42	14.0	33	0
Nov 22	@	NO	L	S	5	90	18.0	46	0	Oct 27	@	Det	L	S	10	143	14.3	47	0
Nov 29		LV	W	S	6	50	8.3	16	1	Nov 3	_	NE	W	S	5	73	14.6	25	0
Dec 6	@	NO LAC	L	S S	5 8	108 124	21.6	31 39t	0	Nov 10 Nov 17	@	LAC Min	L	S S	5 4	84 58	16.8 14.5	41t 21	2
Dec 13 Dec 20	w	TB	I	S	0 10	163	15.5 16.3	33	1 1	Nov 17 Nov 24	@	Hou	L	0	4	00	14.0	۷1	U
Dec 27	@	KC	Ĺ	S	5	130	26.0	54	Ö	Dec 1	@	Was							
Jan 3	@	ТВ	L	S	8	52	6.5	18	0	Dec 8		Jax							
Totals			3-12	15/15	90	1374	15.3	63	9	Dec 15	_	Cin							
										Dec 22 Dec 29	@	Ind Jax							
										Dec 29 Jan 4/5	w	Hou							
										Totals		1100	2-8	10/9	36	541	15.0	47	3

				CAL	LVIN K	IDLEY	'S NF	LSIAI	ISTICS	•				
REGU	LAR SEASON				REC	EIVING				RUSH	IING			
Year	Team	GP	GS	No	Yds	Avg	Lg	TD	Att	Yds	Avg	Lg	TD	
2018	Atlanta	16	5	64	821	12.8	75t	10	6	27	4.5	9	0	
2019	Atlanta	13	10	63	866	13.7	36	7	2	34	17.0	19	0	
2020	Atlanta	15	15	90	1,374	15.3	63	9	5	1	0.2	8	0	
2021	Atlanta	5	5	31	281	9.1	22	2	0	0	0.0	0	0	
2022	ATL/JAX	0	0	0	0	-	0	0	0	0	-	0	0	
2023	Jacksonville	17	17	76	1,016	13.4	59t	8	9	23	2.6	18	0	
2024	Tennessee	10	9	36	541	15.0	47	3	4	32	8.0	10t	1_	
NFL To	otals	76	61	360	4,899	13.6	75t	39	26	117	4.5	19	1	

### Single-Game Highs

Receptions - 10 (Twice, last at Detroit 10/27/24)

Receiving Yards - 163 vs. Tampa Bay (12/20/20)

Long Reception - 75t (Twice, last at Carolina 12/23/18)

Receiving Touchdowns - 3 at New Orleans (9/23/18)

Rushes - 3 vs. Cincinnati (12/4/23)

Rushing Yards - 19 at New Orleans (11/10/19)

Long Rush - 19 at New Orleans (11/10/19)

Rushing Touchdowns - 1 vs. N.Y. Jets (9/15/24)

### **Additional Statistics**

Misc. Tackles - 1 (2019); 2 (2021); 1 (2023), 2 (2024)

Fumble Recoveries - 1 (2018)

Kickoff Returns - 2 for 50 yards, 32 long return (2018)

Two-Point Conversions - 1 reception (2019); 1 reception (2020);

1 reception (2023)

# I MASON RUDOLPH

QUARTERBACK • 6'5" • 235 LBS • COLLEGE: OKLAHOMA STATE ACQUIRED: UNRESTRICTED FREE AGENT (PIT) - 2024 NFL EXPERIENCE (NFL/TITANS): 7/1 • HOMETOWN: ROCK HILL, S.C. GAMES PLAYED/GAMES STARTED: 25/16 (PLAYOFFS: 1/1)



**PRO:** The Titans signed veteran Mason Rudolph early in the 2024 offseason to bring an experienced signal caller to the quarterback room. The 6-foot-5-inch, 235-pounder entered the NFL as a third-round pick of the Pittsburgh Steelers in 2018. The Oklahoma State product spent his first six NFL campaigns with the club, appearing in 21 regular season games with 13 starts and amassing 3,085 yards and 19 touchdowns. The Rock Hill, S.C., native has registered a 8-4-1 record in his first 13 starts in the NFL.

#### **CAREER HIGHLIGHTS:**

- In 2023, Rudolph started the final three regular season games for the Steelers and led the team to a 3-0 record and a playoff berth. He completed 55 of 74 passes for 719 yards with three touchdowns for a 118.0 passer rating.
- In 2019, Rudolph saw action in 10 games with eight starts for the Steelers and completed 176 of 283 passes for 1,765 yards with 13 touchdowns for a 82.0 passer rating.

#### **TITANS TIDBITS:**

- Rudolph comes from an athletic family. His mother, Jamie, ran track at Liberty University and his dad, Brett, played football at the University of North Carolina. His younger brother, Logan, played on the defensive line at Clemson from 2017-19.
- Rudolph has a strong connection to 2024 first-round quarterback Drake Maye. In the mid-1980s, Drake's father, Mark, was the starting quarterback at North Carolina and his roommate was Mason's dad, Brett, a linebacker on the Tar Heels. The two fathers have stayed close in the years since college, and their children grew up together. Mason's memories with the Mayes go back as far as he can remember. When the Rudolphs lived in Virginia, the families would go on vacation together once or twice each year. After the Rudolphs moved to Rock Hill, S.C., when Mason was in middle school, they were a 45-minute drive from the Mayes' home in Huntersville, N.C. The boys went to each other's basketball and football games.

#### **CAREER TRANSACTIONS:**

- The Rock Hill, S.C., native was selected by the Pittsburgh Steelers in the third round (76th overall) of the 2018 NFL Draft.
- Signed by the Steelers as an unrestricted free agent on May 17, 2023.
- Signed by the Titans as an unrestricted free agent on March 15, 2024.

#### **SEASON RECAPS:**

#### 2024 (4/3 - Tennessee):

- At Chicago (9/8), did not play as the backup quarterback.
- Against N.Y. Jets (9/15), did not see action as the backup quarterback.
- Against Green Bay (9/22), did not play as the backup quarterback.
- At Miami (9/30), entered the game midway through the first quarter after Will Levis left with an injury. Completed nine of 17 passes for 85 yards in his Titans debut. Directed seven total scoring drives—five field goals and two touchdowns. Extended the Titans' opening scoring drive with a five-yard toss to Josh Whyle on third-and-four in the first quarter. Set up Nick Folk's field goal before halftime with a 27-yard strike to Tyler Boyd with one second remaining in the first half.
- Against Indianapolis (10/13), did not see action as the backup quarterback.
- At Buffalo (10/20), started at quarterback and completed 25 of 40 passes for 215 yards with a touchdown and an interception. Rushed five times for 13 yards. Extended the Titans' opening scoring drive with a pair of

conversions in the first quarter: a five-yard toss to Nick Westbrook-Ikhine on third-and-three and a 12-yard strike to Tyler Boyd on third-and-10. Kickstarted the Titans' touchdown drive with a 26-yard connection to Chig Okonkwo late in the opening stanza. Gave the Titans a 10-0 advantage by rolling out of the pocket and finding Westbrook-Ikhine for a four-yard touchdown pass in the second quarter.

- At Detroit (10/27), started at quarterback and completed 22 of 38 passes for 266 yards with a touchdown and two interceptions. Scrambled four times for 29 yards with a rushing score. Kickstarted the Titans' opening touchdown drive with a 33-yard connection to Josh Whyle over the middle in the first quarter. Evened the score at 7-7 with his first career rushing touchdown from 11 yards out in the opening stanza. Set up the Titans' second touchdown with a 47-yard bomb to Calvin Ridley in the second quarter. Made it a 14-14 contest with a five-yard touchdown strike to Nick Westbrook-Ikhine in the second stanza.
- Against New England (11/3), started at quarterback and completed 20 of 33 passes for 240 yards with two touchdowns and an interception for a 90.5 passer rating. Rushed four times for 19 yards. Registered his third career game-winning drive and his first as a member of the Titans. Extended the Titans' first touchdown drive with a 13-yard scamper on third-and-12 in the opening stanza. Gave the Titans an early 7-0 lead with a nine-yard touchdown toss to Nick Vannett in the first quarter. Kept the Titans' second scoring march alive with a 13-yard completion to Nick Westbrook-Ikhine on third-and-10 in the third quarter. Gave the Titans a 17-10 advantage with a six-yard touchdown strike to Westbrook-Ikhine on third-and-six in the fourth stanza. Converted a third-and-five with a 14-yard connection to Calvin Ridley during the Titans' game-winning scoring drive in overtime.
- At L.A. Chargers (11/10), did not play as the backup quarterback.
- Against Minnesota (11/17), did not play as the backup quarterback.

**2023 (4/3, 1/1 - Pittsburgh):** Saw action in four games with three starts at quarterback and completed 55 of 74 passes for 719 yards with three touchdowns for a 118.0 passer rating. Was inactive for 12 contests and did not play in another game. Started his first career postseason contest and connected on 22 of 39 passes for 229 yards with two touchdowns and an interception.

- Against Cincinnati (12/23), made his first start of the season and completed 17 of 27 passes for 290 yards with two touchdowns for a 124.0 passer rating in the win. Found George Pickens for an 86-yard touchdown in the first quarter and a 66-yard score in the third stanza.
- At Seattle (12/31), started at quarterback and connected on 18 of 24 passes for 274 yards in the victory.
- At Baltimore (1/6), started the regular season finale and completed 18 of 20 passes for 152 yards with a 71-yard touchdown strike to Diontae Johnson in the fourth quarter. Set a career-high by completing 90 percent of his passes.
- At Buffalo (1/15), started his first career postseason contest and connected on 22 of 39 passes for 229 yards with two touchdowns and an interception. Found Diontae Johnson for a 10-yard score in the second quarter and hooked up with Calvin Austin III for a seven-yard touchdown strike in the final stanza.

2022 (0/0 - Pittsburgh): Was inactive for all 17 games.

**2021 (2/1, 0/0 - Pittsburgh):** Played in two games with one start and completed 35 of 58 passes for 277 yards with a touchdown and an interception. Did not play as the backup quarterback in 15 contests.

• Against Detroit (11/14), started at quarterback and completed 30 of 50

passes for 242 yards with a touchdown and an interception. Also rushed for 36 yards, including a career-long run of 26 yards.

- At Kansas City (12/26), completed five of eight passes for 35 yards. Also recorded a 17-yard run.
- **2020 (5/1, 0/0 Pittsburgh):** Played in five games with one start and finished the season with 25 completions for 324 yards and two touchdowns with an interception. Did not play as the backup quarterback in 11 contests.
- At Cleveland (1/3), completed 22 of 39 passes for 315 yards with two touchdowns and an interception in only start of the season. Recorded his first career 300-yard passing game.
- **2019 (10/8 Pittsburgh):** Played in 10 games with eight starts and completed 176 of 283 passes for 1,765 yards with 13 touchdowns and nine interceptions for a 82.0 passer rating. Rushed 21 times for 42 yards. Did not play as the backup quarterback in four contests and was inactive for another game. Placed on injured reserve on Dec. 24 and missed the regular season finale.
- Against Seattle (9/15), made his NFL debut, entering the game in the second half for an injured Ben Roethlisberger and completing 12 of 19 passes for 112 yards with two touchdowns and an interception for a 92.4 passer rating.
- At San Francisco (9/22), made his first career start and completed 14 of 27 passes for 174 yards with a season-long 76-yard touchdown pass to JuJu Smith-Schuster.
- Against Cincinnati (9/30), completed 24 of 28 passes for 229 yards with two touchdowns for a season-high 124.6 passer rating in his first start at home
- Against Indianapolis (11/3), started at quarterback and recorded a season-high 26 completions with a touchdown in a win.

2018 (0/0 - Pittsburgh): Was inactive for all 16 games as a rookie.

#### COLLEGE:

- Played four seasons (2014-17) at Oklahoma State and finished his career holding no fewer than 54 school records, including single-season and career marks for passing yards, passing touchdowns and pass efficiency. Ranked fourth in Big-12 history with 13,618 career passing yards and third with a 324.2 passing yards per game average. Led the Cowboys to a 32-9 record as a starting quarterback becoming the winningest signal caller in school history while notching 10 wins in games in which Oklahoma State trailed during the second half.
- As a senior (2017), was the recipient of the 2017 Johnny Unitas Golden Arm Award, the Fellowship of Christian Athletes' Bobby Bowden Award and the Sammy Baugh Award. Led the FBS with 4,904 passing yards, earning second-team All-Big 12 honors by the coaches. Broke Barry Sanders' school record for touchdowns responsible for with 47. Teamed with receivers James Washington and Marcell Ateman and running back Justice Hall to make Oklahoma State the first Big 12 school in conference history with a 4,000-yard passer, two 1,000-yard receivers and a 1,000-

yard running back in the same season.

- As a junior (2016), tabbed the school's 2016 Offensive MVP by the coaching staff after playing in all 13 games and completing 284 of 448 passes for 4,091 yards with 28 touchdowns and just four interceptions. Was the only player in the country to throw for at least 4,000 passing yards while throwing less than five interceptions. His 4,091 passing yards ranked eighth in the nation and were the third-most in school history for a single-season.
- As a sophomore (2015), saw action in 13 games and threw for 3,770 yards on 264 completions with 21 touchdowns. Was a second-team Academic All-Big 12 honoree.
- As a freshman (2014), was ticketed for a redshirt season until an injury to Daxx Garman thrust him into the starting lineup at No. 6 Baylor and he responded by turning in the most passing yards ever for an Oklahoma State player in his first game (281). Played in three games and completed 49 of 86 passes for 853 yards with six touchdowns and four interceptions. Etched his name into Bedlam lore by quarterbacking the Cowboys to the second-largest fourth-quarter come-from-behind victory in school history as part of their 38-35 overtime win over the No. 18 Sooners in Norman. Rudolph's 273 passing yards against Oklahoma were the second-most ever for an OSU quarterback in a Bedlam Series game and his two touchdown passes that day tied for third-most ever for a Cowboy against the Sooners.
- Graduated with a degree in marketing from Oklahoma State.

- Attended Northwestern (S.C.) High School and led the school to a 62-35 win over Stratford in the South Carolina Class 4A Division II Championship, completing 40 of 57 passes for 488 yards with eight passing touchdowns.
- As a senior (2013), amassed 4,377 passing yards on 350 completions with 64 touchdowns, while rushing for 543 yards on 129 carries with 16 scores.
- Was a "Mr. Football" award finalist in South Carolina and MVP of the Shrine Bowl of the Carolinas.
- As a junior (2012), threw for 3,990 yards and 41 touchdowns while leading his team to a state runner-up finish.
- Attended Westminster Catawba Christian School before transferring to Northwestern.
- Named South Carolina Football Coaches Association first-team Palmetto Champions All-State team, Charlotte Observer All-Region Offensive Player of the Year, first-team All-Region, and top 50 Carolina regional recruits (#4 in South Carolina), Rock Hill Herald All-Area Offensive Player of the Year as both a junior and senior.
- Son of Brett and Jamie Rudolph.
- Follow Rudolph on X and Instagram at @Rudolph2Mason.
- Born Brett Mason Rudolph III on July 17, 1995 in Rock Hill, S.C.

							MA:	102	I RU	JDC	)LP	H'S	G/	ME	-BY-	GA	ME					
2019 Pitt	sburg	h Steele	rs				P.	ASSING									R	USHING			COMBINE	ED RUSH + PASS
Date		Орр	W/L	P/S	Att	Cmp	Pct	Yds \	/ds/Att	TD	Int	Lg	Sk	Lst	Rating	Att	Yds	Avg	Lg	TD	Yards	Touchdowns
Sept 8	@	NE	L	DNP											-							
Sept 15		Sea	L	р	19	12	63.2	112	5.9	2	1	45	0	0	92.4	1	7	7.0	7	0	119	8, 3
Sept 22	@	SF	L	S	27	14	51.9	174	6.4	2	1	76t	2	14	81.4	4	15	3.8	7	0	189	76, 39
Sept 30		Cin	W	S	28	24	85.7	229	8.2	2	0	43t	0	0	124.6	3	-3	-1.0	-1	0	226	21,43
Oct 6		Bal	L	S	20	13	65.0	131	6.5	1	0	35t	1	11	100.2	0	0	0.0	0	0	131	35
Oct 13	@	LAC	W	IA																		
Oct 28		Mia	W	S	36	20	55.6	251	7.0	2	1	45t	2	15	84.4	0	0	0.0	0	0	251	45, 26
Nov 3		Ind	W	S	35	26	74.3	191	5.5	1	1	40	1	8	84.3	3	5	1.7	7	0	196	7
Nov 10		LAR	W	S	38	22	57.9	242	6.4	1	0	34	3	11	85.6	2	-1	-0.5	0	0	241	3
Nov 14	@	Cle	L	S	44	23	52.3	221	5.0	1	4	22	4	43	36.3	2	15	7.5	13	0	236	3
Nov 24	@	Cin	W	S	16	8	50.0	85	5.3	0	1	35	1	13	39.8	4	4	1.0	2	0	89	
Dec 1		Cle	L	DNP																		
Dec 8	@	Ari	W	DNP																		
Dec 15		Buf	L	DNP																		
Dec 22	@	NYJ	L	Р	20	14	70.0	129	6.5	1	0	29t	1	9	104.0	2	0	0.0	0	0	129	29
Dec 29	@	Bal	L	IA																		
Totals			8-8	10/8	283	176	62.2	1,765	6.24	13	9	76t	15	124	82.0	21	42	2.0	13	0	1,787	

							MAS	102	I RU	JDO	DLP	H'S	G/	ME	-BY-	GA	ME					
2020 Pitts	burg	h Steele	rs				P/	ASSING									R	USHING			COMBINED	RUSH + PASS
Date		Орр	W/L	P/S	Att	Cmp	Pct	Yds Y	'ds/Att	TD	Int	Lg	Sk	Lst	Rating	Att	Yds	Avg	Lg	TD	Yards	Touchdowns
Sept 14 Sept 20	@	NYG Den	W W	DNP DNP																		
Sept 27		Hou	W	DNP																		
Oct 11		Phi	W	DNP																		
Oct 18		Cle	W	Р	1	1	100.0	6	6.0	0	0	6	0	0	91.7	3	-3	-1.0	0	0	6	
	@ @	Ten	W	DNP DNP																		
	@	Bal Dal	W	P	3	2	66.7	3	1.0	0	0	2	0	0	70.1	0	0	_	_	0	3	
Nov 15	•	Cin	W	P	0	0	-	0	0.0	0	0	0	0	0	-	0	0	-	-	0		
	@	Jax	W	Р	0	0	-	0	0.0	0	0	0	0	0	-	3	-4	-1.3	-1	0	-4	
Dec 2		Bal	W	DNP																		
Dec 7 Dec 13	@	Was Buf	L L	DNP DNP																		
	@	Cin	Ĺ	DNP																		
Dec 27	•	Ind	W	DNP																		
	@	Cle	L	S	39	22	56.4	315	8.1	2	1	47	1	8	89.2	1	1	1.0	1	0	316	28, 2
Totals			12-4	5/1	43	25	58.1	324	7.9	2	1	47	1	8	87.7	7	-6	-0.9	1	0	318	
Playoffs Jan 10		Cle	L	DNP																		
Totals		010	0-1	0/0	0	0		0		0	0	0	0	0		0	0		0	0	0	
2021 Pitts	burg			D/C	V ++	Cmm		ASSING	/do/A++	TD	ln4	1 ~	Ğ1°	1 04	Dotine	V **		USHING	۱	TD	1	RUSH + PASS
Date Sept 12	@	<b>Opp</b> Buf	W/L W	P/S DNP	Att	Cmp	Pct	ras Y	ds/Att	TD	Int	Lg	Sk	Lst	Rating	Att	Yds	Avg	Lg	TD	Yards	Touchdowns
Sept 19	Ü	LVR	L	DNP																		
Sept 26		Cin	L	DNP																		
	@	GB	L	DNP																		
Oct 10 Oct 17		Den Sea	W W	DNP DNP																		
	@	Cle	W	DNP																		
Nov 8	Ü	Chi	W	DNP																		
Nov 14		Det	Τ	S	50	30	60.0	242	4.8	1	1	36	0	0	70.6	4	36	9.0	26	0	278	9
	@	LAC	L	DNP																		
Nov 28 Dec 5	@	Cin Bal	L W	DNP DNP																		
	@	Min	L	DNP																		
Dec 19		Ten	W	DNP																		
	@	KC	L	P	8	5	62.5	35	4.4	0	0	12	0	0	72.4	1	17	17.0	17	0	52	
Jan 3 Jan 9	@	Cle Bal	W W	DNP DNP																		
Totals	w	Ddl	9-7-1	2/1	58	35	60.3	277	4,8	1	1	36	0	0	70.8	5	53	10.6	26	0	330	
Playoffs			• • •	2/1	00	00	00.0		4,0	•	•	00	Ů	·	70.0	ľ	00	10.0		٠	000	
Jan 10		Cle	L	DNP																	_	
Totals			0-1	0/0	0	0	•	0	•	0	0	0	0	0	•	0	0	•	0	0	0	
2022 Pitts	bura	h Steele	ers				P/	ASSING									R	USHING			COMBINED	RUSH + PASS
Date		Орр	W/L	P/S	Att	Cmp	Pct		ds/Att	TD	Int	Lg	Sk	Lst	Rating	Att	Yds		Lg	TD	Yards	Touchdowns
	@	Cin	W	IA																		
Sept 18 Sept 22	@	NE Cle	L L	IA IA																		
Oct 2	w	NYJ	L	IA																		
	@	Buf	Ĺ	IA																		
Oct 16	_	TB	W	IA																		
	@	Mia	L	IA																		
Oct 30 Nov 13	@	Phi NO	W W	IA IA																		
Nov 13		Cin	L	IA																		
Nov 28	@	Ind	W	IA																		
	@	Atl	L	IA																		
Dec 11	@	Bal	L	IA																		
Dec 18 Dec 24	@	Car LVR	W W	IA IA																		
	@	Bal	W	IA																		
Jan 8		Cle	W	IA																	_	
Totals			8-8	0/0	0	0	•	0	-	0	0	0	0	0	•	0	0	-	0	0	0	

					MA	102	l RU	JD0	LP	H'S	GA	ME	-B)	/-GA	ME	CO	NT.				
sburg	h Steele	rs				P/	ASSING									R	JSHING			COMBINE	D RUSH + PASS
	Орр	W/L	P/S	Att	Cmp	Pct	Yds Y	'ds/Att	TD	Int	Lg	Sk	Lst	Rating	Att	Yds	Avg	Lg	TD	Yards	Touchdowns
		L																			
@																					
@																					
		_																			
@																					
_		L												_							
@																	-	-			
																					86, 66
_																					
@	Bal																				71
		10-7	4/3	74	55	74.3	719	9.7	3	0	86t	6	43	118.0	10	8	0.8	7	0	727	
	Buf	L	S	39	22	56.4	229	5.9	2	1	33	1	11	80.0	2	16	8.0	10	0	245	10, 7
		0-1	1/1	39	22	56.4	229	5.9	2	1	33	1	11	80.0	2	16	8.0	10	0	245	<u>,                                      </u>
						_										_					
nesse			D/C	Λ++	Cmn			/dc/A++	TD	Int	La	SI,	l c+	Dating	Λ++			lα	TD		ED RUSH + PASS Touchdowns
<b>@</b>				All	Cilip	FUL	ius i	u5/All	עו	IIIL	Ly	JK	LSI	Natiliy	All	Tub	Avy	Ly	טו	iaius	Touchidowns
w.																					
<b>@</b>				17	a	52 Q	85	5.0	Λ	٥	27	1	ρ	67.0	Λ	٥		٥	٥	85	
•				11	3	02.0	00	5.0	U	U	21	'	U	01.0	U	U		U	١	00	
<b>@</b>				40	25	62.5	215	5.4	1	1	26	3	15	74.5	5	13	2.6	R	٥	228	4
																					11r, 5
0										1											9, 6
@				50	20	00.0			_		_0	'	,	50.0	7	10	1.0	10	١		0, 0
0																					
@		-																			
_																					
	Cin																				
@	Ind																				
@	Ind Jax																				
@	Ind Jax Hou																				
n		Opp SF Cle LV LV Hou Bal LAR Jax Ten GB Cle Cin Ari NE Ind Cin Sea Bal Buf  Dest Opp Chi NYJ GB Mia Ind RYJ GB Buf LAC Min Hou Was Jax	SF	Opp   W/L   P/S	Doubt   Steelers	Dury   Steelers   Dury   P/S	Description   Description	Description   Description	Note   Steel   Factor   Paste   Factor   Paste   Pas	Note   Steelers	Dury   Steelers   Paster   P	Dury   Steelers	Description   Steel   Steel	Dury   Steel   Steel	Durph   Steelers	Durph   Steelers	Part	Opp   W L   P S	Part	Supply   S	Part

#### **MASON RUDOLPH'S NFL STATISTICS REGULAR SEASON PASSING RUSHING** Year Team GP/GS Att **C**mp Pct Yds Yd/Att TD INT Lg Sk Yds R<u>at</u> Att Yds Avg TD Lg PIT 2018 0/0 0 0 0 0 0 0 0 0 0 0 0 0 2019 PIT 10/8 283 176 62.2 1,765 6.2 13 9 76t 15 124 82.0 21 42 2.0 13 0 2020 PIT 5/1 43 25 58.1 7.5 2 47 87.7 7 -6 -0.9 0 324 1 1 8 1 PIT 2021 2/1 58 35 60.3 277 4.8 1 1 36 0 0 70.8 5 53 10.6 26 0 2022 PIT 0/0 0 0 0 0 0 0 0 0 0 0 0 0 2023 PIT 4/3 74 55 0 86t 6 10 7 0 74.3 719 9.7 3 43 118.0 8 8.0 2024 TEN 4/3 128 59.4 806 4 38 76 6.3 4 47 6 75.2 13 61 4.7 14 1 **NFL Totals** 25/16 586 367 62.6 3,891 6.6 23 15 86t 213 84.4 158 26

Regular Season Career record as starter: 9-6-1 (.594); Playoffs: 0-1 (.000)

PLAYO	FFS					<b>PASSI</b>	NG								RUS	SHING		
Year 7	Team	GP/GS	Att	Cmp	Pct	Yds	Yd/Att	TD	INT	Lg	Sk	Yds	Rat	Att	Yds	Avg	Lg	TD
2023 F	PIT	1/1	39	22	56.4	229	5.9	2	1	33	1	11	80.0	2	16	8.0	10	0
NFL To	tals	1/1	39	22	56.4	229	5.9	2	1	33	1	11	80.0	2	16	8.0	10	0

#### **Single-Game Highs**

Attempts - 50 vs. Detroit (11/14/21) Completions - 30 vs. Detroit (11/14/21) Passing Yards - 315 at Cleveland (1/3/21)

Touchdown Passes - 2 (Seven times, last vs. New England 11/4/23)

Long Completion - 86t vs. Cincinnati (12/23/23) Completion Percentage - 90.0 at Baltimore (1/6/24)

Passer Rating - 124.6 vs. Cincinnati (9/30/19)

Rushes - 6 at Seattle (12/31/23)

Rushing Yards - 36 vs. Detroit (11/14/21)

Long Rush - 26 vs. Detroit (11/14/21)

Rushing Touchdowns - 1 at Detroit (10/27/24)

### **Additional Statistics**

Misc. Tackles - 3 (2019)

Fumble Recoveries - 1 (2023), 2 (2024)

#### **Playoff Single-Game Highs**

Attempts - 39 at Buffalo (1/15/24)

Completions - 22 at Buffalo (1/15/24)

Passing Yards - 229 at Buffalo (1/15/24)

Touchdown Passes - 2 at Buffalo (1/15/24)

Long Completion - 33 at Buffalo (1/15/24)

Completion Percentage - 56.4 at Buffalo (1/15/24)

Passer Rating - 80.0 at Buffalo (1/15/24)

Rushes - 2 at Buffalo (1/15/24)

Rushing Yards - 16 at Buffalo (1/15/24)

Long Rush - 10 at Buffalo (1/15/24)

## 98 JEFFERY SIMMONS

DEFENSIVE TACKLE • 6'4" • 305 LBS

COLLEGE: MISSISSIPPI STATE • ACQUIRED: 1ST ROUND - 2019

NFL EXPERIENCE (NFL/TITANS): 6/6 • HOMETOWN: MACON, MISS.

GAMES PLAYED/GAMES STARTED: 77/75 (PLAYOFFS: 5/2)





CAPTAIN: 2021, 2022, 2023, 2024



PRO BOWL: 2021, 2022



**COMMUNITY MAN OF THE YEAR: 2023** 

PRO: The Titans selected Jeffery Simmons with the 19th overall pick in the 2019 NFL Draft. After five NFL seasons, he has been named a team captain the last three years, selected to the Pro Bowl twice (2021, 2022) and is a two-time second team All-Pro honoree (2021, 2022). Since his rookie year in 2019, his 26.5 career sacks rank second on the Titans defense behind Harold Landry III (37). He was rewarded with a multi-year contract extension during the 2023 offseason. The 6-foot-4-inch, 305-pound defensive lineman provides a rare blend of size, power and quickness, making him a disruptive force in the middle of the defense.

#### **CAREER HIGHLIGHTS:**

- In 2023, Simmons was named the Titans nominee for the NFL's Walter Payton Man of the Year Award that recgonizes a player for outstanding community service, as well as excellence on the field. "To be in a position to be able to give back, it means a lot. I want to be a light in the community." Simmons finished the season with 37 tackles and 5.5 sacks in 12 games.
- In 2022, he earned Pro Bowl and second-team All-Pro honors for the second consecutive campaign, anchoring a unit that ranked first in the NFL in rushing defense (76.9 opponent rushing yards per game). Simmons posted 7.5 sacks and 43 quarterback pressures and added a career-high seven passes defensed, which tied for the fourth-best mark among all NFL defensive linemen. Simmons and Arizona's J.J. Watt were the NFL's only players in 2022 with at least seven sacks and seven passes defensed.
- In 2021, Simmons was named a team captain for the first time in his career, and he went on to become one of six players on the roster to start all 17 games. He was named to his first career Pro Bowl and added Associated Press second-team All-Pro honors after setting career highs in several categories, including sacks (8.5), tackles (54), quarterback pressures (58), tackles for loss (12) and passes defensed (six). Among all defensive tackles in the NFL, his 8.5 sacks ranked sixth.
- Simmons was one of only five NFL players to produce at least 50 tackles, eight sacks and six passes defensed in 2021, joining Maxx Crosby, Cameron Jordan, Cameron Heyward and T.J. Watt. Simmons and Heyward were the only interior defensive linemen in the league to accomplish the feat.
- In a divisional playoff game against Cincinnati on Jan. 22, 2022, he set a franchise postseason record with three sacks.

#### **TITANS TIDBITS:**

- In July 2023, Simmons paid homage to his hometown of Macon, Miss., with his first 'Community Fun Day,' which included local food vendors, games, inflatables and fireworks. He was then honored by city officials with a key to the city.
- In July 2022, the official ribbon cutting was held at the Jeffery B. Simmons Field House at Noxubee County High School in Macon, Miss. Simmons donated more than \$50,000 to upgrade his former high school's athletic facilities. During the same week, he donated \$75,000 to Starkville (Miss.) Parks and Recreation to be used for a new turf field at the Starkville Sportsplex. The field was also named in his honor.
- During college, Simmons was a two-time member of the SEC Academic Honor Roll.

- Simmons' brother, Dylan Bradley, played football at Southern Miss and then spent time with the Minnesota Vikings. His uncle, Jason Hatcher, played 10 total seasons with the Dallas Cowboys and Washington Commanders.
- Away from football, Simmons enjoys fishing and spending time outdoors.
- Simmons holds an annual youth football camp in Mississippi.
- During Week 12 of the 2023 campaign, Simmons was named the NFLPA Community MVP after providing turkeys to more than 500 Nashville families for the Thanksgiving holiday.

#### **CAREER TRANSACTIONS:**

• The Macon, Miss., native was selected by the Titans in the first round (19th overall) of the 2019 NFL Draft.

#### **SEASON RECAPS:**

2024 (9/9): Tied for third on the team with three sacks and ranks third on the squad with 25 quarterback pressures. Has tied for the team lead in sacks once in 2024 (vs. NE). Has led or tied for the team lead in quarterback pressures four times in 2024 (vs. IND, vs. NE, at LAC, vs. MIN). Has tied for the team lead in passes defensed once in 2024 (at LAC). Selected as a team captain by his teammates.

- At Chicago (9/8), started at defensive tackle and posted two tackles, including a stop for loss. Combined with Amani Hooker to stuff Khalil Herbert for no gain on a third-and-one rush late in the second quarter. Stuffed D'Andre Swift for a three-yard loss on a rush off left end in the third quarter.
- Against N.Y. Jets (9/15), started at defensive tackle and collected five tackles. Halted a Jets' drive by teaming with Ernest Jones IV to stonewall Breece Hall for a two-yard loss on a third-and-one rush late in the first quarter. Combined with Arden Key to stuff Braelon Allen for no gain on a rush off right guard late in the third stanza.
- Against Green Bay (9/22), notched five tackles, including a sack and a
  quarterback pressure. Teamed with Arden Key to stuff Emanuel Wilson
  for no gain on a rush up the middle in the first quarter. Forced Green Bay
  to settle for a field goal by sacking Malik Willis for a two-yard loss at the
  Titans' eight-yard line on third-and-three late in the second quarter.
- At Miami (9/30), was inactive.
- Against Indianapolis (10/13), started at defensive tackle and registered three tackles, including a stop for loss and a team-high-tying three quarterback pressures. Shot through the line and stuffed Trey Sermon for a one-yard loss on a rush off left tackle in the second quarter. Stopped Sermon for no gain on a rush off left guard in the second stanza. Stonewalled Sermon for no gain on a second-and-two rush late in the third quarter.
- At Buffalo (10/20), recorded two tcakles, two quarterback pressures and a pass defensed. Batted down a pass intended for Curtis Samuel in the first quarter. Combined with Arden Key to stuff Josh Allen for a two-yard loss on a goalline rush late in the third quarter.
- At Detroit (10/27), amassed four tackles, a sack, another stop for loss, a forced fumble and three quarterback pressures. Shot through the line and dropped David Montgomery for a two-yard loss on a goalline run late in the second quarter. Ended a Lions' drive by sacking Jared Goff for a nine-yard loss while also forcing a fumble that was recovered by Detroit on third-and-four in the third stanza.

- Against New England (11/3), totaled five tackles, a sack, a team-high seven quarterback pressures and a fumble recovery. Dropped Drake Maye for a seven-yard sack on the opening play of the fourth quarter. Pounced on a Drake Maye fumble after an Arden Key strip-sack midway through the fourth stanza.
- At L.A. Chargers (11/10), posted five tackles with a pass defensed and a team-best three quarterback pressures. Hit Justin Herbert arm forcing an incompletion late in the second quarter. Teamed with Sebastian Joseph-Day to stop Gus Edwards for no gain on a rush off right tackle in the third quarter. Combined with Jarvis Brownlee Jr. to stonewall J.K. Dobbins for a two-yard loss on a short pass in the third stanza.
- Against Minnesota (11/17), tallied four tackles, a team-best six quarterback pressures, a forced fumble and a fumble recovery.
   Recovered a Sam Darnold fumble at the Titans' 45-yard line in the first stanza. Stuffed Cam Akers for no gain on a rush up the middle in the second quarter. Stonewalled Aaron Jones for a one-yard loss on a rush while forcing a fumble that was recovered by the running back. Stopped Jones for no gain on a rush off right guard early in the final stanza.
- 2023 (12/12): Started 12 games at defensive tackle and ranked fourth on the team with 5.5 sacks and 38 quarterback pressures. Finished third on the squad with 11 tackles for loss. Registered 44 tackles, a pass defensed, a forced fumble and a fumble recovery. Secured his third consecutive season with at least five sacks. Posted his first career touchdown on a two-yard reception. Was inactive for two contests. Placed on injured reserve on Dec. 23 and missed the final three games. Tied for the team lead in sacks twice in 2023 (vs. LAC, vs. ATL). Led or tied for the team lead in quarterback pressures five times in 2023 (vs. LAC, at CLE, vs. CIN, at IND, vs. ATL). Tied for the team lead in passes defensed once in 2023 (at TB). Selected as a team captain by his teammates.
- At New Orleans (9/10), started at defensive tackle and notched five tackles, a sack, two stops for loss and three quarterback pressures. Halted a Saints' drive by dropping Derek Carr for a three-yard sack on third-and-15 in the second quarter. Stonewalled Tayson Hill for a four-yard loss on a rush in the final period. Combined with Azeez Al-Shaair to stop Jamaal Williams for no gain on a rush late in the final period.
- Against L.A. Chargers (9/17), collected five tackles, including a sack and tied for the team lead with four quarterback pressures. Stuffed Justin Herbert for no gain on a third-and-one rush in the second quarter. Halted a Chargers' drive by sacking Justin Herbert for a nine-yard loss on thirdand-six in the third stanza.
- At Cleveland (9/24), tallied two tackles and a team-high four quarterback pressures.
- Against Cincinnati (10/1), posted two tackles, a half sack and a teambest five quarterback pressures. Ended a Bengals' drive by combining with Denico Autry to drop Joe Burrow for an eight-yard sack on third-andseven in the second quarter.
- At Indianapolis (10/8), recorded three tackles and tied for the team lead with three quarterback pressures. Combined with Jaleel Johnson to stop Zack Moss for no gain on a third-and-two rush up the middle in the final quarter.
- Against Atlanta (10/29), notched five tackles, including two sacks, a team-best six quarterback pressures and a forced fumble. Flew through the line and sacked Desmond Ridder for a 10-yard loss in the opening quarter. Strip-sacked Ridder for a six-yard loss and the fumble was recovered by Azeez Al-Shaair at the Falcons' 33-yard line in the second quarter. Stuffed Bijan Robinson for a three-yard loss on a rush off left end in the third stanza.
- At Pittsburgh (11/2), tallied seven tackles with a stop for loss and a quarterback pressure. Entered the game on offense and served as a blocker on Derrick Henry's two-yard touchdown run in the second quarter. Teamed with Kyle Peko to stuff Najee Harris for a one-yard loss on a rush off left guard in the second quarter. Combined with Trevis Gipson to stonewall Harris for a two-yard loss on a run off left guard in the third stanza. Stopped Harris for no gain on first-and-goal rush from the one-yard line in the fourth quarter.
- At Jacksonville (11/19), recorded two tackles, including a stop for loss and two quarterback pressures. Posted his first career touchdown on a goalline reception. Forced the Jaguars' to settle for a field goal by firing through the line and stonewalling Travis Etienne for a one-yard loss on a third-and-one rush late in the second quarter. Lined up at fullback and snared a two-yard touchdown pass from Will Levis in the fourth quarter for his first career score.
- Against Carolina (11/26), posted five tackles, including a sack, two additional tackles for loss, a fumble recovery and five quarterback

pressures. Recovered a Bryce Young fumble after an eight-yard stripsack by Arden Key in the second quarter. Stuffed Miles Sanders for a twoyard loss on a rush up the middle early in the third quarter. Stonewalled Sanders for a two-yard loss on a rush up the middle later in the third stanza. Dropped Bryce Young for a seven-yard sack in the third quarter.

 Against Indianapolis (12/3), registered two tackles and a quarterback pressures before leaving the game in the third quarter with an injury.
 Teamed with Kyle Peko to drop Zack Moss for a one-yard loss on a rush off left guard in the second quarter. Combined with Azeez Al-Shaair to stonewall Moss for no gain on a rush up the middle in the third quarter.

2022 (15/15): Named to his second consecutive Pro Bowl and selected second-team Associated Press All-Pro. Ranked second on the team with 7.5 sacks, nine tackles for loss and 43 quarterback pressures. Finished third on the squad with seven passes defensed. Registered 53 tackles and a forced fumble. Was inactive for two contests. Led or tied for the team lead in sacks five times (vs. NYG, at WAS, vs. IND, at HOU, at GB). Led or tied for the team lead in quarterback pressures five times (vs. NYG, vs. LV, at WAS, at HOU, vs. JAX). Tied for the team lead in passes defensed three times (at BUF, vs. LV, vs. JAX). Selected as a team captain by his teammates.

- Against N.Y. Giants (9/11), posted six tackles, two sacks, two additional stops for loss, a forced fumble while tying for the team lead with six quarterback pressures. Sacked Daniel Jones for a five-yard loss in the opening quarter. Strip-sacked Daniel Jones for a seven-yard loss and the fumble was recovered by Bud Dupree at the Giants' 44-yard line in the second stanza. Combined with David Long Jr. to stuff Saquon Barkley for a one-yard loss on a rush off right tackle in the third quarter. Bursted through the line and dropped Barkley for a six-yard loss on a rush off right end in the final quarter.
- Against Las Vegas (9/25), notched two tackles, a team-high five quarterback pressures and a pass defensed. Batted down a pass intended for Foster Moreau on third-and-nine in the third quarter. Teamed with David Long Jr. to stonewall Brandon Bolden for a two-yard loss on a screen pass late in the third stanza.
- At Indianapolis (10/2), tallied five tackles. Helped limit Jonathan Taylor to just 42 rushing yards on 20 carries in the victory. Combined with David Long Jr. to stuff Jonathan Taylor for a two-yard loss on a rush off right tackle early in the first quarter.
- At Washington (10/9), recorded five tackles, 1.5 sacks, a pass defensed and a team-best seven quarterback pressures. Dropped Carson Wentz for a sack midway through the second quarter. Deflected a pass intended for Dyami Brown on third-and-four in the third quarter. Combined with Sam Okuayinonu to sack Wentz for an eight-yard loss in the fourth quarter.
- Against Indianapolis (10/23), registered six tackles, including a sack, four quarterback pressures and two stops for loss. Stuffed Nyheim Hines for a two-yard loss on a rush up the middle in the second quarter. Ended a Colts' drive by sacking Matt Ryan for a nine-yard loss on third-and-10 late in the second quarter.
- At Houston (10/30), notched two tackles, including a sack, two stops for loss and a team-high five quarterback pressures. Produced a streak of three consecutive games with at least one sack for the first time in his career. Stonewalled Dameon Pierce for a three-yard loss on a rush off right guard in the opening quarter. Ended a Texans' drive by dropping Davis Mills for a 12-yard sack on third-and-five in the third stanza.
- At Kansas City (11/6), produced four tackles, two quarterback pressures and a pass defensed. Teamed with Roger McCreary to stuff Clyde Edwards-Helaire for no gain on a rush off right tackle late in the first quarter. Stonewalled Isiah Pacheco for no gain on a rush off left tackle in the third quarter. Batted down a third-and-10 pass intended for Mecole Hardman late in the fourth quarter.
- At Green Bay (11/17), started at defensive tackle in his 50th career regular season game and registered five tackles, including a sack and a quarterback pressure. Dropped Aaron Rodgers for a 12-yard sack late in the fourth quarter. Joined Jevon Kearse (35) and Harold Landry III (20.5) as the franchise's only players since 1982, when individual sacks became an official statistic, to reach the 20-sack mark within their first 50 NFL games. Simmons is the club's first interior lineman to do so.
- Against Cincinnati (11/27), collected five tackles with a stop for loss. Stonewalled Samaje Perine for a five-yard loss on a short pass in the second quarter. Teamed with David Long Jr. to stuff Perine for no gain on a rush up the middle in the final stanza. Stopped Joe Burrow for no gain

on a quarterback draw late in the fourth quarter.

- Against Jacksonville (12/11), tied for the team lead with three quarterback pressures and two passes defensed. Ended a Jaguars' drive by batting down a pass intended for Evan Engram on third-and-five in the first quarter. Knocked down a pass intended for Dan Arnold in the third stanza.
- At L.A. Chargers (12/18), recorded seven tackles, including a sack and three quarterback pressures. Dropped Justin Herbert for a nine-yard sack in the first quarter. Teamed with DeMarcus Walker to stuff Austin Ekeler for no gain on a rush up the middle in the fourth quarter.
- Against Houston (12/24), notched four tackles and three quarterback pressures. Teamed with Teair Tart to stuff Royce Freeman for a one-yard loss on a rush up the middle in the fourth quarter.
- 2021 (17/17, 1/1): Named Associated Press second-team All-Pro and named to his first career Pro Bowl. Started all 17 games at defensive tackle and led the team with 58 quarterback pressures. Ranked second on the squad with 12 tackles for loss and third on the club with a careerbest 8.5 sacks. Added 54 tackles and six passes defensed. Started the postseason contest and registered eight tackles, including a team-high and franchise-postseason-record three sacks to go along with three quarterback pressures. Led or tied for the team lead in sacks five times (vs. ARI, at LAR, vs. NO, at HOU, vs. CIN). Led or tied for the team lead in quarterback pressures eight times (at SEA, vs. BUF, at IND, at LAR, vs. NO, vs. SF, vs. MIA, at HOU). Tied for the team lead in passes defensed twice (vs. HOU, at PIT). Registered a career-high three sacks at L.A. Rams (11/7/21). Selected as a team captain by his teammates.
- Against Arizona (9/12), started at defensive tackle and collected five tackles, including a sack and two quarterback pressures. Stuffed Chase Edmonds for no gain on a rush up the middle early in the first stanza. Halted a Cardinals' drive by sacking Kyler Murray for a seven-yard loss on third-and-10 in the third quarter.
- At Seattle (9/19), started at defensive tackle and posted a half sack and a team-high four quarterback pressures. Halted a Seahawks' drive by combining with Denico Autry for a seven-yard sack of Russell Wilson on third-and-14 in the second quarter.
- Against Indianapolis (9/26), started at defensive tackle and tallied three tackles, three quarterback pressures and a pass defensed. Batted down a pass at the line of scrimmage that was intended for Michael Pittman Jr.
- At Jacksonville (10/10), started at defensive tackle and compiled three tackles, including a stop for loss, three quarterback pressures and a pass defensed. Stuffed James Robinson for a one-yard loss on a rush up the middle in the second quarter. Deflected a pass intended for Jamal Agnew in the second stanza.
- Against Buffalo (10/18), started at defensive tackle and registered five tackles, a sack and led the team with seven quarterback pressures. Dropped Josh Allen for a seven-yard sack midway through the fourth quarter. Sealed the victory by stonewalling Allen for no gain on a fourth-and-one quarterback sneak inside the Titans' five-yard line with less than 30 seconds remaining in the game. tackles, including a stop for loss, three quarterback pressures and a pass defensed. Stuffed James Robinson for a one-yard loss on a rush up the middle in the second quarter. Deflected a pass intended for Jamal Agnew in the second stanza.
- Against Buffalo (10/18), started at defensive tackle and registered five tackles, a sack and led the team with seven quarterback pressures. Dropped Josh Allen for a seven-yard sack midway through the fourth quarter. Sealed the victory by stonewalling Allen for no gain on a fourth-and-one quarterback sneak inside the Titans' five-yard line with less than 30 seconds remaining in the game.
- At L.A. Rams (11/7), tallied six tackles, including a career-best three sacks, to go along with a career-high and team-best 10 quarterback pressures. Became the first Titans player with three sacks in a game since Dec. 21, 2008 (3.5, Jason Jones). Became the only Titans/Oilers player with three sacks in the first half of a game since individual sacks became an official NFL statistic in 1982. Sacked Matthew Stafford for a seven-yard loss on the Rams' opening drive. Pressured Stafford in the end zone resulting in an interception by David Long Jr. which was returned to the Rams' two-yard line in the second quarter. Halted a Rams' drive by dropping Stafford for a 10-yard sack on third-and-five in the second quarter. Notched his third sack of the evening by bringing down Stafford for a nine-yard loss late in the second stanza. Combined with Chris Jackson to stop Sony Michel for no gain on a rush off left tackle late in the third quarter.
- · Against New Orleans (11/14), collected four tackles, including a team-

- high two sacks, a team-best three quarterback pressures to go along with a pass defensed. Recorded multiple sacks in consecutive games for the first time in his career. Sacked Trevor Siemian for an eight-yard loss in the opening quarter. Registered his second consecutive multiple-sack game by dropping Siemian for four-yard loss late in the second quarter. Batted down a pass intended for Mark Ingram in the third stanza. Stuffed Ingram for no gain on a rush off right tackle in the fourth quarter.
- Against Jacksonville (12/12), posted three tackles, including a stop for loss, three quarterback pressures and a pass defensed in the shutout victory. Stuffed James Robinson for a one-yard loss on a rush up the middle early in the third quarter. Combined with Rashaan Evans to stonewall Robinson for no gain on a rush off left tackle in the third stanza. Batted down a pass intended for Carlos Hyde in the final quarter.
- At Houston (1/9), compiled two tackles, including a sack and a teambest four quarterback pressures. Dropped Davis Mills for a nine-yard sack in the third quarter.
- Against Cincinnati (1/22), started at defensive tackle and posted eight tackles, including a team-best and franchise single-game postseason record three sacks to go along with three quarterback pressures. Sacked Joe Burrow for a 12-yard loss on third-and-14 late in the second quarter. Dropped Burrow for a six-yard sack early in the third quarter. Registered his third sack of the day and ended a Bengals' drive by dropping Burrow for a 10-yard loss on third-and-eight in the fourth quarter.
- 2020 (15/15, 1/1): Started 15 games at defensive tackle and finished second on the club with three sacks and 20 quarterback pressures. Tied for the NFL lead with three defensive fumble recoveries in 2020. Registered 49 tackles, including three stops for loss, five passes defensed and a forced fumble. Missed one game on the reserve/COVID-19 list. Started the postseason contest at defensive tackle and collected three tackles, including a stop for loss. Led or tied for the team lead in sacks three times in 2020 (at MIN, vs. HOU, at IND). Led or tied for the team lead in quarterback pressures eight times in 2020 (at MIN, vs. HOU, vs. PIT, at CIN, at BAL, at IND, vs. CLE, at GB). Tied for the team lead in passes defensed once in 2020 (vs. IND).
- At Denver (9/14), started at defensive tackle and collected four tackles and a fumble recovery. Gave the Titans offense great field position by recovering a Melvin Gordon III fumble that was forced by Kevin Byard at the Broncos' 23-yard line early in the second quarter. Finished off the Titans' goal-line stand in the second quarter by stuffing Jake Butt for no gain on a short pass on fourth down.
- Against Jacksonville (9/20), started at defensive tackle and posted three tackles and a pass defensed. Sealed the victory by deflecting a Gardner Minshew II pass that was intercepted by Harold Landry III with 47 seconds remaining in the game.
- At Minnesota (9/27), started at defensive tackle and registered five tackles, including a sack and a team-best five quarterback pressures. Ended a Vikings' drive by dropping Kirk Cousins for a six-yard sack on third-and-eight in the first quarter.
- Against Houston (10/18), started at defensive tackle and produced six tackles, including a sack and two quarterback pressures. Teamed with DaQuan Jones to stuff David Johnson for a one-yard loss on a rush off left tackle in the first quarter. Combined with Rashaan Evans to stuff David Johnson for no gain on a goalline rush in the second quarter. Halted a Texans' drive by dropping Deshaun Watson for a 12-yard sack on third-and-eight in the fourth quarter. Made a critical play by batting down a two-point conversion attempt intended to Randall Cobb that would have made it a two-score game late in the fourth quarter.
- Against Pittsburgh (10/25), started at defensive tackle and registered three tackles, a team-high two quarterback pressures and a pass defensed. Pounced on James Conner for a 10-yard loss after Ben Roethlisberger pitched him the ball in the first quarter. Stuffed Conner for no gain on a rush up the middle in the third stanza. Batted a Roethlisberger pass that was then intercepted by Jayon Brown late in the third quarter.
- Against Chicago (11/8), named AFC Defensive Player of the Week after starting at defensive tackle and tallying three tackles, a forced fumble, a fumble recovery and a pass defensed. Forced a David Montgomery fumble that was scooped up by Desmond King II and returned 63 yards for a touchdown in the third quarter. Deflected a pass intended for Anthony Miller in the final stanza. Recovered a Miller fumble that was forced by Jayon Brown in the fourth quarter.
- At Indianapolis (11/29), started at defensive tackle and recorded four tackles, a sack, two quarterback pressures and a pass defensed. Halted a Colts' drive by dropping Philip Rivers for a six-yard sack on third-and-six in the third quarter. Batted down a pass intended for T.Y. Hilton late in the

third stanza. Stuffed Nyheim Hines for no gain on a rush up the middle late in the fourth quarter.

- Against Cleveland (12/6), started at defensive tackle and tallied a career-high seven tackles with a quarterback pressure. Combined with David Long Jr. to stuff Nick Chubb for no gain on a rush off left guard in the first quarter. Teamed with Rashaan Evans to stonewall Kareem Hunt for a one-yard loss on a rush up the middle in the opening stanza. Stopped Hunt for no gain on a rush off right tackle in the second quarter.
- Against Detroit (12/20), started at defensive tackle and produced two tackles, two quarterback pressures and a fumble recovery. Recovered a T.J. Hockenson fumble that was forced by Derick Roberson in the third quarter.
- Against Baltimore (1/10), started at defensive tackle and posted three tackles and a stop for a loss. Stuffed Lamar Jackson for a one-yard loss on a rush up the middle in the third quarter.

2019 (9/7, 3/0): Played in nine games with seven starts during his rookie campaign and collected 40 tackles, two sacks, 14 quarterback pressures, two tackles for loss and a pass defensed. Spent the first six weeks of the season on the non-football injury list. Saw action in all three postseason contests and notched four tackles, three quarterback pressures and a fumble recovery. Led or tied for the team lead in sacks twice (vs. LAC, at OAK). Tied for the team lead in quarterback pressures once (at HOU). Saw action in his first career game and registered his first career sack against the L.A. Chargers (10/20/19). Made his first career start against Tampa Bay (10/27/19).

- Against L.A. Chargers (10/20), made his NFL debut as a reserve at defensive end and posted six tackles, including a sack, a stop for loss and two quarterback pressures. Teamed with Harold Landry to stonewall Melvin Gordon for a one-yard loss on a rush off right tackle in the opening quarter. Collected his first career sack by dropping Philip Rivers for a three-yard loss in the third quarter. Combined with Rashaan Evans to stop Gordon for no gain on first-and-goal during the final goal-line stand.
- Against Tampa Bay (10/27), notched his first career NFL start at defensive end and tallied four tackles and two quarterback pressures.
   Stonewalled Peyton Barber for no gain on a first-and-goal rush off right guard in the first quarter.
- At L.A. Rams (11/7), tallied six tackles, including a career-best three sacks, to go along with a career-high and team-best 10 quarterback pressures. Became the first Titans player with three sacks in a game since Dec. 21, 2008 (3.5, Jason Jones). Became the only Titans/Oilers player with three sacks in the first half of a game since individual sacks became an official NFL statistic in 1982. Sacked Matthew Stafford for a seven-yard loss on the Rams' opening drive. Pressured Stafford in the end zone resulting in an interception by David Long Jr. which was returned to the Rams' two-yard line in the second quarter. Halted a Rams' drive by dropping Stafford for a 10-yard sack on third-and-five in the second quarter. Notched his third sack of the evening by bringing down Stafford for a nine-yard loss late in the second stanza. Combined with Chris Jackson to stop Sony Michel for no gain on a rush off left tackle late in the third quarter.
- At Indianapolis (12/1), started at defensive end and posted five tackles and three quarterback pressures. Teamed with Kamalei Correa to stuff Jonathan Williams for a two-yard loss on a rush off left end in the opening quarter.
- At Oakland (12/8), started at defensive end and amassed five tackles, including a sack and a stop for loss. Stuffed DeAndré Washington for a two-yard loss on a rush off left end late in the first quarter. Halted a Raiders' drive by sacking Derek Carr for a four-yard loss on third-and-two in the third quarter.
- Against Houston (12/15), started at defensive end and totaled four tackles, two quarterback pressures and a pass defensed. Halted a potential Texans' scoring drive by deflecting a Deshaun Watson pass at the line of scrimmage that was then intercepted by Jayon Brown in the end zone.
- At Houston (12/29), played as a reserve on the defensive front and recorded three tackles and three quarterback pressures.
- At New England (1/4), saw action as a reserve on the defensive front in his first career postseason contest and posted two tackles and a quarterback pressure.
- At Baltimore (1/11), played as a reserve at defensive end and recorded two tackles, a fumble recovery and two quarterback pressures. Set up the Titans' final touchdown by recovering a Lamar Jackson fumble after a Jurrell Casey strip-sack midway through the third quarter.

#### COLLEGE:

- During a three-year career as a defensive tackle at Mississippi State, Simmons appeared in 38 contests with 28 starts. He finished his career ranked sixth in school history with 32.5 in tackles for loss. He also tied for sixth in MSU annals with five forced fumbles and tied for fourth with three blocked kicks. His totals also included 163 tackles, seven sacks, seven passes defensed and two defensive touchdowns. He was one of two players in the nation to be named a Bednarik Award Semifinalist in both 2017 and 2018.
- As a junior (2018), appeared in 13 games with 12 starts. Led the team and ranked fourth in the SEC with 17 tackles for loss, which made up the third-highest total in school history. Tied for second in the SEC among defensive linemen with 63 total tackles and added a pair of sacks, one forced fumble and four passes defensed. Collected two or more tackles for loss in six different games and had at least one in nine contests. Named a Bednarik Award Semifinalist and won the 2018 Conerly Trophy by the Mississippi Sports Hall of Fame and Museum as the top player in Mississippi. Also named second team All-American (AP, The Athletic) and first team All-SEC (AP, Coaches).
- As a sophomore (2017), started all 13 games and tallied 60 tackles, five sacks, 12 tackles for loss, 41 quarterback pressures, two forced fumbles, two fumble recoveries and one pass defensed. With three total blocked kicks and punts, became the first SEC player since 2004 to lead the nation in the category. Named first team All-SEC (AP, Coaches, PFF) and was a Bednarik Award Semifinalist. Added 2017 SEC Academic Honor Roll recognition.
- As a freshman (2016), played in 12 games with three starts at defensive tackle and finished with 40 tackles, 3.5 tackles for loss and four quarterback hurries. Led all SEC freshman and tied for the team lead with two forced fumbles. Became the first MSU defensive lineman to earn Freshman All-SEC honors since Chris Jones in 2013. Named to the SEC First-Year Academic Honor Roll.
- · Majored in human development at Mississippi State.

- Has a son, Jeffery Jr.
- Attended Noxubee County (Macon, Miss.) High School, where he was named the nation's No. 10 overall player and the No. 2 defensive end by Scout.com. Named a five-star prospect by Rivals.com and Scout.com and a four-star prospect by 247Sports.com and ESPN.com. Named the top-rated player in Mississippi by Rivals.com and 247Sports.com.
- As a high school senior in 2015, helped Noxubee County win its second straight MHSAA Class 4A State Championship with a 12-4 overall record. Finished second on the team with 105 tackles. Led the Tigers with 20.5 tackles for loss, 18.5 sacks, 21 quarterback hurries, three blocked field goals and two blocked punts. Also forced two fumbles, recovered two fumbles, broke up five passes and recorded an interception.
- His mother is Brenda Bradley. He has one brother, Dylan, and two sisters, Brooke and Ashley.
- List of favorites: (movie) "The Blind Side"; (TV show) "Martin"; (song on your pregame playlist) "The Man" by Aloe Blacc; (meal) chicken alfredo; (dessert) Pecan Pie; and (sports team as a child) L.A. Lakers with Kobe Bryant.
- $\bullet$  Follow Simmons on X at @grindsimmons94 and on Instagram at @jsimmons\_94.
- Born Jeffery Bernard Simmons Jr. on July 28, 1997, in Lasalle, La.

									J	Εľ		111	5	Ш	MIM	ON	<b>5</b> . G	AM	3	BY	-G	$\Delta M$	Ξ										
2019 Te	nnessee	Titan	s														1 2022 Te	nnessee '	Titans														
Date	Орр			Tot S	Solo A	Asst	Sk	- Yds	QBP	TFL	Int - Yo	ds -TD	PD I	FF F	R - Yds	SpT	Date	Opp			Tot S	olo Asst	Sk	- Yds	QBP	TFL	Int - Y	'ds -T	D PE	) FF	FR - Y	'ds Sp	Т
Sept 8	@ Cle	W	NFI														Sept 11	NYG	L	S	6	4 2	2.0	19.0	6	2	0	0		0 1	0		0
Sept 15	Ind	L	NFI														Sept 19	@ Buf	L	S	0	0 0	0.0	0.0	2	0	0	0	0 .	1 0	0	0	0
Sept 19	@ Jax	L	NFI														Sept 25	LV	W	S	2	0 2	0.0	0.0	5	0	0	0	0 .	1 0	0	0	0
Sept 29			NFI														Oct 2	@ Ind	W	S	5	1 4	0.0	0.0	0	0	0	0	0 (	0 0	0	0	0
Oct 6	Buf		NFI														Oct 9	@ Was	W	S	5	3 2	1.5	4.0	7	0	0	0	0 .	1 0	0	0	0
Oct 13	@ Den		NFI		_				_		_			_			Oct 23	Ind	W	S	6	3 3	1.0	9.0	4	2	0	0	0 (	0 0	0		0
Oct 20	LAC	W	р	6	5	1	1.0	3.0	2	1	0	0 0	0	0	0 0	0	Oct 30	@ Hou	W	S	2	2 0	1.0	12.0	5	2	0	0	0 (	0 0	0		0
Oct 27	TB	W	S	4	3	1	0.0	0.0	2	0	0	0 0	0	0	0 0	0	Nov 6	@ KC	L	S	4	3 1	0.0	0.0	2	0	0	0	0 .	1 0	0	0	0
Nov 3	@ Car	L	S	4	1	3	0.0	0.0	1	0	0	0 0	0	0	0 0	0	Nov 13	Den	W	IA	_												
Nov 10	KC	W	S S	3 6	1	2	0.0	0.0	1	0	0	0 0	0	0	0 0	0	Nov 17	@ GB	W	S	5	1 4	1.0	12.0	1	1	0	0	0 (	0 0	0		0
Nov 24 Dec 1	Jax @ Ind	W	S	5	3	3 2	0.0	0.0	3	0	0	0 0	0	0	0 0	0	Nov 27	Cin	L	S S	6	3 3 0 1	0.0	0.0	0	1	0	0	0 (	0 0	0		0
Dec 8	@ Oak		S	5	4	1	1.0	4.0	0	1	0	0 0	0	0	0 0	0	Dec 4 Dec 11	@ Phi Jax	L	S	0	0 0	0.0	0.0	3	0	0	n	ο ,	2 0	0		0
Dec 15	Hou	Ľ	S	4	3	1	0.0	0.0	2	0	0	0 0	1	0	0 0	0	Dec 18	@ LAC	Ĺ	S	7	3 4	1.0	9.0	3	1	0	0	0 1	2 U	0		0
Dec 22	NO	Ĺ	ΙÄ		•		0.0	0.0	_	·	·		·	•		·	Dec 24	Hou	ī	S	4	1 3	0.0	0.0	3	0	0	0	0 (	0 0	0		0
Dec 29	@ Hou		р	3	2	1	0.0	0.0	3	0	0	0 0	0	0	0 0	0	Dec 29	Dal	Ĺ	IA			0.0	0.0	·	Ü	•	•		0 0	0	Ü	•
Totals		9-7	9/7	40	25	15	2.0	7.0	14	2	0	0 0	1	0	0 0	0	Jan 7	@ Jax	Ĺ	S	1	1 0	0.0	0.0	2	0	0	0	0 (	0 0	0	0	0
Playoffs	6																Totals			15/15		25 29	7.5	65.0	43	9	0	0		7 1	0		0
Jan 4	@ NE	W	р	2	1	1	0.0	0.0	1	0	0	0 0	0	0	1 0	0																	
Jan 11	@ Bal	W	p	2	2	0	0.0	0.0	2	0	0	0 0		•	1 0	0	2023 Te	nnessee 1	Titans	;													
Jan 19	@ KC	L	р	0	0	0	0.0	0.0	0	0	0	0 0		0	0 0	0_	Date	Орр	W/L		Tot S	olo Asst		- Yds		TFL	Int - Y	'ds -T	D PI	D FF	FR - Y	'ds Sp	T
Totals		2-1	3/0	4	3	1	0.0	0.0	3	0	0	0 0	0	0	1 0	0	Sept 10	@ NO	L	S	5	3 2	1.0	3.0	3	2	0	0	-	0 0	0		0
0000 5		<b>-</b>															Sept 17	LAC	W	S	5	2 3	1.0	9.0	4	1	0	0	0 (	0 0	0		0
	nnessee			T-4.5	2al- 1	Aac+	OI.	V-I-	OPP	TE	Int. V	J. T.	חם י	rr -	יו איז.	C.T	Sept 24	@ Cle	L	S	2	2 0	0.0	0.0	4	0	0	0	0 (	0 0	0		0
Date Sopt 14	Opp @ Den	W/L W	. <b>P/S</b>	Tot S	3 3	Asst 1	<b>Sk</b> 0.0	- Yds 0.0	<b>QBP</b> 0	TFL 0	Int - Yo	<b>טו- 21</b> 0 0			<b>R - Yds</b> 1 0	<b>Sp1</b> 0	Oct 1	Cin	W	S	2	1 1	0.5	4.0	5	0	0	U	0 (	0 0	0		0
Sept 14		W	S	3	0	3		0.0	0	0	0	0 0	0 1	0		0	Oct 8	@ Ind	Ļ	S	3	1 2	0.0	0.0	3	0	0	0	0 (	0 0	0	-	0
Sept 20 Sept 27	@ Min	W	S	5 5	3	2	0.0 1.0	6.0	5	1	0	0 0	0	0	0 0	0	Oct 15	Bal Atl	W	S S	5	2 0 5 0	0.0	0.0	2 6	0	0	0	0 (	0 0	0		0
Oct 13	Buf	W	R/C	J	J	2	1.0	0.0	J	'	U	0 0	U	U	0 0	U	Oct 29 Nov 2	@ Pit	VV I	S	7	5 0 4 3	2.0	14.0	1	1	0	0	0 1	0 1	0		0
Oct 18	Hou	W	S	6	4	2	1.0	12.0	2	1	0	0 0	0	0	0 0	0	Nov 12	@ TB	i	S	Δ	2 2	0.0	0.0	2	0	0	0	0 1	1 0	0	-	0
Oct 25	Pit	L	S	3	1	2	0.0	0.0	2	0	0	0 0	1	0	0 0	0	Nov 12	@ Jax	Ĺ	S	2	2 0	0.0	0.0	2	1	0	0	0 (	0 0	0		0
Nov 1	@ Cin	L	S	4	2	2	0.0	0.0	1	0	0	0 0	0	0	0 0	0	Nov 26	Car	W	S	5	5 0	1.0	7.0	5	3	0	0	0 (	0 0	1	-	0
Nov 8	Chi	W	S	3	3	0	0.0	0.0	0	0	0	0 0	1	1	1 0	0	Dec 3	Ind	L	S	2	1 1	0.0	0.0	1	0	0	0	0 (	0 0	0		0
Nov 12	Ind	L	S	2	0	2	0.0	0.0	0	0	0	0 0	1	0	0 0	0	Dec 11	@ Mia	W	IA													
Nov 22	@ Bal	W	S	3	1	2	0.0	0.0	1	0	0	0 0	^	^		0	Dec 17			1.4													
INUV ZZ	e Dui	• • •	•	J	- 1	_	0.0	0.0		0	U	0 0	U	0	0 0	0	DEC 17	Hou	L	IΑ													
Nov 29	@ Ind	W	S	4	2	2	1.0	6.0	2	1	0	0 0	1	0	0 0	0	Dec 17	Hou Sea	L	IA		F	Placed	on injur	ed rese	rve on	Dec. 2	23					
Nov 29 Dec 6	@ Ind Cle	W L	S S	-		2 4	1.0	6.0	2	1	0	0 0 0	1	0	0 0 0	0	1		L	IA		F	Placed	on injur	ed reser	rve on	Dec. 2	23					
Nov 29 Dec 6 Dec 13	@ Ind Cle @ Jax	W L W	S S S	4 7 1	2 3 1	2 4 0	1.0 0.0 0.0	6.0 0.0 0.0	1	1 0 0	0 0	0 0 0 0 0	1 0 0	0 0	0 0 0 0 0 0	0 0	Dec 24	Sea	L	IA													
Nov 29 Dec 6 Dec 13 Dec 20	@ Ind Cle @ Jax Det	W L W W	\$ \$ \$ \$	4 7 1 2	2 3 1 0	2 4 0 2	1.0 0.0 0.0 0.0	6.0 0.0 0.0 0.0	1 1 2	1 0 0	0 0 0 0	0 0 0 0 0 0 0 0	1 0 0 0	0 0 0	0 0 0 0 0 0 1 0	0 0 0 0	Dec 24 Dec 31	Sea @ Hou		12/12	44	30 14	Placed 5.5		ed reser	rve on	Dec. 2		0 -	1 1	1	2	0
Nov 29 Dec 6 Dec 13 Dec 20 Dec 27	@ Ind Cle @ Jax Det @ GB	W L W W L	\$ \$ \$ \$ \$	4 7 1 2 2	2 3 1 0	2 4 0 2 1	1.0 0.0 0.0 0.0 0.0	6.0 0.0 0.0 0.0 0.0	1 1 2 1	1 0 0 0	0 0 0 0	0 0	0	0 0 0 0	0 0 0 0 0 0 1 0 0 0	0 0 0 0	Dec 24 Dec 31 Jan 7 Totals	Sea @ Hou Jax	5-9	12/12	44								0 '	1 1	1	2	0
Nov 29 Dec 6 Dec 13 Dec 20 Dec 27 Jan 3	@ Ind Cle @ Jax Det	W L W W L	S S S S S S	4 7 1 2 2 0	2 3 1 0 1	2 4 0 2 1 0	1.0 0.0 0.0 0.0 0.0 0.0	6.0 0.0 0.0 0.0 0.0 0.0	1 1 2 1 2	1 0 0 0 0	0 0 0 0 0	0 0	0	0 0 0 0 0	0 0 0 0 0 0 1 0 0 0 0 0	0 0 0 0 0	Dec 24 Dec 31 Jan 7 Totals 2024 Te	Sea @ Hou Jax	5-9 Fitans	12/12		30 14	5.5	37.0	38	10	0	0			·		
Nov 29 Dec 6 Dec 13 Dec 20 Dec 27 Jan 3 Totals	@ Ind Cle @ Jax Det @ GB @ Hou	W L W W L	\$ \$ \$ \$ \$	4 7 1 2 2 0	2 3 1 0	2 4 0 2 1	1.0 0.0 0.0 0.0 0.0	6.0 0.0 0.0 0.0 0.0	1 1 2 1	1 0 0 0	0 0 0 0	0 0	0	0 0 0 0 0	0 0 0 0 0 0 1 0 0 0	0 0 0 0	Dec 24 Dec 31 Jan 7 Totals  2024 Tel Date	Sea @ Hou Jax nnessee Topp	5-9 Fitans W/L	12/12 F/S	Tot S	30 14 olo Asst	5.5 Sk	37.0 - Yds	38 QBP	10	0 Int - Y	0 'ds -T	D PI	D FF	FR - Y	'ds Sp	T
Nov 29 Dec 6 Dec 13 Dec 20 Dec 27 Jan 3 Totals Playoffs	@ Ind Cle @ Jax Det @ GB @ Hou	W L W W L	S S S S S S 5 15/15	4 7 1 2 2 0 6 49	2 3 1 0 1 0	2 4 0 2 1 0	1.0 0.0 0.0 0.0 0.0 0.0 3.0	6.0 0.0 0.0 0.0 0.0 0.0 24.0	1 1 2 1 2 20	1 0 0 0 0	0 0 0 0 0	0 0 0 0 <b>0 0</b>	0 0 5	0 0 0 0 0 0	0 0 0 0 0 0 1 0 0 0 0 0 0 0 0 0 0 0 0 0	0 0 0 0 0 0	Dec 24 Dec 31 Jan 7 Totals  2024 Tel Date Sept 8	Sea @ Hou Jax nnessee Opp @ Chi	5-9 Fitans W/L L	12/12 P/S S	Tot S	30 14 blo Asst	5.5 Sk 0.0	37.0 - Yds 0.0	38 QBP 0	10 TFL 1	0 Int-Y	<b>0</b> 'ds -T	<b>D P</b> [	<b>D FF</b> 0 0	<b>FR - Y</b>	'ds <b>S</b> p	<b>T</b> 0
Nov 29 Dec 6 Dec 13 Dec 20 Dec 27 Jan 3 Totals	@ Ind Cle @ Jax Det @ GB @ Hou	W L W W L	S S S S S S 5 15/15	4 7 1 2 2 0	2 3 1 0 1 0 <b>24</b>	2 4 0 2 1 0	1.0 0.0 0.0 0.0 0.0 0.0	6.0 0.0 0.0 0.0 0.0 0.0	1 1 2 1 2	1 0 0 0 0	0 0 0 0 0	0 0	0 0 <b>5</b>	0 0 0 0 0 0 0 1	0 0 0 0 0 0 1 0 0 0 0 0	0 0 0 0 0	Dec 24 Dec 31 Jan 7 Totals  2024 Tel Date Sept 8 Sept 15	Sea @ Hou Jax nnessee Opp @ Chi NYJ	5-9 Fitans W/L	12/12 P/S S S	Tot S	30 14 blo Asst 1 1 3 2	5.5 Sk 0.0 0.0	37.0 - Yds 0.0 0.0	38 QBP	10	0 Int - Y	0 'ds -T	<b>D PE</b>	D FF	FR - Y	'ds Sp	0 0
Nov 29 Dec 6 Dec 13 Dec 20 Dec 27 Jan 3 Totals Playoffs Jan 10	@ Ind Cle @ Jax Det @ GB @ Hou	W L W L W 11-5	S S S S S S 5 15/15	4 7 1 2 2 0 5 <b>49</b>	2 3 1 0 1 0	2 4 0 2 1 0 <b>25</b>	1.0 0.0 0.0 0.0 0.0 0.0 3.0	6.0 0.0 0.0 0.0 0.0 0.0 <b>24.0</b>	1 1 2 1 2 20	1 0 0 0 0 0 0 3	0 0 0 0 0 0 0	0 0 0 0 <b>0 0</b>	0 0 <b>5</b>	0 0 0 0 0 0 0 1	0 0 0 0 0 1 0 0 0 0 0 0 0 0 0 0 0 0 0 0	0 0 0 0 0 0 0	Dec 24 Dec 31 Jan 7 Totals  2024 Te Date Sept 8 Sept 15 Sept 22	Sea @ Hou Jax nnessee Opp @ Chi NYJ GB	5-9 Fitans W/L L L	12/12 P/S S	Tot S	30 14 blo Asst	5.5 Sk 0.0	37.0 - Yds 0.0	38 QBP 0	10 TFL 1	0 Int - Y 0 0	0 'ds -T	<b>D PE</b>	<b>D FF</b> 0 0 0 0 0	<b>FR - Y</b> 0 0	'ds Sp	<b>T</b> 0
Nov 29 Dec 6 Dec 13 Dec 20 Dec 27 Jan 3 Totals Playoffs Jan 10 Totals	@ Ind Cle @ Jax Det @ GB @ Hou	W W W L W 11-5	S S S S S S 5 15/15	4 7 1 2 2 0 5 <b>49</b>	2 3 1 0 1 0 <b>24</b>	2 4 0 2 1 0 <b>25</b>	1.0 0.0 0.0 0.0 0.0 0.0 3.0	6.0 0.0 0.0 0.0 0.0 0.0 <b>24.0</b>	1 1 2 1 2 20	1 0 0 0 0 0 0 3	0 0 0 0 0 0 0	0 0 0 0 <b>0 0</b>	0 0 <b>5</b>	0 0 0 0 0 0 0 1	0 0 0 0 0 1 0 0 0 0 0 0 0 0 0 0 0 0 0 0	0 0 0 0 0 0 0	Dec 24 Dec 31 Jan 7 Totals  2024 Tel Date Sept 8 Sept 15	Sea @ Hou Jax nnessee Opp @ Chi NYJ	5-9 Fitans W/L L	12/12 P/S S S S	Tot S	30 14 blo Asst 1 1 3 2	5.5 Sk 0.0 0.0	37.0 - Yds 0.0 0.0	38 QBP 0	10 TFL 1	0 Int - Y 0 0	0 'ds -T	<b>D PE</b>	<b>D FF</b> 0 0 0 0 0	<b>FR - Y</b> 0 0	'ds Sp 0 0	0 0
Nov 29 Dec 6 Dec 13 Dec 20 Dec 27 Jan 3 Totals Playoffs Jan 10 Totals	@ Ind Cle @ Jax Det @ GB @ Hou	W L W T1-5	S S S S S S 15/15	4 7 1 2 2 0 5 <b>49</b>	2 3 1 0 1 0 <b>24</b> 2	2 4 0 2 1 0 <b>25</b> 1	1.0 0.0 0.0 0.0 0.0 0.0 3.0	6.0 0.0 0.0 0.0 0.0 0.0 <b>24.0</b>	1 1 2 1 2 20 0	1 0 0 0 0 0 0 3	0 0 0 0 0 0 0	0 0 0 0 0 0	0 0 5 0	0 0 0 0 0 0 1	0 0 0 0 0 1 0 0 0 0 0 0 0 0 0 0 0 0 0 0	0 0 0 0 0 0 0	Dec 24 Dec 31 Jan 7 Totals  2024 Tel Date Sept 8 Sept 15 Sept 22 Sept 30	Sea @ Hou Jax nnessee Opp @ Chi NYJ GB @ Mia	5-9 Fitans W/L L L	12/12 P/S S S S	Tot S	30 14 blo Asst 1 1 3 2 2 3	5.5 Sk 0.0 0.0 1.0	37.0 - Yds 0.0 0.0 2.0	38 QBP 0 0	10 TFL 1	0 Int - Y 0 0	0 'ds -T	<b>D PE</b>	<b>D FF</b> 0 0 0 0 0	<b>FR - Y</b> 0 0	7ds Sp 0 0 0	0 0 0
Nov 29 Dec 6 Dec 13 Dec 20 Dec 27 Jan 3 Totals Playoffs Jan 10 Totals	@ Ind Cle @ Jax Det @ GB @ Hou  Bal	W L W T1-5	S S S S S S S S S S S S S S S S S S S	4 7 1 2 2 0 6 49	2 3 1 0 1 0 <b>24</b> 2	2 4 0 2 1 0 <b>25</b> 1	1.0 0.0 0.0 0.0 0.0 0.0 3.0	6.0 0.0 0.0 0.0 0.0 0.0 <b>24.0</b> 0.0	1 1 2 1 2 20 0	1 0 0 0 0 0 0 3	0 0 0 0 0 0 0	0 0 0 0 0 0	0 0 5 0 0	0 0 0 0 0 0 0	0 0 0 0 0 0 0 0 0 0 0 0 0 0 0 0 0 0 0	0 0 0 0 0 0 0	Dec 24 Dec 31 Jan 7 Totals  2024 Tet Date Sept 8 Sept 15 Sept 22 Sept 30 Oct 13	Sea @ Hou Jax nnessee Topp @ Chi NYJ GB @ Mia Ind	5-9 Fitans W/L L L W L	12/12 P/S S S S S IA S	Tot S	30 14 blo Asst 1 1 3 2 2 3 3 0	5.5 Sk 0.0 0.0 1.0	37.0 - Yds 0.0 0.0 2.0	38 QBP 0 0 1	10 TFL 1 0 1	0 Int-Y 0 0 0	0 /ds -T 0 0 0	D PE 0 (0 (0 (0 (0 (0 (0 (0 (0 (0 (0 (0 (0 (	<b>D FF</b> 0 0 0 0 0	<b>FR - Y</b> 0 0 0 0	7ds Sp 0 0 0 0	0 0 0 0
Nov 29 Dec 6 Dec 13 Dec 20 Dec 27 Jan 3 Totals Playoffs Jan 10 Totals  2021 Te Date Sept 12 Sept 19	@ Ind Cle @ Jax Det @ GB @ Hou  Bal  nnessee Opp Ari @ Sea	W L W W L L W T1-55 L 0-1 Titan: W/L L W	S S S S S S S S S S S S S S S S S S S	4 7 1 2 2 0 5 49 3 3	2 3 1 0 1 0 24 2 2	2 4 0 2 1 0 <b>25</b> 1	1.0 0.0 0.0 0.0 0.0 0.0 0.0 0.0 0.0 0.0	6.0 0.0 0.0 0.0 0.0 24.0 0.0 - Yds 7.0 3.5	1 1 2 1 2 20 0 0	1 0 0 0 0 0 0 0 3 1 1	0 0 0 0 0 0 0 0	0 0 0 0 0 0 0 0	0 0 5 0 0	0 0 0 0 0 0 0 0	0 0 0 0 0 1 0 0 0 0 0 0 0 0 0 0 0 0 0 0	0 0 0 0 0 0 0 0 0 0 0	Dec 24 Dec 31 Jan 7 Totals  2024 Ter Date Sept 8 Sept 15 Sept 22 Sept 30 Oct 13 Oct 20	Sea @ Hou Jax nnessee 7 Opp @ Chi NYJ GB @ Mia Ind @ Buf	5-9 Fitans W/L L L W L L	12/12 P/S S S S S IA S	Tot S 2 5 5 2	30 14 blo Asst 1 1 3 2 2 3 3 0 1 1	5.5 Sk 0.0 0.0 1.0	37.0 - Yds 0.0 0.0 2.0 0.0 0.0	38 QBP 0 0 1	10 TFL 1 0 1	0 Int-Y 0 0 0	0 'ds -T 0 0 0 0	D PE 0 (0 (0 (0 (0 (0 (0 (0 (0 (0 (0 (0 (0 (	D FF 0 0 0 0 0 0 0 0	FR - Y 0 0 0 0	7ds Sp 0 0 0 0	0 0 0 0
Nov 29 Dec 6 Dec 13 Dec 20 Dec 27 Jan 3 Totals Playoffs Jan 10 Totals  2021 Te Date Sept 12 Sept 19 Sept 26	@ Ind Cle @ Jax Det @ GB @ Hou  Bal  nnessee Opp Ari @ Sea Ind	W	S S S S S S S S S S S S S S S S S S S	4 7 1 2 2 0 5 49 3 3	2 3 1 0 1 0 1 0 24 2 2 2 Solo A	2 4 0 2 1 0 <b>25</b> 1	1.0 0.0 0.0 0.0 0.0 0.0 0.0 0.0 0.0 0.0	6.0 0.0 0.0 0.0 0.0 24.0 0.0 - Yds 7.0 3.5 0.0	1 1 2 1 2 20 0 0	1 0 0 0 0 0 3 1 1	0 0 0 0 0 0 0	0 0 0 0 0 0 0 0 0 0 0 0 0 0 0 0 0 0 0	0 0 5 0 0	0 0 0 0 0 0 0 0	0 0 0 0 0 0 0 0 0 0 0 0 0 0 0 0 0 0 0	0 0 0 0 0 0 0 0 0 0 0 0	Dec 24 Dec 31 Jan 7 Totals  2024 Tel Date Sept 8 Sept 15 Sept 22 Sept 30 Oct 13 Oct 27 Nov 3 Nov 10	Sea @ Hou Jax nnessee Opp @ Chi NYJ GB @ Mia Ind @ Buf @ Det NE @ LAC	5-9  Fitanss W/L  L  L  W  L  L  W  L  W  L	12/12 P/S S S S IA S S S S	Tot S 2 5 5 4	30 14 blo Asst 1 1 3 2 2 3 3 0 1 1 3 1 2 3 2 3	5.5 Sk 0.0 0.0 1.0 0.0 1.0 1.0 0.0	37.0  - Yds  0.0  0.0  2.0  0.0  11.0  7.0  0.0	38 QBP 0 0 1	10 TFL 1 0 1	0 Int-Y 0 0 0	0 /ds -T 0 0 0	D PE 0 (0 (0 (0 (0 (0 (0 (0 (0 (0 (0 (0 (0 (	D FF 0 0 0 0 0 0 0 0	FR - Y 0 0 0 0	7ds Sp 0 0 0 0 0 0	0 0 0 0 0
Nov 29 Dec 6 Dec 13 Dec 20 Dec 27 Jan 3 Totals Playoffs Jan 10 Totals  2021 Te Date Sept 12 Sept 19 Sept 26 Oct 3	@ Ind Cle @ Jax Det @ GB @ Hou  Bal  nnessee Opp Ari @ Sea Ind @ NYJ	W	S S S S S S S S S S S S S S S S S S S	4 7 1 2 2 0 5 49 3 3 3	2 3 1 0 1 0 24 2 2 2 5 0 0 2 4	2 4 0 2 1 0 <b>25</b> 1 1 1 Asst 0 1 1	1.0 0.0 0.0 0.0 0.0 0.0 0.0 0.0 0.0 0.0	6.0 0.0 0.0 0.0 0.0 24.0 0.0 - Yds 7.0 3.5 0.0 0.0	1 1 2 1 2 20 0 0 0 QBP 2 4 3 2	1 0 0 0 0 0 0 0 3 1 1	0 0 0 0 0 0 0 0	0 0 0 0 0 0 0 0 0 0 0 0 0 0 0 0 0 0 0	0 0 5 0 0	0 0 0 0 0 0 0 0 0	0 0 0 0 0 0 0 0 0 0 0 0 0 0 0 0 0 0 0	0 0 0 0 0 0 0 0 0 0 0 0	Dec 24 Dec 31 Jan 7 Totals  2024 Tet Date Sept 8 Sept 15 Sept 22 Sept 30 Oct 13 Oct 27 Nov 3 Nov 10 Nov 17	Sea @ Hou Jax nnessee - Opp @ Chi NYJ GB @ Mia Ind @ Buf @ Det NE @ LAC Min	5-9  Fitans  W/L  L  L  W  L  L  W  L  W  W  W	12/12 S S S S S IA S S S	Tot S 2 5 5 4 5	30 14 blo Asst 1 1 3 2 2 3 3 0 1 1 3 1 2 3	5.5 Sk 0.0 0.0 1.0 0.0 1.0 1.0	37.0  - Yds  0.0  0.0  2.0  0.0  11.0  7.0	38 QBP 0 0 1 3 2 3 7	10 TFL 1 0 1	0 Int - Y 0 0 0 0	0 0 0 0 0 0	D PE 0 0 0 0 0 0 0 0 0 0 0 0 0 0 0 0 0 0	D FF 0 0 0 0 0 0 0 0	FR - Y 0 0 0 0	7ds Sp 0 0 0 0 0 0	0 0 0 0
Nov 29 Dec 6 Dec 13 Dec 20 Dec 27 Jan 3 Totals Playoffs Jan 10 Totals  2021 Te Date Sept 12 Sept 19 Sept 26 Ct 3 Oct 3 Oct 10	@ Ind Cle @ Jax Det @ GB @ Hou  Bal  nnessee Opp Ari @ Sea Ind @ NYJ @ Jax	W	S S S S S S S S S S S S S S S S S S S	4 7 1 2 2 0 5 49 3 3 3 5 1 1 3 4 3 4 3 4 3 4 3 4 3 4 3 3 4 3 4 3	2 3 1 0 1 0 24 2 2 2 5 0 0 2 4 3 5 0 0 2 4 3 0 2 2 4 3 0 2 2 4 3 0 2 4 3 0 2 4 3 3 2 4 3 2 4 3 3 4 3 4 3 3 4 3 4 3	2 4 0 2 1 0 25 1 1 1 Asst 0 0 1 1 0 0 0 1 0 0 1 0 0 0 1 0 0 0 1 0	1.0 0.0 0.0 0.0 0.0 0.0 0.0 0.0 0.0 0.0	6.0 0.0 0.0 0.0 0.0 0.0 24.0 0.0 - Yds 7.0 3.5 0.0 0.0	1 1 2 1 2 20 0 0	1 0 0 0 0 0 0 0 3 1 1	0 0 0 0 0 0 0 0	0 0 0 0 0 0 0 0 0 0 0 0 0 0 0 0 0 0 0	0 0 5 0 0	0 0 0 0 0 0 0 1 0 0	0 0 0 0 0 0 0 0 0 0 0 0 0 0 0 0 0 0 0	0 0 0 0 0 0 0 0 0 0 0 0 0	Dec 24 Dec 31 Jan 7 Totals  2024 Ter Date Sept 8 Sept 15 Sept 22 Sept 30 Oct 13 Oct 20 Oct 27 Nov 3 Nov 10 Nov 17 Nov 24	Sea @ Hou Jax Innessee - Opp @ Chi NYJ GB @ Mia Ind @ Buf @ Det NE @ LAC Min @ Hou	5-9  Fitanss W/L  L  L  W  L  L  W  L  W  L	12/12 P/S S S S IA S S S S	Tot S 2 5 5 4 5	30 14 blo Asst 1 1 3 2 2 3 3 0 1 1 3 1 2 3 2 3	5.5 Sk 0.0 0.0 1.0 0.0 1.0 1.0 0.0	37.0  - Yds  0.0  0.0  2.0  0.0  11.0  7.0  0.0	38 QBP 0 0 1 3 2 3 7 3	10 TFL 1 0 1	0 Int - Y 0 0 0 0	0 0 0 0 0 0	D PE 0 0 0 0 0 0 0 0 0 0 0 0 0 0 0 0 0 0	D FF 0 0 0 0 0 0 0 0 0 1 0 0 1 0 0 1 0	FR - Y 0 0 0 0	7ds Sp 0 0 0 0 0 0	0 0 0 0 0
Nov 29 Dec 6 Dec 13 Dec 20 Dec 27 Jan 3 Totals Playoffs Jan 10 Totals  2021 Te Date Sept 12 Sept 19 Sept 26 Oct 3 Oct 10 Oct 18	@ Ind Cle @ Jax Det @ GB @ Hou  Bal  nnessee Opp Ari @ Sea Ind @ NYJ @ Jax Buf	W L W T1-5  L 0-1  Titans W/L W W L W W W W W W W W W W W W W W W	S S S S S S S S S S S S S S S S S S S	4 7 1 2 2 0 0 3 3 3 Tot \$ 5 1 3 4 3 5	2 3 1 0 1 0 24 2 2 2 5 0 0 2 4 3 3 3 3 3 3 3 3 3 3 4 3 2 4 3 3 3 3	2 4 0 2 1 0 <b>25</b> 1 1 1 0 4 Sest 0 0 1 1 0 0 0 1 0 0 0 1 0 0 0 0 0 0 0	1.0 0.0 0.0 0.0 0.0 0.0 0.0 0.0 0.0 0.0	6.0 0.0 0.0 0.0 0.0 0.0 24.0 0.0 0.0 - Yds 7.0 3.5 0.0 0.0 0.0	1 1 2 1 2 20 0 0 0 QBP 2 4 3 2	1 0 0 0 0 0 0 3 1 1 1 1 1	0 0 0 0 0 0 0 0 0 0 0 0 0 0 0 0 0 0 0	0 0 0 0 0 0 0 0 0 0 0 0 0 0 0 0 0 0 0	0 0 5 0 0 0 PD 1 0 0 1 0	0 0 0 0 0 0 0 1	0 0 0 0 0 1 0 0 0 0 0 0 0 0 0 0 0 0 0 0	0 0 0 0 0 0 0 0 0 0 0 0 0 0	Dec 24 Dec 31 Jan 7 Totals  2024 Ter Date Sept 8 Sept 15 Sept 22 Sept 30 Oct 13 Oct 20 Oct 27 Nov 3 Nov 10 Nov 17 Nov 24 Dec 1	Sea @ Hou Jax  nnessee Opp @ Chi NYJ GB @ Mia Ind @ Buf @ Det NE @ LAC Min @ Hou @ Was	5-9  Fitanss W/L  L  L  W  L  L  W  L  W  L	12/12 P/S S S S IA S S S S	Tot S 2 5 5 4 5	30 14 blo Asst 1 1 3 2 2 3 3 0 1 1 3 1 2 3 2 3	5.5 Sk 0.0 0.0 1.0 0.0 1.0 1.0 0.0	37.0  - Yds  0.0  0.0  2.0  0.0  11.0  7.0  0.0	38 QBP 0 0 1 3 2 3 7 3	10 TFL 1 0 1	0 Int - Y 0 0 0 0	0 0 0 0 0 0	D PE 0 0 0 0 0 0 0 0 0 0 0 0 0 0 0 0 0 0	D FF 0 0 0 0 0 0 0 0 0 1 0 0 1 0 0 1 0	FR - Y 0 0 0 0	7ds Sp 0 0 0 0 0 0	0 0 0 0 0
Nov 29 Dec 6 Dec 13 Dec 20 Dec 27 Jan 3 Totals Playoffs Jan 10 Totals  2021 Te Date Sept 12 Sept 19 Sept 26 Oct 3 Oct 10 Oct 18 Oct 24	@ Ind Cle @ Jax Det @ GB @ Hou  Bal  nnessee Opp Ari @ Sea Ind @ NYJ @ Jax Buf KC	W L W T1-5 L O-1 Titan: W/L W W W W W W W W W W W W W W W W W W	S S S S S S S S S S S S S S S S S S S	4 7 1 2 2 2 0 0 3 3 3 Tot \$ 5 1 3 4 3 4 3 5 2 2 2 2 2 2 3 4 3 3 4 4 3 5 4 3 4 3 5 4 3 4 4 3 5 3 4 4 3 5 3 4 4 3 5 3 5	2 3 1 0 1 0 24 2 2 2 5 0 0 2 4 3 5 0 0 2 4 3 0 2 2 4 3 0 2 2 4 3 0 2 4 3 0 2 4 3 3 2 4 3 2 4 3 3 4 3 4 3 3 4 3 4 3	2 4 0 2 1 0 <b>25</b> 1 1 1 0 0 0 2 1 1	1.0 0.0 0.0 0.0 0.0 0.0 0.0 0.0 0.0 0.0	6.0 0.0 0.0 0.0 0.0 0.0 24.0 0.0 0.0 - Yds 7.0 3.5 0.0 0.0 0.0	1 1 2 2 20 0 0 0 QBP 2 4 3 3 2 3 7 4	1 0 0 0 0 0 0 3 1 1 1 1 0 0 1 1 1	0 0 0 0 0 0 0 0 0 0 0 0 0 0 0 0 0 0 0	0 0 0 0 0 0 0 0 0 0 0 0 0 0 0 0 0 0 0	0 0 0 5 0 0 0 PD 1 0 0 1 0 0 1 0	0 0 0 0 0 0 0 0 0 0 0 0 0 0 0 0 0 0 0	0 0 0 0 0 0 0 0 0 0 0 0 0 0 0 0 0 0 0	0 0 0 0 0 0 0 0 0 0 0 0 0 0 0 0 0 0 0	Dec 24 Dec 31 Jan 7 Totals  2024 Te Date Sept 8 Sept 15 Sept 22 Sept 30 Oct 13 Oct 20 Oct 27 Nov 3 Nov 10 Nov 17 Nov 24 Dec 1 Dec 8	Sea @ Hou Jax Innessee Topp @ Chi NYJ GB @ Mia Ind @ Buf @ Det NE @ LAC Min @ Hou @ Was Jax	5-9  Fitanss W/L  L  L  W  L  L  W  L  W  L	12/12 P/S S S S IA S S S S	Tot S 2 5 5 4 5	30 14 blo Asst 1 1 3 2 2 3 3 0 1 1 3 1 2 3 2 3	5.5 Sk 0.0 0.0 1.0 0.0 1.0 1.0 0.0	37.0  - Yds  0.0  0.0  2.0  0.0  11.0  7.0  0.0	38 QBP 0 0 1 3 2 3 7 3	10 TFL 1 0 1	0 Int - Y 0 0 0 0	0 0 0 0 0 0	D PE 0 0 0 0 0 0 0 0 0 0 0 0 0 0 0 0 0 0	D FF 0 0 0 0 0 0 0 0 0 1 0 0 1 0 0 1 0	FR - Y 0 0 0 0	7ds Sp 0 0 0 0 0 0	0 0 0 0 0
Nov 29 Dec 6 Dec 13 Dec 20 Dec 27 Jan 3 Totals Playoffs Jan 10 Totals  2021 Te Date Sept 12 Sept 19 Sept 26 Oct 3 Oct 18 Oct 18 Oct 24 Oct 31	@ Ind Cle @ Jax Det @ GB @ Hou  s Bal  nnessee Opp Ari @ Sea Ind @ NYJ @ Jax Buf KC @ Ind	W L W W 11-5 L O-1 Titans W/L W W W W W W W	S S S S S S S S S S S S S S S S S S S	4 4 7 1 2 2 2 0 0 5 49 3 3 3 5 1 3 3 4 3 3 5 2 1 1	2 3 1 0 1 0 24 2 2 2 2 5 0 0 2 4 3 3 3 1 1 1 1 1 1 1 1 1 1 1 1 1 1 1 1	2 4 0 0 2 1 0 <b>25</b> 1 1 1 0 0 0 2 1 1 0 0 0 2 1 0 0 0 0 0 0	1.0 0.0 0.0 0.0 0.0 0.0 0.0 0.0 0.0 0.0	6.0 0.0 0.0 0.0 0.0 0.0 24.0 0.0 0.0 - Yds 7.0 0.0 0.0 0.0 0.0	1 1 2 2 1 2 2 2 0 0 0 0 QBP 2 4 3 3 2 2 3 3 7 4 6 6	1 0 0 0 0 0 0 3 1 1 1 TFL 1 0 0 1 1 1	0 0 0 0 0 0 0 0 0 0	0 0 0 0 0 0 0 0 0 0 0 0 0 0 0 0 0 0 0	0 0 5 0 0 0 PD 1 0 0 1 0	0 0 0 0 0 0 0 1	0 0 0 0 0 1 0 0 0 0 0 0 0 0 0 0 0 0 0 0	0 0 0 0 0 0 0 0 0 0 0 0 0 0 0 0 0 0 0	Dec 24 Dec 31 Jan 7 Totals  2024 Tel Date Sept 8 Sept 15 Sept 22 Sept 30 Oct 13 Oct 20 Oct 27 Nov 3 Nov 10 Nov 17 Nov 24 Dec 1 Dec 8 Dec 15	Sea @ Hou Jax  nnessee - Opp @ Chi NYJ GB @ Mia Ind @ Buf @ Det NE @ LAC Min @ Hou @ Was Jax Cin	5-9  Fitanss W/L  L  L  W  L  L  W  L  W  L	12/12 P/S S S S IA S S S S	Tot S 2 5 5 4 5	30 14 blo Asst 1 1 3 2 2 3 3 0 1 1 3 1 2 3 2 3	5.5 Sk 0.0 0.0 1.0 0.0 1.0 1.0 0.0	37.0  - Yds  0.0  0.0  2.0  0.0  11.0  7.0  0.0	38 QBP 0 0 1 3 2 3 7 3	10 TFL 1 0 1	0 Int - Y 0 0 0 0	0 0 0 0 0 0	D PE 0 0 0 0 0 0 0 0 0 0 0 0 0 0 0 0 0 0	D FF 0 0 0 0 0 0 0 0 0 1 0 0 1 0 0 1 0	FR - Y 0 0 0 0	7ds Sp 0 0 0 0 0 0	0 0 0 0 0
Nov 29 Dec 6 Dec 13 Dec 20 Dec 27 Jan 3 Totals Playoffs Jan 10 Totals  2021 Te Date Sept 12 Sept 19 Sept 26 Oct 3 Oct 10 Oct 18 Oct 23 Nov 7	@ Ind Cle @ Jax Det @ GB @ Hou  BBal  Innessee Opp Ari @ Sea Ind @ NYJ @ Jax Buf KC @ Ind @ LAR	W L W W L L W W L L W W L W W L W W W W	S S S S S S S S S S S S S S S S S S S	4 4 7 1 2 2 2 0 0 5 49 3 3 3 5 5 1 3 3 4 4 3 3 5 5 2 1 6	2 3 1 0 1 0 24 2 2 2 5 0 0 2 4 3 3 3 3 3 3 3 3 3 3 4 3 2 4 3 3 3 3	2 4 0 2 1 0 <b>25</b> 1 1 1 0 0 0 2 1 0 0 3	1.0 0.0 0.0 0.0 0.0 0.0 0.0 0.0 0.0 0.0	6.0 0.0 0.0 0.0 0.0 0.0 24.0 0.0 - Yds 7.0 0.0 0.0 0.0 0.0 0.0 0.0 0.0 0.0 0.0	1 1 2 1 2 20 0 0 QBP 2 4 3 3 7 4 6 10	1 0 0 0 0 0 0 3 1 1 1 1 0 0 1 1 1	0 0 0 0 0 0 0 0 0 0 0 0 0 0 0 0 0 0 0	0 0 0 0 0 0 0 0 0 0 0 0 0 0 0 0 0 0 0	0 0 0 5 0 0 0 PD 1 0 0 1 0 0 1 0	0 0 0 0 0 0 0 0 0 0 0 0 0 0 0 0 0 0 0	0 0 0 0 0 1 0 0 0 0 0 0 0 0 0 0 0 0 0 0	0 0 0 0 0 0 0 0 0 0 0 0 0 0 0 0 0 0 0	Dec 24 Dec 31 Jan 7 Totals  2024 Ter Date Sept 8 Sept 15 Sept 22 Sept 30 Oct 13 Oct 20 Oct 27 Nov 3 Nov 10 Nov 17 Nov 24 Dec 1 Dec 8 Dec 15 Dec 22	Sea @ Hou Jax  nnessee Opp @ Chi NYJ GB @ Mia Ind @ Buf @ Det NE @ LAC Min @ Hou @ Was Jax Cin @ Ind	5-9  Fitanss W/L  L  L  W  L  L  W  L  W  L	12/12 P/S S S S IA S S S S	Tot S 2 5 5 4 5	30 14 blo Asst 1 1 3 2 2 3 3 0 1 1 3 1 2 3 2 3	5.5 Sk 0.0 0.0 1.0 0.0 1.0 1.0 0.0	37.0  - Yds  0.0  0.0  2.0  0.0  11.0  7.0  0.0	38 QBP 0 0 1 3 2 3 7 3	10 TFL 1 0 1	0 Int - Y 0 0 0 0	0 0 0 0 0 0	D PE 0 0 0 0 0 0 0 0 0 0 0 0 0 0 0 0 0 0	D FF 0 0 0 0 0 0 0 0 0 1 0 0 1 0 0 1 0	FR - Y 0 0 0 0	7ds Sp 0 0 0 0 0 0	0 0 0 0 0
Nov 29 Dec 6 Dec 13 Dec 20 Dec 27 Jan 3 Totals Playoffs Jan 10 Totals  2021 Te Date Sept 12 Sept 19 Sept 26 Oct 3 Oct 10 Oct 18 Oct 24 Oct 31 Nov 7 Nov 14	@ Ind Cle @ Jax Det @ GB @ GB @ Hou Bal	W L W W L L W W L W W L W W W W W W W W	S S S S S S S S S S S S S S S S S S S	4 4 7 1 2 2 2 0 0 is 49 3 3 3 Tot \$\frac{5}{1}\$ 1 3 4 4 3 5 5 2 1 6 6 4	2 3 1 0 1 0 24 2 2 2 5 0 2 4 3 3 1 1 1 1 1 1 1 1 1 1 1 1 1 1 1 1 1	2 4 0 0 2 1 0 <b>25</b> 1 1 1 0 0 0 2 1 1 0 0 0 2 1 0 0 0 0 0 0	1.0 0.0 0.0 0.0 0.0 0.0 0.0 0.0 0.0 0.0	6.0 0.0 0.0 0.0 0.0 0.0 24.0 0.0 0.0 - Yds 7.0 3.5 0.0 0.0 0.0 0.0 0.0 0.0 0.0 0	1 1 2 1 2 20 0 0 0 QBP 2 4 3 2 3 2 3 7 4 6 6 10 10 10 10 10 10 10 10 10 10 10 10 10	1 0 0 0 0 0 0 3 1 1 1 TFL 1 0 0 1 1 1	0 0 0 0 0 0 0 0 0 0	0 0 0 0 0 0 0 0 0 0 0 0 0 0 0 0 0 0 0	0 0 0 5 0 0 0 PD 1 0 0 1 0 0 1 0	0 0 0 0 0 0 0 0 0 0 0 0 0 0 0 0 0 0 0	0 0 0 0 0 1 0 0 0 0 0 0 0 0 0 0 0 0 0 0	0 0 0 0 0 0 0 0 0 0 0 0 0 0 0 0 0 0 0	Dec 24 Dec 31 Jan 7 Totals  2024 Ter Date Sept 8 Sept 15 Sept 22 Sept 30 Oct 13 Oct 20 Oct 27 Nov 3 Nov 10 Nov 17 Nov 24 Dec 1 Dec 8 Dec 15 Dec 22 Dec 29	Sea @ Hou Jax  nnessee 7 Opp @ Chi NYJ GB @ Mia Ind @ Buf @ Det NE @ LAC Min @ Hou @ Was Jax Cin @ Ind @ Jax	5-9  Fitanss W/L  L  L  W  L  L  W  L  U  U  U  U  U  U  U  U  U  U  U  U	12/12 P/S S S S IA S S S S	Tot S 2 5 5 4 5	30 14 blo Asst 1 1 3 2 2 3 3 0 1 1 3 1 2 3 2 3	5.5 Sk 0.0 0.0 1.0 0.0 1.0 1.0 0.0	37.0  - Yds  0.0  0.0  2.0  0.0  11.0  7.0  0.0	38 QBP 0 0 1 3 2 3 7 3	10 TFL 1 0 1	0 Int - Y 0 0 0 0	0 0 0 0 0 0	D PE 0 0 0 0 0 0 0 0 0 0 0 0 0 0 0 0 0 0	D FF 0 0 0 0 0 0 0 0 0 1 0 0 1 0 0 1 0	FR - Y 0 0 0 0	7ds Sp 0 0 0 0 0 0	0 0 0 0 0
Nov 29 Dec 6 Dec 13 Dec 20 Dec 27 Jan 3 Totals Playoffs Jan 10 Totals  2021 Te Date Sept 12 Sept 19 Sept 26 Oct 3 Oct 10 Oct 18 Oct 24 Oct 31 Nov 7 Nov 14 Nov 21	@ Ind Cle @ Jax Det @ GB @ Hou  BBal  Innessee Opp Ari @ Sea Ind @ NYJ @ Jax Buf KC @ Ind @ LAR	W L W W L L W W L L W W L W W L W W W W	S S S S S S S S S S S S S S S S S S S	4 4 7 1 2 2 2 0 0 5 49 3 3 3 5 5 1 3 3 4 4 3 3 5 5 2 1 6	2 3 1 0 1 0 24 2 2 2 2 5 0 0 2 4 3 3 3 1 1 1 1 1 1 1 1 1 1 1 1 1 1 1 1	2 4 0 2 1 0 <b>25</b> 1 1 1 0 0 0 2 1 0 0 3 0 1 1	1.0 0.0 0.0 0.0 0.0 0.0 0.0 0.0 0.0 0.0	6.0 0.0 0.0 0.0 0.0 24.0 0.0 - Yds 7.0 3.5 0.0 0.0 0.0 0.0 0.0 0.0 0.0 0	1 1 2 1 2 20 0 0 QBP 2 4 3 3 7 4 6 10	1 0 0 0 0 0 0 3 1 1 1 TFL 1 0 0 1 1 1	0 0 0 0 0 0 0 0 0 0	0 0 0 0 0 0 0 0 0 0 0 0 0 0 0 0 0 0 0	0 0 0 5 0 0 0 PD 1 0 0 1 0 0 1 0	0 0 0 0 0 0 0 0 0 0 0 0 0 0 0 0 0 0 0	0 0 0 0 0 1 0 0 0 0 0 0 0 0 0 0 0 0 0 0	0 0 0 0 0 0 0 0 0 0 0 0 0 0 0 0 0 0 0	Dec 24 Dec 31 Jan 7 Totals  2024 Ter Date Sept 8 Sept 15 Sept 25 Sept 20 Oct 13 Oct 20 Oct 27 Nov 3 Nov 10 Nov 17 Nov 24 Dec 1 Dec 8 Dec 15 Dec 22 Dec 29 Jan 4/5	Sea @ Hou Jax  nnessee 7 Opp @ Chi NYJ GB @ Mia Ind @ Buf @ Det NE @ LAC Min @ Hou @ Was Jax Cin @ Ind @ Jax	5-9  Fitans  W/L  L  W  L  W  L  L  U  U  L  U  U  L  U  U  L  U  U	12/12 P/S S S S S S S S S S S S S S S S S S S	Tot S 2 5 5 5 4 5 5 4	30 14 1 3 2 2 3 3 3 0 1 1 1 2 3 2 2 3 4 0	5.5 Sk 0.0 0.0 1.0 0.0 1.0 1.0 0.0 0.0 0.0	37.0 - Yds 0.0 0.0 2.0 0.0 0.0 11.0 7.0 0.0 0.0	38 QBP 0 0 1 3 2 3 7 3 6	10 TFL 1 0 1 1 0 2 1 0 0	0 Int-Y 0 0 0 0 0 0 0	0 'ds -T 0 0 0 0 0 0 0 0	0 (0 (0 (0 (0 (0 (0 (0 (0 (0 (0 (0 (0 (0	D FF 0 0 0 0 0 0 0 0 0 0 0 1 0 0 1 0 0 1 0 0 1	FR-Y 0 0 0 0 0 0 1 0 1	0 0 0 0 0 0 0 0 0	0 0 0 0 0 0 0 0 0
Nov 29 Dec 6 Dec 13 Dec 20 Dec 27 Jan 3 Totals Playoffs Jan 10 Totals  2021 Te Date Sept 12 Sept 19 Sept 26 Oct 3 Oct 10 Oct 18 Oct 24 Oct 31 Nov 7 Nov 14 Nov 21 Nov 28	@ Ind Cle @ Jax Det @ GB @ GB @ Hou GB Bal Bal Bal Bal Bal Bal Bal Bal Bal Ba	W L W T11-5  L 0-1  Titans W/L W W W W W W W W W W W L W W L W W L W W W L W W W L W W L W W L W W W L W W W L W W W L W W W L W W W L W W W L W W W L W W W L W W W L W W L W W W L W W L W W W L W W W L W W W L W W L W W W L W W W L W W W W W L W	S S S S S S S S S S S S S S S S S S S	4 7 1 2 2 0 0 5 49 3 3 3 5 5 1 3 3 4 4 3 3 5 5 2 1 6 6 4 4 5 5	2 3 1 0 1 0 24 2 2 2 5 5 0 2 4 3 3 3 1 1 1 3 3 4 4 4 4 4	2 4 0 2 1 0 <b>25</b> 1 1 1 0 0 0 2 1 0 0 3 0 0	1.0 0.0 0.0 0.0 0.0 0.0 0.0 0.0 0.0 0.0	6.0 0.0 0.0 0.0 0.0 0.0 24.0 0.0 0.0 - Yds 7.0 3.5 0.0 0.0 0.0 0.0 0.0 0.0 0.0 0	1 1 2 1 2 20 0 0 0 QBP 2 4 3 3 2 3 7 7 4 6 6 10 3 0 0 0 0 0 0 0 0 0 0 0 0 0 0 0 0 0	1 0 0 0 0 0 0 3 1 1 1 1 0 0 0 1 1 1 0 0 0 0	0 0 0 0 0 0 0 0 0 0 0 0 0 0 0 0 0 0 0	0 0 0 0 0 0 0 0 0 0 0 0 0 0 0 0 0 0 0	0 0 0 5 0 0 0 PD 1 0 0 1 0 0 1 0	0 0 0 0 0 0 0 0 0 0 0 0 0 0 0 0 0 0 0	0 0 0 0 0 0 0 0 0 0 0 0 0 0 0 0 0 0 0	0 0 0 0 0 0 0 0 0 0 0 0 0 0 0 0 0 0 0	Dec 24 Dec 31 Jan 7 Totals  2024 Ter Date Sept 8 Sept 15 Sept 22 Sept 30 Oct 13 Oct 20 Oct 27 Nov 3 Nov 10 Nov 17 Nov 24 Dec 1 Dec 8 Dec 15 Dec 22 Dec 29	Sea @ Hou Jax  nnessee 7 Opp @ Chi NYJ GB @ Mia Ind @ Buf @ Det NE @ LAC Min @ Hou @ Was Jax Cin @ Ind @ Jax	5-9  Fitanss W/L  L  L  W  L  L  W  L  U  U  U  U  U  U  U  U  U  U  U  U	12/12 P/S S S S IA S S S S	Tot S 2 5 5 5 4 5 5 4	30 14 blo Asst 1 1 3 2 2 3 3 0 1 1 3 1 2 3 2 3	5.5 Sk 0.0 0.0 1.0 0.0 1.0 1.0 0.0 0.0 0.0	37.0  - Yds  0.0  0.0  2.0  0.0  11.0  7.0  0.0	38 QBP 0 0 1 3 2 3 7 3	10 TFL 1 0 1	0 Int - Y 0 0 0 0	0 'ds -T 0 0 0 0 0 0 0 0	0 (0 (0 (0 (0 (0 (0 (0 (0 (0 (0 (0 (0 (0	D FF 0 0 0 0 0 0 0 0 0 1 0 0 1 0 0 1 0	FR-Y 0 0 0 0 0 0 1 0 1	0 0 0 0 0 0 0 0 0	0 0 0 0 0
Nov 29 Dec 6 Dec 13 Dec 20 Dec 27 Jan 3 Totals Playoffs Jan 10 Totals  2021 Te Date Sept 12 Sept 19 Sept 26 Oct 3 Oct 10 Oct 18 Oct 24 Oct 31 Nov 7 Nov 14 Nov 21	@ Ind Cle @ Jax Det @ GB @ G	W L W W L L W W W W W W W W L L L L L L	S S S S S S S S S S S S S S S S S S S	4 7 1 2 2 0 0 5 49 3 3 3 5 5 1 3 3 4 4 3 3 5 5 2 1 1 6 6 4 4 5 5 6	2 3 1 0 1 0 24 2 2 2 5 0 2 4 3 3 1 1 1 1 1 1 1 1 1 1 1 1 1 1 1 1 1	2 4 0 2 1 0 <b>25</b> 1 1 1 0 0 0 2 1 0 0 3 0 1 2	1.0 0.0 0.0 0.0 0.0 0.0 0.0 0.0 0.0 0.0	6.0 0.0 0.0 0.0 0.0 0.0 24.0 0.0 0.0 - Yds 7.0 3.5 0.0 0.0 0.0 7.0 0.0 0.0 0.0 0.0	20 0 0 0 QBP 2 4 3 2 3 7 4 6 6 10 3 0 0	1 0 0 0 0 0 0 3 1 1 1 1 0 0 0 1 1 1 0 0 0 0	0 0 0 0 0 0 0 0 0 0 0 0 0 0 0 0 0 0 0	0 0 0 0 0 0 0 0 0 0 0 0 0 0 0 0 0 0 0	0 0 0 5 0 0 0 PD 1 0 0 1 0 0 1 0	0 0 0 0 0 0 0 0 0 0 0 0 0 0 0 0 0 0 0	0 0 0 0 0 0 0 0 0 0 0 0 0 0 0 0 0 0 0	0 0 0 0 0 0 0 0 0 0 0 0 0 0 0 0 0 0 0	Dec 24 Dec 31 Jan 7 Totals  2024 Ter Date Sept 8 Sept 15 Sept 25 Sept 20 Oct 13 Oct 20 Oct 27 Nov 3 Nov 10 Nov 17 Nov 24 Dec 1 Dec 8 Dec 15 Dec 22 Dec 29 Jan 4/5	Sea @ Hou Jax  nnessee 7 Opp @ Chi NYJ GB @ Mia Ind @ Buf @ Det NE @ LAC Min @ Hou @ Was Jax Cin @ Ind @ Jax	5-9  Fitans  W/L  L  W  L  W  L  L  U  U  L  U  U  L  U  U  L  U  U	12/12 P/S S S S S S S S S S S S S S S S S S S	Tot S 2 5 5 5 4 5 5 4	30 14 1 3 2 2 3 3 3 0 1 1 1 2 3 2 2 3 4 0	5.5 Sk 0.0 0.0 1.0 0.0 1.0 1.0 0.0 0.0 0.0	37.0 - Yds 0.0 0.0 2.0 0.0 0.0 11.0 7.0 0.0 0.0	38 QBP 0 0 1 3 2 3 7 3 6	10 TFL 1 0 1 1 0 2 1 0 0	0 Int-Y 0 0 0 0 0 0 0	0 'ds -T 0 0 0 0 0 0 0 0	0 (0 (0 (0 (0 (0 (0 (0 (0 (0 (0 (0 (0 (0	D FF 0 0 0 0 0 0 0 0 0 0 0 1 0 0 1 0 0 1 0 0 1	FR-Y 0 0 0 0 0 0 1 0 1	0 0 0 0 0 0 0 0 0	0 0 0 0 0 0 0 0 0
Nov 29 Dec 6 Dec 13 Dec 20 Dec 27 Jan 3 Totals Playoffs Jan 10 Totals  2021 Te Date Sept 12 Sept 19 Sept 26 Oct 30 Oct 10 Oct 18 Oct 24 Oct 31 Nov 7 Nov 14 Nov 21 Nov 28 Dec 12	@ Ind Cle @ Jax Det @ GB @ Hou State	W L W T1-5 L 0-1  Titan: W/L W W W W W W W W W W L L W W W L L W W W W L L W W W W W L L W	S S S S S S S S S S S S S S S S S S S	4 7 1 2 2 0 0 5 49 3 3 3 5 5 1 3 3 4 4 3 3 5 5 2 1 1 6 6 4 4 5 5 6	2 3 1 0 1 0 24 2 2 2 5 5 0 2 4 3 3 3 1 1 3 3 4 4 4 4 3 3	2 4 0 2 1 0 2 1 1 0 0 2 1 1 0 0 0 2 1 1 0 0 3 0 0 1 1 2 0 0	1.0 0.0 0.0 0.0 0.0 0.0 0.0 0.0 0.0 0.0	6.0 0.0 0.0 0.0 0.0 0.0 0.0 24.0 0.0 - Yds 7.0 3.5 0.0 0.0 0.0 0.0 26.0 12.0 0.0 0.0 0.0 0.0 0.0 0.0 0.0	20 0 0 0 QBP 2 4 3 2 3 7 4 6 6 10 3 0 0	1 0 0 0 0 0 0 0 0 0 0 0 0 0 0 0 0 0 0 0	0 0 0 0 0 0 0 0 0 0 0 0 0 0 0 0 0 0 0	0 0 0 0 0 0 0 0 0 0 0 0 0 0 0 0 0 0 0	0 0 0 5 0 0 0 PD 1 0 0 1 0 0 1 0	0 0 0 0 0 0 0 0 0 0 0 0 0 0 0 0 0 0 0	0 0 0 0 0 0 0 0 0 0 0 0 0 0 0 0 0 0 0	0 0 0 0 0 0 0 0 0 0 0 0 0 0 0 0 0 0 0	Dec 24 Dec 31 Jan 7 Totals  2024 Ter Date Sept 8 Sept 15 Sept 25 Sept 20 Oct 13 Oct 20 Oct 27 Nov 3 Nov 10 Nov 17 Nov 24 Dec 1 Dec 8 Dec 15 Dec 22 Dec 29 Jan 4/5	Sea @ Hou Jax  nnessee 7 Opp @ Chi NYJ GB @ Mia Ind @ Buf @ Det NE @ LAC Min @ Hou @ Was Jax Cin @ Ind @ Jax	5-9  Fitans  W/L  L  W  L  W  L  L  U  U  L  U  U  L  U  U  L  U  U	12/12 P/S S S S S S S S S S S S S S S S S S S	Tot S 2 5 5 5 4 5 5 4	30 14 1 3 2 2 3 3 3 0 1 1 1 2 3 2 2 3 4 0	5.5 Sk 0.0 0.0 1.0 0.0 1.0 1.0 0.0 0.0 0.0	37.0 - Yds 0.0 0.0 2.0 0.0 0.0 11.0 7.0 0.0 0.0	38 QBP 0 0 1 3 2 3 7 3 6	10 TFL 1 0 1 1 0 2 1 0 0	0 Int-Y 0 0 0 0 0 0 0	0 'ds -T 0 0 0 0 0 0 0 0	0 (0 (0 (0 (0 (0 (0 (0 (0 (0 (0 (0 (0 (0	D FF 0 0 0 0 0 0 0 0 0 0 0 1 0 0 1 0 0 1 0 0 1	FR-Y 0 0 0 0 0 0 1 0 1	0 0 0 0 0 0 0 0 0	0 0 0 0 0 0 0 0 0
Nov 29 Dec 6 Dec 13 Dec 20 Dec 27 Jan 3 Totals Playoffs Jan 10 Totals  2021 Te Date Sept 12 Sept 19 Sept 26 Oct 3 Oct 10 Oct 18 Oct 21 Nov 21 Nov 21 Nov 21 Nov 21 Dec 19	@ Ind Cle @ Jax Det @ GB @ GB @ Hou Bal Bal Bal Bal Bal Bal Bal Buf & Clear Ba	W L W S L S S S S S S S S S S S S S S S	S S S S S S S S S S S S S S S S S S S	4 7 1 2 2 2 0 3 3 3 3 7 5 1 1 3 3 5 2 1 1 6 4 9 1 6 4 9 1 1 6 4 9 1 1 6 4 9 1 1 6 4 9 1 1 6 4 9 1 1 6 1 6 4 1 6 1 6 4 1 6 1 6 1 6 4 1 6 1 6	2 3 1 0 1 0 24 2 2 2 5 0 0 2 4 3 3 3 1 1 1 3 3 4 4 4 4 4 3 3 1 1	2 4 0 2 1 0 0 25 1 1 1 0 0 0 2 1 0 0 3 0 0 1 2 0 0 0	1.0 0.0 0.0 0.0 0.0 0.0 0.0 0.0 0.0 0.0	6.0 0.0 0.0 0.0 0.0 0.0 24.0 0.0 0.0 - Yds 7.0 3.5 0.0 0.0 0.0 0.0 0.0 0.0 0.0 0	0 0 0 0 0 0 0 0 0 0 0 0 0 0 0 0 0 0 0	1 0 0 0 0 0 3 1 1 1 1 0 0 0 1 1 1 0 0 0 0	0 0 0 0 0 0 0 0 0 0 0 0 0 0 0 0 0 0 0	0 0 0 0 0 0 0 0 0 0 0 0 0 0 0 0 0 0 0	0 0 0 0 0 0 0 0 1 1 0 0 0 0 1 1 1 0 0 0 1 1 1 0 0 1 1 1 0 0 0 1 1 1 0 0 0 1 1 1 0 0 0 0 1 1 0	0 0 0 0 0 0 0 0 0 0 0 0 0 0 0 0 0 0 0	0 0 0 0 0 1 0 0 0 0 0 0 0 0 0 0 0 0 0 0	0 0 0 0 0 0 0 0 0 0 0 0 0 0 0 0 0 0 0	Dec 24 Dec 31 Jan 7 Totals  2024 Ter Date Sept 8 Sept 15 Sept 25 Sept 20 Oct 13 Oct 20 Oct 27 Nov 3 Nov 10 Nov 17 Nov 24 Dec 1 Dec 8 Dec 15 Dec 22 Dec 29 Jan 4/5	Sea @ Hou Jax  nnessee 7 Opp @ Chi NYJ GB @ Mia Ind @ Buf @ Det NE @ LAC Min @ Hou @ Was Jax Cin @ Ind @ Jax	5-9  Fitans  W/L  L  W  L  W  L  L  U  U  L  U  U  L  U  U  L  U  U	12/12 P/S S S S S S S S S S S S S S S S S S S	Tot S 2 5 5 5 4 5 5 4	30 14 1 3 2 2 3 3 3 0 1 1 1 2 3 2 2 3 4 0	5.5 Sk 0.0 0.0 1.0 0.0 1.0 1.0 0.0 0.0 0.0	37.0 - Yds 0.0 0.0 2.0 0.0 0.0 11.0 7.0 0.0 0.0	38 QBP 0 0 1 3 2 3 7 3 6	10 TFL 1 0 1 1 0 2 1 0 0	0 Int-Y 0 0 0 0 0 0 0	0 'ds -T 0 0 0 0 0 0 0 0	0 (0 (0 (0 (0 (0 (0 (0 (0 (0 (0 (0 (0 (0	D FF 0 0 0 0 0 0 0 0 0 0 0 1 0 0 1 0 0 1 0 0 1	FR-Y 0 0 0 0 0 0 1 0 1	0 0 0 0 0 0 0 0 0	0 0 0 0 0 0 0 0 0
Nov 29 Dec 6 Dec 13 Dec 20 Dec 27 Jan 3 Totals Playoffs Jan 10 Totals  2021 Te Date Sept 12 Sept 19 Sept 26 Oct 3 Oct 10 Oct 18 Oct 24 Oct 31 Nov 7 Nov 14 Nov 21 Nov 28 Dec 12 Dec 19 Dec 29 Jan 9	@ Ind Cle @ Jax Det @ GB @ GB @ Hou Bal	W L W W L L W W W W W W W L L W W W W W	S S S S S S S S S S S S S S S S S S S	Tot \$ 5 1 3 4 3 5 5 2 1 6 6 4 5 6 6 3 3 1 2 1 2	2 3 1 0 1 0 24 2 2 2 3 3 3 1 1 1 3 3 4 4 4 4 4 3 3 1 2 1 1 1	2 4 0 2 1 0 25 1 1 1 0 0 1 1 0 0 2 1 0 0 0 0 0 0 0 0 0	1.0 0.0 0.0 0.0 0.0 0.0 0.0 0.0 0.0 0.0	6.0 0.0 0.0 0.0 0.0 0.0 24.0 0.0 - Yds 7.0 3.5 0.0 0.0 0.0 0.0 0.0 0.0 0.0 0	20 0 0 0 QBP 2 4 3 2 3 7 4 6 6 10 3 0 0	10000000000000000000000000000000000000	0 0 0 0 0 0 0 0 0 0 0 0 0 0 0 0 0 0 0	0 0 0 0 0 0 0 0 0 0 0 0 0 0 0 0 0 0 0	0 0 0 0 0 0 0 0 1 0 0 0 0 1 0 0 0 1 1 0	0 0 0 0 0 0 0 0 0 0 0 0 0 0 0 0 0 0 0	0 0 0 0 0 0 0 0 0 0 0 0 0 0 0 0 0 0 0	0 0 0 0 0 0 0 0 0 0 0 0 0 0 0 0 0 0 0	Dec 24 Dec 31 Jan 7 Totals  2024 Ter Date Sept 8 Sept 15 Sept 25 Sept 20 Oct 13 Oct 20 Oct 27 Nov 3 Nov 10 Nov 17 Nov 24 Dec 1 Dec 8 Dec 15 Dec 22 Dec 29 Jan 4/5	Sea @ Hou Jax  nnessee 7 Opp @ Chi NYJ GB @ Mia Ind @ Buf @ Det NE @ LAC Min @ Hou @ Was Jax Cin @ Ind @ Jax	5-9  Fitans  W/L  L  W  L  W  L  L  U  U  L  U  U  L  U  U  L  U  U	12/12 P/S S S S S S S S S S S S S S S S S S S	Tot S 2 5 5 5 4 5 5 4	30 14 1 3 2 2 3 3 3 0 1 1 1 2 3 2 2 3 4 0	5.5 Sk 0.0 0.0 1.0 0.0 1.0 1.0 0.0 0.0 0.0	37.0 - Yds 0.0 0.0 2.0 0.0 0.0 11.0 7.0 0.0 0.0	38 QBP 0 0 1 3 2 3 7 3 6	10 TFL 1 0 1 1 0 2 1 0 0	0 Int-Y 0 0 0 0 0 0 0	0 'ds -T 0 0 0 0 0 0 0 0	0 (0 (0 (0 (0 (0 (0 (0 (0 (0 (0 (0 (0 (0	D FF 0 0 0 0 0 0 0 0 0 0 0 1 0 0 1 0 0 1 0 0 1	FR-Y 0 0 0 0 0 0 1 0 1	0 0 0 0 0 0 0 0 0	0 0 0 0 0 0 0 0 0
Nov 29 Dec 6 Dec 13 Dec 20 Dec 27 Jan 3 Totals Playoffs Jan 10 Totals  2021 Te Date Sept 12 Sept 19 Sept 26 Oct 33 Oct 10 Oct 18 Oct 24 Oct 31 Nov 7 Nov 14 Nov 21 Nov 28 Dec 12 Dec 19 Dec 23 Jan 2 Jan 9 Totals	@ Ind Cle @ Jax Det @ GB @ Hou Bal	W L W W L L W W W W W W W L L W W W W W	S S S S S S S S S S S S S S S S S S S	Tot \$ 5 1 3 4 3 5 5 2 1 6 6 4 5 6 6 3 3 1 2 1 2	2 3 1 0 1 0 24 2 2 2 5 5 0 2 4 3 3 3 1 1 1 3 3 4 4 4 4 4 3 3 1 2 1 1	2 4 0 2 1 0 25 1 1 1 0 0 2 1 1 0 0 2 1 1 0 0 2 1 1 0 0 0 0	1.0 0.0 0.0 0.0 0.0 0.0 0.0 0.0 0.0 0.0	6.0 0.0 0.0 0.0 0.0 0.0 0.0 0.0	1 1 1 2 2 0 0 0 QBP 2 4 3 3 7 4 6 6 10 0 3 3 0 0 0 3 3 1 1 1 1 1 1 1 1 1 1	10000000000000000000000000000000000000	0 0 0 0 0 0 0 0 0 0 0 0 0 0 0 0 0 0 0	0   0   0   0   0   0   0   0   0   0	0 0 0 0 0 0 0 0 1 0 0 0 0 1 0 0 0 1 1 0	0 0 0 0 0 0 0 0 0 0 0 0 0 0 0 0 0 0 0	0 0 0 0 0 0 0 0 0 0 0 0 0 0 0 0 0 0 0	0 0 0 0 0 0 0 0 0 0 0 0 0 0 0 0 0 0 0	Dec 24 Dec 31 Jan 7 Totals  2024 Ter Date Sept 8 Sept 15 Sept 25 Sept 20 Oct 13 Oct 20 Oct 27 Nov 3 Nov 10 Nov 17 Nov 24 Dec 1 Dec 8 Dec 15 Dec 22 Dec 29 Jan 4/5	Sea @ Hou Jax  nnessee 7 Opp @ Chi NYJ GB @ Mia Ind @ Buf @ Det NE @ LAC Min @ Hou @ Was Jax Cin @ Ind @ Jax	5-9  Fitans  W/L  L  W  L  W  L  L  U  U  L  U  U  L  U  U  L  U  U	12/12 P/S S S S S S S S S S S S S S S S S S S	Tot S 2 5 5 5 4 5 5 4	30 14 1 3 2 2 3 3 3 0 1 1 1 2 3 2 2 3 4 0	5.5 Sk 0.0 0.0 1.0 0.0 1.0 1.0 0.0 0.0 0.0	37.0 - Yds 0.0 0.0 2.0 0.0 0.0 11.0 7.0 0.0 0.0	38 QBP 0 0 1 3 2 3 7 3 6	10 TFL 1 0 1 1 0 2 1 0 0	0 Int-Y 0 0 0 0 0 0 0	0 'ds -T 0 0 0 0 0 0 0 0	0 (0 (0 (0 (0 (0 (0 (0 (0 (0 (0 (0 (0 (0	D FF 0 0 0 0 0 0 0 0 0 0 0 1 0 0 1 0 0 1 0 0 1	FR-Y 0 0 0 0 0 0 1 0 1	0 0 0 0 0 0 0 0 0	0 0 0 0 0 0 0 0 0
Nov 29 Dec 6 Dec 13 Dec 20 Dec 27 Jan 3 Totals Playoffs Jan 10 Totals  2021 Te Date Sept 12 Sept 19 Sept 26 Oct 3 Oct 10 Oct 18 Oct 24 Oct 31 Nov 7 Nov 14 Nov 21 Nov 28 Dec 12 Dec 19 Dec 23 Jan 2 Jan 9 Totals Playoffs	@ Ind Cle @ Jax Det @ GB @ GB @ Hou Bal Bal Bal Bal Bal Bal Bal Buf & Cle Bal Bal Buf & Cle Bal Bal Buf & Cle Bal	W L W W I L W W W W W W W W L L W W W L L W W W L L W W W I L L W W W W	S S S S S S S S S S S S S S S S S S S	4 7 1 2 2 0 3 3 3 3 Tot \$ 5 1 3 4 3 3 5 1 6 4 9 1 6 6 6 7 1 6 6 7 1 6 7 1 6 6 7 1 6 7 1 6 7 1 7 1	2 3 1 0 1 0 24 2 2 2 5 0 0 2 4 3 3 3 1 1 3 4 4 4 4 3 3 1 2 2 1 1 1 42 2 1 1 1 42	2 4 0 2 1 1 0 25 1 1 1 0 0 2 1 1 0 0 2 1 1 0 0 0 0 0 0 0	1.0 0.0 0.0 0.0 0.0 0.0 0.0 0.0 0.0 0.5 0.0 0.0	6.0 0.0 0.0 0.0 0.0 0.0 24.0 0.0 - Yds 7.0 0.0 0.0 0.0 0.0 0.0 0.0 0.0	0 0 0 0 0 0 0 0 0 0 0 0 0 0 0 0 0 0 0	1 0 0 0 0 0 3 1 1 1 1 0 0 0 0 1 1 1 0 0 0 0	0 0 0 0 0 0 0 0 0 0 0 0 0 0 0 0 0 0 0	0 0 0 0 0 0 0 0 0 0 0 0 0 0 0 0 0 0 0	0 0 0 0 0 0 0 1 0 0 0 1 1 0 0 0 1 1 0	0 0 0 0 0 0 0 0 0 0 0 0 0 0 0 0 0 0 0	0 0 0 0 0 1 0 0 0 0 0 0 0 0 0 0 0 0 0 0	0 0 0 0 0 0 0 0 0 0 0 0 0 0 0 0 0 0 0	Dec 24 Dec 31 Jan 7 Totals  2024 Ter Date Sept 8 Sept 15 Sept 25 Sept 20 Oct 13 Oct 20 Oct 27 Nov 3 Nov 10 Nov 17 Nov 24 Dec 1 Dec 8 Dec 15 Dec 22 Dec 29 Jan 4/5	Sea @ Hou Jax  nnessee 7 Opp @ Chi NYJ GB @ Mia Ind @ Buf @ Det NE @ LAC Min @ Hou @ Was Jax Cin @ Ind @ Jax	5-9  Fitans  W/L  L  W  L  W  L  L  U  U  L  U  U  L  U  U  L  U  U	12/12 P/S S S S S S S S S S S S S S S S S S S	Tot S 2 5 5 5 4 5 5 4	30 14 1 3 2 2 3 3 3 0 1 1 1 2 3 2 2 3 4 0	5.5 Sk 0.0 0.0 1.0 0.0 1.0 1.0 0.0 0.0 0.0	37.0 - Yds 0.0 0.0 2.0 0.0 0.0 11.0 7.0 0.0 0.0	38 QBP 0 0 1 3 2 3 7 3 6	10 TFL 1 0 1 1 0 2 1 0 0	0 Int-Y 0 0 0 0 0 0 0	0 'ds -T 0 0 0 0 0 0 0 0	0 (0 (0 (0 (0 (0 (0 (0 (0 (0 (0 (0 (0 (0	D FF 0 0 0 0 0 0 0 0 0 0 0 1 0 0 1 0 0 1 0 0 1	FR-Y 0 0 0 0 0 0 1 0 1	0 0 0 0 0 0 0 0 0	0 0 0 0 0 0 0 0 0
Nov 29 Dec 6 Dec 13 Dec 20 Dec 27 Jan 3 Totals Playoffs Jan 10 Totals  2021 Te Date Sept 12 Sept 19 Sept 26 Oct 3 Oct 10 Oct 18 Oct 24 Nov 7 Nov 14 Nov 21 Nov 28 Dec 12 Dec 19 Dec 23 Jan 2 Jan 9 Totals Playoffs	@ Ind Cle @ Jax Det @ GB @ GB @ Hou Bal Bal Bal Bal Bal Bal Bal Buf & Cle Bal Bal Buf & Cle Bal Bal Buf & Cle Bal	W L W 11-5 L 0-1 Titan: W/L W W W W W W W W L L W W W W 12-5	S S S S S S S S S S S S S S S S S S S	4 7 1 2 2 0 6 4 9 3 3 3 5 5 1 1 3 4 3 5 6 4 7 6 6 6 7 6 7 6 7 6 7 7 7 8 7 8 7 8 7 8	2 3 1 0 0 1 0 24 2 2 2 2 3 3 3 1 1 3 4 4 4 4 3 3 1 2 1 1 1 4 2 7	2 4 0 0 2 1 0 0 2 1 1 0 0 0 0 0 0 0 1 1 1 2 1 1 2 1 1	1.0 0.0 0.0 0.0 0.0 0.0 0.0 0.0 0.0 0.0	6.0 0.0 0.0 0.0 0.0 0.0 0.0 0.0	0 0 0 0 QBP 2 4 3 2 3 7 4 6 6 10 3 0 0 0 3 11 4 4 5 6 10 10 10 10 10 10 10 10 10 10 10 10 10	10000000000000000000000000000000000000	0 0 0 0 0 0 0 0 0 0 0 0 0 0 0 0 0 0 0	0 0 0 0 0 0 0 0 0 0 0 0 0 0 0 0 0 0 0	0 0 0 5 0 0 0 0 1 1 0 0 0 0 0 1 1 1 0 0 0 0	0 0 0 0 0 0 0 0 0 0 0 0 0 0 0 0 0 0 0	0 0 0 0 0 1 0 0 0 0 0 0 0 0 0 0 0 0 0 0	0 0 0 0 0 0 0 0 0 0 0 0 0 0 0 0 0 0 0	Dec 24 Dec 31 Jan 7 Totals  2024 Ter Date Sept 8 Sept 15 Sept 25 Sept 20 Oct 13 Oct 20 Oct 27 Nov 3 Nov 10 Nov 17 Nov 24 Dec 1 Dec 8 Dec 15 Dec 22 Dec 29 Jan 4/5	Sea @ Hou Jax  nnessee 7 Opp @ Chi NYJ GB @ Mia Ind @ Buf @ Det NE @ LAC Min @ Hou @ Was Jax Cin @ Ind @ Jax	5-9  Fitans  W/L  L  W  L  W  L  L  U  U  L  U  U  L  U  U  L  U  U	12/12 P/S S S S S S S S S S S S S S S S S S S	Tot S 2 5 5 5 4 5 5 4	30 14 1 3 2 2 3 3 3 0 1 1 1 2 3 2 2 3 4 0	5.5 Sk 0.0 0.0 1.0 0.0 1.0 1.0 0.0 0.0 0.0	37.0 - Yds 0.0 0.0 2.0 0.0 0.0 11.0 7.0 0.0 0.0	38 QBP 0 0 1 3 2 3 7 3 6	10 TFL 1 0 1 1 0 2 1 0 0	0 Int-Y 0 0 0 0 0 0 0	0 'ds -T 0 0 0 0 0 0 0 0	0 (0 (0 (0 (0 (0 (0 (0 (0 (0 (0 (0 (0 (0	D FF 0 0 0 0 0 0 0 0 0 0 0 1 0 0 1 0 0 1 0 0 1	FR-Y 0 0 0 0 0 0 1 0 1	0 0 0 0 0 0 0 0 0	0 0 0 0 0 0 0 0 0
Nov 29 Dec 6 Dec 13 Dec 20 Dec 27 Jan 3 Totals Playoffs Jan 10 Totals  2021 Te Date Sept 12 Sept 19 Sept 26 Oct 3 Oct 10 Oct 18 Oct 24 Oct 31 Nov 7 Nov 14 Nov 21 Nov 28 Dec 12 Dec 19 Dec 23 Jan 2 Jan 9 Totals Playoffs	@ Ind Cle @ Jax Det @ GB @ GB @ Hou Bal Bal Bal Bal Bal Bal Bal Buf & Cle Bal Bal Buf & Cle Bal Bal Buf & Cle Bal	W L W 11-5 L 0-1 Titan: W/L W W W W W W W W L L W W W W 12-5	S S S S S S S S S S S S S S S S S S S	4 7 1 2 2 0 6 4 9 3 3 3 5 5 1 1 3 4 3 5 6 4 7 6 6 6 7 6 7 6 7 6 7 7 7 8 7 8 7 8 7 8	2 3 1 0 1 0 24 2 2 2 5 0 0 2 4 3 3 3 1 1 3 4 4 4 4 3 3 1 2 2 1 1 1 42 2 1 1 1 42	2 4 0 0 2 1 0 0 2 1 1 0 0 0 0 0 0 0 1 1 1 2 1 1 2 1 1	1.0 0.0 0.0 0.0 0.0 0.0 0.0 0.0 0.0 0.0	6.0 0.0 0.0 0.0 0.0 0.0 24.0 0.0 - Yds 7.0 0.0 0.0 0.0 0.0 0.0 0.0 0.0	0 0 0 0 0 0 0 0 0 0 0 0 0 0 0 0 0 0 0	1 0 0 0 0 0 3 1 1 1 1 0 0 0 0 1 1 1 0 0 0 0	0 0 0 0 0 0 0 0 0 0 0 0 0 0 0 0 0 0 0	0 0 0 0 0 0 0 0 0 0 0 0 0 0 0 0 0 0 0	0 0 0 5 0 0 0 0 1 1 0 0 0 0 0 1 1 1 0 0 0 0	0 0 0 0 0 0 0 0 0 0 0 0 0 0 0 0 0 0 0	0 0 0 0 0 1 0 0 0 0 0 0 0 0 0 0 0 0 0 0	0 0 0 0 0 0 0 0 0 0 0 0 0 0 0 0 0 0 0	Dec 24 Dec 31 Jan 7 Totals  2024 Ter Date Sept 8 Sept 15 Sept 25 Sept 20 Oct 13 Oct 20 Oct 27 Nov 3 Nov 10 Nov 17 Nov 24 Dec 1 Dec 8 Dec 15 Dec 22 Dec 29 Jan 4/5	Sea @ Hou Jax  nnessee 7 Opp @ Chi NYJ GB @ Mia Ind @ Buf @ Det NE @ LAC Min @ Hou @ Was Jax Cin @ Ind @ Jax	5-9  Fitans  W/L  L  W  L  W  L  L  U  U  L  U  U  L  U  U  L  U  U	12/12 P/S S S S S S S S S S S S S S S S S S S	Tot S 2 5 5 5 4 5 5 4	30 14 1 3 2 2 3 3 3 0 1 1 1 2 3 2 2 3 4 0	5.5 Sk 0.0 0.0 1.0 0.0 1.0 1.0 0.0 0.0 0.0	37.0 - Yds 0.0 0.0 2.0 0.0 0.0 11.0 7.0 0.0 0.0	38 QBP 0 0 1 3 2 3 7 3 6	10 TFL 1 0 1 1 0 2 1 0 0	0 Int-Y 0 0 0 0 0 0 0	0 'ds -T 0 0 0 0 0 0 0 0	0 (0 (0 (0 (0 (0 (0 (0 (0 (0 (0 (0 (0 (0	D FF 0 0 0 0 0 0 0 0 0 0 0 1 0 0 1 0 0 1 0 0 1	FR-Y 0 0 0 0 0 0 1 0 1	0 0 0 0 0 0 0 0 0	0 0 0 0 0 0 0 0 0
Nov 29 Dec 6 Dec 13 Dec 20 Dec 27 Jan 3 Totals Playoffs Jan 10 Totals  2021 Te Date Sept 12 Sept 19 Sept 26 Oct 3 Oct 10 Oct 18 Oct 24 Nov 7 Nov 14 Nov 21 Nov 28 Dec 12 Dec 19 Dec 23 Jan 2 Jan 9 Totals Playoffs	@ Ind Cle @ Jax Det @ GB @ GB @ Hou Bal Bal Bal Bal Bal Bal Bal Buf & Cle Bal Bal Buf & Cle Bal Bal Buf & Cle Bal	W L W 11-5 L 0-1 Titan: W/L W W W W W W W W L L W W W W 12-5	S S S S S S S S S S S S S S S S S S S	4 7 1 2 2 0 6 4 9 3 3 3 5 5 1 1 3 4 3 5 6 4 7 6 6 6 7 6 7 6 7 6 7 7 7 8 7 8 7 8 7 8	2 3 1 0 0 1 0 24 2 2 2 2 3 3 3 1 1 3 4 4 4 4 3 3 1 2 1 1 1 4 2 7	2 4 0 0 2 1 0 0 2 1 1 0 0 0 0 0 0 0 1 1 1 2 1 1 2 1 1	1.0 0.0 0.0 0.0 0.0 0.0 0.0 0.0 0.0 0.0	6.0 0.0 0.0 0.0 0.0 0.0 0.0 0.0	0 0 0 0 QBP 2 4 3 2 3 7 4 6 6 10 3 0 0 0 3 11 4 4 5 6 10 10 10 10 10 10 10 10 10 10 10 10 10	10000000000000000000000000000000000000	0 0 0 0 0 0 0 0 0 0 0 0 0 0 0 0 0 0 0	0 0 0 0 0 0 0 0 0 0 0 0 0 0 0 0 0 0 0	0 0 0 5 0 0 0 0 1 1 0 0 0 0 0 1 1 1 0 0 0 0	0 0 0 0 0 0 0 0 0 0 0 0 0 0 0 0 0 0 0	0 0 0 0 0 1 0 0 0 0 0 0 0 0 0 0 0 0 0 0	0 0 0 0 0 0 0 0 0 0 0 0 0 0 0 0 0 0 0	Dec 24 Dec 31 Jan 7 Totals  2024 Ter Date Sept 8 Sept 15 Sept 25 Sept 20 Oct 13 Oct 20 Oct 27 Nov 3 Nov 10 Nov 17 Nov 24 Dec 1 Dec 8 Dec 15 Dec 22 Dec 29 Jan 4/5	Sea @ Hou Jax  nnessee 7 Opp @ Chi NYJ GB @ Mia Ind @ Buf @ Det NE @ LAC Min @ Hou @ Was Jax Cin @ Ind @ Jax	5-9  Fitans  W/L  L  W  L  W  L  L  U  U  L  U  U  L  U  U  L  U  U	12/12 P/S S S S S S S S S S S S S S S S S S S	Tot S 2 5 5 5 4 5 5 4	30 14 1 3 2 2 3 3 3 0 1 1 1 2 3 2 2 3 4 0	5.5 Sk 0.0 0.0 1.0 0.0 1.0 1.0 0.0 0.0 0.0	37.0 - Yds 0.0 0.0 2.0 0.0 0.0 11.0 7.0 0.0 0.0	38 QBP 0 0 1 3 2 3 7 3 6	10 TFL 1 0 1 1 0 2 1 0 0	0 Int-Y 0 0 0 0 0 0 0	0 'ds -T 0 0 0 0 0 0 0 0	0 (0 (0 (0 (0 (0 (0 (0 (0 (0 (0 (0 (0 (0	D FF 0 0 0 0 0 0 0 0 0 0 0 1 0 0 1 0 0 1 0 0 1	FR-Y 0 0 0 0 0 0 1 0 1	0 0 0 0 0 0 0 0 0	0 0 0 0 0 0 0 0 0

JEH ERI SIMMONS RIE STATISTICS																			
REGU		TACKLES							INT	ERCE	PTIO	NS							
Year	Team	GP	GS	Tot	Solo	Asst	Sk	Yds	QBP	TFL	No	Yds	Lg	TD	PD	FF	FR	Yds	SpT
2019	Tennessee	9	7	40	25	15	2.0	7.0	14	2	0	0	0	0	1	0	0	0	0
2020	Tennessee	15	15	49	24	25	3.0	24.0	20	3	0	0	0	0	5	1	3	0	0
2021	Tennessee	17	17	54	42	12	8.5	64.5	58	12	0	0	0	0	6	0	0	0	0
2022	Tennessee	15	15	54	25	29	7.5	65.0	43	9	0	0	0	0	7	1	0	0	0
2023	Tennessee	12	12	44	30	14	5.5	37.0	38	10	0	0	0	0	1	1	1	2	0
2024	Tennessee	9	9	35	21	14	3.0	20.0	25	6	0	0	0	0	2	2	2	0	0
NFL Totals		77	75	275	167	108	29.5	217.5	198	43	0	0	0	0	22	5	6	2	0

**IFFFRY SIMMONS' NEL STATISTICS** 

PLAY			TAC	KLES					INT	ERCE	PTIO	NS		FUMBLES					
Year	Team	GP	GS	Tot	Solo	Asst	Sk	Yds	QBP	TFL	No	Yds	Lg	TD	PD	FF	FR	Yds	SpT
2019	Tennessee	3	0	4	3	1	0.0	0.0	3	0	0	0	0	0	0	0	1	0	0
2020	Tennessee	1	1	3	2	1	0.0	0.0	0	1	0	0	0	0	0	0	0	0	0
2021	Tennessee	1	1	8	7	1	3.0	28.0	3	3	0	0	0	0	0	0	0	0	0
NFI Totals		5	2	15	12	3	3.0	28.0	6	4	0	0	0	0	0	0	1	0	0

### Single-Game Highs

Tackles - 7 (Three times, last at Pittsburgh 11/2/23)

Sacks - 3 at L.A. Rams (11/7/21)

Quarterback Pressures - 10 at L.A. Rams (11/7/21)

Tackles For Loss - 3 (Twice, last vs. Carolina 11/26/23)

Fumble Recovery - 1 (Six times, last vs. Minnesota 11/17/24)

Forced Fumbles - 1 (Five times, last vs. Minnesota 11/17/24)

Passes Defensed - 2 vs. Jacksonville (12/11/22)

### **Additional Statistics**

Receptions - 1 for 2-yard touchdown at Jacksonville (11/19/23)

## **Playoff Single-Game Highs**

Tackles - 8 vs. Cincinnati (1/22/22)


Sacks - 3 vs. Cincinnati (1/22/22)

Quarterback Pressures - 3 vs. Cincinnati (1/22/22)

Fumble Recovery - 1 at Baltimore (1/11/20)

# 77 PETER SKORONSKI

OFFENSIVE LINEMAN • 6'4" • 313 LBS
COLLEGE: NORTHWESTERN • ACQUIRED: 1ST ROUND - 2023
NFL EXPERIENCE (NFL/TITANS): 2/2 • HOMETOWN: PARK RIDGE, ILL.
GAMES PLAYED/GAMES STARTED: 24/24 (PLAYOFFS: 0/0)



PRO: The Titans selected Northwestern's Peter Skoronski with the 11th overall pick in the 2023 NFL Draft. The 6-foot-4-inch, 313-pound offensive lineman brings outstanding technique, athleticism and physicality to his position. While he was a three-year starter at left tackle, he possessed the versatility to make the move inside to guard, where he started 14 games as a rookie. A native of Park Ridge, Ill., Skoronski did not miss a game or a start in his three seasons at Northwestern, appearing in 33 contests at left tackle.

#### **CAREER HIGHLIGHTS:**

• In 2022, Skoronski's third and final season at Northwestern, he became the first unanimous first-team All-American in program history after starting all 12 games at left tackle.

#### **TITANS TIDBITS:**

- His grandfather, Bob Skoronski, was a left tackle for the Green Bay Packers, playing nine total seasons with the franchise. He missed two seasons while serving in the U.S. Air Force. He was a permanent offensive captain for the Packers under Vince Lombardi from 1964 to 1968 and played on five NFL championship teams. In 1976, he was inducted into the Packers Hall of Fame.
- Among all offensive linemen at the 2023 NFL Scouting Combine, Skoronski placed second in the vertical jump (34.50 inches), second in the broad jump (9 feet 7 inches), fifth in the bench press (30 reps) and ninth in the 10-yard split (1.75 seconds).
- · Has a black lab named Slim.
- Minored in history in college and considers himself a "history nerd."
- Enjoys country music and names Luke Combs, Tim McGraw and Darius Rucker among his favorites.
- Fan of the TV show "The Office."

#### **CAREER TRANSACTIONS:**

 The Park Ridge, Ill., native was selected by the Titans in the first round (11th overall) of the 2023 NFL Draft.

## **SEASON RECAPS:** 2024 (10/10):

- At Chicago (9/8), started at left guard and helped open holes for Titans' ball carriers to gain 140 rushing yards on 26 carries with a touchdown.
- Against N.Y. Jets (9/15), started at left guard.
- Against Green Bay (9/22), started at left guard.
- At Miami (9/30), started at left guard and cleared the way for Titans' rushers to gain 142 yards on the ground with a pair of rushing scores.
- Against Indianapolis (10/13), started at left guard and was a member of an offensive front that did not allow a sack on 27 pass attempts.
- At Buffalo (10/20), started at left guard.
- At Detroit (10/27), started at left guard and helped open holes for Titans' rushers to gain 158 yards on the ground.
- Against New England (11/3), started at left guard and helped pave the way for Titans' ball carriers to amass 167 yards on the ground.
- At L.A. Chargers (11/10), started at left guard.
- Against Minnesota (11/17), started at left guard.

**2023 (14/14):** Started 14 games at left guard as a rookie and helped open holes for Derrick Henry to finish second in the NFL with 1,167 rushing yards. Was inactive for three contests. Made his NFL debut and his first career start at New Orleans (9/10/23).

- At New Orleans (9/10), started at left guard in his first career NFL contest.
- At Indianapolis (10/8), returned to the lineup as a starter at left guard and was a part of an offensive line that allowed just one sack on 35 pass

attempts.

- Against Atlanta (10/29), started at left guard and protected for an offensive unit that accumulated 375 total yards, including a 101-yard rushing performance by Derrick Henry. Helped give rookie quarterback Will Levis time to amass 238 passing yards with four touchdown tosses in his first career start
- Against Indianapolis (12/3), started at left guard and helped open holes for Titans' ball carriers to gain 177 yards on the ground, including 102 yards and two rushing scores from Derrick Henry.
- At Miami (12/11), started at left guard and protected for an offense that amassed a season-best 403 total yards, including a career-high 327 passing yards for Will Levis.
- Against Seattle (12/24), started at left guard and helped open holes for Titans' rushers to gain 162 yards on the ground.
- Against Jacksonville (1/7), started at left guard and helped block for Titans' ball carriers to gain 175 yards on the ground, including a seasonhigh 153 rushing yards by Derrick Henry.

#### **COLLEGE:**

- Skoronski started all 33 games at left tackle during his career at Northwestern without missing a game. He earned second-team All-Big Ten honors as a freshman and first-team recognition in each of the next two seasons. He became the first offensive lineman in program history to earn two All-Big Ten first-team awards. He became Northwestern's highest draft selection since guard Chris Hinton went to Denver with the fourth pick in 1983, and he was the 11th player in program history to be picked in the first round.
- As a junior (2022), named the Rimington-Pace Big Ten Offensive Lineman of the Year—the first ever by a Northwestern lineman—after starting all 12 games at left tackle. He was the first player in school history to become a unanimous first-team All-American and was named first-team All-Big Ten by coaches and media. He finished as a finalist for the 2022 Outland Trophy, recognizing nation's best college interior lineman on both offense and defense. He finished the season with PFF's highest pass-blocking grade in the country at 93.0 after allowing six pressures on 480 pass-blocking snaps. His 79.1 PFF run-blocking grade placed fifth among all qualifying Power 5 tackles.
- As a sophomore (2021), started all 12 games at left tackle and helped pave the way for Evan Hull's 1,000-yard rushing season. He was named first-team All-Big Ten by the league's coaches and second-team All-Big Ten by the media.
- As a true freshman (2020), started all nine contests during a COVID-19 shortened campaign and anchored the left side of a line that helped the Wildcats make a 2020 Big Ten Championship Game appearance. He was named second-team All-Big Ten. Additionally, he earned True Freshman All-American recognition by 247Sports as the highest-graded true first-year performer in the Big Ten among all positions. He helped pave the way for 16 rushing touchdowns and a 162.8 rushing yards per game average and helped the offensive line allow only 1.29 sacks per game in the Big Ten regular season, the third fewest in the conference.
- Majored in economics at Northwestern.

- Attended Maine South (Park Ridge, III.) High School, where he was a four-star prospect, the No. 4 center nationally and the No. 2 player in Illinois, according to 247Sports. He was a three-year letter winner and 2019 team captain who recorded 173 pancakes in three seasons with the Hawks.
- Earned All-State honors in 2018 and 2019 and was a three-time All-Conference and All-Area selection.
- Led Maine South to back-to-back-to-back CSL conference championships

and was a member of the 2016 state champion team.

- Lettered three times in basketball and three times in track and field (shot put and discus) and was a National Honor Society member.
- Parents are Anne and Bob.
- · Siblings are Elizabeth and Robbie.
- $\bullet$  Follow Skoronski on X at @pskoronski and on Instagram at @peterskoronski.
- Born Peter Joseph Skoronski on July 31, 2001 in Chicago, III.

### PETER SKORONSKI'S NFL STATISTICS

#### **REGULAR SEASON**

Year	Team	GP	GS	
2023	Tennessee	14	14	
2024	Tennessee	10	10	
NFI T	otals	24	24	


#### **Starts Breakdown:**

2023 - LG 14; 2024 - LG 10

## 38 L'JARIUS SNEED

CORNERBACK • 6'1" • 192 LBS

COLLEGE: LOUISIANA TECH • ACQUIRED: TRADE - 2024 (KC) NFL EXPERIENCE (NFL/TITANS): 5/1 • HOMETOWN: MINDEN, LA. GAMES PLAYED/GAMES STARTED: 62/59 (PLAYOFFS: 13/13)





**SUPER BOWL: 2022, 2023** 

**PRO:** The Titans traded for L'Jarius Sneed during the 2024 offseason to bolster the leadership and add a veteran presence to the secondary. The 6-foot-1-inch, 192-pounder arrived in Nashville having amassed 10 interceptions and 40 passes defensed in his first four NFL regular seasons with the Kansas City Chiefs (2020-2023). The Louisiana Tech product also has an abundance of postseason experience having started 13 postseason contests while collecting 75 tackles, two sacks, an interception and seven passes defensed in his playoff career.

#### **CAREER HIGHLIGHTS:**

- Sneed won a pair of Super Bowl titles (2022, 2023) as a member of the Kansas City Chiefs.
- In 2023, Sneed amassed 78 tackles, two interceptions, a career-best 14 passes defensed and a fumble recovery.
- In 2022, Sneed posted career-highs with 108 tackles and 3.5 sacks to go along with three interceptions, 11 passes defensed, three forced fumbles and a fumble recovery.
- As a rookie in 2020, Sneed was named to the Pro Football Writer's Association All-Rookie team after notching 41 tackles, three interceptions, two sacks and seven passes defensed in just nine games.

#### TITANS TIDBITS:

• After playing wide receiver at Minden (La.) High School, Sneed converted to cornerback at Louisiana Tech and saw playing time in his true freshman season. His initial collegiate campaign was highlighted by an interception return touchdown against Western Kentucky in the Conference USA Championship Game.

#### **CAREER TRANSACTIONS:**

- The Minden, La., native was selected by the Kansas City Chiefs in the fourth round (138th overall) of the 2020 NFL Draft.
- Traded by the Chiefs to the Titans along with a 2024 seventh-round pick in exchange for a 2024 seventh-round pick and a 2025 third-round selection on April 1, 2024.

#### **SEASON RECAPS:**

#### 2024 (5/5 - Tennessee):

- At Chicago (9/8), made his Titans debut as a starter at cornerback and posted four tackles.
- Against N.Y. Jets (9/15), started at cornerback and collected three tackles.
- Against Green Bay (9/22), notched five tackles, including a stop for loss.
   Stuffed Josh Jacobs for a two-yard loss on a rush off right guard in the first quarter.
- At Miami (9/30), totaled three tackles and helped limit the Dolphins to 78 net passing yards. Teamed with Harold Landry III to stop Jaylen Wright for no gain on a rush off right end in the second quarter.
- Against Indianapolis (10/13), registered eight tackles, including a stop for loss. Stuffed Josh Downs for a one-yard loss on a rush off left end in the final stanza.
- At Buffalo (10/20), was inactive.
- At Detroit (10/27), was inactive.
- Against New England (11/3), was inactive.
- At L.A. Chargers (11/10), was inactive.

• Against Minnesota (11/17), was inactive.

2023 (16/16, 4/4 - Kansas City): Started 16 games at cornerback and registered 78 tackles, two interceptions, 14 passes defensed and a fumble recovery. Was inactive for the regular season finale. Started all four postseason games and amassed 17 tackles, three passes defensed and a forced fumble while helping the Chiefs to back-to-back Super Bowl championships.

- Against the L.A. Chargers (10/22), collected six tackles and intercepted a Justin Herbert pass intended for Donald Parham Jr. in the third quarter.
- Against Philadelphia (11/20), recorded three tackles while picking off a Jalen Hurts pass intended for A.J. Brown in the second stanza.
- Against Buffalo (12/10), posted seven tackles and a season-high three passes defensed.
- At New England (12/17), tied a season-high with nine tackles, including two stops for loss and two passes defensed.
- Against Miami (1/13), produced four tackles and two passes defensed in the wild card matchup.
- Against San Francisco in Super Bowl LVIII (2/11), collected three tackles and a pass defensed in the victory.

**2022 (17/17, 3/3 - Kansas City):** Started all 17 games for the first time in his career and posted career-highs with 108 tackles and 3.5 sacks. Added three interceptions, 11 passes defensed, three forced fumbles and a fumble recovery. Started all three postseason games on the road to a Super Bowl title and tallied 17 tackles and two passes defensed.

- At Arizona (9/11), notched eight tackles, a seven-yard sack and a pass defensed.
- At Tampa Bay (10/2), collected a season-best nine tackles, including a 12-yard sack and a forced fumble.
- Against the L.A. Rams (11/27), recorded seven tackles and an interception of Bryce Perkins that he returned 26 yards.
- Against Denver (1/1), posted three tackles while picking off a Russell Wilson pass intended for Jerry Jeudy and returning it 25 yards early in the fourth quarter.
- Against Philadelphia in Super Bowl LVII (2/12), collected seven tackles and two passes defensed in the victory.

2021 (15/15, 3/3 - Kansas City): Started 15 games at cornerback and notched 76 tackles, two interceptions, a sack, seven tackles for loss, a forced fumble and a fumble recovery. Was inactive for two contests. Started all three postseason games and collected 27 tackles with an interception.

- At Philadelphia (10/3), collected four tackles, including a 21-yard strip sack of Jalen Hurts but the loose ball was recovered by the Eagles.
- Against Green Bay (11/7), registered six tackles and an interception of Jordan Love.
- Against Dallas (11/21), posted six tackles and three passes defensed, including an interception of Dak Prescott late in the fourth quarter.
- Against Cincinnati (1/30), recorded a postseason-high 10 tackles to go along with an interception of a Joe Burrow pass intended for Ja'Marr Chase early in the fourth quarter.

2020 (9/6, 3/3 - Kansas City): Saw action in nine games with six starts at cornerback as a rookie and posted 41 tackles, three interceptions, two

sacks and seven passes defensed. Selected to the PFWA All-Rookie team. Placed on injured reserve on Sept. 30 and missed six contests before being designated to return on Nov. 21. Did not play in the regular season finale. Started all three postseason games and recorded nine tackles, including two sacks and two quarterback pressures.

- Against Houston (9/10), started in his NFL debut and collected his first career interception by stepping in front of a Deshaun Watson pass intended for Brandin Cooks and returning it 39 yards early in the fourth quarter. Added three tackles and another pass defensed.
- At L.A. Chargers (9/20), recorded an interception for the second consecutive week by picking off Justin Herbert at the Chiefs' five-yard line. He became the first rookie cornerback to record an interception in the first two games of the season since Marcus Peters did so in the first two weeks of the 2015 season.
- At Miami (12/13), tallied a season-high eight tackles to go along with a pass defensed.
- At New Orleans (12/20), collected three tackles, an interception, three passes defensed and a sack. Picked off a Drew Brees pass intended for Lil'Jordan Humphrey in the first quarter. Notched the first sack of his career, dropping Brees for a loss of nine yards.
- Against Cleveland (1/17), made his postseason debut and registered six tackles, including an eight-yard sack of Baker Mayfield.
- Against Buffalo (1/24), posted five tackles with a 15-yard sack of Josh Allen in the first quarter.

#### **COLLEGE:**

- Appeared in 51 games during his four seasons (2016-19) at Louisiana Tech and tallied 179 tackles, six tackles for loss, 2.5 sacks, eight interceptions (three returned for touchdowns) and 28 passes defensed.
- As a senior (2019), moved to safety and started all 13 games while earning All-Conference-USA second-team honors. Registered a teamhigh 73 tackles to go along with 3.5 tackles for loss and three interceptions including one pick-six.
- As a junior (2018), saw action in all 13 games with 12 starts and posted 59 tackles, eight pass break-ups and three interceptions returned for 43 yards with a touchdown. Named All-Conference USA honorable mention.
- As a sophomore (2017), played in 11 games with six starts and recorded 30 tackles, an interception and six passes defensed on the season.
- As a freshman (2016), played in all 14 games for the Bulldogs, making two starts in the final two games of the season. Registered 17 total tackles and one interception he returned 48 yards for a touchdown.

#### PERSONAL:

- Attended Minden (La.) High School, earning first-team All-District honors his junior and senior years with All-Area honors his senior season.
- As a senior (2016), was a two-way player that helped lead the team to a 9-3 record, advancing to the second round of the LHSAA 4A state

#### playoffs.

- As a junior (2015), played safety and registered seven interceptions returned for 252 yards and four touchdowns.
- Son of Bobby and Jane Sneed.
- Has three older siblings: Nicole Griffen, T.Q. Mims and the late T.Q. Harrison.
- Sneed's brother, T.Q. Mims, played football at Arkansas-Pine Bluff from 2010 to 2013.
- Follow Sneed on X at @jay\_sneed.
- Follow Sneed on Instagram at @sneed\_.
- Born L'Jarius Sneed on Jan. 21, 1997 in Minden, La.

Sept 10         Hou         W         S         3         3         0         0.0         0.0         0         1         39         1         2         0	Chiefs   N/L   P/S   Tot Solo Asst   Sk - Yds   QBP   TFL   Int- Yds - TD   PD   FF   FR - Yds   SpT    L   S   6   3   3   0.0   0.0   1   1   0   0   0   0   0   0   0
Sept 10   Hou   W   S   3   3   0   0.0   0.0   0   0   1   39   1   2   0   0   0   0   0     Sept 7   Det   L	L S 6 3 3 0.0 0.0 1 1 0 0 0 0 0 0 0 0 0 0 0 0 0 0
Nov 1         NYJ         W         IR         Oct 29         @Den         L           Nov 8         Car         W         IR         Nov 25         Mai         W           Nov 22         @LV         W         S         3         1         2         0.0         0.0         0	L S 2 2 0 0.0 0.0 0.0 0 0 0 0 0 1 0 0 0 0 0 0 0
Dec 13         @Mia         W         p         8         7         1         0.0         0.0         0         0         0         1         0         <	** 5 5 4 1 0.0 0.0 0 0 0 0 0 1 0 0 0 0
Totals 14-2 9/6 41 31 10 2.0 19.0 4 2 3 42 0 7 0 0 0 0 Jan 7 @LAC V	W IA 11-6 16/16 78 60 18 0.0 0.0 4 5 2 4 0 14 0 1 0 0
Jan 17       Cle       W       S       6       3       3       1.0       8.0       1       2       0 <t< td=""><td>W S 4 4 0 0.0 0.0 0 0 0 0 0 0 2 0 0 0 0 0 W S 5 3 2 0.0 0.0 0 0 0 0 0 0 0 0 1 0 0 0 0 0 0 0</td></t<>	W S 4 4 0 0.0 0.0 0 0 0 0 0 0 2 0 0 0 0 0 W S 5 3 2 0.0 0.0 0 0 0 0 0 0 0 0 1 0 0 0 0 0 0 0
Date Opp W/L P/S Tot Solo Asst Sk - Yds QBP TFL Int - Yds -TD PD FF FR - Yds SpT	4-0 4/4 17 14 3 0.0 0.0 0 0 0 0 3 1 0 0 0
	tans N/L P/S Tot Solo Asst Sk - Yds QBP TFL Int - Yds -TD PD FF FR - Yds SpT
Sept 26         LAC         L         S         6         5         1         0.0         0.0         0         2         0         <	L S 4 3 1 0.0 0.0 0 0 0 0 0 0 0 0 0 0 0 0 0 0 0
Dec 12	L in
Playoffs Jan 4/5 Hou	2-8 5/5 23 19 4 0.0 0.0 0 2 0 0 0 0 0 0 0
2022 Kansas City Chiefs	
Date   Opp   W/L   P/S   Tot Solo Asst   Sk - Yds   QBP   TFL   Int- Yds -TD   PD   FF   FR - Yds   SpT	

					L JA	RIUS		יבבו	<b>3</b> N	LL 9	HAL	1911	L3						
REGUI	LAR SEASON			TAC	KLES						INT	ERCE	PTIOI	NS		FUN	<b>IBLES</b>	S	
Year	Team	GP	GS	Tot	Solo	Asst	Sk	Yds	QBP	TFL	No	Yds	Lg	TD	PD	FF	FR	Yds	SpT
2020	Kansas City	9	6	41	31	10	2.0	19.0	4	2	3	42	39	0	7	0	0	0	0
2021	Kansas City	15	15	76	57	19	1.0	21.0	8	7	2	2	2	0	8	1	1	0	0
2022	Kansas City	17	17	108	75	33	3.5	31.0	13	5	3	57	26	0	11	3	1	5	0
2023	Kansas City	16	16	78	60	18	0.0	0.0	4	5	2	4	4	0	14	0	1	0	0
2024	Tennessee	5	5	23	19	4	0.0	0.0	0	2	0	0	0	0	0	0	0	0	0
NFL To	otals	59	326	242	84	6.5	71.0	29	21	10	105	39	0	40	4	3	5	0	

PLAYO	OFFS			TAC	KLES						INT	ERCE	PTIO	NS		FUN	/IBLE	S	
Year	Team	GP	GS	Tot	Solo	Asst	Sk	Yds	QBP	TFL	No	Yds	Lg	TD	PD	FF	FR	Yds	SpT
2020	Kansas City	3	3	14	9	5	2.0	23.0	2	3	0	0	Ō	0	0	0	0	0	0
2021	Kansas City	3	3	27	20	7	0.0	0.0	0	1	1	0	0	0	2	0	0	0	0
2022	Kansas City	3	3	17	10	7	0.0	0.0	0	0	0	0	0	0	2	0	0	0	0
2023	Kansas City	4	4	17	14	3	0.0	0.0	0	0	0	0	0	0	3	1	0	0	0
NFL T	otals	13	13	75	53	22	2.0	23.0	2	4	1	0	0	0	7	1	0	0	0

#### **Single-Game Highs**

Interceptions - 1 (10 times, last vs. Philadelphia 11/20/23)
Passes Defensed - 3 (Three times, last vs. Buffalo 12/10/23)
Sacks - 1 (Six times, last at Tampa Bay 10/2/22)
Tackles For Loss - 2 (Twice, last at New England 12/17/23)

Tackles - 9 (Three times, last at New England 12/17/23)

Tackles For Loss - 2 (Twice, last at New England 12/17/23) Forced Fumble - 1 (Four times, last vs. Las Vegas 10/10/22) Fumble Recovery - 1 (Three times, last at Jacksonville 9/17/23)

#### **Playoff Single-Game Highs**

Tackles - 10 vs. Cincinnati (1/30/22) Interceptions - 1 vs. Cincinnati (1/30/22)

Passes Defensed - 2 (Twice, last vs. Miami 1/13/24)

Sacks - 1 (Twice, last vs. Buffalo 1/24/21) Tackles For Loss - 2 vs. Cleveland (1/17/21) Forced Fumble - 1 at Baltimore (1/28/24)

# **Z TYJAE SPEARS**

**RUNNING BACK • 5'11" • 195 LBS** 

COLLEGE: TULANE • ACQUIRED: 3RD ROUND - 2023

NFL EXPERIENCE (NFL/TITANS): 2/2 • HOMETOWN: PONCHATOULA, LA.

GAMES PLAYED/GAMES STARTED: 24/1 (PLAYOFFS: 0/0)



PRO: The Titans selected Tyjae Spears in the third round of the 2023 NFL Draft. The 5-foot-11-inch, 195-pounder is a dynamic and explosive running back with superb instincts and the ability to play on all downs on offense and contribute in the return game. As a rookie, Spears appeared in all 17 games and accumulated 838 scrimmage yards to rank seventh in franchise history among rookie running backs. His totals included 453 yards and two touchdowns on the ground and 385 receiving yards and a score as a receiver. The Ponchatoula, La., native spent four years at Tulane (2019-22) prior to entering the NFL. Chosen by the Titans with the 81st overall draft pick, he became the highest pick from Tulane since running back Matt Forte in 2008 (44th overall by Chicago).

#### **CAREER HIGHLIGHTS:**

- As a rookie in 2023, Spears carried the ball 100 times for 453 yards and two touchdowns, and he added 52 receptions for 385 yards and one score. His 838 scrimmage yards ranked seventh in franchise history among rookie running backs, and the total also placed fourth among rookie running backs in 2023 behind Atlanta's Bijan Robinson, Detroit's Jahmyr Gibbs and Miami's De'Von Achane.
- Spears' 20 total third-down conversions in 2023, which included 11 receptions and nine rushing attempts, led all NFL running backs, including rookies and veterans.
- With 52 receptions in 2023, Spears became the franchise's first rookie running back with at least 50 receptions since Sid Blanks in 1964 (56).
- During his final season at Tulane in 2022, Spears ranked fifth in the FBS with 1,581 rushing yards, and his 21 total touchdowns (19 rushing, two receiving) tied for the most in the nation. His 19 rushing touchdowns tied for third in the country. He was named the American Athletic Conference Offensive Player of the Year.

#### **TITANS TIDBITS:**

- In the sixth round of the 2024 NFL Draft, the Titans selected one of Spears' best friends and his former college roommate, Tulane wide receiver Jha'Quan Jackson. Spears was with Jackson when he received the phone call from general manager Ran Carthon during the draft.
- Spears has worked with a non-profit organization in New Orleans called Son of a Saint, which provides "mentorship, education, recreation, camaraderie, cultural enrichment, emotional support and helping to fill the void for dozens of fatherless young men."
- Growing up on the New Orleans area, his favorite player was former Saints running back Reggie Bush.
- Spears is one of nine children in his family (five brothers and three sisters).
- · His first job as a teenager was working at Walmart.

#### **CAREER TRANSACTIONS:**

• The Ponchatoula, La., native was selected by the Titans in the third round (81st overall) of the 2023 NFL Draft.

#### **SEASON RECAPS:**

**2024 (7/0):** Has led the team in rushing yards once in 2024 (at LAC). Has led the team in receptions once in 2024 (at CHI). Has tied for the team lead in receptions once in 2024 (at MIA).

- At Chicago (9/8), played as a reserve at running back and rushed four times for 21 yards. Led the team with four receptions for 11 yards. Extended the Titans' second touchdown drive with a five-yard run on third-and-one in the second quarter.
- Against N.Y. Jets (9/15), carried the ball six times for 20 yards, hauled in two receptions for 11 yards and returned one kickoff for 22 yards before

leaving the game late in the second quarter with an injury.

- Against Green Bay (9/22), rushed twice for seven yards and caught four passes for 54 yards. Kickstarted the Titans' second touchdown drive with a 29-yard catch-and-run reception on a screen in the third quarter.
- At Miami (9/30), played as a reserve at running back and rushed 15 times for 39 yards with a touchdown. Caught two passes out of the backfield. Increased the Titans' lead to 16-6 with a seven-yard touchdown run off a direct snap in the third quarter.
- Against Indianapolis (10/13), saw action as a reserve at running back and rushed six times for 27 yards before leaving the game late in the first half with an injury.
- At Buffalo (10/20), was inactive.
- At Detroit (10/27), was inactive.
- Against New England (11/3), was inactive.
- At L.A. Chargers (11/10), returned to the lineup as a reserve at running back and led the team with 47 rushing yards on seven carries. Hauled in three receptions.
- Against Minnesota (11/17), played as a reserve at running back and grabbed two receptions for eight yards.

2023 (17/1): Played in all 17 games with a start at running back as a rookie and rushed 100 times for 453 yards with two touchdowns. Ranked third on the squad with 52 receptions and fourth on the team with 385 receiving yards to go along with a receiving score. Returned a team-high 13 kickoffs for 270 yards. Finished the season with 838 scrimmage yards which ranked seventh in franchise history among rookie running backs. With 52 receptions, he became the franchise's first rookie running back with at least 50 receptions since Sid Blanks in 1964 (56). Led the team in rushing yards once (vs. HOU). Led or tied for the team lead in receptions three times (at CLE, at PIT, at TB). Led the team in receiving yards once (vs. BAL). Made his NFL debut at New Orleans (9/10/23). Made his first career start at Houston (12/31/23).

- At New Orleans (9/10), played as a reserve and carried the ball three times for 27 yards in his first career NFL contest. Caught one pass for one yard.
- Against L.A. Chargers (9/17), saw action as a reserve at running back and rushed eight times for 49 yards. Caught two passes for six yards. Extended the Titans' second scoring drive with an eight-yard run on thirdand-two late in the second quarter.
- Against Cincinnati (10/1), saw action as a reserve at running back and rushed five times for 40 yards. Hauled in three receptions for 18 yards. Returned one kickoff for 16 yards. Extended the Titans' opening scoring drive with a three-yard catch on fourth-and-two in the first quarter.
- At Indianapolis (10/8), played as a reserve at running back and carried the ball seven times for 34 yards with his first career touchdown. Caught four passes for 35 yards. Gave the Titans a 13-10 advantage with a 19-yard jaunt on an end-around for his first career score in the third quarter.
- In London, against Baltimore (10/15), played as a reserve at running back and rushed four times for 15 yards. Hauled in a game-long 48-yard reception. Set up the Titans' final field goal of the afternoon with a shifty 48-yard catch-and-run reception down to the Ravens' six-yard line in the fourth quarter.
- Against Atlanta (10/29), set up the Titans' final touchdown of the afternoon with a 23-yard scamper in the fourth quarter.
- At Tampa Bay (11/12), saw action as a reserve at running back and led the team with four receptions for 42 yards. Rushed five times for 18 yards. Extended the Titans' second scoring drive with a 13-yard catchand-run on third-and-two late in the third quarter.

- Against Indianapolis (12/3), set season-highs with 16 carries for 75 rushing yards. Caught four passes out of the backfield for 13 yards. Returned two kickoffs for 40 yards. Extended the Titans' final touchdown drive with a pair of third-down conversions in the fourth quarter: a two-yard run on third-and-one and a seven-yard grab on third-and-six. Kept the Titans' final scoring drive alive with a six-yard run on third-and-two in overtime
- At Miami (12/11), played as a reserve at running back and notched career-highs with six receptions and 89 receiving yards. Rushed seven times for 29 yards. Finished with 118 scrimmage yards—the first game of his career with at least 100 scrimmage yards. Extended the Titans' opening touchdown drive with a 10-yard grab on third-and-seven in the second quarter. Kept the Titans' third-quarter scoring drive alive with a pair of third-down conversions: an eight-yard run on third-and-five and a 30-yard reception on third-and-six in the third stanza.
- Against Houston (12/17), carried the ball nine times for a team-best 30 rushing yards. Caught one pass for seven yards.
- Against Seattle (12/24), rushed nine times for 40 yards and caught five passes for 27 yards out of the backfield. Extended the Titans' opening touchdown drive with a seven-yard run off right guard on third-and-two late in the first quarter. Kept the Titans' second touchdown drive alive with a pair of conversions: a four-yard reception on third-and-three and a two-yard run on fourth-and-one in the final stanza.
- At Houston (12/31), made his first career start as the team opened in a two-running-back package and caught four passes for 29 yards.
- Against Jacksonville (1/7), registered his first career multi-touchdown game. Caught three passes for 41 yards with a touchdown and rushed three times for 25 yards with a score. Gave the Titans a 7-3 lead with a 28-yard touchdown grab on third-and-six in the first quarter. Extended the Titans' second touchdown drive with a 22-yard scamper off left end on third-and-two in the second quarter. Extended the Titans lead to 21-10 with a three-yard touchdown run in the second quarter.

#### COLLEGE:

- Spears appeared in 33 games with 20 starts at running back during his career at Tulane. He totaled 2,910 yards and 31 touchdowns on 427 carries and added 48 receptions for 564 yards and three scores. He ended his career as the school's all-time leader in yards per carry (6.8), tied for second in 100-yard rushing games (15), tied for third in rushing touchdowns (31), fourth in rushing yards per game (85.6) and sixth in rushing yards (2,910) and total touchdowns (34). His 6.8 yards per carry from 2019 to 2022 ranked second in the FBS behind only Alabama-Birmingham running back DeWayne McBride's 7.3-yard average (minimum 400 attempts).
- As a junior (2022), started all 14 games for the Green Wave, totaling 1,581 yards and 19 touchdowns on 229 rushing attempts and adding 22 receptions for 256 yards and two touchdowns. Named Honorable Mention All-American by Phil Steele, American Athletic Conference Offensive Player of the Year and First-Team All-AAC. Tied for the national lead

- with 21 total touchdowns and tied for third in the country with 19 rushing touchdowns, a total that ranked second in Tulane single-season history. His 1,581 rushing yards led the conference and made up the Green Wave's all-time second-highest single-season total. Tallied nine 100-yard rushing games, including eight consecutive such efforts to finish the season. Helped the Olive and Blue earn a 12-2 record and win an American Athletic Conference title. The team's ninth-overall ranking was the second-best finish in program history.
- Against Southern California in the Cotton Bowl (1/2/23), rushed 17 times for 205 yards and a career-high four touchdowns, winning Most Outstanding Offensive Player in Tulane's 46-45 victory.
- As a sophomore (2021), appeared in 12 games with three starts. Led the team in rushing with 129 carries for 863 yards and nine touchdowns in addition to 19 catches for 145 yards. Rushed for over 100 yards in four of the last five games of the season, including at Memphis (11/27), when he recorded a career-high 264 rushing yards with two touchdowns. His 264 rushing yards tied for the fifth-highest total by a player in the nation in 2021. It was the fourth most in school history and the most by any player other than Matt Forte.
- As a redshirt freshman (2020), saw action in three games (three starts) before he suffered a season-ending injury. Finished fourth on the team in rushing with 274 yards and averaged 7.4 yards per carry.
- As a true freshman (2019), totaled 192 yards rushing, 133 yards receiving and finished with a pair of touchdowns in four games. Used a redshirt to retain eligibility.
- Graduated from Tulane in December 2022 with a degree in health and wellness.

#### PERSONAL:

- Attended Ponchatoula (La.) High School, where he earned three-star ratings from 247Sports.com and Rivals.com.
- As a senior at Ponchatoula, recorded 920 rushing yards and 880 receiving yards with 18 total touchdowns.
- Also participated on the track and field team in high school.
- Follow Spears on X at @tyjae22, on Instagram at @twotwo4six and on TikTok at @tyjaespears.
- Son of Margene Spears & Nicole Hart.
- Born Tyjae Armon Spears on June 15, 2001 in Hammond, La.

									T	/JA	E S	SPE	A	RS'		GAM	E	BY	-G/	M	Ε									
2023 Ter	nes	ssee Ti	tans			RUS	HING				R	ECEIVI	NG		ī	2024 Tei	nnes	see Tit	ans			RU:	SHING				R	ECEIVI	NG	
Date		Орр	W/L	P/S	Att	Yds	Avg	Lg	TD	No	Yds	Avg	Lg	TD	ı	Date		Opp	W/L	P/S	Att	Yds	Avg	Lg	TD	No	Yds	Avg	Lg	TD
Sept 10	@	NO	L	р	3	27	9.0	17	0	1	1	1.0	1	0	ı	Sept 8	@	Chi	L	р	4	21	5.3	11	0	4	11	2.8	5	0
Sept 17		LAC	W	p	8	49	6.1	14	0	2	6	3.0	4	0	ı	Sept 15		NYJ	L	p	6	20	3.3	7	0	2	11	5.5	6	0
Sept 24	@	Cle	L	p	4	6	1.5	5	0	4	3	0.8	5	0	ı	Sept 22		GB	L	p	2	7	3.5	6	0	4	54	13.5	29	0
Oct 1		Cin	W	p	5	40	8.0	22	0	3	18	6.0	9	0	ı	Sept 30	@	Mia	W	р	15	39	2.6	9	1	2	0	0.0	5	0
Oct 8	@	Ind	L	р	7	34	4.9	19t	1	4	35	8.8	14	0	ı	Oct 13		Ind	L	р	6	27	4.5	10	0	0	0	-	0	0
Oct 15		Bal	L	р	4	15	3.8	12	0	1	48	48.0	48	0	ı	Oct 20	@	Buf	L	IA										
Oct 29		Atl	W	p	3	27	9.0	23	0	3	9	3.0	5	0	ı	Oct 27	@	Det	L	IA										
Nov 2	@	Pit	L	р	5	18	3.6	8	0	4	4	1.0	8	0	ı	Nov 3		NE	W	IA										
Nov 12	@	TB	L	р	5	18	3.6	15	0	4	42	10.5	15	0	ı	Nov 10	@	LAC	L	p	7	47	6.7	19	0	3	4	1.3	6	0
Nov 19	@	Jax	L	р	4	14	3.5	5	0	2	12	6.0	6	0	ı	Nov 17		Min	L	p	3	0	0.0	4	0	2	8	4.0	5	0
Nov 26		Car	W	р	2	6	3.0	8	0	1	1	1.0	1	0	ı	Nov 24	@	Hou												
Dec 3		Ind	L	р	16	75	4.7	19	0	4	13	3.3	7	0	ı	Dec 1	@	Was												
Dec 11	@	Mia	W	р	7	29	4.1	8	0	6	89	14.8	30	0	ı	Dec 8		Jax												
Dec 17		Hou	L	р	9	30	3.3	9	0	1	7	7.0	7	0	ı	Dec 15		Cin												
Dec 24		Sea	L	р	9	40	4.4	11	0	5	27	5.4	13	0	ı	Dec 22	@	Ind												
Dec 31	@	Hou	L	S	6	0	0.0	5	0	4	29	7.3	10	0		Dec 29	@	Jax												
Jan 7		Jax	W	р	3	25	8.3	22	1	3	41	13.7	28t	1		Jan 4/5		Hou												
Totals			6-11	17/1	100	453	4.5	23	2	52	385	7.4	48	1		Totals			2-8	7/0	43	161	3.7	19	1	17	88	5.2	29	0
															1															

				LIJ	AE JF		NFL	SIAIR	91169					
REGU	LAR SEASON				RUSI	HING				RECE	IVING			
Year	Team	GP	GS	No	Yds	Avg	Lg	TD	Att	Yds	Avg	Lg	TD	
2023	Tennessee	17	1	100	453	4.5	23	2	52	385	7.4	48	1	
2024	Tennessee	7	0	43	161	3.7	19	1	17	88	5.2	29	0	
NFL T	otals	24	1	143	614	4.3	23	3	69	473	6.9	48	1	

REGU	LAR SEASON		PΙ	JNT RET	URNS			KIC	KOFF RE	TURNS			
Year	Team	No	FC	Yds	Avg	Lg	TD	No	Yds	Avg	Lg	TD	
2023	Tennessee	0	0	0	-	0	0	13	270	20.8	33	0	
2024	Tennessee	0	0	0	-	0	0	1	22	22.0	22	0	
NFL T	otals	0	0	0	-	0	0	14	292	20.9	33	0	

#### **Single-Game Highs**

Rushes - 16 vs. Indianapolis (12/3/23)

Rushing Yards - 75 vs. Indianapolis (12/3/23)

Long Rush - 23 vs. Atlanta (10/29/23)

Rushing Touchdowns - 1 (Three times, last at Miami 9/30/24)

Receptions - 6 at Miami (12/11/23)

Receiving Yards - 89 at Miami (12/11/23)

Long Reception - 48 vs. Baltimore (10/15/23)

Receiving Touchdowns - 1 vs. Jacksonville (1/7/24)

Kickoff Returns - 4 at Jacksonville (11/19/23)

Kickoff Return Yards - 81 at Jacksonville (11/19/23) Kickoff Return Long - 33 vs. Carolina (11/26/23)

#### **Additional Statistics**

Fumble Recoveries - 1 (2023)

Misc Tackles - 2 (2023), 1 (2024)

# 4 RYAN STONEHOUSE

PUNTER • 5'10" • 193 LBS

COLLEGE: COLORADO STATE • ACQUIRED: FREE AGENT - 2022 NFL EXPERIENCE (NFL/TITANS): 3/3 • HOMETOWN: LA VERNE, CALIF. GAMES PLAYED/GAMES STARTED: 39/0 (PLAYOFFS: 0/0)



PRO: The Titans signed Ryan Stonehouse as an undrafted free agent following the 2022 NFL Draft to add competition to the punting position. The 5-foot-10-inch, 193-pounder put together an impressive training camp performance, unseating the incumbent Brett Kern, who had been the club's punter since 2009. In two seasons, Stonehouse has enjoyed a record-breaking start to his career as an NFL punter. As a rookie, Stonehouse set the NFL record for gross average yards per punt (53.1). He followed that by becoming the first player in NFL history to be the league leader in the category in each of his first two seasons (53.06 in 2023).

#### **CAREER HIGHLIGHTS:**

- Stonehouse owns the top two single-season punting averages in NFL history: 53.10 yards in 2022 and 53.06 yards in 2023.
- In 2023 against the L.A. Chargers, he averaged 61.2 gross yards per punt totaling 306 yards on five punts in a 27-24 overtime win. The mark set a new franchise single-game record and was enough to notch second for an NFL game since 1960, behind Andy Lee's 63.0 yards per punt in Week 1 of 2016
- As a rookie in 2022, Stonehouse was selected second-team Associated Press All-Pro and set numerous NFL records. He finished the season with a gross average of 53.10 yards per punt on 90 total punts, which broke Sammy Baugh's single-season NFL record of 51.40 yards per punt that was established in 1940 and was never matched among qualifiers (2.5 punts per team game). Stonehouse's mark also surpassed Brett Kern's franchise record of 49.7 yards per punt in 2017. With a net punting average of 44.03 yards per punt in 2022, he also established a new NFL record for the highest net average by a rookie punter.
- Named AFC Special Teams Player of the Week after punting eight times for 432 yards (54.0 avg.) with three kicks placed inside the 20-yard line against Denver (11/13/22).
- In 2021, Stonehouse set the NCAA career punt average record by concluding his career at 47.8 average yards per attempt.

#### TITANS TIDBITS:

- Stonehouse comes from a lineage of punters. His father, Paul, was an All-American punter for Stanford. His uncle, John Stonehouse was an All-American punter at Southern California and was signed by the New York Giants as a rookie free agent in 1996. His uncle, Jeff Banks, was a punter at Washington State. His younger cousin, Jack, is a punter at Missouri.
- Stonehouse's father, Paul, and uncle, John, used to teach punting at their camp, The Kicking Game, and through private lessons. The camp's website houses testimonials from coaches Bill Walsh, John Robinson, Paul Pasqualoni and Mike Price.
- Uncle, Jeff Banks, is the assistant head coach/tight ends coach/special teams coordinator at Texas.
- As a craftsman, Stonehouse built an outdoor kitchen in his home, that is owned by his grandmother, and it is complete with two different cooking areas, a sink, granite countertops, it is made out of wood and brick and is even wired for lighting.
- Stonehouse served as a judge for the Miss Tennessee pageant during the 2024 offseason
- During COVID, Stonehouse purchased an old Ford van for \$750 and is converting it into a vehicle that could potentially serve as a home, expecting to flip it and sell it for profit.
- Stonehouse is passionate about fostering dogs. Prior to the start of COVID, he had organized a camp at Colorado State with all profits intended to benefit "The Good Dog Rescue," an organization that aims to save dogs from high kill shelters and place them in foster homes.
- · A native Californian, Stonehouse can surf.

#### **CAREER TRANSACTIONS:**

• The La Verne, Calif., native was signed by the Titans as a rookie free agent on May 13, 2022.

#### **SEASON RECAPS:**

**2024 (10/0):** Has registered seven punts of 60 or more yards in 2024. Has registered 27 punts of 50 or more yards in 2024. Has recorded at least one punt of 55-plus yards in 17 consecutive games, the NFL's longest such active streak.

- At Chicago (9/8), returned to the lineup for the season opener after a season-ending injury in 2023 and punted five times for 268 yards (53.6 avg.) with a blocked punt. Flipped field position with a 55-yard punt to the Bears' 10-yard line in the fourth quarter.
- Against N.Y. Jets (9/15), punted four times for 226 yards (56.5 avg.) with one kick inside the 20-yard line and a blocked punt.
- Against Green Bay (9/22), punted four times for 187 yards (46.8 avg.) with one kick placed inside the 20-yard line.
- At Miami (9/30), punted five times for 209 yards (41.8 avg.) with two kicks placed inside the 20-yard line. Pinned the Dolphins deep in their own territory with a 35-yard punt that was downed at the Miami eight-yard line in the fourth quarter.
- Against Indianapolis (10/13), punted five times for 289 yards (57.8 avg.). Flipped field position with a career-long 75-yard punt late in the fourth quarter. His 57.8-yard gross average was the second-best average of his career and ranked fourth in franchise history for a single game (minimum four punts)
- At Buffalo (10/20), punted five times for 266 yards (53.2 avg.) with a long punt of 62 yards.
- At Detroit (10/27), booted six punts for 296 yards (49.3 avg.) with two kicks placed inside the 20-yard line.
- Against New England (11/3), punted five times for 233 yards (46.6 avg.) with two kicks inside the 20-yard line. Pinned the Patriots deep in their own territory with a 44-yard punt that was fair caught at the New England nineyard line in the fourth quarter.
- At L.A. Chargers (11/10), booted four punts for 214 yards (53.5 avg.) with three kicks inside the 20-yard line. His 50.0 net punting average set a new career high and ranked second in franchise history (minimum four punts). Helped flip the field with a 56-yard punt in the first quarter. Helped pin the Chargers on their five-yard line with a 58-yarder in the fourth quarter.
- Against Minnesota (11/17), punted five times for 241 yards (48.2 avg.) with one kick inside the 20-yard line. Pinned the Vikings' deep in their own territory with a 50-yard punt that was fair caught at the Minnesota 11-yard line.

**2023 (12/0):** Played in 12 games and led the NFL for the second consecutive season with a 53.1 gross average. Finished sixth in the NFL with a 43.9 net punt avg. Registered 15 punts of 60 or more yards and 36 punts of 50 or more yards in 2023. Posted a special teams tackle. Placed on injured reserve on Dec. 8 and missed the final five contests. Tied for the team lead in special teams tackles once in 2023 (vs. BAL). Posted a franchise-best and career-high 61.2 gross punt avg. against the L.A. Chargers (9/17/23). Selected AFC Special Teams Player of the Week after punting seven times for 376 yards (53.7 avg.) with five kicks placed inside the 20-yard line against Carolina (11/26/23).

- At New Orleans (9/10), punted three times for 107 yards (35.7 avg.), including a one-yard punt. Boomed a 62-yard net punt to the Saints' 13-yard line late in the first quarter.
- Against L.A. Chargers (9/17), boomed five punts for 306 yards and

established a new franchise single-game record with a gross average of 61.2 yards per punt.

- At Cleveland (9/24), punted seven times for 374 yards (53.4 avg.) while tying a career-high with four kicks inside the 20-yard line. Tied his career long with a 74-yard punt to flip the field in the fourth quarter.
- In London, against Baltimore (10/15), punted five times for 263 yards (52.6 avg.) with two kicks placed inside the 20-yard line. Registered a special teams tackle. Credited with a special teams tackle by forcing Ravens returner Devin Duvernay out of bounds to help prevent a touchdown in the second quarter. Pinned the Ravens deep in their own territory with a 49-yard punt that was fair caught at the Baltimore 10-yard line in the final stanza.
- Against Atlanta (10/29), tied a career-high with eight punts for 420 yards (52.5 avg.) with a career-best six kicks placed inside the 20-yard line.
   Boomed a 64-yard punt to the Falcons' one-yard line in the second quarter.
   Pinned the Falcons deep in their own territory with a 54-yard punt that was fair caught at the Atlanta seven-yard line.
- At Pittsburgh (11/2), punted three times for 171 yards (57.0 avg.) with all three kicks placed inside the 20-yard line. Pinned the Steelers deep in their own territory with a 61-yard punt to the Pittsburgh 12-yard line in the third quarter. Flipped field position with a 51-yard punt that was fair caught at the Steelers' eight-yard line in the final stanza.
- At Tampa Bay (11/12), punted four times for 227 yards (56.8 avg.) with two kicks placed inside the 20-yard line. His net average of 48.0 yards per punt ranked second in his career (minimum four punts). Pinned the Buccaneers deep in their own territory with a 62-yard punt to the Tampa Bay 12-yard line in the opening quarter. Placed a 55-yard punt out of bounds at the Buccaneers 15-yard line in the second stanza.
- At Jacksonville (11/19), punted four times for 214 yards (53.5 avg.) with two kicks placed inside the 20-yard line. Set a career-best with a 48.5 net avg. Flipped field position with a 61-yard punt that was downed at the Jaguars' 14-yard line in the opening quarter.
- Against Carolina (11/26), named AFC Special Teams Player of the Week after notching seven punts for 376 yards (53.7 avg.) with five kicks placed inside the 20-yard line. Pinned the Panthers' deep in their own territory by booming a 71-yard punt that was downed at the Carolina four-yard line in the second quarter. Nailed a 54-yard punt to the Panthers' seven-yard line late in the fourth quarter. Boomed a 56-yard punt to the Carolina six-yard line in the third stanza. Placed a 44-yard punt that was fair caught at the Panthers' 11-yard line early in the fourth quarter. Booted a 38-yard punt that was fair caught at the Panthers' nine-yard line in the final stanza.
- Against Indianapolis (12/3), punted four times for 218 yards (54.5 avg.) before leaving the game early in the fourth quarter with an injury. Flipped field position with a 63-yard punt to the Colts' five-yard line in the second quarter.

2022 (17/0): Selected second-team Associated Press All-Pro. Named to the Pro Football Writers of America All-Rookie team. Led the NFL with a 53.1 gross punt avg. and in the process broke Sammy Baugh's singleseason NFL record of 51.4 gross yards per punt, which was established in 1940 and never matched among qualifiers (2.5 punts per team game) until Stonehouse's rookie campaign. Ranked fourth in the NFL with a 44.0 net punt avg. With a season net punting average of 44.03 yards per punt, he established a new NFL record for the highest net average by a rookie punter. Punted 90 times for 4,779 yards with 30 punts placed inside the 20-yard line. Recorded an NFL-leading eight punts of at least 65 yards in 2022. Registered 19 punts of 60 or more yards in 2022. Registered 59 punts of 50 or more yards in 2022. Collected two special teams tackles on coverage units. Tied for the team lead in special teams tackles once in 2022 (vs. JAX). Recorded 14 games in 2022 in which he averaged 50.0 yards per punt, surpassing the most games with a 50.0-yard average in a season in NFL history. Named AFC Special Teams Player of the Month for October after averaging 51.7 yards on 20 punts, with a long of 66 yards in four Titans' victories. Selected AFC Special Teams Player of the Week after punting eight times for 432 yards (54.0 avg.) with three kicks placed inside the 20-yard line against Denver (11/13/22).

• Against N.Y. Giants (9/11), made his NFL debut and boomed six punts for 342 yards (57.0 avg.) with three punts placed inside the 20-yard line. In franchise history, his 57.0-yard gross punting average ranked fifth for a single game (minimum four punts). Pinned the Giants deep in their own territory with a 38-yard punt that was fair caught at the New York nine-yard line in the second quarter. Boomed a 62-yard punt to the Giants' seven-yard line in the third stanza. Nailed a 66-yard punt to the Giants' 13-yard line early in the fourth quarter.

- Against Las Vegas (9/25), boomed three punts for 181 yards (60.3 avg.) with two kicks placed inside the 20-yard line. Flipped field position with a 57-yard punt that was fair caught at the Las Vegas 13-yard line late in the second quarter. Nailed a career-best 70-yard punt to the Raiders' six-yard line late in the final stanza. In his first three NFL games, he became the first punter in NFL history to record three consecutive games with a punting average of at least 55.0 yards in each game and at least two punts in each contest.
- At Washington (10/9), punted eight times for 416 yards (52.0 avg.) with four kicks placed inside the 20-yard line. Flipped field position with a 66-yard punt to the Commanders' 15-yard line in the second quarter. Pinned the Commanders deep in their own territory with a 40-yard punt that rolled out of bounds at the Washington 10-yard line in the fourth quarter. Switched field position with a 59-yard punt to the Commanders' 11-yard line in the fourth quarter.
- At Kansas City (11/6), punted eight times for 390 yards (48.8 avg.) with two kicks placed inside the 20-yard line. Flipped field position with a 57-yard punt that was downed at the Kansas City three-yard line late in the second quarter. Pinned the Chiefs deep in their own territory with a 35-yard punt to the Kansas City seven-yard line in the final quarter.
- Against Denver (11/13), named AFC Special Teams Player of the Week after punting eight times for 432 yards (54.0 avg.) with three kicks placed inside the 20-yard line. Flipped field position early in the first quarter with a booming 64-yard punt that was downed at the Broncos' four-yard line. Pinned Denver deep in their own territory with a 38-yard punt that was downed at the Broncos' six-yard line in the opening stanza. Boomed a career-long 74-yard punt in the second quarter.
- At Green Bay (11/17), punted three times for 152 yards (50.7 avg.) with one kick placed inside the 20-yard line. Registered a special teams tackle on coverage units. Flipped field position with a 59-yard punt to the Packers' six-yard line late in the fourth quarter.
- Against Cincinnati (11/27), boomed five punts for 269 yards (53.8 avg.) with two kicks placed inside the 20-yard line. Placed a 44-yard punt that was fair caught at the Bengals' seven-yard line.
- At Philadelphia (12/4), punted seven times for 401 yards for a seasonbest 57.3 gross avg. Boomed a 61-yard punt that sat at the Eagles' fouryard line in the final quarter.
- Against Jacksonville (12/11), punted three times for 150 yards (50.0 avg.). Posted a special teams tackle on coverage units. Recorded his 11th game of 2022 in which he averaged 50.0 yards per punt, surpassing the most games with a 50.0-yard average in a season in NFL history.
- At L.A. Chargers (12/18), punted seven times for 392 yards (56.0 avg.) with four kicks placed inside the 20-yard line. Flipped field position with a 66-yard punt to the Chargers' six-yard line in the third quarter. Nailed a 68-yard punt in the fourth quarter. Hammered a 61-yard punt to the Chargers' five-yard line in the final stanza.
- Against Houston (12/24), punted six times for 301 yards (50.2 avg.) with one kick placed inside the 20-yard line. Logged his seventh consecutive game with a gross punting average of at least 50.0 yards to break his own NFL record of six consecutive games, set earlier that season from Week
- At Jacksonville (1/7), punted three times for 166 yards (55.3 avg.). Boomed a game-long 60-yard punt to the Jaguars' nine-yard line in the opening quarter.

#### COLLEGE:

- Appeared in 53 games over five seasons at Colorado State (2017-21) and set the NCAA career record for gross punt average (47.8). Career totals include 244 punts for 11,656 yards (47.8 avg), including a long of 81 yards, 90 punts placed inside the 20-yard line and 106 punts of 50-plus yards. Became the first player in Colorado State history to log 11,000 punting yards in a career. He earned All-Mountain West honors all five seasons at Colorado State: second team (2021), first team (2018-20), and honorable mention All-Mountain West (2017).
- As a graduate (2021), set the NCAA career punt average record by concluding his career at 47.8 average yards per attempt. Appeared in 12 games and logged 58 punts for 2,953 yards (50.9 avg.) including a careerlong of 81 yards. Registered 27 punts placed inside the 20-yard line and 32 punts of 50+ yards. Was a second-team All-Mountain West selection and a Ray Guy Award semifinalist.
- As a senior (2020), saw action in four games and posted 26 punts for 1,178 yards (45.3 avg.) including a long of 58. Added eight punts placed

inside the 20 and nine punts of 50+ yards. Named first team All-Mountain West for the third consecutive season.

- As a junior (2019), played in 12 games and punted 49 times for 2,274 yards (46.4 avg.) including a long of 64. Placed 13 punts inside the 20 and boomed 16 punts of 50-plus yards. Named first team All-Mountain West for the second consecutive year.
- As a sophomore (2018), appeared in all 12 games and totaled 65 punts for 3,140 yards (48.3 avg.) including a long of 70 yards. Added 18 punts placed inside the 20 and 31 punts of 50-plus yards. Had one punt blocked. Completed one 11-yard pass on a fake punt. Earned first-team All-Mountain West recognition.
- As a freshman (2017), played in 13 games and punted 46 times for 2,111 yards (45.9 avg.) including a long of 65 yards. Placed 24 punts inside the 20 and logged 18 punts of 50-plus yards. Earned honorable mention All-Mountain West honors.
- Graduated from Colorado State in May 2021 with a degree in sociology.

#### PERSONAL:

 Attended Mater Dei (Calif.) High School where he was named the nation's top punter by 247Sports as a senior after averaging 45.2 yards per punt.

- Rated a three-star prospect by Scout, Rivals, and 247Sports.
- Son of Natalie Banks and Paul Stonehouse.
- His father, Paul, was an All-American punter for Stanford. His uncle, John Stonehouse was an All-American punter at Southern California and was signed by the New York Giants as a rookie free agent in 1996. His uncle, Jeff Banks, was a punter at Washington State. His younger cousin, Jack, is a punter at Missouri.
- Follow Stonehouse on X at @\_ryanstonehouse and on Instagram at @ryanstonehouse.
- Born Ryan Matthew Stonehouse on May 11, 1999 in San Dimas, Calif.

						RYA	N S	TON	EH(	DUS	E'S G	AM	E-B	Y-G	AME						
2022 Tenn	nessee Tita	ans									Nov 12	@ TB	L	4	227	56.8	48.0	1	2	62	0
Date	Орр	W/L	No	Yds	Avg	Net	TB	In 20	Lg	Blk	Nov 19	@ Jax	L	4	214	53.5	48.5	1	2	73	0
Sept 11	NYG	L	6	342	57.0	46.7	0	3	66	0	Nov 26	Car	W	7	376	53.7	46.7	2	5	71	0
Sept 19	@ Buf	L	6	333	55.5	45.3	1	2	64	0	Dec 3	Ind	L	4	218	54.5	35.2	1	1	63	1
Sept 25	LV	W	3	181	60.3	49.3	1	2	70	0	Dec 11	@ Mia			Placed o	n injured re	serve on De	ec. 8.			
Oct 2	@ Ind	W	4	211	52.8	47.8	0	0	57	0	Dec 17	Hou				,					
Oct 9	@ Was	W	8	416	52.0	48.4	0	4	66	0	Dec 24	Sea									
Oct 23	Ind	W	3	164	54.7	39.0	0	0	58	0	Dec 31	@ Hou									
Oct 30	@ Hou	W	5	242	48.4	40.8	1	4	57	0	Jan 6/7	Jax									
Nov 6	@ KC	L	8	390	48.8	41.4	0	2	63	0	Totals		4-8	53	2,812	53.1	43.9	10	28	74	1
Nov 13	Den	W	8	432	54.0	47.3	2	3	74	0											
Nov 17	@ GB	W	3	152	50.7	36.7	0	1	59	0	2024 Ten	nessee Tita	ans								
Nov 27	Cin	L	5	269	53.8	43.8	2	2	71	0	Date	Opp	W/L	No	Yds	Avg	Net	TB	In 20	Lg	Blk
Dec 4	@ Phi	L	7	401	57.3	42.3	0	1	62	0	Sept 8	@ Chi	L	5	268	53.6	34.0	0	1	59	1
Dec 11	Jax	L	3	150	50.0	43.3	0	0	53	0	Sept 15	NYJ	L	4	226	56.5	38.2	0	1	63	1
Dec 18	@ LAC	L	7	392	56.0	45.6	1	4	68	0	Sept 22	GB	L	4	187	46.8	43.0	0	1	57	0
Dec 24	Hou	L	6	301	50.2	43.3	0	1	61	0	Sept 30	@ Mia	W	5	209	41.8	32.4	1	2	64	0
Dec 29	Dal	L	5	237	47.4	37.6	1	1	55	0	Oct 13	Ind	L	5	289	57.8	40.4	1	0	75	0
Jan 7	@ Jax	L	3	166	55.3	44.3	0	0	60	0	Oct 20	@ Buf	L	5	266	53.2	42.0	0	0	62	0
Totals		7-10	90	4,779	53.1	44.0	9	30	74	0	Oct 27	@ Det	L	6	296	49.3	17.7	0	2	62	0
											Nov 3	NE	W	5	233	46.6	28.8	1	2	58	0
2023 Tenn	nessee Tita	ans									Nov 10	@ LAC	L	4	214	53.5	50.0	0	3	58	0
Date	Орр	W/L	No	Yds	Avg	Net	TB	In 20	Lg	Blk	Nov 17	Min	L	5	241	48.2	40.8	1	1	62	0
Sept 10	@ NO	L	3	107	35.7	33.7	0	1	62	0	Nov 24	@ Hou									
Sept 17	LAC	W	5	306	61.2	44.6	1	0	63	0	Dec 1	@ Was									
Sept 24	@ Cle	L	7	374	53.4	46.1	2	4	74	0	Dec 8	Jax									
Oct 1	Cin	W	2	93	46.5	45.5	0	2	48	0	Dec 15	Cin									
Oct 8	@ Ind	L	1	43	43.0	38.0	0	0	43	0	Dec 22	@ Ind									
Oct 15	Bal	L	5	263	52.6	34.4	0	2	57	0	Dec 29	@ Jax									
Oct 29	Atl	W	8	420	52.5	46.8	2	6	72	0	Jan 4/5	Hou									
Nov 2	@ Pit	L	3	171	57.0	52.7	0	3	61	0	Totals		2-8	48	2,429	50.6	35.9	4	13	75	2
											'										

		RY	AN ST	TONEHO	DUSE'	S NFI	L STATI	STICS				
REGUI	LAR SEASON			P	UNTING							
Year	Team	GP	No.	Yds	Avg	Ret	Yds	TB	In	Lg	Blk	Net
2022	Tennessee	17	90	4,779	53.1	59	636	9	30	74	0	44.0
2023	Tennessee	12	53	2,812	53.1	22	243	10	28	74	1	43.9
2024	Tennessee	10	48	2,429	50.6	31	554	4	13	75	2	35.9
NFL To	otals	39	191	10,020	52.5	112	1,433	23	71	75	3	41.9

#### **Single-Game Highs**

Punts - 8 (Four times, last vs. Atlanta 10/29/23)

Yards - 432 vs. Denver (11/13/22)

Gross Avg. - 61.2 vs. L.A. Chargers (9/17/23)

Net Avg. - 50.0 at L.A. Chargers (11/10/24)

Long Punt - 75 vs. Indianapolis (10/13/24)

In20 - 6 vs. Atlanta (10/29/23)

#### **Additional Statistics**

Special Teams Tackles - 2 (2022), 1 (2023)

## 93 T'VONDRE SWEAT

DEFENSIVE TACKLE • 6'4" • 366 LBS

COLLEGE: TEXAS • ACQUIRED: 2ND ROUND - 2024

NFL EXPERIENCE (NFL/TITANS): ROOKIE • HOMETOWN: HUNTSVILLE, TEXAS

GAMES PLAYED/GAMES STARTED: 10/9 (PLAYOFFS: 0/0)



**PRO:** The Titans selected T'Vondre Sweat with the 38th overall pick in the 2024 NFL Draft. The 6-foot-4-inch, 366-pound nose tackle provides a massive body with long arms and big hands that refuses to be moved while adding explosiveness and a unique athletic ability. The Texas product was awarded the 2023 Outland Trophy, given to the nation's top interior lineman.

#### **CAREER HIGHLIGHTS:**

- Sweat won the 2023 Outland Trophy, awarded to the best interior lineman in the country.
- Sweat became the fifth Texas defensive tackle to be a unanimous All-American.
- Sweat totaled 45 tackles, eight tackles for loss, two sacks and four pass breakups his senior year. In addition, he recorded a two-yard touchdown reception and a block on an extra point attempt that the Texas defense returned for a touchdown.

#### **TITANS TIDBITS:**

- Sweat considers fellow Titans defensive lineman Keondre Coburn a close friend and mentor after playing together at Texas.
- Away from football, Sweat enjoys playing video games, including Madden, NBA 2K and Call of Duty: Warzone.
- Sweat's Godmom started calling him Meatloaf while he was playing basketball as a child and the nickname has stuck.
- He is also nicknamed T Sweat.
- Sweat is a self-proclaimed 'Momma's boy" and chose to go to Texas to be closer to her. His goal is to be in a position to where she no longer has to work.

#### **CAREER TRANSACTIONS:**

• The Huntsville, Texas, native was selected by the Titans in the second round (38th overall) of the 2024 NFL Draft.

#### **SEASON RECAPS:**

**2024 (10/9):** Has tied for the team lead in quarterback pressures once in 2024 (at BUF). Made his NFL debut at Chicago (9/8/24).

- At Chicago (9/8), started at nose tackle in his first career NFL contest and posted two quarterback pressures.
- Against N.Y. Jets (9/15), started at nose tackle.
- Against Green Bay (9/22), started at nose tackle and notched four tackles with a quarterback pressure.
- At Miami (9/30), started at nose tackle and totaled six tackles, including two stops for loss and two quarterback pressures. Halted a Dolphins' drive by teaming with Kenneth Murray Jr. to stuff Jaylen Wright for a one-yard loss on a third-and-eight rush late in the second quarter. Shot through the line and dropped De'Von Achane for a four-yard loss on a rush off left end in the third stanza. Stonewalled Jaylen Wright for a two-yard loss on a rush off left end in the fourth quarter.
- Against Indianapolis (10/13), started at nose tackle and registered three tackles.
- At Buffalo (10/20), started at nose tackle and recorded four tackles with a team-high-tying three quarterback pressures. Stuffed Ray Davis for no gain on a rush up the middle in the second quarter.
- At Detroit (10/27), started at nose tackle and amassed four tackles.
- Against New England (11/3), played as a reserve at nose tackle and totaled two tackles. Stonewalled Rhamondre Stevenson for no gain on a rush off right tackle in the second quarter.
- At L.A. Chargers (11/10), started at nose tackle and posted three

tackles

• Against Minnesota (11/17), started at nose tackle and tallied five tackles, including a stop for loss and five quarterback pressures. Stonewalled Cam Akers for a one-yard loss on a rush up the middle in the third quarter.

#### **COLLEGE:**

- During a five-year career as a defensive lineman at Texas, Sweat appeared in 62 games with 17 starts. He finished his collegiate career with 128 tackles, 17.5 tackles for loss, five sacks, 14 passes defensed, one forced fumble, two fumble recoveries and one extra point block. Was the winner of the 2023 Outland Trophy and became the fifth Texas defensive tackle to be a unanimous All-American. Named the 2023 Big 12 Defensive Player of the Year.
- AS A GRADUATE (2023), played in all 14 games with eight starts. Established career highs with 45 tackles, 18 solo tackles, eight tackles for loss, two sacks, four pass breakups and one blocked kick. Also had a two-yard touchdown reception. Was the Outland Trophy Award Winner. Named a unanimous first-team All-American, the Big 12 Defensive Player of the Year and unanimous first-team All-Big 12.
- Against Rice (9/2), opened the season with five tackles, half a tackle for loss and two pass breakups.
- Against Alabama (9/9), had one tackle, one tackle for loss and one sack.
- At Baylor (9/23), totaled four tackles with one tackle for loss and a pass breakup.
- Against Oklahoma (10/7), had three tackleS, half a tackle for loss and one quarterback hurry in the Red River Rivalry.
- Against Brigham Young (10/28), recorded a career-high seven tackles with 1.5 tackles for loss.
- Against Kansas State (11/4), registered four tackles with one tackle for loss, two quarterback hurries and one pass breakup.
- At Texas Christian (11/11), tallied four tackles, one tackle for loss and one sack.
- At lowa State (11/18), had one solo tackle, one pass breakup and blocked a point after attempt that was returned by the Texas defense for two points
- Against Oklahoma State (12/2), made two tackles in the Big 12 Championship Game victory. Also caught a two-yard touchdown pass in the win over the Cowboys, the fifth-ever Texas lineman to score an offensive touchdown.
- At Washington (1/1), made three tackles in the Sugar Bowl.
- **AS A SENIOR (2022),** played in all 13 games with nine starts and established a then-career high with 30 tackles and added 2.5 tackles for loss, seven quarterback hurries and four pass breakups. Named honorable mention All-Big 12 by the league's coaches.
- At Texas Tech (9/24), had four tackles, one quarterback hurry and one pass breakup.
- Against West Virginia (10/1), made his first career start and posted one pass breakup.
- At Oklahoma (10/8), had four tackles and set career highs with three solo tackles and two tackles for loss in a shutout victory in the Red River Showdown.
- Against Oklahoma State (10/22), tallied two tackles, half a tackle for loss and two pass breakups.
- Against Texas Christian (12/12), registered four tackles and one quarterback hurry.

 At Washington (12/29), had one tackle, one quarterback hurry and one pass breakup in the Alamo Bowl.

**AS A JUNIOR (2021),** played in all 12 games and registered 22 tackles, two tackles for loss, one sack and three pass breakups.

- At Arkansas (9/11), collected a season-high five tackles.
- At TCU (10/2), had four tackles and one pass breakup.
- Against West Virginia (11/20), made three tackles, 1.5 tackles for loss, one sack and broke up one pass.

**AS A SOPHOMORE (2020),** appeared in all 10 games and recorded 22 tackles, four tackles for loss, one sack, one pass breakup, one quarterback hurry, one forced fumble and one fumble recovery.

- Against Texas Christian (10/3), tallied a season-high five tackles and recovered a fumble.
- At Oklahoma (10/10), logged three tackles, one sack and one forced fumble.
- Against West Virginia (11/7), had four tackles, one tackle for loss and one pass breakup.
- At Colorado (12/29), notched two tackles in the Valero Alamo Bowl.

**AS A FRESHMAN (2019),** played in all 13 games and logged nine tackles, two pass breakups, one sack, one fumble recovery and one tackle for loss.

- Against Louisiana Tech (8/31), made his collegiate debut in the season opener against Louisiana Tech and recorded one tackle and one pass breakup.
- Against Kansas State (11/9), registered two tackles, one sack and one tackle for loss.
- Against Texas Tech (11/29), recorded one fumble recovery.
- Against Utah (12/31), had two tackles in the Valero Alamo Bowl.

• Graduated with a degree in youth and community studies from the University of Texas in May 2023.

#### PERSONAL:

- Attended Huntsville (Texas) High School and was an all-state and multi-year all-district defensive lineman who was named District MVP in 2018. Ranked No. 54 in Texas and No. 40 at strongside defensive end by 247Sports.
- Named Associated Press 5A All-State and chosen MVP of District 10-5A II in 2018 after leading a defense that allowed just 13.1 point per game, including three shutouts and an eight-game stretch where the unit allowed no more than seven points in any game.
- Helped Huntsville to a 12-2 overall his senior year, including a 7-0 district title and an appearance in the 5A Division 2 quarterfinals.
- Registered 53 tackles and three sacks as a junior as he helped Huntsville to a 8-2 record and earned unanimous first-team All-District 20-5A.
- · Also played basketball in high school.
- Follow Sweat on X at @TvondreSweat and on Instagram at @tvondre. .
- Born T'Vondre Sweat on July 11, 2001 in Huntsville, Texas.

				T'VC	ONDI	RE S	WE	AT'S	COL	LEG	E S	TATI	STI	CS					
REGU	LAR SEAS	ON		TAC	KLES						INT	ERCE	PTIOI	NS		, FUN	/BLE	S	
Year	Team	GP	GS	Tot	Solo	Asst	Sk	Yds	TFL	Yds	No	Yds	Lg	TD	PD	FF	FR	Yds	
2019	Texas	13	0	9	4	5	1.0	4.0	1.0	1.0	0	0	-	0	2	0	1	11	
2020	Texas	10	0	22	6	16	1.0	10.0	4.0	14.0	0	0	-	0	1	1	1	0	
2021	Texas	12	0	22	9	13	1.0	4.0	2.0	6.0	0	0	-	0	3	0	0	0	
2022	Texas	13	9	30	10	20	0.0	0.0	2.5	6.0	0	0	-	0	4	0	0	0	
2023	Texas	14	8	45	18	27	2.0	10.0	8.0	22.0	0	0	-	0	4	0	0	0	
Colleg	e Totals	62	17	128	47	81	5.0	28.0	17.5	52.0	0	0	-	0	14	1	2	11	

#### **Single-Game Highs**

Tackles - 7 vs. Brigham Young (10/28/23)

Sacks - 1.0 (Five times, last at Texas Christian 11/11/23)

Tackles for Loss - 2.0 vs. Oklahoma (10/8/22)

Forced Fumble - 1 vs. Oklahoma (10/10/20)

Fumble Recoveries - 1 (Twice, last vs. Texas Christian 10/3/20)

Passes Defensed - 1 (14 times, last vs. Texas Tech 11/24/24)

Blocked Extra Point - 1 at Iowa State (11/18/23)

Touchdowns - 1 vs. Oklahoma St, 12/2/23 (two-yard reception)

									1	"V	0	NC	) F	=	S	W	=	AT	'S G	AM	E	·B	<b>Y-</b> (	3/	1/	/	Ξ											
2024 Tei Date	nnessee	Titans W/L		Tot S	Solo A	Asst	Sk	- Yds	QBP	TFL	Int-	Yds -	TD I	D F	FF	R-Y	ds S	SpT	Dec 1 Dec 8	@ Was Jax	;																	
Sept 8	@ Chi	L	S	0	0	0	0.0	0.0	2	0	0	0	0	0	0	0	0	0	Dec 15	Cin																		
Sept 15	NYJ	L	S	0	0	0	0.0	0.0	0	0	0	0	0	0	0	0	0	0	Dec 22	@ Ind																		
Sept 22	GB	L	S	4	3	1	0.0	0.0	1	0	0	0	0	0	0	0	0	0	Dec 29	@ Jax																		
Sept 30	@ Mia	W	S	6	3	3	0.0	0.0	2	2	0	0	0	0	0	0	0	0	Jan 4/5	Hou																		
Oct 13	Ind	L	S	3	1	2	0.0	0.0	0	0	0	0	0	0	0	0	0	0	Totals		2-	8 10/	3	1	16	15	0.0	0.0	13	3	0	0	0	0	0	0	0	0
Oct 20	@ Buf	L	S	4	1	3	0.0	0.0	3	0	0	0	0	0	0	0	0	0																				
Oct 27	@ Det	L	S	4	1	3	0.0	0.0	0	0	0	0	0	0	0	0	0	0																				
Nov 3	NE	W	р	2	2	0	0.0	0.0	0	0	0	0	0	0	0	0	0	0																				
Nov 10	@ LAC	L	S	3	1	2	0.0	0.0	0	0	0	0	0	0	0	0	0	0																				
Nov 17	Min	L	S	5	4	1	0.0	0.0	5	1	0	0	0	0	0	0	0	0																				
Nov 24	@ Hou																																					

				T	'VOI	NDRI	E SV	VEAT	ľS N	IFL S	STAI	IST	ICS						
REGU	LAR SEASON			TAC	KLES						INT	ERCE	PTIOI	NS		FUN	/BLES	S	
Year	Team	GP	GS	Tot	Solo	Asst	Sk	Yds	QBP	TFL	No	Yds	Lg	TD	PD	FF	FR	Yds	SpT
2024	Tennessee	10	9	31	16	15	0.0	0.0	13	3	0	0	0	0	0	0	0	0	0
NFL T	otals	10	9	31	16	15	0.0	0.0	13	3	0	0	0	0	0	0	0	0	0

Single-Game Highs
Tackles - 6 at Miami (9/30/24)
Quarterback Pressures - 5 vs. Minnesota (11/17/24)
Tackles For Loss - 2 at Miami (9/30/24)

### 84 NICK VANNETT

TIGHT END • 6'5" • 257 LBS

COLLEGE: OHIO STATE • ACQUIRED: FREE AGENT - 2024
NFL EXPERIENCE (NFL/TITANS): 9/1 • HOMETOWN: WESTERVILLE, OHIO
GAMES PLAYED/GAMES STARTED: 104/49 (PLAYOFFS: 3/0)



PRO: The Titans signed Nick Vannett during the 2024 offseason to add depth and a strong blocking ability to the tight end room. The 6-foot-3-inch, 267-pounder was originally selected by the Seattle Seahawks in the third round (94th overall) of the 2016 NFL Draft and registered 48 catches for 463 yards with four touchdowns in 42 games with the club. The Ohio State product was traded by the Seahawks to the Pittsburgh Steelers during the 2019 campaign and has also spent time with the Denver Broncos, New Orleans Saints, N.Y. Giants, Houston Texans and L.A. Chargers.

#### **TITANS TIDBITS:**

• Vannett played a role in the development of a product called "Screen Skinz," a tempered glass screen protector that shows logos of professional and major college sports teams while a phone is off.

#### **CAREER TRANSACTIONS:**

- The Westerville, Ohio, native was selected by the Seattle Seahawks in the third round (94th overall) of the 2016 NFL Draft.
- Traded by the Seahawks to the Pittsburgh Steelers in exchange for a 2020 fifth-round pick on Sept. 25, 2019.
- Signed by the Denver Broncos as an unrestricted free agent on March 21, 2020.
- Released by the Broncos on March 23, 2021.
- Signed by the New Orleans Saints as a free agent on March 30, 2021.
- Released by the Saints on Nov. 19, 2022.
- Signed by the N.Y. Giants to their practice squad on Nov. 22, 2022.
- Signed by the Giants to their active roster from the practice squad on Dec. 3, 2022.
- Signed by the Houston Texans as an unrestricted free agent on Aug. 2, 2023.
- Released by the Texans on Aug. 29, 2023.
- Signed by the L.A. Chargers to their practice squad on Aug. 31, 2023.
- Signed by the Chargers to their active roster from the practice squad on Nov. 1, 2023.
- Signed by the Titans as a free agent on May 13, 2024.

#### **SEASON RECAPS:**

#### 2024 (10/6 - Tennessee):

- At Chicago (9/8), made his Titans debut as a reserve at tight end and caught two passes for 11 yards.
- Against N.Y. Jets (9/15), played as a reserve at tight end.
- Against Green Bay (9/22), started at tight end and snared two receptions for nine yards with a touchdown. Evened the score at 7-7 with a one-yard touchdown grab in the back of the end zone in the first quarter.
- At Miami (9/30), played as a reserve at tight end.
- Against Indianapolis (10/13), started at tight end.
- At Buffalo (10/20), started at tight end in his 100th career regular season game and grabbed four receptions for 25 yards.
- At Detroit (10/27), started at tight end.
- Against New England (11/3), played as a reserve at tight end and recorded two receptions for 33 yards with a touchdown. Gave the Titans an early 7-0 lead with a nine-yard touchdown grab in the first quarter. It was the 100th reception of his career. Hauled in a 24-yard catch late in the opening stanza.
- At L.A. Chargers (11/10), started at tight end.
- Against Minnesota (11/17), started at tight end and snared one reception for six yards.

**2023 (8/5 - L.A. Chargers):** Saw action in eight games with five starts for the Chargers and hauled in one catch for three yards. Was inactive for two contests. Spent the first seven weeks on the Chargers' practice squad before being elevated to the active roster on Nov. 1.

2022 (3/0 - New Orleans; 6/3 - N.Y. Giants): Played as a reserve in three games with the Saints and caught two passes for 13 yards. Was inactive for six contests and did not play in another game with New Orleans before being released on Nov. 19. Signed by the Giants to their practice squad on Nov. 22. Spent one game on the Giants' practice squad before being signed to the active roster on Dec. 3 and appearing in the final six games and collecting four receptions for 42 yards.

 At Philadelphia (1/8), started at tight end and snared two receptions for 18 yards in the regular season finale.

**2021 (7/2 - New Orleans):** Appeared in seven games with two starts for the Saints, catching nine passes for 133 yards with a touchdown. Placed on injured reserve on Sept. 6 and missed the first nine games of the season before being designated to return on Nov. 11.

- At Philadelphia (11/21), made his Saints debut and had a 20-yard catch.
- Against Buffalo (11/25), hauled in an 11-yard touchdown catch from Trevor Siemian.
- Against Dallas (12/2), recorded a season-high three catches for 48 yards, including a season-long 30-yard reception.
- At N.Y. Jets (12/12), made his first start as a Saint and recorded three receptions for a team-high 44 yards.

**2020 (15/11 - Denver):** Saw action in 15 games with 11 starts in his first season with the Broncos and recorded 14 receptions for 95 yards with a touchdown. Was inactive for one contest.

- Against Tennessee (9/14), made his Broncos debut.
- At Carolina (12/13), registered a season-high four receptions for 20 yards, including a two-yard touchdown toss from Drew Lock.

**2019** (3/1 - Seattle; 13/6 - Pittsburgh): Played in all 16 games with seven starts for the Seahawks and Steelers and totaled 17 receptions for 166 yards. Saw action in three games with a start for the Seahawks and tallied four receptions for 38 yards before being traded to the Steelers on Sept. 25. Played in 13 games with six starts for the Steelers and registered 13 catches for 128 yards.

Against Buffalo (12/15), collected five receptions for 40 yards.

**2018 (15/9, 1/0 - Seattle):** Appeared in 15 games with nine starts and totaled 29 receptions for 269 yards with three touchdowns. Was inactive for one contest. Saw action as a reserve in his first career postseason contest and hauled in one reception for five yards.

- Against L.A. Rams (10/7), collected 43 receiving yards on three receptions.
- Against L.A. Chargers (11/4), posted a career-high six receptions for career-best 52 yards with a touchdown.
- At L.A. Rams (11/11), caught an eight-yard touchdown reception.
- Against Kansas City (12/23), notched two receptions for 11 yards with a touchdown.
- $\bullet$  At Dallas (1/5), posted one reception for five yards in NFC Wild Card playoff.

**2017 (15/4 - Seattle):** Appeared in 15 games with four starts and logged 12 receptions for 124 yards with a touchdown. Was inactive for the regular season finale.

- At San Francisco (11/26), tallied two receptions for 29 yards, including a 17-yard touchdown reception from Russell Wilson.
- Against Philadelphia (12/3), registered three receptions for 40 yards.

**2016 (9/2, 0/0 - Seattle):** Appeared in nine games with two starts as a rookie with the Seahawks and collected three receptions for 32 yards. Was inactive for seven contests, including the first four games of the season. Was inactive for both postseason matchups.

- At New Orleans (10/30), notched his first career reception on a sevenyard pass.
- Against Carolina (12/4), caught two passes for 25 yards.

#### **COLLEGE:**

- Played in 53 games with 15 starts at Ohio State and totaled 55 receptions for 585 yards with six touchdowns during his collegiate career.
   Finished his career ranking ninth all-time among Ohio State tight ends in receptions and tied for 10th in touchdown receptions. Was invited to the Reese's Senior Bowl.
- As a senior (2015), started 12 games at tight end and recorded 19 catches for 162 yards.
- As a junior (2014), played in all 15 games and posted 19 receptions for 220 yards with five scores, including a touchdown against Oregon in the National Championship game.
- As a sophomore (2013), played in 13 games and compiled eight catches for 80 yards. Caught his first collegiate touchdown pass against Purdue.
- As a redshirt freshman (2012), played in all 12 games with two starts, ranking fifth on the team with nine receptions and 123 receiving yards.

- As a freshman (2011), redshirted.
- Graduated from Ohio State in August 2015 with a degree in sport industry.

#### PERSONAL:

- Attended Central (Westerville, Ohio) High School and earned All-Ohio, All-Metro, All-OCC and All-District recognition.
- As a senior, made 47 catches for 606 yards with eight touchdowns.
   Named to Offense-Defense Bowl, Ohio North-South Classic and Big 33 games.
- · Also lettered in basketball.
- Follow Vannett on X at @N\_Vannett81 and on Instagram @nickvannett.
- Born Nick Vannett on March 6, 1993 in Westerville, Ohio.

2024 Ten	nesse	e Titans			RE	CEIVING				Dec 1	@	Was							
Date		Орр.	W/L	P/S	No	Yds	Avg	Lg	TD	Dec 8		Jax							
Sept 8	@	Chi	L	р	2	11	5.5	8	0	Dec 15		Cin							
Sept 15		NYJ	L	p	0	0	-	0	0	Dec 22	@	Ind							
Sept 22		GB	L	Š	2	9	4.5	8	1	Dec 29	@	Jax							
Sept 30	@	Mia	W	р	0	0	-	0	0	Jan 4/5		Hou							
Oct 13		Ind	L	S	0	0	-	0	0	Totals			2-8	10/7	11	84	7.6	24	2
Oct 20	@	Buf	L	S	4	25	6.3	11	0										
Oct 27	@	Det	L	S	0	0	-	0	0										
Nov 3		NE	W	S	2	33	16.5	24	1										
Nov 10	@	LAC	L	S	0	0	-	0	0										
Nov 17		Min	L	S	1	6	6.0	6	0										
Nov 24	@	Hou																	

				NIC	K VAN	INETT'	S NFI	L STAT	ISTICS					
REGU	LAR SEASON				REC	EIVING				RUSH	ING			
Year	Team	GP	GS	No	Yds	Avg	Lg	TD	Att	Yds	Avg	Lg	TD	
2016	Seattle	9	2	3	32	10.7	21	0	0	0	-	0	0	
2017	Seattle	15	4	12	124	10.3	21	1	0	0	-	0	0	
2018	Seattle	15	9	29	269	9.3	32	3	0	0	-	0	0	
2019	SEA/PIT	16	7	17	166	9.8	18	0	0	0	-	0	0	
2020	Denver	15	11	14	95	6.8	19	1	0	0	-	0	0	
2021	New Orleans	7	2	9	133	14.8	30	1	0	0	-	0	0	
2022	NO/NYG	9	3	6	55	9.2	15	0	0	0	-	0	0	
2023	L.A. Chargers	8	5	1	3	3.0	3	0	0	0	-	0	0	
2024	Tennessee	10	7	11	84	7.6	24	2	0	0	-	0	0	
NFL T	otals	104	50	102	961	9.4	32	8	0	0	-	0	0	
PLAY	OFFS				REC	EIVING				RUSH	IING			
Year	Team	GP	GS	No	Yds	Avg	Lg	TD	Att	Yds	Avg	Lg	TD	
2016	Seattle	0	0	0	0	-	0	0	0	0	-	0	0	
2018	Seattle	1	0	1	5	5.0	5	0	0	0	-	0	0	
2022	N.Y. Giants	2	0	0	0	-	0	0	0	0	-	0	0	
NFL To	otals	3	0	1	5	5.0	5	0	0	0	-	0	0	

#### Single-Game Highs

Receptions - 6 vs. L.A. Chargers (11/4/18) Receiving Yards - 52 vs. L.A. Chargers (11/4/18) Long Reception - 32 vs. L.A. Rams (10/7/18)

Touchdowns - 1 (Eight times, last vs. New England 11/3/24)

#### **Additional Statistics**

Special Teams Tackles - 2 (2017) Fumble Recoveries - 1 (2018) Kickoff Returns - 1 for 0 yards (2017)

#### **Playoff Single-Game Highs**

Receptions - 1 at Dallas (1/5/19) Receiving Yards - 5 at Dallas (1/5/19) Long Reception - 5 at Dallas (1/5/19)

# 72 LEROY WATSON IV

TACKLE • 6'5" • 310 LBS

COLLEGE: TEXAS-SAN ANTONIO • ACQUIRED: TRADE (CLE) - 2024 NFL EXPERIENCE (NFL/TITANS): 2/1 • HOMETOWN: SNELLVILLE, GA.

GAMES PLAYED/GAMES STARTED: 11/4 (PLAYOFFS: 0/0)



PRO: The Titans acquired Leroy Watson IV via trade during the 2024 offseason to bolster the depth along the offensive front. Prior to his arrival in Tennessee, the 6-foot-5-inch, 310-pounder appeared as a reserve in seven games with the Cleveland Browns in 2023. The University of Texas-San Antonio product spent his entire rookie campaign as a member of the San Francisco 49ers practice squad. Watson entered the NFL as a rookie free agent with the Atlanta Falcons and he has also spent time with the New England Patriots.

#### **TITANS TIDBITS:**

· Watson played exclusively at tight end during his collegiate career before transitioning to the offensive line in the NFL.

#### **CAREER TRANSACTIONS:**

- The Snellville, Ga., native was signed by the Atlanta Falcons as a rookie free agent on May 2, 2022.
- · Waived by the Falcons on Aug. 30, 2022.
- · Signed by the New England Patriots to their practice squad on Sept. 1, 2022 before being released after a few days.
- Signed by the San Francisco 49ers to their practice squad on Sept. 5, 2022.
- Signed by the 49ers to a future's contract on Jan. 31, 2023.
- Waived by the 49ers on Aug. 29, 2023 and signed to the team's practice squad the next day.
- · Signed by the Cleveland Browns to their active roster from the 49ers' practice squad on Nov. 2, 2023.
- Traded by the Browns to the Titans in exchange for a 2024 seventhround pick on April 12, 2024.
- Waived by the Titans on Aug. 27, 2024 and signed to the team's practice squad a day later.
- Signed by the Titans to the active roster from the practice squad on Oct. 9, 2024.

#### **SEASON RECAPS:**

2024 (4/4 - Tennessee): Spent the first four games of the season on the Titans' practice squad.

- Against Indianapolis (10/13), made his Titans debut in his first career NFL start at right tackle and was a member of an offensive front that did not allow a sack on 27 pass attempts.
- At Buffalo (10/20), was inactive.
- At Detroit (10/27), started at right tackle and rotated reps while helping open holes for Titans' rushers to gain 158 yards on the ground.
- Against New England (11/3), started at right tackle and helped pave the way for Titans' ball carriers to amass 167 yards on the ground.
- At L.A. Chargers (11/10), started at right tackle.
- Against Minnesota (11/17), was inactive.

2023 (0/0 - San Francisco; 7/0 - Cleveland): Saw action as a reserve in seven games after being signed to the Browns' active roster on Nov. 2. Spent the first eight games of the season on the 49ers' practice squad.

2022 (0/0 - San Francisco): Spent the entire season on the 49ers' practice squad.

#### COLLEGE:

• Appeared in 37 games during his three seasons (2019-21) at Texas-San Antonio after transferring from Hutchinson (Kansas) Community College where he spent two seasons (2017-18).

- As a super senior (2021), started all 13 games at tight end at UTSA and registered seven receptions for 65 yards with a touchdown while helping pave the way for school records in total yards (6,146), passing yards (3,577) and points scored (516).
- As a senior (2020), named honorable mention All-Conference USA at tight end after appearing in 12 games with 11 starts for the Roadrunners and recording 14 catches for 176 yards.
- As a junior (2019), played in 12 games with 10 starts at UTSA and finished with four receptions for 56 yards with a score.
- As a sophomore (2018), earned first-team All-Jayhawk Conference honors at Hutchinson CC after catching six passes for 88 yards with a
- · As a freshman (2017), collected honorable mention all-conference accolades for Hutchinson after posting six receptions for 51 yards with a
- Graduated with a bachelor's degree in multidisciplinary studies from University of Texas-San Antonio in May 2021.

#### PERSONAL:

- · Attended Shiloh (Snellville, Ga.) High School where he was a two-way standout at tight end and defensive end.
- · Enjoys playing the piano and cooking in his spare time.
- · Has three sisters and one brother.
- Follow Watson on X at @LeroyWatson 77 and on Instagram at @roy.money.25.
- Born Leroy Watson IV on June 10, 1998 in Snellville, Ga.

### **LEROY WATSON IV'S NFL STATISTICS**

#### **REGULAR SEASON** Year Team **GP** GS 2022 San Francisco P Squad 2023 Cleveland 2024 Tennessee **NFL Totals**

#### **Starts Breakdown:**

2024 - RT 4

# 15 NICK WESTBROOK-IKHINE

WIDE RECEIVER • 6'2" • 211 LBS

COLLEGE: INDIANA • ACQUIRED: FREE AGENT - 2020

NFL EXPERIENCE (NFL/TITANS): 5/5 • HOMETOWN: LAKE MARY, FLA.

GAMES PLAYED/GAMES STARTED: 71/33 (PLAYOFFS: 2/0)

PRO: The Titans signed Nick Westbrook-Ikhine as a rookie free agent following the 2020 NFL Draft. The 6-foot-2-inch, 211-pounder provides versatility to the passing game with his ability to line up in multiple positions, while also contributing on special teams. From 2020 through 2023, no player appeared in more games in a Titans uniform than Westbrook-Ikhine, who logged 61 games in that stretch and totaled 94 receptions for 1,276 yards and 10 touchdowns. The Lake Mary, Fla., native appeared in 52 games with 36 starts and totaled 144 receptions for 2,226 yards with 16 touchdowns over four seasons at Indiana.

#### **CAREER HIGHLIGHTS:**

- From the beginning of the 2021 season—Westbrook-Ikhine's second year in the NFL—through 2023, he led the Titans in receptions (91), receiving yards (1,243), touchdown catches (10) and receptions for first downs (59).
- In 2022, Westbrook-Ikhine recorded a career-high 13 starts, posting 25 catches for 397 yards and three touchdowns.
- In 2021, he set career marks in receptions (38), receiving yards (476) and touchdowns (four). His receptions, receiving yards and receiving touchdowns ranked second on the team.
- In 2021, Westbrook-Ikhine registered his first career 100-yard receiving game with seven catches for 107 yards against Houston (11/21/21).

#### TITANS TIDBITS:

- As an avid dog lover, Westbrook-Ikhine took care of dogs while in college through the popular app "Rover." Westbrook-Ikhine joined Rover the summer before his senior year at Indiana, and he would set his rate \$10-15 lower than the average price to ensure he was selected as a dog-sitter. Westbrook-Ikhine would bring the dogs everywhere with him, even to Indiana's indoor field, and would let the dogs run around on the turf. He has his own rescue dog now named Winston.
- In 2021, Westbrook-Ikhine was named the team's Ed Block Courage Award recipient.
- Westbrook-Ikhine and his wife have become involved with Destiny Rescue, a "global, faith-based organization that rescues children out of sexual exploitation and human trafficking and most importantly helps them stay free." He chose to represent the organization through the NFL's My Cause My Cleats initiative.

#### **CAREER TRANSACTIONS:**

- The Lake Mary, Fla., native was signed by the Titans as a rookie free agent on May 7, 2020.
- Waived by the Titans on Sept. 5, 2020 and signed to the practice squad a day later.
- Activated from the practice squad to the active roster standard elevation on Sept. 14, 2020.
- Signed by the Titans from the practice squad to the active roster on Sept. 16, 2020.

#### **SEASON RECAPS:**

2024 (10/3): Leads the team with a career-high five receiving touchdowns. Ranks second on the squad with 256 receiving yards. Has three career 100-yard receiving games, including one in 2024 (vs. MIN). Has tied for the team lead in receptions once in 2024 (vs. NE). Has led the team in receiving yards once in 2024 (vs. MIN). Has led the team in special teams tackles once in 2024 (at CHI). Became the fourth undrafted player in the franchise's "Titans era" (1999 to present) to produce 100 career receptions for the team.

• At Chicago (9/8), saw action as a reserve at wide receiver and on

special teams. Led the team with two special teams tackles on coverage units.

- Against N.Y. Jets (9/15), played as a reserve at wide receiver and on special teams.
- Against Green Bay (9/22), saw action as a reserve at wide receiver and on special teams.
- At Miami (9/30), played as a reserve at wide receiver and on special teams
- Against Indianapolis (10/13), saw action as a reserve at wide receiver and caught a nine-yard touchdown pass. Evened the score at 7-7 with a nine-yard touchdown grab in the first quarter.
- At Buffalo (10/20), played as a reserve at wide receiver and caught two passes for 10 yards with a touchdown. Extended the Titans' opening scoring drive with a five-yard catch on third-and-three in the first quarter.
   Gave the Titans a 10-0 advantage by snaring a four-yard touchdown pass from Mason Rudolph in the second quarter.
- At Detroit (10/27), started at wide receiver and snared two receptions for 39 yards with a touchdown. Made it a 14-14 contest with a five-yard touchdown grab in the second stanza. Hauled in a 34-yard reception late in the first half.
- Against New England (11/3), started at wide receiver and tied for the team lead with five receptions for 50 yards with a touchdown. Kept the Titans' second scoring march alive with a 13-yard grab on third-and-10 in the third quarter. Gave the Titans a 17-10 advantage with a six-yard touchdown catch on third-and-six in the fourth stanza.
- At L.A. Chargers (11/10), started at wide receiver and hauled in three receptions for 31 yards.
- Against Minnesota (11/17), played as a reserve at wide receiver and caught two passes for 117 yards with a touchdown. His yardage total ranked second in his career. Flew down the right sideline and hauled in a 98-yard touchdown pass from Will Levis midway through the third quarter.

**2023 (14/9):** Played in 14 games with nine starts at wide receiver and ranked second on the team with three receiving touchdowns. Finished the season fourth on the squad with 370 receiving yards and tied for fourth on the team with 28 receptions. Placed on injured reserve on Dec. 20 and missed the final three contests. Led or tied for the team lead in receptions three times in 2023 (vs. CIN, vs. BAL, vs. CAR).

- At New Orleans (9/10), played as a reserve at wide receiver and finished second on the team with four catches and 58 receiving yards. Extended the Titans' final scoring drive with a 21-yard grab on third-and-two in the fourth quarter.
- Against L.A. Chargers (9/17), started at wide receiver and caught three passes for 25 yards with a touchdown. Got open in the end zone for a four-yard touchdown reception and a 24-21 lead with 2:25 remaining in regulation.
- At Cleveland (9/24), played as a reserve at wide receiver in his 50th career regular season game.
- Against Cincinnati (10/1), started at wide receiver and led the team with five receptions for 51 yards with a score. Gave the Titans a 10-3 lead with a 13-yard touchdown grab in the second quarter.
- In London, against Baltimore (10/15), started at wide receiver and led the team with three catches for 25 yards.
- Against Atlanta (10/29), played as a reserve at wide receiver and hauled in a 33-yard touchdown pass. Got open behind the defense for a 33-yard deep shot from Will Levis to give the Titans a 28-16 advantage in the fourth quarter.
- Against Carolina (11/26), started at wide receiver and tied for the team lead with four receptions for 41 yards. Set up the Titans' field goal just

before halftime with an 18-yard grab on third-and-one with less than 10 seconds remaining in the second stanza.

• At Miami (12/11), started at wide receiver and caught two passes for 28 yards to go along with a two-point conversion catch. Helped set up a Titans' touchdown with a 23-yard reception down to the Miami three-yard line in the final stanza. Made it a six-point game at 27-21 with a two-point conversion grab in the corner of the end zone in the fourth quarter.

2022 (17/13): Played in all 17 games with 13 starts at wide receiver and registered 25 receptions for 397 yards with three touchdowns. Led the team in receiving yards twice in 2022 (at WAS, vs. DEN). Tied for the team lead in receptions twice in 2022 (vs. DEN, vs. CIN). Has two career 100-yard receiving performances, including one in 2022 (vs. DEN). Registered a career-high two receiving touchdowns against Denver (11/13/22).

- At Buffalo (9/19), started at wide receiver and helped set up the Titans' touchdown with a 13-yard, toe-drag grab down to the Bills' two-yard line during the opening drive.
- Against Las Vegas (9/25), started at wide receiver and hauled in three passes for 40 yards. Kept the Titans' third touchdown drive alive with a 10-yard catch on third-and-three in the second quarter.
- At Washington (10/9), started at wide receiver and snared two receptions for a team-best 72 receiving yards. Set up the Titans' game-winning touchdown with a then career-long 61-yard grab to the Washington 12-yard line in the third quarter.
- Against Denver (11/13), started at wide receiver and set career-highs with 119 receiving yards and two receiving touchdowns on five total catches. Cut the Broncos' lead to 10-7 with a nine-yard, toe-drag touchdown grab in the corner of the end zone on third-and-goal with 12 seconds remaining in the first half. Gave the Titans a 14-10 advantage with a 63-yard touchdown catch on a flea flicker in the third quarter.
- Against Cincinnati (11/27), started at wide receiver and tied for the team lead with four catches for 58 yards. Extended the Titans' initial scoring drive with a 25-yard grab on third-and-10 late in the first quarter.
- Against Jacksonville (12/11), started at wide receiver and caught three passes for 23 yards with a touchdown. Extended the Titans' opening touchdown drive with a 13-yard grab on third-and-five in the opening quarter. Snared a two-yard touchdown pass in the corner of the end zone in the fourth quarter.

**2021 (16/7, 1/0):** Saw action in 16 games with seven starts at wide receiver and ranked second on the team with 38 receptions, 476 receiving yards and four receiving touchdowns, establishing career highs in each category. Collected three special teams tackles on coverage units. Was inactive for one game. Played as a reserve in the postseason contest. Led or tied for the team lead in receptions three times in 2021 (vs. IND, at NE, at PIT). Led the team in receiving yards five times in 2021 (vs. IND, vs. HOU, at NE, at PIT, at HOU). Tied for the team lead in special teams tackles once in 2021 (vs. BUF). Named the team's Ed Block Courage Award recipient.

- Against Arizona (9/12), played as a reserve at wide receiver and on special teams. Set up the Titans' first touchdown with a 10-yard catch down to the Cardinals' one-yard line on third-and-10 in the second quarter.
- Against Indianapolis (9/26), started at wide receiver and led the team with a then-career-high four catches and a then-career-best 53 receiving yards with his first career touchdown. Corralled his first career touchdown reception on an 18-yard slant to give the Titans a 14-7 lead in the second quarter. Drew a 30-yard pass interference penalty during the Titans' third touchdown drive early in the fourth quarter.
- Against Buffalo (10/18), saw action as a reserve at wide receiver and caught three passes for 27 yards. Registered a special teams stop on coverage units. Hauled in all three receptions for 27 yards, including an eight-yard grab on third-and-six during the Titans' game-winning touchdown drive in the fourth quarter.
- At Indianapolis (10/31), played as a reserve at wide receiver and caught two passes for 16 yards with a touchdown. Posted a special teams tackle on coverage units. Gave the Titans a 21-17 lead with a five-yard touchdown catch on third-and-four in the third stanza.
- Against New Orleans (11/14), started at wide receiver and hauled in

one reception for 10 yards. Recovered the Saints' onside kick late in the fourth quarter which sealed the victory.

- Against Houston (11/21), led the team with a then career-high 107 receiving yards on a career-best seven receptions. Kept the Titans' touchdown drive alive in the third quarter with an 16-yard reception on third-and-nine.
- At New England (11/28), started at wide receiver and tied for the team lead with two receptions for a team-high 25 yards with a touchdown. Cut the Patriots lead to 7-6 with a one-yard touchdown catch from Ryan Tannehill on third-and-one early in the second quarter.
- At Pittsburgh (12/19), started at wide receiver and tied for the team lead with four catches for a team-best 32 receiving yards.
- Against San Francisco (12/23), played as a reserve at wide receiver and snared two receptions for 38 yards. Extended the Titans' first scoring drive with a 24-yard reception on third-and-15 in the third quarter.
- At Houston (1/9), played as a reserve at wide receiver and led the team with 78 receiving yards on four catches with a touchdown. Hauled in a 29-yard reception over the middle and between two defenders in the opening quarter. Snared a four-yard touchdown pass with 11 seconds remaining in the first half. Got open after Tannehill somehow eluded a sack and snagged a 36-yard completion on third-and-five in the fourth quarter.
- Against Cincinnati (1/22), saw action as a reserve at wide receiver in the divisional playoff match.

**2020 (14/1, 1/0):** Appeared in 14 games with one start at wide receiver as a rookie and caught three passes for 33 yards. Collected two special teams tackles on coverage units. Was inactive for two games. Saw action as a reserve in the postseason contest and caught two passes for 17 yards and led the team with a special teams tackle. Led or tied for the team lead in special teams tackles twice in 2020 (at HOU, vs. BAL). Made his NFL debut against Jacksonville (9/20/20). Made his first career start against Houston (10/18/20).

- Against Jacksonville (9/20), played as a reserve on special teams and at wide receiver in his first NFL contest.
- Against Buffalo (10/13), played significant snaps as a reserve at wide receiver and notched his first career NFL reception for seven yards.
- Against Houston (10/18), made his first career start at wide receiver and hauled in a two-point conversion in the fourth quarter. Increased the Titans' lead to 29-23 with a two-point conversion grab in the back of the endzone in the fourth quarter.
- At Baltimore (11/22), played as a reserve on special teams and caught one pass from Logan Woodside for seven yards on a fake punt in the second quarter.
- Against Detroit (12/20), played as a reserve on special teams. Notched a tackle on defense and a special teams stop on coverage units. Raced down the field as a gunner and stonewalled Jamal Agnew for a one-yard loss on a punt return in the third quarter. Sniffed out a fake punt and stuffed C.J. Moore one yard short of the first down in the fourth quarter.

#### COLLEGE:

- Appeared in 52 games with 36 starts and totaled 144 receptions for 2,226 yards with 16 touchdowns over four seasons at Indiana. Ranked sixth in school history in catches, seventh in yardage and touchdowns, and tied for seventh in 100-yard receiving games (six). Became the seventh Hoosier to reach 125 receptions and 2,000 yards.
- As a senior (2019), appeared in all 13 games and made 12 starts.
   Caught 42 passes for 572 yards and a team-high five touchdowns.
   Named as a William V. Campbell Trophy semifinalist.
- As a redshirt junior (2018), started all 12 games and made 42 catches for a team-leading 590 yards and four touchdowns. Named to the Biletnikoff Award Watch List.
- As a junior (2017), received a medical redshirt after suffering a seasonending injury in the season opener.
- As a sophomore (2016), saw action in all 13 games and made 12 starts.
   Made 54 receptions for 995 yards and six touchdowns, all of which were career-high marks. His 995 yards led the team and ranked seventh on Indiana's single-season list.
- As a freshman (2015), appeared in all 13 games and made six receptions for 69 yards and one touchdown.
- Graduated in December 2019 with a business marketing degree from

#### PERSONAL:

- Married to Hannah.
- Attended Lake Mary (Fla.) High School where he was named first team all-state, all-district and All-Central Florida as a senior after he recorded 84 receptions for 1,853 yards and 21 touchdowns.
- Caught 52 passes for 826 yards and 13 scores as a junior.
- Also lettered in track and field and lacrosse.
- Son of Amy and Jeff Nickel.
- Follow Westbrook-Ikhine on X at @nick\_west15 and on Instagram

at @nickwestbrook15.

• Born Nicholas Westbrook-Ikhine on March 21, 1997 in Lake Mary, Fla.

					NIC	K WE	STBR	<b>ROO</b>	K-IKI	line's	5 (	AM	E-E	Y-G/	AME				
2020 Ten	nesse	ee Titans			RE	CEIVING				Nov 27		Cin	L	S	4	58	14.5	25	0
Date		Opp.	W/L	P/S	No	Yds	Avg	Lg	TD	Dec 4	@	Phi	Ĺ	р	1	4	4.0	4	0
Sept 14	@	Den	W	IA				_		Dec 11		Jax	L	S	3	23	7.7	13	1
Sept 20		Jax	W	р	0	0	-	0	0	Dec 18	@	LAC	L	S	0	0	-	0	0
Sept 27	@	Min	W	р	0	0	-	0	0	Dec 24		Hou	L	S	2	23	11.5	14	0
Oct 13		Buf	W	р	1	7	7.0	7	0	Dec 29		Dal	L	S	1	4	4.0	4	0
Oct 18		Hou	W	S	0	0	-	0	0	Jan 7	@	Jax	L	рр	0	0	-	0	0
Oct 25	_	Pit	L	р	0	0	-	0	0	Totals			7-10	17/13	25	397	15.9	63t	3
Nov 1	@	Cin	L	р	0	0	-	0	0	0000 Tam		- T:4				ECENTRIC			
Nov 8		Chi	W	p	0	0	-	0	0	2023 Ten Date	nesse	Opp.	W/L	P/S	No R	ECEIVING Yds	Aum	l m	TD
Nov 12 Nov 22	@	Ind Bal	L W	p p	1	7	7.0	7	0	Sept 10	@	NO	VV/L	P/3	4	58	<b>Avg</b> 14.5	<b>Lg</b> 24	0
Nov 22	@	Ind	W	р	0	0	7.0	0	0	Sept 17	•	LAC	W	S	3	25	8.3	14	1
Dec 6	<u>w</u>	Cle	Ľ	ΙA	U	U		U	U	Sept 24	@	Cle	L	р	0	0	-	0	0
Dec 13	@	Jax	W	p	0	0	_	0	0	Oct 1	0	Cin	W	S	5	51	10.2	22	1
Dec 20	_	Det	W	р	0	0	-	0	0	Oct 8	@	Ind	L	S	1	9	9.0	9	0
Dec 27	@	GB	L	p	1	19	19.0	19	0	Oct 15		Bal	L	S	3	25	8.3	10	0
Jan 3	@	Hou	W	р	0	0	-	0	0	Oct 29		Atl	W	р	1	33	33.0	33t	1
Totals			11-5	14/1	3	33	11.0	19	0	Nov 2	@	Pit	L	p	1	23	23.0	23	0
Playoffs										Nov 12	@	TB	L	р	1	9	9.0	9	0
Jan 10		Bal	L	р	2	17	8.5	12	0	Nov 19	@	Jax	L	S	1	7	7.0	7	0
Totals			0-1	1/0	2	17	8.5	12	0	Nov 26		Car	W	S	4	41	10.3	18	0
										Dec 3	_	Ind	L	S	1	28	28.0	28	0
2021 Ten	nesse		14/7	D/0		CEIVING				Dec 11	@	Mia	W	S	2	28	14.0	23	0
Date		Opp.	W/L	P/S	No	Yds	Avg	Lg	TD	Dec 17		Hou	L	S	1	33	33.0	33	0
Sept 12	@	Ari	L W	р	1	10 6	10.0 6.0	10 6	0	Dec 24 Dec 31	@	Sea Hou		Pla	cea on injure	ed reserve on	Dec. 20		
Sept 19 Sept 26	w	Sea Ind	W	p S	4	53	13.3	18t	1	Jan 7	w	Jax							
Oct 3	@	NYJ	L	S	3	29	9.7	18	0	Totals		Jax	5-9	14/9	28	370	13.2	33t	3
Oct 10	@	Jax	W	IA	O	20	0.7	10	O	lotais			0 0	17/0	20	010	10.2	001	Ů
Oct 18	0	Buf	W	р	3	27	9.0	14	0	2024 Ten	nesse	e Titans			R	ECEIVING			
Oct 24		KC	W	р	0	0	-	0	0	Date		Орр.	W/L	P/S	No	Yds	Avg	Lg	TD
Oct 31	@	Ind	W	р	2	16	8.0	11	1	0 10	@	Chi	L	р	0	0		0	0
Nov 7	@			۲	_	10	0.0	1.1		Sept 8	w	OIII			U	U	-	•	
	w	LAR	W	р	1	14	14.0	14	0	Sept 15	w	NYJ	L	p p	0	0	-	0	0
Nov 14	w	LAR NO			1 1			14 10		Sept 15 Sept 22		NYJ GB	L L	p p	0	0	-	0	0
Nov 21		NO Hou	W W L	p S p	1 1 7	14 10 107	14.0 10.0 15.3	14 10 46	0 0	Sept 15 Sept 22 Sept 30	@	NYJ GB Mia	L	p p	0 0 0	0 0 0	-	0 0	0 0
Nov 21 Nov 28	@	NO Hou NE	W W L L	p S p S	1 1 7 2	14 10 107 25	14.0 10.0 15.3 12.5	14 10 46 24	0 0 0 1	Sept 15 Sept 22 Sept 30 Oct 13	@	NYJ GB Mia Ind	L L	р р р	0 0 0 1	0 0 0 9	9.0	0 0 0 9t	0 0 1
Nov 21 Nov 28 Dec 12	@	NO Hou NE Jax	W W L L	p S p S	1 1 7 2 3	14 10 107 25 31	14.0 10.0 15.3 12.5 10.3	14 10 46 24 15	0 0 0 1	Sept 15 Sept 22 Sept 30 Oct 13 Oct 20	@	NYJ GB Mia Ind Buf	L L	p p p p	0 0 0 1 2	0 0 0 9 10	9.0 5.0	0 0 0 9t 6	0 0 1 1
Nov 21 Nov 28 Dec 12 Dec 19		NO Hou NE Jax Pit	W W L L W	p S p S S	1 1 7 2 3 4	14 10 107 25 31 32	14.0 10.0 15.3 12.5 10.3 8.0	14 10 46 24 15	0 0 0 1 0	Sept 15 Sept 22 Sept 30 Oct 13 Oct 20 Oct 27	@	NYJ GB Mia Ind Buf Det	L W L L	p p p p	0 0 0 1 2 2	0 0 0 9 10 39	9.0 5.0 19.5	0 0 0 9t 6 34	0 0 1 1
Nov 21 Nov 28 Dec 12 Dec 19 Dec 23	@	NO Hou NE Jax Pit SF	W W L L W L	. p S p S S S p	1 1 7 2 3 4 2	14 10 107 25 31 32 38	14.0 10.0 15.3 12.5 10.3	14 10 46 24 15 12 24	0 0 0 1 0 0	Sept 15 Sept 22 Sept 30 Oct 13 Oct 20 Oct 27 Nov 3	@ @	NYJ GB Mia Ind Buf Det NE	L L	p p p p S	0 0 0 1 2 2 5	0 0 0 9 10 39 50	9.0 5.0 19.5 10.0	0 0 0 9t 6 34 14	0 0 1 1 1
Nov 21 Nov 28 Dec 12 Dec 19 Dec 23 Jan 2	@	NO Hou NE Jax Pit SF Mia	W W L W L W	. P S P S S P S	1 1 7 2 3 4 2	14 10 107 25 31 32 38 0	14.0 10.0 15.3 12.5 10.3 8.0 19.0	14 10 46 24 15 12 24 0	0 0 0 1 0 0 0	Sept 15 Sept 22 Sept 30 Oct 13 Oct 20 Oct 27 Nov 3 Nov 10	@	NYJ GB Mia Ind Buf Det NE LAC	L W L L W	p p p p S S	0 0 0 1 2 2 5 3	0 0 0 9 10 39 50 31	9.0 5.0 19.5 10.0 10.3	0 0 0 9t 6 34 14	0 0 1 1 1 1 0
Nov 21 Nov 28 Dec 12 Dec 19 Dec 23 Jan 2 Jan 9	@	NO Hou NE Jax Pit SF	W W L W W W	. P S P S S P S P	1 1 7 2 3 4 2 0 4	14 10 107 25 31 32 38 0 78	14.0 10.0 15.3 12.5 10.3 8.0 19.0	14 10 46 24 15 12 24 0 36	0 0 0 1 0 0 0 0	Sept 15 Sept 22 Sept 30 Oct 13 Oct 20 Oct 27 Nov 3 Nov 10 Nov 17	@ @ @	NYJ GB Mia Ind Buf Det NE LAC Min	L W L L	p p p p S	0 0 0 1 2 2 5	0 0 0 9 10 39 50	9.0 5.0 19.5 10.0	0 0 0 9t 6 34 14	0 0 1 1 1
Nov 21 Nov 28 Dec 12 Dec 19 Dec 23 Jan 2 Jan 9 Totals	@	NO Hou NE Jax Pit SF Mia	W W L W L W	. P S P S S P S	1 1 7 2 3 4 2	14 10 107 25 31 32 38 0	14.0 10.0 15.3 12.5 10.3 8.0 19.0	14 10 46 24 15 12 24 0	0 0 0 1 0 0 0	Sept 15 Sept 22 Sept 30 Oct 13 Oct 20 Oct 27 Nov 3 Nov 10 Nov 17 Nov 24		NYJ GB Mia Ind Buf Det NE LAC Min Hou	L W L L W	p p p p S S	0 0 0 1 2 2 5 3	0 0 0 9 10 39 50 31	9.0 5.0 19.5 10.0 10.3	0 0 0 9t 6 34 14	0 0 1 1 1 1 0
Nov 21 Nov 28 Dec 12 Dec 19 Dec 23 Jan 2 Jan 9 Totals Playoffs	@	NO Hou NE Jax Pit SF Mia Hou	W W L W W W	. P S P S S P S P	1 1 7 2 3 4 2 0 4 38	14 10 107 25 31 32 38 0 78	14.0 10.0 15.3 12.5 10.3 8.0 19.0	14 10 46 24 15 12 24 0 36	0 0 0 1 0 0 0 0	Sept 15 Sept 22 Sept 30 Oct 13 Oct 20 Oct 27 Nov 3 Nov 10 Nov 17 Nov 24 Dec 1	@ @ @	NYJ GB Mia Ind Buf Det NE LAC Min Hou Was	L W L L W	p p p p S S	0 0 0 1 2 2 5 3	0 0 0 9 10 39 50 31	9.0 5.0 19.5 10.0 10.3	0 0 0 9t 6 34 14	0 0 1 1 1 1 0
Nov 21 Nov 28 Dec 12 Dec 19 Dec 23 Jan 2 Jan 9 Totals Playoffs Jan 22	@	NO Hou NE Jax Pit SF Mia	W W L W L W W W	. P S P S S P S P	1 1 7 2 3 4 2 0 4	14 10 107 25 31 32 38 0 78	14.0 10.0 15.3 12.5 10.3 8.0 19.0	14 10 46 24 15 12 24 0 36	0 0 0 1 0 0 0 0 0 0	Sept 15 Sept 22 Sept 30 Oct 13 Oct 20 Oct 27 Nov 3 Nov 10 Nov 17 Nov 24 Dec 1 Dec 8		NYJ GB Mia Ind Buf Det NE LAC Min Hou	L W L L W	p p p p S S	0 0 0 1 2 2 5 3	0 0 0 9 10 39 50 31	9.0 5.0 19.5 10.0 10.3	0 0 0 9t 6 34 14	0 0 1 1 1 1 0
Nov 21 Nov 28 Dec 12 Dec 19 Dec 23 Jan 2 Jan 9 Totals Playoffs	@	NO Hou NE Jax Pit SF Mia Hou	W W L W L W W W T2-5	, p S S S S P S S P T S P T 16/7	1 1 7 2 3 4 2 0 4 38	14 10 107 25 31 32 38 0 78 476	14.0 10.0 15.3 12.5 10.3 8.0 19.0	14 10 46 24 15 12 24 0 36 46	0 0 0 1 0 0 0 0 0 1 4	Sept 15 Sept 22 Sept 30 Oct 13 Oct 20 Oct 27 Nov 3 Nov 10 Nov 17 Nov 24 Dec 1		NYJ GB Mia Ind Buf Det NE LAC Min Hou Was Jax	L W L L W	p p p p S S	0 0 0 1 2 2 5 3	0 0 0 9 10 39 50 31	9.0 5.0 19.5 10.0 10.3	0 0 0 9t 6 34 14	0 0 1 1 1 1 0
Nov 21 Nov 28 Dec 12 Dec 19 Dec 23 Jan 2 Jan 9 Totals Playoffs Jan 22	@	NO Hou NE Jax Pit SF Mia Hou Cin	W W L L W W W T2-5	P S P S S S P P S P T 1/0	1 1 7 2 3 4 2 0 4 38	14 10 107 25 31 32 38 0 78 476	14.0 10.0 15.3 12.5 10.3 8.0 19.0 19.5 12.5	14 10 46 24 15 12 24 0 36 46	0 0 0 1 0 0 0 0 0 1 4	Sept 15 Sept 22 Sept 30 Oct 13 Oct 20 Oct 27 Nov 3 Nov 10 Nov 17 Nov 24 Dec 1 Dec 8 Dec 15 Dec 22 Dec 29	0 0 0 0 0	NYJ GB Mia Ind Buf Det NE LAC Min Hou Was Jax Cin	L W L L W	p p p p S S	0 0 0 1 2 2 5 3	0 0 0 9 10 39 50 31	9.0 5.0 19.5 10.0 10.3	0 0 0 9t 6 34 14	0 0 1 1 1 1 0
Nov 21 Nov 28 Dec 12 Dec 19 Dec 23 Jan 2 Jan 9 Totals Playoffs Jan 22 Totals 2022 Ten Date	@	NO Hou NE Jax Pit SF Mia Hou Cin	W W L W W W T2-5 U 0-1	P S S S S P S P P T 1/0	1 1 7 2 3 4 2 0 4 38	14 10 107 25 31 32 38 0 78 476	14.0 10.0 15.3 12.5 10.3 8.0 19.0 19.5 12.5	14 10 46 24 15 12 24 0 36 46 0	0 0 0 1 0 0 0 0 0 1 4	Sept 15 Sept 22 Sept 30 Oct 13 Oct 20 Oct 27 Nov 3 Nov 10 Nov 17 Nov 24 Dec 1 Dec 8 Dec 15 Dec 22 Dec 29 Jan 4/5	0 0 0 0	NYJ GB Mia Ind Buf Det NE LAC Min Hou Was Jax Cin Ind	L W L L W L	p p p S S S	0 0 0 1 2 2 5 3 2	0 0 9 10 39 50 31 117	9.0 5.0 19.5 10.0 10.3 58.5	0 0 0 9t 6 34 14 13 98t	0 0 1 1 1 1 0 1
Nov 21 Nov 28 Dec 12 Dec 19 Dec 23 Jan 2 Jan 9 Totals Playoffs Jan 22 Totals  2022 Ten Date Sept 11	@ @	NO Hou NE Jax Pit SF Mia Hou  Cin  ee Titans Opp. NYG	W W L W W W W 12-5 L 0-1	P S S S S S P P S S P P S S S S P P S S S S P P S S P P S S P P S S P P S S P P S	1 1 7 2 3 4 2 0 4 38 0 0 0 RE	14 10 107 25 31 32 38 0 78 476 0 0 CEIVING Yds	14.0 10.0 15.3 12.5 10.3 8.0 19.0 19.5 12.5 	14 10 46 24 15 12 24 0 36 <b>46</b> 0 <b>0</b>	0 0 0 1 0 0 0 0 0 1 4	Sept 15 Sept 22 Sept 30 Oct 13 Oct 20 Oct 27 Nov 3 Nov 10 Nov 17 Nov 24 Dec 1 Dec 8 Dec 15 Dec 22 Dec 29	0 0 0 0	NYJ GB Mia Ind Buf Det NE LAC Min Hou Was Jax Cin Ind Jax	L W L L W	p p p p S S	0 0 0 1 2 2 5 3	0 0 0 9 10 39 50 31	9.0 5.0 19.5 10.0 10.3	0 0 0 9t 6 34 14	0 0 1 1 1 1 0
Nov 21 Nov 28 Dec 12 Dec 19 Dec 23 Jan 2 Jan 9 Totals Playoffs Jan 22 Totals  2022 Ten Date Sept 11 Sept 19	@	NO Hou NE Jax Pit SF Mia Hou  Cin  cee Titans Opp. NYG Buf	W W L W W W W 12-5 L 0-1	P S S S S S P P S S P P S S P P S S S S	1 1 7 2 3 4 2 0 4 38 0 0 0 RE	14 10 107 25 31 32 38 0 78 476 0 0 CEIVING Yds 13 13	14.0 10.0 15.3 12.5 10.3 8.0 19.0 - 19.5 12.5 12.5 - - Avg 13.0 13.0	14 10 46 24 15 12 24 0 36 46 0 0	0 0 0 1 0 0 0 0 0 1 4	Sept 15 Sept 22 Sept 30 Oct 13 Oct 20 Oct 27 Nov 3 Nov 10 Nov 17 Nov 24 Dec 1 Dec 8 Dec 15 Dec 22 Dec 29 Jan 4/5	0 0 0 0	NYJ GB Mia Ind Buf Det NE LAC Min Hou Was Jax Cin Ind Jax	L W L L W L	p p p S S S	0 0 0 1 2 2 5 3 2	0 0 9 10 39 50 31 117	9.0 5.0 19.5 10.0 10.3 58.5	0 0 0 9t 6 34 14 13 98t	0 0 1 1 1 1 0 1
Nov 21 Nov 28 Dec 12 Dec 19 Dec 23 Jan 2 Jan 9 Totals Playoffs Jan 22 Totals  2022 Ten Date Sept 11 Sept 19 Sept 25	@ @ @ @ mnesse	NO Hou NE Jax Pit SF Mia Hou  Cin  cee Titans Opp. NYG Buf LV	W W L L W W W W W W W W W W L L L L L W	P S S S S S P P S S S S P P S S S S S P P S S S S S S P P S	1 1 7 2 3 4 2 0 4 38 0 0 0 RE	14 10 107 25 31 32 38 0 78 476 0 0 CEIVING Yds 13 13 40	14.0 10.0 15.3 12.5 10.3 8.0 19.0 19.5 12.5 12.5 13.0 13.0 13.0 13.3	14 10 46 24 15 12 24 0 36 46 0 0	0 0 0 1 0 0 0 0 1 4 0 0	Sept 15 Sept 22 Sept 30 Oct 13 Oct 20 Oct 27 Nov 3 Nov 10 Nov 17 Nov 24 Dec 1 Dec 8 Dec 15 Dec 22 Dec 29 Jan 4/5	0 0 0 0	NYJ GB Mia Ind Buf Det NE LAC Min Hou Was Jax Cin Ind Jax	L W L L W L	p p p S S S	0 0 0 1 2 2 5 3 2	0 0 9 10 39 50 31 117	9.0 5.0 19.5 10.0 10.3 58.5	0 0 0 9t 6 34 14 13 98t	0 0 1 1 1 1 0 1
Nov 21 Nov 28 Dec 12 Dec 19 Dec 23 Jan 2 Jan 9 Totals Playoffs Jan 22 Totals  2022 Ten Date Sept 11 Sept 19 Sept 25 Oct 2	@ @ @ mnesse	NO Hou NE Jax Pit SF Mia Hou  Cin  cee Titans Opp. NYG Buf LV Ind	W W L L W W W W T2-5 L C O-1	P S S S S S P S S P P S S S S P P S S S P P S S S S P P S S S S P P S S S S S P P S S S S S P P S S S S S P P S S S S P P S S S S P P S S S S P P S S S S P P S S S S P P S S S S P P S S S S P P S S S S P P S S S S P P S S S S P P S S S S P P S S S S P P S S S S P P S S S S P P S S S S P P S S S S P P S S S S P P S S S S S P P S S S S S P P S S S S S P P S S S S S S P P S	1 1 7 2 3 4 2 0 4 38 0 0 <b>No</b>	14 10 107 25 31 32 38 0 78 476  0 CEIVING Yds 13 13 40 0	14.0 10.0 15.3 12.5 10.3 8.0 19.0 19.5 12.5 12.5	14 10 46 24 15 12 24 0 36 46 0 0 Lg 13 13 15 0	0 0 0 1 0 0 0 0 1 4 0 0	Sept 15 Sept 22 Sept 30 Oct 13 Oct 20 Oct 27 Nov 3 Nov 10 Nov 17 Nov 24 Dec 1 Dec 8 Dec 15 Dec 22 Dec 29 Jan 4/5	0 0 0 0	NYJ GB Mia Ind Buf Det NE LAC Min Hou Was Jax Cin Ind Jax	L W L L W L	p p p S S S	0 0 0 1 2 2 5 3 2	0 0 9 10 39 50 31 117	9.0 5.0 19.5 10.0 10.3 58.5	0 0 0 9t 6 34 14 13 98t	0 0 1 1 1 1 0 1
Nov 21 Nov 28 Dec 12 Dec 19 Dec 23 Jan 2 Jan 9 Totals Playoffs Jan 22 Totals  2022 Ten Date Sept 11 Sept 19 Sept 25 Oct 2 Oct 9	@ @ @ @ mnesse	NO Hou NE Jax Pit SF Mia Hou  Cin  cee Titans Opp. NYG Buf LV Ind Was	W W L L W W W W T2-5 L C O-1 UV/L L W W W W W	P S S S S S P S S P S P S P S S S S S S	1 1 7 2 3 4 2 0 4 38 0 0 <b>No</b> 1 1 3 0 2	14 10 107 25 31 32 38 0 78 476  0 CEIVING Yds 13 13 40 0 72	14.0 10.0 15.3 12.5 10.3 8.0 19.0 19.5 12.5 12.5  Avg 13.0 13.0 13.3 36.0	14 10 46 24 15 12 24 0 36 46 0 0 Lg 13 13 15 0 61	0 0 0 1 0 0 0 0 1 4 0 0 0 0 0 0 0 0 0 0	Sept 15 Sept 22 Sept 30 Oct 13 Oct 20 Oct 27 Nov 3 Nov 10 Nov 17 Nov 24 Dec 1 Dec 8 Dec 15 Dec 22 Dec 29 Jan 4/5	0 0 0 0	NYJ GB Mia Ind Buf Det NE LAC Min Hou Was Jax Cin Ind Jax	L W L L W L	p p p S S S	0 0 0 1 2 2 5 3 2	0 0 9 10 39 50 31 117	9.0 5.0 19.5 10.0 10.3 58.5	0 0 0 9t 6 34 14 13 98t	0 0 1 1 1 1 0 1
Nov 21 Nov 28 Dec 12 Dec 19 Dec 23 Jan 2 Jan 9 Totals Playoffs Jan 22 Totals  2022 Ten Date Sept 11 Sept 19 Sept 25 Oct 2 Oct 9 Oct 23	@ @ @ @ @ @ @	NO Hou NE Jax Pit SF Mia Hou  Cin  Cin  Pee Titans Opp. NYG Buf LV Ind Was Ind	W W L L W W W W 12-5 L C 0-1 W/L L W W W W W W W W W W W W W W W W W	P S S S S P S P S P S P S S S S S S S S	1 1 7 2 3 4 2 0 4 38 0 0 <b>No</b> 1 1 1 3 0 2 0	14 10 107 25 31 32 38 0 78 476  0  CEIVING Yds 13 13 40 0 72 0	14.0 10.0 15.3 12.5 10.3 8.0 19.0 19.5 12.5  12.5  Avg 13.0 13.0 13.0 13.3	14 10 46 24 15 12 24 0 36 46 0 0 Lg 13 13 15 0 61 0	0 0 0 1 0 0 0 0 1 4 0 0 0 0 0 0 0 0 0 0	Sept 15 Sept 22 Sept 30 Oct 13 Oct 20 Oct 27 Nov 3 Nov 10 Nov 17 Nov 24 Dec 1 Dec 8 Dec 15 Dec 22 Dec 29 Jan 4/5	0 0 0 0	NYJ GB Mia Ind Buf Det NE LAC Min Hou Was Jax Cin Ind Jax	L W L L W L	p p p S S S	0 0 0 1 2 2 5 3 2	0 0 9 10 39 50 31 117	9.0 5.0 19.5 10.0 10.3 58.5	0 0 0 9t 6 34 14 13 98t	0 0 1 1 1 1 0 1
Nov 21 Nov 28 Dec 12 Dec 19 Dec 23 Jan 2 Jan 9 Totals Playoffs Jan 22 Totals  2022 Ten Date Sept 11 Sept 19 Sept 25 Oct 2 Oct 9 Oct 23 Oct 30	@ @ @ @ @ @ @ @ @ @ @	NO Hou NE Jax Pit SF Mia Hou  Cin  Cin  Pee Titans Opp. NYG Buf LV Ind Was Ind Hou	W W L L W W W W 12-5 L C O-1 W/L L W W W W W W W W W W W W W W W W W	P S S S S P S S P P S S S S S S S S S S	1 1 7 2 3 4 2 0 4 38 0 0 8 8 0 0 1 1 1 3 0 2 0 0 0 0 0 0 0 0 0 0 0 0 0 0 0 0 0	14 10 107 25 31 32 38 0 78 476  0 0 CEIVING Yds 13 13 40 0 72 0 0	14.0 10.0 15.3 12.5 10.3 8.0 19.0 19.5 12.5 12.5  Avg 13.0 13.0 13.3 36.0	14 10 46 24 15 12 24 0 36 46 0 0 13 13 15 0 61 0 0	0 0 0 1 0 0 0 0 1 4 0 0 0 0 0 0 0 0 0 0	Sept 15 Sept 22 Sept 30 Oct 13 Oct 20 Oct 27 Nov 3 Nov 10 Nov 17 Nov 24 Dec 1 Dec 8 Dec 15 Dec 22 Dec 29 Jan 4/5	0 0 0 0	NYJ GB Mia Ind Buf Det NE LAC Min Hou Was Jax Cin Ind Jax	L W L L W L	p p p S S S	0 0 0 1 2 2 5 3 2	0 0 9 10 39 50 31 117	9.0 5.0 19.5 10.0 10.3 58.5	0 0 0 9t 6 34 14 13 98t	0 0 1 1 1 1 0 1
Nov 21 Nov 28 Dec 12 Dec 19 Dec 23 Jan 2 Jan 9 Totals Playoffs Jan 22 Totals  2022 Ten Date Sept 11 Sept 19 Sept 25 Oct 2 Oct 9 Oct 23 Oct 30 Nov 6	@ @ @ @ @ @ @	NO Hou NE Jax Pit SF Mia Hou  Cin  Cin  Pee Titans Opp. NYG Buf LV Ind Was Ind Hou KC	W W L L W W W W 12-5 L L L W W W W W W W W W W W W W W W W	P S S S S P S P S S S S S S S S S S S S	1 1 7 2 3 3 4 2 0 0 4 388 0 0 0 RE No 1 1 3 3 0 2 2 0 0 0 0 0 0 0	14 10 107 25 31 32 38 0 78 476  0 0 CEIVING Yds 13 13 40 0 72 0 0 0	14.0 10.0 15.3 12.5 10.3 8.0 19.0 19.5 12.5 12.5  Avg 13.0 13.0 13.3 - 36.0	14 10 46 24 15 12 24 0 36 46 0 0 13 13 15 0 61 0 0	0 0 0 1 0 0 0 0 1 4 0 0 0 0 0 0 0 0 0 0	Sept 15 Sept 22 Sept 30 Oct 13 Oct 20 Oct 27 Nov 3 Nov 10 Nov 17 Nov 24 Dec 1 Dec 8 Dec 15 Dec 22 Dec 29 Jan 4/5	0 0 0 0	NYJ GB Mia Ind Buf Det NE LAC Min Hou Was Jax Cin Ind Jax	L W L L W L	p p p S S S	0 0 0 1 2 2 5 3 2	0 0 9 10 39 50 31 117	9.0 5.0 19.5 10.0 10.3 58.5	0 0 0 9t 6 34 14 13 98t	0 0 1 1 1 1 0 1
Nov 21 Nov 28 Dec 12 Dec 19 Dec 23 Jan 9 Totals Playoffs Jan 22 Totals  2022 Ten Date Sept 11 Sept 19 Sept 25 Oct 2 Oct 9 Oct 23 Oct 30 Nov 6 Nov 13	@ @ @ @ @ @ @	NO Hou NE Jax Pit SF Mia Hou  Cin  Cin  Pee Titans Opp. NYG Buf LV Ind Was Ind Hou KC Den	W W L L W W W W L L W W W W W W W W W W	P S S S S P S P S S S S S S S S S S S S	1 1 7 2 3 4 2 0 4 38 0 0 0 8 8 0 0 1 1 1 3 0 0 2 0 0 0 0 0 0 0 0 0 0 0 0 0 0 0 0	14 10 107 25 31 32 38 0 78 476  0 0 CEIVING Yds 13 13 40 0 72 0 0 0 119	14.0 10.0 15.3 12.5 10.3 8.0 19.0 19.5 12.5 12.5 13.0 13.0 13.0 13.0 23.8	14 10 46 24 15 12 24 0 36 46 0 0 13 13 15 0 61 0 0 63t	0 0 0 1 0 0 0 0 1 4 0 0 0 0 0 0 0 0 0 0	Sept 15 Sept 22 Sept 30 Oct 13 Oct 20 Oct 27 Nov 3 Nov 10 Nov 17 Nov 24 Dec 1 Dec 8 Dec 15 Dec 22 Dec 29 Jan 4/5	0 0 0 0	NYJ GB Mia Ind Buf Det NE LAC Min Hou Was Jax Cin Ind Jax	L W L L W L	p p p S S S	0 0 0 1 2 2 5 3 2	0 0 9 10 39 50 31 117	9.0 5.0 19.5 10.0 10.3 58.5	0 0 0 9t 6 34 14 13 98t	0 0 1 1 1 1 0 1
Nov 21 Nov 28 Dec 12 Dec 19 Dec 23 Jan 2 Jan 9 Totals Playoffs Jan 22 Totals  2022 Ten Date Sept 11 Sept 19 Sept 25 Oct 2 Oct 9 Oct 23 Oct 30 Nov 6	@ @ @ @ @ @ @ @ @ @ @	NO Hou NE Jax Pit SF Mia Hou  Cin  Cin  Pee Titans Opp. NYG Buf LV Ind Was Ind Hou KC	W W L L W W W W 12-5 L L L W W W W W W W W W W W W W W W W	P S S S S P S P S S S S S S S S S S S S	1 1 7 2 3 3 4 2 0 0 4 388 0 0 0 RE No 1 1 3 3 0 2 2 0 0 0 0 0 0 0	14 10 107 25 31 32 38 0 78 476  0 0 CEIVING Yds 13 13 40 0 72 0 0 0	14.0 10.0 15.3 12.5 10.3 8.0 19.0 19.5 12.5 12.5  Avg 13.0 13.0 13.3 - 36.0	14 10 46 24 15 12 24 0 36 46 0 0 13 13 15 0 61 0 0	0 0 0 1 0 0 0 0 1 4 0 0 0 0 0 0 0 0 0 0	Sept 15 Sept 22 Sept 30 Oct 13 Oct 20 Oct 27 Nov 3 Nov 10 Nov 17 Nov 24 Dec 1 Dec 8 Dec 15 Dec 22 Dec 29 Jan 4/5	0 0 0 0	NYJ GB Mia Ind Buf Det NE LAC Min Hou Was Jax Cin Ind Jax	L W L L W L	p p p S S S	0 0 0 1 2 2 5 3 2	0 0 9 10 39 50 31 117	9.0 5.0 19.5 10.0 10.3 58.5	0 0 0 9t 6 34 14 13 98t	0 0 1 1 1 1 0 1

			NIC	K WE	STBRO	OK-IK	HINE	'S NFL	. STATI	STICS				
REGU	LAR SEASON				RECI	EIVING				RUSH	ING			
Year	Team	GP	GS	No	Yds	Avg	Lg	TD	Att	Yds	Avg	Lg	TD	
2020	Tennessee	14	1	3	33	11.0	19	0	0	0	-	0	0	l
2021	Tennessee	16	7	38	476	12.5	46	4	0	0	-	0	0	
2022	Tennessee	17	13	25	397	15.9	63t	3	0	0	-	0	0	
2023	Tennessee	14	9	28	370	13.2	33t	3	0	0	-	0	0	
2024	Tennessee	10	3	15	256	17.1	98t	5	0	0	-	0	0	
NFL T	otals	71	33	109	1,532	14.1	98t	15	0	0	-	0	0	
PLAY	OFFS				RECI	EIVING				RUSH	ING			
Year	Team	GP	GS	No	Yds	Avg	Lg	TD	Att	Yds	Avg	Lg	TD	
2020	Tennessee	1	0	2	17	8.5	12	0	0	0	-	0	0	
2021	Tennessee	1_	0	0	0		0	0	0	0	-	0	0	
NFL T	otals	2	0	2	17	8.5	12	0	0	0	-	0	0	

#### **Single-Game Highs**

Receptions - 7 vs. Houston (11/21/21)
Receiving Yards - 119 vs. Denver (11/13/22)
Long Reception - 98t vs. Minnesota (11/17/24)
Receiving Touchdowns - 2 vs. Denver (11/13/22)

#### **Additional Career Statistics**

Tackles - 1 (2020)

Special Teams Tackles - 2 (2020), 3 (2021); 2 (2024)

Misc. Tackles - 1 (2020), 1 (2022), 1 (2024)

Two-Point Conversions - 1 reception (2020); 1 reception (2023)

Fumble Recoveries - 1 (2022)

#### **Playoff Single-Game Highs**

Receptions - 2 vs. Baltimore (1/10/21) Receiving Yards - 17 vs. Baltimore (1/10/21) Long Reception - 12 vs. Baltimore (1/10/21)

#### **Additional Career Playoff Statistics**

Special Teams Tackles - 1 (2020)

### BI JOSH WHYLE

TIGHT END • 6'7" • 248 LBS

COLLEGE: CINCINNATI • ACQUIRED: 5TH ROUND - 2023

NFL EXPERIENCE (NFL/TITANS): 2/2 • HOMETOWN: CINCINNATI, OHIO

GAMES PLAYED/GAMES STARTED: 21/7 (PLAYOFFS: 0/0)



PRO: The Titans selected Josh Whyle in the fifth round (147th overall) of the 2023 NFL Draft to bring youth and receiving ability to the tight end corps. The 6-foot-7-inch, 248-pounder appeared in 11 games as a rookie and started three at tight end. He registered nine receptions for 94 yards and a touchdown before being placed on injured reserve on Dec. 30. Whyle appeared in 52 games with 20 starts over five seasons (2018-22) at Cincinnati and caught 88 passes for 1,062 yards with 15 touchdowns.

#### **CAREER HIGHLIGHTS:**

• Whyle was a three-time All-AAC selection who set the Bearcats' school record for most career receiving touchdowns by a tight end with 15 scoring grabs.

#### **TITANS TIDBITS:**

- Whyle had the chance to meet Titans great Delanie Walker at the 2023 NFL Combine and the two tight ends enjoyed dinner together one evening.
- Whyle loves country music and his all-time favorite artists are Johnny Cash, Luke Combs and Kenny Chesney.
- In his free time, Whyle enjoys being outdoors and likes to golf and fish.
- Whyle is a cat lover and has two named Boots and Georgie.

#### **CAREER TRANSACTIONS:**

• The Cincinnati, Ohio, native was selected by the Titans in the fifth round (147th overall) of the 2023 NFL Draft.

#### **SEASON RECAPS:**

#### 2024 (10/4):

- At Chicago (9/8), saw action as a reserve at tight end.
- Against N.Y. Jets (9/15), played as a reserve at tight end and collected two receptions for 13 yards. Hauled in a 12-yard catch down to the Jets' 10-yard line during the Titans' opening touchdown drive.
- Against Green Bay (9/22), started at tight end and hauled in a careerhigh four catches for a career-best 43 yards. Kickstarted the Titans opening touchdown drive with a 23-yard catch in the first quarter. Extended the Titans' opening touchdown drive with a seven-yard grab on third-and-three in the opening stanza.
- At Miami (9/30), saw action as a reserve at tight end and snared one pass for five yards. Extended the Titans' opening scoring drive with a five-yard grab on third-and-four in the first quarter.
- Against Indianapolis (10/13), started at tight end and hauled in a twoyard reception. Registered a special teams tackle on coverage units.
- At Buffalo (10/20), started at tight end and grabbed three passes for 34 yards. All three of his receptions resulted in first downs.
- At Detroit (10/27), started at tight end and snared two receptions for 33 yards. Kickstarted the Titans' opening touchdown drive with a career-long 33-yard reception over the middle in the first quarter. Amassed a special teams tackle.
- Against New England (11/3), played as a reserve at tight end and recorded a 12-yard reception.
- At L.A. Chargers (11/10), saw action as a reserve at tight end.
- Against Minnesota (11/17), played as a reserve at tight end and collected one reception for six yards.

**2023 (11/3):** Played in 11 games with three starts at tight end as a rookie and registered nine receptions for 94 yards with a touchdown. Recorded a special teams tackle on coverage units. Was inactive for three contests and did not play in another game. Placed on injured reserve on Dec. 30 and missed the final two games. Tied for the team lead in special teams

- tackles once in 2023 (at IND). Made his NFL debut at New Orleans (9/10/23). Made his first career NFL start at Indianapolis (10/8/23).
- At New Orleans (9/10), played as a reserve on special teams and saw limited snaps at tight end in his first career NFL contest.
- Against Cincinnati (10/1), saw action as a reserve at tight end and caught two passes for 26 yards with his first career touchdown. Hauled in his first career catch, a 24-yarder down the seam, during the Titans' first touchdown drive in the second quarter. Got open in the back of the end zone and secured his first career touchdown on a two-yard pass from Derrick Henry late in the second stanza.
- At Indianapolis (10/8), made his first career NFL start at tight end and caught one pass for seven yards. Tied for the team lead with a special teams stop on coverage units.
- At Tampa Bay (11/12), started at tight end and caught two passes for 16 yards.
- Against Indianapolis (12/3), played as a reserve at tight end and caught one pass for 16 yards.

#### **COLLEGE:**

- In five seasons at Cincinnati (2018-22), Whyle appeared in 52 games with 20 starts and tallied 88 receptions for 1,062 yards with 15 touchdowns with all but two catches coming in his final three seasons. Collected All-AAC first-team accolades as a senior in 2022, solidifying himself as one of the nation's top all-around tight ends. Set the Cincinnati school record for career touchdown receptions by a tight end (15), breaking Brent Celek's mark.
- As a senior (2022), Appeared in 12 games with 10 starts and collected All-AAC first-team honors. Selected as a team captain and hauled in 32 receptions for 326 yards with three touchdowns.
- As a junior (2021), played in 14 games with eight starts and earned All-AAC honorable mention accolades. Ranked second on the squad with six touchdowns to go along with his 332 receiving yards on 26 catches. Scored five touchdowns in four weeks from Oct. 23 to Nov. 12.
- As a sophomore (2020), played in 10 games with two starts at tight end and led the team with 353 receiving yards on 28 catches with six touchdowns. Earned third-team All-America honors from Pro Football Focus and second-team All-AAC accolades. According to Pro Football Focus, he generated a 92.9 receiving grade and 2.94 yards per route run avg., both of which trailed only Kyle Pitts for the best among NCAA FBS tight ends.
- As a redshirt freshman (2019), appeared in all 12 games as a reserve and made a pair of catches for 51 yards. Named to the 2019 AAC All-Academic Team.
- Graduated from Cincinnati in the Fall of 2021 with a degree in criminal justice.

#### PERSONAL:

- Attended La Salle (Cincinnati, Ohio) High School and helped lead the program to a 50-8 record with three Ohio High School Athletic Association Division II titles.
- As a senior (2017), led the Lancers and ranked fourth in the GCL South with 37 receptions for 442 yards and three touchdowns. Received first-Team Division II All-Ohio and first-team All-Southwest District Division II honors by the Ohio Prep Sportswriters Association. Also earned first-team All-GCL South honors.
- As a junior (2016), caught 40 passes for 546 yards and six touchdowns as he helped the Lancers capture their third-consecutive state title. Earned first-team All-GCL South honors.
- · Also competed in basketball.

- Son of Tim and Christine Whyle and has an older brother, Jacob.
- Follow Whyle on Instagram at @joshwhyle.
- Follow Whyle on X at @JoshWhyle81.
- Born Joshua James Whyle on Sept. 8, 1999 in Cincinnati, Ohio.

						JO	SH V	VHY	LE'S	GAMI	E-E	3Y-G	AM	E					
2023 Ten	nesse	e Titans	;		RE	CEIVING				1 2024 Ten	nesse	e Titans			RE	CEIVING			
Date		Орр.	W/L	P/S	No	Yds	Avg	Lg	TD	Date		Opp.	W/L	P/S	No	Yds	Avg	Lg	TD
Sept 10	@	NO	L	р	0	0	-	0	0	Sept 8	@	Chi	L	р	0	0		0	0
Sept 17		LAC	W	p p	0	0	-	0	0	Sept 15		NYJ	L	p	2	13	6.5	12	0
Sept 24	@	Cle	L	p.	0	0	-	0	0	Sept 22		GB	L	Š	4	43	10.8	23	0
Oct 1		Cin	W	p	2	26	13.0	24	1	Sept 30	@	Mia	W	р	1	5	5.0	5	0
Oct 8	@	Ind	L	Ś	1	7	7.0	7	0	Oct 13		Ind	L	Š	1	2	2.0	2	0
Oct 15		Bal	L	р	1	11	11.0	11	0	Oct 20	@	Buf	L	S	3	34	11.3	12	0
Oct 29		Atl	W	ΙÀ						Oct 27	@	Det	L	S	2	33	16.5	33	0
Nov 2	@	Pit	L	р	0	0	-	0	0	Nov 3		NE	W	р	1	12	12.0	12	0
Nov 12	@	TB	L	Ś	2	16	8.0	10	0	Nov 10	@	LAC	L	р	0	0	-	0	0
Nov 19	@	Jax	L	S	1	7	7.0	7	0	Nov 17		Min	L	p	1	6	6.0	6	0
Nov 26		Car	W	р	1	11	11.0	11	0	Nov 24	@	Hou							
Dec 3		Ind	L	p	1	16	16.0	16	0	Dec 1	@	Was							
Dec 11	@	Mia	W	ΙÀ						Dec 8		Jax							
Dec 17		Hou	L	IA						Dec 15		Cin							
Dec 24		Sea	L	DNP						Dec 22	@	Ind							
Dec 31	@	Hou		Plac	ced on injured	reserve on [	Dec. 30			Dec 29	@	Jax							
Jan 7		Jax			,					Jan 4/5		Hou							
Totals			5-10	11/3	9	94	10.4	24	1	Totals			2-8	10/4	15	148	9.9	33	0

				105	SH WH	YLE'S	NFL	STATIS	STICS					
REGU'	LAR SEASON				REC	EIVING				RUSH	ING			
Year	Team	GP	GS	No	Yds	Avg	Lg	TD	Att	Yds	Avg	Lg	TD	
2023	Tennessee	11	3	9	94	10.4	24	1	0	0	-	0	0	
2024	Tennessee	10	4	15	148	9.9	33	0	0	0	-	0	0	
NFL To	otals	21	7	24	242	10.1	33	1	0	0	-	0	0	

#### **Single-Game Highs**

Receptions - 4 vs. Green Bay (9/22/24)

Receiving Yards - 43 vs. Green Bay (9/22/24)

Long Reception - 33 at Detroit (10/27/24)

Receiving Touchdowns - 1 vs. Cincinnati (10/1/23)

#### **Additional Statistics**


Special Teams Tackles - 1 (2023), 2 (2024)

## 52 JAMES WILLIAMS

LINEBACKER • 6'4" • 232 LBS

COLLEGE: MIAMI (FLA.) • ACQUIRED: 7TH ROUND - 2024 NFL EXPERIENCE (NFL/TITANS): ROOKIE • HOMETOWN: FORT LAUDERDALE, FLA.

GAMES PLAYED/GAMES STARTED: 6/0 (PLAYOFFS: 0/0)



PRO: The Titans selected James Williams in the seventh round of the 2024 NFL Draft. The 6-foot-4-inch, 232-pounder is a versatile athlete that is known for his speed, aggression and hard-hitting ability. The University of Miami (Fla.) product saw action in 33 games as a safety for the Hurricanes and amassed 162 tackles with four interceptions. Williams will look to make the transition to linebacker with the Titans and carve out a role on special teams coverage units at the NFL level.

#### **TITANS TIDBITS:**

- Williams played against fellow 2024 Titans draftee Jarvis Brownlee Jr. since they were both young from pee wee ball through high school.
- · Williams' hidden talent is writing poetry.

#### **CAREER TRANSACTIONS:**

• The Fort Lauderdale, Fla., native was selected by the Titans in the seventh round (242nd overall) of the 2024 NFL Draft.

#### **SEASON RECAPS:**

2024 (6/0): Has tied for the team lead in special teams tackles twice in 2024 (vs. NE, vs. MIN). Made his NFL debut at Chicago (9/8/24).

- At Chicago (9/8), saw action as a reserve on special teams in his first career NFL contest.
- · Against N.Y. Jets (9/15), was inactive.
- · Against Green Bay (9/22), was inactive.
- At Miami (9/30), was inactive.
- Against Indianapolis (10/13), was inactive.
- At Buffalo (10/20), played as a reserve on special teams.
- At Detroit (10/27), saw action as a reserve on special teams.
- Against New England (11/3), totaled a special teams tackle on coverage units.
- At L.A. Chargers (11/10), played as a reserve on special teams.
- Against Minnesota (11/17), tied for the team lead with a special teams stop on coverage units.

#### COLLEGE:

• Played in 33 games with 29 starts in three seasons at Miami (Fla.) and recorded 162 tackles, four interceptions, 17 passes defensed, three forced fumbles and three fumble recoveries. Announced his intentions to forego his final year of eligibility and enter NFL Draft at conclusion of 2023 regular season.

AS A JUNIOR (2023), started all 12 games of the regular season and ranked second on team with 73 tackles. Added an interception, two forced fumbles, five passes defensed and a fumble recovery.

- Against Texas A&M (9/9), notched nine tackles in win over the No. 23
- Against Georgia Tech (10/7), posted his first interception of the season and returned it 44 yards.
- Against Virginia (10/28), registered a career-high 13 tackles in an overtime victory.

AS A SOPHOMORE (2022), played in 11 games with 10 starts at safety and ranked second on team with 58 total tackles, including a tackle for loss, an interception and seven passes defensed, which ranked among team leaders. Added two fumble recoveries and one forced fumble.

- Against Bethune-Cookman (9/3), started the season opener and posted three tackles and his first interception of season.
- · Against Southern Mississippi (9/10), notched five tackles, including a

half tackle for loss and a pass defensed.

- At Texas A&M (9/17), led team with seven tackles to go along with two passes defensed.
- At Virginia Tech (10/15), posted six tackles and two pass breakups in
- · Against Duke (10/22), amassed five tackles, as well as forced and recovered a fumble.
- · Against Pittsburgh (11/26), led the team with 10 tackles while notching a fumble recovery and pass breakup.

AS A TRUE FRESHMAN (2021), saw action in 10 games and made seven starts while earning All-ACC honorable mention recognition. Collected 31 tackles and a half tackle for loss while leading the Hurricanes with two interceptions. Missed final two games of season due to injury.

- · Against Alabama (9/4), made collegiate debut in season opener and had two tackles.
- · Against Central Connecticut State (9/25), made his first start and recorded first interception of career. The start began a streak of seven straight starts to end his season.
- At Pittsburgh (10/30), earned ACC Defensive Back of the Week honors after collecting a then career-high nine tackles and his second interception of season.
- · Majored in sports administration at Miami (Fla.).

#### PERSONAL:

- · Attended Plantation American Heritage (Fla.) High School as a senior and was a five-star prospect by 247Sports and Rivals. Listed as the No. 19 overall player in the Rivals Top 250 and was ranked the No. 1 safety nationally and the No. 4 player in Florida by Rivals. Was selected to the Under Armour All-America Game and U.S. Army All-American Bowl.
- · As a junior at Western High School, recorded 62 tackles, 2.5 tackles for loss, a sack, six interceptions, four passes defended, five forced fumbles, a fumble recovery and an interception returned for a touchdown.
- · Also played on the basketball team.
- Son of Maria Gibson.
- Follow Gray on Instagram, X and TikTok at @begreat\_20.
- Born James Williams on Feb. 15, 2003 in Opa Locka, Florida.

			JAN	IES	WIL	LIAN	AS' (	COLI	LEGE	ST	ATIS	TIC	S					
REGUI	LAR SEASON				٦	TACKL	.ES			IN	TERCE	EPTIC	ONS		F	UMBL	ES	
Year	Team	GP	GS	Tot	Solo	Asst	Sk	Yds	TFL	No	Yds	Lg	TD	PD	FF	FR	Yds	
2021	Miami (Fla.)	10	7	31	20	11	0.0	0.0	0.5	2	0	0	0	4	0	0	0	
2022	Miami (Fla.)	11	10	58	38	20	0.0	0.0	1.0	1	0	0	0	7	1	2	0	
2023	Miami (Fla.)	12	12	73	48	25	0.0	0.0	0.5	1	44	44	0	6	2	1_	0	
Totals		33	29	162	106	56	0.0	0.0	2.0	4	44	44	0	17	3	3	0	

### Single-Game Highs

Tackles - 13 vs. Virginia (10/28/23)

Forced Fumbles - 1 (Three times, last at Boston College 11/24/23)

Interceptions - 1 (Four times, last vs. Georgia Tech 10/7/23)
Passes Defensed - 2 (Four times, last vs. Georgia Tech 10/7/23)

Tackles for Loss - 1 vs. Florida State (11/5/22)

2024 Ten	nessee 1	Titans	;																Dec 1	@ Was																	
Date	Opp	W/L	P/S	Tot S	Solo A	sst	Sk ·	- Yds	QBP	TFL	Int-	Yds -	TD	PD I	FF F	R - ۱	ds S	SpT	Dec 8	Jax																	
Sept 8	@ Chi	L	р	0	0	0	0.0	0.0	0	0	0	0	0	0	0	0	0	0	Dec 15	Cin																	
Sept 15	NYJ	L	ΙÀ																Dec 22	@ Ind																	
Sept 22	GB	L	IA																Dec 29	@ Jax																	
Sept 30	@ Mia	W	IA																Jan 4/5	Hou																	
Oct 13	Ind	L	IA																Totals		2-8	6/0	0	0	0	0.0	0.0	0	0	0	0	0	0	0	0	0	2
Oct 20	@ Buf	L	р	0	0	0	0.0	0.0	0	0	0	0	0	0	0	0	0	0																			
Oct 27	@ Det	L	p	0	0	0	0.0	0.0	0	0	0	0	0	0	0	0	0	0																			
Nov 3	NE	W	p	0	0	0	0.0	0.0	0	0	0	0	0	0	0	0	0	1																			
Nov 10	@ LAC	L	p p	0	0	0	0.0	0.0	0	0	0	0	0	0	0	0	0	0																			
Nov 17	Min	L	p p	0	0	0	0.0	0.0	0	0	0	0	0	0	0	0	0	1																			
Nov 24	@ Hou																																				

REGU	LAR SEASON			TAC	KLES						INT	ERCE	PTIOI	NS		FUN	IBLE:	S	
Year	Team	GP	GS	Tot	Solo	Asst	Sk	Yds	QBP	TFL	No	Yds	Lg	TD	PD	FF	FR	Yds	SpT
2024	Tennessee	6	0	0	0	0	0.0	0.0	0	0	0	0	0	0	0	0	0	0	2
NFL T	otals	6	0	0	0	0	0.0	0.0	0	0	0	0	0	0	0	0	0	0	2
Single	-Game Highs								Add	litiona	l Care	er Sta	atistic	<u>:S</u>					
Tackle	s -								Spe	cial Te	ams I	Fumble	e Rec	overv	- 1 (2	024)			
	Teams Tackles	- 1 <i>(</i>	Twice	last	vs Mi	nnesot	a 11/	17/24)						,	- (-	,			

## **24 JULIUS WOOD**

DEFENSIVE BACK • 6'1" • 193 LBS

COLLEGE: EAST CAROLINA • ACQUIRED: WAIVERS (DAL) - 2024
NFL EXPERIENCE: ROOKIE • HOMETOWN: COLUMBUS, OHIO
GAMES PLAYED/GAMES STARTED: 7/0 (PLAYOFFS: 0/0)



**PRO:** The Titans acquired Julius Wood off waivers from the Dallas Cowboys before the start of the 2024 regular season to bolster the depth in the secondary and on special teams units. The 6-foot-1-inch, 193-pound defensive back entered the NFL as an undrafted free agent with the Cowboys in 2024. The East Carolina product was a two-year starter for the Pirates and earned first-team All-AAC honors in his final collegiate campaign.

#### **TITANS TIDBITS:**

 Wood is familiar with his new professional surroundings having trained at X3 Performance and Physical Therapy in Nashville during the 2024 pre-draft process.

#### **CAREER TRANSACTIONS:**

- The Columbus, Ohio, native was originally signed by the Dallas Cowboys as a rookie free agent on May 9, 2024.
- · Waived by the Cowboys on Aug. 27, 2024.
- Claimed off waivers by the Titans on Aug. 28, 2024.

#### **SEASON RECAPS:**

2024 (7/0 - Tennessee): Made his NFL debut at Chicago (9/8/24).

- At Chicago (9/8), saw action as a reserve on special teams in his first career NFL contest.
- Against N.Y. Jets (9/15), was inactive.
- Against Green Bay (9/22), was inactive.
- At Miami (9/30), was inactive.
- Against Indianapolis (10/13), played as a reserve on special teams coverage units.
- At Buffalo (10/20), saw action as a reserve on special teams.
- At Detroit (10/27), played as a reserve on special teams.
- Against New England (11/3), saw action as a reserve on special teams.
- At L.A. Chargers (11/10), played as a reserve on special teams.
- Against Minnesota (11/17), saw action as a reserve on special teams.

#### COLLEGE:

- Attended East Carolina for three seasons (2021-23), appearing in 37 career games with 24 starts. Compiled 189 tackles leading the team in two straight seasons with 5.5 tackles for loss, four interceptions, three forced fumbles and eight passes defensed.
- As a super senior (2023), named team co-captain and earned first-team All-AAC honors after starting all 12 games and leading the team with 86 tackles, a team-high two interceptions, three tackles for loss and a pass breakup.

- As a senior (2022), saw action in 13 games with 12 starts and recorded a team-high and career-best 87 tackles to go along with 1.5 tackles for loss, two interceptions, four pass breakups and three forced fumbles.
- As a junior (2021), appeared in all 12 games, registering 16 tackles and three pass breakups.
- As a sophomore (2020), saw time in three games and recorded 19 tackles.
- As a freshman (2019), began his collegiate career at Blinn College, playing in nine games and recording 36 tackles, 1.5 tackles for loss and two fumble recoveries.
- Earned his degree in communication in December 2023 from East Carolina.

#### PERSONAL:

- Attended Walnut Ridge (Columbus, Ohio) High School and recorded 90 tackles, 18 tackles for loss and 5.5 sacks as a senior on defense. Added 19 catches for 275 yards and seven touchdowns on offense.
- Follow Wood on X and on Instagram at @4thqtrwood.
- Born Julius Wood on May 2, 2001 in Columbus, Ohio.

#### JULIUS WOOD'S GAME-BY-GAME 2024 Tennessee Titans Dec 1 @ Was W/L P/S Tot Solo Asst Sk - Yds QBP TFL Int - Yds - TD PD FF FR - Yds SpT Opp Dec 8 Jax @ Chi L 0 0.0 0.0 0 0 0 0 0 0 0 0 Sept 8 Dec 15 Cin Sept 15 NYJ @ Ind Dec 22 Sept 22 GB @ .lax Dec 29 Sept 30 @ Mia W Jan 4/5 0 0 0 00 00 Oct 13 Ind 0 0 2-8 7/0 0 0 0 0.0 0.0 Oct 20 @ Buf 0 0.0 0.0 0 0 0 Oct 27 @ Det 0.0 0.0 Nov 3 NE 0 0.0 0.0 0 0 @ LAC L 0 0 0 0 Nov 10 0 0.0 0.0 0 р 0 Nov 17 Min 0 0 0 0.0 0 0 Nov 24 @ Hou

					JUL		WU	יעט	э иг	L 9	AIR	911C	<b>3</b>						
REGU	LAR SEASON	i		TAC	KLES						INT	ERCE	PTIOI	NS		FUN	/BLES	3	
Year	Team	GP	GS	Tot	Solo	Asst	Sk	Yds	QBP	TFL	No	Yds	Lg	TD	PD	FF	FR	Yds	SpT
2024	Tennessee	7	0	0	0	0	0.0	0.0	0	0	0	0	Ō	0	0	0	0	0	0
NFL To	otals	7	0	0	0	0	0.0	0.0	0	0	0	0	0	0	0	0	0	0	0

### Single-Game Highs Tackles -

Special Teams Tackles -

## 35 DARYL WORLEY

CORNERBACK • 6'1" • 210 LBS

COLLEGE: WEST VIRGINIA • ACQUIRED: FREE AGENT - 2024
NFL EXPERIENCE (NFL/TITANS): 7/1 • HOMETOWN: PHILADELPHIA, PA.
GAMES PLAYED/GAMES STARTED: 92/57 (PLAYOFFS: 2/1)



**PRO:** The Titans signed cornerback Daryl Worley to the team's practice squad to add depth to the defensive back room after multiple injuries plagued the team. The 6-foot-1-inch, 210-pounder was originally drafted by the Carolina Panthers in the 2016 NFL Draft. He has appeared in 90 games with seven different teams over seven seasons. Prior to his arrival in Tennessee, the West Virginia product tallied 284 tackles, two sacks, five interceptions, 11 tackles for loss, one fumble recovery, 40 passes defensed and eight special teams tackles.

#### **CAREER HIGHLIGHTS:**

- In 2019, Worley started in all 15 games he appeared in with the Raiders, tallying 58 tackles, a tackle for loss, an interception and eight passes defensed.
- As a rookie in 2016, Worley appeared in 16 games with the Carolina Panthers and posted a career-high 87 tackles, a sack, two tackles for loss, an interception and nine passes defensed. His 87 tackles ranked third among all rookies in the league.

#### TITANS TIDBITS:

• Worley and his wife connected through a X hash tag for West Virginia University, in which they realized they were from the same area and planning to attend the same college. They began dating their freshman year at West Virginia.

#### **CAREER TRANSACTIONS:**

- The Philadelphia, Pa., native was selected by the Carolina Panthers in the third round (77th overall) of the 2016 NFL Draft.
- Traded by the Panthers to the Philadelphia Eagles in exchange for wide receiver Torrey Smith on March 14, 2018.
- Released by the Eagles on April 15, 2018.
- Signed by Oakland Raiders as a free agent on April 23, 2018.
- Signed with the Dallas Cowboys as an unrestricted free agent on April 29, 2020.
- Released by the Cowboys on Oct. 28, 2020.
- Signed by the Buffalo Bills' to their practice squad on Nov. 3, 2020.
- Elevated from the Bills' practice squad to the active roster (COVID-19 replacement) on Nov. 15, 2020.
- Signed by the Las Vegas Raiders to their active roster off the Bills' practice squad on Dec. 9, 2020.
- Signed by the Arizona Cardinals as an unrestricted free agent on July 26, 2021.
- Released by the Cardinals on Aug. 31, 2021.
- Signed by the Detroit Lions' to their practice squad on Sept. 15, 2021.
- Signed by the Lions to the active roster from the team's practice squad on Sept. 22, 2021.
- Released by the Lions on Oct. 26, 2021 and signed to the team's practice squad one day later.
- Released by the Lions on Nov. 4, 2021.
- Signed by the Baltimore Ravens' to their practice squad on Dec. 21, 2021.
- Elevated from the Ravens' practice squad to the active roster (COVID-19 replacement) on Dec. 26, 2021.
- Signed by the Ravens as a free agent on Aug. 8, 2022.
- Released by the Ravens on Aug. 30, 2022 and signed to the team's practice squad a day later.
- Signed by the Ravens to the active roster from their practice squad on Sept. 18, 2022.
- Released by the Ravens on Sept. 27, 2022 and signed to the team's practice squad a day later.
- Signed by the Ravens to the active roster from their practice squad on

Oct. 8, 2022.

- Released by the Ravens on Oct. 11, 2022 and signed to the team's practice squad a day later.
- Signed by the Ravens to the active roster from their practice squad on Oct. 22, 2022.
- Released by the Ravens on Oct. 24, 2022 and signed to the team's practice squad a day later.
- Signed by the Ravens to the active roster from their practice squad on Oct. 27, 2022.
- Released by the Ravens on Nov. 1, 2022 and signed to the team's practice squad a day later.
- Elevated from the Ravens' practice squad to the active roster Nov. 20, 2022.
- Signed by the Ravens to the active roster from their practice squad on Nov. 26, 2022.
- Released by the Ravens on Aug. 30, 2023 and signed to the team's practice squad a day later.
- Elevated from the Ravens' practice squad to the active roster Sept.
   10, 2023.
- Signed by the Ravens to the active roster from their practice squad on Sept. 12, 2023.
- Released by the Ravens on Aug. 27, 2024.
- Signed by the Titans to the team's practice squad on Nov. 5, 2024.
- Activated from the practice squad to the active roster standard elevation on Nov. 9, 2024.
- Activated from the practice squad to the active roster standard elevation on Nov. 16, 2024.

#### **SEASON RECAPS:**

#### 2024 (2/0 - Tennessee):

- At L.A. Chargers (11/10), made his Titans debut as a reserve on special teams.
- Against Minnesota (11/17), played as a reserve at safety and tallied a tackle.
- **2023 (12/2, 0/0 Baltimore):** Played in 12 games with two starts and tallied nine tackles with a pass defensed. Also had three special teams tackles. Helped the Ravens defense become the first unit in NFL history to lead the league in scoring (16.5), sacks (60) and takeaways (31). Missed five games during the regular season and both playoff games while on injured reserve.
- Against Indianapolis (9/24), collected seven tackles on a season-high 76 defensive snaps.
- **2022 (8/1, 1/0 Baltimore):** Appeared in eight games with one start and recorded five tackles, a tackle for loss, two passes defensed and three special teams tackles. Appeared in the playoff game. Missed four games while on injured reserve. Was inactive for one contest. Spent four games on the Ravens' practice squad.
- At Cincinnati (1/8), registered five tackles, including a tackle for loss and two passes defensed which marked his first game with multiple passes defensed since 2019.
- **2021 (3/0 Detroit; 1/0 Baltimore):** Played in three games with Lions and tallied two tackles before being released. Signed with the Ravens' practice squad where he appeared in one game and tallied five tackles.
- Against Cincinnati (12/16), recorded five tackles as a member of the Rayens

2020 (7/4 - Dallas; 1/0 - Buffalo; 2/1 - Las Vegas; ): Began the season

in Dallas where he appeared in seven games with four starts. Then appeared in one game with Buffalo before ending the season in Las Vegas where he appeared in two games with one start. Totaled 22 tackles and three passes defensed.

- Against Cleveland (10/4), posted five tackles in a start with the Cowboys.
- Against L.A. Chargers (12/17), notched a season-high seven tackles and a pass defensed as a Raider.

**2019** (15/15 - Oakland): Started 15 games and tallied 58 tackles, a tackle for loss, an interception, a fumble recovery and eight passes defensed. Was inactive for one contest.

- Against Kansas City (9/15), had seven tackles and a fumble recovery, marking the first fumble recovery of his career.
- At Indianapolis (9/29), notched two tackles and a career-high three passes defensed.
- At Green Bay (10/20), registered seven tackles, including a tackle for loss.
- Against Detroit (11/3), tallied three tackles and an interception. Intercepted a Matthew Stafford pass in the end zone to prevent the Lions from capitalizing on a prime scoring opportunity.
- Against Cincinnati (11/17), posted two tackles and two passes defensed in the victory, helping the Raiders win their third game in a row for the first time since 2016.
- Against Tennessee (12/8), recorded a season-high eight tackles with a pass defensed.

**2018 (10/9 - Oakland):** Appeared in 10 games with nine starts and tallied 33 tackles, three tackle for loss, an interception and seven passes defensed. Was suspended for the first four games of the season. Was placed on injured reserve and missed the final contest of the season.

- At L.A. Chargers (10/7), registered a season-high eight tackles, including a tackle for loss in his season debut.
- Against Seattle (10/14), posted five tackles, including a tackle for loss, two passes defensed and his first interception of the season. The interception occurred at Oakland's one-yard line, halting a prime scoring opportunity.
- Against L.A. Chargers (11/11), tallied three tackles and his secondconsecutive game with multiple passes defensed (two) after registering two the week prior. His two passes defensed led the team, while each of them squandered a Chargers' third-down conversion opportunity.

**2017 (15/14, 1/1 - Carolina):** Appeared in 15 games with 14 starts and posted 63 tackles, a sack, four tackles for loss and career-highs with two interceptions and 10 passes defensed. Added six tackles and a pass defensed in one postseason contest. Was inactive for one game.

- At San Francisco (9/10), tallied four tackles and two passes defensed. Part of a defense that allowed just three points in the victory.
- Against New Orleans (9/24), recorded seven tackles, including a tackle
- for loss.

   At New Orleans (12/3), posted three tackles and two passes defensed.
- Against Minnesota (12/10), notched a season-high nine tackles and an interception which led to a Panthers' touchdown.
- Against Green Bay (12/17), tallied seven tackles and an interception in the win. Marked his second consecutive week with an interception.
- Against Tampa Bay (12/24), registered five tackles and a sack. His first sack of the season forced a third-and-long and ultimately a missed field goal.
- At Atlanta (12/31), recorded seven tackles, including a single-game high two tackles for loss.
- At New Orleans (1/7), posted six tackles and a pass defensed in the wild card matchup.

**2016 (16/11 - Carolina ):** Appeared in all 16 games with 11 starts in his rookie season. Posted 87 tackles, a sack, two tackles for loss, an interception and nine passes defensed.

- At Denver (9/8), made his NFL debut.
- Against San Francisco (9/18), debuted on defense in his second career appearance, recording five tackles and a pass defensed.
- Against Arizona (10/30), tallied 11 tackles, his first career sack and a pass defensed. Contributed to a defense that tallied eight sacks, marking the then-second most in franchise history.
- At Oakland (11/27), recorded a team- and career-high 12 tackles including a tackle for loss and two passes defensed. His 12 tackles also marked a single-game season high among rookie defensive backs.

• Against L.A. Chargers (12/11), posted a team-leading 10 tackles, two passes defensed and his first career interception which he returned 22 yards. Contributed to a defense that recorded a season-high five takeaways.

#### COLLEGE:

- Spent three seasons (2013-15) at West Virginia where he played in 34 games with 27 starts and recorded 146 tackles, 10 interceptions, 21 passes defensed, two forced fumbles and a fumble recovery. Earned All-Big 12 Conference honors in 2015. Ranked among the Mountaineers' team leaders in interceptions and passes defensed in all three seasons.
- As a junior (2015), played in 12 games with 11 starts, finishing seventh in the nation with a team- and single-season high six interceptions, while also leading the conference with 12 passes defensed. Added 49 tackles, two forced fumbles and a fumble recovery.
- As sophomore (2014), started all 11 games and posted a career-high 52 tackles. Had three interceptions and four passes defensed en route to being named honorable mention All-Big 12. His three interceptions tied for the team lead.
- As a freshman (2013), played in 11 games with five starts and tallied 45 tackles, an interception and five passes defensed. His five passes defensed were the second most on the team.
- · Majored in media at West Virginia.

#### PERSONAL:

- Prepped at William Penn Charter (Philadelphia, Pa.) High School where he played defensive back and wide receiver.
- Earned two first-team nominations as a wide receiver and one first-team honor as a defensive back. Was rated as Southeastern Pennsylvania's top cornerback by the The Philadelphia Inquirer coming out of high school.
- Married his wife, Sierra Simmons, during a backyard pandemic wedding in 2020. They have two daughters, Karsyn and Kamryn and one son, Kaiden, together.
- Follow Worley on X at @worleysworld20 and on Instagram at @dworley7
- Born Daryl Worley on Feb. 22, 1995 in Philadelphia, Pa.

024 Tennessee Titans 0ate Opp W/L P		Tot S															
lov 10 @ LAC L p	P/S	Tot So															
	_		olo As	sst	Sk	- Yds	QBP	TFL	Int	- Yd	s -T	DΡ	D I	FF	FR-	Yds	SpT
	р	0	0	0	0.0	0.0	0	0	0		0	0	0	0	0	0	0
lov 17 Min L p	p	1	1	0	0.0	0.0	0	0	0		0	0	0	0	0	0	0
lov 24 @ Hou																	
Dec 1 @ Was																	
Dec 8 Jax																	
Dec 15 Cin																	
0ec 22 @ Ind																	
ec 29 @ Jax																	
an 4/5 Hou																	
otals 0-2 2	2/0	1	1	0	0.0	0.0	0	0	0		0	0	0	0	0	0	0

					DAR	YL V	VOR	LEY	'S N	FL S	TAT	ISTI	CS						
REGUI	LAR SEASON			TAC	KLES						INT	ERCE	PTIOI	NS		FUN	/BLES	3	
Year	Team	GP	GS	Tot	Solo	Asst	Sk	Yds	QBP	TFL	No	Yds	Lg	TD	PD	FF	FR	Yds	SpT
2016	Carolina	16	11	87	62	25	1.0	7.0	2	2	1	22	22	0	9	0	0	0	1
2017	Carolina	15	14	63	49	14	1.0	2.0	1	4	2	0	0	0	10	0	0	0	1
2018	Oakland	10	9	33	30	3	0.0	0.0	0	3	1	16	16	0	7	0	0	0	0
2019	Oakland	15	15	58	51	7	0.0	0.0	1	1	1	0	0	0	8	0	1	6	0
2020	LV/DAL/BUF	10	5	22	17	5	0.0	0.0	0	0	0	0	0	0	3	0	0	0	0
2021	DET/BAL	4	0	7	5	2	0.0	0.0	1	0	0	0	0	0	0	0	0	0	0
2022	Baltimore	8	1	5	4	1	0.0	0.0	0	1	0	0	0	0	2	0	0	0	3
2023	Baltimore	12	2	9	6	3	0.0	0.0	0	0	0	0	0	0	1	0	0	0	3
2024	Tennessee	2	0	1	1	0	0.0	0.0	0	0	0	0	0	0	0	0	0	0	0
NFL To	otals	92	57	285	225	60	2.0	9.0	5	11	5	38	22	0	40	0	1	6	8
PLAYO	OFFS			TAC	KLES						INT	ERCE	OITS	NS		FUN	<b>IBLES</b>	3	
Year	Team	GP	GS	Tot	Solo	Asst	Sk	Yds	QBP	TFL	No	Yds	Lg	TD	PD	FF	FR	Yds	SpT
2017	Carolina	1	1	6	6	0	0.0	0.0	0	0	0	0	0	0	1	0	0	0	0
2022	Baltimore	1	0	0	0	0	0.0	0.0	0	0	0	0	0	0	0	0	0	0	0
NFL To	otals	2	1	6	6	0	0.0	0.0	0	0	0	0	0	0	1	0	0	0	0

Single-Game Highs
Tackles - 12 at Oakland (11/27/16)
Interceptions - 1 (Five times, last vs. Detroit 11/3/19)

Passes Defensed - 3 at Indianapolis (9/29/19) Sacks - 1 (Twice, last vs. Tampa Bay 12/24/17) Fumble Recovery - 1 vs. Kansas City (9/15/19)

### Playoff Single-Game Highs

Tackles - 6 at New Orleans (1/7/18)
Passes Defensed - 1 at New Orleans (1/7/18)



### **TEAM OFFENSIVE TOTALS**

OLTSOON	<b>D</b> 4.1	5115	0111	0.5	5511		n.n	1437	1/0		
CATEGORY	BAL	BUF	CIN	CLE	DEN	HOU	IND	JAX	KC	LAC	LV
GAMES (W-L-T)	7-4-0	9-2-0	4-7-0	2-8-0	6-5-0	6-4-0	5-6-0	2-9-0	9-1-0	7-3-0	2-8-0
FIRST DOWNS	255	229	228	173	194	195	198	184	217	175	178
Rushing	95	88	53	54	79	56	76	63	71	63	38
Passing	137	117	155	104	104	125	108	109	133	98	124
Penalty	23	24	20	15	11	14	14	12	13	14	16
YDS GAINED (tot)	4731	3798	3897	2913	3437	3381	3528	3199	3379	3266	2850
Avg per Game	430.1	345.3	354.3	291.3	312.5	338.1	320.7	290.8	337.9	326.6	285.0
RUSHING (net)	1950	1311	1007	885	1276	1194	1304	1118	1114	1216	752
Avg per Game	177.3	119.2	91.6	88.5	116.0	119.4	118.6	101.6	111.4	121.6	75.2
Rushes	338	307	249	224	295	284	292	246	289	291	215
Yards per Rush	5.8	4.3	4.0	4.0	4.3	4.2	4.5	4.5	3.9	4.2	3.5
PASSING (net)	2781	2487	2890	2028	2161	2187	2224	2081	2265	2050	2098
Avg per Game	252.8	226.1	262.7	202.8	196.5	218.7	202.2	189.2	226.5	205.0	209.8
Attempts	322	342	408	386	360	344	334	334	344	279	362
Completions	216	219	274	237	237	215	193	205	239	178	241
Completion Pct	67.1%	64.0%	67.2%	61.4%	65.8%	62.5%	57.8%	61.4%	69.5%	63.8%	66.6%
Yards Gained	2877	2548	3028	2277	2308	2463	2421	2281	2404	2210	2312
Sacked	15	13	26	46	18	35	24	24	22	26	33
Yards Lost	96	61	138	249	147	276	197	200	139	160	214
Had Intercepted	3	5	4	8	6	6	12	9	11	1	11
Yards Opp Ret	38	86	62	93	35	44	88	31	130	0	137
Opp TDs on Int	0	0	1	0	0	0	1	0	0	0	1
PUNTS	35	37	39	55	51	47	46	44	30	51	38
Avg Yards	47.3	47.6	50.3	51.4	46.7	46.0	49.7	51.6	50.2	47.7	52.0
PUNT RETURNS	12	20	22	33	21	27	15	15	17	15	15
Avg Return	11.3	12.2	7.1	10.5	13.3	8.3	11.7	15.5	11.7	13.3	8.1
Returned for TD	0	0	0	0	0	0	0	1	0	0	0
KICKOFF RETURNS	24	11	22	24	12	14	14	19	11	8	10
Avg Return	24.9	27.3	27.6	22.5	28.1	29.1	30.0	26.2	25.0	28.8	27.5
Returned for TD	0	0	1	0	0	0	0	0	0	0	0
PENALTIES	92	68	52	74	73	72	60	63	51	53	60
Yards Penalized	763	517	414	550	631	604	427	445	445	411	466
FUMBLES BY	12	8	14	9	11	8	13	13	5	12	11
Fumbles Lost	6	2	6	4	7	5	6	7	3	4	9
Opp Fumbles	10	16	9	11	10	11	15	5	11	7	5
Opp Fumbles Lost	4	8	5	5	5	5	9	3	3	4	0
POSS. TIME (avg)	30:17	30:04	29:24	31:08	29:16	32:57	26:40	25:53	32:19	30:42	28:49
TOUCHDOWNS	41	38	36	17	25	22	26	23	27	23	19
Rushing	15	18	8	3	8	10	11	10	11	10	7
Passing	25	18	27	12	15	12	14	11	15	13	11
Returns	1	2	1	2	2		14	2	13	0	1
EXTRA POINT KICKS						0					
	38/39	33/37	32/33	10/12	24/24	20/20	23/23	19/19	24/25	19/22	15/15
2-PT CONVERSIONS	1/2	1/1	1/3	3/5	0/1	0/2	0/3	3/4	0/1	0/1	2/4
FIELD GOALS MADE/ATTEMPTED	16/22	19/22	15/21	14/20	19/22	24/29	19/22	15/16	18/20	21/23	18/20
POINTS SCORED	334	320	297	162	235	224	236	208	240	220	187

#### **TEAM DEFENSIVE TOTALS**

CATEGORY	BAL	BUF	CIN	CLE	DEN	HOU	IND	JAX	KC	LAC	LV
POINTS ALLOWED	271	214	296	248	183	226	250	316	191	145	285
OPP FIRST DOWNS	233	216	238	175	198	169	229	262	179	175	197
Rushing	43	64	94	66	55	59	87	83	55	59	61
Passing	163	135	126	99	115	92	126	156	107	99	118
Penalty	27	17	18	10	28	18	16	23	17	17	18
OPP YARDS GAINED (tot)	3982	3620	3910	3427	3183	2880	4120	4551	2975	3171	3278
Avg per Game	362.0	329.1	355.5	342.7	289.4	288.0	374.6	413.7	297.5	317.1	327.8
OPP RUSHING (net)	852	1310	1428	1317	1085	1133	1574	1490	853	1105	1251
Avg per Game	77.5	119.1	129.8	131.7	98.6	113.3	143.1	135.5	85.3	110.5	125.1
Rushes	250	270	328	274	286	249	354	344	236	235	284
Yards per Rush	3.4	4.9	4.4	4.8	3.8	4.6	4.5	4.3	3.6	4.7	4.4
OPP PASSING (net)	3130	2310	2482	2110	2098	1747	2546	3061	2122	2066	2027
Avg per Game	284.6	210.0	225.6	211.0	190.7	174.7	231.5	278.3	212.2	206.6	202.7
Pass Attempts	434	373	370	293	360	307	357	375	330	340	316
Pass Completions	284	257	237	180	239	167	248	266	218	214	217
Completion Pct	65.4%	68.9%	64.1%	61.4%	66.4%	54.4%	69.5%	70.9%	66.1%	62.9%	68.7%
Yards Gained	3351	2495	2597	2283	2321	1956	2719	3192	2220	2239	2192
Sacked	35	27	19	28	39	29	25	21	19	34	19
Yards Lost	221	185	115	173	223	209	173	131	98	173	165
INTERCEPTED BY	7	13	6	2	8	13	8	5	6	9	5
Yards Returned	1	119	117	0	201	94	49	38	52	83	92
Returned for TD	0	2	0	0	1	0	0	0	0	0	1
OPP PUNT RETURNS	16	15	19	25	20	15	18	18	14	21	15
Avg Return	7.2	8.6	8.5	15.9	8.4	4.9	10.8	9.4	11.7	9.5	12.1
Returned for TD	0	0	0	1	0	0	0	0	0	0	0
OPP KICKOFF RETURNS	16	11	11	19	16	21	7	5	10	16	18
Avg Return	26.6	31.7	26.2	28.6	24.4	26.3	29.0	29.8	29.3	28.5	23.9
Returned for TD	0	1	0	1	0	0	0	0	0	0	0
OPP TOUCHDOWNS	29	24	36	30	18	27	27	37	22	15	32
Rushing	7	6	15	14	6	6	10	14	8	3	11
Passing	22	16	19	14	12	21	16	23	14	12	18
Returns	0	2	2	2	0	0	1	0	0	0	3

### **TEAM OFFENSIVE TOTALS**

CATEGORY	MIA	NE	NYJ	PIT	TEN	ARI	ATL	CAR	CHI	DAL	DET
GAMES (W-L-T)	4-6-0	3-8-0	3-8-0	8-2-0	2-8-0	6-4-0	6-5-0	3-7-0	4-6-0	3-6-0	9-1-0
FIRST DOWNS	194	189	193	190	181	201	220	157	183	168	228
Rushing	64	64	50	76	67	86	70	57	66	47	88
Passing	111	104	124	88	95	99	132	88	97	102	125
Penalty	19	21	19	26	19	16	18	12	20	19	15
YDS GAINED (tot)	3190	3093	3238	3240	2954	3464	3977	2807	2890	2835	3947
Avg per Game	319.0	281.2	294.4	324.0	295.4	346.4	361.6	280.7	289.0	315.0	394.7
RUSHING (net)	1220	1268	959	1367	1170	1494	1297	1100	1152	753	1522
Avg per Game	122.0	115.3	87.2	136.7	117.0	149.4	117.9	110.0	115.2	83.7	152.2
Rushes	292	290	235	343	268	285	290	239	278	197	323
Yards per Rush	4.2	4.4	4.1	4.0	4.4	5.2	4.5	4.6	4.1	3.8	4.7
PASSING (net)	1970	1825	2279	1873	1784	1970	2680	1707	1738	2082	2425
Avg per Game	197.0	165.9	207.2	187.3	178.4	197.0	243.6	170.7	173.8	231.3	242.5
Attempts	317	349	388	283	307	276	366	315	325	355	282
Completions	216	221	247	180	194	191	248	198	201	224	206
Completion Pct	68.1%	63.3%	63.7%	63.6%	63.2%	69.2%	67.8%	62.9%	61.9%	63.1%	73.1%
Yards Gained	2160	2064	2478	2067	1975	2058	2845	1809	2016	2211	2581
Sacked	25	35	26	28	33	15	24	18	41	24	19
Yards Lost	190	239	199	194	191	88	165	102	278	129	156
Had Intercepted	5	7	7	3	12	3	9	12	5	10	9
Yards Opp Ret	80	101	104	0	128	34	128	197	36	112	33
Opp TDs on Int	1	1	1	0	2	0	0	1	0	0	0
PUNTS	31	52	47	41	50	30	33	47	47	30	31
Avg Yards	45.1	50.3	48.7	47.3	48.6	49.1	47.9	45.9	47.6	49.9	51.5
PUNT RETURNS	15	20	25	21	24	9	13	15	15	9	25
Avg Return	10.6	15.6	9.2	11.4	8.5	11.8	9.9	9.1	10.2	16.2	14.4
Returned for TD	0	0	0	1	0	0	0	0	0	1	1
KICKOFF RETURNS	10	14	17	12	20	19	21	32	15	21	8
Avg Return	27.8	24.7	25.8	22.0	26.3	29.0	25.7	24.8	28.3	32.0	34.9
Returned for TD	0	0	0	0	0	1	0	0	0	0	0
PENALTIES	64	71	77	64	82	46	65	72	63	67	63
Yards Penalized	550	555	689	486	630	417	551	600	448	486	606
FUMBLES BY	16	18	13	10	15	15	15	10	8	16	7
Fumbles Lost	6	7	4	5	6	8	4	4	3	8	1
Opp Fumbles	9	16	13	16	11	12	12	8	14	10	12
Opp Fumbles Lost	3	4	6	8	4	6	3	6	8	3	5
POSS. TIME (avg)	31:24	29:20	29:04	32:37	31:43	28:22	28:37	27:23	30:44	27:43	31:00
TOUCHDOWNS	18	18	24	21	18	26	27	19	22	16	42
Rushing	8	7	6	9	6	12	8	8	11	3	18
Passing	10	11	18	11	12	12	17	11	9	12	22
Returns	0	0	0	1	0	2	2	0	2	1	2
EXTRA POINT KICKS	16/16	15/16	19/20	20/20	18/18	23/23	23/23	17/17	16/17	13/13	39/40
2-PT CONVERSIONS	0/2	1/2	1/4	0/1	0/0	2/3	1/3	0/2	2/5	1/3	0/1
FIELD GOALS MADE/ATTEMPTED	19/23	19/22	13/19	29/30	14/15	17/18	19/26	12/13	14/17	22/24	15/15
POINTS SCORED	181	182	204	233	170	238	244	167	194	177	336

#### **TEAM DEFENSIVE TOTALS**

CATEGORY	MIA	NE	NYJ	PIT	TEN	ARI	ATL	CAR	СНІ	DAL	DET
POINTS ALLOWED	221	248	242	162	263	220	274	310	187	259	177
OPP FIRST DOWNS	186	220	215	170	178	213	230	234	174	183	196
Rushing	62	77	88	58	62	77	90	94	68	84	50
Passing	108	122	99	100	88	122	129	119	96	87	117
Penalty	16	21	28	12	28	14	11	21	10	12	29
OPP YARDS GAINED (tot)	3080	3797	3355	3055	2780	3460	3928	3869	3277	3266	3275
Avg per Game	308.0	345.2	305.0	305.5	278.0	346.0	357.1	386.9	327.7	362.9	327.5
OPP RUSHING (net)	1090	1412	1431	908	1134	1275	1399	1601	1303	1369	948
Avg per Game	109.0	128.4	130.1	90.8	113.4	127.5	127.2	160.1	130.3	152.1	94.8
Rushes	250	319	345	224	277	284	316	349	272	293	221
Yards per Rush	4.4	4.4	4.2	4.1	4.1	4.5	4.4	4.6	4.8	4.7	4.3
OPP PASSING (net)	1990	2385	1924	2147	1646	2185	2529	2268	1974	1897	2327
Avg per Game	199.0	216.8	174.9	214.7	164.6	218.5	229.9	226.8	197.4	210.8	232.7
Pass Attempts	317	336	309	337	281	323	377	307	288	243	368
Pass Completions	204	220	187	206	180	221	270	211	180	163	233
Completion Pct	64.4%	65.5%	60.5%	61.1%	64.1%	68.4%	71.6%	68.7%	62.5%	67.1%	63.3%
Yards Gained	2106	2527	2169	2317	1789	2333	2592	2339	2137	2048	2496
Sacked	17	25	34	24	20	24	10	12	25	23	25
Yards Lost	116	142	245	170	143	148	63	71	163	151	169
INTERCEPTED BY	6	4	2	11	3	5	7	5	9	5	14
Yards Returned	14	37	0	142	49	10	93	38	87	9	116
Returned for TD	0	0	0	0	0	0	1	0	1	0	1
OPP PUNT RETURNS	10	25	22	16	31	14	19	17	23	15	13
Avg Return	11.9	14.3	8.8	4.5	17.9	11.4	13.6	8.9	12.1	13.3	6.9
Returned for TD	0	1	0	0	1	0	0	0	0	0	0
OPP KICKOFF RETURNS	12	12	14	22	9	6	22	21	20	24	14
Avg Return	23.7	25.9	23.6	27.7	37.9	36.8	27.4	24.4	29.0	25.5	32.9
Returned for TD	0	0	0	0	0	0	0	0	0	0	0
OPP TOUCHDOWNS	21	28	25	17	30	22	28	36	18	30	17
Rushing	10	10	16	8	11	10	6	17	11	15	9
Passing	10	16	8	9	15	11	21	18	7	15	7
Returns	1	2	1	0	4	1	1	1	0	0	1

### **TEAM OFFENSIVE TOTALS**

CATEGORY	GB	LAR	MIN	NO	NYG	PHI	SEA	SF	ТВ	WAS	NFL/Avg
GAMES (W-L-T)	7-3-0	5-5-0	8-2-0	4-7-0	2-8-0	8-2-0	5-5-0	5-5-0	4-6-0	7-4-0	
FIRST DOWNS	203	206	206	204	193	214	211	218	221	239	201.4
Rushing	77	65	64	83	73	102	52	76	69	95	69.6
Passing	106	118	116	104	106	99	138	121	131	121	113.7
Penalty	20	23	26	17	14	13	21	21	21	23	18.1
YDS GAINED (tot)	3881	3360	3410	3821	3097	3799	3524	3992	3615	4034	3454.6
Avg per Game	388.1	336.0	341.0	347.4	309.7	379.9	352.4	399.2	361.5	366.7	335.0
RUSHING (net)	1499	954	1164	1438	1199	1813	915	1478	1253	1628	1242.8
Avg per Game	149.9	95.4	116.4	130.7	119.9	181.3	91.5	147.8	125.3	148.0	120.5
Rushes	305	249	293	312	272	364	224	297	253	343	280.7
Yards per Rush	4.9	3.8	4.0	4.6	4.4	5.0	4.1	5.0	5.0	4.8	4.4
PASSING (net)	2382	2406	2246	2383	1898	1986	2609	2514	2362	2406	2211.8
Avg per Game	238.2	240.6	224.6	216.6	189.8	198.6	260.9	251.4	236.2	218.7	214.5
Attempts	296	350	295	343	350	266	375	306	344	320	332.0
Completions	189	232	201	220	219	183	259	202	243	221	217.2
Completion Pct	63.9%	66.3%	68.1%	64.1%	62.6%	68.8%	69.1%	66.0%	70.6%	69.1%	65.4%
Yards Gained	2461	2557	2433	2511	2076	2202	2816	2613	2505	2541	2378.4
Sacked	13	21	29	23	30	29	32	21	24	24	25.5
Yards Lost	79	151	187	128	178	216	207	99	143	135	166.6
Had Intercepted	11	7	10	7	7	5	11	8	9	3	7.4
Yards Opp Ret	128	68	62	47	43	57	163	20	88	0	74.2
Opp TDs on Int	2	0	0	1	1	0	1	0	0	0	0.4
PUNTS	32	38	35	47	46	33	42	26	33	30	39.8
Avg Yards	47.7	43.0	45.6	44.2	46.7	49.2	49.4	43.0	43.9	47.4	48.0
PUNT RETURNS	14	11	15	19	19	16	13	16	11	13	17.2
Avg Return	8.0	8.7	6.5	14.0	6.0	10.9	7.4	8.3	9.0	10.9	10.6
Returned for TD	0	0	0	1	0	0	0	0	0	0	0.2
KICKOFF RETURNS	9	13	6	24	27	18	23	14	16	18	16.4
Avg Return	27.3	25.1	24.5	26.8	25.4	26.2	30.1	24.4	28.4	30.1	26.9
Returned for TD	0	0	0	0	0	0	1	0	0	0	0.1
PENALTIES	70	57	66	71	54	62	78	60	61	63	65.4
Yards Penalized	510	490	506	687	413	476	591	495	465	477	525.0
FUMBLES BY	9	9	12	10	15	11	13	13	13	11	11.7
Fumbles Lost	3	4	7	6	7	6	5	5	3	2	5.1
Opp Fumbles	14	12	11	12	10	15	13	17	17	11	11.7
Opp Fumbles Lost	9	5	5	3	7	6	3	5	7	6	5.1
POSS. TIME (avg)	30:41	28:51	31:24	29:17	31:40	32:32	27:54	32:47	30:18	30:09	30:00
TOUCHDOWNS	28	24	27	30	16	31	27	25	33	32	25.7
Rushing	8	8	5	14	7	19	13	10	8	19	9.9
Passing	19	13	19	15	8	12	11	13	24	12	14.5
Returns	1	3	3	1	1	0	3	2	1	1	1.2
EXTRA POINT KICKS	24/24	19/21	25/26	26/28	9/10	25/26	24/25	22/23	29/30	28/28	96.5%
2-PT CONVERSIONS	2/4	0/2	0/1	0/2	0/6	2/5	0/2	0/2	1/3	2/3	31.3%
FIELD GOALS MADE/ATTEMPTED	18/24	16/20	19/21	18/19	17/21	14/19	14/17	26/30	16/17	28/32	85.0%
POINTS SCORED	250	213	244	262	156	259	230	250	279	308	232.5

### **TEAM DEFENSIVE TOTALS**

CATEGORY	GB	LAR	MIN	NO	NYG	PHI	SEA	SF	ТВ	WAS	NFL/Avg
POINTS ALLOWED	213	239	170	260	222	179	238	222	266	243	232.5
OPP FIRST DOWNS	198	204	175	227	175	167	205	180	223	221	201.4
Rushing	76	73	33	79	72	58	77	61	70	92	69.6
Passing	108	111	126	127	91	96	107	106	133	111	113.7
Penalty	14	20	16	21	12	13	21	13	20	18	18.1
OPP YARDS GAINED (tot)	3271	3506	3095	4299	3313	2731	3495	3022	3893	3683	3454.6
Avg per Game	327.1	350.6	309.5	390.8	331.3	273.1	349.5	302.2	389.3	334.8	335.0
OPP RUSHING (net)	1196	1273	744	1476	1471	999	1386	1050	1252	1655	1242.8
Avg per Game	119.6	127.3	74.4	134.2	147.1	99.9	138.6	105.0	125.2	150.5	120.5
Rushes	274	299	208	294	279	236	291	247	260	334	280.7
Yards per Rush	4.4	4.3	3.6	5.0	5.3	4.2	4.8	4.3	4.8	5.0	4.4
OPP PASSING (net)	2075	2233	2351	2823	1842	1732	2109	1972	2641	2028	2211.8
Avg per Game	207.5	223.3	235.1	256.6	184.2	173.2	210.9	197.2	264.1	184.4	214.5
Pass Attempts	313	299	369	390	275	317	324	321	376	298	332.0
Pass Completions	206	199	233	248	192	195	216	204	258	196	217.2
Completion Pct	65.8%	66.6%	63.1%	63.6%	69.8%	61.5%	66.7%	63.6%	68.6%	65.8%	65.4%
Yards Gained	2261	2454	2589	2980	2070	1923	2270	2101	2835	2207	2378.4
Sacked	25	27	35	25	36	28	23	26	28	29	25.5
Yards Lost	186	221	238	157	228	191	161	129	194	179	166.6
INTERCEPTED BY	10	10	16	12	1	7	7	11	5	4	7.4
Yards Returned	116	134	123	166	1	1	72	167	28	124	74.2
Returned for TD	1	2	2	0	0	0	0	1	0	1	0.4
OPP PUNT RETURNS	11	14	14	16	20	16	21	9	13	15	17.2
Avg Return	7.0	8.6	7.3	7.7	11.4	6.6	9.6	17.8	15.0	7.5	10.6
Returned for TD	0	0	0	0	1	0	0	0	1	0	0.2
OPP KICKOFF RETURNS	23	4	7	42	8	11	24	21	12	48	16.4
Avg Return	26.4	30.3	23.9	24.8	29.6	28.5	23.1	29.9	27.8	25.1	26.9
Returned for TD	0	0	0	0	0	0	0	1	0	0	0.1
OPP TOUCHDOWNS	25	26	20	28	23	18	27	25	30	30	25.7
Rushing	10	7	4	14	8	7	10	13	9	13	9.9
Passing	13	18	15	10	12	9	15	11	20	17	14.5
Returns	2	1	1	4	3	2	2	1	1	0	1.2

### **AFC TEAM RANKINGS**

		OFFENSE	1		DEFENSE	1
TEAM	TOTAL	RUSH	PASS	TOTAL	RUSH	PASS
BAL	*1	1	2	14	1	16
BUF	3	6	4	10	9	8
CIN	2	13	*1	13	12	13
CLE	13	14	9	11	14	9
DEN	10	9	12	3	4	4
HOU	4	5	5	2	7	2
IND	8	7	10	15	16	14
JAX	14	12	13	16	15	15
KC	5	11	3	4	2	10
LAC	6	4	8	8	6	7
LV	15	16	6	9	10	6
MIA	9	3	11	7	5	5
NE	16	10	16	12	11	12
NYJ	12	15	7	5	13	3
PIT	7	2	14	6	3	11
TEN	11	8	15	1	8	*1

#### **NFC TEAM RANKINGS**

		OFFENSE			DEFENSE	
TEAM	Total	Rush	Pass	Total	Rush	Pass
ARI	10	4	13	9	9	9
ATL	6	10	3	12	7	12
CAR	16	13	16	14	16	11
CHI	15	12	15	6	10	5
DAL	13	16	8	13	15	7
DET	2	2	4	5	2	13
GB	3	3	6	4	5	6
LAR	12	14	5	11	8	10
MIN	11	11	9	3	*1	14
NO	9	7	11	16	11	15
NYG	14	9	14	7	13	2
PHI	4	*1	12	*1	3	1
SEA	8	15	1	10	12	8
SF	1	6	2	2	4	4
ТВ	7	8	7	15	6	16
WAS	5	5	10	8	14	3

t = Tied for position \* = League Leader

### **NFL TEAM RANKINGS**

		OFFENSE			DEFENSE	
TEAM	TOTAL	RUSH	PASS	TOTAL	RUSH	PASS
ARI	12	5	23t	21	19	21
ATL	7	17	5	25	17	25
BAL	*1	2	3	26	2	32
BUF	13	15	12	16	13	14
CAR	32	24	31	29	32	24
CHI	29	22	30	14	23	9
CIN	9	27	*1	24	21	23
CLE	27	29	20	19	24	17
DAL	22	31	10	27	31	15
DEN	23	20	25	4	6	7
DET	3	3	6	13	5	27
GB	4	4	8	12	14	13
HOU	15	14	15	3	11	3
IND	20	16	21	28	28	26
JAX	28	25	27	32	26	31
KC	16	23	11	5	3	18
LAC	18	12	19	11	10	12
LAR	17	26	7	23	18	22
LV	30	32	17	15	15	11
MIA	21	11	23t	9	9	10
MIN	14	19	13	10	*1	28
NE	31	21	32	20	20	20
NO	11	9	16	31	25	29
NYG	24	13	26	17	29	5
NYJ	26	30	18	7	22	4
PHI	5	*1	22	*1	7	2
PIT	19	8	28	8	4	19
SEA	10	28	2	22	27	16
SF	2	7	4	6	8	8
ТВ	8	10	9	30	16	30
TEN	25	18	29	2	12	*1
WAS	6	6	14	18	30	6

t = Tied for position \* = League Leader

#### **AFC TEAM OFFENSE RANK**

TEAM	(A)	(B)	(C)	(D)	(E)	(F)	(G)	(H)	(I)	(J)	(K)	(L)	(M)	(N)	(0)	(P)	(Q)
BAL	1	1	1	1	2	1	2	2	1	2	10	9	13	13	9	1	13
BUF	3	2	6	7	4	2	5	1	3	5	1	5	8	11	12	2	7t
CIN	2	3	13	12	1	4	3	4	4	3	6	16	6	5	3	3	14
CLE	13	16	14	14	9	16	11	16	14	16	9	11	15	3	7	16	15
DEN	10	8	9	6	12	11	7	3	11	10	8	3	4	14	10	9	7t
HOU	4	9	5	8	5	9	8	14	5	8	3	14	2	15	5	6	11
IND	8	5	7	3	10	5	15	7t	9	11	7	6	1	7	4	8	7t
JAX	14	6	12	2	13	8	12	7t	16	15	12	2	10	2	1	10	2
KC	5	7	11	15	3	6	14	5	2	1	2	7	12	6	13	4	5t
LAC	6	4	4	9	8	3	1	11	13	7	5	4	3	10	8	7	4
LV	15	14	16	16	6	13	13	10	10	12	13	15	7	1	2	11	5t
MIA	9	10	3	10	11	10	6	9	6	4	16	10	5	16	15	13	12
NE	16	15	10	4	16	15	10	13	15	13	4	1	14	4	14	15	7t
NYJ	12	11	15	11	7	12	9	6	12	6	15	12	11	8	11	12	16
PIT	7	12	2	13	14	7	4	12	7	9	11	8	16	12	6	5	1
TEN	11	13	8	5	15	14	16	15	8	14	14	13	9	9	16	14	3

#### **AFC TEAM DEFENSE RANK**

TEAM	(A)	(B)	(C)	(D)	(E)	(F)	(G)	(H)	(I)	(J)	(K)	(L)	(M)	(N)	(O)	(P)	(Q)	(R)	(S)
BAL	14	12	1	1	16	15	10	6	14	15	3	3	8	7	13	11	8t	4	1
BUF	10	10	9	16	8	6	2	8	10	10	2	6	15	13	6	5	12	1	7
CIN	13	11	12	8	13	11	9	16	15	14	9	5	6	16	16	14	7	7	10
CLE	11	15	14	15	9	12	15	4	3t	3	11	15	11	10	2	12	2	13	13
DEN	3	1	4	3	4	2	6	2	7	7	5	4	4	8	8	3	15	6	4
HOU	2	4	7	13	2	1	1	5	1	6	13t	2	7	15	15	9	16	8	2
IND	15	14	16	12	14	14	5	11	13	13	7	10	12	2	3	10	6	9	14
JAX	16	16	15	7	15	16	12	14	16	16	10	8	14	5	5	16	11	16	16
кс	4	5	2	2	10	10	8	13	6	11	4	11	13	9	12	4	4	5	3
LAC	8	6	6	14	7	4	4	3	3t	1	8	9	10	11	14	1	1	2	9
LV	9	9	10	10	6	9	11	12	11	12	13t	13	3	6	9	15	13	15	12
MIA	7	8	5	9	5	8	7	15	8	5	12	12	2	12	10	7	10	11	8
NE	12	13	11	11	12	13	13	7	12	9	1	14	5	1	1	8	5	12	15
NYJ	5	3	13	6	3	5	16	1	9	8	16	7	1	3	7	6	8t	10	11
PIT	6	7	3	4	11	7	3	9	2	4	6	1	9	14	11	2	3	3	5
TEN	1	2	8	5	1	3	14	10	5	2	13t	16	16	4	4	13	14	14	6

- Total Yards per Game
- Total Yards per Play Rushing Yards per Game
- Rushing Yards per Attempt Passing Net Yards per Game
- Passing Net Yards per Play
- Passing, Percent Had Intercepted
- (B) (C) (D) (E) (F) (G) (H) Sacks per Pass Play
- (l) (J) First Downs per Game
- Third Down Efficiency

- Fourth Down Efficiency
- Punt Return Average Kickoff Return Average (L)
- (N) (O) Gross Punting Average Net Punting Average
- Points per Game
- (Q) Field Goal Percentage
- (R) Points per Game Differential (combined offense/defense)
- Net Yards per Game Differential (combined offense/defense)

#### **NFC TEAM OFFENSE RANK**

TEAM	(A)	(B)	(C)	(D)	(E)	(F)	(G)	(H)	(I)	(J)	(K)	(L)	(M)	(N)	(0)	(P)	(Q)
ARI	10	4	4	1	13	7	2	2	10	4	15	4	5	5	3	9	3
ATL	6	6	10	10	3	6	8	5	11	9	2	8	11	6	13	11	16
CAR	16	14	13	9	16	14	16	3	16	15	16	9	14	11	8	15	5
CHI	15	16	12	12	15	16	3	16	15	16	6	7	7	8	11	14	10t
DAL	13	13	16	16	8	13	11	8	13	13	14	1	2	2	5	13	6
DET	2	2	2	7	4	1	13	7	1	3	3t	2	1	1	1	1	1
GB	3	3	3	5	6	2	15	1	9	11	11t	13	8	7	2	5t	14
LAR	12	12	14	15	5	10	5t	4	7t	14	8t	11	13	15	14	12	13
MIN	11	11	11	14	9	5	14	14	7t	7	3t	15	15	12	10	7	7
NO	9	9	7	8	11	9	7	6	14	8	10	3	9	13	12	8	2
NYG	14	15	9	11	14	15	5t	13	12	10	7	16	12	10	9	16	12
PHI	4	8	1	2	12	8	4	15	5	6	3t	6	10	4	4	4	15
SEA	8	10	15	13	1	12	12	12	6	12	11t	14	3	3	7	10	10t
SF	1	1	6	3	2	3	9	9	3	2	13	12	16	16	16	5t	9
ТВ	7	7	8	4	7	11	10	10	2	1	8t	10	6	14	15	3	4
WAS	5	5	5	6	10	4	1	11	4	5	1	5	4	9	6	2	8

#### **NFC TEAM DEFENSE RANK**

TEAM	(A)	(B)	(C)	(D)	(E)	(F)	(G)	(H)	(I)	(J)	(K)	(L)	(M)	(N)	(0)	(P)	(Q)	(R)	(S)
ARI	9	7	9	8	9	9	13	11	14	15	8	11	16	11	9	6	15	7	9
ATL	12	9	7	7	12	11	11	16	13	14	4t	14	8	1	2	13	16	13	7
CAR	14	13	16	9	11	15	12	15	16	16	4t	8	3	6	5	16	11	16	16
СНІ	6	10	10	12	5	10	6	7	2	2	6t	12	11	10	11	4	9t	9	13
DAL	13	14	15	10	7	16	10	4	9	6	14	13	6	7	6	15	13	15	15
DET	5	4	2	5	13	4	2	13	6	1	3	2	15	14	3	2	7	1	3
GB	4	5	5	6	6	7	5	9	7	7	12	3	7	16	14	5	9t	5	4
LAR	11	11	8	4	10	14	4	5	10	9	16	7	14	9	10	12	14	12	10
MIN	3	2	1	1	14	3	1	3	3t	4	1	4	2	12	12	1	1	3	6
NO	16	16	11	15	15	13	7	14	12	8	2	6	4	3	1	10	3	10	14
NYG	7	12	13	16	2	5	16	1	3t	3	13	10	12	13	16	8t	8	14	11
PHI	1	1	3	2	1	1	8	6	1	5	11	1	10	5	7	3	6	2	1
SEA	10	6	12	11	8	6	9	12	11	10	6t	9	1	4	8	11	5	11	8
SF	2	3	4	3	4	2	3	8	5	12	9	16	13	15	15	8t	12	6	2
ТВ	15	15	6	13	16	12	15	10	15	11	15	15	9	2	4	14	2	8	12
WAS	8	8	14	14	3	8	14	2	8	13	10	5	5	8	13	7	4	4	5

- Total Yards per Game
- Total Yards per Play Rushing Yards per Game
- Rushing Yards per Attempt
- Passing Net Yards per Game
- Passing Net Yards per Play
- Passing, Percent Had Intercepted
- (B) (C) (D) (E) (F) (G) (H) Sacks per Pass Play
- (l) (J) First Downs per Game
- Third Down Efficiency

- Fourth Down Efficiency
- (L)
- Punt Return Average Kickoff Return Average
- (N) (O) Gross Punting Average Net Punting Average
- Points per Game
- (Q) Field Goal Percentage
- (R) Points per Game Differential (combined offense/defense)
- Net Yards per Game Differential (combined offense/defense)

#### **NFL TEAM OFFENSE RANK**

TEAM	(A)	(B)	(C)	(D)	(E)	(F)	(G)	(H)	(I)	(J)	(K)	(L)	(M)	(N)	(O)	(P)	(Q)
BAL	1	1	2	1	3	1	2	3	1	3	17t	13	26	22	15	2	29
BUF	13	10	15	18	12	5	7	1	9	10	1t	8	16	19	19	3	16t
CIN	9	11	27	25	1	12	4	8	10	5	12	30	13	6	4	6	30
CLE	27	32	29	28	20	32	18	31	29	32	16	17	31	4	9	31	31
DEN	23	20	20	17	25	23	10	4	26	20	15	6	11	24	17	20	16t
HOU	15	21	14	19	15	21	11	28	16	16	5	25	6	25	7	16	20
IND	20	16	16	13	21	17	29	17t	24	21	14	10	5	9	6	19	16t
JAX	28	18	25	11	27	20	22	17t	31	30	22t	3	19	2	1	24	6
KC	16	19	23	29	11	18	27	9	6	1	3	11	25	7	21	11	12t
LAC	18	15	12	20	19	11	1	24	28	15	7t	7	8	16	12	18	10
LV	30	29	32	32	17	26	25	23	25	24	27t	27	14	1	3	25	12t
MIA	21	22	11	21	23t	22	9	20	17	9	31t	16	12	28	27	27	21
NE	31	30	21	15	32	30	16	27	30	26	6	2	28	5	22	30	16t
NYJ	26	23	30	24	18	24	12	11	27	12	30	20	21	13	18	26	32
PIT	19	24	8	26	28	19	5	26	19	17	21	12	32	21	8	14	2
TEN	25	27	18	16	29	27	32	29	23	28	29	24	18	14	32	28	7
ARI	12	5	5	2	23t	9	6	5	14	7	27t	9	7	12	10	13	4
ATL	7	7	17	12	5	8	19	10	15	18	4	19	22	15	28	17	28
CAR	32	26	24	10	31	28	31	6	32	29	31t	21	27	26	20	29	8
СНІ	29	31	22	22	30	31	8	32	22	31	11	18	10	18	25	23	22t
DAL	22	25	31	31	10	25	23	14	20	25	26	1	2	8	13	22	9
DET	3	3	3	8	6	2	26	13	2	6	7t	4	1	3	2	1	1
GB	4	4	4	6	8	3	30	2	13	22	22t	28	15	17	5	8t	26
LAR	17	17	26	30	7	14	14t	7	11t	27	17t	23	24	31	29	21	25
MIN	14	14	19	27	13	7	28	25	11t	13	7t	31	29	27	24	10	11
NO	11	12	9	9	16	13	17	12	21	14	20	5	17	29	26	12	3
NYG	24	28	13	14	26	29	14t	22	18	19	13	32	23	23	23	32	24
PHI	5	9	1	3	22	10	13	30	7	11	7t	15	20	11	11	7	27
SEA	10	13	28	23	2	16	24	21	8	23	22t	29	3	10	16	15	22t
SF	2	2	7	4	4	4	20	15	4	4	25	26	30	32	31	8t	15
ТВ	8	8	10	5	9	15	21	16	3	2	17t	22	9	30	30	5	5
WAS	6	6	6	7	14	6	3	19	5	8	1t	14	4	20	14	4	14

- Total Yards per Game
- Total Yards per Play Rushing Yards per Game
- Rushing Yards per Attempt
- Passing Net Yards per Game
- (A) (B) (C) (D) (E) (F) (G) Passing Net Yards per Play
- Passing, Percent Had Intercepted
- (H) Sacks per Pass Play
- First Downs per Game

- Third Down Efficiency
- Fourth Down Efficiency
- (J) (K) (L) Punt Return Average
- (M) Kickoff Return Average
- (N) Gross Punting Average
- (O) Net Punting Average
- Points per Game
- (Q)
  - Field Goal Percentage

#### **NFL TEAM DEFENSE RANK**

TEAM	(A)	(B)	(C)	(D)	(E)	(F)	(G)	(H)	(I)	(J)	(K)	(L)	(M)	(N)	(0)	(P)	(Q)	(R)	(S)
BAL	26	19	2	1	32	27	22	14	27	28	5	6	15	17	24	23	13t	8	3
BUF	16	15	13	29	14	8	4	19	16	20	4	13	29	26	12	9	22	2	13
CIN	24	16	21	13	23	21	21	30	29	27	21	11	12	32	32	28	11	17	19
CLE	19	27	24	27	17	24	30	6	5t	5	24	30	21	22	7	24	2	27	28
DEN	4	1	6	4	7	3	13	3	11t	15	10t	10	6	20	14	3	28	10	10
HOU	3	5	11	21	3	2	2	9	2	12	28t	2	13	31	31	18	31t	18	6
IND	28	23	28	19	26	26	12	23	25	23	17	19	23	8	9	19	9	20	29
JAX	32	32	26	12	31	32	26	28	32	29	22	16	26	14	11	30	18t	31	32
KC	5	7	3	3	18	16	19	27	10	21	9	22	24	21	20	8	7	9	7
LAC	11	9	10	24	12	5	11	4	5t	2	19	17	20	24	28	1	1	4	15
LV	15	12	15	16	11	14	23	26	17	22	28t	24	5	15	15	29	24	30	25
MIA	9	11	9	14	10	13	17	29	13	10	26	23	3	25	16	14	15t	24	14
NE	20	21	20	17	20	25	28	17	19	19	2	28	11	2	1	17	8	25	30
NYJ	7	4	22	7	4	6	31	2	14	17	31	14	2	9	13	11t	13t	23	20
PIT	8	10	4	5	19	12	7	20	3	9	14	1	17	28	17	2	5	6	11
TEN	2	3	12	6	1	4	29	21	9	3	28t	32	32	12	10	26	27	29	12
ARI	21	18	19	20	21	19	24	18	28	31	13	21	31	18	21	11t	30	13	18
ATL	25	22	17	18	25	22	18	32	26	30	7t	27	16	1	3	25	31t	22	16
CAR	29	28	32	22	24	30	20	31	31	32	7t	15	7	7	6	32	23	32	31
СНІ	14	24	23	26	9	20	9	12	4	4	10t	25	22	16	23	7	20t	15	24
DAL	27	29	31	23	15	31	16	8	21	11	25	26	10	10	8	31	26	28	27
DET	13	13	5	11	27	10	3	24	15	1	6	4	30	27	4	5	17	1	4
GB	12	14	14	15	13	17	8	15	18	13	20	5	14	30	27	10	20t	11	5
LAR	23	25	18	10	22	29	6	10	22	16	32	12	28	13	22	22	29	21	21
MIN	10	6	1	2	28	9	1	7	5t	7	1	7	4	19	25	4	3	5	9
NO	31	31	25	31	29	28	10	25	24	14	3	9	8	4	2	20	6	16	26
NYG	17	26	29	32	5	11	32	1	5t	6	23	20	25	23	30	15t	18t	26	22
PHI	1	2	7	8	2	1	14	11	1	8	18	3	19	6	18	6	15t	3	1
SEA	22	17	27	25	16	15	15	22	23	18	10t	18	1	5	19	21	12	19	17
SF	6	8	8	9	8	7	5	13	11t	25	15	31	27	29	29	15t	25	12	2
ТВ	30	30	16	28	30	23	27	16	30	24	27	29	18	3	5	27	4	14	23
WAS	18	20	30	30	6	18	25	5	20	26	16	8	9	11	26	13	10	7	8

- Total Yards per Game
- Total Yards per Play
- Rushing Yards per Game Rushing Yards per Attempt
- Passing Net Yards per Game
- (A) (B) (C) (D) (E) (F) (G) Passing Net Yards per Play
- Passing, Percent Had Intercepted
- (H) Sacks per Pass Play
- (l) (J) First Downs per Game
- Third Down Efficiency

- Fourth Down Efficiency
- Punt Return Average
- (L) (M) Kickoff Return Average
- (N) Gross Punting Average
- Net Punting Average
- (P) Points per Game
- (Q)Field Goal Percentage
- Points per Game Differential (combined offense/defense) (R)
- Net Yards per Game Differential (combined offense/defense)

### **AFC TOTAL OFFENSE**

RANK	TEAM	TOTAL	RUSH	PASS	TOTAL/G	RUSH/G	PASS/G
1	Baltimore	4731	1950	2781	430.1	177.3	252.8
2	Cincinnati	3897	1007	2890	354.3	91.5	262.7
3	Buffalo	3798	1311	2487	345.3	119.2	226.1
4	Houston	3381	1194	2187	338.1	119.4	218.7
5	Kansas City	3379	1114	2265	337.9	111.4	226.5
6	Los Angeles Chargers	3266	1216	2050	326.6	121.6	205.0
7	Pittsburgh	3240	1367	1873	324.0	136.7	187.3
8	Indianapolis	3528	1304	2224	320.7	118.5	202.2
9	Miami	3190	1220	1970	319.0	122.0	197.0
10	Denver	3437	1276	2161	312.5	116.0	196.5
11	Tennessee	2954	1170	1784	295.4	117.0	178.4
12	New York Jets	3238	959	2279	294.4	87.2	207.2
13	Cleveland	2913	885	2028	291.3	88.5	202.8
14	Jacksonville	3199	1118	2081	290.8	101.6	189.2
15	Las Vegas	2850	752	2098	285.0	75.2	209.8
16	New England	3093	1268	1825	281.2	115.3	165.9
	TOTALS	54094	19111	34983	322.0	113.8	208.2

### **AFC TOTAL DEFENSE**

RANK	TEAM	TOTAL	RUSH	PASS	TOTAL/G	RUSH/G	PASS/G
1	Tennessee	2780	1134	1646	278.0	113.4	164.6
2	Houston	2880	1133	1747	288.0	113.3	174.7
3	Denver	3183	1085	2098	289.4	98.6	190.7
4	Kansas City	2975	853	2122	297.5	85.3	212.2
5	New York Jets	3355	1431	1924	305.0	130.1	174.9
6	Pittsburgh	3055	908	2147	305.5	90.8	214.7
7	Miami	3080	1090	1990	308.0	109.0	199.0
8	Los Angeles Chargers	3171	1105	2066	317.1	110.5	206.6
9	Las Vegas	3278	1251	2027	327.8	125.1	202.7
10	Buffalo	3620	1310	2310	329.1	119.1	210.0
11	Cleveland	3427	1317	2110	342.7	131.7	211.0
12	New England	3797	1412	2385	345.2	128.4	216.8
13	Cincinnati	3910	1428	2482	355.5	129.8	225.6
14	Baltimore	3982	852	3130	362.0	77.5	284.5
15	Indianapolis	4120	1574	2546	374.5	143.1	231.5
16	Jacksonville	4551	1490	3061	413.7	135.5	278.3
	TOTALS	55164	19373	35791	328.4	115.3	213.0

### **NFC TOTAL OFFENSE**

RANK	TEAM	TOTAL	RUSH	PASS	TOTAL/G	RUSH/G	PASS/G
1	San Francisco	3992	1478	2514	399.2	147.8	251.4
2	Detroit	3947	1522	2425	394.7	152.2	242.5
3	Green Bay	3881	1499	2382	388.1	149.9	238.2
4	Philadelphia	3799	1813	1986	379.9	181.3	198.6
5	Washington	4034	1628	2406	366.7	148.0	218.7
6	Atlanta	3977	1297	2680	361.5	117.9	243.6
7	Tampa Bay	3615	1253	2362	361.5	125.3	236.2
8	Seattle	3524	915	2609	352.4	91.5	260.9
9	New Orleans	3821	1438	2383	347.4	130.7	216.6
10	Arizona	3464	1494	1970	346.4	149.4	197.0
11	Minnesota	3410	1164	2246	341.0	116.4	224.6
12	Los Angeles Rams	3360	954	2406	336.0	95.4	240.6
13	Dallas	2835	753	2082	315.0	83.7	231.3
14	New York Giants	3097	1199	1898	309.7	119.9	189.8
15	Chicago	2890	1152	1738	289.0	115.2	173.8
16	Carolina	2807	1100	1707	280.7	110.0	170.7
	TOTALS	56453	20659	35794	348.5	127.5	221.0

### **NFC TOTAL DEFENSE**

RANK	TEAM	TOTAL	RUSH	PASS	TOTAL/G	RUSH/G	PASS/G
1	Philadelphia	2731	999	1732	273.1	99.9	173.2
2	San Francisco	3022	1050	1972	302.2	105.0	197.2
3	Minnesota	3095	744	2351	309.5	74.4	235.1
4	Green Bay	3271	1196	2075	327.1	119.6	207.5
5	Detroit	3275	948	2327	327.5	94.8	232.7
6	Chicago	3277	1303	1974	327.7	130.3	197.4
7	New York Giants	3313	1471	1842	331.3	147.1	184.2
8	Washington	3683	1655	2028	334.8	150.5	184.4
9	Arizona	3460	1275	2185	346.0	127.5	218.5
10	Seattle	3495	1386	2109	349.5	138.6	210.9
11	Los Angeles Rams	3506	1273	2233	350.6	127.3	223.3
12	Atlanta	3928	1399	2529	357.1	127.2	229.9
13	Dallas	3266	1369	1897	362.9	152.1	210.8
14	Carolina	3869	1601	2268	386.9	160.1	226.8
15	Tampa Bay	3893	1252	2641	389.3	125.2	264.1
16	New Orleans	4299	1476	2823	390.8	134.2	256.6
	TOTALS	55383	20397	34986	341.9	125.9	216.0

### **NFL TOTAL OFFENSE**

RANK	TEAM	TOTAL	RUSH	PASS	TOTAL/G	RUSH/G	PASS/G
1	Baltimore	4731	1950	2781	430.1	177.3	252.8
2	San Francisco	3992	1478	2514	399.2	147.8	251.4
3	Detroit	3947	1522	2425	394.7	152.2	242.5
4	Green Bay	3881	1499	2382	388.1	149.9	238.2
5	Philadelphia	3799	1813	1986	379.9	181.3	198.6
6	Washington	4034	1628	2406	366.7	148.0	218.7
7	Atlanta	3977	1297	2680	361.5	117.9	243.6
8	Tampa Bay	3615	1253	2362	361.5	125.3	236.2
9	Cincinnati	3897	1007	2890	354.3	91.5	262.7
10	Seattle	3524	915	2609	352.4	91.5	260.9
11	New Orleans	3821	1438	2383	347.4	130.7	216.6
12	Arizona	3464	1494	1970	346.4	149.4	197.0
13	Buffalo	3798	1311	2487	345.3	119.2	226.1
14	Minnesota	3410	1164	2246	341.0	116.4	224.6
15	Houston	3381	1194	2187	338.1	119.4	218.7
16	Kansas City	3379	1114	2265	337.9	111.4	226.5
17	Los Angeles Rams	3360	954	2406	336.0	95.4	240.6
18	Los Angeles Chargers	3266	1216	2050	326.6	121.6	205.0
19	Pittsburgh	3240	1367	1873	324.0	136.7	187.3
20	Indianapolis	3528	1304	2224	320.7	118.5	202.2
21	Miami	3190	1220	1970	319.0	122.0	197.0
22	Dallas	2835	753	2082	315.0	83.7	231.3
23	Denver	3437	1276	2161	312.5	116.0	196.5
24	New York Giants	3097	1199	1898	309.7	119.9	189.8
25	Tennessee	2954	1170	1784	295.4	117.0	178.4
26	New York Jets	3238	959	2279	294.4	87.2	207.2
27	Cleveland	2913	885	2028	291.3	88.5	202.8
28	Jacksonville	3199	1118	2081	290.8	101.6	189.2
29	Chicago	2890	1152	1738	289.0	115.2	173.8
30	Las Vegas	2850	752	2098	285.0	75.2	209.8
31	New England	3093	1268	1825	281.2	115.3	165.9
32	Carolina	2807	1100	1707	280.7	110.0	170.7
	TOTALS	110547	39770	70777	335.0	120.5	214.5

### **NFL TOTAL DEFENSE**

RANK	TEAM	TOTAL	RUSH	PASS	TOTAL/G	RUSH/G	PASS/G
1	Philadelphia	2731	999	1732	273.1	99.9	173.2
2	Tennessee	2780	1134	1646	278.0	113.4	164.6
3	Houston	2880	1133	1747	288.0	113.3	174.7
4	Denver	3183	1085	2098	289.4	98.6	190.7
5	Kansas City	2975	853	2122	297.5	85.3	212.2
6	San Francisco	3022	1050	1972	302.2	105.0	197.2
7	New York Jets	3355	1431	1924	305.0	130.1	174.9
8	Pittsburgh	3055	908	2147	305.5	90.8	214.7
9	Miami	3080	1090	1990	308.0	109.0	199.0
10	Minnesota	3095	744	2351	309.5	74.4	235.1
11	Los Angeles Chargers	3171	1105	2066	317.1	110.5	206.6
12	Green Bay	3271	1196	2075	327.1	119.6	207.5
13	Detroit	3275	948	2327	327.5	94.8	232.7
14	Chicago	3277	1303	1974	327.7	130.3	197.4
15	Las Vegas	3278	1251	2027	327.8	125.1	202.7
16	Buffalo	3620	1310	2310	329.1	119.1	210.0
17	New York Giants	3313	1471	1842	331.3	147.1	184.2
18	Washington	3683	1655	2028	334.8	150.5	184.4
19	Cleveland	3427	1317	2110	342.7	131.7	211.0
20	New England	3797	1412	2385	345.2	128.4	216.8
21	Arizona	3460	1275	2185	346.0	127.5	218.5
22	Seattle	3495	1386	2109	349.5	138.6	210.9
23	Los Angeles Rams	3506	1273	2233	350.6	127.3	223.3
24	Cincinnati	3910	1428	2482	355.5	129.8	225.6
25	Atlanta	3928	1399	2529	357.1	127.2	229.9
26	Baltimore	3982	852	3130	362.0	77.5	284.5
27	Dallas	3266	1369	1897	362.9	152.1	210.8
28	Indianapolis	4120	1574	2546	374.5	143.1	231.5
29	Carolina	3869	1601	2268	386.9	160.1	226.8
30	Tampa Bay	3893	1252	2641	389.3	125.2	264.1
31	New Orleans	4299	1476	2823	390.8	134.2	256.6
32	Jacksonville	4551	1490	3061	413.7	135.5	278.3
	TOTALS	110547	39770	70777	335.0	120.5	214.5

### **AFC TEAM TAKEAWAYS/GIVEAWAYS**

		TA	KEAWA	YS	G	IVEAWA	rs	
RANK	TEAM	INT	FUM	TOTAL	INT	FUM	TOTAL	NET DIFF
1	Buffalo	13	8	21	5	2	7	+14
2	Pittsburgh	11	8	19	3	5	8	+11
3	Los Angeles Chargers	9	4	13	1	4	5	+8
4	Houston	13	5	18	6	5	11	+7
5	Baltimore	7	4	11	3	6	9	+2
6	Cincinnati	6	5	11	4	6	10	+1
7	Denver	8	5	13	6	7	13	0
8	Indianapolis	8	9	17	12	6	18	-1
9	Miami	6	3	9	5	6	11	-2
10	New York Jets	2	6	8	7	4	11	-3
11t	Cleveland	2	5	7	8	4	12	-5
11t	Kansas City	6	3	9	11	3	14	-5
13	New England	4	4	8	7	7	14	-6
14	Jacksonville	5	3	8	9	7	16	-8
15	Tennessee	3	4	7	12	6	18	-11
16	Las Vegas	5	0	5	11	9	20	-15
	TOTALS	108	76	184	110	87	197	-13

### **NFC TEAM TAKEAWAYS/GIVEAWAYS**

		TA	KEAWA	YS	G	IVEAWA	/S	
RANK	TEAM	INT	FUM	TOTAL	INT	FUM	TOTAL	NET DIFF
1t	Chicago	9	8	17	5	3	8	+9
1t	Detroit	14	5	19	9	1	10	+9
3t	Green Bay	10	9	19	11	3	14	+5
3t	Washington	4	6	10	3	2	5	+5
5t	Los Angeles Rams	10	5	15	7	4	11	+4
5t	Minnesota	16	5	21	10	7	17	+4
7	San Francisco	11	5	16	8	5	13	+3
8t	New Orleans	12	3	15	7	6	13	+2
8t	Philadelphia	7	6	13	5	6	11	+2
10t	Arizona	5	6	11	3	8	11	0
10t	Tampa Bay	5	7	12	9	3	12	0
12	Atlanta	7	3	10	9	4	13	-3
13	Carolina	5	6	11	12	4	16	-5
14t	New York Giants	1	7	8	7	7	14	-6
14t	Seattle	7	3	10	11	5	16	-6
16	Dallas	5	3	8	10	8	18	-10
	TOTALS	128	87	215	126	76	202	+13

### **NFL TEAM TAKEAWAYS/GIVEAWAYS**

		T.	AKEAWA	YS	G	IVEAWA	YS	
RANK	TEAM	INT	FUM	TOTAL	INT	FUM	TOTAL	NET DIFF
1	Buffalo	13	8	21	5	2	7	+14
2	Pittsburgh	11	8	19	3	5	8	+11
3t	Chicago	9	8	17	5	3	8	+9
3t	Detroit	14	5	19	9	1	10	+9
5	Los Angeles Chargers	9	4	13	1	4	5	+8
6	Houston	13	5	18	6	5	11	+7
7t	Green Bay	10	9	19	11	3	14	+5
7t	Washington	4	6	10	3	2	5	+5
9t	Los Angeles Rams	10	5	15	7	4	11	+4
9t	Minnesota	16	5	21	10	7	17	+4
11	San Francisco	11	5	16	8	5	13	+3
12t	Baltimore	7	4	11	3	6	9	+2
12t	New Orleans	12	3	15	7	6	13	+2
12t	Philadelphia	7	6	13	5	6	11	+2
15	Cincinnati	6	5	11	4	6	10	+1
16t	Arizona	5	6	11	3	8	11	0
16t	Denver	8	5	13	6	7	13	0
16t	Tampa Bay	5	7	12	9	3	12	0
19	Indianapolis	8	9	17	12	6	18	-1
20	Miami	6	3	9	5	6	11	-2
21t	Atlanta	7	3	10	9	4	13	-3
21t	New York Jets	2	6	8	7	4	11	-3
23t	Carolina	5	6	11	12	4	16	-5
23t	Cleveland	2	5	7	8	4	12	-5
23t	Kansas City	6	3	9	11	3	14	-5
26t	New England	4	4	8	7	7	14	-6
26t	New York Giants	1	7	8	7	7	14	-6
26t	Seattle	7	3	10	11	5	16	-6
29	Jacksonville	5	3	8	9	7	16	-8
30	Dallas	5	3	8	10	8	18	-10
31	Tennessee	3	4	7	12	6	18	-11
32	Las Vegas	5	0	5	11	9	20	-15
	TOTALS	236	163	399	236	163	399	0

### **AFC OFFENSE INSIDE THE 20**

RANK	TEAM	DRIVES	PTS	TD	TD%	FG	SCORES	SCORE%
1	Baltimore	45	269	35	77.8%	8	43	95.6%
2	Cincinnati	33	186	23	69.7%	9	32	97.0%
3	Buffalo	47	245	30	63.8%	13	43	91.5%
4	Denver	36	169	21	58.3%	8	29	80.6%
5	Kansas City	38	191	22	57.9%	13	35	92.1%
6	Las Vegas	25	123	14	56.0%	8	22	88.0%
7t	Houston	34	158	19	55.9%	9	28	82.4%
7t	Indianapolis	34	165	19	55.9%	12	31	91.2%
7t	Jacksonville	34	157	19	55.9%	8	27	79.4%
10	Miami	29	137	16	55.2%	9	25	86.2%
11	Los Angeles Chargers	26	126	14	53.8%	10	24	92.3%
12t	Cleveland	17	79	9	52.9%	5	14	82.4%
12t	New York Jets	34	154	18	52.9%	10	28	82.4%
14	Tennessee	29	122	14	48.3%	8	22	75.9%
15	New England	32	143	15	46.9%	13	28	87.5%
16	Pittsburgh	36	156	16	44.4%	15	31	86.1%
	TOTALS	529	2580	304	57.5%	158	462	87.3%

### **AFC DEFENSE INSIDE THE 20**

RANK	TEAM	DRIVES	PTS	TD	TD%	FG	SCORES	SCORE%
1	Los Angeles Chargers	22	89	9	40.9%	9	18	81.8%
2	Denver	28	124	12	42.9%	13	25	89.3%
3t	Miami	29	127	14	48.3%	10	24	82.8%
3t	Pittsburgh	29	124	14	48.3%	9	23	79.3%
5	Buffalo	39	173	20	51.3%	11	31	79.5%
6	Baltimore	36	163	19	52.8%	11	30	83.3%
7	Kansas City	32	142	18	56.3%	7	25	78.1%
8	Indianapolis	40	189	23	57.5%	10	33	82.5%
9	New England	38	184	22	57.9%	11	33	86.8%
10	New York Jets	39	192	23	59.0%	11	34	87.2%
11	Cleveland	30	148	19	63.3%	5	24	80.0%
12	Jacksonville	43	226	28	65.1%	12	40	93.0%
13	Las Vegas	38	201	25	65.8%	10	35	92.1%
14	Tennessee	30	168	20	66.7%	10	30	100.0%
15	Houston	26	136	18	69.2%	4	22	84.6%
16	Cincinnati	34	193	24	70.6%	8	32	94.1%
	TOTALS	533	2579	308	57.8%	151	459	86.1%

### **NFC OFFENSE INSIDE THE 20**

RANK	TEAM	DRIVES	PTS	TD	TD%	FG	SCORES	SCORE%
1	Tampa Bay	38	207	26	68.4%	9	35	92.1%
2	Detroit	41	217	28	68.3%	8	36	87.8%
3	Carolina	25	124	16	64.0%	5	21	84.0%
4	Arizona	30	161	19	63.3%	9	28	93.3%
5	New Orleans	34	164	21	61.8%	7	28	82.4%
6	Chicago	23	114	14	60.9%	6	20	87.0%
7	Philadelphia	38	179	22	57.9%	9	31	81.6%
8	Washington	46	237	26	56.5%	18	44	95.7%
9	Minnesota	32	152	18	56.3%	9	27	84.4%
10	Seattle	25	115	14	56.0%	6	20	80.0%
11	Atlanta	32	149	17	53.1%	10	27	84.4%
12	Los Angeles Rams	36	159	18	50.0%	12	30	83.3%
13	San Francisco	41	185	20	48.8%	16	36	87.8%
14	Green Bay	39	173	19	48.7%	13	32	82.1%
15	Dallas	24	90	10	41.7%	7	17	70.8%
16	New York Giants	28	100	11	39.3%	9	20	71.4%
	TOTALS	532	2526	299	56.2%	153	452	85.0%

### **NFC DEFENSE INSIDE THE 20**

RANK	TEAM	DRIVES	PTS	TD	TD%	FG	SCORES	SCORE%
1	Chicago	32	127	13	40.6%	13	26	81.3%
2	Detroit	28	111	12	42.9%	9	21	75.0%
3t	New York Giants	28	134	13	46.4%	14	27	96.4%
3t	Philadelphia	28	124	13	46.4%	11	24	85.7%
5	New Orleans	34	142	16	47.1%	11	27	79.4%
6	Arizona	35	152	17	48.6%	11	28	80.0%
7	Los Angeles Rams	36	163	18	50.0%	13	31	86.1%
8	Seattle	38	184	21	55.3%	13	34	89.5%
9	Tampa Bay	38	182	22	57.9%	10	32	84.2%
10	Green Bay	34	165	20	58.8%	9	29	85.3%
11	Minnesota	23	111	14	60.9%	4	18	78.3%
12	Atlanta	36	182	22	61.1%	9	31	86.1%
13	San Francisco	32	170	20	62.5%	10	30	93.8%
14t	Carolina	42	222	28	66.7%	9	37	88.1%
14t	Washington	33	177	22	66.7%	9	31	93.9%
16	Dallas	31	181	24	77.4%	5	29	93.5%
	TOTALS	528	2527	295	55.9%	160	455	86.2%

### **NFL OFFENSE INSIDE THE 20**

RANK	TEAM	DRIVES	PTS	TD	TD%	FG	SCORES	SCORE%
1	Baltimore	45	269	35	77.8%	8	43	95.6%
2	Cincinnati	33	186	23	69.7%	9	32	97.0%
3	Tampa Bay	38	207	26	68.4%	9	35	92.1%
4	Detroit	41	217	28	68.3%	8	36	87.8%
5	Carolina	25	124	16	64.0%	5	21	84.0%
6	Buffalo	47	245	30	63.8%	13	43	91.5%
7	Arizona	30	161	19	63.3%	9	28	93.3%
8	New Orleans	34	164	21	61.8%	7	28	82.4%
9	Chicago	23	114	14	60.9%	6	20	87.0%
10	Denver	36	169	21	58.3%	8	29	80.6%
11t	Kansas City	38	191	22	57.9%	13	35	92.1%
11t	Philadelphia	38	179	22	57.9%	9	31	81.6%
13	Washington	46	237	26	56.5%	18	44	95.7%
14	Minnesota	32	152	18	56.3%	9	27	84.4%
15t	Las Vegas	25	123	14	56.0%	8	22	88.0%
15t	Seattle	25	115	14	56.0%	6	20	80.0%
17t	Houston	34	158	19	55.9%	9	28	82.4%
17t	Indianapolis	34	165	19	55.9%	12	31	91.2%
17t	Jacksonville	34	157	19	55.9%	8	27	79.4%
20	Miami	29	137	16	55.2%	9	25	86.2%
21	Los Angeles Chargers	26	126	14	53.8%	10	24	92.3%
22	Atlanta	32	149	17	53.1%	10	27	84.4%
23t	Cleveland	17	79	9	52.9%	5	14	82.4%
23t	New York Jets	34	154	18	52.9%	10	28	82.4%
25	Los Angeles Rams	36	159	18	50.0%	12	30	83.3%
26	San Francisco	41	185	20	48.8%	16	36	87.8%
27	Green Bay	39	173	19	48.7%	13	32	82.1%
28	Tennessee	29	122	14	48.3%	8	22	75.9%
29	New England	32	143	15	46.9%	13	28	87.5%
30	Pittsburgh	36	156	16	44.4%	15	31	86.1%
31	Dallas	24	90	10	41.7%	7	17	70.8%
32	New York Giants	28	100	11	39.3%	9	20	71.4%
	TOTALS	1061	5106	603	56.8%	311	914	86.1%

### **NFL DEFENSE INSIDE THE 20**

RANK	TEAM	DRIVES	PTS	TD	TD%	FG	SCORES	SCORE%
1	Chicago	32	127	13	40.6%	13	26	81.3%
2	Los Angeles Chargers	22	89	9	40.9%	9	18	81.8%
3t	Denver	28	124	12	42.9%	13	25	89.3%
3t	Detroit	28	111	12	42.9%	9	21	75.0%
5t	New York Giants	28	134	13	46.4%	14	27	96.4%
5t	Philadelphia	28	124	13	46.4%	11	24	85.7%
7	New Orleans	34	142	16	47.1%	11	27	79.4%
8t	Miami	29	127	14	48.3%	10	24	82.8%
8t	Pittsburgh	29	124	14	48.3%	9	23	79.3%
10	Arizona	35	152	17	48.6%	11	28	80.0%
11	Los Angeles Rams	36	163	18	50.0%	13	31	86.1%
12	Buffalo	39	173	20	51.3%	11	31	79.5%
13	Baltimore	36	163	19	52.8%	11	30	83.3%
14	Seattle	38	184	21	55.3%	13	34	89.5%
15	Kansas City	32	142	18	56.3%	7	25	78.1%
16	Indianapolis	40	189	23	57.5%	10	33	82.5%
17t	New England	38	184	22	57.9%	11	33	86.8%
17t	Tampa Bay	38	182	22	57.9%	10	32	84.2%
19	Green Bay	34	165	20	58.8%	9	29	85.3%
20	New York Jets	39	192	23	59.0%	11	34	87.2%
21	Minnesota	23	111	14	60.9%	4	18	78.3%
22	Atlanta	36	182	22	61.1%	9	31	86.1%
23	San Francisco	32	170	20	62.5%	10	30	93.8%
24	Cleveland	30	148	19	63.3%	5	24	80.0%
25	Jacksonville	43	226	28	65.1%	12	40	93.0%
26	Las Vegas	38	201	25	65.8%	10	35	92.1%
27t	Carolina	42	222	28	66.7%	9	37	88.1%
27t	Tennessee	30	168	20	66.7%	10	30	100.0%
27t	Washington	33	177	22	66.7%	9	31	93.9%
30	Houston	26	136	18	69.2%	4	22	84.6%
31	Cincinnati	34	193	24	70.6%	8	32	94.1%
32	Dallas	31	181	24	77.4%	5	29	93.5%
	TOTALS	1061	5106	603	56.8%	311	914	86.1%

### AFC TEAM OFFENSE FIRST DOWNS, THIRD DOWNS & FOURTH DOWNS

			FIRST I	DOWNS		TH	IRD DOW	NS	FOURTH DOWNS		
RANK	TEAM	TOTAL	RUSH	PASS	PEN	MADE	ATT	PCT	MADE	ATT	PCT
1	Baltimore	255	95	137	23	54	117	46.2%	4	7	57.1%
2	Buffalo	229	88	117	24	55	131	42.0%	12	14	85.7%
3	Cincinnati	228	53	155	20	66	146	45.2%	9	14	64.3%
4	Kansas City	217	71	133	13	70	135	51.9%	8	10	80.0%
5	Indianapolis	198	76	108	14	51	138	37.0%	10	16	62.5%
6	Houston	195	56	125	14	54	140	38.6%	7	10	70.0%
7t	Denver	194	79	104	11	54	146	37.0%	10	17	58.8%
7t	Miami	194	64	111	19	55	129	42.6%	5	18	27.8%
9	New York Jets	193	50	124	19	56	141	39.7%	3	10	30.0%
10	Pittsburgh	190	76	88	26	54	141	38.3%	6	11	54.5%
11	New England	189	64	104	21	53	150	35.3%	9	13	69.2%
12	Jacksonville	184	63	109	12	38	119	31.9%	10	20	50.0%
13	Tennessee	181	67	95	19	42	125	33.6%	5	13	38.5%
14	Las Vegas	178	38	124	16	47	130	36.2%	6	15	40.0%
15	Los Angeles Chargers	175	63	98	14	52	134	38.8%	4	6	66.7%
16	Cleveland	173	54	104	15	40	142	28.2%	14	24	58.3%
	TOTALS	3173	1057	1836	280	841	2164	38.9%	122	218	56.0%

### AFC TEAM DEFENSE FIRST DOWNS, THIRD DOWNS & FOURTH DOWNS

			FIRST I	DOWNS		TH	IRD DOW	NS	FOURTH DOWNS		
RANK	TEAM	TOTAL	RUSH	PASS	PEN	MADE	ATT	PCT	MADE	ATT	PCT
1	Houston	169	59	92	18	45	126	35.7%	9	12	75.0%
2	Pittsburgh	170	58	100	12	43	123	35.0%	6	11	54.5%
3t	Cleveland	175	66	99	10	42	127	33.1%	7	10	70.0%
3t	Los Angeles Chargers	175	59	99	17	43	133	32.3%	9	14	64.3%
5	Tennessee	178	62	88	28	39	120	32.5%	6	8	75.0%
6	Kansas City	179	55	107	17	50	122	41.0%	7	15	46.7%
7	Miami	186	62	108	16	41	117	35.0%	5	7	71.4%
8	Las Vegas	197	61	118	18	52	126	41.3%	6	8	75.0%
9	Denver	198	55	115	28	57	154	37.0%	8	16	50.0%
10	New York Jets	215	88	99	28	54	142	38.0%	10	13	76.9%
11	Buffalo	216	64	135	17	53	130	40.8%	9	23	39.1%
12	New England	220	77	122	21	54	134	40.3%	4	11	36.4%
13	Indianapolis	229	87	126	16	66	153	43.1%	11	18	61.1%
14	Baltimore	233	43	163	27	67	151	44.4%	6	15	40.0%
15	Cincinnati	238	94	126	18	63	142	44.4%	13	19	68.4%
16	Jacksonville	262	83	156	23	64	143	44.8%	11	16	68.8%
	TOTALS	3240	1073	1853	314	833	2143	38.9%	127	216	58.8%

### NFC TEAM OFFENSE FIRST DOWNS, THIRD DOWNS & FOURTH DOWNS

			FIRST I	DOWNS		TH	IRD DOW	NS	FOURTH DOWNS		
RANK	TEAM	TOTAL	RUSH	PASS	PEN	MADE	ATT	PCT	MADE	ATT	PCT
1	Washington	239	95	121	23	58	135	43.0%	12	14	85.7%
2	Detroit	228	88	125	15	50	111	45.0%	10	15	66.7%
3	Tampa Bay	221	69	131	21	62	124	50.0%	4	7	57.1%
4	Atlanta	220	70	132	18	49	131	37.4%	14	19	73.7%
5	San Francisco	218	76	121	21	54	119	45.4%	3	7	42.9%
6	Philadelphia	214	102	99	13	56	136	41.2%	12	18	66.7%
7	Seattle	211	52	138	21	44	121	36.4%	8	16	50.0%
8t	Los Angeles Rams	206	65	118	23	39	115	33.9%	8	14	57.1%
8t	Minnesota	206	64	116	26	46	116	39.7%	4	6	66.7%
10	New Orleans	204	83	104	17	55	141	39.0%	9	16	56.3%
11	Green Bay	203	77	106	20	41	112	36.6%	4	8	50.0%
12	Arizona	201	86	99	16	45	104	43.3%	4	10	40.0%
13	New York Giants	193	73	106	14	53	142	37.3%	12	19	63.2%
14	Chicago	183	66	97	20	44	138	31.9%	15	23	65.2%
15	Dallas	168	47	102	19	42	117	35.9%	8	19	42.1%
16	Carolina	157	57	88	12	40	120	33.3%	5	18	27.8%
	TOTALS	3272	1170	1803	299	778	1982	39.3%	132	229	57.6%

### NFC TEAM DEFENSE FIRST DOWNS, THIRD DOWNS & FOURTH DOWNS

			FIRST I	DOWNS		TH	IRD DOW	NS	FOURTH DOWNS		
RANK	TEAM	TOTAL	RUSH	PASS	PEN	MADE	ATT	PCT	MADE	ATT	PCT
1	Philadelphia	167	58	96	13	42	121	34.7%	8	13	61.5%
2	Chicago	174	68	96	10	41	125	32.8%	6	12	50.0%
3t	Minnesota	175	33	126	16	44	128	34.4%	6	19	31.6%
3t	New York Giants	175	72	91	12	42	123	34.1%	9	13	69.2%
5	San Francisco	180	61	106	13	56	129	43.4%	10	17	58.8%
6	Dallas	183	84	87	12	39	110	35.5%	12	17	70.6%
7	Detroit	196	50	117	29	34	112	30.4%	7	17	41.2%
8	Green Bay	198	76	108	14	43	119	36.1%	10	15	66.7%
9	Los Angeles Rams	204	73	111	20	44	116	37.9%	5	6	83.3%
10	Seattle	205	77	107	21	53	134	39.6%	4	8	50.0%
11	Arizona	213	77	122	14	59	123	48.0%	9	17	52.9%
12	Washington	221	92	111	18	57	130	43.8%	9	15	60.0%
13	Tampa Bay	223	70	133	20	55	127	43.3%	14	19	73.7%
14	New Orleans	227	79	127	21	48	132	36.4%	6	16	37.5%
15	Atlanta	230	90	129	11	65	141	46.1%	8	18	44.4%
16	Carolina	234	94	119	21	64	133	48.1%	4	9	44.4%
	TOTALS	3205	1154	1786	265	786	2003	39.2%	127	231	55.0%

### NFL TEAM OFFENSE FIRST DOWNS, THIRD DOWNS & FOURTH DOWNS

			FIRST I	DOWNS		THIRD DOWNS			FOURTH DOWNS		
RANK	TEAM	TOTAL	RUSH	PASS	PEN	MADE	ATT	PCT	MADE	ATT	PCT
1	Baltimore	255	95	137	23	54	117	46.2%	4	7	57.1%
2	Washington	239	95	121	23	58	135	43.0%	12	14	85.7%
3	Buffalo	229	88	117	24	55	131	42.0%	12	14	85.7%
4t	Cincinnati	228	53	155	20	66	146	45.2%	9	14	64.3%
4t	Detroit	228	88	125	15	50	111	45.0%	10	15	66.7%
6	Tampa Bay	221	69	131	21	62	124	50.0%	4	7	57.1%
7	Atlanta	220	70	132	18	49	131	37.4%	14	19	73.7%
8	San Francisco	218	76	121	21	54	119	45.4%	3	7	42.9%
9	Kansas City	217	71	133	13	70	135	51.9%	8	10	80.0%
10	Philadelphia	214	102	99	13	56	136	41.2%	12	18	66.7%
11	Seattle	211	52	138	21	44	121	36.4%	8	16	50.0%
12t	Los Angeles Rams	206	65	118	23	39	115	33.9%	8	14	57.1%
12t	Minnesota	206	64	116	26	46	116	39.7%	4	6	66.7%
14	New Orleans	204	83	104	17	55	141	39.0%	9	16	56.3%
15	Green Bay	203	77	106	20	41	112	36.6%	4	8	50.0%
16	Arizona	201	86	99	16	45	104	43.3%	4	10	40.0%
17	Indianapolis	198	76	108	14	51	138	37.0%	10	16	62.5%
18	Houston	195	56	125	14	54	140	38.6%	7	10	70.0%
19t	Denver	194	79	104	11	54	146	37.0%	10	17	58.8%
19t	Miami	194	64	111	19	55	129	42.6%	5	18	27.8%
21t	New York Giants	193	73	106	14	53	142	37.3%	12	19	63.2%
21t	New York Jets	193	50	124	19	56	141	39.7%	3	10	30.0%
23	Pittsburgh	190	76	88	26	54	141	38.3%	6	11	54.5%
24	New England	189	64	104	21	53	150	35.3%	9	13	69.2%
25	Jacksonville	184	63	109	12	38	119	31.9%	10	20	50.0%
26	Chicago	183	66	97	20	44	138	31.9%	15	23	65.2%
27	Tennessee	181	67	95	19	42	125	33.6%	5	13	38.5%
28	Las Vegas	178	38	124	16	47	130	36.2%	6	15	40.0%
29	Los Angeles Chargers	175	63	98	14	52	134	38.8%	4	6	66.7%
30	Cleveland	173	54	104	15	40	142	28.2%	14	24	58.3%
31	Dallas	168	47	102	19	42	117	35.9%	8	19	42.1%
32	Carolina	157	57	88	12	40	120	33.3%	5	18	27.8%
	TOTALS	6445	2227	3639	579	1619	4146	39.0%	254	447	56.8%

### NFL TEAM DEFENSE FIRST DOWNS, THIRD DOWNS & FOURTH DOWNS

			FIRST I	DOWNS		TH	IRD DOW	/NS	FOURTH DOWNS		
RANK	TEAM	TOTAL	RUSH	PASS	PEN	MADE	ATT	PCT	MADE	ATT	PCT
1	Philadelphia	167	58	96	13	42	121	34.7%	8	13	61.5%
2	Houston	169	59	92	18	45	126	35.7%	9	12	75.0%
3	Pittsburgh	170	58	100	12	43	123	35.0%	6	11	54.5%
4	Chicago	174	68	96	10	41	125	32.8%	6	12	50.0%
5t	Cleveland	175	66	99	10	42	127	33.1%	7	10	70.0%
5t	Los Angeles Chargers	175	59	99	17	43	133	32.3%	9	14	64.3%
5t	Minnesota	175	33	126	16	44	128	34.4%	6	19	31.6%
5t	New York Giants	175	72	91	12	42	123	34.1%	9	13	69.2%
9	Tennessee	178	62	88	28	39	120	32.5%	6	8	75.0%
10	Kansas City	179	55	107	17	50	122	41.0%	7	15	46.7%
11	San Francisco	180	61	106	13	56	129	43.4%	10	17	58.8%
12	Dallas	183	84	87	12	39	110	35.5%	12	17	70.6%
13	Miami	186	62	108	16	41	117	35.0%	5	7	71.4%
14	Detroit	196	50	117	29	34	112	30.4%	7	17	41.2%
15	Las Vegas	197	61	118	18	52	126	41.3%	6	8	75.0%
16t	Denver	198	55	115	28	57	154	37.0%	8	16	50.0%
16t	Green Bay	198	76	108	14	43	119	36.1%	10	15	66.7%
18	Los Angeles Rams	204	73	111	20	44	116	37.9%	5	6	83.3%
19	Seattle	205	77	107	21	53	134	39.6%	4	8	50.0%
20	Arizona	213	77	122	14	59	123	48.0%	9	17	52.9%
21	New York Jets	215	88	99	28	54	142	38.0%	10	13	76.9%
22	Buffalo	216	64	135	17	53	130	40.8%	9	23	39.1%
23	New England	220	77	122	21	54	134	40.3%	4	11	36.4%
24	Washington	221	92	111	18	57	130	43.8%	9	15	60.0%
25	Tampa Bay	223	70	133	20	55	127	43.3%	14	19	73.7%
26	New Orleans	227	79	127	21	48	132	36.4%	6	16	37.5%
27	Indianapolis	229	87	126	16	66	153	43.1%	11	18	61.1%
28	Atlanta	230	90	129	11	65	141	46.1%	8	18	44.4%
29	Baltimore	233	43	163	27	67	151	44.4%	6	15	40.0%
30	Carolina	234	94	119	21	64	133	48.1%	4	9	44.4%
31	Cincinnati	238	94	126	18	63	142	44.4%	13	19	68.4%
32	Jacksonville	262	83	156	23	64	143	44.8%	11	16	68.8%
	TOTALS	6445	2227	3639	579	1619	4146	39.0%	254	447	56.8%

### AFC OFFENSIVE FIRST DOWN YARDAGE

RANK	TEAM	YDS/PL	PLAYS	YARDS
1	Baltimore	7.21	325	2343
2	Cincinnati	6.24	303	1892
3	Indianapolis	5.87	294	1725
4	Jacksonville	5.74	272	1561
5	Miami	5.33	279	1487
6	Houston	5.24	291	1525
7	Buffalo	5.20	295	1533
8	Kansas City	5.18	283	1467
9	Los Angeles Chargers	5.12	259	1327
10	Tennessee	5.03	266	1339
11	Denver	5.02	287	1440
12	New York Jets	4.76	277	1319
13	Las Vegas	4.71	265	1248
14	Cleveland	4.51	269	1212
15	New England	4.40	282	1240
16	Pittsburgh	4.04	273	1102
	TOTALS	5.26	4520	23760

### **AFC DEFENSIVE FIRST DOWN YARDAGE**

RANK	TEAM	YDS/PL	PLAYS	YARDS
1	New York Jets	4.15	297	1234
2	Las Vegas	4.53	270	1224
3	Kansas City	4.65	246	1143
4	Houston	4.86	254	1234
5	Denver	4.99	287	1432
6	Tennessee	5.21	258	1343
7	Indianapolis	5.30	322	1706
8	Cleveland	5.31	265	1408
9	Cincinnati	5.31	318	1690
10	Buffalo	5.43	299	1625
11	New England	5.44	301	1637
12	Los Angeles Chargers	5.51	267	1471
13	Pittsburgh	5.54	260	1440
14	Baltimore	5.62	316	1776
15	Miami	5.89	264	1554
16	Jacksonville	6.69	334	2234
	TOTALS	5.30	4558	24151

### NFC OFFENSIVE FIRST DOWN YARDAGE

RANK	TEAM	YDS/PL	PLAYS	YARDS
1	Detroit	6.99	292	2042
2	San Francisco	6.78	289	1959
3	Tampa Bay	6.23	285	1776
4	Atlanta	6.16	304	1872
5	Green Bay	6.14	280	1719
6	Philadelphia	6.04	290	1752
7	Arizona	6.04	268	1618
8	Los Angeles Rams	5.58	281	1568
9	Carolina	5.54	247	1368
10	Minnesota	5.47	285	1559
11	Washington	5.41	304	1646
12	Seattle	5.41	290	1568
13	New Orleans	5.27	289	1522
14	New York Giants	5.19	283	1468
15	Dallas	4.62	248	1145
16	Chicago	4.57	265	1211
	TOTALS	5.73	4500	25793

### **NFC DEFENSIVE FIRST DOWN YARDAGE**

RANK	TEAM	YDS/PL	PLAYS	YARDS
1	Minnesota	4.68	262	1225
2	Washington	4.95	294	1454
3	Philadelphia	4.96	253	1254
4	San Francisco	5.11	253	1294
5	Arizona	5.23	277	1450
6	Detroit	5.33	279	1488
7	Los Angeles Rams	5.45	282	1536
8	New York Giants	5.76	261	1503
9	Tampa Bay	5.98	295	1764
10	Atlanta	5.98	310	1855
11	Green Bay	6.00	275	1650
12	Carolina	6.03	302	1822
13	New Orleans	6.10	319	1945
14	Chicago	6.10	263	1605
15	Dallas	6.53	248	1620
16	Seattle	6.70	289	1937
	TOTALS	5.69	4462	25402

### **NFL OFFENSIVE FIRST DOWN YARDAGE**

RANK	TEAM	YDS/PL	PLAYS	YARDS
1	Baltimore	7.21	325	2343
2	Detroit	6.99	292	2042
3	San Francisco	6.78	289	1959
4	Cincinnati	6.24	303	1892
5	Tampa Bay	6.23	285	1776
6	Atlanta	6.16	304	1872
7	Green Bay	6.14	280	1719
8	Philadelphia	6.04	290	1752
9	Arizona	6.04	268	1618
10	Indianapolis	5.87	294	1725
11	Jacksonville	5.74	272	1561
12	Los Angeles Rams	5.58	281	1568
13	Carolina	5.54	247	1368
14	Minnesota	5.47	285	1559
15	Washington	5.41	304	1646
16	Seattle	5.41	290	1568
17	Miami	5.33	279	1487
18	New Orleans	5.27	289	1522
19	Houston	5.24	291	1525
20	Buffalo	5.20	295	1533
21	New York Giants	5.19	283	1468
22	Kansas City	5.18	283	1467
23	Los Angeles Chargers	5.12	259	1327
24	Tennessee	5.03	266	1339
25	Denver	5.02	287	1440
26	New York Jets	4.76	277	1319
27	Las Vegas	4.71	265	1248
28	Dallas	4.62	248	1145
29	Chicago	4.57	265	1211
30	Cleveland	4.51	269	1212
31	New England	4.40	282	1240
32	Pittsburgh	4.04	273	1102
	TOTALS	5.49	9020	49553

### **NFL DEFENSIVE FIRST DOWN YARDAGE**

RANK	TEAM	YDS/PL	PLAYS	YARDS
1	New York Jets	4.15	297	1234
2	Las Vegas	4.53	270	1224
3	Kansas City	4.65	246	1143
4	Minnesota	4.68	262	1225
5	Houston	4.86	254	1234
6	Washington	4.95	294	1454
7	Philadelphia	4.96	253	1254
8	Denver	4.99	287	1432
9	San Francisco	5.11	253	1294
10	Tennessee	5.21	258	1343
11	Arizona	5.23	277	1450
12	Indianapolis	5.30	322	1706
13	Cleveland	5.31	265	1408
14	Cincinnati	5.31	318	1690
15	Detroit	5.33	279	1488
16	Buffalo	5.43	299	1625
17	New England	5.44	301	1637
18	Los Angeles Rams	5.45	282	1536
19	Los Angeles Chargers	5.51	267	1471
20	Pittsburgh	5.54	260	1440
21	Baltimore	5.62	316	1776
22	New York Giants	5.76	261	1503
23	Miami	5.89	264	1554
24	Tampa Bay	5.98	295	1764
25	Atlanta	5.98	310	1855
26	Green Bay	6.00	275	1650
27	Carolina	6.03	302	1822
28	New Orleans	6.10	319	1945
29	Chicago	6.10	263	1605
30	Dallas	6.53	248	1620
31	Jacksonville	6.69	334	2234
32	Seattle	6.70	289	1937
	TOTALS	5.49	9020	49553

### **AFC KICKOFFS (RECEIVING TEAM)**

RANK	TEAM	TOTAL KO	ADJ KO	ТВ	TB%	EZ	EZ%	ОВ	IN20	AVG START
1	Houston	48	48	35	72.9%	43	89.6%	0	1	30.4
2	Los Angeles Chargers	37	35	27	77.1%	31	88.6%	1	1	30.3
3	Denver	48	45	32	71.1%	35	77.8%	2	1	30.3
4	Cincinnati	59	58	36	62.1%	41	70.7%	0	3	30.1
5	Buffalo	47	47	35	74.5%	41	87.2%	1	1	30.0
6	Las Vegas	63	63	51	81.0%	56	88.9%	2	1	29.9
7	Indianapolis	57	57	43	75.4%	51	89.5%	0	3	29.7
8	Miami	50	49	38	77.6%	43	87.8%	1	2	29.5
9	Jacksonville	66	66	47	71.2%	54	81.8%	0	3	29.1
10	New England	56	56	42	75.0%	47	83.9%	0	1	29.1
11	Pittsburgh	42	41	30	73.2%	32	78.0%	0	1	29.0
12	New York Jets	57	56	39	69.6%	47	83.9%	0	0	29.0
13	Kansas City	45	43	32	74.4%	35	81.4%	0	3	28.7
14	Tennessee	58	56	36	64.3%	47	83.9%	1	2	28.6
15	Cleveland	54	54	29	53.7%	35	64.8%	0	3	28.3
16	Baltimore	64	58	35	60.3%	46	79.3%	0	4	28.2
	TOTALS	851	832	587	70.6%	684	82.2%	8	30	29.4

### **AFC KICKOFFS (KICKING TEAM)**

RANK	TEAM	TOTAL KO	ADJ KO	ТВ	TB%	EZ	EZ%	ОВ	IN20	AVG START
1	Denver	54	51	36	70.6%	44	86.3%	2	2	28.6
2	Las Vegas	46	42	24	57.1%	29	69.0%	1	2	28.7
3	Miami	48	46	34	73.9%	38	82.6%	1	3	28.8
4	New York Jets	46	46	33	71.7%	39	84.8%	0	2	28.9
5	Houston	54	52	30	57.7%	36	69.2%	2	1	29.3
6	Cincinnati	63	61	50	82.0%	56	91.8%	0	2	29.5
7	Kansas City	53	52	42	80.8%	48	92.3%	1	1	29.5
8	Baltimore	68	68	52	76.5%	60	88.2%	0	4	29.5
9	Cleveland	41	39	21	53.8%	31	79.5%	0	3	29.5
10	Pittsburgh	57	57	35	61.4%	45	78.9%	0	2	29.6
11	New England	45	44	32	72.7%	38	86.4%	1	0	29.7
12	Indianapolis	55	53	46	86.8%	52	98.1%	0	0	29.7
13	Jacksonville	48	47	41	87.2%	44	93.6%	0	0	29.8
14	Los Angeles Chargers	53	53	36	67.9%	44	83.0%	1	0	30.1
15	Buffalo	66	66	54	81.8%	59	89.4%	1	2	30.5
16	Tennessee	40	38	30	78.9%	34	89.5%	0	1	32.9
	TOTALS	837	815	596	73.1%	697	85.5%	10	25	29.6

### **NFC KICKOFFS (RECEIVING TEAM)**

RANK	TEAM	TOTAL KO	ADJ KO	ТВ	TB%	EZ	EZ%	ОВ	IN20	AVG START
1	Detroit	45	44	36	81.8%	39	88.6%	1	0	31.0
2	Washington	54	53	34	64.2%	40	75.5%	1	0	30.6
3	Arizona	53	52	32	61.5%	41	78.8%	1	1	30.5
4	Seattle	54	52	31	59.6%	42	80.8%	0	2	30.3
5	Dallas	56	56	34	60.7%	47	83.9%	1	3	30.3
6	Chicago	47	44	30	68.2%	39	88.6%	1	0	30.2
7	Tampa Bay	56	54	38	70.4%	46	85.2%	1	1	30.1
8	New York Giants	52	50	24	48.0%	30	60.0%	1	1	29.8
9	San Francisco	48	47	33	70.2%	38	80.9%	1	2	29.6
10	Minnesota	39	36	29	80.6%	32	88.9%	1	0	29.6
11	Los Angeles Rams	54	52	40	76.9%	42	80.8%	0	1	29.6
12	Green Bay	48	46	37	80.4%	42	91.3%	1	1	28.7
13	New Orleans	60	58	36	62.1%	46	79.3%	0	1	28.7
14	Atlanta	64	63	42	66.7%	49	77.8%	0	3	28.5
15	Philadelphia	46	45	27	60.0%	33	73.3%	0	3	28.2
16	Carolina	66	64	32	50.0%	44	68.8%	1	5	28.2
	TOTALS	842	816	535	65.6%	650	79.7%	11	24	29.6

### **NFC KICKOFFS (KICKING TEAM)**

RANK	TEAM	TOTAL KO	ADJ KO	ТВ	TB%	EZ	EZ%	ОВ	IN20	AVG START
1	New Orleans	59	58	16	27.6%	29	50.0%	0	5	27.2
2	Seattle	51	50	27	54.0%	35	70.0%	0	3	28.2
3	Dallas	46	42	18	42.9%	21	50.0%	1	2	28.3
4	Green Bay	52	50	27	54.0%	37	74.0%	1	3	28.5
5	Washington	68	65	17	26.2%	28	43.1%	1	2	28.7
6	Philadelphia	54	54	43	79.6%	50	92.6%	0	4	29.3
7	Carolina	40	39	16	41.0%	20	51.3%	3	1	29.3
8	Minnesota	56	55	48	87.3%	50	90.9%	0	1	29.4
9	Detroit	66	66	52	78.8%	61	92.4%	0	0	29.6
10	Tampa Bay	61	59	47	79.7%	52	88.1%	0	0	29.6
11	Atlanta	56	55	34	61.8%	42	76.4%	0	4	29.7
12	Chicago	47	46	26	56.5%	37	80.4%	0	1	29.7
13	New York Giants	43	42	34	81.0%	39	92.9%	1	0	29.8
14	Los Angeles Rams	50	49	45	91.8%	49	100.0%	0	0	29.9
15	San Francisco	58	55	34	61.8%	42	76.4%	1	3	30.7
16	Arizona	49	48	42	87.5%	45	93.8%	1	0	30.9
	TOTALS	856	833	526	63.1%	637	76.5%	9	29	29.3

### **NFL KICKOFFS (RECEIVING TEAM)**

RANK	TEAM	TOTAL KO	ADJ KO	ТВ	TB%	EZ	EZ%	ОВ	IN20	AVG START
1	Detroit	45	44	36	81.8%	39	88.6%	1	0	31.0
2	Washington	54	53	34	64.2%	40	75.5%	1	0	30.6
3	Arizona	53	52	32	61.5%	41	78.8%	1	1	30.5
4	Houston	48	48	35	72.9%	43	89.6%	0	1	30.4
5	Seattle	54	52	31	59.6%	42	80.8%	0	2	30.3
6	Los Angeles Chargers	37	35	27	77.1%	31	88.6%	1	1	30.3
7	Dallas	56	56	34	60.7%	47	83.9%	1	3	30.3
8	Denver	48	45	32	71.1%	35	77.8%	2	1	30.3
9	Chicago	47	44	30	68.2%	39	88.6%	1	0	30.2
10	Cincinnati	59	58	36	62.1%	41	70.7%	0	3	30.1
11	Tampa Bay	56	54	38	70.4%	46	85.2%	1	1	30.1
12	Buffalo	47	47	35	74.5%	41	87.2%	1	1	30.0
13	Las Vegas	63	63	51	81.0%	56	88.9%	2	1	29.9
14	New York Giants	52	50	24	48.0%	30	60.0%	1	1	29.8
15	Indianapolis	57	57	43	75.4%	51	89.5%	0	3	29.7
16	San Francisco	48	47	33	70.2%	38	80.9%	1	2	29.6
17	Minnesota	39	36	29	80.6%	32	88.9%	1	0	29.6
18	Los Angeles Rams	54	52	40	76.9%	42	80.8%	0	1	29.6
19	Miami	50	49	38	77.6%	43	87.8%	1	2	29.5
20	Jacksonville	66	66	47	71.2%	54	81.8%	0	3	29.1
21	New England	56	56	42	75.0%	47	83.9%	0	1	29.1
22	Pittsburgh	42	41	30	73.2%	32	78.0%	0	1	29.0
23	New York Jets	57	56	39	69.6%	47	83.9%	0	0	29.0
24	Green Bay	48	46	37	80.4%	42	91.3%	1	1	28.7
25	New Orleans	60	58	36	62.1%	46	79.3%	0	1	28.7
26	Kansas City	45	43	32	74.4%	35	81.4%	0	3	28.7
27	Tennessee	58	56	36	64.3%	47	83.9%	1	2	28.6
28	Atlanta	64	63	42	66.7%	49	77.8%	0	3	28.5
29	Cleveland	54	54	29	53.7%	35	64.8%	0	3	28.3
30	Philadelphia	46	45	27	60.0%	33	73.3%	0	3	28.2
31	Carolina	66	64	32	50.0%	44	68.8%	1	5	28.2
32	Baltimore	64	58	35	60.3%	46	79.3%	0	4	28.2
	TOTALS	3386	3296	2244	68.1%	2668	80.9%	38	108	29.5

### **NFL KICKOFFS (KICKING TEAM)**

RANK	TEAM	TOTAL KO	ADJ KO	ТВ	TB%	EZ	EZ%	ОВ	IN20	AVG START
1	New Orleans	59	58	16	27.6%	29	50.0%	0	5	27.2
2	Seattle	51	50	27	54.0%	35	70.0%	0	3	28.2
3	Dallas	46	42	18	42.9%	21	50.0%	1	2	28.3
4	Green Bay	52	50	27	54.0%	37	74.0%	1	3	28.5
5	Denver	54	51	36	70.6%	44	86.3%	2	2	28.6
6	Washington	68	65	17	26.2%	28	43.1%	1	2	28.7
7	Las Vegas	46	42	24	57.1%	29	69.0%	1	2	28.7
8	Miami	48	46	34	73.9%	38	82.6%	1	3	28.8
9	New York Jets	46	46	33	71.7%	39	84.8%	0	2	28.9
10	Houston	54	52	30	57.7%	36	69.2%	2	1	29.3
11	Philadelphia	54	54	43	79.6%	50	92.6%	0	4	29.3
12	Carolina	40	39	16	41.0%	20	51.3%	3	1	29.3
13	Minnesota	56	55	48	87.3%	50	90.9%	0	1	29.4
14	Cincinnati	63	61	50	82.0%	56	91.8%	0	2	29.5
15	Kansas City	53	52	42	80.8%	48	92.3%	1	1	29.5
16	Baltimore	68	68	52	76.5%	60	88.2%	0	4	29.5
17	Cleveland	41	39	21	53.8%	31	79.5%	0	3	29.5
18	Detroit	66	66	52	78.8%	61	92.4%	0	0	29.6
19	Pittsburgh	57	57	35	61.4%	45	78.9%	0	2	29.6
20	Tampa Bay	61	59	47	79.7%	52	88.1%	0	0	29.6
21	Atlanta	56	55	34	61.8%	42	76.4%	0	4	29.7
22	Chicago	47	46	26	56.5%	37	80.4%	0	1	29.7
23	New England	45	44	32	72.7%	38	86.4%	1	0	29.7
24	Indianapolis	55	53	46	86.8%	52	98.1%	0	0	29.7
25	Jacksonville	48	47	41	87.2%	44	93.6%	0	0	29.8
26	New York Giants	43	42	34	81.0%	39	92.9%	1	0	29.8
27	Los Angeles Rams	50	49	45	91.8%	49	100.0%	0	0	29.9
28	Los Angeles Chargers	53	53	36	67.9%	44	83.0%	1	0	30.1
29	Buffalo	66	66	54	81.8%	59	89.4%	1	2	30.5
30	San Francisco	58	55	34	61.8%	42	76.4%	1	3	30.7
31	Arizona	49	48	42	87.5%	45	93.8%	1	0	30.9
32	Tennessee	40	38	30	78.9%	34	89.5%	0	1	32.9
	TOTALS	3386	3296	2244	68.1%	2668	80.9%	38	108	29.5

### **AFC PLAYER SINGLE-GAME HIGHS**

CATEGORY	TOTAL	PLAYER	GAME	DETAILS
Points	18			4 times in non-overtime games
Passing Yards	428	Joe Burrow	CIN at BAL, Nov. 7	34-56, 428 YDS, 4 TD, 0 INT
Longest Pass	98	Will Levis	TEN vs. MIN, Nov. 17	to Nick Westbrook-Ikhine (TD)
Passing Touchdowns	5			3 times, -1 in non-overtime games
	5			3 times, 2 in non-overtime games
Rushing Yards	199	Derrick Henry	BAL vs. BUF, Sep. 29	24-199, 1 TD
Rushing Attempts	30	Joe Mixon	HOU at IND, Sep. 8	30-159, 1 TD
Longest Rush	87	Derrick Henry	BAL vs. BUF, Sep. 29	(TD)
Receptions	14	Travis Kelce	KC vs. TB, Nov. 4 (OT)	14-100, 0 TD
	13	Garrett Wilson	NYJ at MIN, Oct. 6	13-101, 1 TD
	13	Brock Bowers	LV at MIA, Nov. 17	13-126, 1 TD
Receiving Yards	264	Ja'Marr Chase	CIN at BAL, Nov. 7	11-264, 3 TD
Kickoff Return Yards	139	JaMycal Hasty	NE vs. HOU, Oct. 13	6-139, 0 TD
Kickoff Returns	6	JaMycal Hasty	NE vs. HOU, Oct. 13	6-139, 0 TD
	6	Chris Collier	BAL at CLE, Oct. 27	6-134, 0 TD
Longest Kickoff Return	100	Charlie Jones	CIN at CLE, Oct. 20	(TD)
Punt Return Yards	96	Parker Washington	JAX vs. NE, Oct. 20	1-96, 2 FC, 1 TD
Punt Returns	5			9 times in non-overtime games
Longest Punt Return	96	Parker Washington	JAX vs. NE, Oct. 20	(TD)
Interceptions	2			7 times, 6 in non-overtime games
Longest Interception Return	100	Pat Surtain II	DEN vs. LV, Oct. 6	(TD)
Sacks	4.0	Trey Hendrickson	CIN vs. LV, Nov. 3	
Scrimmage Yards	264	Ja'Marr Chase	CIN at BAL, Nov. 7	Rush: 0-0, Rec: 11-264
Longest Punt	84	Corey Bojorquez	CLE at LV, Sep. 29	
Punts	8			5 times in non-overtime games
Field Goals Made	6	Chris Boswell	PIT at ATL, Sep. 8	6-6, 57 long
	6	Chris Boswell	PIT vs. BAL, Nov. 17	6-6, 57 long
Longest Field Goal	63	Joey Slye	NE at SF, Sep. 29	

### **NFC PLAYER SINGLE-GAME HIGHS**

Passing Yards         509         Kirk Cousins         ATL vs. TB, Oct. 3 (OT)         42-58, 509 YDS, 4 TD, 1 INT           Longest Pass         97         Sam Darnold         MIN vs. SF, Sep. 15         to Justin Jefferson (TD)           Passing Touchdowns         4         11 times, 10 in non-overtime games           Rushing Yards         176         Saquon Barkley         PHII at NYG, Oct. 20         17-176, 1 TD           Rushing Attempts         32         Josh Jacobs         GB vs. IND, Sep. 15         32-151, 0 TD           Longest Rush         76         Isaac Guerendo         SF at SEA, Oct. 10           Receptions         14         Cooper Kupp         LAR at DET, Sep. 8 (OT)         14-110, 1 TD           Receiving Yards         180         Jaxon Smith-Njigba         SEA vs. LAR, Nov. 3 (OT)         7-180, 2 TD           Kickoff Return Yards         204         Raheem Blackshear         CAR at NO, Sep. 8         8-204, 0 TD           Kickoff Return Yards         8         Raheem Blackshear         CAR at NO, Sep. 8         8-204, 0 TD           Longest Kickoff Return         97         Laviska Shenault Jr.         SEA vs. SF, Oct. 10         (TD)           Punt Return Yards         190         Kalif Raymond         DET vs. TEN, Oct. 27         5-190, 1 FC, 1 TD           Lo	CATEGORY	TOTAL	PLAYER	GAME	DETAILS
MIN vs. SF, Sep. 15	Points	24	Alvin Kamara	NO at DAL, Sep. 15	4 TD
Longest Pass   97   Sam Darnold   MIN vs. SF, Sep. 15   to Justin Jefferson (TD)	Passing Yards	509	Kirk Cousins	ATL vs. TB, Oct. 3 (OT)	42-58, 509 YDS, 4 TD, 1 INT
Passing Touchdowns         4         11 times, 10 in non-overtime games           Rushing Yards         176         Saquon Barkley         PHI at NYG, Oct. 20         17-176, 1 TD           Rushing Attempts         32         Josh Jacobs         GB vs. IND, Sep. 15         32-151, 0 TD           Longest Rush         76         Isaac Guerendo         SF at SEA, Oct. 10           Receptions         14         Cooper Kupp         LAR at DET, Sep. 8 (OT)         14-110, 1 TD           Receiving Yards         180         Jaxon Smith-Njigba         SEA vs. LAR, Nov. 3 (OT)         7-180, 2 TD           Receiving Yards         180         Jaxon Smith-Njigba         SEA vs. LAR, Nov. 3 (OT)         7-180, 2 TD           Kickoff Return Yards         204         Raheem Blackshear         CAR at NO, Sep. 8         8-204, 0 TD           Kickoff Returns         8         Raheem Blackshear         CAR at NO, Sep. 8         8-204, 0 TD           Longest Kickoff Return         97         Laviska Shenault Jr.         SEA vs. SF, Oct. 10         (TD)           Punt Return Yards         190         Kalif Raymond         DET vs. TEN, Oct. 27         5-190, 1 FC, 1 TD           Punt Return         90         Kalif Raymond         DET vs. TEN, Oct. 27         (TD)           Interceptions         2<		412	Jared Goff	DET vs. JAX, Nov. 17	24-29, 412 YDS, 4 TD, 0 INT
Rushing Yards         176         Saquon Barkley         PHI at NYG, Oct. 20         17-176, 1 TD           Rushing Attempts         32         Josh Jacobs         GB vs. IND, Sep. 15         32-151, 0 TD           Longest Rush         76         Isaac Guerendo         SF at SEA, Oct. 10           Receptions         14         Cooper Kupp         LAR at DET, Sep. 8 (OT)         14-110, 1 TD           Receiving Yards         180         Jaxon Smith-Njigba         SEA vs. LAR, Nov. 3 (OT)         7-180, 2 TD           Kickoff Return Yards         204         Raheem Blackshear         CAR at NO, Sep. 8         8-204, 0 TD           Kickoff Returns         8         Raheem Blackshear         CAR at NO, Sep. 8         8-204, 0 TD           Longest Kickoff Return         97         Laviska Shenault Jr.         SEA vs. SF, Oct. 10         (TD)           Punt Return Yards         190         Kalif Raymond         DET vs. TEN, Oct. 27         5-190, 1 FC, 1 TD           Punt Return         90         Kalif Raymond         DET vs. TEN, Oct. 27         (TD)           Interceptions         2         4 times, 3 in non-overtime games           Longest Interception Return         67         Dante Fowler Jr.         WAS vs. CAR, Oct. 20         (TD)           Sacks         4.0 <t< td=""><td>Longest Pass</td><td>97</td><td>Sam Darnold</td><td>MIN vs. SF, Sep. 15</td><td>to Justin Jefferson (TD)</td></t<>	Longest Pass	97	Sam Darnold	MIN vs. SF, Sep. 15	to Justin Jefferson (TD)
Rushing Attempts         32         Josh Jacobs         GB vs. IND, Sep. 15         32-151, 0 TD           Longest Rush         76         Isaac Guerendo         SF at SEA, Oct. 10           Receptions         14         Cooper Kupp         LAR at DET, Sep. 8 (OT)         14-110, 1 TD           Receiving Yards         180         Jaxon Smith-Njigba         SEA vs. LAR, Nov. 3 (OT)         7-180, 2 TD           Receiving Yards         180         Jaxon Smith-Njigba         SEA vs. LAR, Nov. 3 (OT)         7-180, 2 TD           Kickoff Return         175         Jauan Jennings         SF at LAR, Sep. 22         11-175, 3 TD           Kickoff Return Yards         204         Raheem Blackshear         CAR at NO, Sep. 8         8-204, 0 TD           Kickoff Returns         8         Raheem Blackshear         CAR at NO, Sep. 8         8-204, 0 TD           Longest Kickoff Return         97         Laviska Shenault Jr.         SEA vs. SF, Oct. 10         (TD)           Punt Return Yards         190         Kalif Raymond         DET vs. TEN, Oct. 27         5-190, 1 FC, 1 TD           Punt Return         5         4 times in non-overtime games           Longest Punt Return         90         Kalif Raymond         DET vs. TEN, Oct. 27         (TD)           Interceptions         2	Passing Touchdowns	4			11 times, 10 in non-overtime games
Longest Rush         76         Isaac Guerendo         SF at SEA, Oct. 10           Receptions         14         Cooper Kupp         LAR at DET, Sep. 8 (OT)         14-110, 1 TD           Receiving Yards         180         Jaxon Smith-Njigba         SEA vs. LAR, Nov. 3 (OT)         7-180, 2 TD           Receiving Yards         180         Jaxon Smith-Njigba         SEA vs. LAR, Nov. 3 (OT)         7-180, 2 TD           Kickoff Return Yards         204         Raheem Blackshear         CAR at NO, Sep. 8         8-204, 0 TD           Kickoff Return         97         Laviska Shenault Jr.         SEA vs. SF, Oct. 10         (TD)           Longest Kickoff Return         97         Laviska Shenault Jr.         SEA vs. SF, Oct. 10         (TD)           Punt Return Yards         190         Kalif Raymond         DET vs. TEN, Oct. 27         5-190, 1 FC, 1 TD           Punt Returns         5         4 times in non-overtime games           Longest Punt Return         90         Kalif Raymond         DET vs. TEN, Oct. 27         (TD)           Interceptions         2         4 times, 3 in non-overtime games           Longest Interception Return         67         Dante Fowler Jr.         WAS vs. CAR, Oct. 20         (TD)           Scrimmage Yards         215         Alvin Kamara	Rushing Yards	176	Saquon Barkley	PHI at NYG, Oct. 20	17-176, 1 TD
Receptions         14         Cooper Kupp         LAR at DET, Sep. 8 (OT)         14-110, 1 TD           Receiving Yards         180         Jaxon Smith-Njigba         SEA vs. LAR, Nov. 3 (OT)         7-180, 2 TD           Kickoff Return Yards         204         Raheem Blackshear         CAR at NO, Sep. 8         8-204, 0 TD           Kickoff Returns         8         Raheem Blackshear         CAR at NO, Sep. 8         8-204, 0 TD           Longest Kickoff Return         97         Laviska Shenault Jr.         SEA vs. SF, Oct. 10         (TD)           Punt Return Yards         190         Kalif Raymond         DET vs. TEN, Oct. 27         5-190, 1 FC, 1 TD           Punt Returns         5         4 times in non-overtime games           Longest Punt Return         90         Kalif Raymond         DET vs. TEN, Oct. 27         (TD)           Interceptions         2         4 times, 3 in non-overtime games           Longest Interception Return         67         Dante Fowler Jr.         WAS vs. CAR, Oct. 20         (TD)           Scrimmage Yards         215         Alvin Kamara         NO at CAR, Nov. 3         Rush: 29-155, Rec: 6-60           Longest Punt         74         Daniel Whelan         GB vs. MIN, Sep. 29           Total Watt Haack         NYG vs. PHI, Oct. 20         11-517	Rushing Attempts	32	Josh Jacobs	GB vs. IND, Sep. 15	32-151, 0 TD
13   CeeDee Lamb   DAL at SF, Oct. 27   13-146, 2 TD	Longest Rush	76	Isaac Guerendo	SF at SEA, Oct. 10	
Receiving Yards         180         Jaxon Smith-Njigba         SEA vs. LAR, Nov. 3 (OT)         7-180, 2 TD           Kickoff Return Yards         204         Raheem Blackshear         CAR at NO, Sep. 8         8-204, 0 TD           Kickoff Returns         8         Raheem Blackshear         CAR at NO, Sep. 8         8-204, 0 TD           Longest Kickoff Return         97         Laviska Shenault Jr.         SEA vs. SF, Oct. 10         (TD)           Punt Return Yards         190         Kalif Raymond         DET vs. TEN, Oct. 27         5-190, 1 FC, 1 TD           Punt Returns         5         4 times in non-overtime games           Longest Punt Return         90         Kalif Raymond         DET vs. TEN, Oct. 27         (TD)           Interceptions         2         4 times, 3 in non-overtime games           Longest Interception Return         67         Dante Fowler Jr.         WAS vs. CAR, Oct. 20         (TD)           Sacks         4.0         Aidan Hutchinson         DET vs. TB, Sep. 15           Scrimmage Yards         215         Alvin Kamara         NO at CAR, Nov. 3         Rush: 29-155, Rec: 6-60           Longest Punt         74         Daniel Whelan         GB vs. MIN, Sep. 29           74         Tress Way         WAS vs. PIT, Nov. 10           Punts <td>Receptions</td> <td>14</td> <td>Cooper Kupp</td> <td>LAR at DET, Sep. 8 (OT)</td> <td>14-110, 1 TD</td>	Receptions	14	Cooper Kupp	LAR at DET, Sep. 8 (OT)	14-110, 1 TD
175   Jauan Jennings   SF at LAR, Sep. 22   11-175, 3 TD		13	CeeDee Lamb	DAL at SF, Oct. 27	13-146, 2 TD
Kickoff Return Yards         204         Raheem Blackshear         CAR at NO, Sep. 8         8-204, 0 TD           Kickoff Returns         8         Raheem Blackshear         CAR at NO, Sep. 8         8-204, 0 TD           Longest Kickoff Return         97         Laviska Shenault Jr.         SEA vs. SF, Oct. 10         (TD)           Punt Return Yards         190         Kalif Raymond         DET vs. TEN, Oct. 27         5-190, 1 FC, 1 TD           Punt Returns         5         4 times in non-overtime games           Longest Punt Return         90         Kalif Raymond         DET vs. TEN, Oct. 27         (TD)           Interceptions         2         4 times, 3 in non-overtime games           Longest Interception Return         67         Dante Fowler Jr.         WAS vs. CAR, Oct. 20         (TD)           Sacks         4.0         Aidan Hutchinson         DET vs. TB, Sep. 15         (TD)           Scrimmage Yards         215         Alvin Kamara         NO at CAR, Nov. 3         Rush: 29-155, Rec: 6-60           Longest Punt         74         Daniel Whelan         GB vs. MIN, Sep. 29           74         Tress Way         WAS vs. PIT, Nov. 10           Punts         11         Matt Haack         NYG vs. PHI, Oct. 20         11-517 (47.0)           Field G	Receiving Yards	180	Jaxon Smith-Njigba	SEA vs. LAR, Nov. 3 (OT)	7-180, 2 TD
Kickoff Returns         8         Raheem Blackshear         CAR at NO, Sep. 8         8-204, 0 TD           Longest Kickoff Return         97         Laviska Shenault Jr.         SEA vs. SF, Oct. 10         (TD)           Punt Return Yards         190         Kalif Raymond         DET vs. TEN, Oct. 27         5-190, 1 FC, 1 TD           Punt Returns         5         4 times in non-overtime games           Longest Punt Return         90         Kalif Raymond         DET vs. TEN, Oct. 27         (TD)           Interceptions         2         4 times, 3 in non-overtime games           Longest Interception Return         67         Dante Fowler Jr.         WAS vs. CAR, Oct. 20         (TD)           Sacks         4.0         Aidan Hutchinson         DET vs. TB, Sep. 15         (TD)           Scrimmage Yards         215         Alvin Kamara         NO at CAR, Nov. 3         Rush: 29-155, Rec: 6-60           Longest Punt         74         Daniel Whelan         GB vs. MIN, Sep. 29           74         Tress Way         WAS vs. PIT, Nov. 10           Punts         11         Matt Haack         NYG vs. PHI, Oct. 20         11-517 (47.0)           Field Goals Made         7         Austin Seibert         WAS vs. NYG, Sep. 15         7-7, 45 long		175	Jauan Jennings	SF at LAR, Sep. 22	11-175, 3 TD
Longest Kickoff Return         97         Laviska Shenault Jr.         SEA vs. SF, Oct. 10         (TD)           Punt Return Yards         190         Kalif Raymond         DET vs. TEN, Oct. 27         5-190, 1 FC, 1 TD           Punt Returns         5         4 times in non-overtime games           Longest Punt Return         90         Kalif Raymond         DET vs. TEN, Oct. 27         (TD)           Interceptions         2         4 times, 3 in non-overtime games           Longest Interception Return         67         Dante Fowler Jr.         WAS vs. CAR, Oct. 20         (TD)           Sacks         4.0         Aidan Hutchinson         DET vs. TB, Sep. 15         (TD)           Scrimmage Yards         215         Alvin Kamara         NO at CAR, Nov. 3         Rush: 29-155, Rec: 6-60           Longest Punt         74         Daniel Whelan         GB vs. MIN, Sep. 29           74         Tress Way         WAS vs. PIT, Nov. 10           Punts         11         Matt Haack         NYG vs. PHI, Oct. 20         11-517 (47.0)           Field Goals Made         7         Austin Seibert         WAS vs. NYG, Sep. 15         7-7, 45 long	Kickoff Return Yards	204	Raheem Blackshear	CAR at NO, Sep. 8	8-204, 0 TD
Punt Return Yards         190         Kalif Raymond         DET vs. TEN, Oct. 27         5-190, 1 FC, 1 TD           Punt Returns         5         4 times in non-overtime games           Longest Punt Return         90         Kalif Raymond         DET vs. TEN, Oct. 27         (TD)           Interceptions         2         4 times, 3 in non-overtime games           Longest Interception Return         67         Dante Fowler Jr.         WAS vs. CAR, Oct. 20         (TD)           Sacks         4.0         Aidan Hutchinson         DET vs. TB, Sep. 15         (TD)           Scrimmage Yards         215         Alvin Kamara         NO at CAR, Nov. 3         Rush: 29-155, Rec: 6-60           Longest Punt         74         Daniel Whelan         GB vs. MIN, Sep. 29           74         Tress Way         WAS vs. PIT, Nov. 10           Punts         11         Matt Haack         NYG vs. PHI, Oct. 20         11-517 (47.0)           Field Goals Made         7         Austin Seibert         WAS vs. NYG, Sep. 15         7-7, 45 long	Kickoff Returns	8	Raheem Blackshear	CAR at NO, Sep. 8	8-204, 0 TD
Punt Returns         5         4 times in non-overtime games           Longest Punt Return         90         Kalif Raymond         DET vs. TEN, Oct. 27         (TD)           Interceptions         2         4 times, 3 in non-overtime games           Longest Interception Return         67         Dante Fowler Jr.         WAS vs. CAR, Oct. 20         (TD)           Sacks         4.0         Aidan Hutchinson         DET vs. TB, Sep. 15           Scrimmage Yards         215         Alvin Kamara         NO at CAR, Nov. 3         Rush: 29-155, Rec: 6-60           Longest Punt         74         Daniel Whelan         GB vs. MIN, Sep. 29           74         Tress Way         WAS vs. PIT, Nov. 10           Punts         11         Matt Haack         NYG vs. PHI, Oct. 20         11-517 (47.0)           Field Goals Made         7         Austin Seibert         WAS vs. NYG, Sep. 15         7-7, 45 long	Longest Kickoff Return	97	Laviska Shenault Jr.	SEA vs. SF, Oct. 10	(TD)
Longest Punt Return   90   Kalif Raymond   DET vs. TEN, Oct. 27   (TD)	Punt Return Yards	190	Kalif Raymond	DET vs. TEN, Oct. 27	5-190, 1 FC, 1 TD
Interceptions   2	Punt Returns	5			4 times in non-overtime games
Longest Interception Return         67         Dante Fowler Jr.         WAS vs. CAR, Oct. 20         (TD)           Sacks         4.0         Aidan Hutchinson         DET vs. TB, Sep. 15           Scrimmage Yards         215         Alvin Kamara         NO at CAR, Nov. 3         Rush: 29-155, Rec: 6-60           Longest Punt         74         Daniel Whelan         GB vs. MIN, Sep. 29           74         Tress Way         WAS vs. PIT, Nov. 10           Punts         11         Matt Haack         NYG vs. PHI, Oct. 20         11-517 (47.0)           Field Goals Made         7         Austin Seibert         WAS vs. NYG, Sep. 15         7-7, 45 long	Longest Punt Return	90	Kalif Raymond	DET vs. TEN, Oct. 27	(TD)
Sacks         4.0         Aidan Hutchinson         DET vs. TB, Sep. 15           Scrimmage Yards         215         Alvin Kamara         NO at CAR, Nov. 3         Rush: 29-155, Rec: 6-60           Longest Punt         74         Daniel Whelan         GB vs. MIN, Sep. 29           74         Tress Way         WAS vs. PIT, Nov. 10           Punts         11         Matt Haack         NYG vs. PHI, Oct. 20         11-517 (47.0)           Field Goals Made         7         Austin Seibert         WAS vs. NYG, Sep. 15         7-7, 45 long	Interceptions	2			4 times, 3 in non-overtime games
Scrimmage Yards         215         Alvin Kamara         NO at CAR, Nov. 3         Rush: 29-155, Rec: 6-60           Longest Punt         74         Daniel Whelan         GB vs. MIN, Sep. 29           74         Tress Way         WAS vs. PIT, Nov. 10           Punts         11         Matt Haack         NYG vs. PHI, Oct. 20         11-517 (47.0)           Field Goals Made         7         Austin Seibert         WAS vs. NYG, Sep. 15         7-7, 45 long	Longest Interception Return	67	Dante Fowler Jr.	WAS vs. CAR, Oct. 20	(TD)
Longest Punt         74         Daniel Whelan         GB vs. MIN, Sep. 29           74         Tress Way         WAS vs. PIT, Nov. 10           Punts         11         Matt Haack         NYG vs. PHI, Oct. 20         11-517 (47.0)           Field Goals Made         7         Austin Seibert         WAS vs. NYG, Sep. 15         7-7, 45 long	Sacks	4.0	Aidan Hutchinson	DET vs. TB, Sep. 15	
74         Tress Way         WAS vs. PIT, Nov. 10           Punts         11         Matt Haack         NYG vs. PHI, Oct. 20         11-517 (47.0)           Field Goals Made         7         Austin Seibert         WAS vs. NYG, Sep. 15         7-7, 45 long	Scrimmage Yards	215	Alvin Kamara	NO at CAR, Nov. 3	Rush: 29-155, Rec: 6-60
Punts 11 Matt Haack NYG vs. PHI, Oct. 20 11-517 (47.0) Field Goals Made 7 Austin Seibert WAS vs. NYG, Sep. 15 7-7, 45 long	Longest Punt	74	Daniel Whelan	GB vs. MIN, Sep. 29	
Field Goals Made 7 Austin Seibert WAS vs. NYG, Sep. 15 7-7, 45 long		74	Tress Way	WAS vs. PIT, Nov. 10	
	Punts	11	Matt Haack	NYG vs. PHI, Oct. 20	11-517 (47.0)
Longest Field Goal 65 Brandon Aubrey DAL vs. BAL, Sep. 22	Field Goals Made	7	Austin Seibert	WAS vs. NYG, Sep. 15	7-7, 45 long
	Longest Field Goal	65	Brandon Aubrey	DAL vs. BAL, Sep. 22	

### **NFL PLAYER SINGLE-GAME HIGHS**

CATEGORY	TOTAL	PLAYER	GAME	DETAILS
Points	24	Alvin Kamara	NO at DAL, Sep. 15	4 TD
Passing Yards	509	Kirk Cousins	ATL vs. TB, Oct. 3 (OT)	42-58, 509 YDS, 4 TD, 1 INT
	428	Joe Burrow	CIN at BAL, Nov. 7	34-56, 428 YDS, 4 TD, 0 INT
Longest Pass	98	Will Levis	TEN vs. MIN, Nov. 17	to Nick Westbrook-Ikhine (TD)
Passing Touchdowns	5			3 times, -1 in non-overtime games
	5			3 times, 2 in non-overtime games
Rushing Yards	199	Derrick Henry	BAL vs. BUF, Sep. 29	24-199, 1 TD
Rushing Attempts	32	Josh Jacobs	GB vs. IND, Sep. 15	32-151, 0 TD
Longest Rush	87	Derrick Henry	BAL vs. BUF, Sep. 29	(TD)
Receptions	14	Cooper Kupp	LAR at DET, Sep. 8 (OT)	14-110, 1 TD
	14	Travis Kelce	KC vs. TB, Nov. 4 (OT)	14-100, 0 TD
	13			3 times in non-overtime games
Receiving Yards	264	Ja'Marr Chase	CIN at BAL, Nov. 7	11-264, 3 TD
Kickoff Return Yards	204	Raheem Blackshear	CAR at NO, Sep. 8	8-204, 0 TD
Kickoff Returns	8	Raheem Blackshear	CAR at NO, Sep. 8	8-204, 0 TD
Longest Kickoff Return	100	Charlie Jones	CIN at CLE, Oct. 20	(TD)
Punt Return Yards	190	Kalif Raymond	DET vs. TEN, Oct. 27	5-190, 1 FC, 1 TD
Punt Returns	5			13 times in non-overtime games
Longest Punt Return	96	Parker Washington	JAX vs. NE, Oct. 20	(TD)
Interceptions	2			11 times, 9 in non-overtime games
Longest Interception Return	100	Pat Surtain II	DEN vs. LV, Oct. 6	(TD)
Sacks	4.0	Aidan Hutchinson	DET vs. TB, Sep. 15	
Scrimmage Yards	264	Ja'Marr Chase	CIN at BAL, Nov. 7	Rush: 0-0, Rec: 11-264
Longest Punt	84	Corey Bojorquez	CLE at LV, Sep. 29	
Punts	11	Matt Haack	NYG vs. PHI, Oct. 20	11-517 (47.0)
Field Goals Made	7	Austin Seibert	WAS vs. NYG, Sep. 15	7-7, 45 long
Longest Field Goal	65	Brandon Aubrey	DAL vs. BAL, Sep. 22	

### **300-YARD PASSING GAMES**

	IND I ASSING CAMES		
YARDS	PLAYER	GAME	DETAILS
509	Kirk Cousins	ATL vs. TB, Oct. 3 (OT)	42-58, 4 TD, 1 INT
428	Joe Burrow	CIN at BAL, Nov. 7	34-56, 4 TD, 0 INT
412	Jared Goff	DET vs. JAX, Nov. 17	24-29, 4 TD, 0 INT
395	Geno Smith	SEA at DET, Sep. 30	38-56, 1 TD, 1 INT
395	Jameis Winston	CLE at NO, Nov. 17	30-46, 2 TD, 0 INT
392	Joe Burrow	CIN vs. BAL, Oct. 6 (OT)	30-39, 5 TD, 1 INT
389	Jordan Love	GB vs. MIN, Sep. 29	32-54, 4 TD, 3 INT
379	Dak Prescott	DAL vs. BAL, Sep. 22	28-51, 2 TD, 0 INT
371	Trevor Lawrence	JAX vs. IND, Oct. 6	28-34, 2 TD, 1 INT
370	Baker Mayfield	TB vs. BAL, Oct. 21	31-45, 3 TD, 2 INT
363	Caleb Williams	CHI at IND, Sep. 22	33-52, 2 TD, 2 INT
363	Geno Smith	SEA vs. LAR, Nov. 3 (OT)	21-34, 3 TD, 3 INT
359	Joe Flacco	IND at JAX, Oct. 6	33-44, 3 TD, 0 INT
356	Joe Burrow	CIN at LAC, Nov. 17	28-50, 3 TD, 0 INT
353	Brock Purdy	SF at TB, Nov. 10	25-36, 2 TD, 0 INT
352	Dak Prescott	DAL at PIT, Oct. 6	29-42, 2 TD, 2 INT
349	Justin Herbert	LAC at ARI, Oct. 21	27-39, 0 TD, 0 INT
348	Lamar Jackson	BAL at CIN, Oct. 6 (OT)	26-42, 4 TD, 0 INT
347	Baker Mayfield	TB vs. PHI, Sep. 29	30-47, 2 TD, 0 INT
345	C.J. Stroud	HOU vs. JAX, Sep. 29	27-40, 2 TD, 0 INT
338	Tua Tagovailoa	MIA vs. JAX, Sep. 8	23-37, 1 TD, 0 INT
334	Jameis Winston	CLE vs. BAL, Oct. 27	27-41, 3 TD, 0 INT
331	C.J. Stroud	HOU vs. BUF, Oct. 6	28-38, 1 TD, 1 INT
331	Patrick Mahomes	KC vs. NO, Oct. 7	28-39, 0 TD, 1 INT
330	Baker Mayfield	TB vs. ATL, Oct. 27	37-50, 3 TD, 2 INT
327	Geno Smith	SEA at NE, Sep. 15 (OT)	33-44, 1 TD, 0 INT
326	Jayden Daniels	WAS vs. CHI, Oct. 27	21-38, 1 TD, 0 INT
325	Baker Mayfield	TB at NO, Oct. 13	24-36, 4 TD, 3 INT
324	Joe Burrow	CIN vs. WAS, Sep. 23	29-38, 3 TD, 0 INT
323	Lamar Jackson	BAL vs. WAS, Oct. 13	20-26, 1 TD, 1 INT
323	Josh Allen	BUF vs. TEN, Oct. 20	21-33, 2 TD, 0 INT
319	Brock Purdy	SF at MIN, Sep. 15	28-36, 1 TD, 1 INT
319	Andy Dalton	CAR at LV, Sep. 22	26-37, 3 TD, 0 INT
317	Matthew Stafford	LAR at DET, Sep. 8 (OT)	34-49, 1 TD, 1 INT
315	Jared Goff	DET at DAL, Oct. 13	18-25, 3 TD, 0 INT
312	Justin Fields	PIT at IND, Sep. 29	22-34, 1 TD, 0 INT
312	Geno Smith	SEA vs. SF, Oct. 10	30-52, 1 TD, 2 INT
311	Jalen Hurts	PHI at NO, Sep. 22	29-38, 0 TD, 1 INT
308	Trevor Lawrence	JAX vs. GB, Oct. 27	21-32, 2 TD, 1 INT
307	Jared Goff	DET vs. TB, Sep. 15	34-55, 0 TD, 2 INT
307	Kyler Murray	ARI at MIA, Oct. 27	26-36, 2 TD, 0 INT

### **300-YARD PASSING GAMES**

YARDS	PLAYER	GAME	DETAILS
307	Bo Nix	DEN vs. ATL, Nov. 17	28-33, 4 TD, 0 INT
306	Kirk Cousins	ATL at NO, Nov. 10	23-38, 0 TD, 1 INT
304	Caleb Williams	CHI vs. CAR, Oct. 6	20-29, 2 TD, 0 INT

### **100-YARD RECEIVING GAMES**

	RU RECEIVING GAME		DETAIL 0
	PLAYER	GAME	DETAILS
264	Ja'Marr Chase	CIN at BAL, Nov. 7	11 REC, 3 TD
193	Ja'Marr Chase	CIN vs. BAL, Oct. 6 (OT)	10 REC, 2 TD
180	Jaxon Smith-Njigba	SEA vs. LAR, Nov. 3 (OT)	7 REC, 2 TD
175	Jauan Jennings	SF at LAR, Sep. 22	11 REC, 3 TD
170	Dallas Goedert	PHI at NO, Sep. 22	10 REC, 0 TD
161	Amon-Ra St. Brown	DET vs. JAX, Nov. 17	11 REC, 2 TD
154	Drake London	ATL vs. TB, Oct. 3 (OT)	12 REC, 1 TD
151	Nico Collins	HOU vs. JAX, Sep. 29	12 REC, 1 TD
150	Christian Watson	GB at CHI, Nov. 17	4 REC, 0 TD
148	Tee Higgins	CIN at LAC, Nov. 17	9 REC, 1 TD
147	Brandon Aiyuk	SF vs. ARI, Oct. 6	8 REC, 0 TD
146	CeeDee Lamb	DAL at SF, Oct. 27	13 REC, 2 TD
143	Calvin Ridley	TEN at DET, Oct. 27	10 REC, 0 TD
142	Jerry Jeudy	CLE at NO, Nov. 17	6 REC, 1 TD
139	Jayden Reed	GB vs. MIN, Sep. 29	7 REC, 1 TD
138	Jayden Reed	GB at PHI, Sep. 6	4 REC, 1 TD
137	Justin Jefferson	MIN vs. IND, Nov. 3	7 REC, 0 TD
135	Nico Collins	HOU vs. CHI, Sep. 15	8 REC, 1 TD
134	Alec Pierce	IND at JAX, Oct. 6	3 REC, 1 TD
133	Justin Jefferson	MIN vs. SF, Sep. 15	4 REC, 1 TD
132	Zay Flowers	BAL vs. WAS, Oct. 13	9 REC, 0 TD
130	Tyreek Hill	MIA vs. JAX, Sep. 8	7 REC, 1 TD
130	Marvin Harrison Jr.	ARI vs. LAR, Sep. 15	4 REC, 2 TD
130	JuJu Smith-Schuster	KC vs. NO, Oct. 7	7 REC, 0 TD
129	DK Metcalf	SEA at NE, Sep. 15 (OT)	10 REC, 1 TD
128	George Kittle	SF vs. DAL, Oct. 27	6 REC, 1 TD
127	Malik Nabers	NYG at WAS, Sep. 15	10 REC, 1 TD
127	Zay Flowers	BAL vs. DEN, Nov. 3	5 REC, 2 TD
126	Tank Dell	HOU at NYJ, Oct. 31	6 REC, 0 TD
126	Brock Bowers	LV at MIA, Nov. 17	13 REC, 1 TD
125	Alec Pierce	IND vs. HOU, Sep. 8	3 REC, 1 TD
125	Chris Godwin	TB at NO, Oct. 13	11 REC, 2 TD
125	Keon Coleman	BUF vs. TEN, Oct. 20	4 REC, 0 TD
125	Terry McLaurin	WAS vs. CHI, Oct. 27	5 REC, 0 TD
124	Trey McBride	ARI at MIA, Oct. 27	9 REC, 0 TD
124	Jameson Williams	DET vs. JAX, Nov. 17	4 REC, 1 TD
123	Ladd McConkey	LAC vs. CIN, Nov. 17	6 REC, 0 TD
123	Puka Nacua	LAR at NE, Nov. 17	7 REC, 1 TD
122	Diontae Johnson	CAR at LV, Sep. 22	8 REC, 1 TD
122	Darius Slayton	NYG at SEA, Oct. 6	8 REC, 1 TD
122	Brian Thomas Jr.	JAX vs. IND, Oct. 6	5 REC, 1 TD
		·	·

#### **100-YARD RECEIVING GAMES**

	RU RECEIVING GAIVIE		DETAIL O
	PLAYER	GAME	DETAILS
122	Courtland Sutton	DEN at BAL, Nov. 3	7 REC, 0 TD
121	Jameson Williams	DET vs. LAR, Sep. 8 (OT)	5 REC, 1 TD
121	Rashod Bateman	BAL at TB, Oct. 21	4 REC, 1 TD
119	A.J. Brown	PHI vs. GB, Sep. 6	5 REC, 1 TD
119	Amon-Ra St. Brown	DET vs. TB, Sep. 15	11 REC, 0 TD
118	Ja'Marr Chase	CIN vs. WAS, Sep. 23	6 REC, 2 TD
118	Quentin Johnston	LAC at CLE, Nov. 3	4 REC, 1 TD
117	Nico Collins	HOU at IND, Sep. 8	6 REC, 0 TD
117	Chris Godwin	TB at DET, Sep. 15	7 REC, 1 TD
117	Jaxon Smith-Njigba	SEA at NE, Sep. 15 (OT)	12 REC, 0 TD
117	Nick Westbrook-Ikhine	TEN vs. MIN, Nov. 17	2 REC, 1 TD
116	A.J. Brown	PHI vs. CLE, Oct. 13	6 REC, 1 TD
115	Malik Nabers	NYG vs. DAL, Sep. 26	12 REC, 0 TD
115	Justin Jefferson	MIN at LAR, Oct. 24	8 REC, 0 TD
115	Zay Flowers	BAL at CLE, Oct. 27	7 REC, 0 TD
115	Tylan Wallace	BAL vs. CIN, Nov. 7	3 REC, 1 TD
114	Allen Lazard	NYJ vs. BUF, Oct. 14	6 REC, 1 TD
113	George Pickens	PIT at IND, Sep. 29	7 REC, 0 TD
113	Michael Pittman	IND vs. PIT, Sep. 29	6 REC, 0 TD
113	Garrett Wilson	NYJ at NE, Oct. 27	5 REC, 0 TD
113	Jayden Reed	GB vs. DET, Nov. 3	5 REC, 0 TD
113	Terry McLaurin	WAS vs. PIT, Nov. 10	5 REC, 0 TD
112	Rome Odunze	CHI at IND, Sep. 22	6 REC, 1 TD
112	Terry McLaurin	WAS vs. CLE, Oct. 6	4 REC, 0 TD
112	Amon-Ra St. Brown	DET at MIN, Oct. 20	8 REC, 1 TD
111	Isaiah Likely	BAL at KC, Sep. 5	9 REC, 1 TD
111	Zay Flowers	BAL at CIN, Oct. 6 (OT)	7 REC, 0 TD
111	George Pickens	PIT vs. NYJ, Oct. 20	5 REC, 1 TD
111	Marvin Harrison Jr.	ARI at MIA, Oct. 27	6 REC, 1 TD
111	Ladd McConkey	LAC vs. NO, Oct. 27	6 REC, 2 TD
110	Cooper Kupp	LAR at DET, Sep. 8 (OT)	14 REC, 1 TD
110	Davante Adams	LV at BAL, Sep. 15	9 REC, 1 TD
110	Deebo Samuel Sr.	SF at MIN, Sep. 15	8 REC, 0 TD
110	Rashee Rice	KC at ATL, Sep. 22	12 REC, 1 TD
110	Jaxon Smith-Njigba	SEA at SF, Nov. 17	10 REC, 0 TD
109	Jaylen Waddle	MIA vs. JAX, Sep. 8	5 REC, 0 TD
109	Hunter Henry	NE vs. SEA, Sep. 15 (OT)	8 REC, 0 TD
109	Josh Downs	IND at HOU, Oct. 27	4 REC, 1 TD
109	A.J. Brown	PHI at DAL, Nov. 10	5 REC, 0 TD
109	Marquez Valdes-Scantling	NO vs. ATL, Nov. 10	3 REC, 2 TD
108	Darius Slayton	NYG at PIT, Oct. 28	4 REC, 0 TD
		,	,

#### **100-YARD RECEIVING GAMES**

100-17	IND NECEIVING GAME	5	
YARDS	PLAYER	GAME	DETAILS
107	Garrett Wilson	NYJ vs. BUF, Oct. 14	8 REC, 1 TD
107	Chris Olave	NO at LAC, Oct. 27	8 REC, 0 TD
107	Khalil Shakir	BUF at SEA, Oct. 27	9 REC, 0 TD
106	Puka Nacua	LAR vs. MIN, Oct. 24	7 REC, 0 TD
106	Cooper Kupp	LAR at NE, Nov. 17	6 REC, 2 TD
105	Darnell Mooney	ATL vs. TB, Oct. 3 (OT)	9 REC, 2 TD
105	DJ Moore	CHI vs. CAR, Oct. 6	5 REC, 2 TD
105	Jakobi Meyers	LV at CIN, Nov. 3	8 REC, 0 TD
104	DK Metcalf	SEA vs. MIA, Sep. 22	4 REC, 1 TD
104	DK Metcalf	SEA at DET, Sep. 30	7 REC, 0 TD
104	Cooper Kupp	LAR at SEA, Nov. 3 (OT)	11 REC, 0 TD
104	Rome Odunze	CHI at ARI, Nov. 3	5 REC, 0 TD
103	Rashee Rice	KC vs. BAL, Sep. 5	7 REC, 0 TD
103	Breece Hall	NYJ at PIT, Oct. 20	6 REC, 0 TD
102	Deebo Samuel Sr.	SF at SEA, Oct. 10	3 REC, 1 TD
102	Evan Engram	JAX at CHI, Oct. 13	10 REC, 0 TD
101	Garrett Wilson	NYJ at MIN, Oct. 6	13 REC, 1 TD
101	Jonnu Smith	MIA vs. LV, Nov. 17	6 REC, 2 TD
100	Terry McLaurin	WAS at CIN, Sep. 23	4 REC, 1 TD
100	Cade Otton	TB vs. BAL, Oct. 21	8 REC, 0 TD
100	Courtland Sutton	DEN vs. CAR, Oct. 27	8 REC, 0 TD
100	Mike Gesicki	CIN vs. LV, Nov. 3	5 REC, 2 TD
100	Travis Kelce	KC vs. TB, Nov. 4 (OT)	14 REC, 0 TD

#### **100-YARD RUSHING GAMES**

	ARD RUSHING GAMES		
YARDS	PLAYER	GAME	DETAILS
199	Derrick Henry	BAL vs. BUF, Sep. 29	24 ATT, 1 TD
176	Saquon Barkley	PHI at NYG, Oct. 20	17 ATT, 1 TD
169	Derrick Henry	BAL at TB, Oct. 21	15 ATT, 0 TD
159	Joe Mixon	HOU at IND, Sep. 8	30 ATT, 1 TD
159	Saquon Barkley	PHI vs. JAX, Nov. 3	27 ATT, 1 TD
155	Alvin Kamara	NO at CAR, Nov. 3	29 ATT, 0 TD
153	Chuba Hubbard	CAR vs. NYG, Nov. 10 (OT)	28 ATT, 1 TD
151	Josh Jacobs	GB vs. IND, Sep. 15	32 ATT, 0 TD
151	Derrick Henry	BAL at DAL, Sep. 22	25 ATT, 2 TD
147	Jordan Mason	SF vs. NYJ, Sep. 9	28 ATT, 1 TD
147	Saquon Barkley	PHI at NO, Sep. 22	17 ATT, 2 TD
146	Saquon Barkley	PHI vs. WAS, Nov. 14	26 ATT, 2 TD
145	Tyrone Tracy Jr.	NYG at PIT, Oct. 28	20 ATT, 1 TD
138	Taysom Hill	NO vs. CLE, Nov. 17	7 ATT, 3 TD
136	Sean Tucker	TB at NO, Oct. 13	14 ATT, 1 TD
135	J.K. Dobbins	LAC vs. LV, Sep. 8	10 ATT, 1 TD
133	Brian Robinson	WAS vs. NYG, Sep. 15	17 ATT, 0 TD
132	Derrick Henry	BAL vs. WAS, Oct. 13	24 ATT, 2 TD
131	J.K. Dobbins	LAC at CAR, Sep. 15	17 ATT, 1 TD
129	Tyrone Tracy Jr.	NYG at SEA, Oct. 6	18 ATT, 0 TD
129	D'Andre Swift	CHI at WAS, Oct. 27	18 ATT, 1 TD
128	Tony Pollard	TEN vs. NE, Nov. 3 (OT)	28 ATT, 0 TD
127	Jahmyr Gibbs	DET vs. TEN, Oct. 27	11 ATT, 1 TD
127	Josh Jacobs	GB at JAX, Oct. 27	25 ATT, 2 TD
123	Jordan Mason	SF vs. NE, Sep. 29	24 ATT, 1 TD
122	Lamar Jackson	BAL at KC, Sep. 5	16 ATT, 0 TD
122	James Conner	ARI vs. LAR, Sep. 15	21 ATT, 1 TD
120	Rhamondre Stevenson	NE at CIN, Sep. 8	25 ATT, 1 TD
120	Chase Brown	CIN vs. LV, Nov. 3	27 ATT, 0 TD
118	Tank Bigsby	JAX vs. NE, Oct. 20	26 ATT, 2 TD
116	Jahmyr Gibbs	DET at MIN, Oct. 20	15 ATT, 2 TD
116	Bijan Robinson	ATL at NO, Nov. 10	20 ATT, 2 TD
115	Alvin Kamara	NO at DAL, Sep. 15	20 ATT, 3 TD
115	Joe Mixon	HOU at GB, Oct. 20	25 ATT, 2 TD
114	Chuba Hubbard	CAR at LV, Sep. 22	21 ATT, 0 TD
114	Najee Harris	PIT vs. NYG, Oct. 28	19 ATT, 0 TD
114	Jonathan Taylor	IND vs. BUF, Nov. 10	21 ATT, 0 TD
113	Breece Hall	NYJ vs. BUF, Oct. 14	18 ATT, 0 TD
111	James Cook	BUF at SEA, Oct. 27	17 ATT, 2 TD
110	Jonathan Taylor	IND vs. CHI, Sep. 22	23 ATT, 2 TD
109	Saquon Barkley	PHI vs. GB, Sep. 6	24 ATT, 2 TD
	• •	•	

#### **100-YARD RUSHING GAMES**

.00 .7	THE PROOF HIT OF THE CO		
YARDS	PLAYER	GAME	DETAILS
108	Saquon Barkley	PHI at CIN, Oct. 27	22 ATT, 0 TD
107	James Conner	ARI vs. CHI, Nov. 3	18 ATT, 0 TD
106	Najee Harris	PIT at LV, Oct. 13	14 ATT, 1 TD
106	Joe Mixon	HOU at NYJ, Oct. 31	24 ATT, 1 TD
106	Derrick Henry	BAL vs. DEN, Nov. 3	23 ATT, 2 TD
106	Kareem Hunt	KC vs. TB, Nov. 4 (OT)	27 ATT, 1 TD
105	David Montgomery	DET at ARI, Sep. 22	23 ATT, 1 TD
105	Tyler Allgeier	ATL at CAR, Oct. 13	18 ATT, 1 TD
105	Jonathan Taylor	IND at HOU, Oct. 27	20 ATT, 1 TD
104	James Conner	ARI vs. WAS, Sep. 29	18 ATT, 1 TD
104	Chuba Hubbard	CAR vs. CIN, Sep. 29	18 ATT, 1 TD
103	Kenneth Walker III	SEA vs. DEN, Sep. 8	20 ATT, 1 TD
103	Jonathan Taylor	IND at GB, Sep. 15	12 ATT, 0 TD
103	Bijan Robinson	ATL vs. SEA, Oct. 20	21 ATT, 1 TD
103	Tyrone Tracy Jr.	NYG at CAR, Nov. 10 (OT)	18 ATT, 1 TD
102	Aaron Jones	MIN vs. HOU, Sep. 22	19 ATT, 0 TD
102	Kyren Williams	LAR vs. GB, Oct. 6	22 ATT, 1 TD
102	Kareem Hunt	KC vs. NO, Oct. 7	27 ATT, 1 TD
102	Joe Mixon	HOU at NE, Oct. 13	13 ATT, 1 TD
102	Najee Harris	PIT vs. NYJ, Oct. 20	21 ATT, 1 TD
102	Joe Mixon	HOU vs. IND, Oct. 27	25 ATT, 1 TD
101	Brian Robinson	WAS at ARI, Sep. 29	21 ATT, 1 TD
101	Tank Bigsby	JAX vs. IND, Oct. 6	13 ATT, 2 TD
101	James Conner	ARI vs. LAC, Oct. 21	19 ATT, 0 TD
100	Jordan Mason	SF at MIN, Sep. 15	20 ATT, 1 TD

#### **AFC LEADING PASSERS**

RANK	PLAYER	TEAM	ATT	COMP	COMP%	YDS	YPA	TD	TD%	LONG	INT	INT%	RATING
1	L. Jackson	BAL	321	215	67.0%	2876	8.96	25	7.8%	84t	3	0.9%	117.3
2	Burrow	CIN	408	274	67.2%	3028	7.42	27	6.6%	70t	4	1.0%	106.9
3	Herbert	LAC	277	176	63.5%	2186	7.89	13	4.7%	66t	1	0.4%	102.1
4	Tagovailoa	MIA	192	141	73.4%	1443	7.52	9	4.7%	80t	4	2.1%	101.5
5	Allen	BUF	339	217	64.0%	2543	7.50	18	5.3%	63t	5	1.5%	98.2
6	Mahomes	KC	344	239	69.5%	2404	6.99	15	4.4%	54t	11	3.2%	90.3
7	*Nix	DEN	357	234	65.5%	2275	6.37	14	3.9%	49	6	1.7%	89.3
8	Stroud	HOU	329	207	62.9%	2371	7.21	12	3.6%	67t	6	1.8%	89.1
9	Rodgers	NYJ	380	241	63.4%	2442	6.43	17	4.5%	57	7	1.8%	88.9
10	Lawrence	JAX	274	168	61.3%	2004	7.31	11	4.0%	85t	6	2.2%	87.9
11	Minshew	LV	264	178	67.4%	1783	6.75	8	3.0%	57t	9	3.4%	82.3
12	D. Watson	CLE	216	137	63.4%	1148	5.31	5	2.3%	35	3	1.4%	79.0

#### AFC LEADING PASSERS, RANKS

PLAYER	TEAM	ATT	COMP	COMP%	YDS	YPA	TD	TD%	INT	INT%	RATING
L. Jackson	BAL	7	6	5	2	1	2	1	2t	2	1
Burrow	CIN	1	1	4	1	5	1	2	4t	3	2
Herbert	LAC	8	9	8	8	2	7	4	1	1	3
Tagovailoa	MIA	12	11	1	11	3	10t	5	4t	9	4
Allen	BUF	5	5	7	3	4	3	3	6	5	5
Mahomes	KC	4	3	2	5	8	5	7	12	11	6
*Nix	DEN	3	4	6	7	11	6	9	7t	6	7
Stroud	HOU	6	7	11	6	7	8	10	7t	7	8
Rodgers	NYJ	2	2	10	4	10	4	6	10	8	9
Lawrence	JAX	9	10	12	9	6	9	8	7t	10	10
Minshew	LV	10	8	3	10	9	13t	11	11	12	11
D. Watson	CLE	11	12	9	16	12	17t	12	2t	4	12

#### **AFC FOURTH-QUARTER PASSING LEADERS**

RANK	PLAYER	TEAM	ATT	COMP	COMP%	YDS	YPA	TD	TD%	INT	INT%	RATING
1	L. Jackson	BAL	89	57	64.0%	782	8.79	8	9.0%	1	1.1%	117.3
2	Tagovailoa	MIA	41	33	80.5%	320	7.80	2	4.9%	0	0.0%	115.4
3	Flacco	IND	48	31	64.6%	447	9.31	5	10.4%	2	4.2%	112.1
4	Mahomes	KC	70	49	70.0%	532	7.60	5	7.1%	1	1.4%	109.9
5	Fields	PIT	39	23	59.0%	302	7.74	3	7.7%	0	0.0%	109.1
6	*Nix	DEN	86	61	70.9%	619	7.20	4	4.7%	2	2.3%	97.0
7	Allen	BUF	69	40	58.0%	481	6.97	3	4.3%	0	0.0%	93.9
8	Winston	CLE	59	38	64.4%	379	6.42	3	5.1%	1	1.7%	92.4
9	Burrow	CIN	99	59	59.6%	792	8.00	7	7.1%	4	4.0%	91.8
10	Herbert	LAC	57	32	56.1%	411	7.21	2	3.5%	0	0.0%	90.6
11	*Maye	NE	65	41	63.1%	440	6.77	4	6.2%	2	3.1%	90.5
12	Rodgers	NYJ	109	73	67.0%	687	6.30	4	3.7%	2	1.8%	88.7
13	D. Watson	CLE	58	39	67.2%	335	5.78	2	3.4%	1	1.7%	86.5
14	Minshew	LV	88	61	69.3%	590	6.70	4	4.5%	4	4.5%	84.0
15	Richardson	IND	55	28	50.9%	475	8.64	3	5.5%	2	3.6%	83.5
16	Stroud	HOU	77	49	63.6%	499	6.48	2	2.6%	2	2.6%	80.0
17	Lawrence	JAX	83	46	55.4%	515	6.20	3	3.6%	2	2.4%	76.1
18	Brissett	NE	51	28	54.9%	308	6.04	0	0.0%	0	0.0%	73.0
19	O'Connell	LV	45	27	60.0%	245	5.44	2	4.4%	2	4.4%	71.1
20	Rudolph	TEN	26	16	61.5%	112	4.31	1	3.8%	1	3.8%	68.1
21	Levis	TEN	59	33	55.9%	249	4.22	1	1.7%	5	8.5%	36.6

#### **AFC THIRD-DOWN PASSING LEADERS**

RANK	PLAYER	TEAM	ATT	COMP	COMP%	YDS	YPA	TD	TD%	INT	INT%	RATING
1	L. Jackson	BAL	79	48	60.8%	644	8.15	7	8.9%	0	0.0%	116.2
2	Mahomes	KC	87	60	69.0%	689	7.92	7	8.0%	1	1.1%	114.6
3	Herbert	LAC	80	48	60.0%	587	7.34	7	8.8%	0	0.0%	111.8
4	Burrow	CIN	103	63	61.2%	749	7.27	10	9.7%	1	1.0%	111.7
5	Allen	BUF	91	48	52.7%	672	7.38	6	6.6%	1	1.1%	94.2
6	Fields	PIT	49	29	59.2%	343	7.00	2	4.1%	0	0.0%	94.2
7	Stroud	HOU	98	62	63.3%	774	7.90	3	3.1%	1	1.0%	93.7
8	*Nix	DEN	104	65	62.5%	679	6.53	6	5.8%	2	1.9%	92.6
9	Tagovailoa	MIA	54	39	72.2%	478	8.85	1	1.9%	2	3.7%	89.9
10	Rodgers	NYJ	100	57	57.0%	707	7.07	7	7.0%	4	4.0%	85.7
11	Lawrence	JAX	68	32	47.1%	338	4.97	4	5.9%	1	1.5%	75.5
12	Brissett	NE	53	29	54.7%	255	4.81	0	0.0%	1	1.9%	59.9
13	Minshew	LV	71	42	59.2%	379	5.34	3	4.2%	5	7.0%	58.4

#### **AFC LEADING RUSHERS**

RANK	PLAYER	TEAM	ATT	YDS	AVG	LONG	TD
1	Henry	BAL	197	1185	6.0	87t	13
2	Dobbins	LAC	152	726	4.8	61	8
3	Harris	PIT	175	708	4.0	36t	3
4	Pollard	TEN	160	681	4.3	41	3
5	Taylor	IND	150	673	4.5	58	5
6	Mixon	HOU	151	655	4.3	59	7
7	Hall	NYJ	152	632	4.2	42	4
8	C. Brown	CIN	140	607	4.3	30t	5
9	Cook	BUF	137	596	4.4	49t	10
10	Stevenson	NE	154	585	3.8	33t	6
11	L. Jackson (QB)	BAL	95	584	6.1	33	2
12	Achane	MIA	122	530	4.3	47	3
13	Bigsby	JAX	95	519	5.5	65t	4
14	Hunt	KC	139	509	3.7	17	5
15	Williams	DEN	112	447	4.0	20	3
16	Etienne	JAX	82	325	4.0	22	2
17	Mattison	LV	97	320	3.3	24	3
18	Allen (QB)	BUF	67	316	4.7	26t	5
19	*Nix (QB)	DEN	63	295	4.7	32	4
20	Gibson	NE	66	280	4.2	45	0
20 21t	*Davis	BUF			4.2	22	2
		CLE	69	279			1
21t	J. Ford		57	279	4.9	36	
23	Richardson (QB)	IND	51	274	5.4	26	3
24	*Maye (QB)	NE	28	260	9.3	26	1
25	Warren	PIT	64	258	4.0	18	0
26	Fields (QB)	PIT	57	248	4.4	18	5
27	Moss	CIN	74	242	3.3	16	2
28	McLaughlin	DEN	59	239	4.1	21	1
29	*Allen	NYJ	62	229	3.7	20t	2
30	*Wright	MIA	52	215	4.1	20	0
31	Mostert	MIA	58	212	3.7	18	2
32	Edwards	LAC	54	195	3.6	11	0
33	White	LV	65	183	2.8	17	1
34	Herbert (QB)	LAC	41	182	4.4	38	1
35	Mahomes (QB)	KC	39	167	4.3	33	1
36	Levis (QB)	TEN	28	165	5.9	21	0
37	*Estime	DEN	35	164	4.7	21	0
38	Chubb	CLE	53	163	3.1	15	1
39	Spears	TEN	43	161	3.7	19	1
40	Foreman	CLE	46	155	3.4	25	0
41	*Steele	KC	47	154	3.3	9	0
42	Burrow (QB)	CIN	31	151	4.9	47t	1
43t	Stroud (QB)	HOU	32	148	4.6	25	0
43t	D. Watson (QB)	CLE	31	148	4.8	16	1
45	Pacheco	KC	34	135	4.0	11	1
46	Sermon	IND	47	131	2.8	17	2
47	Hill	BAL	36	130	3.6	17	0
48	Goodson	IND	27	128	4.7	33	1
49t	D. Johnson	JAX	30	117	3.9	13	0
49t	Ty Johnson	BUF	22	117	5.3	19	1

#### **AFC THIRD-AND-ONE RUSHING LEADERS**

RANK	PLAYER	TEAM	ATT	FD	PCT
1t	*Allen	NYJ	8	8	100.0%
1t	Achane	MIA	4	4	100.0%
1t	Burrow (QB)	CIN	4	4	100.0%
1t	C. Brown	CIN	3	3	100.0%
1t	Fields (QB)	PIT	3	3	100.0%
1t	Hill	BAL	3	3	100.0%
1t	L. Jackson (QB)	BAL	3	3	100.0%
1t	Mixon	HOU	3	3	100.0%
9	Dobbins	LAC	7	6	85.7%
10	Henry	BAL	6	5	83.3%
11t	Allen (QB)	BUF	5	4	80.0%
11t	Hunt	KC	5	4	80.0%
11t	Levis (QB)	TEN	5	4	80.0%
14	Harris	PIT	4	3	75.0%
15	*Nix (QB)	DEN	7	5	71.4%
16	*Steele	KC	6	4	66.7%
17t	Haskins	LAC	5	3	60.0%
17t	Moss	CIN	5	3	60.0%
19	Hall	NYJ	7	4	57.1%
20t	Taylor	IND	8	4	50.0%
20t	Ingold	MIA	6	3	50.0%

#### **AFC LEADERS IN RECEPTIONS**

RANK	PLAYER	TEAM	REC	YDS	AVG	LONG	TD
1	Chase	CIN	73	1056	14.5	70t	12
2	*Bowers (TE)	LV	70	706	10.1	57t	3
3	Wilson	NYJ	69	722	10.5	35	5
4	Kelce (TE)	KC	62	507	8.2	38	2
5	Shakir	BUF	56	599	10.7	52	2
6	Flowers	BAL	52	727	14.0	53t	4
7	Downs	IND	50	567	11.3	69t	4
8	Sutton	DEN	49	647	13.2	37	3
9	Pickens	PIT	48	728	15.2	44	2
10	Diggs	HOU	47	496	10.6	49	3
11t	Henry (TE)	NE	46	491	10.7	35	1
11t	Hall (RB)	NYJ	46	401	8.7	57	2
11t	Achane (RB)	MIA	46	349	7.6	39	3
14t	T. Hill	MIA	44	523	11.9	80t	3
14t	D. Adams	LV-NYJ	44	487	11.1	37t	2
14t	Douglas	NE NE	44	415	9.4	35t	1
17t	*McConkey	LAC	43	615	14.3	60t	4
17t	Meyers	LV	43	458	10.7	33	2
19	*B. Thomas	JAX	42	689	16.4	85t	5
20t	Jeudy	CLE	39	560	14.4	89t	2
20t	J. Smith (TE)	MIA	39	448	11.5	57t	3
20t	Njoku (TE)	CLE	39	336	8.6	29	2
20t	Moore	CLE	39	315	8.1	30t	1
24		CIN	38	489	12.9	42t	4
	Higgins	LAC					
25	Dissly (TE)		37	352	9.5	29t	1
26t	Ridley	TEN	36	541	15.0	47	3
26t	Engram (TE)	JAX	36	291	8.1	24	1
28t	Pittman	IND	35	412	11.8	33	2
28t	Dell	HOU	35	394	11.3	50	2
28t	Williams (RB)	DEN	35	250	7.1	34	0
28t	C. Brown (RB)	CIN	35	207	5.9	34	2
32t	Gesicki (TE)	CIN	34	383	11.3	47t	2
32t	Kincaid (TE)	BUF	34	356	10.5	28	2
34t	Bateman	BAL	33	531	16.1	59	4
34t	Waddle	MIA	33	404	12.2	63	1
36t	Collins	HOU	32	567	17.7	67t	3
36t	Andrews (TE)	BAL	32	379	11.8	38	5
36t	Hopkins	TEN-KC	32	373	11.7	35	3
39t	Cooper	CLE-BUF	31	374	12.1	30	3
39t	D. Johnson	CAR-BAL	31	363	11.7	39	3
39t	Hill (RB)	BAL	31	300	9.7	24	2
39t	Freiermuth (TE)	PIT	31	295	9.5	30	3
43t	Lazard	NYJ	30	412	13.7	52t	5
43t	Pollard (RB)	TEN	30	168	5.6	22	0
45t	Schultz (TE)	HOU	29	310	10.7	32	0
45t	Conklin (TE)	NYJ	29	252	8.7	27	2
47t	Likely (TE)	BAL	28	346	12.4	49t	3
47t	Tucker	LV	28	285	10.2	54	1
47t	Stevenson (RB)	NE	28	118	4.2	14	1
50t	Kirk	JAX	27	379	14.0	61	1
50t	Tillman	CLE	27	311	11.5	38t	3
50t	Humphrey	DEN	27	263	9.7	41t	1

#### **AFC RECEIVING YARDAGE LEADERS**

RANK	PLAYER	TEAM	YDS	REC	AVG	LONG	TD
1	Chase	CIN	1056	73	14.5	70t	12
2	Pickens	PIT	728	48	15.2	44	2
3	Flowers	BAL	727	52	14.0	53t	4
4	Wilson	NYJ	722	69	10.5	35	5
5	*Bowers (TE)	LV	706	70	10.1	57t	3
6	*B. Thomas	JAX	689	42	16.4	85t	5
7	Sutton	DEN	647	49	13.2	37	3
8	*McConkey	LAC	615	43	14.3	60t	4
9	Shakir	BUF	599	56	10.7	52	2
10	Pierce	IND	590	26	22.7	65t	4
11t	Collins	HOU	567	32	17.7	67t	3
11t	Downs	IND	567	50	11.3	69t	4
13	Jeudy	CLE	560	39	14.4	89t	2
14	Ridley	TEN	541	36	15.0	47	3
15	Bateman	BAL	531	33	16.1	59	4
16	T. Hill	MIA	523	44	11.9	80t	3
17	Kelce (TE)	KC	507	62	8.2	38	2
18	Diggs	HOU	496	47	10.6	49	3
19	Henry (TE)	NE	491	46	10.7	35	1
20	Higgins	CIN	489	38	12.9	42t	4
21	D. Adams	LV-NYJ	487	44	11.1	37t	2
22	Meyers	LV	458	43	10.7	33	2
23	J. Smith (TE)	MIA	448	39	11.5	57t	3
24	*Coleman	BUF	417	22	19.0	57	3
25	Douglas	NE	415	44	9.4	35t	1
26t	Lazard	NYJ	412	30	13.7	52t	5
26t	Pittman	IND	412	35	11.8	33	2
28	Waddle	MIA	404	33	12.2	63	1
29	Hall (RB)	NYJ	401	46	8.7	57	2
30	Dell	HOU	394	35	11.3	50	2
31	Gesicki (TE)	CIN	383	34	11.3	47t	2
32t	Andrews (TE)	BAL	379	32	11.8	38	5
32t	Kirk	JAX	379	27	14.0	61	1
34	Cooper	CLE-BUF	379	31	12.1	30	3
35 36	Hopkins Palmer	TEN-KC	373	32 20	11.7	35 45	1
37	D. Johnson	CAR-BAL	365 363	31	18.3 11.7	39	3
38		BUF		34			2
38	Kincaid (TE) Johnston	LAC	356	22	10.5	28 66t	6
			354		16.1	66t	
40	Dissly (TE)	LAC	352	37	9.5	29t	1
41	Achane (RB)	MIA	349	46	7.6	39 40t	3
42	Likely (TE)	BAL	346	28	12.4	49t	3
43	Njoku (TE)	CLE	336	39	8.6	29	2
44	Moore	CLE	315	39	8.1	30t	1
45	Tillman	CLE	311	27	11.5	38t	3
46	Schultz (TE)	HOU	310	29	10.7	32	0
47	*Worthy	KC	307	24	12.8	54t	4
48	Hill (RB)	BAL	300	31	9.7	24	2
49	Freiermuth (TE)	PIT	295	31	9.5	30	3

#### **AFC THIRD-DOWN RECEIVING LEADERS**

RANK	PLAYER	TEAM	REC	YDS	AVG	LONG	TD
1	Pickens	PIT	19	237	12.5	37	0
2t	Sutton	DEN	18	304	16.9	33	2
2t	Wilson	NYJ	18	209	11.6	26t	2
2t	Kelce (TE)	KC	18	203	11.3	38	1
5t	Shakir	BUF	16	259	16.2	52	1
5t	Moore	CLE	16	134	8.4	22	0
7t	Chase	CIN	15	206	13.7	63t	2
7t	Downs	IND	15	190	12.7	31	1
7t	Henry (TE)	NE	15	176	11.7	32	0
7t	*Bowers (TE)	LV	15	166	11.1	27	1
11	Dell	HOU	14	171	12.2	31	0
12t	*McConkey	LAC	13	151	11.6	19	2
12t	Diggs	HOU	13	127	9.8	21	1
14t	Gesicki (TE)	CIN	12	150	12.5	47t	1
14t	Douglas	NE	12	144	12.0	35t	1
14t	Hill (RB)	BAL	12	142	11.8	24	0
14t	J. Smith (TE)	MIA	12	130	10.8	33	1
14t	Collins	HOU	11	170	15.5	34	1
18t	Waddle	MIA	11	153	13.9	36	0
18t	T. Hill	MIA	11	120	10.9	30	1
21t	Johnston	LAC	10	179	17.9	66t	4
21t	Higgins	CIN	10	136	13.6	25t	3
21t	Meyers	LV	10	110	11.0	21	0
21t	Bateman	BAL	10	105	10.5	16t	2
21t	Freiermuth (TE)	PIT	10	99	9.9	21	2
21t	Williams (RB)	DEN	10	89	8.9	34	0
21t	Tucker	LV	10	77	7.7	14	0
28t	Lazard	NYJ	9	150	16.7	36t	2
28t	Perine (RB)	KC	9	127	14.1	35	1
28t	Ridley	TEN	9	126	14.0	22	0
28t	*Vele	DEN	9	86	9.6	20	1
32t	Palmer	LAC	8	117	14.6	28t	1
32t	Flowers	BAL	8	116	14.5	26	1
32t	Ogunbowale (RB)	HOU	8	115	14.4	31	0
32t	Tillman	CLE	8	108	13.5	25	1
32t	Kirk	JAX	8	106	13.3	30	1
32t	Achane (RB)	MIA	8	99	12.4	39	0
32t	Cooper	CLE-BUF	8	93	11.6	30	0
32t	Andrews (TE)	BAL	8	84	10.5	18t	2
32t	Boyd	TEN	8	76	9.5	20	0
32t	Hall (RB)	NYJ	8	74	9.3	29t	1
32t	Engram (TE)	JAX	8	66	8.3	15	0
32t	Stevenson (RB)	NE	8	33	4.1	12	1
44t	Westbrook-Ikhine	TEN	7	141	20.1	98t	3
44t	Hollins	BUF	7	99	14.1	44	2
44t	Schultz (TE)	HOU	7	99	14.1	32	0
44t	Hopkins	TEN-KC	7	98	14.0	35	2
44t	Conklin (TE)	NYJ	7	95	13.6	25	1
44t	Kincaid (TE)	BUF	7	94	13.4	28	1
44t	D. Adams	LV-NYJ	7	91	13.0	37t	1
44t	Warren (RB)	PIT	7	71	10.1	26	0
44t	Mattison (RB)	LV	7	35	5.0	11	0

#### **AFC LEADING SCORERS (NON-KICKING)**

					TOUCH	DOWNS			
RANK	PLAYER	TEAM	POS	TOTAL	RUSH	REC	RET	X2	PTS
1	Henry	BAL	RB	15	13	2	0	0	90
2	Chase	CIN	WR	12	0	12	0	0	72
3	Cook	BUF	RB	11	10	1	0	0	66
4t	Dobbins	LAC	RB	8	8	0	0	0	48
4t	Mixon	HOU	RB	8	7	1	0	0	48
6t	C. Brown	CIN	RB	7	5	2	0	1	44
6t	Stevenson	NE	RB	7	6	1	0	1	44
8t	Achane	MIA	RB	6	3	3	0	0	36
8t	Hall	NYJ	RB	6	4	2	0	0	36
8t	Johnston	LAC	WR	6	0	6	0	0	36
8t	*Worthy	KC	WR	6	2	4	0	0	36
12	*B. Thomas	JAX	WR	5	0	5	0	2	34
13	Wilson	NYJ	WR	5	0	5	0	1	32
14t	Allen	BUF	QB	5	5	0	0	0	30
14t	Andrews	BAL	TE	5	0	5	0	0	30
14t	Fields	PIT	QB	5	5	0	0	0	30
14t	Hunt	KC	RB	5	5	0	0	0	30
14t	Lazard	NYJ	WR	5	0	5	0	0	30
14t	*Nix	DEN	QB	5	4	1	0	0	30
14t	Taylor	IND	RB	5	5	0	0	0	30
14t	Westbrook-Ikhine	TEN	WR	5	0	5	0	0	30
22t	Mattison	LV	RB	4	3	1	0	1	26
22t	Ridley	TEN	WR	4	1	3	0	0	26
24t	Bateman	BAL	WR	4	0	4	0	0	24
24t	Bigsby	JAX	RB	4	4	0	0	0	24
24t	Diggs	HOU	WR	4	1	3	0	0	24
24t	Downs	IND	WR	4	0	4	0	0	24
24t	Flowers	BAL	WR	4	0	4	0	0	24
24t	Higgins	CIN	WR	4	0	4	0	0	24
24t	Iosivas	CIN	WR	4	0	4	0	0	24
24t	*McConkey	LAC	WR	4	0	4	0	0	24
24t	Pierce	IND	WR	4	0	4	0	0	24
33t	*Coleman	BUF	WR	3	0	3	0	1	20
33t	Tillman	CLE	WR	3	0	3	0	1	20
35t	*Allen	NYJ	RB	3	2	1	0	0	18
35t	Austin	PIT	WR	3	0	2	1	0	18
35t	*Bowers	LV	TE	3	0	3	0	0	18
35t	Collins	HOU	WR	3	0	3	0	0	18
35t	Cooper	CLE-BUF	WR	3	0	3	0	0	18
35t	*Davis	BUF	RB	3	2	1	0	0	18
35t	Freiermuth	PIT	TE	3	0	3	0	0	18
35t	Harris	PIT	RB	3	3	0	0	0	18
35t	T. Hill	MIA	WR	3	0	3	0	0	18
35t	Hollins	BUF	WR	3	0	3	0	0	18
35t	Hopkins	TEN-KC	WR	3	0	3	0	0	18
35t	D. Johnson	CAR-BAL	WR	3	0	3	0	0	18

#### AFC LEADING SCORERS (NON-KICKING)

					тоисн				
RANK	PLAYER	TEAM	POS	TOTAL	RUSH	REC	RET	X2	PTS
35t	Ty Johnson	BUF	RB	3	1	2	0	0	18
35t	Lawrence	JAX	QB	3	3	0	0	0	18
35t	Likely	BAL	TE	3	0	3	0	0	18
35t	McLaughlin	DEN	RB	3	1	2	0	0	18
35t	Moss	CIN	RB	3	2	1	0	0	18
35t	Pollard	TEN	RB	3	3	0	0	0	18
35t	Richardson	IND	QB	3	3	0	0	0	18
35t	J. Smith	MIA	TE	3	0	3	0	0	18
35t	Sutton	DEN	WR	3	0	3	0	0	18
35t	Williams	DEN	RB	3	3	0	0	0	18

#### **AFC LEADING SCORERS (KICKING)**

RANK	PLAYER	TEAM	PAT	FG	FG%	LONG	PTS
1	Boswell	PIT	20/20	29/30	96.7%	57	107
2	Fairbairn	HOU	20/20	24/29	82.8%	59	92
3	Bass	BUF	33/37	19/22	86.4%	61	90
4	Tucker	BAL	38/39	16/22	72.7%	56	86
5	Dicker	LAC	19/22	21/23	91.3%	59	82
6	Lutz	DEN	24/24	19/22	86.4%	52	81
7t	Gay	IND	20/20	19/22	86.4%	56	77
7t	McPherson	CIN	32/33	15/21	71.4%	56	77
9	Butker	KC	21/22	18/20	90.0%	53	75
10	Sanders	MIA	16/16	19/23	82.6%	56	73
11	Slye	NE	15/16	19/22	86.4%	63	72
12	Carlson	LV	15/15	18/20	90.0%	54	69
13	*C. Little	JAX	19/19	15/16	93.8%	59	64
14	Folk	TEN	18/18	14/15	93.3%	53	60
15	Hopkins	CLE	10/12	14/20	70.0%	56	52
16	Zuerlein	NYJ	13/14	9/15	60.0%	40	40
17	Carlson	SF-NYJ	6/7	7/7	100.0%	58	27
18	*Shrader	IND-NYJ-KC	6/6	2/2	100.0%	45	12
19	Patterson	NYJ	3/3	0/0			3

#### **AFC TOUCHBACKS ON KICKOFFS**

RANK	PLAYER	TEAM	ТВ
1	Bass	BUF	54
2	Tucker	BAL	52
3	McPherson	CIN	50
4t	Gay	IND	41
4t	C. Little	JAX	41
6	Butker	KC	39
7t	Dicker	LAC	36
7t	Lutz	DEN	36
9	Boswell	PIT	35
10	Sanders	MIA	34
11	Slye	NE	32
12t	Fairbairn	HOU	30
12t	Folk	TEN	30
14	Zuerlein	NYJ	28
15	Carlson	LV	24
16	Hopkins	CLE	21
17	Shrader	IND-NYJ-KC	11
18	Carlson	SF-NYJ	4

#### **AFC MOST YARDS FROM SCRIMMAGE**

					TOTAL			RUSHING	;	RECEIVING		
RANK	PLAYER	TEAM	POS	YDS	PLAYS	AVG	YDS	ATT	AVG	YDS	ATT	AVG
1	Henry	BAL	RB	1281	207	6.2	1185	197	6.0	96	10	9.6
2	Chase	CIN	WR	1067	74	14.4	11	1	11.0	1056	73	14.
3	Hall	NYJ	RB	1033	198	5.2	632	152	4.2	401	46	8.7
4	Harris	PIT	RB	890	196	4.5	708	175	4.0	182	21	8.7
5	Achane	MIA	RB	879	168	5.2	530	122	4.3	349	46	7.6
6	Pollard	TEN	RB	849	190	4.5	681	160	4.3	168	30	5.6
7	Dobbins	LAC	RB	841	177	4.8	726	152	4.8	115	25	4.6
8t	C. Brown	CIN	RB	814	175	4.7	607	140	4.3	207	35	5.9
8t	Mixon	HOU	RB	814	167	4.9	655	151	4.3	159	16	9.9
10	Taylor	IND	RB	784	163	4.8	673	150	4.5	111	13	8.5
11	Cook	BUF	RB	778	162	4.8	596	137	4.4	182	25	7.3
12	Flowers	BAL	WR	774	58	13.3	47	6	7.8	727	52	14.0
13	Wilson	NYJ	WR	727	70	10.4	5	1	5.0	722	69	10.
14	Pickens	PIT	WR	722	50	14.4	-6	2	-3.0	728	48	15.2
15	*Bowers	LV	TE	715	72	9.9	9	2	4.5	706	70	10.
16	*B. Thomas	JAX	WR	708	46	15.4	19	4	4.8	689	42	16.
17	Stevenson	NE	RB	703	182	3.9	585	154	3.8	118	28	4.2
18	Williams	DEN	RB	697	147	4.7	447	112	4.0	250	35	7.1
19	Sutton	DEN	WR	647	49	13.2	0	0		647	49	13.
20	Hunt	KC	RB	625	153	4.1	509	139	3.7	116	14	8.3
21	*McConkey	LAC	WR	615	43	14.3	0	0		615	43	14.
22	Shakir	BUF	WR	603	58	10.4	4	2	2.0	599	56	10.
23	Pierce	IND	WR	590	26	22.7	0	0		590	26	22.
24	L. Jackson	BAL	QB	584	95	6.1	584	95	6.1	0	0	
25	Downs	IND	WR	579	51	11.4	12	1	12.0	567	50	11.3
26	Ridley	TEN	WR	573	40	14.3	32	4	8.0	541	36	15.0
27	T. Hill	MIA	WR	570	51	11.2	47	7	6.7	523	44	11.9
28	Collins	HOU	WR	567	32	17.7	0	0		567	32	17.
29	Mattison	LV	RB	565	122	4.6	320	97	3.3	245	25	9.8
30	Jeudy	CLE	WR	560	39	14.4	0	0		560	39	14.4
31	Bigsby	JAX	RB	555	98	5.7	519	95	5.5	36	3	12.0
32	Bateman	BAL	WR	531	33	16.1	0	0		531	33	16.
33	Kelce	KC	TE	508	63	8.1	1	1	1.0	507	62	8.2
34	Diggs	HOU	WR	504	50	10.1	8	3	2.7	496	47	10.6
35	Henry	NE	TE	491	46	10.7	0	0		491	46	10.7
36	Higgins	CIN	WR	489	38	12.9	0	0		489	38	12.9
37	D. Adams	LV-NYJ	WR	487	44	11.1	0	0		487	44	11.1
38	Meyers	LV	WR	481	45	10.7	23	2	11.5	458	43	10.
39	J. Smith	MIA	TE	447	40	11.2	-1	1	-1.0	448	39	11.
40	Hill	BAL	RB	430	67	6.4	130	36	3.6	300	31	9.7
41	Moss	CIN	RB	429	97	4.4	242	74	3.3	187	23	8.1
42	*Davis	BUF	RB	428	79	5.4	279	69	4.0	149	10	14.9
43	Etienne	JAX	RB	427	104	4.1	325	82	4.0	102	22	4.6
44	Douglas	NE	WR	424	45	9.4	9	1	9.0	415	44	9.4
45	Dell	HOU	WR	418	42	10.0	24	7	3.4	394	35	11.3
46	*Coleman	BUF	WR	417	22	19.0	0	0		417	22	19.
47	Gibson	NE	RB	413	80	5.2	280	66	4.2	133	14	9.5
48t	Lazard	NYJ	WR	412	30	13.7	0	0		412	30	13.
48t	Pittman	IND	WR	412	35	11.8	0	0		412	35	11.8
50	Waddle	MIA	WR	410	36	11.4	6	3	2.0	404	33	12.

#### **AFC LEADERS IN FIRST DOWNS**

RANK	PLAYER	TEAM	POS	TOTAL	RUSH	REC
1	Henry	BAL	RB	56	51	5
2	Chase	CIN	WR	48	1	47
3	Dobbins	LAC	RB	43	37	6
4t	Cook	BUF	RB	42	33	9
4t	Harris	PIT	RB	42	35	7
6t	Achane	MIA	RB	41	24	17
6t	Wilson	NYJ	WR	41	1	40
8	Taylor	IND	RB	40	34	6
9t	*Bowers	LV	TE	39	1	38
9t	Hall	NYJ	RB	39	27	12
9t	Mixon	HOU	RB	39	32	7
9t	Pollard	TEN	RB	39	32	7
13	C. Brown	CIN	RB	37	25	12
14t	Flowers	BAL	WR	35	1	34
14t	Williams	DEN	RB	35	25	10
16	Hunt	KC	RB	34	27	7
17	Stevenson	NE	RB	33	29	4
18t	Diggs	HOU	WR	32	1	31
18t	Sutton	DEN	WR	32	0	32
20t	Downs	IND	WR	31	1	30
20t	*McConkey	LAC	WR	31	0	31
	*B. Thomas		WR		1	
20t		JAX BUF		31		30
23t	Allen		QB	30	30	0
23t	L. Jackson	BAL	QB	30	30	0
23t	Mattison	LV	RB	30	20	10
23t	Pickens	PIT	WR	30	0	30
27t	Henry	NE	TE	29	0	29
27t	T. Hill	MIA	WR	29	2	27
29t	Kelce	KC	TE	28	0	28
29t	*Nix	DEN	QB	28	27	1
31t	Collins	HOU	WR	27	0	27
31t	Higgins	CIN	WR	27	0	27
31t	Meyers	LV	WR	27	1	26
31t	J. Smith	MIA	TE	27	0	27
35t	Jeudy	CLE	WR	26	0	26
35t	Shakir	BUF	WR	26	0	26
37t	Bateman	BAL	WR	25	0	25
37t	Hill	BAL	RB	25	11	14
37t	Ridley	TEN	WR	25	2	23
40t	Etienne	JAX	RB	24	18	6
40t	Moss	CIN	RB	24	13	11
42t	Andrews	BAL	TE	23	0	23
42t	Lazard	NYJ	WR	23	0	23
44t	D. Adams	LV-NYJ	WR	22	0	22
44t	Bigsby	JAX	RB	22	21	1
44t	Dell	HOU	WR	22	2	20
44t	Hopkins	TEN-KC	WR	22	0	22
44t	Pierce	IND	WR	22	0	22
49t	*Allen	NYJ	RB	21	17	4
49t	Douglas	NE	WR	21	0	21
49t	J. Ford	CLE	RB	21	17	4
49t	Gesicki	CIN	TE	21	0	21
49t	D. Johnson	CAR-BAL	WR	21	1	20

#### **AFC PUNTING YARDS LEADERS**

												RETU	JRNS		NET
<b>RANK</b>	PLAYER	TEAM	POS	PUNTS	YARDS	LONG	AVG	ТВ	BLK	DWN	ОВ	TOT	YDS	IN20	AVG
1	Cole	LV	Р	37	1975	70	53.4	5	1	3	6	15	181	16	44.6
2	Cooke	JAX	Р	44	2271	73	51.6	3	0	0	9	18	169	24	46.4
3	Bojorquez	CLE	Р	55	2828	84	51.4	3	0	7	6	25	398	24	43.1
4	Stonehouse	TEN	Р	48	2429	75	50.6	4	2	2	3	31	554	13	35.9
5	Baringer	NE	Р	52	2615	75	50.3	7	0	5	2	25	357	23	40.7
6	*Rehkow	CIN	Р	39	1960	80	50.3	4	0	4	1	19	162	19	44.1
7	Araiza	KC	Р	30	1506	67	50.2	5	0	4	0	14	164	12	41.4
8	Sanchez	IND	Р	46	2285	65	49.7	4	0	2	3	18	194	20	43.7
9	Morstead	NYJ	Р	47	2289	75	48.7	6	0	4	4	22	194	15	42.0
10	Scott	LAC	Р	51	2433	67	47.7	3	0	4	7	21	199	18	42.6
11	Martin	BUF	Р	37	1760	65	47.6	4	0	3	5	15	129	18	41.9
12	Stout	BAL	Р	35	1656	70	47.3	3	0	3	5	16	115	14	42.3
13	Waitman	PIT	Р	38	1795	71	47.2	5	0	4	4	14	44	18	43.4
14	Townsend	HOU	Р	46	2162	66	47.0	2	1	9	5	15	74	24	43.6
15	Dixon	DEN	Р	51	2380	65	46.7	3	0	8	4	20	168	22	42.2
16	Bailey	MIA	Р	30	1398	59	46.6	2	1	3	11	10	119	13	40.0

#### **AFC NET PUNTING YARDS LEADERS**

												RETU	JRNS		NET
RANK	PLAYER	TEAM	POS	PUNTS	YARDS	LONG	AVG	ТВ	BLK	DWN	ОВ	TOT	YDS	IN20	AVG
1	Cooke	JAX	Р	44	2271	73	51.6	3	0	0	9	18	169	24	46.4
2	Cole	LV	Р	37	1975	70	53.4	5	1	3	6	15	181	16	44.6
3	*Rehkow	CIN	Р	39	1960	80	50.3	4	0	4	1	19	162	19	44.1
4	Sanchez	IND	Р	46	2285	65	49.7	4	0	2	3	18	194	20	43.7
5	Townsend	HOU	Р	46	2162	66	47.0	2	1	9	5	15	74	24	43.6
6	Waitman	PIT	Р	38	1795	71	47.2	5	0	4	4	14	44	18	43.4
7	Bojorquez	CLE	Р	55	2828	84	51.4	3	0	7	6	25	398	24	43.1
8	Scott	LAC	Р	51	2433	67	47.7	3	0	4	7	21	199	18	42.6
9	Stout	BAL	Р	35	1656	70	47.3	3	0	3	5	16	115	14	42.3
10	Dixon	DEN	Р	51	2380	65	46.7	3	0	8	4	20	168	22	42.2
11	Morstead	NYJ	Р	47	2289	75	48.7	6	0	4	4	22	194	15	42.0
12	Martin	BUF	Р	37	1760	65	47.6	4	0	3	5	15	129	18	41.9
13	Araiza	KC	Р	30	1506	67	50.2	5	0	4	0	14	164	12	41.4
14	Baringer	NE	Р	52	2615	75	50.3	7	0	5	2	25	357	23	40.7
15	Bailey	MIA	Р	30	1398	59	46.6	2	1	3	11	10	119	13	40.0
16	Stonehouse	TEN	Р	48	2429	75	50.6	4	2	2	3	31	554	13	35.9

#### **AFC PUNT RETURN LEADERS**

RANK	PLAYER	TEAM	POS	RET	FC	YDS	AVG	LONG	TD
1	M. Jones	NE	СВ	20	7	311	15.6	62	0
2	Davis	LAC	WR	12	14	171	14.3	53	0
3	Mims	DEN	WR	21	14	279	13.3	38	0
4	*Codrington	BUF	DB	20	6	243	12.2	29	0
5	Hardman	KC	WR	17	9	199	11.7	55	0
6	Austin	PIT	WR	21	13	239	11.4	73t	1
7	Darden	CLE	WR	20	3	226	11.3	28	0
8	Downs	IND	WR	14	5	157	11.2	23	0
9	Gipson	NYJ	WR	25	13	230	9.2	40	0
10	Proche	CLE	WR	13	1	119	9.2	17	0
11	*Jackson	TEN	WR	24	5	205	8.5	20	0
12	Jones	CIN	WR	14	5	99	7.1	23	0
13	Sims	HOU	WR	16	8	99	6.2	19	0

#### **AFC KICKOFF RETURN LEADERS**

RANK	PLAYER	TEAM	POS	RET	YDS	AVG	LONG	TD
1	*Jackson	TEN	WR	15	399	26.6	34	0

#### **AFC INTERCEPTION LEADERS**

RANK	PLAYER	TEAM	POS	INT	YARDS	AVG	LONG	TD
1	Humphrey	BAL	СВ	5	0	0.0	0	0
2	*Bullock	HOU	SAF	4	28	7.0	28	0
3t	*Bishop	PIT	СВ	3	46	15.3	41	0
3t	Hooker	TEN	SAF	3	49	16.3	30	0
3t	Jackson	PIT	СВ	3	75	25.0	49	0
3t	*Lassiter	HOU	СВ	3	9	3.0	9	0
3t	Molden	LAC	СВ	3	28	9.3	25	0
3t	Surtain	DEN	СВ	3	128	42.7	100t	1
9t	Bernard	BUF	LB	2	1	0.5	1	0
9t	Conner	KC	DB	2	32	16.0	29	0
9t	Cross	IND	SAF	2	20	10.0	20	0
9t	Echols	NYJ	СВ	2	0	0.0	0	0
9t	Hamlin	BUF	SS	2	19	9.5	19	0
9t	Ingram	BUF	DB	2	56	28.0	31t	1
9t	A. Johnson	BUF	NT	2	9	4.5	5	0
9t	Ta. Johnson	BUF	СВ	2	23	11.5	23t	1
9t	Jones	IND	DB	2	5	2.5	5	0
9t	Moehrig	LV	SAF	2	28	14.0	16	0
9t	Ramsey	MIA	СВ	2	7	3.5	7	0
9t	Rapp	BUF	FS	2	5	2.5	5	0
21t	Barton	DEN	LB	1	15	15.0	15	0
21t	Bell	CIN	SS	1	32	32.0	32	0
21t	Benford	BUF	СВ	1	6	6.0	6	0
21t	Blackmon	IND	SAF	1	0	0.0	0	0
21t	Brown	JAX	СВ	1	0	0.0	0	0
21t	Cisco	JAX	FS	1	22	22.0	22	0
21t	Cook	KC	FS	1	0	0.0	0	0
21t	Davis-Gaither	CIN	LB	1	12	12.0	12	0
21t	Dupree	LAC	OLB	1	0	0.0	0	0
21t	D. Elliott	PIT	DB	1	0	0.0	0	0
21t	Ford	LAC	DT	1	3	3.0	3	0
21t	Franklin	IND	OLB	1	0	0.0	0	0
21t	Fulton	LAC	СВ	1	29	29.0	29	0
21t	Gilman	LAC	SAF	1	18	18.0	18	0
21t	Gonzalez	NE	СВ	1	2	2.0	2	0
21t	Hewitt	HOU	LB	1	45	45.0	45	0
21t	*Hicks	KC	SAF	1	0	0.0	0	0
21t	Hobbs	LV	СВ	1	35	35.0	35	0
21t	Hubbard	CIN	DE	1	0	0.0	0	0
21t	B. Jones	DEN	SAF	1	37	37.0	37	0
21t	Jones	LV	СВ	1	29	29.0	29t	1
21t	*J. Jones	JAX	СВ	1	0	0.0	0	0
21t	M. Jones	NE	СВ	1	35	35.0	35	0
21t	Kazee	PIT	SS	1	5	5.0	5	0
21t	Kohou	MIA	СВ	1	2	2.0	2	0
21t	McMillian	DEN	СВ	1	0	0.0	0	0
21t	Moore	IND	СВ	1	12	12.0	12	0
21t	Moss	DEN	СВ	1	0	0.0	0	0
21t	Murray	HOU	SS	1	0	0.0	0	0
21t	Ogbah	MIA	OLB	1	0	0.0	0	0
21t	Oluokun	JAX	LB	1	0	0.0	0	0
21t	Owusu-Koramoah	CLE	LB	1	0	0.0	0	0
21t	Peppers	NE	FS	1	0	0.0	0	0
21t	Pitre	HOU	SAF	1	10	10.0	10	0
21t	Porter	PIT	СВ	1	16	16.0	16	0

Week 11: Through Sunday, November 17, 2024 ©2000-2024 Elias Sports Bureau, Inc. All Rights Reserved.

#### **AFC INTERCEPTION LEADERS**

RANK	PLAYER	TEAM	POS	INT	YARDS	AVG	LONG	TD
21t	Pratt	CIN	LB	1	24	24.0	24	0
21t	Reid	KC	SS	1	8	8.0	8	0
21t	*Roland-Wallace	KC	СВ	1	0	0.0	0	0
21t	Savage	JAX	DB	1	16	16.0	16	0
21t	Sieler	MIA	DE	1	0	0.0	0	0
21t	Singleton	DEN	LB	1	21	21.0	21	0
21t	Smith	BAL	ILB	1	0	0.0	0	0
21t	E. Speed	IND	LB	1	12	12.0	12	0
21t	Spillane	LV	LB	1	0	0.0	0	0
21t	*Still	LAC	DB	1	1	1.0	1	0
21t	Stingley	HOU	СВ	1	0	0.0	0	0
21t	Stone	CIN	SAF	1	49	49.0	49	0
21t	Tart	LAC	DT	1	4	4.0	4	0
21t	Tavai	NE	OLB	1	0	0.0	0	0
21t	Taylor-Britt	CIN	СВ	1	0	0.0	0	0
21t	To'oTo'o	HOU	LB	1	0	0.0	0	0
21t	Trice	PIT	СВ	1	0	0.0	0	0
21t	Walker	MIA	MLB	1	5	5.0	5	0
21t	Ward	CLE	СВ	1	0	0.0	0	0
21t	Ward	HOU	SAF	1	2	2.0	2	0
21t	A. Washington	BAL	SAF	1	1	1.0	1	0
21t	*P. Wilson	PIT	LB	1	0	0.0	0	0

#### **AFC SACK LEADERS**

RANK	PLAYER	TEAM	POS	SACKS
1	Hendrickson	CIN	DE	11.5
2	Bonitto	DEN	LB	9.0
3	McDonald	NYJ	DE	8.0
4t	Anderson	HOU	DE	7.5
4t	Walker	JAX	DE	7.5
4t	Watt	PIT	OLB	7.5
7t	Garrett	CLE	DE	7.0
7t	Oweh	BAL	LB	7.0
7t	Tuipulotu	LAC	LB	7.0
7t	Van Noy	BAL	MLB	7.0
11t	Cooper	DEN	LB	6.5
11t	Crosby	LV	DE	6.5
13	Quin. Williams	NYJ	NT	6.0
14t	Hunter	HOU	DE	5.5
14t	Paye	IND	DE	5.5
14t	Rousseau	BUF	DE	5.5
17t	Allen	DEN	DE	5.0
17t	Dupree	LAC	OLB	5.0
17t	Epenesa	BUF	DE	5.0
17t	Franklin-Myers	DEN	DE	5.0
17t	Ca. Heyward	PIT	DT	5.0
17t	Hines-Allen	JAX	DE	5.0
17t	Key	TEN	LB	5.0
17t	Landry	TEN	LB	5.0
17t	Madubuike	BAL	DT	5.0
17t	White	NE NE	DE	5.0
17t	Wise	NE	DE	5.0
	Clemons	NYJ	DE	4.5
28t		LAC	OLB	4.5
28t	Mack	MIA	DE	4.5
30t	C. Campbell			
30t	Karlaftis	KC	DE	4.0
30t	Miller	BUF	OLB	4.0
30t	Settle	HOU	DT	4.0
34t	Buckner	IND	DT	3.5
34t	Fox	LAC	DE	3.5
34t	Robinson	BAL	LB	3.5
34t	Smith	GB-PIT	DE	3.5
34t	Stewart	IND	DT	3.5
39t	Bosa	LAC	LB	3.0
39t	*Elliss	DEN	LB	3.0
39t	Ford	LAC	DT	3.0
39t	Highsmith	PIT	LB	3.0
39t	Ch. Jones	KC	DT	3.0
39t	*Latu	IND	DE	3.0
39t	Murray	TEN	LB	3.0
39t	Odeyingbo	IND	DE	3.0
39t	Ogbah	MIA	OLB	3.0
39t	Okoronkwo	CLE	DE	3.0
39t	Owusu-Koramoah	CLE	LB	3.0
39t	Sieler	MIA	DE	3.0
39t	Simmons	TEN	DT	3.0
39t	Strnad	DEN	LB	3.0
39t	Tomlinson	CLE	DE	3.0

#### **AFC LEADERS IN FUMBLE RECOVERIES**

RANK	PLAYER	TEAM	POS	TOTAL	OWN TEAM	OPP TEAM
1t	L. Jackson	BAL	QB	4	4	0
1t	Richardson	IND	QB	4	4	0
3t	Fields	PIT	QB	3	3	0
3t	Rodgers	NYJ	QB	3	3	0
3t	Stevenson	NE	RB	3	3	0
6t	Bitonio	CLE	OG	2	2	0
6t	Brissett	NE	QB	2	2	0
6t	Burrow	CIN	QB	2	2	0
6t	Conklin	NYJ	TE	2	2	0
6t	D. Elliott	PIT	DB	2	0	2
6t	Herbert	LAC	QB	2	2	0
6t	*Jackson	TEN	WR	2	2	0
6t	M. Jones	NE	СВ	2	1	1
6t	Lammons	IND	DB	2	0	2
6t	*Nix	DEN	QB	2	2	0
6t	Pratt	CIN	LB	2	0	2
6t	Rudolph	TEN	QB	2	2	0
6t	Simmons	TEN	DT	2	0	2
6t	Warren	PIT	RB	2	2	0
6t	Watt	PIT	OLB	2	0	2
6t	Williams	BUF	LB	2	0	2
6t	Quin. Williams	NYJ	OLB	2	0	2
6t	Wilson	CIN	LB	2	0	2

#### AFC LEADERS IN RECOVERIES OF FUMBLES BY OWN TEAM

RANK	PLAYER	TEAM	POS	REC	YARDS	AVG	LONG	TD
1t	L. Jackson	BAL	QB	4	-7	-1.8	Ot	0
1t	Richardson	IND	QB	4	0	0.0	Ot	0
3t	Fields	PIT	QB	3	0	0.0	Ot	0
3t	Rodgers	NYJ	QB	3	0	0.0	Ot	0
3t	Stevenson	NE	RB	3	0	0.0	Ot	0
6t	Bitonio	CLE	OG	2	0	0.0	Ot	0
6t	Brissett	NE	QB	2	0	0.0	Ot	0
6t	Burrow	CIN	QB	2	0	0.0	Ot	0
6t	Conklin	NYJ	TE	2	-3	-1.5	Ot	0
6t	Herbert	LAC	QB	2	0	0.0	Ot	0
6t	*Jackson	TEN	WR	2	0	0.0	Ot	0
6t	*Nix	DEN	QB	2	0	0.0	Ot	0
6t	Rudolph	TEN	QB	2	0	0.0	Ot	0
6t	Warren	PIT	RB	2	0	0.0	Ot	0
15t	Abdullah	LV	RB	1	0	0.0	Ot	0
15t	Allen	BUF	QB	1	0	0.0	Ot	0
15t	Anderson	BUF	ОТ	1	0	0.0	Ot	0
15t	Armstead	MIA	ОТ	1	0	0.0	Ot	0
15t	Bigsby	JAX	RB	1	0	0.0	Ot	0
15t	*Bortolini	IND	С	1	0	0.0	Ot	0
15t	*Codrington	BUF	DB	1	0	0.0	Ot	0
15t	Cushenberry	TEN	С	1	0	0.0	Ot	0
15t	Downs	IND	WR	1	0	0.0	Ot	0
15t	Edwards	LAC	RB	1	0	0.0	Ot	0
15t	Etienne	JAX	RB	1	0	0.0	Ot	0
15t	Foreman	CLE	RB	1	0	0.0	Ot	0
15t	Gibson	NE	RB	1	0	0.0	Ot	0
15t	Hall	NYJ	RB	1	0	0.0	Ot	0
15t	Herbert	CHI-CIN	RB	1	0	0.0	Ot	0
15t	Howard	HOU	ОТ	1	0	0.0	Ot	0
15t	Humphrey	DEN	WR	1	0	0.0	Ot	0
15t	Ingold	MIA	FB	1	0	0.0	Ot	0
15t	A. Jackson	MIA	OT	1	0	0.0	Ot	0
15t	D. Johnson	JAX	RB	1	0	0.0	Ot	0
15t	Ty Johnson	BUF	RB	1	0	0.0	Ot	0
15t	M. Jones	NE NE	СВ	1	0	0.0	Ot	0
15t	R. Jones	MIA	G	1	0	0.0	Ot	0
15t	Jordan	NE	OG	1	0	0.0	Ot	0
15t	Lamm	MIA	OT	1	0	0.0	Ot	0
15t	*Latham	TEN	OT	1	4	4.0	4	0
15t	Lawrence	JAX	QB	1	0	0.0	Ot	0
15t	Levis	TEN	QB	1	0	0.0	Ot	0
15t	*Maye	NE	QB	1	0	0.0	Ot	0
15t	Mekari	BAL	OT	1	0	0.0	Ot	0
15t	Miller	LV	OT	1	0	0.0	Ot	0
15t	Moss	CIN	RB	1	0	0.0	Ot	0
15t	Otomewo	JAX	DE	1	0	0.0	Ot	0
15t	Perine	KC	RB	1	7	7.0	7	0
15t	Pollard	TEN	RB					
				1	0	0.0	Ot Ot	0
15t	Ricard	BAL	FB-DE	1	0	0.0	Ot 1	1
15t	Sanders	MIA	K	1	-1	-1.0	-1	0
15t	Scott	LAC	P	1	0	0.0	Ot Ot	0
15t	Slater	LAC	OT	1	0	0.0	Ot Ot	0
15t	Stroud	HOU	QB	1	0	0.0	Ot	0

Week 11: Through Sunday, November 17, 2024

©2000-2024 Elias Sports Bureau, Inc. All Rights Reserved.

#### AFC LEADERS IN RECOVERIES OF FUMBLES BY OWN TEAM

RANK	PLAYER	TEAM	POS	REC	YARDS	AVG	LONG	TD
15t	Torrence	BUF	OG	1	0	0.0	Ot	0
15t	Trautman	DEN	TE	1	2	2.0	2	0
15t	Washington	JAX	WR	1	0	0.0	Ot	0
15t	D. Watson	CLE	QB	1	0	0.0	Ot	0
15t	*Williams	TEN	LB	1	0	0.0	Ot	0
15t	Wilson	MIA	RB	1	0	0.0	Ot	0
15t	Winston	CLE	QB	1	0	0.0	Ot	0
15t	*Worthy	KC	WR	1	0	0.0	Ot	0

#### AFC LEADERS IN RECOVERIES OF FUMBLES BY OPPOSING TEAM

RANK	PLAYER	TEAM	POS	REC	YARDS	AVG	LONG	TD
1t	D. Elliott	PIT	DB	2	10	5.0	10	0
1t	Lammons	IND	DB	2	3	1.5	3	0
1t	Pratt	CIN	LB	2	9	4.5	9	0
1t	Simmons	TEN	DT	2	0	0.0	Ot	0
1t	Watt	PIT	OLB	2	0	0.0	Ot	0
1t	Williams	BUF	LB	2	0	0.0	Ot	0
1t	Quin. Williams	NYJ	OLB	2	15	7.5	15	0
1t	Wilson	CIN	LB	2	10	5.0	10	0
9t	Alexander	DEN	MLB	1	0	0.0	Ot	0
9t	Anderson	HOU	DE	1	0	0.0	Ot	0
9t	Anudike-Uzomah	KC	DE	1	0	0.0	Ot	0
9t	J. Baker	SEA-TEN	OLB	1	0	0.0	Ot	0
9t	Barton	DEN	LB	1	52	52.0	52t	1
9t	Benton	PIT	DT	1	0	0.0	Ot	0
9t	Bernard	BUF	LB	1	0	0.0	Ot	0
9t	Blackmon	IND	SAF	1	0	0.0	Ot	0
9t	Bolden	NE	СВ	1	0	0.0	Ot	0
9t	Bryan	IND	DT	1	0	0.0	Ot	0
9t	*Bullock	HOU	SAF	1	0	0.0	Ot	0
9t	Carter	NYJ	СВ	1	7	7.0	7	0
9t	Chestnut	TEN	RB	1	0	0.0	Ot	0
9t	Clark	NYJ	FS	1	0	0.0	Ot	0
9t	Conner	KC	DB	1	38	38.0	38t	1
9t	Delpit	CLE	SAF	1	0	0.0	Ot	0
9t	Edwards	HOU	DE	1	0	0.0	Ot	0
9t	Elam	BUF	СВ	1	0	0.0	Ot	0
9t	Elliss	NE	LB	1	0	0.0	Ot	0
9t	Emerson	CLE	СВ	1	2	2.0	2	0
9t	Fuller	MIA	CB	1	1	1.0	1	0
9t	Hamilton	BAL	SAF	1	8	8.0	8	0
9t	Hamlin	BUF	SS	1	0	0.0	Ot	0
9t	Hawkins	NE	SAF	1	0	0.0	Ot	0
9t	Ni. Herbig	PIT	LB	1	0	0.0	Ot	0
9t	Hickman	CLE	SAF	1	0	0.0	Ot	0
9t	Hines-Allen	JAX	DE	1	13	13.0	13	0
9t	Hollins	BUF	WR	1	0	0.0	Ot	0
9t	B. Jones	DEN	SAF	1	34	34.0	34	0
9t	M. Jones	NE	CB	1	17	17.0	17	0
9t	Key	TEN	LB	1	0	0.0	Ot	0
9t	Kinlaw	NYJ	DE	1	4	4.0	4	0
9t	Kohou	MIA	СВ	1	0	0.0	Ot	0
9t	*Latu	IND	DE	1	0	0.0	Ot	0
9t	Mack	LAC	OLB	1	22	22.0	22	0
9t	McDonald	NYJ	DE	1	0	0.0	Ot Ot	0
9t	McLeod	CLE	FS	1	25	25.0	25t	1
9t	Molden	LAC	СВ	1	0	0.0	Ot Ot	0
9t	Moore	IND	СВ	1	38	38.0	38t	1
9t	Moss	DEN	СВ	1	0	0.0	Ot	0
9t	Odeyingbo	IND	DE	1	0	0.0	Ot	0
9t	Olubi	IND	LB	1	18	18.0	18	0
	Queen	PIT	LB					
9t				1	0	0.0	Ot Ot	0
9t 9t	Sieler	MIA BAL	DE LB	1	0	0.0	Ot Ot	0
	Skinnor						Ot Ot	
9t	Skinner	DEN	SAF	1	0	0.0	Ot	0

Week 11: Through Sunday, November 17, 2024 ©2000-2024 Elias Sports Bureau, Inc. All Rights Reserved.

#### AFC LEADERS IN RECOVERIES OF FUMBLES BY OPPOSING TEAM

RANK	PLAYER	TEAM	POS	REC	YARDS	AVG	LONG	TD
9t	Smith	BAL	ILB	1	0	0.0	Ot	0
9t	Spector	BUF	LB	1	0	0.0	Ot	0
9t	Stewart	IND	DT	1	0	0.0	Ot	0
9t	Stewart	HOU	SAF	1	0	0.0	Ot	0
9t	Stone	CIN	SAF	1	6	6.0	6	0
9t	Tart	LAC	DT	1	0	0.0	Ot	0
9t	Taylor	LAC	СВ	1	0	0.0	Ot	0
9t	D. Thomas	JAX	SAF	1	0	0.0	Ot	0
9t	Toohill	BUF	DE	1	0	0.0	Ot	0
9t	Tranquill	KC	LB	1	3	3.0	3	0
9t	Walker	JAX	DE	1	35	35.0	35t	1
9t	Ward	CLE	СВ	1	0	0.0	Ot	0
9t	M. Williams	BAL	FS	1	0	0.0	Ot	0

#### **NFC LEADING PASSERS**

RANK	PLAYER	TEAM	ATT	СОМР	COMP%	YDS	YPA	TD	TD%	LONG	INT	INT%	RATING
1	Goff	DET	270	197	73.0%	2492	9.23	20	7.4%	70t	9	3.3%	112.1
2	Carr	NO	211	145	68.7%	1742	8.26	13	6.2%	71t	4	1.9%	106.4
3	Mayfield	ТВ	344	243	70.6%	2505	7.28	24	7.0%	55t	9	2.6%	103.6
4	Hurts	PHI	263	182	69.2%	2197	8.35	12	4.6%	67t	5	1.9%	101.8
5	K. Murray	ARI	276	191	69.2%	2058	7.46	12	4.3%	60t	3	1.1%	100.8
6	Darnold	MIN	293	199	67.9%	2387	8.15	19	6.5%	97t	10	3.4%	100.0
7	*Daniels	WAS	294	202	68.7%	2338	7.95	10	3.4%	66	3	1.0%	99.6
8	Cousins	ATL	360	245	68.1%	2807	7.80	17	4.7%	52	9	2.5%	96.6
9	Purdy	SF	306	202	66.0%	2613	8.54	13	4.2%	76t	8	2.6%	95.9
10	Stafford	LAR	349	232	66.5%	2557	7.33	13	3.7%	69t	7	2.0%	92.1
11	Love	GB	257	160	62.3%	2081	8.10	16	6.2%	70t	11	4.3%	90.6
12	G. Smith	SEA	374	258	69.0%	2781	7.44	11	2.9%	71t	11	2.9%	88.1
13	Prescott	DAL	286	185	64.7%	1978	6.92	11	3.8%	65t	8	2.8%	86.0
14	*Ca. Williams	CHI	325	201	61.8%	2016	6.20	9	2.8%	47	5	1.5%	82.3
15	Jones	NYG	341	216	63.3%	2070	6.07	8	2.3%	43	7	2.1%	79.4

Week 11: Through Sunday, November 17, 2024

#### NFC LEADING PASSERS, RANKS

PLAYER	TEAM	ATT	СОМР	COMP%	YDS	YPA	TD	TD%	INT	INT%	RATING
Goff	DET	12	10	1	6	1	2	1	10t	13	1
Carr	NO NO	15	15	6	15	4	6t	5	3	4	2
Mayfield	ТВ	4	3	2	5	12	1	2	10t	10	3
Hurts	PHI	13	13	4	9	3	9t	7	4t	5	4
K. Murray	ARI	11	11	3	12	9	9t	8	1t	2	5
Darnold	MIN	9	9	9	7	5	3	3	13	14	6
*Daniels	WAS	8	6t	7	8	7	13	12	1t	1	7
Cousins	ATL	2	2	8	1	8	4	6	10t	8	8
Purdy	SF	7	6t	11	3	2	6t	9	8t	9	9
Stafford	LAR	3	4	10	4	11	6t	11	6t	6	10
Love	GB	14	14	14	10	6	5	4	14t	15	11
G. Smith	SEA	1	1	5	2	10	11t	13	14t	12	12
Prescott	DAL	10	12	12	14	13	11t	10	8t	11	13
*Ca. Williams	CHI	6	8	15	13	14	14	14	4t	3	14
Jones	NYG	5	5	13	11	15	15	15	6t	7	15

#### NFC FOURTH-QUARTER PASSING LEADERS

RANK	PLAYER	TEAM	ATT	COMP	COMP%	YDS	YPA	TD	TD%	INT	INT%	RATING
1	*Daniels	WAS	83	60	72.3%	681	8.20	5	6.0%	1	1.2%	111.6
2	Mayfield	ТВ	100	69	69.0%	665	6.65	7	7.0%	1	1.0%	106.5
3	Hurts	PHI	56	42	75.0%	542	9.68	2	3.6%	2	3.6%	101.9
4	Love	GB	60	37	61.7%	544	9.07	3	5.0%	1	1.7%	101.0
5	Purdy	SF	78	58	74.4%	714	9.15	3	3.8%	3	3.8%	99.0
6	Goff	DET	63	42	66.7%	474	7.52	4	6.3%	2	3.2%	96.9
7	Stafford	LAR	91	61	67.0%	692	7.60	3	3.3%	1	1.1%	96.0
8	K. Murray	ARI	72	47	65.3%	504	7.00	1	1.4%	0	0.0%	90.3
9	*Ca. Williams	CHI	93	62	66.7%	579	6.23	3	3.2%	1	1.1%	89.9
10	Prescott	DAL	75	41	54.7%	486	6.48	6	8.0%	3	4.0%	84.6
11	Carr	NO	52	30	57.7%	308	5.92	4	7.7%	2	3.8%	84.5
12	G. Smith	SEA	125	84	67.2%	816	6.53	4	3.2%	4	3.2%	82.6
13	Haener	NO	27	13	48.1%	172	6.37	1	3.7%	0	0.0%	81.1
14	Darnold	MIN	58	30	51.7%	418	7.21	2	3.4%	2	3.4%	72.3
15	Rush	DAL	39	22	56.4%	167	4.28	1	2.6%	1	2.6%	64.8
16	Jones	NYG	119	68	57.1%	606	5.09	2	1.7%	4	3.4%	62.5
17	Cousins	ATL	92	55	59.8%	559	6.08	2	2.2%	5	5.4%	61.8
18	Young	CAR	60	33	55.0%	319	5.32	1	1.7%	2	3.3%	61.7
19	*Rattler	NO	27	17	63.0%	116	4.30	0	0.0%	2	7.4%	41.6
20	Dalton	CAR	32	17	53.1%	135	4.22	0	0.0%	2	6.3%	37.9

#### **NFC THIRD-DOWN PASSING LEADERS**

RANK	PLAYER	TEAM	ATT	COMP	COMP%	YDS	YPA	TD	TD%	INT	INT%	RATING
1	Goff	DET	66	45	68.2%	599	9.08	6	9.1%	0	0.0%	127.0
2	Carr	NO	60	42	70.0%	529	8.82	5	8.3%	0	0.0%	124.9
3	Cousins	ATL	91	61	67.0%	667	7.33	5	5.5%	0	0.0%	106.8
4	Mayfield	ТВ	85	56	65.9%	643	7.56	6	7.1%	3	3.5%	97.3
5	Purdy	SF	85	52	61.2%	587	6.91	6	7.1%	2	2.4%	95.6
6	K. Murray	ARI	58	34	58.6%	347	5.98	3	5.2%	0	0.0%	93.1
7	*Daniels	WAS	81	46	56.8%	644	7.95	2	2.5%	1	1.2%	85.6
8	Jones	NYG	92	59	64.1%	586	6.37	3	3.3%	2	2.2%	83.9
9	Darnold	MIN	82	47	57.3%	558	6.80	5	6.1%	3	3.7%	83.3
10	Prescott	DAL	68	41	60.3%	525	7.72	2	2.9%	2	2.9%	82.0
11	Hurts	PHI	68	41	60.3%	533	7.84	3	4.4%	3	4.4%	81.3
12	G. Smith	SEA	87	54	62.1%	646	7.43	2	2.3%	5	5.7%	68.5
13	Love	GB	59	27	45.8%	311	5.27	6	10.2%	4	6.8%	67.8
14	*Ca. Williams	CHI	85	46	54.1%	479	5.64	2	2.4%	3	3.5%	63.8
15	Stafford	LAR	73	38	52.1%	416	5.70	2	2.7%	3	4.1%	61.2

#### **NFC LEADING RUSHERS**

RANK	PLAYER	TEAM	ATT	YDS	AVG	LONG	TD
1	Barkley	PHI	197	1137	5.8	65t	8
2	Jacobs	GB	176	838	4.8	38t	4
3	Hubbard	CAR	161	818	5.1	38t	6
4	Gibbs	DET	133	796	6.0	70t	8
5	Robinson	ATL	167	783	4.7	37t	6
6	Kamara	NO	183	782	4.3	24	6
7	K. Williams	LAR	191	750	3.9	30	8
8	Mason	SF	137	703	5.1	38	3
9	Conner	ARI	159	697	4.4	22	5
10	A. Jones	MIN	157	692	4.4	39	2
11	Swift	CHI	155	635	4.1	56t	5
12	Montgomery	DET	137	595	4.3	21	10
13	*Tracy	NYG	107	545	5.1	45t	3
14	Robinson	WAS	117	524	4.5	40	7
15	*Irving	ТВ	96	492	5.1	32	4
16	*Daniels (QB)	WAS	92	482	5.2	46	4
17	Walker	SEA	113	452	4.0	28	7
18	Allgeier	ATL	85	429	5.0	24	2
19	Hurts (QB)	PHI	103	417	4.0	24	11
20	Dowdle	DAL	83	374	4.5	19	0
21	K. Murray (QB)	ARI	46	371	8.1	50t	4
22	Ekeler	WAS	65	333	5.1	50	4
23	Singletary	NYG	78	323	4.1	43	2
24t	White	ТВ	80	306	3.8	56	1
24t	*Ca. Williams (QB)	СНІ	49	306	6.2	24	0
26	Em. Wilson	GB	57	271	4.8	19	1
27	Hill (TE)	NO	34	268	7.9	75t	6
28	Purdy (QB)	SF	51	267	5.2	16	4
29	Jones (QB)	NYG	67	265	4.0	24	2
30	Akers	HOU-MIN	69	256	3.7	15t	1
31	*Guerendo	SF	38	227	6.0	76	1
32	G. Smith (QB)	SEA	40	222	5.6	34t	2
33t	*Benson	ARI	49	216	4.4	20	1
33t	Charbonnet	SEA	65	216	3.3	13	4
35t	Demercado	ARI	20	197	9.9	53t	1
35t	Gainwell	PHI	42	197	4.7	19	0
37	McNichols	WAS	41	195	4.8	28	4
38	Mayfield (QB)	ТВ	36	192	5.3	18	2
39	Tucker	ТВ	26	186	7.2	36	1
40	Elliott	DAL	54	171	3.2	11	2
41	Chandler	MIN	48	169	3.5	25	0
42	Darnold (QB)	MIN	46	166	3.6	19	1
43	M. Sanders	CAR	38	139	3.7	26	1
44t	R. Johnson	CHI	46	137	3.0	9	5
44t	Willis (QB)	GB	16	137	8.6	29	1
46	Williams	NO	32	124	3.9	14t	1
47	McCaffrey	SF	32	118	3.7	13	0
48	Reed (WR)	GB	12	105	8.8	33t	1
49	*Corum	LAR	28	103	3.6	12	0
50	Samuel (WR)	SF	27	79	2.9	12	1

### NFC THIRD-AND-ONE RUSHING LEADERS

RANK	PLAYER	TEAM	ATT	FD	PCT
1t	Jones (QB)	NYG	8	8	100.0%
1t	Darnold (QB)	MIN	6	6	100.0%
1t	*Daniels (QB)	WAS	4	4	100.0%
1t	Charbonnet	SEA	3	3	100.0%
1t	Hill (TE)	NO	3	3	100.0%
1t	R. Johnson	CHI	3	3	100.0%
7	K. Williams	LAR	9	8	88.9%
8t	Hubbard	CAR	7	6	85.7%
8t	Robinson	ATL	7	6	85.7%
10	Hurts (QB)	PHI	14	11	78.6%
11t	Montgomery	DET	8	6	75.0%
11t	Jacobs	GB	4	3	75.0%
13	Robinson	WAS	7	5	71.4%
14	Kamara	NO	6	4	66.7%
15	Conner	ARI	5	3	60.0%
16	A. Jones	MIN	7	4	57.1%

### **NFC LEADERS IN RECEPTIONS**

RANK	PLAYER	TEAM	REC	YDS	AVG	LONG	TD
1	St. Brown	DET	65	685	10.5	35t	9
2t	D. London	ATL	61	710	11.6	31	6
2t	*Nabers	NYG	61	607	10.0	39	3
4	Smith-Njigba	SEA	60	678	11.3	46	3
5t	Jefferson	MIN	59	912	15.5	97t	5
5t	Lamb	DAL	59	681	11.5	65t	4
7	Robinson	NYG	56	394	7.0	23	2
8	Kamara (RB)	NO	55	443	8.1	57t	1
9	Godwin	ТВ	50	576	11.5	55t	5
10t	McBride (TE)	ARI	49	552	11.3	37	0
10t	Otton (TE)	ТВ	49	456	9.3	29	4
12t	McLaurin	WAS	48	721	15.0	66	6
12t	Mooney	ATL	48	711	14.8	41t	5
14t	Kupp	LAR	47	488	10.4	69t	4
14t	D. Moore	CHI	47	460	9.8	44	3
16	Robinson (RB)	ATL	45	359	8.0	29	1
17t	Kittle (TE)	SF	43	560	13.0	43	7
17t	Ertz (TE)	WAS	43	428	10.0	24	2
19t	Metcalf	SEA	42	638	15.2	71t	3
19t	Jennings	SF	42	588	14.0	45	4
19t	Ferguson (TE)	DAL	42	358	8.5	27	0
22t	D. Smith	PHI	41	516	12.6	46	4
22t	McCloud	ATL	41	381	9.3	22	1
24	Reed	GB	38	643	16.9	70t	4
25		ТВ	37		7.9		
26	White (RB)			291		32	2
	Lockett	SEA	36	475	13.2	37	
27	Pitts (TE)	ATL	35	494	14.1	52	3
28	*Odunze	CHI	34	479	14.1	47	1
29t	A. Brown	PHI	33	618	18.7	67t	3
29t	*Harrison	ARI	33	499	15.1	60t	6
29t	Samuel	SF	33	490	14.8	76t	1
29t	Tolbert	DAL	33	367	11.1	48	3
33t	Slayton	NYG	32	469	14.7	43	1
33t	Olave	NO	32	400	12.5	39	1
33t	Kmet (TE)	CHI	32	358	11.2	31t	3
33t	Walker (RB)	SEA	32	222	6.9	18	1
37t	Doubs	GB	31	429	13.8	39	2
37t	Goedert (TE)	PHI	31	387	12.5	61	1
37t	Ekeler (RB)	WAS	31	344	11.1	34	0
40t	Mi. Wilson	ARI	30	307	10.2	34	3
40t	Allen	CHI	30	282	9.4	22	2
40t	Hubbard (RB)	CAR	30	124	4.1	20	1
43t	*Legette	CAR	29	284	9.8	35	4
43t	A. Jones (RB)	MIN	29	262	9.0	25	1
45t	Kraft (TE)	GB	28	376	13.4	67	5
45t	Nacua	LAR	28	373	13.3	37	1
45t	Swift (RB)	CHI	28	243	8.7	42	0
48t	Atwell	LAR	27	393	14.6	50	0
48t	N. Fant (TE)	SEA	27	285	10.6	28	0
48t	Charbonnet (RB)	SEA	27	191	7.1	30t	1

### **NFC RECEIVING YARDAGE LEADERS**

RANK	PLAYER	TEAM	YDS	REC	AVG	LONG	TD
1	Jefferson	MIN	912	59	15.5	97t	5
2	McLaurin	WAS	721	48	15.0	66	6
3	Mooney	ATL	711	48	14.8	41t	5
4	D. London	ATL	710	61	11.6	31	6
5	St. Brown	DET	685	65	10.5	35t	9
6	Lamb	DAL	681	59	11.5	65t	4
7	Smith-Njigba	SEA	678	60	11.3	46	3
8	Reed	GB	643	38	16.9	70t	4
9	Metcalf	SEA	638	42	15.2	71t	3
10	A. Brown	PHI	618	33	18.7	67t	3
11	*Nabers	NYG	607	61	10.0	39	3
12	Jennings	SF	588	42	14.0	45	4
13	Godwin	ТВ	576	50	11.5	55t	5
14	Kittle (TE)	SF	560	43	13.0	43	7
15	McBride (TE)	ARI	552	49	11.3	37	0
16	J. Williams	DET	538	24	22.4	70t	4
17	D. Smith	PHI	516	41	12.6	46	4
18	*Harrison	ARI	499	33	15.1	60t	6
19	Pitts (TE)	ATL	494	35	14.1	52	3
20	Samuel	SF	490	33	14.8	76t	1
21	Kupp	LAR	488	47	10.4	69t	4
22	*Odunze	CHI	479	34	14.1	47	1
							2
23	Lockett	SEA	475	36 32	13.2 14.7	37	1
24	Slayton	NYG	469			43	
25	D. Moore	CHI	460	47	9.8	44	3
26	Otton (TE)	TB	456	49	9.3	29	4
27	Kamara (RB)	NO	443	55	8.1	57t	1
28	Doubs	GB	429	31	13.8	39	2
29	Ertz (TE)	WAS	428	43	10.0	24	2
30	Olave	NO	400	32	12.5	39	1
31	Robinson	NYG	394	56	7.0	23	2
32	Atwell	LAR	393	27	14.6	50	0
33	Goedert (TE)	PHI	387	31	12.5	61	1
34	Watson	GB	383	20	19.1	60	2
35	McCloud	ATL	381	41	9.3	22	1
36	Kraft (TE)	GB	376	28	13.4	67	5
37	Aiyuk	SF	374	25	15.0	53	0
38	Nacua	LAR	373	28	13.3	37	1
39	Robinson	LAR	369	24	15.4	42	5
40	Tolbert	DAL	367	33	11.1	48	3
41	LaPorta (TE)	DET	366	25	14.6	52t	3
42t	Addison	MIN	359	24	15.0	51	3
42t	Robinson (RB)	ATL	359	45	8.0	29	1
44t	Ferguson (TE)	DAL	358	42	8.5	27	0
44t	Kmet (TE)	CHI	358	32	11.2	31t	3
46	N. Brown	WAS	355	26	13.7	52t	1
47	Shaheed	NO	349	20	17.4	70t	3
48	Ekeler (RB)	WAS	344	31	11.1	34	0
49	Evans	ТВ	335	26	12.9	25t	6
50	Mi. Wilson	ARI	307	30	10.2	34	3

### **NFC THIRD-DOWN RECEIVING LEADERS**

RANK	PLAYER	TEAM	REC	YDS	AVG	LONG	TD
1	Robinson	NYG	21	157	7.5	15	1
2	*Nabers	NYG	18	240	13.3	39	2
3t	St. Brown	DET	17	205	12.1	27t	3
3t	Jennings	SF	17	168	9.9	31t	2
5t	Godwin	ТВ	16	197	12.3	24	0
5t	Smith-Njigba	SEA	16	188	11.8	24	0
7	Otton (TE)	ТВ	15	157	10.5	29	2
8	Kittle (TE)	SF	14	173	12.4	41	4
9t	McLaurin	WAS	12	255	21.3	66	2
9t	Jefferson	MIN	12	192	16.0	41	2
9t	Mooney	ATL	12	153	12.8	30t	2
9t	D. London	ATL	12	127	10.6	18	3
13t	McCloud	ATL	11	127	11.5	22	0
13t	Slayton	NYG	11	124	11.3	36	0
13t	Lamb	DAL	11	104	9.5	27	0
13t	Ferguson (TE)	DAL	11	82	7.5	24	0
13t	M. Sanders (RB)	CAR	11	53	4.8	12	0
18t	Pitts (TE)	ATL	10	105	10.5	23	0
18t	Ertz (TE)	WAS	10	93	9.3	21	0
20t	*Odunze	CHI	9	149	16.6	44	0
20t	A. Brown	PHI	9	127	14.1	22t	1
20t	Robinson (RB)	ATL	9	94	10.4	26	0
20t	Kmet (TE)	CHI	9	76	8.4	25	0
20t	D. Moore	CHI	9	74	8.2	19	1
20t	White (RB)	TB	9	71	7.9	22	0
20t	Kamara (RB)	NO	9	67	7.4	20	0
27t	Goedert (TE)	PHI	8	175	21.9	61	0
27t	Lockett	SEA	8	136	17.0	37	1
27t	Metcalf	SEA	8	134	16.8	31t	1
27t	Reed	GB	8	123	15.4	70t	2
27t	Samuel	SF	8	122	15.3	47	0
27t	Johnson (TE)	NO	8	114	14.3	25	0
27t	*J. Sanders (TE)	CAR	8	83	10.4	29	1
27t	Kupp	LAR	8	81	10.4	27	0
27t	Dortch	ARI	8	75	9.4	14	0
27t	*Legette	CAR	8	75	9.4	26	1
27t	Parkinson (TE)	LAR	8	74	9.4	15	0
27t	Charbonnet (RB)	SEA	8	55	6.9	16	0
39t	Tolbert	DAL	7	136	19.4	48	0
39t	Doubs	GB	7	125	17.9	39	2
39t	Ekeler (RB)	WAS	7	123	17.6	33	0
	` '		7				
39t	Barkley (RB)	PHI		94	13.4	43	0
39t	McBride (TE)	ARI	7	93	13.3	18	0
39t	Olave	NO WAS	7	86	12.3	16	0
39t	Zaccheaus	WAS	7	83	11.9	27	0
39t	Allen	CHI	7	76	10.9	17	1
39t	Wicks	GB	7	64	9.1	14t	2
39t	LaPorta (TE)	DET	7	59	8.4	13	0
39t	Hockenson (TE)	MIN	7	46	6.6	9	0

### **NFC LEADING SCORERS (NON-KICKING)**

					TOUCH	DOWNS			
RANK	PLAYER	TEAM	POS	TOTAL	RUSH	REC	RET	X2	PTS
1	Hurts	PHI	QB	11	11	0	0	0	66
2	Barkley	PHI	RB	10	8	2	0	2	64
3t	Montgomery	DET	RB	10	10	0	0	0	60
3t	K. Williams	LAR	RB	10	8	2	0	0	60
5t	Gibbs	DET	RB	9	8	1	0	0	54
5t	St. Brown	DET	WR	9	0	9	0	0	54
7	Walker	SEA	RB	8	7	1	0	0	48
8t	Hubbard	CAR	RB	7	6	1	0	0	42
8t	Kamara	NO	RB	7	6	1	0	0	42
8t	Kittle	SF	TE	7	0	7	0	0	42
8t	Robinson	ATL	RB	7	6	1	0	0	42
8t	Robinson	WAS	RB	7	7	0	0	0	42
13t	Evans	ТВ	WR	6	0	6	0	0	36
13t	*Harrison	ARI	WR	6	0	6	0	0	36
13t	Hill	NO	TE	6	6	0	0	0	36
13t	D. London	ATL	WR	6	0	6	0	0	36
13t	McLaurin	WAS	WR	6	0	6	0	0	36
18	Conner	ARI	RB	5	5	0	0	2	34
19t	Kraft	GB	TE	5	0	5	0	1	32
19t	Swift	CHI	RB	5	5	0	0	1	32
21t	Charbonnet	SEA	RB	5	4	1	0	0	30
21t	Godwin	ТВ	WR	5	0	5	0	0	30
21t	Jacobs	GB	RB	5	4	1	0	0	30
21t	Jefferson	MIN	WR	5	0	5	0	0	30
21t	R. Johnson	CHI	RB	5	5	0	0	0	30
21t	Mooney	ATL	WR	5	0	5	0	0	30
21t	Reed	GB	WR	5	1	4	0	0	30
21t	Robinson	LAR	WR	5	0	5	0	0	30
21t	White	ТВ	RB	5	1	4	0	0	30
30	Lamb	DAL	WR	4	0	4	0	1	26
31t	Addison	MIN	WR	4	1	3	0	0	24
31t	*Daniels	WAS	QB	4	4	0	0	0	24
31t	Ekeler	WAS	RB	4	4	0	0	0	24
31t	*Irving	ТВ	RB	4	4	0	0	0	24
31t	Jennings	SF	WR	4	0	4	0	0	24
31t	Kupp	LAR	WR	4	0	4	0	0	24
31t	*Legette	CAR	WR	4	0	4	0	0	24
31t	McNichols	WAS	RB	4	4	0	0	0	24
31t	K. Murray	ARI	QB	4	4	0	0	0	24
31t	Nailor	MIN	WR	4	0	4	0	0	24
31t	Otton	ТВ	TE	4	0	4	0	0	24
31t	Purdy	SF	QB	4	4	0	0	0	24
31t	Shaheed	NO	WR	4	0	3	1	0	24
31t	D. Smith	PHI	WR	4	0	4	0	0	24
31t	Wicks	GB	WR	4	0	4	0	0	24
31t	J. Williams	DET	WR	4	0	4	0	0	24

### NFC LEADING SCORERS (NON-KICKING)

					TOUCH	DOWNS			
RANK	PLAYER	TEAM	POS	TOTAL	RUSH	REC	RET	X2	PTS
47	Kmet	CHI	TE	3	0	3	0	1	20
48t	Akers	HOU-MIN	RB	3	1	2	0	0	18
48t	A. Brown	PHI	WR	3	0	3	0	0	18
48t	Dowdle	DAL	RB	3	0	3	0	0	18
48t	A. Jones	MIN	RB	3	2	1	0	0	18
48t	LaPorta	DET	TE	3	0	3	0	0	18
48t	Mason	SF	RB	3	3	0	0	0	18
48t	Metcalf	SEA	WR	3	0	3	0	0	18
48t	D. Moore	CHI	WR	3	0	3	0	0	18
48t	Moreau	NO	TE	3	0	3	0	0	18
48t	*Nabers	NYG	WR	3	0	3	0	0	18
48t	Oliver	MIN	TE	3	0	3	0	0	18
48t	Pitts	ATL	TE	3	0	3	0	0	18
48t	Raymond	DET	WR	3	0	2	1	0	18
48t	Smith-Njigba	SEA	WR	3	0	3	0	0	18
48t	Tolbert	DAL	WR	3	0	3	0	0	18
48t	*Tracy	NYG	RB	3	3	0	0	0	18
48t	Valdes-Scantling	BUF-NO	WR	3	0	3	0	0	18
48t	Mi. Wilson	ARI	WR	3	0	3	0	0	18

### NFC LEADING SCORERS (KICKING)

RANK	PLAYER	TEAM	PAT	FG	FG%	LONG	PTS
1	Seibert	WAS	22/22	25/27	92.6%	55	97
2	Bates	DET	39/40	15/15	100.0%	58	84
3t	Grupe	NO	26/28	18/19	94.7%	57	80
3t	Koo	ATL	23/23	19/26	73.1%	58	80
5	Aubrey	DAL	13/13	22/24	91.7%	65	79
6	McLaughlin	ТВ	29/30	16/17	94.1%	56	77
7t	Elliott	PHI	25/26	14/19	73.7%	49	67
7t	*Karty	LAR	19/21	16/20	80.0%	55	67
7t	Moody	SF	16/16	17/21	81.0%	53	67
10	Myers	SEA	24/25	14/17	82.4%	59	66
11	*Reichard	MIN	23/23	14/16	87.5%	58	65
12	Santos	CHI	16/17	14/17	82.4%	54	58
13	Pineiro	CAR	17/17	12/13	92.3%	53	53
14	*Narveson	GB	16/16	12/17	70.6%	47	52
15	Ryland	ARI	13/13	11/12	91.7%	57	46
16	Joseph	DET-NYG	6/6	13/16	81.3%	52	45
17	Prater	ARI	10/10	6/6	100.0%	57	28
18	McManus	GB	8/8	6/7	85.7%	45	26
19	Romo	MIN	2/3	5/5	100.0%	45	17
20	Gonzalez	WAS	4/4	3/3	100.0%	48	13
21	Wright	SF	3/3	3/3	100.0%	41	12
22	Gano	NYG	2/2	3/4	75.0%	50	11
23	*McAtamney	NYG	1/1	1/1	100.0%	31	4
24	Wishnowsky	SF	0/0	1/1	100.0%	26	3
25	York	WAS	2/2	0/2	0.0%		2
26	Gillan	NYG	0/1	0/0			0

### **NFC TOUCHBACKS ON KICKOFFS**

RANK	PLAYER	TEAM	ТВ
1	Bates	DET	52
2	Mann	PHI	42
3t	Evans	LAR	40
3t	Reichard	MIN	40
5	Moody	SF	31
6t	Gill	ТВ	29
6t	Pinion	ATL	29
8	Myers	SEA	27
9	Santos	CHI	26
10	Ryland	ARI	25
11	Joseph	DET-NYG	23
12t	Aubrey	DAL	18
12t	Camarda	ТВ	18
14t	Narveson	GB	17
14t	Prater	ARI	17
16t	Grupe	NO	16
16t	Pineiro	CAR	16
18	Seibert	WAS	14
19	McManus	GB	10
20	Romo	MIN	8
21t	Gano	NYG	5
21t	Karty	LAR	5
21t	Коо	ATL	5
24	McAtamney	NYG	4
25t	Gillan	NYG	2
25t	Gonzalez	WAS	2
27t	Elliott	PHI	1
27t	Wright	SF	1
27t	York	WAS	1

### **NFC MOST YARDS FROM SCRIMMAGE**

					TOTAL			RUSHING	•	RECEIVING			
RANK	PLAYER	TEAM	POS	YDS	PLAYS	AVG	YDS	ATT	AVG	YDS	ATT	AVG	
1	Barkley	PHI	RB	1347	220	6.1	1137	197	5.8	210	23	9.1	
2	Kamara	NO	RB	1225	238	5.1	782	183	4.3	443	55	8.1	
3	Robinson	ATL	RB	1142	212	5.4	783	167	4.7	359	45	8.0	
4	Gibbs	DET	RB	1052	156	6.7	796	133	6.0	256	23	11.1	
5	Jacobs	GB	RB	1024	199	5.1	838	176	4.8	186	23	8.1	
6	A. Jones	MIN	RB	954	186	5.1	692	157	4.4	262	29	9.0	
7	Conner	ARI	RB	944	183	5.2	697	159	4.4	247	24	10.3	
8	Hubbard	CAR	RB	942	191	4.9	818	161	5.1	124	30	4.1	
9	Jefferson	MIN	WR	915	60	15.3	3	1	3.0	912	59	15.5	
10	K. Williams	LAR	RB	886	216	4.1	750	191	3.9	136	25	5.4	
11	Swift	CHI	RB	878	183	4.8	635	155	4.1	243	28	8.7	
12	Montgomery	DET	RB	800	158	5.1	595	137	4.3	205	21	9.8	
13	Mason	SF	RB	789	147	5.4	703	137	5.1	86	10	8.6	
14	Reed	GB	WR	748	50	15.0	105	12	8.8	643	38	16.9	
15	Lamb	DAL	WR	736	70	10.5	55	11	5.0	681	59	11.5	
16	McLaurin	WAS	WR	723	50	14.5	2	2	1.0	721	48	15.0	
17	Mooney	ATL	WR	711	48	14.8	0	0		711	48	14.8	
18	D. London	ATL	WR	710	61	11.6	0	0		710	61	11.6	
19	Smith-Njigba	SEA	WR	686	61	11.2	8	1	8.0	678	60	11.3	
20	St. Brown	DET	WR	681	66	10.3	-4	1	-4.0	685	65	10.5	
21	*Irving	ТВ	RB	680	122	5.6	492	96	5.1	188	26	7.2	
22	Ekeler	WAS	RB	677	96	7.1	333	65	5.1	344	31	11.1	
23	Walker	SEA	RB	674	145	4.6	452	113	4.0	222	32	6.9	
24	*Tracy	NYG	RB	662	125	5.3	545	107	5.1	117	18	6.5	
25	Metcalf	SEA	WR	638	42	15.2	0	0		638	42	15.2	
26	A. Brown	PHI	WR	618	33	18.7	0	0		618	33	18.7	
27	Robinson	WAS	RB	612	127	4.8	524	117	4.5	88	10	8.8	
28	*Nabers	NYG	WR	605	65	9.3	-2	4	-0.5	607	61	10.0	
29	White	ТВ	RB	597	117	5.1	306	80	3.8	291	37	7.9	
30	Jennings	SF	WR	588	42	14.0	0	0		588	42	14.0	
31	Godwin	ТВ	WR	578	51	11.3	2	1	2.0	576	50	11.5	
32	J. Williams	DET	WR	572	29	19.7	34	5	6.8	538	24	22.4	
33	Samuel	SF	WR	569	60	9.5	79	27	2.9	490	33	14.8	
34	Kittle	SF	TE	560	43	13.0	0	0		560	43	13.0	
35	McBride	ARI	TE	554	50	11.1	2	1	2.0	552	49	11.3	
36	Dowdle	DAL	RB	540	107	5.0	374	83	4.5	166	24	6.9	
37	D. Smith	PHI	WR	516	41	12.6	0	0		516	41	12.6	
38	*Harrison	ARI	WR	499	33	15.1	0	0		499	33	15.1	
39	Kupp	LAR	WR	498	49	10.2	10	2	5.0	488	47	10.4	
40t	*Odunze	CHI	WR	494	37	13.4	15	3	5.0	479	34	14.1	
40t	Pitts	ATL	TE	494	35	14.1	0	0		494	35	14.1	
42	Allgeier	ATL	RB	485	94	5.2	429	85	5.0	56	9	6.2	
43	D. Moore	CHI	WR	483	53	9.1	23	6	3.8	460	47	9.8	
44	*Daniels	WAS	QB	482	92	5.2	482	92	5.2	0	0		
45	Slayton	NYG	WR	480	33	14.5	11	1	11.0	469	32	14.7	
46	Lockett	SEA	WR	475	36	13.2	0	0		475	36	13.2	
47	Otton	ТВ	TE	452	50	9.0	-4	1	-4.0	456	49	9.3	
48	McCloud	ATL	WR	437	47	9.3	56	6	9.3	381	41	9.3	
49	Doubs	GB	WR	429	31	13.8	0	0		429	31	13.8	
50	Ertz	WAS	TE	428	43	10.0	0	0		428	43	10.0	

### **NFC LEADERS IN FIRST DOWNS**

RANK	PLAYER	TEAM	POS	TOTAL	RUSH	REC
1	Kamara	NO	RB	59	45	14
2t	Barkley	PHI	RB	56	46	10
2t	K. Williams	LAR	RB	56	50	6
4	Robinson	ATL	RB	55	38	17
5	Conner	ARI	RB	54	46	8
6t	Jacobs	GB	RB	48	39	9
6t	Montgomery	DET	RB	48	41	7
8	Hubbard	CAR	RB	47	40	7
9	Gibbs	DET	RB	46	34	12
10	Hurts	PHI	QB	44	44	0
11	St. Brown	DET	WR	43	0	43
12	Jefferson	MIN	WR	40	0	40
13t	A. Jones	MIN	RB	39	28	11
13t	D. London	ATL	WR	39	0	39
15t	Mason	SF	RB	37	31	6
15t	Walker	SEA	RB	37	22	15
17	McLaurin	WAS	WR	36	0	36
18	*Nabers	NYG	WR	35	1	34
19t	Mooney	ATL	WR	34	0	34
19t	Smith-Njigba	SEA	WR	34	1	33
21t	Godwin	TB	WR	33	1	32
		ТВ	RB			7
21t	*Irving Lamb	DAL	WR	33	26	
21t				33	3	30
21t	Robinson	WAS	RB	33	31	2
21t	Swift *Daniels	CHI	RB	33	26	7
26t		WAS	QB	30	30	0
26t	Dowdle	DAL	RB	30	21	9
26t	Ekeler	WAS	RB	30	17	13
26t	Jennings	SF	WR	30	0	30
30t	Allgeier	ATL	RB	29	27	2
30t	Lockett	SEA	WR	29	0	29
30t	*Tracy	NYG	RB	29	25	4
33t	McBride	ARI	TE	28	1	27
33t	White	ТВ	RB	28	15	13
35t	A. Brown	PHI	WR	27	0	27
35t	Kittle	SF	TE	27	0	27
37t	Jones	NYG	QB	26	26	0
37t	Purdy	SF	QB	26	26	0
37t	Reed	GB	WR	26	5	21
37t	Slayton	NYG	WR	26	1	25
41t	Otton	ТВ	TE	25	0	25
41t	D. Smith	PHI	WR	25	0	25
43t	Ertz	WAS	TE	24	0	24
43t	*Harrison	ARI	WR	24	0	24
43t	*Odunze	CHI	WR	24	1	23
46t	Hill	NO	TE	23	17	6
46t	Olave	NO	WR	23	1	22
48t	Doubs	GB	WR	22	0	22
48t	Metcalf	SEA	WR	22	0	22
48t	D. Moore	CHI	WR	22	1	21
48t	Robinson	NYG	WR	22	1	21
48t	Samuel	SF	WR	22	2	20
48t	J. Williams	DET	WR	22	3	19

### **NFC PUNTING YARDS LEADERS**

												RETU	JRNS		NET
RANK	PLAYER	TEAM	POS	PUNTS	YARDS	LONG	AVG	ТВ	BLK	DWN	ОВ	TOT	YDS	IN20	AVG
1	Fox	DET	Р	31	1595	68	51.5	4	0	4	1	13	90	14	46.0
2	Mann	PHI	Р	32	1623	70	50.7	5	1	3	4	16	106	9	42.9
3	Anger	DAL	Р	30	1496	62	49.9	1	0	3	1	15	199	11	42.6
4	Dickson	SEA	Р	42	2075	68	49.4	5	0	1	4	21	202	14	42.2
5	Gillikin	ARI	Р	30	1472	63	49.1	1	0	5	2	14	160	14	43.1
6	Pinion	ATL	Р	33	1580	65	47.9	1	0	3	2	19	258	8	39.5
7	Whelan	GB	Р	32	1525	74	47.7	2	0	4	4	11	77	14	44.0
8	*T. Taylor	CHI	Р	47	2236	68	47.6	3	0	5	5	23	279	19	40.4
9	Way	WAS	Р	30	1423	74	47.4	2	0	5	3	15	112	11	42.4
10	Gillan	NYG	Р	25	1159	67	46.4	2	0	3	3	11	88	13	41.2
11	Hekker	CAR	Р	47	2159	65	45.9	2	0	10	2	17	152	16	41.9
12	R. Wright	MIN	Р	35	1595	66	45.6	4	0	4	5	14	102	19	40.4
13	Evans	LAR	Р	30	1354	67	45.1	1	0	5	6	12	107	17	40.9
14	*Hayball	NO	Р	47	2076	59	44.2	3	0	5	5	16	123	27	40.3

### **NFC NET PUNTING YARDS LEADERS**

												RETU	JRNS		NET
RANK	PLAYER	TEAM	POS	PUNTS	YARDS	LONG	AVG	ТВ	BLK	DWN	ОВ	TOT	YDS	IN20	AVG
1	Fox	DET	Р	31	1595	68	51.5	4	0	4	1	13	90	14	46.0
2	Whelan	GB	Р	32	1525	74	47.7	2	0	4	4	11	77	14	44.0
3	Gillikin	ARI	Р	30	1472	63	49.1	1	0	5	2	14	160	14	43.1
4	Mann	PHI	Р	32	1623	70	50.7	5	1	3	4	16	106	9	42.9
5	Anger	DAL	Р	30	1496	62	49.9	1	0	3	1	15	199	11	42.6
6	Way	WAS	Р	30	1423	74	47.4	2	0	5	3	15	112	11	42.4
7	Dickson	SEA	Р	42	2075	68	49.4	5	0	1	4	21	202	14	42.2
8	Hekker	CAR	Р	47	2159	65	45.9	2	0	10	2	17	152	16	41.9
9	Gillan	NYG	Р	25	1159	67	46.4	2	0	3	3	11	88	13	41.2
10	Evans	LAR	Р	30	1354	67	45.1	1	0	5	6	12	107	17	40.9
11	R. Wright	MIN	Р	35	1595	66	45.6	4	0	4	5	14	102	19	40.4
12	*T. Taylor	CHI	Р	47	2236	68	47.6	3	0	5	5	23	279	19	40.4
13	*Hayball	NO	Р	47	2076	59	44.2	3	0	5	5	16	123	27	40.3
14	Pinion	ATL	Р	33	1580	65	47.9	1	0	3	2	19	258	8	39.5

### **NFC PUNT RETURN LEADERS**

RANK	PLAYER	TEAM	POS	RET	FC	YDS	AVG	LONG	TD
1	Raymond	DET	WR	25	8	360	14.4	90t	1
2	*DeJean	PHI	СВ	14	18	165	11.8	31	0
3	Zaccheaus	WAS	WR	13	11	142	10.9	24	0
4	Carter	СНІ	WR	15	8	153	10.2	38	0
5	Blackshear	CAR	RB	14	2	131	9.4	16	0
6	*Cowing	SF	WR	15	6	124	8.3	30	0
7	*De. Williams	SEA	СВ	13	16	96	7.4	23	0
8	Powell	MIN	WR	14	7	98	7.0	15	0
9	Smith-Marsette	NYG	WR	18	10	114	6.3	22	0

### **NFC KICKOFF RETURN LEADERS**

RANK	PLAYER	TEAM	POS	RET	YDS	AVG	LONG	TD
1	Turpin	DAL	WR	15	527	35.1	79	0
2	Shenault	SEA	WR	14	449	32.1	97t	1
3	Carter	СНІ	WR	12	375	31.3	67	0
4	Ekeler	WAS	RB	16	493	30.8	62	0
5	Dallas	ARI	RB	13	399	30.7	96t	1
6	McCloud	ATL	WR	13	330	25.4	33	0
7	Gray	NYG	RB	19	481	25.3	31	0
8	Blackshear	CAR	RB	27	679	25.1	43	0

### **NFC INTERCEPTION LEADERS**

RANK	PLAYER	TEAM	POS	INT	YARDS	AVG	LONG	TD
1	K. Joseph	DET	SAF	7	60	8.6	33	1
2	McKinney	GB	SAF	6	63	10.5	28	0
3t	Branch	DET	SAF	4	48	12.0	47	0
3t	*McCollough	LAR	DB	4	6	1.5	4t	1
3t	B. Murphy	MIN	СВ	4	2	0.5	2	0
6t	Adebo	NO	СВ	3	68	22.7	47	0
6t	Blankenship	PHI	SAF	3	1	0.3	1	0
6t	Bynum	MIN	SS	3	3	1.0	3	0
6t	*Kinchens	LAR	SAF	3	112	37.3	103t	1
6t	Mathieu	NO	FS	3	29	9.7	23	0
11t	Alexander	GB	СВ	2	52	26.0	35t	1
11t	Bates	ATL	SS	2	0	0.0	0	0
11t	Davis	DET	СВ	2	0	0.0	0	0
11t	Diggs	DAL	СВ	2	1	0.5	1	0
11t	Gardner-Johnson	PHI	SAF	2	0	0.0	0	0
11t	Grugier-Hill	MIN	OLB	2	5	2.5	5	0
11t	J. Johnson	CHI	СВ	2	11	5.5	9	0
11t	Lenoir	SF	СВ	2	33	16.5	33	0
11t	Love	SEA	FS	2	26	13.0	26	0
11t	McCollum	ТВ	СВ	2	4	2.0	4	0
11t	Smith	MIN	FS	2	0	0.0	0	0
11t	Terrell	ATL	СВ	2	1	0.5	1	0
11t	Van Ginkel	MIN	OLB	2	73	36.5	63t	2
11t	Warner	SF	MLB	2	70	35.0	45t	1
11t	Woods	CAR	FS	2	37	18.5	33	0
11t	Woolen	SEA	СВ	2	4	2.0	4	0
27t	Abram	NO	DB	1	30	30.0	30	0
27t	Andersen	ATL	LB	1	47	47.0	47t	1
27t	Baun	PHI	LB	1	0	0.0	0	0
27t	Blackwell	CHI	СВ	1	10	10.0	10	0
27t	Bosa	SF	DE	1	30	30.0	30	0
27t	Brisker	CHI	SAF	1	0	0.0	0	0
27t	J. Brown	SF	SAF	1	0	0.0	0	0
27t	Bryant	SEA	СВ	1	9	9.0	9	0
27t	Byard	CHI	FS	1	0	0.0	0	0
27t	Chinn	WAS	SAF	1	0	0.0	0	0
27t	David	ТВ	OLB	1	7	7.0	7	0
27t	Ka. Davis	SF	DT	1	2	2.0	2	0
27t	Dean	PHI	LB	1	0	0.0	0	0
27t	Durant	LAR	СВ	1	0	0.0	0	0
27t	Edmunds	CHI	MLB	1	0	0.0	0	0
27t	Edwards	CHI	LB	1	0	0.0	0	0
27t	Flannigan-Fowles	SF	LB	1	0	0.0	0	0
27t	Forbes	WAS	СВ	1	19	19.0	19	0
27t	Fowler	WAS	LB	1	67	67.0	67t	1
27t	Gardeck	ARI	LB	1	10	10.0	10	0
27t	Gilmore	MIN	СВ	1	0	0.0	0	0
27t	*Green	SF	СВ	1	20	20.0	20	0
27t	Griffin	MIN	СВ	1	28	28.0	28	0
27t	Hankins	SEA	DT	1	0	0.0	0	0
27t	Harris	NO	DB	1	7	7.0	7	0
27t	Horn	CAR	СВ	1	0	0.0	0	0
27t	Howden	NO	SAF	1	-5	-5.0	-5	0
27t	Izien	ТВ	DB	1	17	17.0	17	0
27t	M. Jackson	CAR	СВ	1	1	1.0	1	0

Week 11: Through Sunday, November 17, 2024 ©2000-2024 Elias Sports Bureau, Inc. All Rights Reserved.

### **NFC INTERCEPTION LEADERS**

RANK	PLAYER	TEAM	POS	INT	YARDS	AVG	LONG	TD
27t	Jean-Charles	NO	СВ	1	0	0.0	0	0
27t	Jewell	CAR	ILB	1	0	0.0	0	0
27t	Jobe	SEA	СВ	1	33	33.0	33	0
27t	J. Johnson	LAR	SS	1	0	0.0	0	0
27t	Jordan	NO	DE	1	0	0.0	0	0
27t	Kendricks	DAL	MLB	1	8	8.0	8	0
27t	Metellus	MIN	SAF	1	12	12.0	12	0
27t	*Muasau	NYG	LB	1	1	1.0	1	0
27t	Murphy-Bunting	ARI	СВ	1	0	0.0	0	0
27t	*Mustapha	SF	SAF	1	1	1.0	1	0
27t	Nowaske	DET	LB	1	8	8.0	8	0
27t	Oruwariye	DAL	СВ	1	0	0.0	0	0
27t	Phillips	ATL	СВ	1	45	45.0	45	0
27t	Rozeboom	LAR	LB	1	16	16.0	16	0
27t	*Sainristil	WAS	СВ	1	38	38.0	38	0
27t	Saunders	NO	DT	1	37	37.0	37	0
27t	Simmons	ATL	FS	1	0	0.0	0	0
27t	Smith	CHI	СВ	1	23	23.0	23	0
27t	*Smith	ТВ	DB	1	0	0.0	0	0
27t	Stevenson	CHI	СВ	1	43	43.0	43t	1
27t	White	ARI	OLB	1	0	0.0	0	0
27t	*Williams	GB	SAF	1	1	1.0	1	0
27t	G. Williams	ARI	СВ	1	0	0.0	0	0
27t	Wilson	DAL	DB	1	0	0.0	0	0
27t	Er. Wilson	GB	LB	1	0	0.0	0	0
27t	Ma. Wilson	ARI	LB	1	0	0.0	0	0
27t	Yiadom	SF	СВ	1	11	11.0	11	0

### **NFC SACK LEADERS**

NFC S	NFC SACK LEADERS  RANK PLAYER TEAM POS SACKS											
RANK	PLAYER	TEAM	POS	SACKS								
1	Lawrence	NYG	DT	9.0								
2	Fowler	WAS	LB	8.5								
3	Van Ginkel	MIN	OLB	8.0								
4	Hutchinson	DET	DE	7.5								
5t	Bosa	SF	DE	7.0								
5t	Greenard	MIN	LB	7.0								
5t	P. Jones	MIN	LB	7.0								
5t	Luvu	WAS	LB	7.0								
9t	Burns	NYG	LB	6.0								
9t	D. Hall	SEA	LB	6.0								
9t	Ojulari	NYG	LB	6.0								
9t	Sweat	PHI	LB	6.0								
9t	Young	LAR	LB	6.0								
14t	Bresee	NO	DT	5.5								
14t	Z. Smith	CLE-DET	DE	5.5								
16t	*Fiske	LAR	DT	5.0								
16t	Turner	LAR	DT	5.0								
16t	Vea	ТВ	DT	5.0								
19t	Floyd	SF	DE	4.5								
19t	Granderson	NO	DE	4.5								
19t	*Verse	LAR	LB	4.5								
22t	Collins	SF	DT	4.0								
22t	Dexter	СНІ	DT	4.0								
22t	D. Jones	SEA	DE	4.0								
22t	Kancey	ТВ	DT	4.0								
22t	Mafe	SEA	LB	4.0								
22t	Overshown	DAL	LB	4.0								
22t	Taylor	NO	СВ	4.0								
29t	Carter	PHI	DT	3.5								
29t	Gary	GB	DE	3.5								
29t	Givens	SF	DT	3.5								
29t	McNeill	DET	DT	3.5								
29t	N. Smith	PHI	LB	3.5								
29t	Stills	ARI	DT	3.5								
29t	Sweat	СНІ	DE	3.5								
29t	C. Young	NO	DE	3.5								
37t	Armstrong	WAS	DE	3.0								
37t	Cashman	MIN	LB	3.0								
37t	Collins	ARI	LB	3.0								
37t	David	TB	OLB	3.0								
37t	Gardeck	ARI	LB	3.0								
37t	L. Hall	TB	DE	3.0								
37t	C. Harris	CAR	LB-DE	3.0								
37t	Hoecht	LAR	LB	3.0								
37t	Lawrence	DAL	DE	3.0								
37t	Lawson	DAL	DE-LB	3.0								
37t	Okuayinonu	SF	DT-LB	3.0								
37t	Pace	MIN	LB	3.0								
37t	Parsons	DAL	LB	3.0								
37t	Parsons	NYG	SS	3.0								
37t	A. Robinson	CAR	DT	3.0								
		PHI										
37t	Williams		DT	3.0								
37t	Wyatt	GB	DT	3.0								

### **NFC LEADERS IN FUMBLE RECOVERIES**

RANK	PLAYER	TEAM	POS	TOTAL	OWN TEAM	OPP TEAM
1	Mayfield	TB	QB	5	5	0
2	G. Smith	SEA	QB	4	4	0
3t	Mason	SF	RB	3	3	0
3t	Robinson	ATL	RB	3	3	0
3t	Stafford	LAR	QB	3	3	0
3t	Walker	SEA	RB	3	3	0
7t	Byard	CHI	FS	2	0	2
7t	Carr	NO	QB	2	2	0
7t	Chinn	WAS	SAF	2	0	2
7t	Collins	SF	DT	2	0	2
7t	Dalton	CAR	QB	2	2	0
7t	Davis	DET	СВ	2	0	2
7t	*Fiske	LAR	DT	2	0	2
7t	Gay	NO	LB	2	0	2
7t	Goff	DET	QB	2	2	0
7t	Gordon	CHI	СВ	2	0	2
7t	Hicks	CHI	SAF	2	0	2
7t	Jenkins	CHI	ОТ	2	2	0
7t	Jewell	CAR	ILB	2	0	2
7t	Love	GB	QB	2	2	0
7t	Luvu	WAS	LB	2	0	2
7t	McBride	ARI	TE	2	2	0
7t	Melton	GB	WR	2	1	1
7t	K. Murray	ARI	QB	2	2	0
7t	Okereke	NYG	ILB	2	0	2
7t	Otton	ТВ	TE	2	2	0
7t	Prescott	DAL	QB	2	2	0
7t	Tolbert	DAL	WR	2	2	0
7t	Tuttle	CAR	DT	2	0	2
7t	Wyatt	GB	DT	2	0	2
7t	Yiadom	SF	СВ	2	1	1
7t	Zaccheaus	WAS	WR	2	2	0

### NFC LEADERS IN RECOVERIES OF FUMBLES BY OWN TEAM

RANK	PLAYER	TEAM	POS	REC	YARDS	AVG	LONG	TD
1	Mayfield	ТВ	QB	5	0	0.0	Ot	0
2	G. Smith	SEA	QB	4	0	0.0	Ot	0
3t	Mason	SF	RB	3	-2	-0.7	Ot	0
3t	Robinson	ATL	RB	3	0	0.0	Ot	0
3t	Stafford	LAR	QB	3	0	0.0	Ot	0
3t	Walker	SEA	RB	3	-3	-1.0	Ot	0
7t	Carr	NO	QB	2	0	0.0	Ot	0
7t	Dalton	CAR	QB	2	0	0.0	Ot	0
7t	Goff	DET	QB	2	0	0.0	Ot	0
7t	Jenkins	CHI	OT	2	0	0.0	Ot	0
7t	Love	GB	QB	2	0	0.0	Ot	0
7t	McBride	ARI	TE	2	0	0.0	Ot	1
7t	K. Murray	ARI	QB	2	0	0.0	Ot	0
7t	Otton	ТВ	TE	2	0	0.0	Ot	0
7t	Prescott	DAL	QB	2	0	0.0	Ot	0
7t	Tolbert	DAL	WR	2	0	0.0	Ot	0
7t	Zaccheaus	WAS	WR	2	0	0.0	Ot	0
		WAS			0		Ot	0
18t	Allegretti		OG	1		0.0		
18t	Banks	SF	G	1	0	0.0	Ot Ot	0
18t	Barkley	PHI	RB	1	0	0.0	Ot Ot	0
18t	*Beebe	DAL	C	1	0	0.0	Ot	0
18t	Belton	NYG	SAF	1	0	0.0	Ot	0
18t	Bergeron	ATL	OG	1	0	0.0	Ot	0
18t	Biadasz	WAS	С	1	0	0.0	Ot	0
18t	Blackshear	CAR	RB	1	0	0.0	Ot	0
18t	Bradford	SEA	OG	1	0	0.0	Ot	0
18t	Calcaterra	PHI	TE	1	2	2.0	2	0
18t	Cousins	ATL	QB	1	0	0.0	Ot	0
18t	Darnold	MIN	QB	1	0	0.0	Ot	0
18t	Demercado	ARI	RB	1	0	0.0	Ot	0
18t	Evans	TB	WR	1	0	0.0	Ot	0
18t	Ferguson	DAL	TE	1	0	0.0	Ot	0
18t	Froholdt	ARI	С	1	0	0.0	Ot	0
18t	Hurts	PHI	QB	1	0	0.0	Ot	0
18t	*Irving	TB	RB	1	0	0.0	Ot	0
18t	Jennings	SF	WR	1	0	0.0	Ot	0
18t	F. Johnson	PHI	ОТ	1	0	0.0	Ot	0
18t	A. Jones	MIN	RB	1	0	0.0	Ot	0
18t	Jones	NYG	QB	1	0	0.0	Ot	0
18t	*Kinchens	LAR	SAF	1	0	0.0	Ot	0
18t	Kupp	LAR	WR	1	5	5.0	5	0
18t	Leverett	NE-ARI	OG	1	0	0.0	Ot	0
18t	Lock	NYG	QB	1	0	0.0	Ot	0
18t	D. London	ATL	WR	1	0	0.0	Ot	0
18t	Manhertz	NYG	TE	1	-1	-1.0	-1	0
18t	Mariota	WAS	QB	1	0	0.0	Ot	0
18t	Ja. Matthews	ATL	OT	1	0	0.0	Ot	0
18t	McCloud	ATL	WR	1	0	0.0	Ot	0
18t	McNichols	WAS	RB	1	0	0.0	Ot	0
18t	Melton	GB	WR	1	0	0.0	Ot	0
				_				
18t	Montgomery	DET	RB	1	0	0.0	Ot 7	0
18t	Powell	MIN	WR	1	7	7.0	7	0
18t	Pryor	CHI	OT	1	0	0.0	Ot	0
18t	Ragnow	DET	С	1	0	0.0	Ot	0

Week 11: Through Sunday, November 17, 2024

©2000-2024 Elias Sports Bureau, Inc. All Rights Reserved.

### NFC LEADERS IN RECOVERIES OF FUMBLES BY OWN TEAM

RANK	PLAYER	TEAM	POS	REC	YARDS	AVG	LONG	TD
18t	Reynolds	DET	RB	1	0	0.0	Ot	0
18t	Rush	DAL	QB	1	0	0.0	Ot	0
18t	*J. Sanders	CAR	TE	1	2	2.0	2	0
18t	Skule	ТВ	OT	1	0	0.0	Ot	0
18t	Thomas	NYG	OT	1	0	0.0	Ot	0
18t	Van Roten	NYG	OG	1	0	0.0	Ot	0
18t	Walker	WAS	LB	1	0	0.0	Ot	0
18t	*Ca. Williams	CHI	QB	1	0	0.0	Ot	0
18t	Em. Wilson	GB	RB	1	0	0.0	Ot	0
18t	Yiadom	SF	СВ	1	0	0.0	Ot	0
18t	Zeitler	DET	OG	1	0	0.0	Ot	0

### NFC LEADERS IN RECOVERIES OF FUMBLES BY OPPOSING TEAM

ANK	PLAYER	TEAM	POS	REC	YARDS	AVG	LONG	TD
1t	Byard	СНІ	FS	2	0	0.0	Ot	0
1t	Chinn	WAS	SAF	2	0	0.0	Ot	0
1t	Collins	SF	DT	2	0	0.0	Ot	0
1t	Davis	DET	СВ	2	49	24.5	49	0
1t	*Fiske	LAR	DT	2	8	4.0	8	0
1t	Gay	NO	LB	2	4	2.0	4	0
1t	Gordon	CHI	СВ	2	0	0.0	Ot	0
1t	Hicks	CHI	SAF	2	28	14.0	19	0
1t	Jewell	CAR	ILB	2	0	0.0	Ot	0
1t	Luvu	WAS	LB	2	5	2.5	5	0
1t	Okereke	NYG	ILB	2	1	0.5	1	0
1t	Tuttle	CAR	DT	2	0	0.0	Ot	0
1t	Wyatt	GB	DT	2	0	0.0	Ot	0
14t	Alexander	GB	СВ	1	0	0.0	Ot	0
14t	*Arnold	DET	СВ	1	-1	-1.0	-1	0
14t	Bates	ATL	SS	1	0	0.0	Ot	0
14t	Baun	PHI	LB	1	0	0.0	Ot	0
14t	*Bethune	SF	LB	1	0	0.0	Ot	0
14t	Blankenship	PHI	SAF	1	16	16.0	16	0
14t	Bosa	SF	DE	1	0	0.0	Ot	0
14t	K. Brooks	GB	DT	1	0	0.0	Ot	0
14t	Bynum	MIN	SS	1	0	0.0	Ot	0
14t	*Chatman	NYG	DT	1	0	0.0	Ot	0
14t	Clark	GB	NT	1	0	0.0	Ot	0
14t	Collier	ARI	DE	1	0	0.0	Ot	0
14t	*Cooper	GB	LB	1	4	4.0	4	0
14t	Curl	LAR	SAF	1	33	33.0	33t	1
14t	Davidson	NYG	DT	1	0	0.0	Ot	0
14t	Dean	PHI	LB	1	0	0.0	Ot -	0
14t	*DeJean	PHI	СВ	1	0	0.0	Ot	0
14t	Dexter	CHI	DT	1	0	0.0	Ot	0
14t	Edwards	CHI	LB	1	0	0.0	Ot -	0
14t	Elliss	ATL	LB	1	0	0.0	Ot	0
14t	Franks	CAR	TE	1	0	0.0	Ot	0
14t	D. Hall	SEA	LB	1	36	36.0	36t	1
14t	L. Hall	TB	DE	1	0	0.0	Ot Ot	0
14t	Hayes	TB	DB	1	0	0.0	Ot Ot	0
14t	Hodge	ATL	WR	1	0	0.0	0t	1
14t	Jenkins	SEA	DB	1	102	102.0	102t	1
14t	J. Jones	ARI	DT	1	0	0.0	Ot Ot	0
14t	Lewis	DAL	СВ	1	0	0.0	Ot Ot	0
14t	*Liufau	DAL	LB	1	0	0.0	Ot Ot	0
14t	Mathieu	NO	FS	1	0	0.0	Ot Ot	0
14t	McCollum	TB	CB	1	0	0.0	Ot Ot	0
14t	McFadden	NYG GB	LB SAF	1	0	0.0	Ot 7	0
14t	McKinney			1	7	7.0	7 Ot	0
14t 14t	Melton Nelson	GB TB	WR LB	1	0	0.0	Ot Ot	0
14t	*Newton	WAS	DT	1	2	0.0 2.0	2	0
14t	*Nubin	NYG	SAF	1	2	2.0	2	0
14t		NYG	LB		0			
	Ojulari			1		0.0	0t	0
14t 14t	Pace	MIN	LB DT	1	36	36.0 0.0	36t	0
	Phillips						Ot Ot	
14t	Ringo Rodriguez	PHI DET	CB LB-FB	1	0	0.0	Ot Ot	0

Week 11: Through Sunday, November 17, 2024 ©2000-2024 Elias Sports Bureau, Inc. All Rights Reserved.

### NFC LEADERS IN RECOVERIES OF FUMBLES BY OPPOSING TEAM

RANK	PLAYER	TEAM	POS	REC	YARDS	AVG	LONG	TD
14t	Russell	ТВ	ILB	1	0	0.0	Ot	0
14t	Smith	MIN	FS	1	0	0.0	Ot	0
14t	Stille	TB-ARI	DE	1	0	0.0	Ot	0
14t	Thomas	CIN-DET	LB	1	0	0.0	Ot	0
14t	Thompson	ARI	DB	1	0	0.0	Ot	0
14t	Turner	LAR	DT	1	0	0.0	Ot	0
14t	Van Ness	GB	DE	1	0	0.0	Ot	0
14t	*Verse	LAR	LB	1	0	0.0	Ot	0
14t	Wagner	WAS	MLB	1	0	0.0	Ot	0
14t	*Wallace	CAR	LB	1	0	0.0	Ot	0
14t	Ji. Ward	MIN	LB	1	2	2.0	2	0
14t	White	ARI	OLB	1	0	0.0	Ot	0
14t	Williams	PHI	DT	1	0	0.0	Ot	0
14t	Wilson	DAL	DB	1	0	0.0	Ot	0
14t	Ma. Wilson	ARI	LB	1	0	0.0	Ot	0
14t	Mi. Wilson	ARI	WR	1	0	0.0	Ot	0
14t	Winfield	ТВ	SAF	1	58	58.0	58t	1
14t	Yiadom	SF	СВ	1	0	0.0	Ot	0

### **NFL LEADING PASSERS**

RANK	PLAYER	TEAM	ATT	COMP	COMP%	YDS	YPA	TD	TD%	LONG	INT	INT%	RATING
1	L. Jackson	BAL	321	215	67.0%	2876	8.96	25	7.8%	84t	3	0.9%	117.3
2	Goff	DET	270	197	73.0%	2492	9.23	20	7.4%	70t	9	3.3%	112.1
3	Burrow	CIN	408	274	67.2%	3028	7.42	27	6.6%	70t	4	1.0%	106.9
4	Carr	NO	211	145	68.7%	1742	8.26	13	6.2%	71t	4	1.9%	106.4
5	Mayfield	ТВ	344	243	70.6%	2505	7.28	24	7.0%	55t	9	2.6%	103.6
6	Herbert	LAC	277	176	63.5%	2186	7.89	13	4.7%	66t	1	0.4%	102.1
7	Hurts	PHI	263	182	69.2%	2197	8.35	12	4.6%	67t	5	1.9%	101.8
8	Tagovailoa	MIA	192	141	73.4%	1443	7.52	9	4.7%	80t	4	2.1%	101.5
9	K. Murray	ARI	276	191	69.2%	2058	7.46	12	4.3%	60t	3	1.1%	100.8
10	Darnold	MIN	293	199	67.9%	2387	8.15	19	6.5%	97t	10	3.4%	100.0
11	*Daniels	WAS	294	202	68.7%	2338	7.95	10	3.4%	66	3	1.0%	99.6
12	Allen	BUF	339	217	64.0%	2543	7.50	18	5.3%	63t	5	1.5%	98.2
13	Cousins	ATL	360	245	68.1%	2807	7.80	17	4.7%	52	9	2.5%	96.6
14	Purdy	SF	306	202	66.0%	2613	8.54	13	4.2%	76t	8	2.6%	95.9
15	Stafford	LAR	349	232	66.5%	2557	7.33	13	3.7%	69t	7	2.0%	92.1
16	Love	GB	257	160	62.3%	2081	8.10	16	6.2%	70t	11	4.3%	90.6
17	Mahomes	KC	344	239	69.5%	2404	6.99	15	4.4%	54t	11	3.2%	90.3
18	*Nix	DEN	357	234	65.5%	2275	6.37	14	3.9%	49	6	1.7%	89.3
19	Stroud	HOU	329	207	62.9%	2371	7.21	12	3.6%	67t	6	1.8%	89.1
20	Rodgers	NYJ	380	241	63.4%	2442	6.43	17	4.5%	57	7	1.8%	88.9
21	G. Smith	SEA	374	258	69.0%	2781	7.44	11	2.9%	71t	11	2.9%	88.1
22	Lawrence	JAX	274	168	61.3%	2004	7.31	11	4.0%	85t	6	2.2%	87.9
23	Prescott	DAL	286	185	64.7%	1978	6.92	11	3.8%	65t	8	2.8%	86.0
24	Minshew	LV	264	178	67.4%	1783	6.75	8	3.0%	57t	9	3.4%	82.3
25	*Ca. Williams	СНІ	325	201	61.8%	2016	6.20	9	2.8%	47	5	1.5%	82.3
26	Jones	NYG	341	216	63.3%	2070	6.07	8	2.3%	43	7	2.1%	79.4
27	D. Watson	CLE	216	137	63.4%	1148	5.31	5	2.3%	35	3	1.4%	79.0

### **NFL LEADING PASSERS, RANKS**

PLAYER	TEAM	ATT	COMP	COMP%	YDS	YPA	TD	TD%	INT	INT%	RATING
L. Jackson	BAL	13	11	14	2	2	2	1	2t	2	1
Goff	DET	21	17	2	9	1	4	2	20t	24	2
Burrow	CIN	1	1	13	1	15	1	4	6t	3	3
Carr	NO	26	25	8	25	5	12t	7	6t	12	4
Mayfield	ТВ	7t	4	3	8	18	3	3	20t	20	5
Herbert	LAC	18	22	20	17	9	12t	10	1	1	6
Hurts	PHI	23	20	6	16	4	16t	12	9t	13	7
Tagovailoa	MIA	27	26	1	26	11	23t	11	6t	16	8
K. Murray	ARI	19	18	5	20	13	16t	15	2t	5	9
Darnold	MIN	16	16	11	12	6	5	5	24	26	10
*Daniels	WAS	15	13t	9	14	8	22	22	2t	4	11
Allen	BUF	10	9	19	7	12	6	8	9t	7	12
Cousins	ATL	4	3	10	3	10	7t	9	20t	18	13
Purdy	SF	14	13t	16	5	3	12t	16	18t	19	14
Stafford	LAR	6	8	15	6	16	12t	20	15t	14	15
Love	GB	24	24	25	18	7	9	6	25t	27	16
Mahomes	KC	7t	6	4	11	20	10	14	25t	23	17
*Nix	DEN	5	7	17	15	24	11	18	12t	9	18
Stroud	HOU	11	12	24	13	19	16t	21	12t	10	19
Rodgers	NYJ	2	5	22	10	23	7t	13	15t	11	20
G. Smith	SEA	3	2	7	4	14	19t	24	25t	22	21
Lawrence	JAX	20	23	27	22	17	19t	17	12t	17	22
Prescott	DAL	17	19	18	23	21	19t	19	18t	21	23
Minshew	LV	22	21	12	24	22	27t	23	20t	25	24
*Ca. Williams	CHI	12	15	26	21	25	23t	25	9t	8	25
Jones	NYG	9	10	23	19	26	27t	26	15t	15	26
D. Watson	CLE	25	27	21	31	27	33t	27	2t	6	27

### **NFL FOURTH-QUARTER PASSING LEADERS**

RANK	PLAYER	TEAM	ATT	COMP	COMP%	YDS	YPA	TD	TD%	INT	INT%	RATING
1	L. Jackson	BAL	89	57	64.0%	782	8.79	8	9.0%	1	1.1%	117.3
2	Tagovailoa	MIA	41	33	80.5%	320	7.80	2	4.9%	0	0.0%	115.4
3	Flacco	IND	48	31	64.6%	447	9.31	5	10.4%	2	4.2%	112.1
4	*Daniels	WAS	83	60	72.3%	681	8.20	5	6.0%	1	1.2%	111.6
5	Mahomes	KC	70	49	70.0%	532	7.60	5	7.1%	1	1.4%	109.9
6	Fields	PIT	39	23	59.0%	302	7.74	3	7.7%	0	0.0%	109.1
7	Mayfield	ТВ	100	69	69.0%	665	6.65	7	7.0%	1	1.0%	106.5
8	Hurts	PHI	56	42	75.0%	542	9.68	2	3.6%	2	3.6%	101.9
9	Love	GB	60	37	61.7%	544	9.07	3	5.0%	1	1.7%	101.0
10	Purdy	SF	78	58	74.4%	714	9.15	3	3.8%	3	3.8%	99.0
11	*Nix	DEN	86	61	70.9%	619	7.20	4	4.7%	2	2.3%	97.0
12	Goff	DET	63	42	66.7%	474	7.52	4	6.3%	2	3.2%	96.9
13	Stafford	LAR	91	61	67.0%	692	7.60	3	3.3%	1	1.1%	96.0
14	Allen	BUF	69	40	58.0%	481	6.97	3	4.3%	0	0.0%	93.9
15	Winston	CLE	59	38	64.4%	379	6.42	3	5.1%	1	1.7%	92.4
16	Burrow	CIN	99	59	59.6%	792	8.00	7	7.1%	4	4.0%	91.8
17	Herbert	LAC	57	32	56.1%	411	7.21	2	3.5%	0	0.0%	90.6
18	*Maye	NE	65	41	63.1%	440	6.77	4	6.2%	2	3.1%	90.5
19	K. Murray	ARI	72	47	65.3%	504	7.00	1	1.4%	0	0.0%	90.3
20	*Ca. Williams	CHI	93	62	66.7%	579	6.23	3	3.2%	1	1.1%	89.9
21	Rodgers	NYJ	109	73	67.0%	687	6.30	4	3.7%	2	1.8%	88.7
22	D. Watson	CLE	58	39	67.2%	335	5.78	2	3.4%	1	1.7%	86.5
23	Prescott	DAL	75	41	54.7%	486	6.48	6	8.0%	3	4.0%	84.6
24	Carr	NO	52	30	57.7%	308	5.92	4	7.7%	2	3.8%	84.5
25	Minshew	LV	88	61	69.3%	590	6.70	4	4.5%	4	4.5%	84.0
26	Richardson	IND	55	28	50.9%	475	8.64	3	5.5%	2	3.6%	83.5
27	G. Smith	SEA	125	84	67.2%	816	6.53	4	3.2%	4	3.2%	82.6
28	Haener	NO	27	13	48.1%	172	6.37	1	3.7%	0	0.0%	81.1
29	Stroud	HOU	77	49	63.6%	499	6.48	2	2.6%	2	2.6%	80.0
30	Lawrence	JAX	83	46	55.4%	515	6.20	3	3.6%	2	2.4%	76.1
31	Brissett	NE	51	28	54.9%	308	6.04	0	0.0%	0	0.0%	73.0
32	Darnold	MIN	58	30	51.7%	418	7.21	2	3.4%	2	3.4%	72.3
33	O'Connell	LV	45	27	60.0%	245	5.44	2	4.4%	2	4.4%	71.1
34	Rudolph	TEN	26	16	61.5%	112	4.31	1	3.8%	1	3.8%	68.1
35	Rush	DAL	39	22	56.4%	167	4.28	1	2.6%	1	2.6%	64.8
36	Jones	NYG	119	68	57.1%	606	5.09	2	1.7%	4	3.4%	62.5
37	Cousins	ATL	92	55	59.8%	559	6.08	2	2.2%	5	5.4%	61.8
38	Young	CAR	60	33	55.0%	319	5.32	1	1.7%	2	3.3%	61.7
39	*Rattler	NO	27	17	63.0%	116	4.30	0	0.0%	2	7.4%	41.6
40	Dalton	CAR	32	17	53.1%	135	4.22	0	0.0%	2	6.3%	37.9
41	Levis	TEN	59	33	55.9%	249	4.22	1	1.7%	5	8.5%	36.6

### **NFL THIRD-DOWN PASSING LEADERS**

RANK	PLAYER	TEAM	ATT	COMP	COMP%	YDS	YPA	TD	TD%	INT	INT%	RATING
1	Goff	DET	66	45	68.2%	599	9.08	6	9.1%	0	0.0%	127.0
2	Carr	NO	60	42	70.0%	529	8.82	5	8.3%	0	0.0%	124.9
3	L. Jackson	BAL	79	48	60.8%	644	8.15	7	8.9%	0	0.0%	116.2
4	Mahomes	KC	87	60	69.0%	689	7.92	7	8.0%	1	1.1%	114.6
5	Herbert	LAC	80	48	60.0%	587	7.34	7	8.8%	0	0.0%	111.8
6	Burrow	CIN	103	63	61.2%	749	7.27	10	9.7%	1	1.0%	111.7
7	Cousins	ATL	91	61	67.0%	667	7.33	5	5.5%	0	0.0%	106.8
8	Mayfield	ТВ	85	56	65.9%	643	7.56	6	7.1%	3	3.5%	97.3
9	Purdy	SF	85	52	61.2%	587	6.91	6	7.1%	2	2.4%	95.6
10	Allen	BUF	91	48	52.7%	672	7.38	6	6.6%	1	1.1%	94.2
11	Fields	PIT	49	29	59.2%	343	7.00	2	4.1%	0	0.0%	94.2
12	Stroud	HOU	98	62	63.3%	774	7.90	3	3.1%	1	1.0%	93.7
13	K. Murray	ARI	58	34	58.6%	347	5.98	3	5.2%	0	0.0%	93.1
14	*Nix	DEN	104	65	62.5%	679	6.53	6	5.8%	2	1.9%	92.6
15	Tagovailoa	MIA	54	39	72.2%	478	8.85	1	1.9%	2	3.7%	89.9
16	Rodgers	NYJ	100	57	57.0%	707	7.07	7	7.0%	4	4.0%	85.7
17	*Daniels	WAS	81	46	56.8%	644	7.95	2	2.5%	1	1.2%	85.6
18	Jones	NYG	92	59	64.1%	586	6.37	3	3.3%	2	2.2%	83.9
19	Darnold	MIN	82	47	57.3%	558	6.80	5	6.1%	3	3.7%	83.3
20	Prescott	DAL	68	41	60.3%	525	7.72	2	2.9%	2	2.9%	82.0
21	Hurts	PHI	68	41	60.3%	533	7.84	3	4.4%	3	4.4%	81.3
22	Lawrence	JAX	68	32	47.1%	338	4.97	4	5.9%	1	1.5%	75.5
23	G. Smith	SEA	87	54	62.1%	646	7.43	2	2.3%	5	5.7%	68.5
24	Love	GB	59	27	45.8%	311	5.27	6	10.2%	4	6.8%	67.8
25	*Ca. Williams	CHI	85	46	54.1%	479	5.64	2	2.4%	3	3.5%	63.8
26	Stafford	LAR	73	38	52.1%	416	5.70	2	2.7%	3	4.1%	61.2
27	Brissett	NE	53	29	54.7%	255	4.81	0	0.0%	1	1.9%	59.9
28	Minshew	LV	71	42	59.2%	379	5.34	3	4.2%	5	7.0%	58.4

### **NFL LEADING RUSHERS**

RANK	PLAYER	TEAM	ATT	YDS	AVG	LONG	TD
1	Henry	BAL	197	1185	6.0	87t	13
2	Barkley	PHI	197	1137	5.8	65t	8
3	Jacobs	GB	176	838	4.8	38t	4
4	Hubbard	CAR	161	818	5.1	38t	6
5	Gibbs	DET	133	796	6.0	70t	8
6	Robinson	ATL	167	783	4.7	37t	6
7	Kamara	NO	183	782	4.3	24	6
8	K. Williams	LAR	191	750	3.9	30	8
9	Dobbins	LAC	152	726	4.8	61	8
10	Harris	PIT	175	708	4.0	36t	3
11	Mason	SF	137	703	5.1	38	3
12	Conner	ARI	159	697	4.4	22	5
13	A. Jones	MIN	157	692	4.4	39	2
14	Pollard	TEN	160	681	4.3	41	3
15	Taylor	IND	150	673	4.5	58	5
16	Mixon	HOU	151	655	4.3	59	7
17	Swift	CHI	155	635	4.1	56t	5
18	Hall	NYJ	152	632	4.2	42	4
19	C. Brown	CIN	140	607	4.3	30t	5
20	Cook	BUF	137	596	4.4	49t	10
21		DET				21	10
22	Montgomery	NE	137	595	4.3		
	Stevenson (OD)		154	585	3.8	33t	6
23	L. Jackson (QB)	BAL	95	584	6.1	33	2
24	*Tracy	NYG	107	545	5.1	45t	3
25	Achane	MIA	122	530	4.3	47	3
26	Robinson	WAS	117	524	4.5	40	7
27	Bigsby	JAX	95	519	5.5	65t	4
28	Hunt	KC	139	509	3.7	17	5
29	*Irving	ТВ	96	492	5.1	32	4
30	*Daniels (QB)	WAS	92	482	5.2	46	4
31	Walker	SEA	113	452	4.0	28	7
32	Williams	DEN	112	447	4.0	20	3
33	Allgeier	ATL	85	429	5.0	24	2
34	Hurts (QB)	PHI	103	417	4.0	24	11
35	Dowdle	DAL	83	374	4.5	19	0
36	K. Murray (QB)	ARI	46	371	8.1	50t	4
37	Ekeler	WAS	65	333	5.1	50	4
38	Etienne	JAX	82	325	4.0	22	2
39	Singletary	NYG	78	323	4.1	43	2
40	Mattison	LV	97	320	3.3	24	3
41	Allen (QB)	BUF	67	316	4.7	26t	5
42t	White	ТВ	80	306	3.8	56	1
42t	*Ca. Williams (QB)	CHI	49	306	6.2	24	0
44	*Nix (QB)	DEN	63	295	4.7	32	4
45	Gibson	NE	66	280	4.2	45	0
46t	*Davis	BUF	69	279	4.0	22	2
46t	J. Ford	CLE	57	279	4.9	36	1
48	Richardson (QB)	IND	51	274	5.4	26	3
49	Em. Wilson	GB	57	271	4.8	19	1
50	Hill (TE)	NO	34	268	7.9	75t	6

### **NFL THIRD-AND-ONE RUSHING LEADERS**

RANK	PLAYER	TEAM	ATT	FD	PCT
1t	*Allen	NYJ	8	8	100.0%
1t	Jones (QB)	NYG	8	8	100.0%
1t	Darnold (QB)	MIN	6	6	100.0%
1t	Achane	MIA	4	4	100.0%
1t	Burrow (QB)	CIN	4	4	100.0%
1t	*Daniels (QB)	WAS	4	4	100.0%
1t	C. Brown	CIN	3	3	100.0%
1t	Charbonnet	SEA	3	3	100.0%
1t	Fields (QB)	PIT	3	3	100.0%
1t	Hill	BAL	3	3	100.0%
1t	Hill (TE)	NO	3	3	100.0%
1t	L. Jackson (QB)	BAL	3	3	100.0%
1t	R. Johnson	CHI	3	3	100.0%
1t	Mixon	HOU	3	3	100.0%
15	K. Williams	LAR	9	8	88.9%
16t	Dobbins	LAC	7	6	85.7%
16t	Hubbard	CAR	7	6	85.7%
16t	Robinson	ATL	7	6	85.7%
19	Henry	BAL	6	5	83.3%
20t	Allen (QB)	BUF	5	4	80.0%
20t	Hunt	KC	5	4	80.0%
20t	Levis (QB)	TEN	5	4	80.0%
23	Hurts (QB)	PHI	14	11	78.6%
24t	Montgomery	DET	8	6	75.0%
24t	Harris	PIT	4	3	75.0%
24t	Jacobs	GB	4	3	75.0%
27t	*Nix (QB)	DEN	7	5	71.4%
27t	Robinson	WAS	7	5	71.4%
29t	Kamara	NO	6	4	66.7%
29t	*Steele	KC	6	4	66.7%
31t	Conner	ARI	5	3	60.0%
31t	Haskins	LAC	5	3	60.0%
31t	Moss	CIN	5	3	60.0%
34t	Hall	NYJ	7	4	57.1%
34t	A. Jones	MIN	7	4	57.1%
36t	Taylor	IND	8	4	50.0%
36t	Ingold	MIA	6	3	50.0%

### **NFL LEADERS IN RECEPTIONS**

RANK	PLAYER	TEAM	REC	YDS	AVG	LONG	TD
1	Chase	CIN	73	1056	14.5	70t	12
2	*Bowers (TE)	LV	70	706	10.1	57t	3
3	Wilson	NYJ	69	722	10.5	35	5
4	St. Brown	DET	65	685	10.5	35t	9
5	Kelce (TE)	KC	62	507	8.2	38	2
6t	D. London	ATL	61	710	11.6	31	6
6t	*Nabers	NYG	61	607	10.0	39	3
8	Smith-Njigba	SEA	60	678	11.3	46	3
9t	Jefferson	MIN	59	912	15.5	97t	5
9t	Lamb	DAL	59	681	11.5	65t	4
11t	Shakir	BUF	56	599	10.7	52	2
11t	Robinson	NYG	56	394	7.0	23	2
13	Kamara (RB)	NO	55	443	8.1	57t	1
14	Flowers	BAL	52	727	14.0	53t	4
15t	Godwin	TB	50	576	11.5	55t	5
15t	Downs	IND	50	567	11.3	69t	4
17t	Sutton	DEN	49	647	13.2	37	3
17t	McBride (TE)	ARI	49	552	11.3	37	0
17t	Otton (TE)	TB	49	456	9.3	29	4
20t	Pickens	PIT	48	728	15.2	44	2
20t	McLaurin	WAS	48	721	15.2	66	6
20t	Mooney	ATL	48	711	14.8	41t	5
23t	Diggs	HOU	47	496	10.6	49	3
23t	Kupp	LAR	47	488	10.4	69t	4
23t	D. Moore	CHI	47	460	9.8	44	3
		NE					1
26t	Henry (TE)		46	491	10.7	35	
26t	Hall (RB)	NYJ	46	401	8.7	57	2
26t	Achane (RB)	MIA	46	349	7.6	39	3
29	Robinson (RB)	ATL	45	359	8.0	29	1
30t	T. Hill	MIA	44	523	11.9	80t	3
30t	D. Adams	LV-NYJ	44	487	11.1	37t	2
30t	Douglas	NE	44	415	9.4	35t	1
33t	*McConkey	LAC	43	615	14.3	60t	4
33t	Kittle (TE)	SF	43	560	13.0	43	7
33t	Meyers	LV	43	458	10.7	33	2
33t	Ertz (TE)	WAS	43	428	10.0	24	2
37t	*B. Thomas	JAX	42	689	16.4	85t	5
37t	Metcalf	SEA	42	638	15.2	71t	3
37t	Jennings	SF	42	588	14.0	45	4
37t	Ferguson (TE)	DAL	42	358	8.5	27	0
41t	D. Smith	PHI	41	516	12.6	46	4
41t	McCloud	ATL	41	381	9.3	22	1
43t	Jeudy	CLE	39	560	14.4	89t	2
43t	J. Smith (TE)	MIA	39	448	11.5	57t	3
43t	Njoku (TE)	CLE	39	336	8.6	29	2
43t	Moore	CLE	39	315	8.1	30t	1
47t	Reed	GB	38	643	16.9	70t	4
47t	Higgins	CIN	38	489	12.9	42t	4
49t	Dissly (TE)	LAC	37	352	9.5	29t	1
49t	White (RB)	ТВ	37	291	7.9	32	4

### **NFL RECEIVING YARDAGE LEADERS**

RANK	PLAYER	TEAM	YDS	REC	AVG	LONG	TD
1	Chase	CIN	1056	73	14.5	70t	12
2	Jefferson	MIN	912	59	15.5	97t	5
3	Pickens	PIT	728	48	15.2	44	2
4	Flowers	BAL	727	52	14.0	53t	4
5	Wilson	NYJ	722	69	10.5	35	5
6	McLaurin	WAS	721	48	15.0	66	6
7	Mooney	ATL	711	48	14.8	41t	5
8	D. London	ATL	710	61	11.6	31	6
9	*Bowers (TE)	LV	706	70	10.1	57t	3
10	*B. Thomas	JAX	689	42	16.4	85t	5
11	St. Brown	DET	685	65	10.5	35t	9
12	Lamb	DAL	681	59	11.5	65t	4
13	Smith-Njigba	SEA	678	60	11.3	46	3
14	Sutton	DEN	647	49	13.2	37	3
15	Reed	GB	643	38	16.9	70t	4
16	Metcalf	SEA	638	42	15.2	71t	3
17	A. Brown	PHI	618	33	18.7	67t	3
18	*McConkey	LAC	615	43	14.3	60t	4
19	*Nabers	NYG	607	61	10.0	39	3
20	Shakir	BUF	599	56	10.7	52	2
21	Pierce	IND	590	26	22.7	65t	4
22	Jennings	SF	588	42	14.0	45	4
23	Godwin	TB	576	50	11.5	55t	5
24t	Collins	HOU	567	32	17.7	67t	3
24t	Downs	IND	567	50	11.3	69t	4
26t	Jeudy	CLE	560	39	14.4	89t	2
26t	Kittle (TE)	SF	560	43	13.0	43	7
28	McBride (TE)	ARI	552	49	11.3	37	0
29	Ridley	TEN	541	36	15.0	47	3
30	J. Williams	DET	538	24	22.4	70t	4
31	Bateman	BAL	531	33	16.1	59	4
32	T. Hill	MIA	523	44	11.9	80t	3
33	D. Smith	PHI	516	41	12.6	46	4
34	Kelce (TE)	KC	507	62	8.2	38	2
35	*Harrison	ARI	499	33	15.1	60t	6
36	Diggs	HOU	496	47	10.6	49	3
37	Pitts (TE)	ATL	494	35	14.1	52	3
38	Henry (TE)	NE	491	46	10.7	35	1
39	Samuel	SF	490	33	14.8	76t	1
40	Higgins	CIN	489	38	12.9	42t	4
41	Kupp	LAR	488	47	10.4	69t	4
42	D. Adams	LV-NYJ	487	44	11.1	37t	2
43	*Odunze	CHI	479	34	14.1	47	1
44	Lockett	SEA	479	36	13.2	37	2
45	Slayton	NYG	469	32	14.7	43	1
	-						
46	D. Moore	CHI	460	47	9.8	44	3
47	Meyers Otton (TE)	LV	458	43	10.7	33	2
48	Otton (TE)	TB	456	49	9.3	29	4
49 50	J. Smith (TE) Kamara (RB)	MIA NO	448 443	39 55	11.5 8.1	57t 57t	3 1

### **NFL THIRD-DOWN RECEIVING LEADERS**

RANK	PLAYER	TEAM	REC	YDS	AVG	LONG	TD
1	Robinson	NYG	21	157	7.5	15	1
2	Pickens	PIT	19	237	12.5	37	0
3t	Sutton	DEN	18	304	16.9	33	2
3t	*Nabers	NYG	18	240	13.3	39	2
3t	Wilson	NYJ	18	209	11.6	26t	2
3t	Kelce (TE)	KC	18	203	11.3	38	1
7t	St. Brown	DET	17	205	12.1	27t	3
7t	Jennings	SF	17	168	9.9	31t	2
9t	Shakir	BUF	16	259	16.2	52	1
9t	Godwin	ТВ	16	197	12.3	24	0
9t	Smith-Njigba	SEA	16	188	11.8	24	0
9t	Moore	CLE	16	134	8.4	22	0
13t	Chase	CIN	15	206	13.7	63t	2
13t	Downs	IND	15	190	12.7	31	1
13t	Henry (TE)	NE	15	176	11.7	32	0
13t	*Bowers (TE)	LV	15	166	11.1	27	1
13t	Otton (TE)	ТВ	15	157	10.5	29	2
18t	Kittle (TE)	SF	14	173	12.4	41	4
18t	Dell	HOU	14	171	12.2	31	0
20t	*McConkey	LAC	13	151	11.6	19	2
20t	Diggs	HOU	13	127	9.8	21	1
22t	McLaurin	WAS	12	255	21.3	66	2
22t	Jefferson	MIN	12	192	16.0	41	2
22t	Mooney	ATL	12	153	12.8	30t	2
22t	Gesicki (TE)	CIN	12	150	12.5	47t	1
22t	Douglas	NE	12	144	12.0	35t	1
22t	Hill (RB)	BAL	12	142	11.8	24	0
22t	J. Smith (TE)	MIA	12	130	10.8	33	1
22t	D. London	ATL	12	127	10.6	18	3
30t	Collins	HOU	11	170	15.5	34	1
30t	Waddle	MIA	11	153	13.9	36	0
30t	McCloud	ATL	11	127	11.5	22	0
30t	Slayton	NYG	11	124	11.3	36	0
30t	T. Hill	MIA	11	120	10.9	30	1
30t	Lamb	DAL	11	104	9.5	27	0
30t	Ferguson (TE)	DAL	11		7.5	24	0
	M. Sanders (RB)	CAR	11	82 53			0
30t	. ,			53	4.8	12	
38t 38t	Johnston	CIN	10	179	17.9	66t 25t	3
	Higgins			136	13.6		
38t	Meyers	LV	10	110	11.0	21	0
38t	Bateman	BAL	10	105	10.5	16t	2
38t	Pitts (TE)	ATL	10	105	10.5	23	0
38t	Freiermuth (TE)	PIT	10	99	9.9	21	2
38t	Ertz (TE)	WAS	10	93	9.3	21	0
38t	Williams (RB)	DEN	10	89	8.9	34	0
38t	Tucker	LV	10	77	7.7	14	0
47t	Lazard	NYJ	9	150	16.7	36t	2
47t	*Odunze	CHI	9	149	16.6	44	0
47t	A. Brown	PHI	9	127	14.1	22t	1
47t	Perine (RB)	KC	9	127	14.1	35	1
47t	Ridley	TEN	9	126	14.0	22	0
47t	Robinson (RB)	ATL	9	94	10.4	26	0
47t	*Vele	DEN	9	86	9.6	20	1
47t	Kmet (TE)	CHI	9	76	8.4	25	0

Week 11: Through Sunday, November 17, 2024 ©2000-2024 Elias Sports Bureau, Inc. All Rights Reserved.

### **NFL THIRD-DOWN RECEIVING LEADERS**

RANK	PLAYER	TEAM	REC	YDS	AVG	LONG	TD
47t	White (RB)	ТВ	9	71	7.9	22	0
47t	Kamara (RB)	NO	9	67	7.4	20	0

### **NFL LEADING SCORERS (NON-KICKING)**

					TOUCH	DOWNS			
RANK	PLAYER	TEAM	POS	TOTAL	RUSH	REC	RET	X2	PTS
1	Henry	BAL	RB	15	13	2	0	0	90
2	Chase	CIN	WR	12	0	12	0	0	72
3t	Cook	BUF	RB	11	10	1	0	0	66
3t	Hurts	PHI	QB	11	11	0	0	0	66
5	Barkley	PHI	RB	10	8	2	0	2	64
6t	Montgomery	DET	RB	10	10	0	0	0	60
6t	K. Williams	LAR	RB	10	8	2	0	0	60
8t	Gibbs	DET	RB	9	8	1	0	0	54
8t	St. Brown	DET	WR	9	0	9	0	0	54
10t	Dobbins	LAC	RB	8	8	0	0	0	48
10t	Mixon	HOU	RB	8	7	1	0	0	48
10t	Walker	SEA	RB	8	7	1	0	0	48
13t	C. Brown	CIN	RB	7	5	2	0	1	44
13t	Stevenson	NE	RB	7	6	1	0	1	44
15t	Hubbard	CAR	RB	7	6	1	0	0	42
15t	Kamara	NO	RB	7	6	1	0	0	42
15t	Kittle	SF	TE	7	0	7	0	0	42
15t	Robinson	ATL	RB	7	6	1	0	0	42
15t	Robinson	WAS	RB	7	7	0	0	0	42
20t	Achane	MIA	RB	6	3	3	0	0	36
20t	Evans	ТВ	WR	6	0	6	0	0	36
20t	Hall	NYJ	RB	6	4	2	0	0	36
20t	*Harrison	ARI	WR	6	0	6	0	0	36
20t	Hill	NO	TE	6	6	0	0	0	36
20t	Johnston	LAC	WR	6	0	6	0	0	36
20t	D. London	ATL	WR	6	0	6	0	0	36
20t	McLaurin	WAS	WR	6	0	6	0	0	36
20t	*Worthy	KC	WR	6	2	4	0	0	36
29t	Conner	ARI	RB	5	5	0	0	2	34
29t	*B. Thomas	JAX	WR	5	0	5	0	2	34
31t	Kraft	GB	TE	5	0	5	0	1	32
31t	Swift	CHI	RB	5	5	0	0	1	32
31t	Wilson	NYJ	WR	5	0	5	0	1	32
34t	Allen	BUF	QB	5	5	0	0	0	30
34t	Andrews	BAL	TE	5	0	5	0	0	30
34t	Charbonnet	SEA	RB	5	4	1	0	0	30
34t	Fields	PIT	QB	5	5	0	0	0	30
34t	Godwin	ТВ	WR	5	0	5	0	0	30
34t	Hunt	KC	RB	5	5	0	0	0	30
34t	Jacobs	GB	RB	5	4	1	0	0	30
34t	Jefferson	MIN	WR	5	0	5	0	0	30
34t	R. Johnson	CHI	RB	5	5	0	0	0	30
34t	Lazard	NYJ	WR	5	0	5	0	0	30
34t	Mooney	ATL	WR	5	0	5	0	0	30
34t	*Nix	DEN	QB	5	4	1	0	0	30
34t	Reed	GB	WR	5	1	4	0	0	30

### NFL LEADING SCORERS (NON-KICKING)

			TOUCHDOWNS						
RANK	PLAYER	TEAM	POS	TOTAL	RUSH	REC	RET	X2	PTS
34t	Robinson	LAR	WR	5	0	5	0	0	30
34t	Taylor	IND	RB	5	5	0	0	0	30
34t	Westbrook-Ikhine	TEN	WR	5	0	5	0	0	30
34t	White	ТВ	RB	5	1	4	0	0	30

### **NFL LEADING SCORERS (KICKING)**

RANK	PLAYER	TEAM	PAT	FG	FG%	LONG	PTS
1	Boswell	PIT	20/20	29/30	96.7%	57	107
2	Seibert	WAS	22/22	25/27	92.6%	55	97
3	Fairbairn	HOU	20/20	24/29	82.8%	59	92
4	Bass	BUF	33/37	19/22	86.4%	61	90
5	Tucker	BAL	38/39	16/22	72.7%	56	86
6	Bates	DET	39/40	15/15	100.0%	58	84
7	Dicker	LAC	19/22	21/23	91.3%	59	82
8	Lutz	DEN	24/24	19/22	86.4%	52	81
9t	Grupe	NO	26/28	18/19	94.7%	57	80
9t	Koo	ATL	23/23	19/26	73.1%	58	80
11	Aubrey	DAL	13/13	22/24	91.7%	65	79
12t	Gay	IND	20/20	19/22	86.4%	56	77
12t	McLaughlin	ТВ	29/30	16/17	94.1%	56	77
12t	McPherson	CIN	32/33	15/21	71.4%	56	77
15	Butker	KC	21/22	18/20	90.0%	53	75
16	Sanders	MIA	16/16	19/23	82.6%	56	73
17	Slye	NE	15/16	19/22	86.4%	63	72
18	Carlson	LV	15/15	18/20	90.0%	54	69
19t	Elliott	PHI	25/26	14/19	73.7%	49	67
19t	*Karty	LAR	19/21	16/20	80.0%	55	67
19t	Moody	SF	16/16	17/21	81.0%	53	67
22	Myers	SEA	24/25	14/17	82.4%	59	66
23	*Reichard	MIN	23/23	14/16	87.5%	58	65
24	*C. Little	JAX	19/19	15/16	93.8%	59	64
25	Folk	TEN	18/18	14/15	93.3%	53	60
26	Santos	СНІ	16/17	14/17	82.4%	54	58
27	Pineiro	CAR	17/17	12/13	92.3%	53	53
28t	Hopkins	CLE	10/12	14/20	70.0%	56	52
28t	*Narveson	GB	16/16	12/17	70.6%	47	52
30	Ryland	ARI	13/13	11/12	91.7%	57	46
31	Joseph	DET-NYG	6/6	13/16	81.3%	52	45
32	Zuerlein	NYJ	13/14	9/15	60.0%	40	40
33	Prater	ARI	10/10	6/6	100.0%	57	28
34	Carlson	SF-NYJ	6/7	7/7	100.0%	58	27
35	McManus	GB	8/8	6/7	85.7%	45	26
36	Romo	MIN	2/3	5/5	100.0%	45	17
37	Gonzalez	WAS	4/4	3/3	100.0%	48	13
38t	*Shrader	IND-NYJ-KC	6/6	2/2	100.0%	45	12
38t	Wright	SF	3/3	3/3	100.0%	41	12
40	Gano	NYG	2/2	3/4	75.0%	50	11
41	*McAtamney	NYG	1/1	1/1	100.0%	31	4
42t	Patterson	NYJ	3/3	0/0			3
42t	Wishnowsky	SF	0/0	1/1	100.0%	26	3
44	York	WAS	2/2	0/2	0.0%		2
45	Gillan	NYG	0/1	0/0			0

### **NFL TOUCHBACKS ON KICKOFFS**

	DUCHBACKS ON K		
RANK	PLAYER	TEAM	ТВ
1	Bass	BUF	54
2t	Bates	DET	52
2t	Tucker	BAL	52
4	McPherson	CIN	50
5	Mann	PHI	42
6t	Gay	IND	41
6t	C. Little	JAX	41
8t	Evans	LAR	40
8t	Reichard	MIN	40
10	Butker	KC	39
11t	Dicker	LAC	36
11t	Lutz	DEN	36
13	Boswell	PIT	35
14	Sanders	MIA	34
15	Slye	NE	32
16	Moody	SF	31
17t	Fairbairn	HOU	30
17t	Folk	TEN	30
19t	Gill	ТВ	29
19t	Pinion	ATL	29
21	Zuerlein	NYJ	28
22	Myers	SEA	27
23	Santos	CHI	26
24	Ryland	ARI	25
25	Carlson	LV	24
26	Joseph	DET-NYG	23
27	Hopkins	CLE	21
28t	Aubrey	DAL	18
28t	Camarda	ТВ	18
30t	Narveson	GB	17
30t	Prater	ARI	17
32t	Grupe	NO	16
32t	Pineiro	CAR	16
34	Seibert	WAS	14
35	Shrader	IND-NYJ-KC	11
36	McManus	GB	10
37	Romo	MIN	8
38t	Gano	NYG	5
38t	Karty	LAR	5
38t	Koo	ATL	5
41t	Carlson	SF-NYJ	4
41t	McAtamney	NYG	4
43t	Gillan	NYG	2
43t	Gonzalez	WAS	2
45t	Elliott	PHI	1
45t	Wright	SF	1
45t	York	WAS	1

#### **NFL MOST YARDS FROM SCRIMMAGE**

					TOTAL			RUSHING		RECEIVING		
RANK	PLAYER	TEAM	POS	YDS	PLAYS	AVG	YDS	ATT	AVG	YDS	ATT	AVG
1	Barkley	PHI	RB	1347	220	6.1	1137	197	5.8	210	23	9.1
2	Henry	BAL	RB	1281	207	6.2	1185	197	6.0	96	10	9.6
3	Kamara	NO	RB	1225	238	5.1	782	183	4.3	443	55	8.1
4	Robinson	ATL	RB	1142	212	5.4	783	167	4.7	359	45	8.0
5	Chase	CIN	WR	1067	74	14.4	11	1	11.0	1056	73	14.
6	Gibbs	DET	RB	1052	156	6.7	796	133	6.0	256	23	11.
7	Hall	NYJ	RB	1033	198	5.2	632	152	4.2	401	46	8.7
8	Jacobs	GB	RB	1024	199	5.1	838	176	4.8	186	23	8.1
9	A. Jones	MIN	RB	954	186	5.1	692	157	4.4	262	29	9.0
10	Conner	ARI	RB	944	183	5.2	697	159	4.4	247	24	10.
11	Hubbard	CAR	RB	942	191	4.9	818	161	5.1	124	30	4.1
12	Jefferson	MIN	WR	915	60	15.3	3	1	3.0	912	59	15.
13	Harris	PIT	RB	890	196	4.5	708	175	4.0	182	21	8.7
14	K. Williams	LAR	RB	886	216	4.1	750	191	3.9	136	25	5.4
15	Achane	MIA	RB	879	168	5.2	530	122	4.3	349	46	7.6
16	Swift	CHI	RB	878	183	4.8	635	155	4.1	243	28	8.7
17	Pollard	TEN	RB	849	190	4.5	681	160	4.3	168	30	5.6
18	Dobbins	LAC	RB	841	177	4.8	726	152	4.8	115	25	4.6
19t	C. Brown	CIN	RB	814	175	4.7	607	140	4.3	207	35	5.9
19t	Mixon	HOU	RB	814	167	4.9	655	151	4.3	159	16	9.9
21	Montgomery	DET	RB	800	158	5.1	595	137	4.3	205	21	9.8
22	Mason	SF	RB	789	147	5.4	703	137	5.1	86	10	8.6
23	Taylor	IND	RB	784	163	4.8	673	150	4.5	111	13	8.5
24	Cook	BUF	RB	778	162	4.8	596	137	4.4	182	25	7.3
25	Flowers	BAL	WR	774	58	13.3	47	6	7.8	727	52	14.0
26	Reed	GB	WR	748	50	15.0	105	12	8.8	643	38	16.9
27	Lamb	DAL	WR	736	70	10.5	55	11	5.0	681	59	11.
28	Wilson	NYJ	WR	727	70	10.4	5	1	5.0	722	69	10.
29	McLaurin	WAS	WR	723	50	14.5	2	2	1.0	721	48	15.0
30	Pickens	PIT	WR	722	50	14.4	-6	2	-3.0	728	48	15.2
31	*Bowers	LV	TE	715	72	9.9	9	2	4.5	706	70	10.
32	Mooney	ATL	WR	711	48	14.8	0	0		711	48	14.8
33	D. London	ATL	WR	710	61	11.6	0	0		710	61	11.6
34	*B. Thomas	JAX	WR	708	46	15.4	19	4	4.8	689	42	16.4
35	Stevenson	NE	RB	703	182	3.9	585	154	3.8	118	28	4.2
36	Williams	DEN	RB	697	147	4.7	447	112	4.0	250	35	7.1
37	Smith-Njigba	SEA	WR	686	61	11.2	8	1	8.0	678	60	11.3
38	St. Brown	DET	WR	681	66	10.3	-4	1	-4.0	685	65	10.
39	*Irving	TB	RB	680	122	5.6	492	96	5.1	188	26	7.2
40	Ekeler	WAS	RB	677	96	7.1	333	65	5.1	344	31	11.
41	Walker	SEA	RB	674	145	4.6	452	113	4.0	222	32	6.9
42	*Tracy	NYG	RB	662	125	5.3	545	107	5.1	117	18	6.5
43	Sutton	DEN	WR	647	49	13.2	0	0		647	49	13.
44	Metcalf	SEA	WR	638	42	15.2	0	0		638	42	15.
45	Hunt	KC	RB	625	153	4.1	509	139	3.7	116	14	8.3
46	A. Brown	PHI	WR	618	33	18.7	0	0		618	33	18.
47	*McConkey	LAC	WR	615	43	14.3	0	0		615	43	14.
48	Robinson	WAS	RB	612	127	4.8	524	117	4.5	88	10	8.8
49	*Nabers	NYG	WR	605	65	9.3	-2	4	-0.5	607	61	10.
50	Shakir	BUF	WR	603	58	10.4	4	2	2.0	599	56	10.

#### **NFL LEADERS IN FIRST DOWNS**

RANK	PLAYER	TEAM	POS	TOTAL	RUSH	REC
1	Kamara	NO	RB	59	45	14
2t	Barkley	PHI	RB	56	46	10
2t	Henry	BAL	RB	56	51	5
2t	K. Williams	LAR	RB	56	50	6
5	Robinson	ATL	RB	55	38	17
6	Conner	ARI	RB	54	46	8
7t	Chase	CIN	WR	48	1	47
7t	Jacobs	GB	RB	48	39	9
7t	Montgomery	DET	RB	48	41	7
10	Hubbard	CAR	RB	47	40	7
11	Gibbs	DET	RB	46	34	12
12	Hurts	PHI	QB	44	44	0
13t	Dobbins	LAC	RB	43	37	6
13t	St. Brown	DET	WR	43	0	43
15t	Cook	BUF	RB	42	33	9
15t	Harris	PIT	RB	42	35	7
17t	Achane	MIA	RB	41	24	17
17t	Wilson	NYJ	WR	41	1	40
19t	Jefferson	MIN	WR	40	0	40
19t	Taylor	IND	RB	40	34	6
21t	*Bowers	LV	TE	39	1	38
21t	Hall	NYJ	RB	39	27	12
21t	A. Jones	MIN	RB	39	28	11
21t	D. London	ATL	WR	39	0	39
21t	Mixon	HOU	RB	39	32	7
	Pollard	TEN	RB			7
21t			RB	39	32	
27t	C. Brown	CIN SF	RB	37	25 31	12 6
27t	Mason			37		
27t	Walker	SEA	RB	37	22	15
30	McLaurin	WAS	WR	36	0	36
31t	Flowers	BAL	WR	35	1	34
31t	*Nabers	NYG	WR	35	1	34
31t	Williams	DEN	RB	35	25	10
34t	Hunt	KC	RB	34	27	7
34t	Mooney	ATL	WR	34	0	34
34t	Smith-Njigba	SEA	WR	34	1	33
37t	Godwin	TB	WR	33	1	32
37t	*Irving	ТВ	RB	33	26	7
37t	Lamb	DAL	WR	33	3	30
37t	Robinson	WAS	RB	33	31	2
37t	Stevenson	NE	RB	33	29	4
37t	Swift	CHI	RB	33	26	7
43t	Diggs	HOU	WR	32	1	31
43t	Sutton	DEN	WR	32	0	32
45t	Downs	IND	WR	31	1	30
45t	*McConkey	LAC	WR	31	0	31
45t	*B. Thomas	JAX	WR	31	1	30
48t	Allen	BUF	QB	30	30	0
48t	*Daniels	WAS	QB	30	30	0
48t	Dowdle	DAL	RB	30	21	9
48t	Ekeler	WAS	RB	30	17	13
48t	L. Jackson	BAL	QB	30	30	0
48t	Jennings	SF	WR	30	0	30
48t	Mattison	LV	RB	30	20	10
48t	Pickens	PIT	WR	30	0	30

Week 11: Through Sunday, November 17, 2024 ©2000-2024 Elias Sports Bureau, Inc. All Rights Reserved.

#### **NFL PUNTING YARDS LEADERS**

												RET	JRNS		NET
RANK	PLAYER	TEAM	POS	PUNTS	YARDS	LONG	AVG	ТВ	BLK	DWN	ОВ	TOT	YDS	IN20	AVG
1	Cole	LV	Р	37	1975	70	53.4	5	1	3	6	15	181	16	44.6
2	Cooke	JAX	Р	44	2271	73	51.6	3	0	0	9	18	169	24	46.4
3	Fox	DET	Р	31	1595	68	51.5	4	0	4	1	13	90	14	46.0
4	Bojorquez	CLE	Р	55	2828	84	51.4	3	0	7	6	25	398	24	43.1
5	Mann	PHI	Р	32	1623	70	50.7	5	1	3	4	16	106	9	42.9
6	Stonehouse	TEN	Р	48	2429	75	50.6	4	2	2	3	31	554	13	35.9
7	Baringer	NE	Р	52	2615	75	50.3	7	0	5	2	25	357	23	40.7
8	*Rehkow	CIN	Р	39	1960	80	50.3	4	0	4	1	19	162	19	44.1
9	Araiza	KC	Р	30	1506	67	50.2	5	0	4	0	14	164	12	41.4
10	Anger	DAL	Р	30	1496	62	49.9	1	0	3	1	15	199	11	42.6
11	Sanchez	IND	Р	46	2285	65	49.7	4	0	2	3	18	194	20	43.7
12	Dickson	SEA	Р	42	2075	68	49.4	5	0	1	4	21	202	14	42.2
13	Gillikin	ARI	Р	30	1472	63	49.1	1	0	5	2	14	160	14	43.1
14	Morstead	NYJ	Р	47	2289	75	48.7	6	0	4	4	22	194	15	42.0
15	Pinion	ATL	Р	33	1580	65	47.9	1	0	3	2	19	258	8	39.5
16	Scott	LAC	Р	51	2433	67	47.7	3	0	4	7	21	199	18	42.6
17	Whelan	GB	Р	32	1525	74	47.7	2	0	4	4	11	77	14	44.0
18	*T. Taylor	CHI	Р	47	2236	68	47.6	3	0	5	5	23	279	19	40.4
19	Martin	BUF	Р	37	1760	65	47.6	4	0	3	5	15	129	18	41.9
20	Way	WAS	Р	30	1423	74	47.4	2	0	5	3	15	112	11	42.4
21	Stout	BAL	Р	35	1656	70	47.3	3	0	3	5	16	115	14	42.3
22	Waitman	PIT	Р	38	1795	71	47.2	5	0	4	4	14	44	18	43.4
23	Townsend	HOU	Р	46	2162	66	47.0	2	1	9	5	15	74	24	43.6
24	Dixon	DEN	Р	51	2380	65	46.7	3	0	8	4	20	168	22	42.2
25	Bailey	MIA	Р	30	1398	59	46.6	2	1	3	11	10	119	13	40.0
26	Gillan	NYG	Р	25	1159	67	46.4	2	0	3	3	11	88	13	41.2
27	Hekker	CAR	Р	47	2159	65	45.9	2	0	10	2	17	152	16	41.9
28	R. Wright	MIN	Р	35	1595	66	45.6	4	0	4	5	14	102	19	40.4
29	Evans	LAR	Р	30	1354	67	45.1	1	0	5	6	12	107	17	40.9
30	*Hayball	NO	Р	47	2076	59	44.2	3	0	5	5	16	123	27	40.3

#### **NFL NET PUNTING YARDS LEADERS**

												RETU	JRNS		NET
RANK	PLAYER	TEAM	POS	PUNTS	YARDS	LONG	AVG	ТВ	BLK	DWN	ОВ	TOT	YDS	IN20	AVG
1	Cooke	JAX	Р	44	2271	73	51.6	3	0	0	9	18	169	24	46.4
2	Fox	DET	Р	31	1595	68	51.5	4	0	4	1	13	90	14	46.0
3	Cole	LV	Р	37	1975	70	53.4	5	1	3	6	15	181	16	44.6
4	*Rehkow	CIN	Р	39	1960	80	50.3	4	0	4	1	19	162	19	44.1
5	Whelan	GB	Р	32	1525	74	47.7	2	0	4	4	11	77	14	44.0
6	Sanchez	IND	Р	46	2285	65	49.7	4	0	2	3	18	194	20	43.7
7	Townsend	HOU	Р	46	2162	66	47.0	2	1	9	5	15	74	24	43.6
8	Waitman	PIT	Р	38	1795	71	47.2	5	0	4	4	14	44	18	43.4
9	Bojorquez	CLE	Р	55	2828	84	51.4	3	0	7	6	25	398	24	43.1
10	Gillikin	ARI	Р	30	1472	63	49.1	1	0	5	2	14	160	14	43.1
11	Mann	PHI	Р	32	1623	70	50.7	5	1	3	4	16	106	9	42.9
12	Scott	LAC	Р	51	2433	67	47.7	3	0	4	7	21	199	18	42.6
13	Anger	DAL	Р	30	1496	62	49.9	1	0	3	1	15	199	11	42.6
14	Way	WAS	Р	30	1423	74	47.4	2	0	5	3	15	112	11	42.4
15	Stout	BAL	Р	35	1656	70	47.3	3	0	3	5	16	115	14	42.3
16	Dickson	SEA	Р	42	2075	68	49.4	5	0	1	4	21	202	14	42.2
17	Dixon	DEN	Р	51	2380	65	46.7	3	0	8	4	20	168	22	42.2
18	Morstead	NYJ	Р	47	2289	75	48.7	6	0	4	4	22	194	15	42.0
19	Martin	BUF	Р	37	1760	65	47.6	4	0	3	5	15	129	18	41.9
20	Hekker	CAR	Р	47	2159	65	45.9	2	0	10	2	17	152	16	41.9
21	Araiza	KC	Р	30	1506	67	50.2	5	0	4	0	14	164	12	41.4
22	Gillan	NYG	Р	25	1159	67	46.4	2	0	3	3	11	88	13	41.2
23	Evans	LAR	Р	30	1354	67	45.1	1	0	5	6	12	107	17	40.9
24	Baringer	NE	Р	52	2615	75	50.3	7	0	5	2	25	357	23	40.7
25	R. Wright	MIN	Р	35	1595	66	45.6	4	0	4	5	14	102	19	40.4
26	*T. Taylor	CHI	Р	47	2236	68	47.6	3	0	5	5	23	279	19	40.4
27	*Hayball	NO	Р	47	2076	59	44.2	3	0	5	5	16	123	27	40.3
28	Bailey	MIA	Р	30	1398	59	46.6	2	1	3	11	10	119	13	40.0
29	Pinion	ATL	Р	33	1580	65	47.9	1	0	3	2	19	258	8	39.5
30	Stonehouse	TEN	Р	48	2429	75	50.6	4	2	2	3	31	554	13	35.9

#### **NFL PUNT RETURN LEADERS**

RANK	PLAYER	TEAM	POS	RET	FC	YDS	AVG	LONG	TD
1	M. Jones	NE	СВ	20	7	311	15.6	62	0
2	Raymond	DET	WR	25	8	360	14.4	90t	1
3	Davis	LAC	WR	12	14	171	14.3	53	0
4	Mims	DEN	WR	21	14	279	13.3	38	0
5	*Codrington	BUF	DB	20	6	243	12.2	29	0
6	*DeJean	PHI	СВ	14	18	165	11.8	31	0
7	Hardman	KC	WR	17	9	199	11.7	55	0
8	Austin	PIT	WR	21	13	239	11.4	73t	1
9	Darden	CLE	WR	20	3	226	11.3	28	0
10	Downs	IND	WR	14	5	157	11.2	23	0
11	Zaccheaus	WAS	WR	13	11	142	10.9	24	0
12	Carter	CHI	WR	15	8	153	10.2	38	0
13	Blackshear	CAR	RB	14	2	131	9.4	16	0
14	Gipson	NYJ	WR	25	13	230	9.2	40	0
15	Proche	CLE	WR	13	1	119	9.2	17	0
16	*Jackson	TEN	WR	24	5	205	8.5	20	0
17	*Cowing	SF	WR	15	6	124	8.3	30	0
18	*De. Williams	SEA	СВ	13	16	96	7.4	23	0
19	Jones	CIN	WR	14	5	99	7.1	23	0
20	Powell	MIN	WR	14	7	98	7.0	15	0
21	Smith-Marsette	NYG	WR	18	10	114	6.3	22	0
22	Sims	HOU	WR	16	8	99	6.2	19	0

#### **NFL KICKOFF RETURN LEADERS**

RANK	PLAYER	TEAM	POS	RET	YDS	AVG	LONG	TD
1	Turpin	DAL	WR	15	527	35.1	79	0
2	Shenault	SEA	WR	14	449	32.1	97t	1
3	Carter	CHI	WR	12	375	31.3	67	0
4	Ekeler	WAS	RB	16	493	30.8	62	0
5	Dallas	ARI	RB	13	399	30.7	96t	1
6	*Jackson	TEN	WR	15	399	26.6	34	0
7	McCloud	ATL	WR	13	330	25.4	33	0
8	Gray	NYG	RB	19	481	25.3	31	0
9	Blackshear	CAR	RB	27	679	25.1	43	0

#### **NFL INTERCEPTION LEADERS**

RANK	PLAYER	TEAM	POS	INT	YARDS	AVG	LONG	TD
1	K. Joseph	DET	SAF	7	60	8.6	33	1
2	McKinney	GB	SAF	6	63	10.5	28	0
3	Humphrey	BAL	СВ	5	0	0.0	0	0
4t	Branch	DET	SAF	4	48	12.0	47	0
4t	*Bullock	HOU	SAF	4	28	7.0	28	0
4t	*McCollough	LAR	DB	4	6	1.5	4t	1
4t	B. Murphy	MIN	СВ	4	2	0.5	2	0
8t	Adebo	NO	СВ	3	68	22.7	47	0
8t	*Bishop	PIT	СВ	3	46	15.3	41	0
8t	Blankenship	PHI	SAF	3	1	0.3	1	0
8t	Bynum	MIN	SS	3	3	1.0	3	0
8t	Hooker	TEN	SAF	3	49	16.3	30	0
8t	Jackson	PIT	СВ	3	75	25.0	49	0
8t	*Kinchens	LAR	SAF	3	112	37.3	103t	1
8t	*Lassiter	HOU	СВ	3	9	3.0	9	0
8t	Mathieu	NO	FS	3	29	9.7	23	0
8t	Molden	LAC	СВ	3	28	9.3	25	0
8t	Surtain	DEN	СВ	3	128	42.7	100t	1
19t	Alexander	GB	СВ	2	52	26.0	35t	1
19t	Bates	ATL	SS	2	0	0.0	0	0
19t	Bernard	BUF	LB	2	1	0.5	1	0
19t	Conner	КС	DB	2	32	16.0	29	0
19t	Cross	IND	SAF	2	20	10.0	20	0
19t	Davis	DET	СВ	2	0	0.0	0	0
19t	Diggs	DAL	СВ	2	1	0.5	1	0
19t	Echols	NYJ	СВ	2	0	0.0	0	0
19t	Gardner-Johnson	PHI	SAF	2	0	0.0	0	0
19t	Grugier-Hill	MIN	OLB	2	5	2.5	5	0
19t	Hamlin	BUF	SS	2	19	9.5	19	0
19t	Ingram	BUF	DB	2	56	28.0	31t	1
19t	A. Johnson	BUF	NT	2	9	4.5	5	0
19t	J. Johnson	CHI	СВ	2	11	5.5	9	0
19t	Ta. Johnson	BUF	СВ	2	23	11.5	23t	1
19t	Jones	IND	DB	2	5	2.5	5	0
19t	Lenoir	SF	СВ	2	33	16.5	33	0
19t	Love	SEA	FS	2	26	13.0	26	0
19t	McCollum	ТВ	СВ	2	4	2.0	4	0
19t	Moehrig	LV	SAF	2	28	14.0	16	0
19t	Ramsey	MIA	СВ	2	7	3.5	7	0
19t	Rapp	BUF	FS	2	5	2.5	5	0
19t	Smith	MIN	FS	2	0	0.0	0	0
19t	Terrell	ATL	СВ	2	1	0.5	1	0
19t	Van Ginkel	MIN	OLB	2	73	36.5	63t	2
19t	Warner	SF	MLB	2	70	35.0	45t	1
19t	Woods	CAR	FS	2	37	18.5	33	0
19t	Woolen	SEA	СВ	2	4	2.0	4	0
47t	Abram	NO	DB	1	30	30.0	30	0
47t	Andersen	ATL	LB	1	47	47.0	47t	1
47t	Barton	DEN	LB	1	15	15.0	15	0
47t	Baun	PHI	LB	1	0	0.0	0	0
47t	Bell	CIN	SS	1	32	32.0	32	0
47t	Benford	BUF	СВ	1	6	6.0	6	0
47t	Blackmon	IND	SAF	1	0	0.0	0	0
47t	Blackwell	СНІ	СВ	1	10	10.0	10	0
47t	Bosa	SF.	DE	1	30	30.0	30	0

Week 11: Through Sunday, November 17, 2024 ©2000-2024 Elias Sports Bureau, Inc. All Rights Reserved.

#### **NFL INTERCEPTION LEADERS**

RANK	PLAYER	TEAM	POS	INT	YARDS	AVG	LONG	TD
47t	Brisker	CHI	SAF	1	0	0.0	0	0
47t	J. Brown	SF	SAF	1	0	0.0	0	0
47t	Brown	JAX	СВ	1	0	0.0	0	0
47t	Bryant	SEA	СВ	1	9	9.0	9	0
47t	Byard	CHI	FS	1	0	0.0	0	0
47t	Chinn	WAS	SAF	1	0	0.0	0	0
47t	Cisco	JAX	FS	1	22	22.0	22	0
47t	Cook	KC	FS	1	0	0.0	0	0
47t	David	ТВ	OLB	1	7	7.0	7	0
47t	Ka. Davis	SF	DT	1	2	2.0	2	0
47t	Davis-Gaither	CIN	LB	1	12	12.0	12	0
47t	Dean	PHI	LB	1	0	0.0	0	0
47t	Dupree	LAC	OLB	1	0	0.0	0	0
47t	Durant	LAR	СВ	1	0	0.0	0	0
47t	Edmunds	CHI	MLB	1	0	0.0	0	0
47t	Edwards	СНІ	LB	1	0	0.0	0	0
47t	D. Elliott	PIT	DB	1	0	0.0	0	0
47t	Flannigan-Fowles	SF	LB	1	0	0.0	0	0
47t	Forbes	WAS	СВ	1	19	19.0	19	0
47t	Ford	LAC	DT	1	3	3.0	3	0
47t	Fowler	WAS	LB	1	67	67.0	67t	1
47t	Franklin	IND	OLB	1	0	0.0	0	0
47t	Fulton	LAC	СВ	1	29	29.0	29	0
47t	Gardeck	ARI	LB	1	10	10.0	10	0
47t	Gilman	LAC	SAF	1	18	18.0	18	0
47t	Gilmore	MIN	СВ	1	0	0.0	0	0
47t	Gonzalez	NE	СВ	1	2	2.0	2	0
47t	*Green	SF	СВ	1	20	20.0	20	0
47t	Griffin	MIN	СВ	1	28	28.0	28	0
47t	Hankins	SEA	DT	1	0	0.0	0	0
47t	Harris	NO	DB	1	7	7.0	7	0
47t	Hewitt	HOU	LB	1	45	45.0	45	0
47t	*Hicks	KC	SAF	1	0	0.0	0	0
47t	Hobbs	LV	СВ	1	35	35.0	35	0
47t	Horn	CAR	СВ	1	0	0.0	0	0
47t	Howden	NO	SAF	1	-5	-5.0	-5	0
47t	Hubbard	CIN	DE	1	0	0.0	0	0
47t	Izien	TB	DB	1	17	17.0	17	0
47t	M. Jackson	CAR	СВ	1	17	1.0	1	0
47t	Jean-Charles	NO	СВ	1	0	0.0	0	0
47t	Jewell	CAR	ILB	1	0	0.0	0	0
47t	Jobe	SEA	СВ	1	33	33.0	33	0
47t	J. Johnson	LAR	SS	1	0	0.0	0	0
47t	B. Jones	DEN	SAF	1	37	37.0	37	0
47t	Jones	LV	CB	1	29	29.0	29t	1
47t	*J. Jones	JAX	СВ	1	0	0.0	0	0
47t	M. Jones	NE	СВ	1	35	35.0	35	0
47t	Jordan	NO	DE	1	0	0.0	0	0
47t	Kazee	PIT	SS		5	5.0		
47t 47t	Kazee	DAL	MLB	1	8		5	0
				1		8.0	8	
47t	Kohou	MIA	CB	1	2	2.0	2	0
47t	McMillian	DEN	CB	1	0	0.0	0	0
47t	Metellus Moore	MIN	SAF CB	1	12 12	12.0 12.0	12 12	0
47t								

Week 11: Through Sunday, November 17, 2024

©2000-2024 Elias Sports Bureau, Inc. All Rights Reserved.

#### **NFL INTERCEPTION LEADERS**

RANK	PLAYER	TEAM	POS	INT	YARDS	AVG	LONG	TD
47t	*Muasau	NYG	LB	1	1	1.0	1	0
47t	Murphy-Bunting	ARI	СВ	1	0	0.0	0	0
47t	Murray	HOU	SS	1	0	0.0	0	0
47t	*Mustapha	SF	SAF	1	1	1.0	1	0
47t	Nowaske	DET	LB	1	8	8.0	8	0
47t	Ogbah	MIA	OLB	1	0	0.0	0	0
47t	Oluokun	JAX	LB	1	0	0.0	0	0
47t	Oruwariye	DAL	СВ	1	0	0.0	0	0
47t	Owusu-Koramoah	CLE	LB	1	0	0.0	0	0
47t	Peppers	NE	FS	1	0	0.0	0	0
47t	Phillips	ATL	СВ	1	45	45.0	45	0
47t	Pitre	HOU	SAF	1	10	10.0	10	0
47t	Porter	PIT	СВ	1	16	16.0	16	0
47t	Pratt	CIN	LB	1	24	24.0	24	0
47t	Reid	KC	SS	1	8	8.0	8	0
47t	*Roland-Wallace	KC	СВ	1	0	0.0	0	0
47t	Rozeboom	LAR	LB	1	16	16.0	16	0
47t	*Sainristil	WAS	СВ	1	38	38.0	38	0
47t	Saunders	NO	DT	1	37	37.0	37	0
47t	Savage	JAX	DB	1	16	16.0	16	0
47t	Sieler	MIA	DE	1	0	0.0	0	0
47t	Simmons	ATL	FS	1	0	0.0	0	0
47t	Singleton	DEN	LB	1	21	21.0	21	0
47t	Smith	BAL	ILB	1	0	0.0	0	0
47t	Smith	СНІ	СВ	1	23	23.0	23	0
47t	*Smith	ТВ	DB	1	0	0.0	0	0
47t	E. Speed	IND	LB	1	12	12.0	12	0
47t	Spillane	LV	LB	1	0	0.0	0	0
47t	Stevenson	CHI	СВ	1	43	43.0	43t	1
47t	*Still	LAC	DB	1	1	1.0	1	0
47t	Stingley	HOU	СВ	1	0	0.0	0	0
47t	Stone	CIN	SAF	1	49	49.0	49	0
47t	Tart	LAC	DT	1	4	4.0	4	0
47t	Tavai	NE	OLB	1	0	0.0	0	0
47t	Taylor-Britt	CIN	СВ	1	0	0.0	0	0
47t	To'oTo'o	HOU	LB	1	0	0.0	0	0
47t	Trice	PIT	СВ	1	0	0.0	0	0
47t	Walker	MIA	MLB	1	5	5.0	5	0
47t	Ward	CLE	СВ	1	0	0.0	0	0
47t	Ward	HOU	SAF	1	2	2.0	2	0
47t	A. Washington	BAL	SAF	1	1	1.0	1	0
47t	White	ARI	OLB	1	0	0.0	0	0
47t	*Williams	GB	SAF	1	1	1.0	1	0
47t	G. Williams	ARI	СВ	1	0	0.0	0	0
47t	Wilson	DAL	DB	1	0	0.0	0	0
47t	Er. Wilson	GB	LB	1	0	0.0	0	0
47t	Ma. Wilson	ARI	LB	1	0	0.0	0	0
47t	*P. Wilson	PIT	LB	1	0	0.0	0	0
47t	Yiadom	SF	СВ	1	11	11.0	11	0

## **NFL SACK LEADERS**

RANK         PLAYER         TEAM         POS         SACKS           1         Hendrickson         CIN         DE         11.5           2t         Bonitto         DEN         LB         9.0           2t         Lawrence         NYG         DT         9.0           4         Fowler         WAS         LB         8.5           5t         McDonald         NYJ         DE         8.0           5t         Van Ginkel         MIN         OLB         8.0           7t         Anderson         HOU         DE         7.5           7t         Hutchinson         DET         DE         7.5           7t         Hutchinson         DET         DE         7.5           7t         Hutchinson         DET         DE         7.5           7t         Walker         JAX         DE         7.5           7t         Walker         JAX         DE         7.5           7t         Walt         PIT         OLB         7.5           11t         Bosa         SF         DE         7.0           11t         Garrett         CLE         DE         7.0	NFL SA	ACK LEADERS			
2t         Bonitto         DEN         LB         9,0           2t         Lawrence         NYG         DT         9,0           4         Fowler         WAS         LB         8.5           5t         McDonald         NYJ         DE         8.0           5t         Van Ginkel         MIN         OLB         8.0           7t         Anderson         HOU         DE         7.5           7t         Hutchinson         DET         DE         7.5           7t         Walker         JAX         DE         7.5           7t         Walker         JAX         DE         7.5           7t         Walker         JAX         DE         7.5           11t         Bosa         SF         DE         7.0           11t         Garrett         CLE         DE         7.0           11t         Garrett         CLE         DE         7.0           11t         Lones         MIN         LB         7.0           11t         Luv         WAS         LB         7.0           11t         Cuy         BAL         LB         7.0           11t	RANK	PLAYER	TEAM	POS	SACKS
2t         Lawrence         NYG         DT         9.0           4         Fowler         WAS         LB         8.5           5t         McDonald         NYJ         DE         8.0           5t         Van Ginkel         MIN         OLB         8.0           7t         Van Ginkel         MIN         DE         7.5           7t         Hutchinson         DET         DE         7.5           7t         Walker         JAX         DE         7.5           7t         Walter         JAX         DE         7.5           7t         Walter         JAX         DE         7.5           7t         Walter         JAX         DE         7.5           11t <td>1</td> <td>Hendrickson</td> <td>CIN</td> <td>DE</td> <td>11.5</td>	1	Hendrickson	CIN	DE	11.5
4         Fowler         WAS         LB         8.5           5t         McDonald         NYJ         DE         8.0           5t         Van Ginkel         MIN         OLB         8.0           7t         Van Ginkel         MIN         OLB         8.0           7t         Anderson         HOU         DE         7.5           7t         Hutchinson         DET         DE         7.5           7t         Hutchinson         DET         DE         7.5           7t         Walker         JAX         DE         7.5           7t         Walker         JAX         DE         7.5           7t         Walker         JAX         DE         7.5           7t         Walter         JAX         DE         7.5           11t         Carrett         CLE         DE         7.0           11t         Carrett         CLE         DE         7.0 <t< td=""><td>2t</td><td>Bonitto</td><td>DEN</td><td>LB</td><td>9.0</td></t<>	2t	Bonitto	DEN	LB	9.0
5t         McDonald         NYJ         DE         8.0           5t         Van Ginkel         MIN         OLB         8.0           7t         Anderson         HOU         DE         7.5           7t         Hutchinson         DET         DE         7.5           7t         Walker         JAX         DE         7.5           11t         Garrett         CLE         DE         7.0           11t         Garrett         CLE         DE         7.0           11t         Lova         WAS         LB         7.0           11t         Tyan Noy         BAL         LB         7.0           11t<	2t	Lawrence	NYG	DT	9.0
5t         Van Ginkel         MIN         OLB         8.0           7t         Anderson         HOU         DE         7.5           7t         Hutchinson         DET         DE         7.5           7t         Walker         JAX         DE         7.0           11t         Bax         OLB         DE         7.0           11t         Garrett         CLE         DE         7.0           11t         Gereard         MIN         LB         7.0           11t         Lone         MAS         LB         7.0           11t         Lov         WAS         LB         7.0           11t         Tupone         DEN         LB         6.5           12t	4	Fowler	WAS	LB	8.5
7t         Anderson         HOU         DE         7.5           7t         Hutchinson         DET         DE         7.5           7t         Walker         JAX         DE         7.5           7t         Watt         PIT         OLB         7.5           11t         Bosa         SF         DE         7.0           11t         Garrett         CLE         DE         7.0           11t         Garrett         CLE         DE         7.0           11t         Gerenard         MIN         LB         7.0           11t         P. Jones         MIN         LB         7.0           11t         Luv         WAS         LB         7.0           11t         Curohe         BAL         LB         7.0           11t         Tuipulotu         LAC         LB         7.0           11t         Tuipulotu         LAC         LB         7.0           11t         Tuipulotu         LAC         LB         7.0           11t         Van Noy         BAL         MLB         7.0           11t         Van Noy         BAL         LB         6.5	5t	McDonald	NYJ	DE	8.0
7t         Hutchinson         DET         DE         7.5           7t         Walker         JAX         DE         7.5           7t         Watt         PIT         OLB         7.5           11t         Bosa         SF         DE         7.0           11t         Greenard         MIN         LB         7.0           11t         Greenard         MIN         LB         7.0           11t         Dens         MIN         LB         7.0           11t         Luvu         WAS         LB         7.0           11t         Cuv         DE         ABAL         LB         7.0           11t         Van Noy         BAL         MLB         7.0           11t         Van Noy         BAL         MLB         7.0           11t         Van Noy         BAL         MLB         7.0           12t         D. Hall         SEA         LB         6.0	5t	Van Ginkel	MIN	OLB	8.0
7t         Walker         JAX         DE         7.5           7t         Watt         PIT         OLB         7.5           11t         Bosa         SF         DE         7.0           11t         Garrett         CLE         DE         7.0           11t         Greenard         MIN         LB         7.0           11t         P. Jones         MIN         LB         7.0           11t         P. Jones         MIN         LB         7.0           11t         Luvu         WAS         LB         7.0           11t         Luvu         WAS         LB         7.0           11t         Cweeh         BAL         LB         7.0           11t         Van Noy         BAL         MLB         6.5           19t         Crosby         LV         DE         6.5           21t         D. Hall         SEA         LB         6.0           21t	7t	Anderson	HOU	DE	7.5
7t         Watt         PIT         OLB         7.5           11t         Bosa         SF         DE         7.0           11t         Garrett         CLE         DE         7.0           11t         Greenard         MIN         LB         7.0           11t         P. Jones         MIN         LB         7.0           11t         Luvu         WAS         LB         7.0           11t         Luvu         WAS         LB         7.0           11t         Tuipulotu         LAC         LB         7.0           11t         Tuipulotu         LAC         LB         7.0           11t         Van Noy         BAL         MLB         7.0           11t         Van Noy         BAL         MLB         7.0           11t         Van Noy         BAL         MLB         6.5           19t         Crosby         LV         DE         6.5           21t         Burns         NYG         LB         6.0           21t         D. Hall         SEA         LB         6.0           21t         D. Hall         SEA         LB         6.0 <td< td=""><td>7t</td><td>Hutchinson</td><td>DET</td><td>DE</td><td>7.5</td></td<>	7t	Hutchinson	DET	DE	7.5
11t         Bosa         SF         DE         7.0           11t         Garrett         CLE         DE         7.0           11t         Greenard         MIN         LB         7.0           11t         P. Jones         MIN         LB         7.0           11t         Luvu         WAS         LB         7.0           11t         Luvu         WAS         LB         7.0           11t         Dweh         BAL         LB         7.0           11t         Van Noy         BAL         LB         7.0           11t         Van Noy         BAL         MLB         7.0           12t         D. All         SEA         LB         6.0           21t         D. Hall         SEA         LB         6.0           21t         D. Hall         SEA         LB         6.0 <t< td=""><td>7t</td><td>Walker</td><td>JAX</td><td>DE</td><td>7.5</td></t<>	7t	Walker	JAX	DE	7.5
11t         Garrett         CLE         DE         7.0           11t         Greenard         MIN         LB         7.0           11t         P. Jones         MIN         LB         7.0           11t         Luvu         WAS         LB         7.0           11t         Luvu         WAS         LB         7.0           11t         Dweh         BAL         LB         7.0           11t         Tuipulotu         LAC         LB         7.0           11t         Tuipulotu         LAC         LB         7.0           11t         Vun Noy         BAL         MLB         7.0           11t         Vun Noy         BAL         MLB         7.0           19t         Cooper         DEN         LB         6.5           19t         Cooper         DEN         LB         6.5           19t         Crosby         LV         DE         6.5           21t         Burs         NYG         LB         6.0           21t         D. Hall         SEA         LB         6.0           21t         Olari         NYG         LB         6.0           2	7t	Watt	PIT	OLB	7.5
11t         Greenard         MIN         LB         7.0           11t         P. Jones         MIN         LB         7.0           11t         Luvu         WAS         LB         7.0           11t         Luvu         WAS         LB         7.0           11t         Oweh         BAL         LB         7.0           11t         Tuipulotu         LAC         LB         7.0           11t         Van Noy         BAL         MLB         7.0           11t         Van Noy         BAL         MLB         7.0           11t         Van Noy         BAL         MLB         7.0           19t         Cooper         DEN         LB         6.5           19t         Crosby         LV         DE         6.5           21t         Cooper         DEN         LB         6.0           21t         D. Hall         SEA         LB         6.0           21t         D. Hall         SEA         LB         6.0           21t         Ojulari         NYG         LB         6.0           21t         Sweat         PHI         LB         6.0 <td< td=""><td>11t</td><td>Bosa</td><td>SF</td><td>DE</td><td>7.0</td></td<>	11t	Bosa	SF	DE	7.0
11t         Luvu         WAS         LB         7.0           11t         Luvu         WAS         LB         7.0           11t         Oweh         BAL         LB         7.0           11t         Tuipulotu         LAC         LB         7.0           11t         Van Noy         BAL         MLB         7.0           11t         Van Noy         BAL         MLB         7.0           11t         Van Noy         BAL         MLB         7.0           19t         Cooper         DEN         LB         6.5           19t         Cooper         DEN         LB         6.5           19t         Cooper         DEN         LB         6.5           19t         Cooper         DEN         LB         6.0           21t         Burns         NYG         LB         6.0           21t         Burns         NYG         LB         6.0           21t         Oyulari         NYG         LB         6.0           21t         Sweat         PHI         LB         6.0           21t         Quin. Williams         NYJ         NT         6.0 <t< td=""><td>11t</td><td>Garrett</td><td>CLE</td><td>DE</td><td>7.0</td></t<>	11t	Garrett	CLE	DE	7.0
11t         Luvu         WAS         LB         7.0           11t         Oweh         BAL         LB         7.0           11t         Tuipulotu         LAC         LB         7.0           11t         Van Noy         BAL         MLB         7.0           11t         Van Noy         BAL         MLB         7.0           19t         Cooper         DEN         LB         6.5           19t         Cooper         DEN         LB         6.0           21t         Crosby         LV         DE         6.5           21t         Burns         NYG         LB         6.0           21t         Sweat         PHI         LB         6.0           21t         Oyulari         NYG         LB         6.0           21t         Sweat         PHI         LB         6.0           21t         Quin. Williams         NYJ         NT         6.0 <td< td=""><td>11t</td><td>Greenard</td><td>MIN</td><td>LB</td><td>7.0</td></td<>	11t	Greenard	MIN	LB	7.0
11t         Oweh         BAL         LB         7.0           11t         Tuipulotu         LAC         LB         7.0           11t         Van Noy         BAL         MLB         7.0           19t         Cooper         DEN         LB         6.5           19t         Crosby         LV         DE         6.5           21t         Burns         NYG         LB         6.0           21t         Burns         NYG         LB         6.0           21t         D. Hall         SEA         LB         6.0           21t         Ojulari         NYG         LB         6.0           21t         Sweat         PHI         LB         6.0           21t         Sweat         PHI         LB         6.0           21t         Young         LAR         LB         6.0           21t         Young         LAR         LB         6.0           27t         Bresee         NO         DT         5.5           27t         Hunter         HOU         DE         5.5           27t         Rousseau         BUF         DE         5.0           32t	11t	P. Jones	MIN	LB	7.0
11t         Tuipulotu         LAC         LB         7.0           11t         Van Noy         BAL         MLB         7.0           19t         Cooper         DEN         LB         6.5           19t         Crosby         LV         DE         6.5           21t         Burns         NYG         LB         6.0           21t         D. Hall         SEA         LB         6.0           21t         Ojulari         NYG         LB         6.0           21t         Sweat         PHI         LB         6.0           21t         Sweat         PHI         LB         6.0           21t         Young         LAR         LB         6.0           21t         Young         LAR         LB         6.0           27t         Bresee         NO         DT         5.5           27t         Hunter         HOU         DE         5.5           27t         Paye         IND         DE         5.5           27t         Rousseau         BUF         DE         5.5           27t         Z. Smith         CLE-DET         DE         5.0           3	11t	Luvu	WAS	LB	7.0
11t         Van Noy         BAL         MLB         7.0           19t         Cooper         DEN         LB         6.5           19t         Crosby         LV         DE         6.5           21t         Burns         NYG         LB         6.0           21t         D. Hall         SEA         LB         6.0           21t         Ojulari         NYG         LB         6.0           21t         Sweat         PHI         LB         6.0           21t         Sweat         PHI         LB         6.0           21t         Young         LAR         LB         6.0           27t         Paveat         NO         DT         5.5           27t         Bresee         NO         DT         5.5           27t         Paye         IND         DE         5.5           27t         Paye         IND         DE         5.5           27t         Rousseau         BUF         DE         5.5           27t         Rousseau         BUF         DE         5.0           32t         Allen         DE         5.0           32t         Allen	11t	Oweh	BAL	LB	7.0
19t         Cooper         DEN         LB         6.5           19t         Crosby         LV         DE         6.5           21t         Burns         NYG         LB         6.0           21t         D. Hall         SEA         LB         6.0           21t         Ojulari         NYG         LB         6.0           21t         Sweat         PHI         LB         6.0           21t         Sweat         PHI         LB         6.0           21t         Quin. Williams         NYJ         NT         6.0           21t         Young         LAR         LB         6.0           27t         Paseee         NO         DT         5.5           27t         Bresee         NO         DT         5.5           27t         Paye         IND         DE         5.5           27t         Rousseau         BUF         DE         5.5           27t         Rousseau         BUF         DE         5.0           32t         Allen         DEN         DE         5.0           32t         Allen         DE         5.0           32t         Epen	11t	Tuipulotu	LAC	LB	7.0
19t         Crosby         LV         DE         6.5           21t         Burns         NYG         LB         6.0           21t         D. Hall         SEA         LB         6.0           21t         Ojulari         NYG         LB         6.0           21t         Sweat         PHI         LB         6.0           21t         Quin. Williams         NYJ         NT         6.0           21t         Young         LAR         LB         6.0           21t         Parse         NO         DE         5.5           27t         Russe         BUrse         DE         5.5           27t	11t	Van Noy	BAL	MLB	7.0
21t         Burns         NYG         LB         6.0           21t         D. Hall         SEA         LB         6.0           21t         Ojulari         NYG         LB         6.0           21t         Sweat         PHI         LB         6.0           21t         Quin. Williams         NYJ         NT         6.0           21t         Young         LAR         LB         6.0           21t         Young         LAR         DE         5.5           27t         Rousseau         BUF         DE         5.5           27t <td>19t</td> <td>Cooper</td> <td>DEN</td> <td>LB</td> <td>6.5</td>	19t	Cooper	DEN	LB	6.5
21t         D. Hall         SEA         LB         6.0           21t         Ojulari         NYG         LB         6.0           21t         Sweat         PHI         LB         6.0           21t         Quin. Williams         NYJ         NT         6.0           21t         Young         LAR         LB         6.0           27t         Bresee         NO         DT         5.5           27t         Hunter         HOU         DE         5.5           27t         Paye         IND         DE         5.5           27t         Rousseau         BUF         DE         5.5           27t         Rousseau         BUF         DE         5.5           27t         Z. Smith         CLE-DET         DE         5.5           32t         Allen         DEN         DE         5.0           32t         Dupree         LAC         OLB         5.0           32t         Epenesa         BUF         DE         5.0           32t         Franklin-Myers         DEN         DE         5.0           32t         Franklin-Myers         DEN         DE         5.0 </td <td>19t</td> <td>Crosby</td> <td>LV</td> <td>DE</td> <td>6.5</td>	19t	Crosby	LV	DE	6.5
21t         Ojulari         NYG         LB         6.0           21t         Sweat         PHI         LB         6.0           21t         Quin. Williams         NYJ         NT         6.0           21t         Young         LAR         LB         6.0           21t         Penese         NO         DE         5.5           27t         Zound         BUF         DE         5.5           27t         Rousseau         BUF         DE         5.0           32t         Allen         DEN         DE         5.0           32t         Allen         DE         5.0           32t         Epenesa         BUF         DE         5.0           32t         Frankli	21t	Burns	NYG	LB	6.0
21t         Sweat         PHI         LB         6.0           21t         Quin. Williams         NYJ         NT         6.0           21t         Young         LAR         LB         6.0           27t         Bresee         NO         DT         5.5           27t         Bresee         NO         DT         5.5           27t         Hunter         HOU         DE         5.5           27t         Paye         IND         DE         5.5           27t         Rousseau         BUF         DE         5.5           27t         Z. Smith         CLE-DET         DE         5.5           32t         Allen         DEN         DE         5.0           32t         Allen         DEN         DE         5.0           32t         Epenesa         BUF         DE         5.0           32t         Franklin-Myers         DEN         DE         5.0           32t         Franklin-Myers         DEN         DE         5.0           32t         Franklin-Myers         DEN         DE         5.0           32t         Key         TEN         LB         5.0 <td>21t</td> <td>D. Hall</td> <td>SEA</td> <td>LB</td> <td>6.0</td>	21t	D. Hall	SEA	LB	6.0
21t         Quin. Williams         NYJ         NT         6.0           21t         Young         LAR         LB         6.0           27t         Bresee         NO         DT         5.5           27t         Hunter         HOU         DE         5.5           27t         Paye         IND         DE         5.5           27t         Rousseau         BUF         DE         5.5           27t         Z. Smith         CLE-DET         DE         5.5           32t         Allen         DEN         DE         5.0           32t         Allen         DEN         DE         5.0           32t         Epenesa         BUF         DE         5.0           32t         Franklin-Myers         DEN         DE         5.0           32t         Key         TEN         LB <td< td=""><td>21t</td><td>Ojulari</td><td>NYG</td><td>LB</td><td>6.0</td></td<>	21t	Ojulari	NYG	LB	6.0
21t         Young         LAR         LB         6.0           27t         Bresee         NO         DT         5.5           27t         Hunter         HOU         DE         5.5           27t         Paye         IND         DE         5.5           27t         Rousseau         BUF         DE         5.5           27t         Z. Smith         CLE-DET         DE         5.5           32t         Allen         DEN         DE         5.0           32t         Allen         DEN         DE         5.0           32t         Epenesa         BUF         DE         5.0           32t         Franklin-Myers         DEN         DE         5.0           32t         Key         TEN         LB         5.0           32t         Key         TEN         LB         5.0	21t	Sweat	PHI	LB	6.0
27t         Bresee         NO         DT         5.5           27t         Hunter         HOU         DE         5.5           27t         Paye         IND         DE         5.5           27t         Rousseau         BUF         DE         5.5           27t         Z. Smith         CLE-DET         DE         5.5           32t         Allen         DEN         DE         5.0           32t         Dupree         LAC         OLB         5.0           32t         Epenesa         BUF         DE         5.0           32t         Fiske         LAR         DT         5.0           32t         Franklin-Myers         DEN         DE         5.0           32t         Franklin-Myers         DEN         DE         5.0           32t         Ca. Heyward         PIT         DT         5.0           32t         Key         TEN         LB         5.0           32t         Key         TEN         LB         5.0           32t         Key         TEN         LB         5.0           32t         Madubuike         BAL         DT         5.0	21t	Quin. Williams	NYJ	NT	6.0
27t         Hunter         HOU         DE         5.5           27t         Paye         IND         DE         5.5           27t         Rousseau         BUF         DE         5.5           27t         Z. Smith         CLE-DET         DE         5.5           32t         Allen         DEN         DE         5.0           32t         Dupree         LAC         OLB         5.0           32t         Epenesa         BUF         DE         5.0           32t         Franklin-Myers         DEN         DE         5.0           32t         Franklin-Myers         DEN         DE         5.0           32t         Ca. Heyward         PIT         DT         5.0           32t         Hines-Allen         JAX         DE         5.0           32t         Key         TEN         LB         5.0           32t         Landry         TEN         LB         5.0           32t         Madubuike         BAL         DT         5.0           32t         Vea         TB         DT         5.0           32t         Vea         TB         DT         5.0	21t	Young	LAR	LB	6.0
27t         Paye         IND         DE         5.5           27t         Rousseau         BUF         DE         5.5           27t         Z. Smith         CLE-DET         DE         5.5           32t         Allen         DEN         DE         5.0           32t         Dupree         LAC         OLB         5.0           32t         Epenesa         BUF         DE         5.0           32t         Franklin-Myers         DEN         DE         5.0           32t         Franklin-Myers         DEN         DE         5.0           32t         Ca. Heyward         PIT         DT         5.0           32t         Hines-Allen         JAX         DE         5.0           32t         Key         TEN         LB         5.0           32t         Landry         TEN         LB         5.0           32t         Madubuike         BAL         DT         5.0           32t         Vea         TB         DT         5.0           32t         Vea         TB         DT         5.0           32t         White         NE         DE         5.0      <	27t	Bresee	NO	DT	5.5
27t         Rousseau         BUF         DE         5.5           27t         Z. Smith         CLE-DET         DE         5.5           32t         Allen         DEN         DE         5.0           32t         Dupree         LAC         OLB         5.0           32t         Epenesa         BUF         DE         5.0           32t         Franklin-Myers         DEN         DE         5.0           32t         Franklin-Myers         DEN         DE         5.0           32t         Ca. Heyward         PIT         DT         5.0           32t         Hines-Allen         JAX         DE         5.0           32t         Key         TEN         LB         5.0           32t         Landry         TEN         LB         5.0           32t         Madubuike         BAL         DT         5.0           32t         Vea         TB         DT         5.0           32t         Vea         TB         DT         5.0           32t         White         NE         DE         5.0           32t         Wise         NE         DE         5.0 <t< td=""><td>27t</td><td>Hunter</td><td>HOU</td><td>DE</td><td>5.5</td></t<>	27t	Hunter	HOU	DE	5.5
27t         Z. Smith         CLE-DET         DE         5.5           32t         Allen         DEN         DE         5.0           32t         Dupree         LAC         OLB         5.0           32t         Epenesa         BUF         DE         5.0           32t         Franklin-Myers         DEN         DE         5.0           32t         Franklin-Myers         DEN         DE         5.0           32t         Ca. Heyward         PIT         DT         5.0           32t         Hines-Allen         JAX         DE         5.0           32t         Key         TEN         LB         5.0           32t         Key         TEN         LB         5.0           32t         Landry         TEN         LB         5.0           32t         Madubuike         BAL         DT         5.0           32t         Vea         TB         DT         5.0           32t         Vea         TB         DT         5.0           32t         White         NE         DE         5.0           32t         Wise         NE         DE         5.0	27t	Paye	IND	DE	5.5
32t         Allen         DEN         DE         5.0           32t         Dupree         LAC         OLB         5.0           32t         Epenesa         BUF         DE         5.0           32t         *Fiske         LAR         DT         5.0           32t         Franklin-Myers         DEN         DE         5.0           32t         Ca. Heyward         PIT         DT         5.0           32t         Hines-Allen         JAX         DE         5.0           32t         Key         TEN         LB         5.0           32t         Key         TEN         LB         5.0           32t         Madubuike         BAL         DT         5.0           32t         Vea         TB         DT         5.0           32t         Vea         TB         DT         5.0           32t         White         NE         DE         5.0           32t         Wise         NE         DE         5.0           46t         Clemons         NYJ         DE         4.5           46t         Floyd         SF         DE         4.5           46t </td <td>27t</td> <td>Rousseau</td> <td>BUF</td> <td>DE</td> <td>5.5</td>	27t	Rousseau	BUF	DE	5.5
32t         Dupree         LAC         OLB         5.0           32t         Epenesa         BUF         DE         5.0           32t         *Fiske         LAR         DT         5.0           32t         Franklin-Myers         DEN         DE         5.0           32t         Ca. Heyward         PIT         DT         5.0           32t         Hines-Allen         JAX         DE         5.0           32t         Key         TEN         LB         5.0           32t         Landry         TEN         LB         5.0           32t         Madubuike         BAL         DT         5.0           32t         Turner         LAR         DT         5.0           32t         Vea         TB         DT         5.0           32t         White         NE         DE         5.0           32t         Wise         NE         DE         5.0           32t         Wise         NE         DE         5.0           46t         Clemons         NYJ         DE         4.5           46t         Floyd         SF         DE         4.5	27t	Z. Smith	CLE-DET	DE	5.5
32t         Epenesa         BUF         DE         5.0           32t         *Fiske         LAR         DT         5.0           32t         Franklin-Myers         DEN         DE         5.0           32t         Ca. Heyward         PIT         DT         5.0           32t         Hines-Allen         JAX         DE         5.0           32t         Key         TEN         LB         5.0           32t         Landry         TEN         LB         5.0           32t         Madubuike         BAL         DT         5.0           32t         Turner         LAR         DT         5.0           32t         Vea         TB         DT         5.0           32t         White         NE         DE         5.0           32t         Wise         NE         DE         5.0           32t         Wise         NE         DE         5.0           46t         Clemons         NYJ         DE         4.5           46t         Floyd         SF         DE         4.5           46t         Granderson         NO         DE         4.5 <t< td=""><td>32t</td><td>Allen</td><td>DEN</td><td>DE</td><td>5.0</td></t<>	32t	Allen	DEN	DE	5.0
32t         *Fiske         LAR         DT         5.0           32t         Franklin-Myers         DEN         DE         5.0           32t         Ca. Heyward         PIT         DT         5.0           32t         Hines-Allen         JAX         DE         5.0           32t         Key         TEN         LB         5.0           32t         Landry         TEN         LB         5.0           32t         Madubuike         BAL         DT         5.0           32t         Turner         LAR         DT         5.0           32t         Vea         TB         DT         5.0           32t         White         NE         DE         5.0           32t         Wise         NE         DE         5.0           46t         Clemons         NYJ         DE         4.5           46t         Floyd         SF         DE         4.5           46t         Granderson         NO         DE         4.5           46t         Mack         LAC         OLB         4.5	32t	Dupree	LAC	OLB	5.0
32t         Franklin-Myers         DEN         DE         5.0           32t         Ca. Heyward         PIT         DT         5.0           32t         Hines-Allen         JAX         DE         5.0           32t         Key         TEN         LB         5.0           32t         Landry         TEN         LB         5.0           32t         Madubuike         BAL         DT         5.0           32t         Turner         LAR         DT         5.0           32t         Vea         TB         DT         5.0           32t         White         NE         DE         5.0           32t         Wise         NE         DE         5.0           46t         Clemons         NYJ         DE         4.5           46t         Floyd         SF         DE         4.5           46t         Granderson         NO         DE         4.5           46t         Mack         LAC         OLB         4.5	32t	Epenesa	BUF	DE	5.0
32t         Ca. Heyward         PIT         DT         5.0           32t         Hines-Allen         JAX         DE         5.0           32t         Key         TEN         LB         5.0           32t         Landry         TEN         LB         5.0           32t         Madubuike         BAL         DT         5.0           32t         Turner         LAR         DT         5.0           32t         Vea         TB         DT         5.0           32t         White         NE         DE         5.0           32t         Wise         NE         DE         5.0           46t         Clemons         NYJ         DE         4.5           46t         Floyd         SF         DE         4.5           46t         Granderson         NO         DE         4.5           46t         Mack         LAC         OLB         4.5	32t	*Fiske	LAR	DT	5.0
32t         Hines-Allen         JAX         DE         5.0           32t         Key         TEN         LB         5.0           32t         Landry         TEN         LB         5.0           32t         Madubuike         BAL         DT         5.0           32t         Turner         LAR         DT         5.0           32t         Vea         TB         DT         5.0           32t         White         NE         DE         5.0           32t         Wise         NE         DE         5.0           46t         Clemons         NYJ         DE         4.5           46t         Floyd         SF         DE         4.5           46t         Granderson         NO         DE         4.5           46t         Mack         LAC         OLB         4.5	32t	Franklin-Myers	DEN	DE	5.0
32t         Key         TEN         LB         5.0           32t         Landry         TEN         LB         5.0           32t         Madubuike         BAL         DT         5.0           32t         Turner         LAR         DT         5.0           32t         Vea         TB         DT         5.0           32t         White         NE         DE         5.0           32t         Wise         NE         DE         5.0           46t         Clemons         NYJ         DE         4.5           46t         Floyd         SF         DE         4.5           46t         Granderson         NO         DE         4.5           46t         Mack         LAC         OLB         4.5	32t	Ca. Heyward	PIT	DT	5.0
32t         Landry         TEN         LB         5.0           32t         Madubuike         BAL         DT         5.0           32t         Turner         LAR         DT         5.0           32t         Vea         TB         DT         5.0           32t         White         NE         DE         5.0           32t         Wise         NE         DE         5.0           46t         Clemons         NYJ         DE         4.5           46t         Floyd         SF         DE         4.5           46t         Granderson         NO         DE         4.5           46t         Mack         LAC         OLB         4.5	32t	Hines-Allen	JAX	DE	5.0
32t         Madubuike         BAL         DT         5.0           32t         Turner         LAR         DT         5.0           32t         Vea         TB         DT         5.0           32t         White         NE         DE         5.0           32t         Wise         NE         DE         5.0           46t         Clemons         NYJ         DE         4.5           46t         Floyd         SF         DE         4.5           46t         Granderson         NO         DE         4.5           46t         Mack         LAC         OLB         4.5	32t	Key	TEN	LB	5.0
32t         Turner         LAR         DT         5.0           32t         Vea         TB         DT         5.0           32t         White         NE         DE         5.0           32t         Wise         NE         DE         5.0           46t         Clemons         NYJ         DE         4.5           46t         Floyd         SF         DE         4.5           46t         Granderson         NO         DE         4.5           46t         Mack         LAC         OLB         4.5	32t	Landry	TEN	LB	5.0
32t         Vea         TB         DT         5.0           32t         White         NE         DE         5.0           32t         Wise         NE         DE         5.0           46t         Clemons         NYJ         DE         4.5           46t         Floyd         SF         DE         4.5           46t         Granderson         NO         DE         4.5           46t         Mack         LAC         OLB         4.5	32t	Madubuike	BAL	DT	5.0
32t         White         NE         DE         5.0           32t         Wise         NE         DE         5.0           46t         Clemons         NYJ         DE         4.5           46t         Floyd         SF         DE         4.5           46t         Granderson         NO         DE         4.5           46t         Mack         LAC         OLB         4.5	32t	Turner	LAR	DT	5.0
32t         Wise         NE         DE         5.0           46t         Clemons         NYJ         DE         4.5           46t         Floyd         SF         DE         4.5           46t         Granderson         NO         DE         4.5           46t         Mack         LAC         OLB         4.5	32t	Vea	ТВ	DT	5.0
46t         Clemons         NYJ         DE         4.5           46t         Floyd         SF         DE         4.5           46t         Granderson         NO         DE         4.5           46t         Mack         LAC         OLB         4.5	32t	White	NE	DE	5.0
46t         Floyd         SF         DE         4.5           46t         Granderson         NO         DE         4.5           46t         Mack         LAC         OLB         4.5	32t	Wise	NE	DE	5.0
46t         Granderson         NO         DE         4.5           46t         Mack         LAC         OLB         4.5	46t	Clemons	NYJ	DE	4.5
46t Mack LAC OLB 4.5	46t	Floyd	SF	DE	4.5
	46t	Granderson	NO	DE	4.5
46t *Verse LAR LB 4.5	46t	Mack	LAC	OLB	4.5
	46t	*Verse	LAR	LB	4.5

#### **NFL LEADERS IN FUMBLE RECOVERIES**

RANK	PLAYER	TEAM	POS	TOTAL	OWN TEAM	OPP TEAM
1	Mayfield	ТВ	QB	5	5	0
2t	L. Jackson	BAL	QB	4	4	0
2t	Richardson	IND	QB	4	4	0
2t	G. Smith	SEA	QB	4	4	0
5t	Fields	PIT	QB	3	3	0
5t	Mason	SF	RB	3	3	0
5t	Robinson	ATL	RB	3	3	0
5t	Rodgers	NYJ	QB	3	3	0
5t	Stafford	LAR	QB	3	3	0
5t	Stevenson	NE	RB	3	3	0
5t	Walker	SEA	RB	3	3	0
12t	Bitonio	CLE	OG	2	2	0
12t	Brissett	NE	QB	2	2	0
12t	Burrow	CIN	QB	2	2	0
12t	Byard	CHI	FS	2	0	2
12t	Carr	NO	QB	2	2	0
12t	Chinn	WAS	SAF	2	0	2
12t	Collins	SF	DT	2	0	2
12t	Conklin	NYJ	TE	2	2	0
12t	Dalton	CAR	QB	2	2	0
12t	Davis	DET	СВ	2	0	2
12t	D. Elliott	PIT	DB	2	0	2
12t	*Fiske	LAR	DT	2	0	2
12t	Gay	NO	LB	2	0	2
12t	Goff	DET	QB	2	2	0
12t	Gordon	CHI	СВ	2	0	2
12t	Herbert	LAC	QB	2	2	0
12t	Hicks	CHI	SAF	2	0	2
12t	*Jackson	TEN	WR	2	2	0
12t	Jenkins	CHI	OT	2	2	0
12t	Jewell	CAR	ILB	2	0	2
12t	M. Jones	NE	СВ	2	1	1
12t	Lammons	IND	DB	2	0	2
		GB	QB	2	2	
12t	Love					2
12t	Luvu	WAS	LB TE	2	0 2	
12t	McBride	ARI				0
12t	Melton	GB	WR	2	1 2	0
12t	K. Murray	ARI	QB			
12t	*Nix	DEN	QB	2	2	0
12t	Okereke	NYG	ILB	2	0	2
12t	Otton	TB	TE	2	2	0
12t	Pratt	CIN	LB	2	0	2
12t	Prescott	DAL	QB	2	2	0
12t	Rudolph	TEN	QB	2	2	0
12t	Simmons	TEN	DT	2	0	2
12t	Tolbert	DAL	WR	2	2	0
12t	Tuttle	CAR	DT	2	0	2
12t	Warren	PIT	RB	2	2	0
12t	Watt	PIT	OLB	2	0	2
12t	Williams	BUF	LB	2	0	2
12t	Quin. Williams	NYJ	OLB	2	0	2
12t	Wilson	CIN	LB	2	0	2
12t	Wyatt	GB	DT	2	0	2
12t	Yiadom	SF	СВ	2	1	1
12t	Zaccheaus	WAS	WR	2	2	0

Week 11: Through Sunday, November 17, 2024 ©2000-2024 Elias Sports Bureau, Inc. All Rights Reserved.

#### NFL LEADERS IN RECOVERIES OF FUMBLES BY OWN TEAM

RANK	PLAYER	TEAM	POS	REC	YARDS	AVG	LONG	TD
1	Mayfield	ТВ	QB	5	0	0.0	Ot	0
2t	L. Jackson	BAL	QB	4	-7	-1.8	Ot	0
2t	Richardson	IND	QB	4	0	0.0	Ot	0
2t	G. Smith	SEA	QB	4	0	0.0	Ot	0
5t	Fields	PIT	QB	3	0	0.0	Ot	0
5t	Mason	SF	RB	3	-2	-0.7	Ot	0
5t	Robinson	ATL	RB	3	0	0.0	Ot	0
5t	Rodgers	NYJ	QB	3	0	0.0	Ot	0
5t	Stafford	LAR	QB	3	0	0.0	Ot	0
5t	Stevenson	NE	RB	3	0	0.0	Ot	0
5t	Walker	SEA	RB	3	-3	-1.0	Ot	0
12t	Bitonio	CLE	OG	2	0	0.0	Ot	0
12t	Brissett	NE	QB	2	0	0.0	Ot	0
12t	Burrow	CIN	QB	2	0	0.0	Ot	0
12t	Carr	NO	QB	2	0	0.0	Ot	0
12t	Conklin	NYJ	TE	2	-3	-1.5	Ot	0
12t	Dalton	CAR	QB	2	0	0.0	Ot	0
12t	Goff	DET	QB	2	0	0.0	Ot	0
12t	Herbert	LAC	QB	2	0	0.0	Ot	0
12t	*Jackson	TEN	WR	2	0	0.0	Ot	0
12t	Jenkins	CHI	ОТ	2	0	0.0	Ot	0
12t	Love	GB	QB	2	0	0.0	Ot	0
12t	McBride	ARI	TE	2	0	0.0	Ot	1
12t	K. Murray	ARI	QB	2	0	0.0	Ot	0
12t	*Nix	DEN	QB	2	0	0.0	Ot	0
12t	Otton	ТВ	TE	2	0	0.0	Ot	0
12t	Prescott	DAL	QB	2	0	0.0	Ot	0
12t	Rudolph	TEN	QB	2	0	0.0	Ot	0
12t	Tolbert	DAL	WR	2	0	0.0	Ot	0
12t	Warren	PIT	RB	2	0	0.0	Ot	0
12t	Zaccheaus	WAS	WR	2	0	0.0	Ot	0

#### NFL LEADERS IN RECOVERIES OF FUMBLES BY OPPOSING TEAM

RANK	PLAYER	TEAM	POS	REC	YARDS	AVG	LONG	TD	
1t	Byard	CHI	FS	2	0	0.0	Ot	0	
1t	Chinn	WAS	SAF	2	0	0.0	Ot	0	
1t	Collins	SF	DT	2	0	0.0	Ot	0	
1t	Davis	DET	СВ	2	49	24.5	49	0	
1t	D. Elliott	PIT	DB	2	10	5.0	10	0	
1t	*Fiske	LAR	DT	2	8	4.0	8	0	
1t	Gay	NO	LB	2	4	2.0	4	0	
1t	Gordon	CHI	СВ	0.0	Ot	0			
1t	Hicks	CHI	SAF	28	14.0	19	0		
1t	Jewell	CAR	ILB	2	0	0.0	Ot	0	
1t	Lammons	IND	DB	2	3	1.5	3	0	
1t	Luvu	WAS	LB	2	5	2.5	5	0	
1t	Okereke	NYG	ILB	2	1	0.5	1	0	
1t	Pratt	CIN	LB	2	9	4.5	9	0	
1t	Simmons	TEN	DT	2	0	0.0	Ot	0	
1t	Tuttle	CAR	DT	2	0	0.0	Ot	0	
1t	Watt	PIT	OLB	2	0	0.0	Ot	0	
1t	Williams	BUF	LB	2	0	0.0	Ot	0	
1t	Quin. Williams	NYJ	OLB	2	15	7.5	15	0	
1t	Wilson	CIN	LB	2	10	5.0	10	0	
1t	Wyatt	GB	DT	2	0	0.0	Ot	0	

NFI	OFFEN	ISIVE	<b>RANKS</b>

BAL	BUF	CIN	CLE	DEN	HOU	IND	JAX	KC	LAC	LV	MIA	NE	NYJ	PIT	TEN		ARI	ATL	CAR	CHI	DAL	DET	GB	LAR	MIN	NO	NYG	PHI	SEA	SF	ТВ	WAS
1	13	9	27	23	15	20	28	16	18	30	21	31	26	19	25	TotYd/G	12	7	32	29	22	3	4	17	14	11	24	5	10	2	8	6
1	10	11	32	20	21	16	18	19	15	29	22	30	23	24	27	TotYd/P	5	7	26	31	25	3	4	17	14	12	28	9	13	2	8	6
2	15	27	29	20	14	16	25	23	12	32	11	21	30	8	18	RusYd/G	5	17	24	22	31	3	4	26	19	9	13	1	28	7	10	6
1	18	25	28	17	19	13	11	29	20	32	21	15	24	26	16	RusAvg	2	12	10	22	31	8	6	30	27	9	14	3	23	4	5	7
3	12	1	20	25	15	21	27	11	19	17	23t	32	18	28	29	PasYd/G	23t	5	31	30	10	6	8	7	13	16	26	22	2	4	9	14
1	5	12	32	23	21	17	20	18	11	26	22	30	24	19	27	PasAvg	9	8	28	31	25	2	3	14	7	13	29	10	16	4	15	6
2	7	4	18	10	11	29	22	27	1	25	9	16	12	5	32	%PasInt	6	19	31	8	23	26	30	14t	28	17	14t	13	24	20	21	3
3	1	8	31	4	28	17t	17t	9	24	23	20	27	11	26	29	Sac/PasP	5	10	6	32	14	13	2	7	25	12	22	30	21	15	16	19
1	9	10	29	26	16	24	31	6	28	25	17	30	27	19	23	1D/G	14	15	32	22	20	2	13	11t	11t	21	18	7	8	4	3	5
3	10	5	32	20	16	21	30	1	15	24	9	26	12	17	28	3D Eff	7	18	29	31	25	6	22	27	13	14	19	11	23	4	2	8
17t	1t	12	16	15	5	14	22t	3	7t	27t	31t	6	30	21	29	4D Eff	27t	4	31t	11	26	7t	22t	17t	7t	20	13	7t	22t	25	17t	1t
13	8	30	17	6	25	10	3	11	7	27	16	2	20	12	24	PR Avg	9	19	21	18	1	4	28	23	31	5	32	15	29	26	22	14
26	16	13	31	11	6	5	19	25	8	14	12	28	21	32	18	KR Avg	7	22	27	10	2	1	15	24	29	17	23	20	3	30	9	4
22	19	6	4	24	25	9	2	7	16	1	28	5	13	21	14	<b>GPunAvg</b>	12	15	26	18	8	3	17	31	27	29	23	11	10	32	30	20
15	19	4	9	17	7	6	1	21	12	3	27	22	18	8	32	NPunAvg	10	28	20	25	13	2	5	29	24	26	23	11	16	31	30	14
2	3	6	31	20	16	19	24	11	18	25	27	30	26	14	28	Pts/G	13	17	29	23	22	1	8t	21	10	12	32	7	15	8t	5	4
29	16t	30	31	16t	20	16t	6	12t	10	12t	21	16t	32	2	7	FG%	4	28	8	22t	9	1	26	25	11	3	24	27	22t	15	5	14

#### **NFL DEFENSIVE RANKS**

THE DELETION ENGINEERS																																
BAL	BUF	CIN	CLE	DEN	HOU	IND	JAX	KC	LAC	LV	MIA	NE	NYJ	PIT	TEN		ARI	ATL	CAR	CHI	DAL	DET	GB	LAR	MIN	NO	NYG	PHI	SEA	SF	ТВ	WAS
26	16	24	19	4	3	28	32	5	11	15	9	20	7	8	2	TotYd/G	21	25	29	14	27	13	12	23	10	31	17	1	22	6	30	18
19	15	16	27	1	5	23	32	7	9	12	11	21	4	10	3	TotYd/P	18	22	28	24	29	13	14	25	6	31	26	2	17	8	30	20
2	13	21	24	6	11	28	26	3	10	15	9	20	22	4	12	RusYd/G	19	17	32	23	31	5	14	18	1	25	29	7	27	8	16	30
1	29	13	27	4	21	19	12	3	24	16	14	17	7	5	6	RusAvg	20	18	22	26	23	11	15	10	2	31	32	8	25	9	28	30
32	14	23	17	7	3	26	31	18	12	11	10	20	4	19	1	PasYd/G	21	25	24	9	15	27	13	22	28	29	5	2	16	8	30	6
27	8	21	24	3	2	26	32	16	5	14	13	25	6	12	4	PasAvg	19	22	30	20	31	10	17	29	9	28	11	1	15	7	23	18
22	4	21	30	13	2	12	26	19	11	23	17	28	31	7	29	%PasInt	24	18	20	9	16	3	8	6	1	10	32	14	15	5	27	25
14	19	30	6	3	9	23	28	27	4	26	29	17	2	20	21	Sac/PasP	18	32	31	12	8	24	15	10	7	25	1	11	22	13	16	5
27	16	29	5t	11t	2	25	32	10	5t	17	13	19	14	3	9	1D/G	28	26	31	4	21	15	18	22	5t	24	5t	1	23	11t	30	20
28	20	27	5	15	12	23	29	21	2	22	10	19	17	9	3	3D Eff	31	30	32	4	11	1	13	16	7	14	6	8	18	25	24	26
5	4	21	24	10t	28t	17	22	9	19	28t	26	2	31	14	28t	4D Eff	13	7t	7t	10t	25	6	20	32	1	3	23	18	10t	15	27	16
6	13	11	30	10	2	19	16	22	17	24	23	28	14	1	32	PR Avg	21	27	15	25	26	4	5	12	7	9	20	3	18	31	29	8
15	29	12	21	6	13	23	26	24	20	5	3	11	2	17	32	KR Avg	31	16	7	22	10	30	14	28	4	8	25	19	1	27	18	9
17	26	32	22	20	31	8	14	21	24	15	25	2	9	28	12	<b>GPunAvg</b>	18	1	7	16	10	27	30	13	19	4	23	6	5	29	3	11
24	12	32	7	14	31	9	11	20	28	15	16	1	13	17	10	NPunAvg	21	3	6	23	8	4	27	22	25	2	30	18	19	29	5	26
23	9	28	24	3	18	19	30	8	1	29	14	17	11t	2	26	Pts/G	11t	25	32	7	31	5	10	22	4	20	15t	6	21	15t	27	13
13t	22	11	2	28	31t	9	18t	7	1	24	15t	8	13t	5	27	FG%	30	31t	23	20t	26	17	20t	29	3	6	18t	15t	12	25	4	10
8	2	17	27	10	18	20	31	9	4	30	24	25	23	6	29	PPG Diff	13	22	32	15	28	1	11	21	5	16	26	3	19	12	14	7
3	13	19	28	10	6	29	32	7	15	25	14	30	20	11	12	Yd/G Diff	18	16	31	24	27	4	5	21	9	26	22	1	17	2	23	8



# TENNESSEE TITANS LEGISLATURA ET LEG

#### AMY ADAMS STRUNK

THE DEAL BEHIND THE DOME: AMY ADAMS STRUNK AND HER STADIUM-WINNING DRIVE

BY JULIA MASTERS NASHVILLE BUSINESS JOURNAL AUGUST 24, 2023

According to those who know her, Amy Adams Strunk takes a smallbusiness leader's approach to her role as controlling owner of the Tennessee Titans. She asks questions, identifies strong leaders and loves hanging out with fans enjoying a hot dog at a tailgate.

Since becoming controlling owner in 2015, her leadership style has seen six winning seasons, an AFC Championship appearance and contributed to Nashville playing host to the 2019 NFL Draft. In what may be the biggest accomplishment of her tenure, state and city leaders, after protracted debate, this year approved a \$2.1 billion domed stadium for the team, which is expected to be completed in 2027.

Set to anchor Nashville's reimagined East Bank, the stadium is poised to become one of Music City's most transformative projects — prospects that are as concerning to some residents as they are exciting to others.

Adams Strunk made few public remarks throughout the approval process, allowing Titans president and CEO Burke Nihill to be the primary face of the project. Now, she shares her behind the scenes view of the deal in an email interview with the Business Journal. The following has been edited for length and clarity.

When the deal got approved, what was that feeling like, and where were you? Who was the first person you called? I was with my family, and Burke was keeping me updated throughout the evening. My first feeling when the stadium was approved was overwhelming gratitude. We moved here in the

mid-1990s, and we're so humbled by the support this city and state has showed our team since day one. It's such a great feeling to know the Titans will be a part of this incredible community for another generation.

What excites you the most about bringing this deal to Nashville and Titans fans? What does it mean to the city? I'm thrilled that Titans fans will have a new home with the great fan experience they deserve. I'm also excited to see the biggest events world pass through in the Nashville's new stadium. But it has always been hard for me to think about this project without being most excited about what it means for Nashville as a whole. We've been a part of the conversations about the future of the East Bank for the past several years. While it won't be without its challenges, I've always supported the city's vision to transform the stadium property into something truly special for the city. Having seen the planning work, I truly believe the East Bank will be a celebrated area of Nashville for generations to come. To think the city's beautiful stadium building will be a part of that neighborhood ... it's all so exciting.

How will you evaluate the success of the new stadium? How should the public evaluate its success? There will be things we will track that I'm excited to see, like the success of our events and how many new jobs and opportunities the stadium will bring. But I'm also the kind of person who likes to go directly to the fans and hear what they think. I like visiting with them before our events and listening to their real, direct feedback. We've engaged a lot with fans during this process and are continuing to do that now, and their feedback has been really helpful in shaping our vision for the new stadium.

What do you hope the East Bank looks like in five years? The future of the East Bank makes me so excited for Nashville. I love that we'll have large, beautiful parks, especially on the riverfront. I love the idea that the former stadium site

will be used for transportation. From everything I've seen, I think the East Bank will be a place where everyone in Nashville will want to spend time. We've said before that we want the area around the stadium to feel like a neighborhood with a stadium in it, and not a stadium with a neighborhood built around it, and we look forward to being partners in that vision.

Initial renderings for a proposed Tennessee Titans stadium show outdoor terraces.

What was the most important thing to you during this process? The most important thing to me during the process was finding a long-term answer, and not dedicate resources to a short-term one that we'd just have to address again in a few years.

Was there something you did compromise on? All of the groups involved — the mayor's office, the state of Tennessee and so many others — were such great partners through this whole process. Negotiating a 30-year agreement takes a lot of time, and there was compromise during negotiation from everyone. I'm so glad we landed on a solution that resulted in a winfor all involved.

How do you see your job differently now? Did the process reveal anything or teach you anything new about the Titans' business? I'm focused on helping our football team and organization perform at our best, and that will never change. That's the great thing about our mission statement, "Win, Serve, Entertain," because it's our North Star regardless of what's right in front of us at the time. Stadium construction is new to most of us in the organization, but we have a great team of people with a lot of experience working to make sure we get it right.

What lesson from your dad [Bud Adams, the team's late founder] stuck with you throughout this process? My dad loved this city, and I thought about him often throughout this process. I know he would be proud to know the team he

founded so many years ago will be a part of this community for decades to come. I want to honor his legacy and make this city proud.

What does it mean to you to be a female owner in the NFL, and how have you navigated that space? I talk with other female owners about how it would be amazing one day to have two female NFL owners playing against each other in the Super Bowl. At the end of the day, it's the same for any team owner, male or female — we just want to beat each other. It's important to me to support other women who are interested in getting involved in the NFL. We started the Amy Adams Strunk Women in Football internship a few years back, which is a program aimed at recruiting more women in sports operations roles. Our first two interns were so outstanding that we extended their time with us, then we eventually hired Mical Johnson fulltime as a scouting assistant. We've also grown girls flag football here in several counties around Middle Tennessee, and this year the athletes from [Metro Nashville Public Schools] participated in a panel where they got to talk directly with some of our female leaders about different career paths in sports. We have nine women in vice president roles in our organization across a variety of departments, and I'm very proud of our progress in that area.

At what point did you feel the most confident in the deal? When were you most worried? Getting to a final agreement was a long, diligent process, but it needed to be to make sure we came to the right solution. We certainly encountered challenges along the way, but everyone involved recognized that old deal didn't make sense anymore and that we needed a new, long-term deal that made sense for all parties.

If you encounter a skeptic of the stadium, what is your message to them? I'm looking forward to making them proud of how we serve this community over the next 30 years and beyond. Again, this has always been bigger than just building a stadium. The new agreement secures our home in

Nashville for the next several decades, and we take that commitment very seriously. We understand we have a platform here, and we're going to use it to make our community a better place and we're all partners in that.

#### THE STORY BEHIND THE TITANS UNVEILING OILERS THROWBACK UNIFORMS

#### BY JIM WYATT TENNESSEETITANS.COM JULY 23, 2023

NASHVILLE – "Oilers history is Titans history."

Those are the words of Titans controlling owner Amy Adams Strunk from a year ago, when the organization was exploring the possibility of wearing Oilers throwback uniforms, with the classic oil derrick logo on the helmets.

The possibility has turned into reality, and now fans of the organization can see them for themselves.

The Titans will wear the same uniforms the Houston Oilers wore for nearly two decades in Houston, until 1998, when the franchise also wore them as the Tennessee Oilers. The uniforms represent the longest span of Oilers uniforms in franchise history, and arguably the most beloved uniform.

The uniforms will pay homage to the Luv Ya' Blue era.

"It allows us to honor as many players as we can, because it covers so much time," said Surf Melendez, Vice President and Executive Creative Director for the Titans. "It also represented our transition to Tennessee, because we wore these uniforms in Tennessee as well."

The Titans will wear the uniforms in two games this fall, both at home. The organization inquired about wearing them for a road game in Miami as well, but it doesn't appear that will come to fruition.

The light blue Oilers throwbacks will replace the light blue "Titans" jerseys as the third jersey, joining the navy and the white uniforms.

Amy Adams Strunk said last year the team wanted to continue paying homage to the franchise's history. The organization has honored Houston Oilers players at alumni events in years past, and a number of Oilers are in the franchise's Ring of Honor.

The Oilers left Houston for Tennessee after the 1996 season and played a year in Memphis, in 1997, before playing in Nashville at Vanderbilt Stadium in 1998. The Tennessee Oilers became the Tennessee Titans in time for the 1999 season.

"Oilers history is Titans history," Strunk said last year. "We know our fans feel passionately about showcasing that legacy on game day, and we're actively working on making throwback jerseys possible in the near future. Stay tuned!"

Those who stay tuned will see this:

- -"Columbia Blue" jerseys with red around white on the numbers, and names on the back, with a red, white and light blue band on the sleeves.
- -White helmets, with the famed oil derrick, with red facemasks and red stripes outside of a thicker light blue stripe on the top.
- -White pants, or britches, with red stripes on each side of a thicker light blue stripe down the side.
- -Red and white stripes on light blue and white socks.

The words 'Luv Ya Blue" will be on the back neckline of the jerseys.

Players will have the option of wearing red sleeves, red gloves, and red cleats to add to the look.

Current Titans Derrick Henry, safety Kevin Byard, defensive lineman Jeffery Simmons and quarterback Ryan Tannehill have already worn them – they took part in a photo shoot earlier this offseason.

"They loved them," Melendez said of the current Titans. "They really loved them."

Former Oilers have also seen them – Warren Moon, Robert Brazile and Elvin Bethea were given a sneak peek when they were in Nashville for an alumni event last year.

"They loooooved them, and it took them back," Melendez said of the former Oilers. "The guys who wore the uniform, it took them back. And they were able to speak to the significance of wearing that uniform. This was an original AFL team, so there's a rich tradition there and now people are going to see this, and they are going to be reminded of this rich history."

Melendez knows fans are excited. The team has had Oilers merchandise available for two seasons and there has been an increased demand over the years.

Oilers jerseys are now on sale, and new merchandise will be available in the team store at Nissan Stadium.

"Amy is passionate about this, and we are lucky," Melendez said. "She loves Nashville, she loves Houston, and she loves those people. She lived it, and she's passionate about the Oilers history."

'EVERY DETAIL MATTERS': HOW AMY ADAMS STRUNK REINVENTED THE TENNESSEE TITANS

## BY DENNIS FERRIER FOX 17 FEBRUARY 1, 2022

NASHVILLE, Tenn. (WZTV) — When we think of what makes a pro football team great, we always talk about star players and coaches. But when it comes to the Tennessee Titans and their remarkable six-year streak of excellence, you have to leave the field to understand what has happened here.

It's 2015. The Tennessee Titans are the worst team in football. Their organization is small and, let's be nice here, not admired.

In walks Amy Adams Strunk—a woman with no experience in the NFL. The daughter of an eccentric billionaire. What are the chances she would be anything but more of the same old, same old?

"She took the first six months that she was in charge and just stayed in the back," said Titans announcer Mike Keith. "She wouldn't do interviews. She didn't get out in front with anything. She wanted to learn as much as she possibly could."

When she was ready, it was nothing short of a reinvention of the entire organization.

"Strip it down, challenge everything we value that just overhauled the culture both on the football team and on the business side of the organization," said Titans president Burke Nihill.

Nihill was one of her outside-of-thebox hires. A lawyer in retail and tech with no NFL background.

"I do think that professional sports lends itself to a wash, rinse, repeat cycle," said Nihill. "Every season you can kind of do the same things for a while and get away with it. And her mentality is 'Let's act like a start up, let's challenge everything, let's expect our best in every category of the business."

Although he won't take credit, Nihill was the one who decided to let Waverly High School play at Nissan Stadium after devastated floods gripped the community. That was a decision beyond inconvenient—a bold, impulsive act of service.

"When do we do it, it's the weekend after the first game," Keith said. "We played the home opener, we are going to Seattle the next weekend so everybody is going to travel. You've got the home opener and then you are going to the west coast and the organization does this on that Thursday night, Waverly is playing at Nissan stadium and we are going to make it happen. And I don't know anybody in the organization that just didn't pitch it. It was just one of the proudest moments that I've ever had of this entire organization."

Keep in mind this would have been unthinkable in the old days, you would have been laughed right out of the meeting.

"The service piece is really what has increasingly defined the people who work in this organization," said Nihill. "It's our heartbeat. It may sound cheesy, but the people who have come to our doors for whatever reason, it matters to them on a deeper level. We have paid a lot more attention to how we can leverage our platform, our resources to make Nashville a better place to live," said Nihill.

There's a famous story told around here. At a big staff meeting, Amy Adams Strunk said, "We have ugly tickets, and we will never go to the Super Bowl with ugly tickets." It was dead quiet in the room, maybe some skepticism. But now they believe everything matters.

Of course, none of it matters if you don't win football games. If you lose, you are viewed as a failure whatever you do for the community.

That might not be fair, but it is an ugly truth.

Adams' first big hire was General Manager John Robinson. You know the winning streak started the same day as that hire.

And while it's pretty obvious he is a good judge of football players, their potential, what they have left in the tank, their value as a piece of the puzzle. What you don't know is his complete buy-in to the Titans culture.

"Everything matters, it's one of our mantras: everything matters," said Nihill. "Every bit of design around the stadium, our tickets, every detail matters. It also carries over to the football team. I have watched him walk around our practice field and pick up little pieces of athletic tape to make it so everything about everything we do is first class."

Even with the crushing loss to the Bengals. Even with a Super Bowl goal defeated for another year. The Titans will be back. Because it's just what they do.

"I tell people all the time, these are the good old days," added Keith. "Enjoy this because what you are seeing on and off the field from our organization, this is the best we have ever been in 23 years."

MEET TENNESSEE TITANS
OWNER AMY ADAMS
STRUNK—AND NINE
OTHER WOMEN
CHANGING THE GAME IN
THE NFL

## BY AMY FELDMAN FORBES SEPTEMBER 23, 2022

Most female owners inherit a team from a father, husband or brother. Now some are buying their way into football. The Titans' titan goes deep on what it all means for the league.

Before the Tennessee Titans kicked off their NFL season with a home game against the New York Giants on September 11, team owner Amy Adams Strunk spent nearly two hours with tailgaters outside Nashville's Nissan Stadium. "Omigod, it's her," one young woman shouted, before asking for the requisite photos.

The fans, Adams Strunk says, are her favorite part of owning the team, which her late father Bud Adams founded (as the Houston Oilers in 1960) and of which she has been the controlling shareholder since 2015. "Our fans, to me, are not a statistic," she says. "I'm going to be the owner that comes up to you and thanks you."

At 66, Adams Strunk is worth \$1.6 billion from her 50% stake in the Titans and is one of a growing number of women who own NFL teams: 18 of the league's 32 franchises are at least partially female-owned, with 10 listing women as majority owners or coowners. Most inherited teams from brothers their fathers. husbands-or, like the Buffalo Bills' Kim Pegula and the Cleveland Browns' Dee Haslam, bought into them with their husbands.

But there are signs of change—this summer, Ariel Investments' Mellody Hobson bought a 5.5% stake in the Denver Broncos for

\$245 million as part of the Waltons' ownership group that also brought in Carrie Walton Penner, granddaughter of Walmart founder Sam Walton, with a 30% stake.

"Fifty percent of our fans are women," says Adams Strunk, who is known as "Mom" to the Titans' faithful. "Even though we've never played the game, that doesn't mean we don't know the game. And we have some unique perspectives on reaching women that we can bring to the table."

While some female owners who inherited NFL teams are hands-off, Adams Strunk not only runs the Titans but has also delivered a stunning turnaround. Since 2016, the squad has had six winning seasons. More important, she helped bring the NFL draft to Nashville three years ago and has high hopes for the city to host a Super Bowl.

It's a vision her father could not have foreseen. Bud Adams, who died in 2013 at age 90, was a legend in professional football. A member of the Cherokee nation who made his fortune in oil, he was instrumental in founding the American Football League and started the Oilers for just \$25,000. In 1997, when Houston wouldn't pony up cash to replace the aging Astrodome, he relocated the team to Nashville and its new 69,000-seat stadium.

"It was a game-changing moment for this city," recalls Butch Spyridon, CEO of the Nashville Convention & Visitors Corp. "It shocked the entire sports world, and Nashville started to believe in itself a little more."

But Bud Adams' death also led to a leadership struggle for the Titans as the team's losses piled up. Its ownership was split between his two daughters, Adams Strunk and Susie Adams Smith, and the wife and children of their brother, Kenneth Adams III, who died of suicide at 29 in 1987.

After a family scrum—which saw the ousting of her brother-in-law as CEO—Adams Strunk and her nephews wrested control of the team in 2015. "It was a hard decision," she says, "but my dad's legacy was very important to me and the boys."

Adams Strunk had grown up in football, but her father had never wanted his daughters working for the team. She had spent time as owner of a few of the family's car dealerships and oil interests, and raising horses (she still has a few dozen on the family ranch in Texas, along with plenty of rescue dogs). "I never thought—ever—that I would be running the football team," she says.

After she took over the Titans, she worked closely with her nephew, Kenneth Adams IV, who had worked for the team under her father since 2007, as well as with Steve Underwood, who she brought back from retirement as the team's top executive. Kenneth Adams, who is 38 and a Titans board member, says that having his aunt and other female owners running NFL teams makes a difference: "I think it's good for the NFL and we need it. It was a long time coming."

Adams Strunk brought in a new general manager, Jon Robinson, who was blunt about the team's problems on the field, and spent money on new facilities (including a new indoor training center) and new uniforms. "When you know you need to fix something you want someone telling you the brutal honest truth," Adams Strunk says. "Nothing is going to get solved if you don't know what needs to be done."

The willingness to spend money differentiated Adams Strunk from her frugal father. And while she could be tough when fixing problems, Jevon Kearse, the Titans' former defensive end, says it is her warmth that makes her a different kind of owner. "She's one of the first people to come up and give me a hug," he says. "Some of the owners come around for the

NEW TITANS CB CHIDOBE AWUZIE AIMS TO TURN INTO GRANDMASTER IN NEW DEFENSE IN TENNESSEE

#### BY JIM WYATT TENNESSEETITANS.COM JUNE 3, 2024

NASHVILLE – Chidobe Awuzie is an avid chess player who has regularly squared off against some of the best in the NFL in competitions.

The Titans cornerback took home fourth place in a recent contest on chess.com. He'd previously won the event, and he placed second another year.

"I thought it was just a fun thing," Awuzie said with a smile. "This year, people were talking about how they were training with Grandmasters. ... Now that I know people are taking it that seriously, I'll be on my bag next year."

On the football field, Awuzie is doing his best to get up to speed on a new team, while playing in a new defense under defensive coordinator Dennard Wilson.

Awuzie said the transition has been going great.

"The No.1 thing, it starts with coach Wilson right now, just setting a standard," Awuzie said. "Everyone is matching each other's intensity. Right now, he's the one setting the tone in the meeting room, and we have to come out here and match his intensity. At some point, us players, when we get comfortable in the system, we are going to be the ones setting the tone and the intensity. We're still on that path. Everyone has that same vision in mind, that aggressiveness. We just have to get there."

In seven NFL seasons, the 6-foot, 202-pound Awuzie has played in 86 career games, with 74 starts, and he's tallied 368 tackles with six interceptions and 62 passes defensed.

In his last three seasons with the Bengals, the 28-year-old Awuzie broke up 25 passes and intercepted two passes in 37 games played, including 32 starts. Awuzie played in 15 games, including 10 starts, in 2023, when he totaled 56 tackles and six passes defensed. Awuzie began his NFL career with the Dallas Cowboys, who drafted him in the second round of the 2017 NFL Draft.

As Awuzie gets comfortable in Tennessee, he could lean on his chess experience to help.

It turns out chess translates to football, Awuzie said.

"Chess is a game where you have to recognize positions, like, 'OK, I have been in this position before. How was I attacked? Or, maybe I made the wrong move before and now that I've seen this position before, I know the right move to make," Awuzie said. "In football, it's the same thing. Pattern recognition. You may see a formation ... and you are able to attack it. I think chess, with my mind, it has helped me diagnose things better."

EXCLUSIVE INTERVIEW: TITANS CB DARRELL BAKER JR. ON MAXIMIZING OPPORTUNITY

#### BY JUSTIN MELO BROADWAY SPORTS MEDIA NOVEMBER 13, 2024

Tennessee Titans cornerback Darrell Baker Jr. has been one of the defense's bigger surprise performers this season. Claimed off waivers in late August after initial 53-man rosters were finalized, Baker Jr. was supposed to join Tennessee as a depth cornerback. Injuries to L'Jarius Sneed and Chido Awuzie have instead catapulted him into the starting lineup, where he's played good football for a secondary leading the NFL in defensive passing yards allowed per game (156.7).

Baker Jr. recently spoke exclusively with Broadway Sports. Baker Jr. discussed joining the Titans via the waiver wire, preparing to play in Dennard Wilson's defensive system, what he's seen from rookie corner Jarvis Brownlee Jr., and so much more.

JM: I want to start at the beginning of this season. What was that weekend like when the Tennessee Titans claimed you off waivers? Navigating that 53-man roster stuff has to be a little hectic. Did it remind you of being an undrafted free agent again?

Darrell Baker Jr.: It kinda did remind me of being undrafted again. Being released by the Indianapolis Colts caught me by surprise after previously making their 53. After they made that decision, my fiance and I were talking about our options. It's funny, we actually talked about the possibility of landing in Nashville, Tennessee.

The next day came, it had been about 24 hours since the Colts released me. I was actually getting set to sign back to the [Colts'] practice squad when my agent

texted me telling me I had been claimed. I was like by who?!? My fiance and I laughed when he said Tennessee.

My agent and I hadn't spoken to any teams throughout that process. The Titans decided to make that move and it put a huge smile on my face. I spoke to one of the [Titans'] local scouts. I hopped on the road and drove right up to Tennessee.

JM: You come in and you're supposed to be a reserve behind guys like L'Jarius Sneed and Chido Awuzie. Fast forward to today and you've played more than 40 percent of all defensive snaps. You've been a boundary starter for multiple games in a row. What do you think it was about your mindset that allowed you to contribute right away?

Darrell Baker Jr.: I just prepare every day like I'm a starter. I was doing that when Sneed and Awuzie were healthy. You have to be ready when somebody goes down. I didn't want the coaching staff to feel like there was a drop off when I had to come into the lineup.

One of our coaches told me, "even when you're not a starter, you're still a starter because you're one play away from being one." They expected me to make plays when I entered the lineup. I've been trying to bring a burst of energy to the defense.

Ever said our coaching staff said they didn't expect a drop off, I've been living by that.



JM: Defensive coordinator Dennard Wilson blitzes a lot and plays a lot of man coverage. Corners have to play on an island in this scheme. How do you think coach Wilson's system suits your skill set?

Darrell Baker Jr.: I love playing in coach Wilson's system because I have terrific length to play man coverage. I love getting my hands on guys at the line of scrimmage. I've been encouraged to be a bit more physical than I was at my last spot.

We know we have guys up front that can get after the passer. That allows me to play physically at the line of scrimmage. Our staff has done an incredible job keeping me prepared and making sure I know what to expect. I'm staying on top of my game throughout this process.

JM: It's also not like coach Wilson made changes to his scheme to accommodate the injuries. He's shown a lot of confidence in you to execute what Sneed and Awuzie execute. What has that confidence in your game meant to you?

Darrell Baker Jr.: I love it. We play a difficult position. As a cornerback, I have to go out there and play with confidence no matter what. I'm always trying to stay true to myself out there. I have to make those plays when the ball is thrown my way.

JM: You also have three pass breakups this season in a few starts. You had seven with the Colts last year. What is it about your mentality that allows you to make plays on the ball?

Darrell Baker Jr.: My goal every game, every season, is to not allow any catches when the ball is thrown in my direction. I always bust my tail off for the guys in front of me. I play hard for everybody on our sideline, everybody in our organization.

JM: Who would you credit as being the leader in the secondary? Either the vocal one, or one that leads by example.

Darrell Baker Jr.: Amani Hooker has been here for a few years. He's done a great job catching me up on a lot of things. We're always talking and communicating on the field. We recently lost Quandre Diggs to an injury. He was a terrific resource for me as well. He was that voice for us, that veteran leader. We know we could depend on him, and I'm working hard to ensure he knows he could depend on me.

I would say we have a great combination in our defensive back room. Coming here on short notice, all of my teammates helped push me to get to this level. They helped catch me up on the playbook. They got me to a point where I feel extremely comfortable out here.

JM: You're a young corner, but you've played a lot of football. What have you seen from Jarvis Brownlee Jr. as a rookie? You guys have been the starters on the outside lately due to injuries, and you're the vet and he's the rookie.

Darrell Baker Jr.: Jarvis Brownlee Jr. is an extremely physical and feisty cornerback. I love the way he plays the game. There's nothing he can't do defensively. He can handle every assignment, every responsibility. I've loved watching him grow every single week. He's come in and played so well for us as a rookie.

It's been amazing to see. I'm not sure I've seen that from anybody at my previous stops. Credit to everybody in our defensive back room for helping get Jarvis ready for his opportunity. He's been doing his thing because he's well prepared.

JM: We've appreciated your time today, Darrell. This has been outstanding. In closing, what are your goals for the remainder of this season?

Darrell Baker Jr.: I'm trying to get at least two interceptions (laughs). That's a personal goal of mine. As far as our team goes, we're trying to finish strong. We believe we're better than our record indicates and we want to prove that before the 2024 season ends.

Let the chips fall where they may.

SALUTE TO SERVICE: TITANS CB DARRELL BAKER JR. PROUD OF LESSONS LEARNED FROM HIS PARENTS, BOTH RETIRED U.S. ARMY VETERANS

BY JIM WYATT TENNESSEETITANS.COM NOVEMBER 14, 2024

NASHVILLE – As a young boy, Darrell Baker Jr. found out what it was like to grow up in a military family.

Both of his parents served in the U.S. Army.

There was discipline, and the example of hard work set for him to follow.

Baker found out what it meant to sacrifice, even if he didn't truly understand it until he got older.

It will be a proud moment for Baker, a cornerback with the Titans, when his parents are recognized as the Honorary 12th Titans for Sunday's game against the Vikings at Nissan Stadium.

It will be part of the team's Veterans Day celebration during Salute to Service month across the NFL.

Darrell Baker Sr. and Johnetta Dixon, retired U.S. Army veterans, served stints in Baghdad, Iraq, and Kuwait, among other locations oversees. Darrell Baker Jr. was born on March 27, 1998, in Panama City, Panama, when his parents were stationed there.

Baker's parents moved to Georgia when he was young, and he was surrounded by six siblings as his parents were stationed in Fort Benning and Fort Gordon. There were times when his parents had to leave for months at a time, his father a contractor in the Army, his mom a cook.

"I remember when we'd get a surprise, and go to the airport to pick

them up," Baker said with a smile.
"That day was like heaven on earth."

It wasn't always easy, Baker Jr. said.

"We weren't the most wealthy family in the neighborhood," Baker said. "But my parents made sacrifices, and they did what they could to make sure all of us were fed, and taken care of."

And, there was discipline.

"It wasn't like crazy strict, but there was discipline in the household, doing chores all the time, having to clean," Baker said. "Little still you don't notice when you are younger, making up your bed, ironing your clothes, little stuff that matters today as an adult.

"When you get around new people, especially as you enter college, you realize not everybody was raised like you were. You see those differences it can make."

There are also some things Baker doesn't know about the emotional toll of being in war.

"As I got older, just seeing their reaction when asked about it," he said, "I didn't really want to talk about it with them."

Baker said he once considered going into the Marines, but he fell in love with sports, and football, instead.

Playing in the NFL became his dream.

Over the years, the toughness and perseverance he learned from his parents helped push him as he found his way.

Baker had zero scholarship offers for football out of high school at Hephzibah (Georgia).

After playing in college at Georgia Southern, he was not invited to the NFL combine

Baker signed with the Arizona Cardinals as an undrafted free agent following the 2022 NFL Draft, but he was waived by the team three months later. That's when he was signed by the Indianapolis Colts, where he earned a starting job with the team in 2023 after paying his dues on the practice squad most of the 2022 season.

When Baker was released by the Colts back in August, the Titans signed him. Baker has stepped in and played well for the Titans this year, playing in eight games, with three starts.

On Sunday, Baker and his parents, who live in Augusta, Georgia, will all be on the NFL field together, when his mother and father will be recognized for their service to the county, and their commitment.

Teams across the NFL are celebrating Salute to Service throughout November, a dedicated time to recognize and pay tribute to the courageous men and women who have served or are currently serving our country. Salute to Service is the NFL's year-round initiative that focuses on honoring, empowering and connecting with service members, veterans and their families.

"Salute to Service is just a lot of respect shown to them, to the military," Baker Jr. said. "They go oversees, across the world, to fight to make sure everybody here in America is safe. You see the wars in Iran and things that take place in Palestine. ... Those that serve our country go over there and risk their lives, and we get protected in turn.

"I'm very blessed to have my parents, very proud of them. And, very blessed to still have them, because there are so many people who don't make it out of those wars, and they are two people God put His hand over and I'm very thankful for that."

#### HOW CORNERBACK DARRELL BAKER JR. MET HIS SON ON THE COLTS' FLIGHT TO GERMANY

#### BY NATE ATKINS INDIANAPOLIS STAR DECEMBER 1, 2023

FRANKFURT, GERMANY -- Darrell Baker Jr. slid into his seat on a plane headed for Germany, pulled out his phone and began punching in numbers as quickly as his heart could race.

The Colts starting cornerback needed to pay for high-speed WiFi so he could make the most important video call of his life. More than a thousand miles away, a distance increasing by the minute, his fiancé was headed into labor.

So he kept typing in his credit card info, only for an error message to pop up. The minutes crept by, and soon the lights would go out in the cabin so his teammates could get a night of sleep on the way to play the Patriots in Frankfurt.

As the plane soared, he feared a moment slipping away.

Finally, his phone connected and there she was on the other line: Jade Falcon, the woman he asked to marry him in the preseason. She was ready to give birth to the boy they'd name Dallas in honor of the impossible journey they'd taken to parenthood.

"You've got this!" Baker shouted in a plane of passed-out Colts. "Breathe! Push!"

Darrell Baker Jr. first met his son on the Colts' bye week after watching his birth from the team's flight to Germany.

An NFL-style romance

Baker has played less than two seasons in the NFL, but he already owns a story that peaks at 30,000 feet and plunges to depths most players would never come back from. This is the season that will

shape his life – from engagement to fatherhood, in and out of a starting NFL defense, through a controversial loss to the Browns and into that heart-throbbing space in the clouds.

Just two years ago, Baker was in his sixth and final season at Georgia Southern, where he initially walked on, when a photo of a young woman from Tampa Bay popped up on his Twitter timeline. He followed her. She followed back. He waited four months to build up the courage to send a direct message.

She didn't respond, but she did send another tweet: "Chase the bag, not the boys."

So he sent another message: "How about we chase the bag together?"

That one got a response.

"I was like, 'Man, she looks good, and if I can get this one, I'm not letting her slip at all," Baker said. "As soon as she (direct messaged) me back and said what she said, I was like, 'Oh yeah, it's over with now."

This was Baker's hyper-competitive side coming out, the one that would later latch him onto the Colts in 2022 as an undrafted player. But in football and in love, he was chasing long odds. The NFL didn't invite this sixth-year cornerback from the Sun Belt Conference to the scouting combine, and the woman he met online didn't want a long-distance relationship.

Darrell Baker Jr. and his fiancé, Jade Falcon, have had a journey since meeting on Twitter in 2021.

So for three months, he didn't even tell her he played football. Not until he invited her to Dallas, and she asked why he was there. She put off the first date they planned, but after a month, she found the courage to go.

What she found was the kind and calm person she'd gotten to know through FaceTime, but she also saw his determination. He had an

itinerary for the weekend, as they bounced from tacos at the mall to Go-Kart racing to riding a Ferris Wheel. They ended with dinner at a rooftop restaurant where a server brought an ice cream to the table with a card that read, "Will you be my girlfriend?"

He'd found the idea by reading her old tweets.

"How could I say no?" Falcon said

The first dream was in motion, but the second needed a destination. He went undrafted into the NFL but received a tryout with the Cardinals and made the offseason roster. He and Falcon moved in together for the first time, living for four months until she had to leave for Tampa Bay to finish up her master's degree. Shortly after she left, Baker got injured and was released.

He had two tryouts after that, and Indianapolis offered him a spot on the practice squad.

After appearing in three games as a special teamer in 2022, he and Falcon continued to fly back and forth from Indianapolis to Tampa Bay to see each other. In March, a pregnancy test came back, and it was positive.

His mind shifted to the future -- and about finding one in football.

"It was like, now we have to go allin," he said. "Every day, give it everything we've got no matter what."

Darrell Baker Jr. proposed to Jade Falcon in Sept., days after making the Colts roster.

He planned a proposal for that fall. He found a rental house for the three of them to live in. He built a crib. They picked out baby names, too: They'd name a girl Indy and a boy Dallas, in honor of two cities where the match was lit.

To that point, "Dallas," was the name Falcon always called Baker.

To all her friends, he was "the boy from Dallas."

But before he could pass along a name, he needed to make a team so he could afford this life for them. He attacked the weight room, meeting room and practice field like a man with a few names to fight for. He began the spring eighth on the cornerback depth chart, but after Isaiah Rodgers Sr. was released following a gambling suspension, Baker was suddenly in the mix in one of the youngest position groups in the league.

Two months later, he was a roster lock and on the first line of the depth chart.

"My mindset is, 'Either I'm gonna win the rep or I'm gonna win the rep, period," Baker said. "I always say if I'm going up against somebody 10 times, I'm winning 12 of those.

"... I don't just want to be good in this league. I want to be great."

Darrell Baker Jr. made the Colts roster for the second year in a row.

Confidence had fueled every step of his journey to that point, from a baby born in Panama to members of the army to a kid in a Georgia town of less than 4,000 people to a walkon at Georgia Southern to a man direct messaging a girl he didn't know in a state he didn't live in.

And now, that girl was here in Indianapolis, building this life with him by multiplying that positive energy and packaging it into a human due in a few months.

"We are literally one," he'd say later. "I can say that's my best friend in the world."

They'd need each other, too, because at the highest level of football, momentum often builds half as fast as it falls apart.

Darrell Baker Jr. was at the center of two controversial penalties against the Cleveland Browns. A nightmare against the Browns

Nineteen days before his son was born, Baker crouched into his stance and stared into the soul of Amari Cooper with less than a minute left in the game.

He dropped back as Cooper engaged with his chest, right as E.J. Speed was obliterating P.J. Walker for a strip-sack to win the game – except it didn't. Baker was called for illegal contact.

One flag on Baker left him rattled. The second would leave him hurt. The Browns had a first-and-goal when Walker lofted a ball to the back right corner of the end zone; Baker's head was turned to the receiver as the ball flew well out of reach. Another flag came out. Pass interference.

Baker punched the air and screamed.

The ball moved inside the 1, and three plays later, the Browns punched it in for a 39-38 victory.

Afterword, Baker would face the cameras and say he believed he'd done his job. Soon, the NFL would inform the Colts that that at least one of the calls was incorrect, according to team owner Jim Irsay. A few teammates seethed about a game stolen from them by officials.

MORE: 'They're both uncatchable': Colts CB Darrell Baker Jr. disputes game-changing penalties

The next week, the Colts sent Baker to the bench.

"A lot to say, but I'll keep it professional," Baker posted to Instagram after the game.

Falcon called her best friend to game plan how best to comfort him.

"Sometimes he doesn't even know that he's stressing," Falcon said. "It takes for somebody to tell him, 'Hey, you're losing weight. Are you OK?' And he's like, 'Dang, I didn't even realize." Colts fans began direct messaging her, which was the place she first met Baker. She read enough of the nasty ones until she broke down to him.

"'I've never experienced this. I'm not even the one that's on the field. Are you OK? How are you dealing with this?" Falcon recalls telling Baker. "And he's like, 'Listen, this is what comes with it. This is how it is.'

"So at this point, I'm the one that's crying because people are saying things and I want to say things back and I'm just like, I can't say anything back because I'm a reflection of you and he's like, 'It's OK. It's fine. We'll get through it.' And I'm like, 'Wow, I'm glad you're the one in this position dealing with this and not me because they would have canceled me.'"

As an outside cornerback, Baker can't let himself believe otherwise.

And this isn't just a game to him.

Darrell Baker Jr. has worked his way up from the practice squad to becoming one of the Colts' starting cornerbacks.

"I obsess over the idea of being able to dominate and impose my will against somebody," Baker said. "It's the idea that no matter what they do, I have an answer for everything. It's an obsession."

The leaders of the Colts defense checked in. This was Baker's second benching.

"I told him, 'We still need you. You're still a part of this team. We still need you to perform, whether that's on special teams or when the opportunity comes again," said linebacker Zaire Franklin, a former seventh-round pick. "I'm no stranger to getting an opportunity and not taking advantage of it the first time around. Just make sure you don't miss it again."

Said cornerback Kenny Moore II, who went undrafted and was cut by the Patriots, "If you think it's going to be perfect, then don't play at all. The good will be the good and the bad will be the bad, but you've got to keep pushing through both to be your best."

Baker was forced to take a step back the next week, as he didn't practice with the first-team defense or see a single snap in the game.

The flags against the Browns felt like a nightmare, but when he would lay down to sleep next to Falcon, the dreams had a different ending. In them, he's out there at Lucas Oil Stadium shaking as a quarterback throws his way. But this time, he's staring at the ball, leaping at just the right moment and making the play.

"The stuff people say they dream of," Baker said, "I literally dream of."

#### Meeting Dallas

By the time he boarded the flight to Germany to face the Patriots, Baker had already rebounded. His starting job returned, thanks to a 38-27 loss to the Saints that featured 500 yards allowed without him. He'd just held his own against the Panthers, the Colts won 27-13 on two Moore interceptions.

Doctors told Baker and Falcon to expect the baby to arrive the following Wednesday, which would be the middle of the bye week. But she was induced nine days early, and he was on a dark plane in the middle of the night, somewhere over the Atlantic Ocean.

At one point, Falcon rolled backward in pain as tears streamed down her face. Baker spoke through the phone to the nurse, asking her to sit Falcon upright.

"I literally felt like he was there without him physically being there," Falcon said.

Then an infant started to cry. And as Baker stared into the white light illuminating his face, he felt two tears roll down his cheeks.

With most of the cabin passed out, Tyquan Lewis caught a glance at what was on the phone.

"Congrats," he said.

A flight attendant grabbed the intercom and announced that Baker was a father to a baby boy named Dallas, and the whole team burst into applause.

Some knew how this would change his life in the game.

"When your kid's six weeks and your wife or fiancé is getting up every night and being with him, you're missing those moments," said Zaire Franklin, who has a 2-year-old son. "You can't come in here and not take what you're doing serious."

Baker never slept on the flight over, and then the coaches had the players stay up the full day to adjust to the six-hour time difference. He called Falcon on every break to check in and say hi to his son.

By Sunday, he was starting at outside cornerback and held his own as the Colts defense dominated the Patriots for a 10-6 victory.

"It gives me that extra push," Baker said of fatherhood. "If I'm tired, immediately that's my go-to thought. It's everything that drives me to make the right decisions on the field and off the field."

Darrell Baker Jr. has regained his starting cornerback position, at least for now, after getting benched twice this season.

The next day, Baker arrived at the hospital in Tampa Bay — Falcon temporarily returned to Florida with Baker on the road — and held his son in his arms for the first time.

The new family of three got six days together before Dallas' daddy had to fly back for work.

His fiancé and son will be here in mid-December. Dallas' first game will be against the Raiders. Baker has to earn his playing time in it with second-round rookie JuJu Brents due back from a quad injury.

When Baker said goodbye that day from the airport, he and Falcon cried together.

The next time she saw him was on a TV screen the next Sunday, when the Colts hosted the Buccaneers. It was another game at Lucas Oil Stadium where an opponent was driving to come back and nearing the goal line. This time, a receiver cut across Baker's face but he followed the crossing route like a shadow, causing Baker Mayfield to pull the ball down and take a sack in a 27-20 Colts win.

Down in Tampa Bay, Falcon cheered but in silence this time.

She didn't want to wake the baby asleep on her chest.

COAL MINER'S SON: HOW CHAD BRINKER WORKED HIS WAY FROM MARTINS FERRY, OHIO, TO THE NFL

#### BY JON GREENBERG THE ATHLETIC DECEMBER 28, 2023

Football roads lead to football destinations so if you're wondering how someone gets to the NFL from Martins Ferry, Ohio, you start on Lou Groza Highway.

Groza is the famous son of Martins Ferry, a river town that was once busting at its seams with football and steel. Lou took his toe to Cleveland and eventually, Canton. So, as they do in small towns, they named a strip of Route 7 after him in 1986.

If you take Lou Groza Highway north alongside the Ohio River, you can find your way to Pittsburgh and that's where we find another of Martins Ferry's favorite sons, Chad Brinker, at a Thursday night football game in early November.

Brinker is in his first year as the assistant GM of the visiting Tennessee Titans and he's walking on the field at Acrisure Stadium with his boss, the impeccably dressed Titans GM Ran Carthon. But it's Brinker who's getting the attention.

It's Brinker who has a TV reporter following him around and who is greeting friends on the field and in the stands.



"Oh, yeah, you know we gave him s— for that," Carthon said later in a phone conversation. "The big homecoming of the great Brinker. ... All jokes aside, it's a cool moment just to show you where the game can take people, you know what I mean? Chad's a coal miner's son, comes from a very small town, and we've had these talks about where do you think you would be if it weren't for the game of football."

Where would the 44-year-old Brinker be without football? He's thankful he doesn't know.

"For whatever reason, God made me the way he made me," Brinker said. "And I'm meant to be in football."

There's a poem about Martins Ferry. You might've read it in the epigram of the book "Friday Night Lights." It's titled "Autumn Begins In Martins Ferry, Ohio." It's written by a native son, Pulitzer Prize winner James Wright, and it's a haunting ode to small-town life.

The ending is worth highlighting:

Therefore,

Their sons grow suicidally beautiful

At the beginning of October,

And gallop terribly against each other's bodies.

There aren't many poems about football, said Denison University professor emeritus David Baker, who recently spoke at a James Wright poetry festival in Martins Ferry. Part of the reason for that, he thinks, is how football involves a sublimation of individuality. The players are ensconced in helmets and pads. And notice, there are no names in the poem, just descriptions of the ethnicities of people in a steel town.

"This is a kind of brutal, sacrificial sport," Baker said. "And, you know, James Wright's heart was with the working-class people. I mean, his dad worked in the steel factories and his family were farmers. That was

part of his material and part of the specialness of his material. He's speaking for a group of people that aren't often or haven't often been woven into lyric poetry."

Brinker's father, Chuck, was a coal miner (he finally retired in recent years), but Chad's life in Martins Ferry wasn't bleak. He didn't play football to escape his fortunes, but he knew that football could provide a path to something greater. And boy did he "gallop terribly" as a Purple Rider running back.

"He is the best player that I ever coached and the best person I've ever coached," said Brinker's coach at Martins Ferry, Dave Bruney.

Bruney is football royalty in this slice of the Ohio Valley. Not only did he coach there for 39 years, but he has a connection to the NFL. His uncle Fred, who passed away in 2016, was employed in the NFL (or AFL) from 1953 to 1997, which was believed to have been a record until it was broken by Dick LeBeau. Fred Bruney was credited with developing the safety blitz.

Martins Ferry had its share of famous (or locally famous) athletes — the Niekro brothers and John Havilcek are from there and went to nearby Bridgeport High School, for instance — and when Brinker was a high school freshman he first wanted No. 7 because of Joey Galloway, who starred at nearby Bellaire High School. He then decided on No. 21. Bruney told him it was retired for record-setting running back Jimmy Johnson, who played in the late 1970s.

"I don't remember saying this because it doesn't sound like my personality," Brinker said, "but he claims that I sat there for a second and I said, 'Well, you can give me 32 and just go ahead and get prepared to retire that one too when I get done.' And then sure enough, they retired 32 when I got done."

Nearly 4,000 rushing yards and 51 touchdowns later, Brinker proved his younger self prescient. In his senior year, he ran for a whopping

2,024 yards and his coach remembers two games in particular, one from Brinker's junior year and one from his senior season.

As a junior playing against Indian Valley on a rainy night, Brinker's helmet popped off as he was fighting for yards and he got popped in the face by a defender's helmet. His face was ripped open under one cheek and he was rushed to a nearby hospital for stitches. When he returned, the game was in overtime and Martins Ferry was near the end zone.

"He walks up to me on the sideline, his whole face was swollen, and he said, 'Coach, if I can get my helmet on, put me in right here and I'll end the game," Bruney said. "And I said, 'There ain't anybody in the stadium who wants you in the game more than me right now, but I can't do it. I wouldn't do it to my son. I'm certainly not going to do it to you."

Indian Valley won the game, and the next year, when Martins Ferry faced that same team again, Brinker rushed for 319 yards and seven touchdowns in just over two quarters in a 71-6 win.

"I sent somebody in for him and he didn't want to come out," Bruney said. "And he said, 'Coach just let me finish one more drive because I owe these guys."

It was around this time that Jim Grobe, the new coach at Ohio University — where Bruney played in the 1970s — was building a program based on the triple-option offense he learned at the Air Force Academy. He made time to drive to Purple Rider Stadium for a game.

Purple Rider Stadium is set across the road from the town in the middle of an industrial park along the Ohio River. On Friday nights, it was the place to be, as Grobe, a native of Huntington, W.Va., found out.

"I was so impressed the first time I went, watched him play," Grobe said. "They had the gates (to the stadium) closed and they would open the gates and everybody would

sprint to get their seats. It was the wildest thing I'd ever seen. You're talking about standing room only. I guess, the bottom line was football was really important to the community."

Brinker went on to Ohio University, where he anchored Grobe's triple option for two years before the coach left for Wake Forest. In his redshirt sophomore year, he pulled off a touchdown trifecta (running, catching and throwing) in an upset win at Minnesota, something a former Ohio beat writer reminded him of one day when Brinker was at the Metrodome scouting for the Packers.

"Well, we didn't have anybody who could outwork him," Grobe said. "He was one of those guys that was always early for everything and late leaving. You had to almost run him off the practice field. Just great work ethic and, of course, great ability. He was, if not the fastest guy on the football team, he was one of the fastest guys."

As a redshirt junior, Brinker was racking up yardage but he was also waking up with headaches, blurred vision. He didn't want to tell the team doctors so he trudged to the student health center, where a well-meaning doctor told him he might be having panic attacks. Brinker threw away his prescription on his way out of the building and kept playing.

"Where we're from, you're not raised to say anything," Brinker said. "You're supposed to be tough and you gut it out. You think my dad, he's retired now but he went in the coal mines for over 40 years, you think he felt good being in the coal mines every day?"

In the fourth game of the season, Ohio was at home against Toledo and Brinker couldn't tough it out anymore.

"I remember losing peripheral vision and just having the excruciating pain in my head and I guess I was forgetting plays and stuff," he said. "So my teammates

are the ones that told the doctor that 'I think Chad's concussed, there's something wrong with him.' And then the doctor got a hold of me. And I think that was the first time I was a little scared."

Ohio's team doctor sent him in for a CAT scan.

"And that's when they found the mass on my brain," he said. An arachnoid cyst, to be exact.

Earlier that season, Ohio had played at West Virginia and on the sideline was Dr. Julian Bailes, a neurologist who had previously been a Steelers doctor. As Brinker was figuring out his next step from a medical standpoint, his mom happened to run into Bailes, the chair of the university's neurosurgery department, at the hospital she worked at in Wheeling, W.Va. Bailes remembered Brinker and agreed to meet with him and then perform surgery.

What could've happened if Brinker kept playing?

"First of all, he could've had sudden enlargement or swelling," Bailes said. "The cystic tumor could have bled, it could have hemorrhaged and anything can happen when that occurs and including someone having a stroke or dying. A lot of times people don't know they have something in their brain until something happens. His fortunately was headaches, but not many people are playing D-I football as a running back."

Bailes wound up removing the cyst that was lodged between Brinker's brain and his skull. The craniotomy wasn't a particularly memorable surgery for Bailes, but what happened next was a first for the neurosurgeon.

"The thing that made it unusual was his young age," Bailes said. "And the fact that he was a football player and he wanted to go back to playing football."

Bailes approved of Brinker's return for his senior season because the skull had healed and he felt Brinker's brain would be stable enough to take hits. But there wasn't much precedent to go on.

"There have not been many people after brain surgery who returned to play football at a high level," Bailes said. "I don't know of anybody who's had brain surgery and then gone on to play in the NFL. It is very likely it has happened, but I've never heard of it."

But to prove it's possible, a picture of Brinker in a New York Jets uniform hangs up in Bailes' Chicago-area office.

After a scary recovery, Brinker started running track for Ohio University in the winter and returned to the football field the next year for his senior season. He rushed for a career-high 1,099 yards and 10 touchdowns.

After finishing with 2,826 yards and 27 rushing touchdowns, Brinker went undrafted and was invited to the Jets training camp, where he was a late cut. The next stop was NFL Europe but not for long.

It was 2004 and Brinker was in Birmingham, Ala. Back then, when you got injured in NFL Europe, you got sent there to do your medical rehab.

Brinker was with his wife, Rachelle, and he was bored. They were at a bookstore and he picked up a copy of "Moneyball," the Michael Lewis blockbuster about Billy Beane and the statistical revolution in baseball. Brinker was hooked. Here was this guy who grew up in the cradle of smash-mouth, three-yards-and-acloud-of-dust football. where collision is poetry, and he's transfixed by the idea of arbitrage in sports.

"It was really interesting to me and it kind of sparked my interest in analytics on a small scale, because I didn't know how it would fit in football because football was so interdependent," he said. "And over time, obviously, the interest grew and you started to see where analytics could help in football."

But before that happened, Brinker went into medical sales and dealt with the usual post-football doldrums.

"I wasn't clinically diagnosed with depression, but I was going through some things, you know, just struggling to find out who I was, what am I gonna do next," he said.

The years went by, he was doing well in work in the medical sales business, and he decided to help coach high school football in the Columbus area with some friends. In 2008, he made a trip to the University of Cincinnati for a game against South Florida. He was on the sideline when he ran into Terry Bradway, the former GM of the Jets, and they got to talking about a potential future in football.

Brinker said he didn't really want to coach, so Bradway brought up a front-office job and started introducing him to scouts.

It was Packers assistant director of college scouting Shaun Herock, who had scouted Brinker in college, who recommended he try getting into the Green Bay scouting internship program.

Brinker moved his family to Green Bay and found himself in football heaven. Ted Thompson was the GM. John Schneider, Reggie McKenzie, Russ Ball and John Dorsey worked under him. Future Packers GM Brian Gutekunst was a scout and Eliot Wolf was a rising star and his dad, Ron, was still a big influence.

"I did not realize until later how special that place was," Brinker said.

Brinker started as a scouting assistant in 2010 and worked in both pro and college scouting. Then he was promoted to a pro scout.

Green Bay's approach was to teach its football executives how to embrace scouting and player acquisition from a holistic approach. Scouting pro and college players, learning about the salary cap, delving into analytics, they learn a little bit about everything. But in the end, scouting is about making educated guesses, right?

"Ron Wolf said something like, sure, you can teach people what to look for in players, the different attributes and different position specifics, and teach them how to watch film and all the things that go with it, but there is an instinct to what we do," Brinker said. "He said that we're in the prediction business. We're trying to predict human beings, right?"

He found that his football experience helped him trust his instincts. But beyond hitting the road to evaluate talent, Brinker also worked with his mentor Russ Ball, now the executive vice president and director of football operations, on the salary cap in Green Bay. He was getting a Ph.D. in football, but by this point, the Moneyball era had fully hit football, with new owners taking over teams and looking for the NFL's version of Theo Epstein. Ex-jocks now had to compete with Ivy Leaguers for jobs.

"I thought I was missing some formal training, so to speak, and I wanted to accelerate my growth," Brinker said. "Now, the 'school of hard knocks' works because Russ Ball is the poster child for it. The guy was a strength coach and he's considered arguably one of the best football personnel/salary cap people in the league. So I could have learned from Russ and I was learning the practical experience and all that, but I wanted some formal education."

In wanting to differentiate himself, Brinker, who already had a master's in sports administration from Ohio University, applied to get his MBA part-time at the Kellogg School of Management at Northwestern. He surprised himself by getting in and his bosses not only agreed to him

doing the program, but they offered him time off to complete the grueling two-year program. Instead, Brinker didn't slow down, juggling a full workload in Green Bay, classes and a wife and three kids at home.

It sounded hard, but it beat working in the coal mines.

"I used to talk about his schedule, and what it was like at that point in time, and it was pretty grueling," Ball said. "So he's definitely made a commitment to his craft and to try to be the best he can with his opportunity. And I think it's going to pay dividends."

Carthon knew Brinker from the scouting circuit and trusted him as a contact. So when Carthon got the Titans GM job, he reached out to him for the assistant GM job. Funny enough, he didn't even know about Brinker's MBA, the thing that was supposed to differentiate him from other candidates. Carthon just knew he wanted him around to help build something in Tennessee.

"He had this unique background, you know," Carthon said. "Former player, he has a scouting background, has an analytics background, has a cap background. It was just unique. I thought he would provide really good insight for myself."

So after 13 years in Green Bay, he left. Brinker's focus as assistant GM is on strategy, from roster construction to working on the kind of statistical analysis that will help the front office and the coaching staff. The Titans are 5-10 going into the last two weeks of the season and headed for a top-10 draft pick.

"He's also helping us build out our analytics department here, which is going to be a robust project," Carthon said. "He's heading that up. He also works alongside Vin Marino from the salary cap standpoint, right, while also maintaining his background as a scout. He's a man of many hats."

Brinker wants to be a GM one day, but first, he has a job to do in Tennessee.

So, how do you get from Martins Ferry to the NFL? Just like with anything else in life, you make your own road.

#### TITANS ROOKIE CB JARVIS BROWNLEE JR. GETTING HIS SWAGGER BACK

#### BY JIM WYATT TENNESSEETITANS.COM JUNE 12, 2024

NASHVILLE – Jarvis Brownlee Jr. ended OTAs with a bang on Tuesday.

Just four plays into a 7-on-7 period, the rookie cornerback stepped in front of a pass thrown by quarterback Will Levis, and he picked it off.

Brownlee's defensive teammates celebrated as he raced the other way, capping off the biggest play of his offseason so far.

Brownlee, however, wasn't able to celebrate long.

Later in the period, he found himself on the ground doing push-ups after getting beat for a touchdown by receiver Nick Westbrook-Ikhine, who tossed the ball toward him as a reminder of the play he'd just given up.

"It's always about that short-term memory," Brownlee with a slight smile. "Just because I made a play doesn't mean I can give up the next one, or I can slack on the next play. For me, it's just working on that consistency and making sure I am keeping my technique the same and staying into it. And just knowing I have to have better eyes – that's why I got beat on that play. ... It's about consistency and staying into it."

The Titans drafted Brownlee in the fifth round of the 2024 NFL Draft.

A 5-foot-10, 194-pounder, Brownlee played his last two college seasons at Louisville after playing his first three seasons at Florida State. Brownlee played in 48 career college games, with 37 starts, and he tallied 174 tackles, six interceptions, and 7.5 tackles for a loss.

His first few months on the job have been a learning experience.

"He's a rookie, and that sums it up,"
Titans secondary coach Steve
Jackson said of Brownlee. "This is
new to him, what is expected of him.
He is continuing to progress."

Brownlee, who played in 11 games, with nine starts, at Louisville in 2023, when he totaled 30 tackles, and an interception, admits it hasn't been easy.

"At first, I came out here, and had a lot to learn. I was still struggling with simple things," Brownlee said. "But as the days have gone on, I started getting better. I started getting in my playbook more, I started asking getting comfortable, asking more questions. And for me, my confidence is way up from when I came out here day one. I feel great, and I am finally getting my swagger back. I feel good."

Brownlee said he's picked the brains of the veterans in the room, from L'Jarius Sneed to Chidobe Awuzie to Roger McCreary, and he said he's learned a ton from them.

"Guys like Chido and Sneed, man," Brownlee said, "those are guys that I watched before I got into this league. So for me to be on the same team as those guys, it is a dream come true and I am grateful to have those two. I just try and take up all the knowledge that they can give me, and it's been helping me with my game. I have been learning a lot when it comes to formations and releases that I am getting, and those guys have been helping a lot with that."

Brownlee said he knows now he's on his own during the break until training camp.

Players will head their separate ways on Wednesday as the offseason program is now over, and they're not scheduled to report to training camp until July 23, with the first practice scheduled for July 24.

Brownlee vowed to be ready.

"I'm grinding," he said. "I'm grinding from here on out, that's the main thing. My goal is to come back in as great of shape as I've ever been in for training camp. And come with a chip on my shoulder and play with that edge, and have that confidence, that energy. I just (want to) be the best version of myself."

#### JARVIS BROWNLEE JR. MAKING STRIDES AS A PLAYER AND LEADER FOR LOUISVILLE

#### MATTHEW MCGAVICAUG SPORTS ILLUSTRATED AUGUST 4, 2023

LOUISVILLE, Ky. - Coming over from Florida State last offseason, Jarvis Brownlee Jr. had a solid first season with the Louisville football program.

Despite some inconsistencies when it came to his play in coverage, the cornerback actually finished as one of the top statistical defenders for the Cardinals. He logged the third-most tackles on the team with 66, tied for the second-most interceptions with two, and tied for the second-most pass breakups in the ACC with 12.

Even with how well Brownlee performed at an individual level, it wasn't enough for him. He entered spring ball not only with a desire to improve his own game, but make strides as a leader and challenge players to match his energy.

At this point in the offseason, it seems that Brownlee has made significant progress in both areas.

"He's a guy that has a unique trait in that he can catch the ball, he's physical and he's tough," cornerbacks coach Steve Ellis said. "I think he has done an unbelievable job in the weight room this summer. I think he's up to 192 (pounds) right now, so he's really invested in his body. From an explosive standpoint, just from spring until now, he's better."

Ellis isn't just hyping Brownlee up. In spring ball earlier this year, the 6-foot-0 and 190-pound cornerback was routinely one of the best defensive backs during the open practices. Not only was he as physical as ever against both wide receivers and running backs alike, but he appeared to make good progress when it came to his play in coverage. He was a lot more

consistent when staying locked on a receiver in man coverage, and limited the amount of times he was burnt down the field.

This progression in his game has also been apparent over the first two days of fall camp. No matter who he has lined up against in 1-on-1's, 7-on-7's or in 11-on-11's, he has regularly locked down his receiver in man coverage or that side of the field in zone coverage. The only receiver to have any sort of sustained success against him so far has been Jamari Thrash, who was one of the most explosive receivers in college football last season.

In fact, Brownlee has done so well that he has teammates trying to emulate his game. Or at the very least, trying to add parts of his game to their own.

"I piggyback off of JB," cornerback Quincy Riley said. "He's a physical guy, so I took some his game and put it into mine. Last year, I wasn't so violent with breaking on the ball and my punch attack. But this year, I said I'm going to play more physical and play bigger. I just watch him, and how he'll go towards the ball, how he makes contact, and I'm like, 'I gotta play into that more.' I think that has helped me take strides in my game. I already have ball skills, now I just need that second part."

So far, adding bits and pieces of Brownlee's game to his own has worked out for Riley. On the second day of fall camp alone, Riley had multiple pass breakups, and was one of the top performers overall in the practice.

Related: Notes and Observations from Louisville's Second Open Fall Camp Practice

As far as progressing as a leader goes, that has also been evident to everyone around him. Ellis even points back to a kids camp that Louisville hosted over the summer, and Brownlee was out there for all three days trying to make an impact on the campers.

"From sun up to sun down, he's teaching the five and six-year-olds how to catch the football, how to run routes, how to tackle, because he's a guy that loves ball," Ellis said.

Ellis challenged Brownlee to "establish the standard" not long after joining head coach Jeff Brohm's staff, and Brownlee has taken that to heart. He said he has always felt like a leader due to his status as an older player, but isn't trying to be the commanding type, but instead someone that everyone on the team can look up to and come to.

"Honestly, my role is just be the best player I can be for this team, and to put us in a winning position," he said. "Yeah, I'm a leader, we all know that. But I don't try to take it like that. I just try to be a brother, and a guy that just leads by example and makes sure everybody on the right path. That's really my role."

Of course, he's also striving to become the best on-field player he can be. With how physical he already is, that mainly revolves around becoming more consistent, whether that be in pass coverage or in any other facet of his game.

"Basically, I just work on being consistent," he said. "I know if I be consistent, nobody could beat me on my game. I know if I'm consistent, I'm gonna be the best player that this team needs."

#### TITANS BECOMING 49ERS SOUTHEAST? ARDEN KEY, DANIEL BRUNSKILL CONTINUE RAN'S RUN

#### BY JOE REXRODE THE ATHLETIC MARCH 16, 2023

The Titans are going for it in 2023. "It" can only realistically be considered the AFC South, but if you win that you get a home playoff game and then who knows?

You don't have to beat all the teams in the AFC with better quarterbacks than you. You have to be good good enough around your quarterback to beat three of them. Based on how the Titans have approached free agency this week, that's what they're thinking. Based on their actions in the first offseason for new GM Ran Carthon, that good quarterback, Ryan Tannehill, will be back playing out the final year of his deal. Same thing for the great running back, Derrick Henry.

(Unless the Titans trade Tannehill and move up from No. 11 to grab Kentucky's Will Levis, though it's hard anymore to find Tannehill trade partners who make sense).

Speaking of the AFC South, I doubt Duval County is fretting that edge Arden Key has moved on from the defending champion Jaguars to the Titans. But there was another Titans signing a few years ago from a divisional rival, of a guy who could outside linebacker and defensive end, that didn't get a ton of attention at the time but has had a not insignificant impact on the Titans' handling of the Indianapolis Colts since then. Key is not Denico Autry. But Key with Autry, Harold Landry and Jeffery Simmons? It's intriguing.

Agreements with Key — who was with the 49ers in 2021 — and 49ers offensive guard Daniel Brunskill, both confirmed by a team source to The Athletic, continue the run on guys who have history with Carthon. And bolster the Titans in their area of biggest need (offensive

line) and potential area of biggest strength (pass rush).

How they fit: Key is a situational pass rusher and should be the same with the Titans unless he can carve out a bigger role than that. But that's his value and that is what Bud Dupree was supposed to be for the Titans — and was at times, especially in 2021, when Dupree, Landry, Simmons and Autry overwhelmed quarterbacks for stretches like few groups in the league. The Titans needed an add like this after losing DeMarcus Walker, who signed with the Bears. The 6-5, 240-pound Key had 4 1/2 sacks in his season with the Jaguars, but he also had a pressure rate of 14.4 percent, 20th in the NFL among players with 200 or more snaps. That rate was 15 percent in 2021 with the 49ers.

Brunskill has played all over the offensive line but is a right guard by trade and figures to step in there and replace Nate Davis, who also signed with the Bears. He was the 49ers' backup center, though, and the Titans cut longtime center Ben Jones, so that's also a possibility.

2023 impact: Landry is coming off a torn ACL. Rashad Weaver will be a third-year pro and is a solid player, but the Titans need more across from Landry. Autry is in the final year of his deal and Simmons should be getting a massive extension before the season. If Key can mesh with that group and be a force in the Titans' sub package and those other guys can maintain or elevate their impact — this could be terrific signing. Brunskill, meanwhile, is going to have an opportunity to start somewhere for the Titans on their rebuilt offensive line.

If he does work out at right guard and Nicholas Petit-Frere can take a step in his second season at right tackle, and if Aaron Brewer is ready to take over at center (his ideal position), and Andre Dillard is up to his potential opportunity as the starting left tackle ... well, things are starting to look less grim. But that's a lot of uncertainty. And the

Titans would still need to draft another tackle, possibly at No. 11, and a left guard.

History: A key part of the history of both players, of course, is that Carthon knows them well. The new GM is putting his stamp on this team immediately with players he believes can add to the Titans' talent and chemistry. A bigger part of the history of both players is that they've been relatively healthy. Key, a 2018 third-round pick of the Raiders out of LSU, played in all 17 games the past two seasons. Brunskill, an undrafted player out of San Diego State who originally signed with the Falcons in 2017, did miss the first three games last season with a hamstring injury but played in all 17 in 2021.

Cap update: Key signed a threeyear, \$21 million deal with \$13 million guaranteed, according to NFL Network. That's a significant investment in a player who has bounced around, but if he works out as hoped, that's strong value, especially relative to the contract former GM Jon Robinson gave Dupree. Brunskill's contract details are not yet available.

Outlook: Will the Titans significantly revamp the offensive line after a terrible 2022? That remains a huge question. But the vision is coming into focus. The Niners and Eagles were loaded, and now some of their depth guys are getting bigger opportunities. The Titans have bolstered what could be another salty defense in 2023 without spending a ton. Now, the next question: What are they going to do at receiver?

### LEANER TITANS WR TREYLON BURKS MOTIVATED TO PROVE HIMSELF RIGHT

#### BY JIM WYATT TENNESSEETITANS.COM JULY 29, 2024

NASHVILLE – At some point this offseason, receiver Treylon Burks sent a picture of himself to the Titans showing off his new physique.

It was proof of the work he'd put in during workouts away from Nashville, something he was proud of.

It brought a smile to the face of General Manager Ran Carthon.

"I think Treylon's really grown up," Carthon said. "He's completely bought in. ... I think he's in a really good spot."

A lot has changed since Burks was drafted in the first round of the 2022 NFL Draft by the Titans.

Burks has a new head coach, a new starting quarterback, the franchise has a new GM, and roster has changed dramatically, especially at the receiver position, where DeAndre Hopkins, Calvin Ridley and Tyler Boyd are now regarded as the team's top three threats catching the football.

Burks, heading into his third NFL season, is ready to do his part.

Burks said he busted it this offseason to be ready, and he changed his body in the process.

"I feel terrific," Burks said after Saturday's practice at Nissan Stadium. "I just dedicated myself to it, and just wanted to grind. It's just something different that I wanted to try, and obviously it has helped a lot since we started camp. I started doing it at the end of OTAs and I kept it going all the way through. I wanted to change my body drastically, and I've done that."

#### TREYLON BURKS

So, how did he do it? And, how much weight did he lose?

"A little bit of everything -- running, lifting, eating right," Burks said with a smile. "I have a newborn on the way. I guess it's the dad bod."

Still smiling, Burks said: "I'll let y'all ask coach about my weight, but I am down, a lot. And I feel a lot better."

In his first two seasons, Burks has recorded 49 catches for 665 yards and a touchdown. In 2023, Burks caught 16 passes for 221 yards while playing in 11 games, with nine starts.

Burks wants to do more in 2024, including playing on special teams.

Burks, however, makes it clear he's not focused on proving others right when asked about the praise heaped on him this offseason by teammates, coaches, and most recently, his general manager.

"I am here just to prove myself right, man. I am not here to prove anybody wrong," Burks said. "Just do what God set in front of me to do, that's what I am going to do.

"I would say it's still the same mindset: Just go out there and be myself, don't try to be nobody I'm not. And leave everything else to God."

#### TREYLON BURKS

TITANS' TREYLON BURKS STARTING 2023 WITH NEWFOUND CONFIDENCE AND JOYFUL APPROACH. HERE'S WHY

#### BY JULIAN BASENA NASHVILLE TENNESSEAN JUNE 8, 2023

Treylon Burks is having fun playing football again. Growing into his role in year two with the Tennessee Titans, Burks is focusing more on enjoying himself and playing confidently after an upand-down rookie season.

"I'm out there just having fun, playing with my teammates, just doing my job," Burks said after Wednesday's minicamp practice.

According to Burks, Rob Moore, the Titans wide receiver coach, has been key to his shift in attitude. Out of everything he's learned from the former All-Pro wideout, Burks said Moore has improved his confidence most.

Playing fast, having fun and worrying less about mistakes are areas Burks has seen significant growth. In his rookie year, Burks said he never truly grasped the approach until the end of the season.

"I was just like, 'if it happens, it happens — just move on,'" Burks said.

To start 2023, Burks has recaptured a more aggressive style of play, hunting for contested passes under duress. He's shown some of his ability during minicamp this week.

"That's just stuff that I've grown up (doing) before getting here," Burks said. "It just took time for me to relax and get back to myself and now I'm able to do that."

"It comes from confidence," Burks said, " ... me having confidence going up making those balls and not thinking too much during the route. Just running the route,

having fun, going up and making a play for the team."

His early improvements in 2023 are in contrast to his struggles throughout his rookie season.

Burks, a first-round draft selection in 2022, was thrust into a major receiving role at the start of his career and endured several setbacks. Billed as the replacement for A.J. Brown, Burks missed the majority of his first minicamp and OTAs because of asthma-induced breathing issues.

Due to other ailments, Burks appeared in 11 games (six starts) and recorded 33 catches for 444 yards. He suffered a toe injury that sidelined him for multiple weeks and was also subject to the Titans' quarterback turnover after Ryan Tannehill went down with injury.

Burks' best performances came when quarterback play and attitude were at their best. With Tannehill healthy in Week 11, Burks caught seven balls for 111 yards.

Burks believes Tannehill and additional veteran guidance can build his confidence further.

"That helps out a lot just because (Tannehill) knows what he's talking about so I listen." Burks said. "I haven't been in the league as long as he has just hearing from him and hearing from all the older guys has helped me."

TITANS WR TREYLON BURKS ARRIVES TO OTAS AFTER 'CRAZY' FLIGHT, IMPRESSES QB RYAN TANNEHILL WITH IMPROVEMENT

# BY GRANT GORDON NFL.COM JUNE 1, 2023

Whether it was by land, air or sea, Treylon Burks was going to arrive on time for Tennessee Titans organized team activities earlier this week.

Due to the domino effect of a delayed flight, Burks was forced to make alternate arrangements in the form of flying into Tennessee via a small Cessna.

It was an example of Burks' dedication, but an uneasy journey nonetheless for the 2022 first-round pick who has arrived at OTAs ahead of a season in which he aims to arrive as a viable No. 1 WR for Tennessee.

"That was kind of crazy though," Burks said, via PaulKuharsky.com. "It was real crazy. But I mean, you got to do what you got to do."

The 6-foot-3, 225-pound Burks had his flight from Dallas to Arkansas delayed, thereby meaning his connection to Nashville would be missed, Kuharsky reported. So, after much ado attempting to find a private pilot, Burks landed with Zach Davis. However, it was a tight squeeze of a flight for the bigbodied wideout.

"It was actually the day before where my agent called the guy, but I didn't know the plane was that little," Burks said. "I just thought it was maybe like a little jet or something. Then when we get there, it's just crazy, you know? Everything was alright."

All's well that lands safely, though, and Burks has hit the OTA practice field running ahead of a pivotal season.

Tennessee has a dearth of talent in the WR corps and Burks will need to make some strides in Year 2 after a disappointing rookie campaign.

Though it's merely the spring, so far so optimistic for Burks in the eyes of his quarterback Ryan Tannehill.

"Treylon's grown a lot," Tannehill said this week. "I'm really excited about what I've seen from him. He's flying around."

There was no pun intended by Tannehill, but flying around has been a theme for Burks so far, and that's promising for the Titans.

Burks was selected by the Titans after they traded A.J. Brown to the Philadelphia Eagles.

Following a trade that was largely panned and hoisted undo pressure upon Burks' shoulders, the Arkansas product struggled along with the rest of the 2022 Titans offense. Burks, who deals with asthma and was sidelined with a concussion last year, played in 11 games as a rookie and finished with just one touchdown off 33 catches for 444 yards.

With a year under his belt, though, Burks is impressing early in the offseason.

"He's moving fast," Tannehill said.
"He's moving efficiently. He's coming out and he's working. He's in shape. All great things obviously. He's been able to catch the ball and get open his whole time here, but all the little things that go along with playing the position, being able to see the field, understand the full concept, as opposed to just a route. How he fits in the whole picture. All those things.

"I think he's playing with a lot of confidence right now. So, just want to keep him going, keep him growing. He's doing a lot of really, really good things right now. I'm really happy with his growth and want to keep pushing forward."

Burks is flying high so far in 2023, but just how high won't be seen until the season kicks off in September.

# NEW TITANS WR TREYLON BURKS PUTS HIS BOOTS ON THE GROUND IN NASHVILLE, READY TO WORK

# BY JIM WYATT TENNESSEETITANS.COM APRIL 29, 2022

NASHVILLE – Decked out in cowboy boots, jeans and a dapper white sports coat, new Titans receiver Treylon Burks stepped off the team's private jet on Friday looking – and sounding – the part.

The boots, by the way, weren't just for show for his trip to Music City. Burks, in fact, has several pairs, including ostrich, lizard and snake skin boots.

"I'm just a boots guy," a smiling Burks, who likes to hunt hogs as a hobby, said as he walked through the Titans locker room. "I like my boots."

After being drafted 18th overall by the Titans in Thursday night's NFL Draft, the former Arkansas receiver arrived in town today and said ready to get to work.

"Honestly, words can't explain the feeling I have right now," Burks said. "I am thankful to be here, and for having the chance to live my dream. I just want to do everything God has put in front of me, and attack it like I am.

"I'm happy to be here. I knew that (the Titans) liked me, just from the one-on-one visit that I had with them. But I just played it as: I am just going to let God take care of everything and wherever I go, I am going to be blessed to go there. Now, I feel like I'm blessed to be here, and I'm ready to get to work."

A 6-foot-3, 225-pounder, Burks caught 66 passes for 1,104 yards and 11 touchdowns for the Razorbacks in 2021 to earn first-team All-SEC honors – and get the attention of NFL teams.

During the pre-draft process, Burks said he visited 14 different teams, including the Titans.

"I went three weeks straight flying," Burks said. "I was all over the place, going from one place to the next. I racked up a lot of flying hours."

Burks felt like there was something special in Tennessee, who traded up from the 26th pick – while dealing receiver A.J. Brown to the Eagles in the process – to get him.

As Burks walked the hallways at Saint Thomas Sports Park on Friday, he said he felt comfortable. He was on his way to Nissan Stadium, set to return to the facility for a press conference later today.

"Just how Coach (Mike) Vrabel runs things, and everybody else in the organization, the mentality in the locker room and on the field and practices, I like it," Burks said. "It's about business, going about your business the right way and everything else will take care of itself.

"Just walking around the facility today, being a part of it now, it is a lot different. I am not uptight, all of that. I am comfortable that I am finally here, and I'm ready to get to work."

Titans controlling owner Amy Adams Strunk sent the team's private jet – complete with a Titans logo – to Searcy, Arkansas, this morning to pick up Burks at 11 a.m.

He landed in Nashville around 11:45.

"Just being on that jet, and coming here, that was pretty cool," Burks said. "I am so thankful.

"I am going to go to work every day and take care of my business. I am going to be that team player that is going to motivate everyone around me, that's just who've I've always been. As a young boy playing peewee ball, I feel like I tried to establish myself as a hard worker." Before heading to Nissan Stadium, Burks tackled one more topic during a quick interview on Friday: Hog hunting, as mentioned previously.

Yes, it's true.

"My favorite hobby is hog hunting," Burks said with a smile. "When I was like six years old, we would go out and hunt hogs with my uncle's friends and I just fell in love with it and have been doing it ever since.

"We use dogs, and a knife," Burks continued. "The dogs go out there and bait them, and we come in behind them and catch the hog – and depending on how big it is – we decide whether we kill it or not."

Burks smiled when asked the size of the biggest hog he's ever battled.

"450 (pounds)," he said.

"There was one time when (a hog came after us), but we got up the tree, so it couldn't get us," Burks said, smiling bigger. "It was an adrenaline rush for sure."

Kind of like landing in the NFL.

#### TYLER BOYD

### NEW TITANS WR TYLER BOYD FEELS AT HOME IN TENNESSEE

### BY JIM WYATT TENNESSEETITANS.COM MAY 21, 2024

NASHVILLE – Tyler Boyd took the field with his Titans teammates for the first time on Tuesday, ready to go.

"Came straight into work," a smiling Boyd said after Tuesday's OTA. "It just feels good to get out here and play football again. I've been working out and training, trying to find my way. ... I felt like this was the right fit."

Boyd, who spent his first eight seasons with the Cincinnati Bengals, signed with the Titans earlier this month.

On Tuesday, the veteran receiver talked about his connection with Titans head coach Brian Callahan, his offensive coordinator in Cincinnati, and why it helped lead him to Tennessee.

He also discussed the receiving corps he's joining with the Titans.

"Calvin, I knew him throughout the league, and also Hop," Boyd said of fellow receivers Calvin Ridley and DeAndre Hopkins. "Two great players, and well deserving of their accomplishments and what they do. I can learn from those guys, and they can learn from me.

"And having that trio of us is going to make this whole offense even more deadly."

Boyd has been one of the most productive slot receivers since entering the NFL. According to Next Gen Stats data from 2016 through 2023, he ranked first in the NFL in receptions (390), receiving yards (4,813) and first downs (233) among wide receivers from the slot formation.

In 2023, Boyd had 67 catches for 667 yards and two touchdowns last

season, and he's recorded 513 receptions for 6,000 yards In and 31 touchdowns in 120 games in his NFL career.

Boyd said building chemistry with Titans quarterback Will Levis is important, while expressing confidence in his new quarterback.

"He's a great, talented guy," Boyd said of Levis. "He has to get more experience in the offense, but I think he has what it takes to take this offense to where it should be."

A 6-foot-2, 203-pounder, Boyd was a second-round draft pick of the Bengals in 2016 after playing in college at Pittsburgh.

With the Bengals, Boyd posted six consecutive seasons with a minimum of 58 receptions and 667 receiving yards, and he was one of only nine NFL players to do so each year from 2018 through 2023.

Now, he's on a new team, in a new city.

And, he's excited about his fresh

"It's definitely weird – I'd been with Cincy eight years, this is my ninth year," Boyd said. "Just having a different (uniform) on, it's new beginnings. But I don't look at it like it might be hard, or I have to readapt. I am older, I'm a vet, and I know what to expect.

"These guys around here are all cool, and it feels right. It just feels right. ... This just felt at home to me."

### TYLER BOYD

### WR TYLER BOYD HITS THE GROUND RUNNING WITH TENNESSEE TITANS

# BY TURRON DAVENPORT ESPN.COM MAY 27, 2024

NASHVILLE, Tenn. -- Wide receiver Tyler Boyd landed in Nashville and wasted no time joining his new teammates on the field

Boyd, who signed with the Tennessee Titans on May 13, admitted it was "a little weird putting" a different uniform on after wearing the Cincinnati Bengals colors since being drafted by them in 2016, but nonetheless, he was out there the very next day.

The veteran said he's excited about his new beginning thanks to some familiar faces, like cornerback Chidobe Awuzie -- who Boyd got to line up against in his first practice like they did when they were teammates with the Bengals. Awuzie signed a free-agent deal with the Titans in March.

Boyd said his sights were always set on Tennessee despite going on visits with other teams, mainly because of the familiarity he had with new Titans coach Brian Callahan after their five seasons together in Cincinnati previously.

"Obviously Callahan is here and that's my guy," Boyd said of the former Cincinnati offensive coordinator. "He's a heckuva coach, and I've been a part of his offense for a while now, so I just felt like it was a good fit. It just felt right."

Quietly Boyd has carved out a role as one of the league's most productive slot receivers over his career. According to Next Gen Stats, Boyd ranks first in receptions (390), receiving yards (4,813) and first downs (233) among wide receivers from the slot since he entered the league.

It's the perfect match for Callahan who had hoped someone would

emerge as the Titans' slot receiver when asked about the position before the draft in April.

"He's definitely got an advantage over any normal free agent because he's been in quite a bit of the offense in terms of names, expectations, route details, and coaching points he's heard over the last five years," Callahan said.

As an OC, Callahan was able to rely on Boyd to be a steady presence in the slot -- especially during the development of quarterback Joe Burrow. Now that same presence will be asked to help second-year quarterback Will Levis get command of the offense.

"It's a huge benefit for a young quarterback," said Callahan, who's already seen Boyd go up to Levis and discuss route adjustments.

Levis said he texted Boyd as soon as he heard the Titans agreed to terms with him and told him he can't wait to learn things about the offense from him.

"It's cool to be able to watch all these cutups of him balling out, making all these plays and on the teach tape running these routes exactly like how we're telling everyone else to," Levis said. "That's going to be some great insight to hear from a guy who's been in the offense and knows what it's like when the bolts are flying."

Given Boyd's experience, Levis can count on him to always read the coverage and make sure he's in the right place. There will be times that call for Boyd to veer away from the dedicated route and settle into a better location according to how the defense plays.

"If I know he expects me to be 3 more yards from the hash then I'll be there," Boyd said. "It's kind of a psychic thing based off of experience in the offense."

Signing Boyd marks the completion of a positional turnaround that saw the Titans' wide receiver group go from lackluster to appealing. Boyd joins fellow free agent addition Calvin Ridley and last season's receiving leader DeAndre Hopkins for the Titans to create a formidable trio of pass catchers for Levis to throw to.

Having already played alongside Tee Higgins and All-Pro receiver Ja'Marr Chase, Boyd once again finds himself in a group of receivers that will compete for targets and look to push each other.

"I can learn from those guys, and they can learn from me," Boyd said. "As long as we can all feed off of each other and complement each other, that will take us to the next level."

Hopkins feels the same way.

"Anytime I get the chance to compete against anyone, I'm trying to outcompete them and outdo them," Hopkins said. "That's only going to make the team better."

Now it's up to Callahan to stir it all together and serve up a potent offense unlike the one that averaged less than 18 points per game over the last two seasons.

### A FATHER, A SON AND THE BOYD'S HOMETOWN SUNDAY

# BY GEOFF HOBSON BENGALS.COM SEPTEMBER 29, 2021

Tyler Boyd starts Sunday's win diving into a Heinz Field end zone.

Brian Boyd, wearing his son's No. 83 Bengals jersey, wasn't quite in his seat yet to watch Tyler Boyd walk to midfield at Heinz Field for Sunday's coin flip and the start of another passion play with the Steelers.

But when you've missed everything for the last eight years and you've been watching your son play on a TV you're sharing with your fellow inmates, it's OK you missed it when he won the toss because you saw both of you win the day.

Brian Boyd was most definitely in his seat when Tyler Boyd made one of his special plays that linger with you. He, quite naturally, converted a third down and then refused to go down - Pittsburgh style - when he bounced off Steelers linebacker Melvin Ingram and steamed into the end zone with the first touchdown that sent the Bengals on their way.

Brian Boyd's cousin got them the tickets and came up from D.C. Brian would have got them, but his cousin wanted to treat even though he'd be wearing a Steelers jersey. Was he really going to wear the Bengals jersey, he asked Brian.

"Even though I grew up a Steelers fan, I love my son more," Brian Boyd says. "I told my cousin, "Yes, I'm going to show my support.""

"I get excited every time I see him play. Even when he was little. I'm always going to support him."

It's not the first time Brian saw Tyler play Heinz. The means streets of Clairton are just 13 miles away as the crow bends around the

Monongahela River. He thinks it was his junior year when he saw the Clairton Bears win the Western Pennsylvania Interscholastic Athletic League playoffs ("The Wipple," Tyler says) on the way to another state title his son would craft at Hershey Park.

"He did everything," Brian Boyd says. "He passed. He ran it up the middle. He caught it."

Then Brian Boyd was gone. He signed a plea deal that sent him to the Federal Correctional Institution in McDowell County, W.Va. One of 42 people indicted in a sweep of a major drug distribution network, the papers said, and Brian Boyd had one last appointment the day before he left

"I told him," Brian Boyd says, "not to follow in my footsteps. If I found out when I was in there that he had gotten into trouble, it would have killed me."

But there he was Sunday, cheering as Tyler Boyd bounced the Bengals into the lead just like he was leading the Beard from down river.

"Then I started looking around and some people were yelling at my cousin, 'Hey, you brought a Bengals fan,'" Brian Boyd says, cackling all the way. "He said, 'That's his son.' Then when they figured out I was his father, they were saying, 'Congratulations.' They were pretty nice."

Congratulations all the way around. Tyler Boyd knew his father growing up, but he barely remembers when he lived with him. Now they're starting to get the years back since Brian was released in time last year to see Tyler play in the NFL for the first time in his five seasons.

Another win. This one over Tennessee at Paul Brown Stadium.

"It's kind of picked up where it left off in terms of the fluidity of the relationship," Tyler Boyd says. "He didn't come back any different (to me). That's what I love about it. He's a great guy. He wants to be around. He's not there because I'm in the league. He wants to show his appreciation and support me."

Boyd's mother is a force of nature. While she kept Tyler and his older brother Brian off Clairton's mean streets that engulfed their father, Tonya Payne was a full-time social worker. At various times she supplemented the household income by also tending bar, as well as serving as a scorekeeper at basketball games, and then working an overnight shift as a caretaker at a mental health facility.

When Buffalo fans sent the donations flowing in the wake of Tyler's 49-yard touchdown catch on the final snap of the 2017 season that put the Bills in the playoffs, the former scorekeeper turned youth league director converted the Western Pennsylvania Youth Sports Association into a year-round, multi-sport organization. When her son signed a \$43 million extension two years ago, the number of teams and kids kept growing.

"She was the disciplinarian," Brian Boyd. "I guess I was maybe easier on them because they were boys."

If you want to know how Tyler Boyd bounced off Melvin Ingram for his first NFL touchdown and first NFL win back home, it goes back to Brian Boyd and the Clairton neighborhood.

Some guys want to make a play. Guys like Boyd have to.

"I can't even tell you," Tyler Boyd says. "Where I'm from, it's either ball and you get offers or a lot of people tend to go into the streets. But that wasn't really my second option. I wanted be somebody. I wanted to make something out of myself. My mom and my step-pops, they did a great job after he left to take me down the right path."

Brian Boyd, 49, played for Clairton, too. He was pretty good, but before he graduated in 1991, he tore up his knee. He still has a pin it and he wasn't going to get an offer.

The thing is, Tyler could see what was going on. Brian would always check in and give him what he needed, but it came with a lesson.

"Where we come from, that's all you see is drug deals," Brian Boyd says.
"Me being his father, I couldn't sugar- coat that ... I would explain to him, 'You can't do this. You've got to be better than what I'm doing."

Brian Boyd says he wasn't an addict, but he was addicted. Addicted to the money.

"We were struggling, we needed help in that area. I've got a daughter. I know what that means," says Tyler Boyd, who was also listening to his father's warnings. "That's any father. Every father wants to put all the pressure on their self and not their kids. Coming where I come from, it's hard. It's a struggle."

Both knew deep down a price would be paid. Tyler Boyd can't imagine how hard those eight years were for his father. He visited maybe once or twice. Brian would call when he could to ask about family. "He's got two daughters on his other side. My (seven-year-old) daughter. He missed my transition from high school to college. Then from college to the league."

But last Sunday was so much better than all the other Sundays. Sitting with this cousin. The rest of the family a few rows away and they would get together and chat. The Steelers jerseys congratulating him.

"It killed me every Sunday," Brian Boyd says. "I could sit there and watch every game. Monday night. Thursday night. You have to share a TV, but when they found out he was my son, they'd put the game on. It got to be they'd come get me. 'Hey playing.' your son's Brian. Hopefully the game would be on and you just wouldn't have to catch the highlights. there. Sometimes after I would go back to my room and I would sit. Depressed. I missed his whole college (experience). I won't lie. It affected me."

But Brian Boyd has some advice: "Stay focused."

Tyler Boyd turns shallow throw into 22-yard gain on third down

He made a promise to his mother before she died not to go back to prison. He visits Clairton only to see family. He lives not far away but it may as well be a million miles away. Tonya calls him when Tyler's daughter has a dance recital or anything at school.

"I'm doing pretty well. I'm just working keeping my head above. I pretty much keep to myself," Brian Boyd says. "My mother said, 'You need to make that promise and you need to not leave your kids anymore.' I can't go through it anymore."

He works as a home health care aide doing laundry and cutting grass and in order to stay busy, he landscapes after hours and on his days off.

And he watches his son beat the Steelers at Heinz for the first time. At some point this season, he'll take another trip to Cincinnati. They call. They text.

"He'll call me before a game and wish me good luck," Tyler Boyd says.

"I'll wait a few days after a game before I call," Brian Boyd says. "I know he's beat up and looking to rest."

But the days of hurting sound like they're gone.

### **BILL CALLAHAN**

TITANS HC BRIAN CALLAHAN THANKFUL TO HAVE HIS FATHER, BILL, ON COACHING STAFF

# BY JIM WYATT TENNESSEETITANS.COM FEBRUARY 16, 2024

NASHVILLE – New Titans head coach Brian Callahan won't have to look far for valuable advice on just about anything.

He hired his dad, veteran coach Bill Callahan, as the team's offensive line coach, and he arrived with quite a reputation.

"He has been the gold standard in this business," NFL Network analyst Brian Baldinger, a former NFL offensive lineman, said of Bill Callahan. "He knows how to develop players, develop a line. He's an amazing offensive line coach. You couldn't get a better hire."

Bill Callahan brings 46 years of coaching experience to the Titans, including 25 years in the NFL and six as a head coach (two at Oakland and four at the University of Nebraska).

Callahan joined the Titans after four seasons (2020-23) as the offensive line coach for the Browns. During his time in Cleveland, the Browns qualified for the playoffs twice and in 2022, the team recorded the third-highest rushing total (2,490) in franchise history. In 2021, the Browns led the NFL in rushing average with a 5.09 mark, which was the highest by a Browns team since 1966.

"I learned a lot from him, not only technique and fundamentals, but also how to be a pro," Browns guard Wyatt Teller said of Callahan, from the Pro Bowl. "He's a hard, hard coach, so they're getting their work worth down there. ... Those guys are going to be getting a lot of work, but I know it's going to pay off."

Brian Callahan on Wednesday discussed hiring his father publicly for the first time.

He thanked the Browns for allowing his father to leave, considering he was still under contract.

"I wasn't sure he would be, contractually allowed to," Callahan said. "But they were aware enough to know the uniqueness of the situation and allow it to continue to go down that road. So appreciative of that perspective from them and allowing it to happen."

When the Browns freed up Bill Callahan to leave, Bill made it clear he wanted to join his son in Tennessee.

Bill Callahan was the Head Coach for the University of Nebraska for four seasons (2004-07), and he spent six seasons (1998-03) with the Oakland Raiders, including his final two seasons as Head Coach.

During his time in the NFL, he has spent 22 seasons coaching the offensive line and seven years as offensive coordinator. He has guided 14 offensive linemen to a total of 35 Pro Bowl selections.

"I would say, as far as experience goes, there's not really anybody that has more in all the different facets of an organization," Brian Callahan said of his father. "He's been a head coach in college and the NFL. He's called plays in the NFL. He's been arguably, in my opinion, the best offensive line coach in football for a long time. His experience and his wealth of knowledge. He's probably forgotten more football than I know. And so, it's a huge asset to us to have him. And again, not just because that's my father, but because of his experience as a football coach. And again, there's not many better out there. Nick (Holz) worked for him a long time ago. I would argue that they're probably both very different people at this point. My dad in particular. But just the ability to have that knowledge, experience, wisdom, perspective, on all the things that go on from top-to-bottom in the football process, not just the

coaching. And so, to have that available to us is huge, and trust me, he'll have quite a bit of input and ability to help us along the process."

#### **BILL CALLAHAN**

TITANS ASSISTANT BILL CALLAHAN SELECTED AS PFWA 2024 PAUL "DR. Z" ZIMMERMAN AWARD WINNER

# BY JIM WYATT TENNESSEETITANS.COM JUNE 4, 2024

NASHVILLE – Titans offensive line coach Bill Callahan has been selected as a 2024 Paul "Dr. Z" Zimmerman Award winner by the Professional Football Writers of America (PFWA).

Callahan and Chiefs defensive coordinator Steve Spagnuolo were both announced on Tuesday, and they became the 24th and 25th recipients of the Dr. Z Award, which was instituted by the PFWA in 2014.

The Dr. Z Award is given for lifetime achievement as an assistant coach in the NFL. The award is named for Zimmerman, who covered the NFL for 29 years as Sports Illustrated's lead pro football writer.

The veteran Callahan was hired as offensive line coach with the Titans earlier this offseason.

Callahan has coached 25 seasons in the NFL, and 46 seasons overall. During his time in the NFL, he has spent 22 seasons coaching the offensive line and seven years as offensive coordinator. Callahan has guided 14 offensive linemen to a total of 35 Pro Bowl selections.

Prior to joining the Titans, where he's serving on his son Brian's staff, Callahan spent the previous four seasons (2020-23) with Cleveland as the O-line coach. He also coached with Washington (2015-19), Dallas (2012-14), New York Jets (2008-11), Oakland (1998-2003; including 2002-03 as head coach), and he began his NFL career with Philadelphia (1995-97). He was head coach at Nebraska (2004-07) as part of a 15-season collegiate coaching career, and he also spent two seasons in the high school ranks.

PAUL "DR. Z" ZIMMERMAN AWARD WINNERS (For lifetime achievement as an assistant coach in the NFL): 2014 - Jim Johnson, Howard Mudd, Fritz Shurmur and Ernie Zampese; 2015 - Dick LeBeau, Tom Moore and Dante Scarnecchia; 2016 - Monte Kiffin and Wade Phillips; 2017 - Bud Carson; 2018 - Joe Bugel and Emmitt Thomas; 2019 - Gunther Cunningham and Mike Westhoff; 2020 - Bill Arnsparger and Romeo Crennel; 2021 - Rod Marinelli and Bobby Turner; 2022 – Leslie Frazier and Greg Knapp; 2023 - Don Martindale, "Wink" McKittrick and John Mitchell: 2024 - Bill Callahan and Steve Spagnuolo

### BRIAN CALLAHAN

# NEW HEAD COACH BRIAN CALLAHAN FEELS LIKE HE FOUND THE PERFECT FIT WITH TITANS

### BY JIM WYATT TENNESSEETITANS.COM JANUARY 25, 2024

NASHVILLE – Brian Callahan got emotional.

At other points during Thursday's introductory press conference, the new Titans head coach showed some fire.

With plenty of questions about the team's roster, his coaching staff and the challenges ahead in turning the Titans into a contender again, Callahan made one thing clear when asked what he wants to see from his team on a consistent basis.

"Resilient and relentless," Callahan said. "You want your team to have those two qualities, and if you have those things, if you are resilient and can handle the ups and downs, the good and the bad, and you are relentless in how you approach every day at work, every day at practice, every game you play, your results, they'll come.

"If you turn on the tape and you watch the Tennessee Titans, I hope those are the two words that come to mind."

Callahan arrives in Tennessee after 14 years of NFL coaching experience, including the past five seasons as the offensive coordinator for the Cincinnati Bengals.

Callahan was a popular candidate on the NFL circuit, with trips planned for Carolina and Atlanta after his visit to Tennessee.

But the Titans convinced Callahan to stay in Nashville. Callahan said it became evident to him the Titans would be the best fit for him and his family, and the two sides struck a deal

"It felt just like the place I was at (in Cincinnati)," Callahan said of the

Titans. "And I mean that in the most complimentary way possible, because I loved being there. You felt the atmosphere here, you felt the intensity, you felt the want to be great. And when I walked in here Monday for the interview, that's one of the things that stood out. There's a lot of passionate people here that want the Titans to be a great football team. I felt like, "That's where I want to be."

"I felt like this was the perfect fit for me."

Over the past three seasons (2021-23), when as Callahan served as offensive coordinator in Cincinnati, the Bengals offense ranked in the NFL's top 10 in several categories: sixth in scoring (24.9), seventh in passing (250.8 yards per game), seventh in red-zone efficiency (61.5 percent), 10th in third-down percentage (41.0) and sixth in time of possession (31:00).

Callahan played a key role in developing Bengals quarterback Joe Burrow, just like he had an influence at previous stops with the Raiders, Lions and Broncos with quarterbacks Derek Carr, Matthew Stafford and Peyton Manning.

On Thursday, Callahan discussed Titans quarterback Will Levis, saying he likes his competitive spirit, and ability.

But now he has an entire team to coach, and he'll do it his way.

"My coaching style is consistent, my demeanor is pretty consistent," Callahan said. "I pride myself on being a great teacher, that is first and foremost. As a coach, that is all you really care about is how well you can teach and articulate to the players what they need to do. I have plenty of intensity. I have a pretty laid-back demeanor most of the time, as you guys will see, but when it is time to make corrections and bring the energy that is necessary, I can do that. But my coaching style is a teaching coaching style.

"We're trying to make sure that our guys know exactly what to do, how

to do it, and they can go execute at a really high level and as fast as humanly possible."

FROM THE NFL COMBINE: BRIAN CALLAHAN SETTLING IN AS HEAD COACH OF THE TITANS, EVEN IF THINGS AREN'T SETTLING DOWN

### BY JIM WYATT TENNESSEETITANS.COM FEBRUARY 28, 2024

INDIANAPOLIS – Brian Callahan strolled out of his hotel lobby early on Wednesday morning, on the way to visit with some of the prospects in this year's NFL Draft.

Callahan barely made it out the door before Chargers coach Jim Harbaugh approached him, shook his hand, and congratulated him. Callahan, in turn, congratulated Harbaugh, for his championship season at Michigan, and his own new gig in the NFL.

The coaches then headed down the escalator and into the busy hallways at the Indianapolis Convention Center, here at the NFL Combine, en route to Lucas Oil Stadium.

Callahan has had countless interactions this week, his first combine as a head coach.

"Getting a lot of 'Congrats'," Callahan said with a smile, "and I appreciate it. It's been really cool, to see everyone's excitement for me, being happy for me and all that. It makes all of this even more exciting."

It's been just over a month since Callahan was introduced as the next head coach of the Tennessee Titans. His life has been a whirlwind since, as he's worked to hire his first coaching staff while also juggling tasks at the office, from meetings with coaches, scouts, players, other team officials, media, along with a few appearances with season ticket members.

Free agency, and the NFL Draft, of course, are two big events on the horizon.

Callahan keeps a running list in the Notes app on his phone when something pops in his head he could forget.

Along the way, he's received plenty of advice.

One exchange stuck out: It was with Colts General Manager Chris Ballard.

"Just make sure you enjoy it, and have fun," Callahan recalled Ballard telling him. "He told me, 'You are ready for it, you are prepared, so enjoy it.' And I have tried to do that – enjoy the process of it all. I have had fun, and I have enjoyed it. And, he also said: Take your time. Don't be in a rush, and don't feel like you have to get everything done in one day."

A long-time assistant, most recently as offensive coordinator with the Bengals, Callahan said he's learning the flow of his day is different as a head coach.

But he is having fun as he's settling in, and prepares for what's on the horizon.

Two men he worked with in Cincinnati – Bengals head coach Zac Taylor and Bengals Director of Player Personnel Duke Tobin – said here at the combine Callahan was clearly ready for the next step.

"They're getting a good coach and we're losing a good coach," Tobin said of Callahan, and the Titans. "They're getting a guy that is a hundred percent ready for the job. Brian has the exact personality that you want in that position. He's super bright. He's a people person. He relates well to players, to staff, to everyone in the building. He's grown up around football. He's got a tremendous amount of great ideas and thoughts. He's got the right demeanor and personality. So, it's a great hire for them and it's a big loss for us. We really enjoyed our time with Brian. I knew he was ready. I knew he had, it was just a matter of another team identifying that and they did and we're really happy for him."

When Titans General Manager Ran Carthon reached out to Taylor about Callahan, he gave him a strong endorsement as well.

"He sat right by my side for five years, and became one of my best friends," Taylor said of Callahan. "He was ready for the opportunity and was a big part of our success. And I'm confident he'll be a big part of their success in Tennessee."

Callahan's first month on the job has included a lot of work, away from his family. Callahan's wife and two kids remain in Cincinnati, so they try and connect via FaceTime either early in the morning or at night. His days have been so busy, in fact, some days fly by before he realizes he hasn't checked in. The entire Callahan family plans to move to Nashville after the current school year, when they'll find their new home.

For now, Callahan is living in an apartment in the West End area.

He's eaten at places like Kayne Prime Steakhouse and Pelato in Germantown.

"Been to a Predators game," he said, "and looking forward to going back. They're hot right now."

Callahan once took a stroll down Broadway to get a feel for the city. When he's been out, he's occasionally been recognized.

"I've been pretty anonymous, I think, but a few folks have come up, which is kind of new for me," he said. "Everyone has been very kind and welcoming. A lot of hellos, and 'Welcome to Nashville'. It's been a nice welcome."

Most of Callahan's time, however, has been spent at Ascension Saint Thomas Sports Park.

On most days, he's there early, and out the door at 9 p.m., which is closer to a regular season schedule than an offseason one.

But there's been work to do, and people to get to know.

At a recent staff meeting, Callahan put up pictures of four or five people with the team, and called on folks to see if they knew them.

"It's one of those things to remind people: Get to know people who work here," Callahan said. "I do it just as much for me as I do for them."

Callahan is still getting to know players returning from last season.

He's called a good number of them, but not all. Some have gone out of their way to stop by his office. He'll get to know all of them when the offseason program gets under way on April 8, a date he's looking forward to.

Some, he's already getting to know well.

"I joke with Ryan Stonehouse all the time," Callahan said of the team's punter. "I think he's been in the building every single day I've been there — every Saturday, every Sunday. If I am in the building, I am going to see Stoney at some point. So, I've seen the most of him. Obviously, Will (Levis) has been around a little bit. He always stops by when he is in the building."

As Callahan headed toward his meeting with the prospects this morning, he gave a quick detail on what he's looking for in players.

High character, being coachable, consistent, and a passion for football are traits he's looking for. Callahan also wants speed and explosiveness on both sides of the football.

The past month has given Callahan a taste of what's on the horizon.

It's also made him hungry for more.

"As a head coach, there's a lot to do for sure," Callahan said. "But I have not felt overwhelmed by any of it. A lot of it, I felt like I knew was coming. And I feel really prepared for it. I haven't had any moment

where it's like 'Oh man, this is a much bigger deal than I thought it would be. I feel really good about it. I'm really, really excited."

### HOW THE BENGALS CREATE AN EARLY GAME SCRIPT AND THE HISTORIC RUN ITS PRODUCING

BY PAUL DEHNER JR. THE ATHLETIC NOVEMBER 10, 2023

The Athletic has live coverage of Bengals vs Jaguars on Monday Night Football.

CINCINNATI — As Monday afternoon turns to evening, cleanup crews and stadium staff still buzz through Paycor Stadium. They work to restore order to a building that shook at the epicenter of the football world less than 24 hours prior.

While fans scroll through replays, social media content and the latest round of pundit declarations that Joe Burrow is back, Cincinnati Bengals offensive coordinator Brian Callahan hides out in his office already mentally transitioned to Sunday.

"I'm pretty deep into Houston at this point," he said.

Meanwhile, coach Zac Taylor weaves through meetings and media requirements. Children scurry through the tunnels, trailed by their mothers, for the weekly family night for the coaching staff.

As beautiful as it would be for Callahan to rewatch the Bengals pounce on an opponent early for the fourth consecutive week, the November grind allows little time for him to bask in the glow.

Time to start building next week's script.

Whatever's working for Taylor, Callahan and the Bengals' staff on these sleepy Mondays needs to continue.

The first two drives over the last four games have netted seven touchdowns and one field goal. That includes three consecutive games scoring back-to-back touchdowns to open up leads they wouldn't relinquish.

With a healthy Burrow at the helm, they've been more than good. They've been historic.

The last time the Bengals opened three straight games with back-to-back touchdown drives was 1985. The last time any team accomplished the feat was Green Bay in 2020.

STAT	LAST 4	2022	NFL AVG (220	
Points/drive	6.5 (1st)	2.5 (BUS)	2.1	
EPS/play	0.49 (1st.)	.02 (1016)	10.1	
10X	87.5% (tel)	31.3 (805)	22.9%	
FessX	FRE (1863	71% (2nd)	59,7%	

The drives include six passing touchdowns to four receivers, a completion percentage of 85 percent and a passer rating of 138.1. They've run 74 plays but have even reached third down only nine times.

Outside of marveling at the franchise QB, how are they doing it?

"You've got to credit the coaching staff," Burrow said. "The scripts are a collaboration, but it comes down to Zac and Brian that come up with those plays."

Understanding this run of improbable efficiency requires an examination of the staff's process of creating an early-game script and the nuanced objectives of the approach.

The process for Callahan opens with pinpointing the general collection of plays.

"I usually try to carry over a lot," he said. "I've always found that teams and good offenses have carryover. You don't have to start from scratch every week."

Specifically, he'll track back to previous games against similar schemes. In the case of Houston, Texans coach DeMeco Ryans left a similar system behind in San Francisco.

"Are there some things in the San Francisco game plan that we've practiced, installed and repped that we didn't call?" Callahan said. "And

yes, there inevitably always is. You always start there, carry over as much as you can because you only have so many hours in the day."

Finding the carryover eventually blends into looking for advantages playing off their own tendencies from recent weeks.

"You try to figure out, 'What are our wrinkles for this week?" Callahan said. "And that's usually based on a couple of things, based on what have we shown. ... 'How do we add a layer to it?'"

A prime example is a screen thrown to Ja'Marr Chase in the second quarter against Buffalo. The play was essentially the same formation and motion as an explosive completion to Tee Higgins the week prior against San Francisco. Only, this time, rather than Chase serving as an orbit motion decoy, the play was redesigned as a screen.

One missed block threw it for a 2-yard loss and a forgotten play on an otherwise memorable night, but it was wide open. A great idea foiled. The quest for the next one is always around the corner.

After a week of practice and repping the next cycle of core plays, they whittle down the expected early play calls by Friday afternoon and into Saturday morning.

"Brian gives thoughts, (offensive line coach/run game coordinator Frank Pollack) gives thoughts," Taylor said. "We talk about them Saturday morning as a staff and formulate it. Then we talk to Joe."

The dialogue with Burrow usually revolves around any plays he thinks were left off or picking between two plays to push up into the early script.

Taylor says there are moments — including one during Wednesday's practice — when Burrow will suggest a play from that day get elevated to earlier in the game, but typically those conversations occur closer to game day. As with all things Bengals offense, Taylor

TITANS HC BRIAN
CALLAHAN'S OPENING
MESSAGE TO TEAM
CENTERS ON
RESILIENCY,
RELENTLESSNESS

### BY JIM WYATT TENNESSEETITANS.COM APRIL 10, 2024

NASHVILLE – New Titans head coach Brian Callahan held his first team meeting this week, and his message was clear – he wants his team to be relentless, and resilient.

Also, he wants guys to feel comfortable, and to be themselves.

The Titans began their offseason program on Monday, which Callahan referred to as "an orientation."

"We're trying to lay expectations, guidelines, what we want our team to look like," "(The opening Callahan said. message) was two things: Two critical factors that we want our team to be when you turn our tape on is relentless and resilient, and they got that message the first day. It's a huge part of what I believe in. And, then the other part of it is, just some very simple things that we have expectation-wise. I don't do rules, I don't have a lot of things they need to abide by, but I want guys to be themselves. I want guys to be on time, and I want to protect our team. That is what I live by. So that's sort of the first opening message that they got. The opening message was certainly we want to be a relentless and resilient football team."

Callahan, formerly offensive coordinator with the Bengals, was named head coach back in January.

In the first few weeks on the job, Callahan hired his first coaching staff. Callahan has been busy in all facets since, making trips to the NFL Combine, the NFL owners meetings, and pro days, in addition to working with his new staff, gearing up for the start of the offseason program.

For the Titans, that started on Monday with Phase One.

Callahan said he's been pleased with the attendance right out of the gate.

"There's been great energy with all the players in the building," Callahan said. "I just felt the excitement. Any time there is change, you can handle it one of two ways: You can be disappointed by it, or you can be excited and ready to embrace whatever comes your way. I think these guys have done a great job embracing the newness of it all, and the excitement of what's to come, and I've appreciated that from them. I've felt really good about the start we've had this week."

The Titans are scheduled to hold a veteran minicamp from April 22-24.

The team's rookie minicamp, which will follow the NFL Draft, is scheduled for May 10-13.

The Titans will hold voluntary OTAs in May and June, along with a mandatory minicamp from June 4-6

The offseason program will end in mid-June, and training camp will begin in late July.

"We are going to coach as hard as we can, as much as we can, for the time we are allotted," Callahan said. "And whoever is here is going to be here. But I have been very pleased with our attendance so far this week."

wants to lean into his quarterback's preferences.

"It depends on the whole team you're going against," Burrow said about what he looks for in an early script. "A lot plays into it. You want to get a little bit of everything — runs, passes, the whole game."

There's a line of thought about early scripts that most of the first 15 plays are set in stone. The concept was innovated over 40 years ago in Cincinnati with Paul Brown and Bill Walsh.

The game has evolved as has the early-script dynamic.

"The only play I know for sure the order it will be called is the first one," Taylor said.

After that, any of the top plays Taylor likes could be bumped down as situations dictate and send him to other corners of his 11×17 play sheet for answers. The sheet is situationally categorized, so the idea of 15 plays is a fallacy. In fact, it's rarely that number, typically trending higher.

"There's no special sauce," Taylor said. "It's just a bunch of calls I know I really like and want to make sure I get to in the first half."

The objective of getting to them early goes beyond merely picking plays they believe will work, though.

"Especially an opening script, you're setting things up," Callahan said. "They're showing things that are different and you're also at the same time trying to see how they're going to play. So maybe you're probing them at the same time. That's why you try to throw 12 personnel under center out there. What are they going to do? What's their reaction? OK, now that's how they're going to play it. Here's what's next for that. It's sort of a back and forth that's like a chess match."

Taylor and Callahan agree the process isn't overly complicated,

especially when they have been doing this together for five years and together with Burrow for four.

There have been periods when the offense struggled through the early drives, specifically in 2021 when seemingly every game involved a comeback sparked by a play just before halftime.

RIVES	LAST 4 GAMES	2022	2021
irst. 2 drives	6-50 (Ist.)	S'700 (F-009)	1.35 (3016)
test of game	1.38 (29th)	2.30 (50h)	2.56 (3mi)
engals EPA/p	lay splits		
engals EPA/p	lay splits	2022	2021
		2022 .02 (100A)	2021 28 (32nd)

Part of the evolution of early success for the Bengals has coincided with Burrow's growth as a passer. The Bengals are the most pass-heavy team in the league on the first two drives — 73 percent versus 60 percent after — unsurprising considering they are among the most pass-heavy throughout.

"Nobody says you have to run the ball to open the game," Callahan said. "You really want to run the ball at the end of the game."

Taylor interjects that many of those throws were called runs, RPOs or passes to the edges, which count as runs in their mind.

Either way, Burrow's ability to mitigate the risk of aggressive calls, specifically early in a game, allows the Bengals to always be hammering the pedal out of the gate.

"We've definitely (been) leaning more aggressive early in games this year as Joe has gotten healthy," Callahan said. "Let's say we have a really good play-action shot we like or something that could generate an explosive, let's not hold on to it. Let's put it out there early. Some of that is Zac knowing if I just call these things, Joe is going to make the right decision and if we don't have it, check it down."

Taylor feels he's always leaned toward aggressive plays early. He runs through a list of examples from his early seasons throwing a go ball to A.J. Green on the first play of Burrow's second career game to opening last season's "Monday Night Football" game against Buffalo launching a deep shot to Chase for a pass-interference penalty on the first play.

The key, in the minds of Taylor, Callahan and Burrow, lives in finding a balance between attacking to put teams on their heels early, probing with different formations and, most importantly, finding easy completions for Burrow to quickly establish a rhythm.

"You want to see the ball completed, you want to move the ball down the field," Burrow said. "You want to take chances, too. You want to take shots."

Oh, yeah, and one other minor detail.

"It's just, let's go score touchdowns," Taylor said.

Defensive coordinator Lou Anarumo fully understands the challenge of combating a team with a consistently dynamic early script. Specifically, the legend of Andy Reid in Kansas City.

"He's the standard when it comes to that," Anarumo said.

As the first quarter bleeds into the second against the Chiefs, Anarumo finds himself airing the same questions on repeat across the headsets.

"Are we off the script yet? Are we off the script yet?" Anarumo said with a laugh. Whether against the Chiefs or not, he acknowledges the dynamics can change notably once the early plays are exhausted.

"They are going to practice it and be ready to go, they know what is getting called," he said. "There is no indecision by the players. They know what call is coming into the huddle. But once you get them out of that, there can be some indecision in how the game is going."

It's fair to wonder how much indecision has come into play for the Bengals. The confounding nature of this four-game stretch has been what happened after the first two drives. The Bengals rank 29th in points per drive and 26th in EPA/play from that point forward. Each game produced its own circumstances and justifiable excuses. You have a fumble from Irv Smith in San Francisco as well as multiple plusterritory stall-outs against Buffalo that should have produced points.

There's no sense the game is playing out differently after the early drives or that the offense is being exposed when the core offense takes over the call sheet. "We got to be better, obviously," Taylor said, but outside of the Seattle debacle, these haven't been discouraging drives or full of ugly three-and-outs. The Bengals are actually above average, ranking 12th in three-and-out percentage in those situations (32 percent).

Plus, they've often been running the four-minute offense to salt away wins when the situational objectives again change.

The stalled and busted drives have made evident that despite four consecutive victories and Burrow heating up to elite, the room for growth is still vast.

Considering the current roll, that's one scary concept for the rest of the league.

"There's a moment where we need to go hammer it and we just haven't," Callahan said. "Both of those games should have never been close. That's where I get the most frustrated. We are really competing with what we are capable of. We are capable of so much more. In the moments when you have to not let a guy off the mat, you have to knock it out. That's the next step."

WHAT MAKES BENGALS OFFENSIVE COORDINATOR BRIAN CALLAHAN A RISING NFL COACH

BY DAN POMPEI THE ATHLETIC AUGUST 30, 2022

CINCINNATI — One minute left, and the Bengals and Jaguars are tied at 21.

On second-and-13, Jaguars defensive coordinator Joe Cullen calls for a zero blitz. Bengals quarterback Joe Burrow checks to a screen pass to tight end C.J. Uzomah — the perfect counter move — and Uzomah goes 25 yards to set up the winning field goal.

Of course, credit for the long gain on the play went to Burrow.

But it also should have gone to Peyton Manning.

From 2012 through 2015, Bengals offensive coordinator Brian Callahan worked with Manning in Denver as an assistant in various capacities. It was Manning who influenced Callahan to prepare for every possible pressure and make him understand that the protection plan is the most essential part of any game plan.

"It's one of the things most deeply ingrained in me from my time with Peyton," Callahan says, "I spent hours combing through tape for Peyton, finding all the blitzes, drawing them up, presenting them to him. He always wanted answers — what calls to make to get the blitz blocked, what plays to check to, how to make a team pay for blitzing him. (Now) I always want to give Joe as many answers as he needs for what he might encounter."

Before the game against the Jaguars, Callahan studied Cullen back to his days as a defensive line coach with the Ravens. He suspected a zero blitz might be coming with the game on the line and advised Burrow accordingly, Callahan's understanding of exceptional quarterbacks has elevated him and his teams.

"He's seen a lot of successful quarterbacks and how they worked, and that experience has helped us," Bengals coach Zac Taylor says.

"The more exposure you can get in this league to players and systems that are successful, the better you are if you are willing to learn," says Matthew Stafford, another quarterback Callahan has coached. "He's always finding ways to be a better coach by learning from players as well as coaches."

The quarterbacks in Callahan's past tell the story of where he's been. And they also reveal where he's going.

### Randall Cunningham

In a closet of a home not far from Paul Brown Stadium, there is a porcelain figurine of Cunningham, depicted as the quarterback of the Eagles. During a move long ago, one of the figurine's legs was broken. It was glued back together and remains in the box it came in, protected by the original Styrofoam.

Callahan's father, Bill, who later became head coach of the Raiders and now is the offensive line coach of the Browns, was the Eagles' offensive line coach in the mid-1990s. As a seventh grader, Brian served as a ball boy for the team during camp. Cunningham asked him to play catch once, and they struck up a relationship.

And then one day Cunningham gave Callahan that figurine, a treasure still.

"What an awesome moment it was to receive that," Brian says. "I was in awe when I saw him. He was so big. He was a superstar at the time, but he was so nice to me, so gracious."

Previously, Brian had spent many days around the Wisconsin football team with his brother Danny when Bill was the offensive coordinator. To hear Bill tell it, they were "gym rats."

But playing catch with Cunningham at Eagles camp and watching how a star quarterback carried himself was something special, and the first of many significant quarterback intersections in his life.

#### Rich Gannon

The Raiders were preparing for a training camp practice in 1998 when Gannon called over Callahan, then a high school freshman who also played quarterback. They chatted as Gannon warmed up. From then on, Gannon talked to him a little every day.

Callahan always had questions.

"Why did the coach call that play against that defense?"

"Why did you throw to this receiver instead of that one?"

"Against this look, should you expect blitz or coverage?"

Gannon was known for being all business, but he admired young Callahan's curiosity and respectful approach. He gave him pointers about throwing mechanics and footwork, and he especially tried to teach Callahan about the mental part of quarterbacking — the attributes that too often are minimized but were Gannon's NFL lifeblood. He told him about the importance of work ethic toughness, preparedness, and explained why amazing throws have less to do with winning games than amazing decisions.

Callahan learned the most by watching Gannon interact with others.

"He was very demanding," Callahan says of the quarterback who was voted NFL MVP while playing for Callahan's father in 2002. "He didn't care. He wanted to win. It was my first time seeing somebody like that where it was, either you do it right, at the level I expect, or I'm

kind of done with you. I was in awe of that kind of command. He wasn't always nice. He was prickly. But he was brilliant."

This, Callahan thought, is what a quarterback should be like.

In the evenings, Callahan followed his father to the offensive installation meetings. There, he watched head coach Jon Gruden, offensive coordinator Marc Trestman and other coaches install plays for Gannon and the other players. Then, it was Gannon asking questions.

Says Gannon, now an analyst with CBS Sports and NFL Radio, "He soaked it all up."

#### Tim Tebow

The 2007 Heisman Trophy winner was one of the most beloved athletes in the country when he became the starting quarterback of the Broncos in 2011. His biceps were prettier than his passes, but Tebow's performances were enchanting in a way most football coaches could not understand.

Head coach John Fox and offensive coordinator Mike McCoy knew they could not win with Tebow in a conventional system, so they decided to incorporate option plays into the offense. This was before the pistol offense became the flavor of the day and zone reads became standard in every playbook. Callahan, the team's offensive quality control coach at the time, had played in the option at De La Salle High School and coached it at Serra High School, so the other coaches asked for his help designing a run game that fit with Tebow's skill set.

"We watched all his tape at Florida and tried to figure out how to bring college concepts to the pros," Callahan says. "We did a bunch of stuff nobody was doing at the time."

Tebow was unlike any other quarterback, but he helped Callahan learn to work with other quarterbacks.

"The big takeaway was find things players do well and do it," Callahan says. "We all want to throw it 30 times for 300 yards, but that wasn't what we had. You have to work around whatever it is they can do. It has nothing to do with the kind of system you want to run. It has everything to do with putting your guys in the best position to be successful."

### Peyton Manning

The Broncos replaced Tebow with Manning, and Callahan was given a critical responsibility as an offensive assistant: informing Manning of opponents' tendencies. In the later stages of the season, Manning also assigned Callahan and the backup quarterbacks to research each opponent and make a presentation the day before the game.

"Cally — everybody called him Cally — was there all night, early in the morning, breaking film down nonstop," Manning says. "It's a grind. I like coaches that are willing to do that. Some coaches just want to skip right to being a full-time position coach, coordinator, head coach, but Cally going through the grind made him learn a lot as a coach."

Working with Manning, Callahan learned the meaning of accountability.

"You had to go through everything because he did, and then he tried to find holes in whatever you told him," Callahan says. "We were playing Cincinnati. I tell him they never bring this safety blitz when the corner is in this position. OK. He writes everything in his notebook, this horrible chicken scratch. So the next morning, he opens his notebook and tells us to call up a specific play. He said, 'You said they don't bring this blitz when they have this look, but they did it here.' He had gone like two years back. It was his way of showing me that what I did wasn't good enough. At that moment, I said I would never be wrong again."

Eventually, Callahan earned Manning's trust. Manning says Callahan played a significant role in his late-career success.

"It was a whirlwind ordeal coming to Denver, trying to get established and coming off an injury," Manning says. "Cally helped a lot with my transition. He was a big part of my journey."

Watching Manning's wheels turn made Callahan understand how a coach's wheels need to turn. Manning did everything at the highest level, from watching tape to giving interviews to broadcasters in production meetings. He was so intense in walkthroughs that he often came off the field drenched with sweat. Manning's routines, focus and structure were blueprints for Callahan to share with every quarterback to come.

"It was," Callahan says, "like getting a Ph.D. in quarterback play."

#### Matthew Stafford

When Callahan became the Lions' quarterbacks coach, he was working in the same offense he did with Manning. So naturally, Callahan tried to handle Stafford how he and the other Broncos coaches dealt with Manning.

But Stafford was different from Manning in the way he perceived, related and played, so Callahan had to adjust. Whereas Manning left no doubt what he wanted and how he wanted it, Callahan sometimes had to coax things from the laid-back Stafford.

"I realized not everyone is Peyton, and they don't have to be," Callahan says. "I figured out there are a lot of different ways to be good. I absolutely loved coaching him, but I had to coach Matthew differently than Peyton."

It helped that Dan Orlovsky, then a veteran of 11 NFL seasons, was Stafford's backup. Orlovsky counseled Callahan on how to connect with Stafford.

"What I did with Peyton, that's not for everybody," Callahan says. "Dan helped me mold what I taught to the personalities I was teaching."

Stafford appreciated Callahan's experience with Manning, but he didn't necessarily want the same play calls.

"Some of the things Peyton really liked, maybe I didn't, and vice versa," he says. "Brian had an ability to navigate that, communicate that and explain why Peyton liked something. I would say why I didn't, and he found ways to make those dynamics work. He was always great at it."

Callahan found Stafford to be intelligent, instinctive, tough and committed. He was relatable in all corners of the locker room. So he focused on building around those attributes.

In addition, Stafford had arm talents that were fantasy for Manning.

"The offense we were running was probably called a little different than when Peyton was running in Denver," Stafford says. "We probably took a couple more shots down the field here and there. That's what makes a coach a good coach, being able to get the most out of his players and understand strengths and weaknesses."

Without flexibility, Callahan learned, he wouldn't have a chance.

### Derek Carr

Seventeen years after Callahan was a high school kid sitting in on Gruden's install meetings with the Raiders, he joined Gruden's staff in Oakland as quarterbacks coach. In Gruden's second stint as head coach of the Raiders, his quarterback was Carr, who was very different from Gannon and every other quarterback Callahan had been around.

Callahan found Carr intelligent, resilient and adaptable, and also sensitive.

"Being religious is very much a part of who he is, and he would preach," Callahan says. "He didn't like people cussing and he didn't like negative talk. You have to learn to work with that. I'd try not to cuss."

Gruden, subsequently, tried to reach Carr in his colorful way by instructing, correcting and sometimes berating his backups. The head coach demonstrated how he could get his points across without ruffling Carr.

For every situation, Callahan learned, there is a workaround.

Joe Burrow

In 2021 when Burrow was rehabbing from knee surgery, Callahan told him how Manning returned from neck surgery nine years earlier. Even though their injuries differed, Callahan knew Burrow could benefit if he could think like Manning did during his comeback.

Callahan preached patience, as he had seen it benefit Manning. He told Burrow to be open with his feelings and encouraged him to ask the Bengals staff for what he needed. He told him recovery isn't linear, that there would be tough days for him as there had been for Manning.

Burrow won the 2021 comeback player of the year award, and part of the reason, he will tell you, was the Manning mindset.

Callahan talks with Burrow about all the quarterbacks in his past. Sometimes it's just telling an amusing story, but often it's passing down a lesson, or as Burrow puts it, giving him a "nugget."

"I've got a lot of experience with these quarterbacks and Joe's the perfect person to impart all the things I've learned because he's able to handle all of it," says Callahan, now a veteran coach at 38 years old. "He's in the early stages of his career, and hopefully it can help him develop at a rapid rate. You get veteran players, and their minds are made up about a lot of things. But

Joe is always open to hearing new ideas. There are things he's still impressionable about."

Callahan meets with Burrow and the other Bengals quarterbacks during morning installation sessions and for post-practice film review. He is responsible for base down game planning and oversees red zone plays and the protection plan, so they frequently interact in the lead-up to games. Play calling is Taylor's responsibility, but Taylor says he and Callahan have a constant discussion between plays and series.

Burrow led the Bengals to the Super Bowl earlier this year in his first full season as a starter, but Callahan believes he has a lot of room for growth. Callahan thinks his quarterback has Hall of Fame potential and has even thought about what Burrow's induction speech might sound like.

He sees Burrow as a blend of Manning, a Hall of Famer, and Stafford, a potential Hall of Famer. Like Stafford, Burrow can toggle between easygoing and fierce. Manning thrived with control; Burrow is the same way.

Callahan subsequently has given Burrow "the keys to the offense." That means Burrow has autonomy at the line of scrimmage as well as input and veto power on concepts in game plans.

"If I don't feel great about a certain route on a concept, I bring it up and there is no hesitation about changing it," Burrow says. "That's not always the case with all the coaches you play for. Some are very adamant it's their way; run it how the play is supposed to be run. That's not how Brian does it. That's empowered me to go out and play free and fast and physical and really understand what I'm doing."

As the Bengals prepared to play the Chiefs in the AFC Championship Game last season, Burrow told Callahan he preferred to have wide receiver Ja'Marr Chase run a fade on the backside of a red zone concept instead of the route

Callahan initially intended Chase to run. Callahan listened to his quarterback and changed the route. Late in the third quarter of the 27-24 Bengals' victory, Chase scored on a 2-yard reception from Burrow on the fade Burrow had suggested.

With Burrow, Callahan has used what he calls "my Tebow lesson" — finding the things the player does well and asking the player to do them repeatedly. For Burrow, that means a healthy dose of mid-range routes — Callahan says "his intermediate accuracy is the best in the NFL" — and consistent downfield shots to Chase.

Burrow appreciates Callahan as a coach and more. Burrow is not a small-talk guy. But Callahan asks about his family. He tries to make him laugh.

"I consider us friends, which is rare to consider yourself as a player to be friends with a coach," Burrow says.

Burrow is glad to have found himself in Callahan's path. And if the chain is unbroken, another transcendent quarterback will find himself there.

Burrow: "I thought he was going to get a head coaching job last year (he interviewed with the Broncos). I was anticipating having a new offensive coordinator. When his opportunity comes, I know he'll make the most of it and be a great head coach for a long time."

Stafford: "He is comfortable with himself and he knows the game. I think the sky's the limit for him."

Manning: "I've been really proud of him. He's got fire in him, and at the same time, Cally is in control. It's the perfect mix. He's got a great demeanor for a quarterbacks coach, offensive coordinator or head coach in my opinion."

Gannon: "I don't think there's any question he'll be a head coach. Brian's going to get that opportunity and he's going to be really good at it."

From playing catch with Cunningham, to peppering Gannon with questions, to finding plays for Tebow, to poring through tape for Manning, to adjusting his message for Stafford, to finding workarounds with Carr, to empowering Burrow, Callahan has developed a deep understanding of how to help a quarterback maximize his gifts.

And that deep understanding is a commodity that can take coaches places.

WHAT MAKES BRIAN CALLAHAN SO INVALUABLE TO ZAC TAYLOR AND BENGALS

BY MIKE PETRAGLIA CLNSMEDIA.COM AUGUST 26, 2021

CINCINNATI — Calling plays in an NFL game isn't a one-man job. It hasn't been for a long time. Look no further than the Bengals to understand the unique relationship between a pair of coaches with Super Bowl experience on their resume.

Head coach Zac Taylor has the final call on gamedays but what's truly important to understand is the process that goes into every play, the voices in the room that have real input and the orchestration that figures into the compilation of all the choices on the menu that Taylor has in his hands on the sidelines.

Brian Callahan has the title of offensive coordinator and, with the Bengals, that's literally his job. On many teams, the head coach entrusts the coordinator with designing and calling the plays.

But in Cincinnati, where the head coach has an extensive background in working with offenses at the college and pro level, Taylor prefers to pull the trigger during the game.

So then, what exactly does Callahan do for Taylor?

"The nice thing about having a head coach that calls the plays, they still have to do all the things that head coaches have to," Callahan told me. "Roster management and he still has to worry about anything else that comes up, defense, special teams. Those things are all things that he has to think about during the week. So, he relies on me specifically to advance everything else. So, offensively I move forward with the plan and then he catches up as he has time."

Both Callahan and Taylor have been offensive coaches on Super Bowl

staffs, Callahan in 2013 and 2015 (Broncos) and Taylor 2018 (Rams).

"He might not be in every meeting with the staff, I'll run most of those they'll catch up with whatever we do," Callahan adds. "Whatever we've got to catch up on. I do a lot of previewing of each situation. So, I'll put out a list of first, second down passes together, and it's usually a really long list of things, and then I'll get together on Tuesday night and take an hour and a half to go through and cut that list. He says I like these things here. I have these ideas. I'm going to put in here. We just kind of flow through the conversation."

Conversation and communication are two key words to keep in mind when thinking about the working relationship between Taylor and Callahan. Conversation and communication lead to decisive decision-making on gameday.

"He helps balance things when I'm not around and I'm doing head coach things, and Frank (Pollack) is doing the run game. He does a good job of meshing that as well and making sure the communication is great," Taylor said of the invaluable service Callahan provides. "I could probably talk for hours about the value that Brian has to our team because it is tremendous. And I think the players see that, how smart he is.

"He's been around some of the most successful offenses in the history of football and he's seen some of the all-time greats do it. He knows what the standard should be and what it should look like. When he communicates with the group, it always hits the nail on the head because he's been there, done that. It's where we want to be, and he does an outstanding job for us."

In speaking with both for this look behind the curtain at what goes into play-calling, it's clear that the relationship works well. The results, as both will admit, haven't always been ideal but it's the process that must be refined and perfected before the engine starts firing at optimum RPMs.

That's what the first two seasons have been about for Taylor and Callahan, who have known each other a long time.

"We think the same and what I mean by that is I could disappear for a few hours doing head coach things and he really just keeps things smooth and on track and by the time I get back it's not a different thought process of what I would've followed myself," Taylor told me this week. "And that's from our interactions over three years, that's from our interactions of 10 years of phone calls before that because we never worked together before that. Working summer camps together and talking ball and talking scheme."

When Taylor was putting together his staff after he was hired in January of 2019, he knew who one of his targeted hires would be.

Callahan had just completed a season as quarterbacks coach with the Oakland Raiders and already had a Super Bowl ring with the 2015 Denver Broncos, working with two of the most brilliant minds in NFL offense, Gary Kubiak and Peyton Manning. And with Manning in particular, he knew one thing as the leader of the offense on the field stood above all else.

"Preparations. His preparation was so maniacal," Callahan told me. "So detailed as a quarterback, he has to prepare just like the coordinator does, just like the play caller does. (He would) always think about the game plan, how we're trying to attack, what we're trying to attack, how we're going to deploy our people against whatever they show us. And it's a really intense way of going about it. The way he went about his business and the urgency of how you had to attack all those small things and make sure you're all on the same page all the time."

But Taylor and Callahan understand clearly that being on the same page doesn't mean you agree all the time. "As we watch tape, that's not to say we don't disagree," Callahan said. "We have plenty of times where I like to play and I'll stand up and fight for it, getting some idea and then it'll work in the game. And then they say, 'good job' and vice versa out the plays that I don't like it. He has that we may come up with a but whenever we're done and we leave the room on the same page with what we're going to do, for that meat for the game, and how we're going to go attack."

When Peyton Manning was leading the record-breaking Broncos offense from 2012-2015, Callahan was an offensive assistant to Kubiak and the Hall of Fame quarterback. Taylor wasn't afraid to tap into Callahan's access to some of the greatest offensive minds in the history of the game.

""Why did Peyton Manning do this?" I remember texting him that all the time in 2014 or 2013," Taylor said. "(Callahan) is not afraid to tell me what he thinks if I'm screwed up in some way or if we should be doing things differently, which you have to have in this profession. There can't just be people telling you that you do a good job and everything's great."

During the weekly meetings, every coach has the option to sell their unit, whether it's run-game coordinator Frank Pollack or wide receivers coach Troy Walters.

"It'll be anything to the red zone and third down," Callahan said. "Each one of our coaches has an area they're responsible for, so they can pitch. Third down, Walters does Red Zone, whoever it is, we preview that area. We go through and we build the list, and the idea is to have a list of things to choose from and then Zac and I go through and then cut it down and make sure we we're fine, whatever it is we're going to run. The good thing is that Zac and I see football very similarly. We see a lot of the same.

"Ultimately when you get to game day, you've got a pretty good idea of

how things are going to come off your call sheet for the most part. It's not a whole lot of guessing when we get to game day. We're all pretty much in lockstep with how we see it."

"You need people that can balance that for you. Brian absolutely does that," Taylor said. "Maybe that comes from being a son of a coach, maybe that's just his personality, whatever it is, he's just got the right tone about him to where he makes sure we're always doing things the right way."

Callahan's father, of course, is Bill Callahan, someone with his own extensive and successful pedigree in the game. Bill Callahan, who serves now as the offensive line coach in Cleveland, coached quarterback Rich Gannon and the Oakland Raiders to their last Super Bowl in 2002.

"There's probably no one has had a bigger impact outside (the game)," the younger Callahan told me. "He's the most impactful person in my career, just outside of being my father, just as my just as a mentor and he's seen so much. He's coached for so long. He's been a head coach. He's called plays, he's been in college (Nebraska). He's done it all at a really high level for a long time.

"And the things that he says, the advice, he gives the perspective that he has on things where I might get real mad about something and I might be all bent out of shape about how something went that game and he just goes, 'mad for, what? Is that going to do to help me? What did you what do you do to fix it? How do you fix the problem?""

Those are the words Callahan is most likely to apply now, knowing everything he does over his first two seasons in Cincinnati. It's not so much about what went wrong but making adjustments in games and move forward. It's making adjustments week to week so your offense is playing its best and most football meaningful after Thanksgiving.

If you think father and son talk shop a lot, think again. Besides the obvious that they're on separate sides of a very intense AFC North rivalry, father and son keep their conversations to life's lessons, not strategy.

"He's always been a huge, huge influence even till now, we don't talk about each other's teams very often, try to keep those things out of our conversations, but just general football, career advice, wisdom, all those things," the younger Callahan said. "Huge, huge, huge role in my development, as a coach and helped me get to where I'm at and will continue to help me for all the years that I do this. I'm sure."

HOW A COACHING LINK TO PEYTON MANNING HAS HELPED BENGALS QB JOE BURROW

BY BEN BABY ESPN.COM DECEMBER 17, 2021

CINCINNATI -- When quarterback Joe Burrow was looking for things to do last year during the throes of the COVID-19 pandemic, Cincinnati Bengals offensive coordinator Brian Callahan had the perfect suggestion.

Watch tape of Peyton Manning.

Manning joined the Denver Broncos during Callahan's six seasons as an assistant with the franchise. While Burrow prepped for his rookie year from the basement of his childhood home, the 2020 top overall draft pick watched and studied Manning.

Callahan's time with Manning and Denver didn't just have a big impact on Cincinnati's 37-year-old offensive coordinator. That time has also indirectly played a key role in Burrow's development as he looks to turn the Bengals into a playoff contender.

"The biggest thing that makes it applicable is Joe is very much wired the same way," Callahan said of Sunday's trip to Denver to face the Broncos (4:05 p.m. ET, CBS). "And he can handle those things, and he wants to handle those things. It's not for every quarterback."

Callahan landed with the Broncos in 2010 as a quality control assistant. Manning, a member of the Pro Football Hall of Fame and five-time NFL MVP, arrived in Denver for the 2012 season.

As Manning led the Broncos led to two Super Bowl appearances, including a victory over the Carolina Panthers in 2015, Callahan worked his way up the ranks, eventually becoming the team's quarterbacks coach. And for the young assistant, it was an education in what it took to play the position at the highest level.

"The 'no stone unturned' type of mentality that Peyton had that was required of all of us that were around him," Callahan said. "I thought that's been probably the biggest foundation of how to prepare a quarterback how to play in the NFL and what's required of the staff, what's required of the quarterback."

When Callahan had the opportunity to work with Burrow, those experiences proved beneficial. Of course, there was already a strong link between Burrow and Manning.

The Burrows and Mannings got to know each other well as Burrow participated in the Manning Passing Academy before his transcendent 2019 season at LSU. Before the draft, Manning and Burrow shared a conversation that lasted roughly 45 minutes. Burrow took copious notes that he referenced during his rookie season.

And when it came time to watch tape on how to operate as an NFL quarterback, Callahan pulled up Manning's highlights, helping Burrow work on things such as his vocal command at the line of scrimmage and his pre-snap mechanics. While he didn't copy and paste anything into his own game, Burrow certainly took notes.

"Every quarterback works on their own game in the offseason and likes to improve what they can do," Burrow said Wednesday. "But at the end of the day, they're going to play the way that they play and can take concepts and eyes and stuff like that and footwork."

Burrow is coming off one of his strongest periods of football ahead of the showdown against the Broncos (7-6). In the fourth quarter and overtime of the Bengals' 26-23 loss to the San Francisco 49ers, Burrow was a combined 11-of-15 passing for 210 yards and two touchdowns.

Bengals OC Brian Callahan says Peyton Manning's constant search for how to exploit a defense is a trait the hall of famer shares with Joe Burrow. Andrew Hancock for ESPN

Bengals coach Zac Taylor, in explaining his regret of not leaning on Burrow more in the loss, gave Burrow some very heady praise.

"You can also put the ball in your quarterback's hands, because in 15 years we're going to look back and he's going to be a Hall of Fame-type of quarterback, and give him a chance to win us the game," Taylor said Monday.

Burrow is trying to match Manning and lead the Bengals (7-6) into the playoffs in his second NFL season. While Burrow doesn't check the notes from their 2020 conversation, the two have remained in touch.

"He texted me on Thanksgiving and all that good stuff," Burrow said Wednesday. "He has been good to me."

Even though it's early in Burrow's career, Callahan can see a lot of similarities between him and Manning. Both are always looking to find the answers to questions presented by defenses and exploit them. Each have raised the level of expectations for everyone around them and set a standard to be met by players and coaches, Callahan said.

And in a decade or so, maybe current Cincinnati coaches are pulling up Burrow film to show their young, aspiring quarterbacks, much like Callahan has done for Burrow with Manning.

"They are very much built the same," Callahan said. "And hopefully when we look up in 15 years, he's had the same type of career and the same accolades are dumped all over him."

### BENGALS HEAD COACH ZAC TAYLOR HANDS OFF PLAY-CALLING DUTIES TO BRIAN CALLAHAN ... FOR A DAY

BY JAY MORRISON THE ATHLETIC JANUARY 25, 2020

MOBILE, Ala. — Bengals head coach Zac Taylor and offensive coordinator Brian Callahan have a unique Saturday routine that helps them prepare for the game the following day.

They play fantasy football but with a twist.

Rather than drafting players, they're crafting ideas. Taylor will pick a recent NFL game and grab the game book, which includes all of the playby-play data, and right before they have their final team meetings of the week Saturday night in the hotel, he and Callahan will role-play their way through the chosen game using down and distance and other situations to see what they would call if presented with the same variables.

"It's just a chance for us to work through the game plan we have for that week," Callahan said of their Saturday night in-season ritual. "We'll try to look at a game that might be the style of game and similar to how we're going to have to play that next day. If you're playing a really good defense, well let's pick a game with a really good defense because you tend to get into more third downs and see more third-and-longs. You're punting the ball more and it's a field possession game, and all these things start to marinate throughout the week and when it comes to Sunday, you've talked about a lot of those things before they happen, and it's easy when they come up. You're ready for it."

Saturday afternoon in Mobile, Ala., they added another element to their brand of fantasy football, skipping the role-playing and instead employing role reversal as Taylor handed Callahan the play-calling duties for the Senior Bowl at Ladd-Peebles Stadium.

Taylor explained the thought process behind the decision Thursday afternoon during a break between meetings and practice.

"I thought it would be good for Brian," he said. "And at the same, I've been interviewing (assistant coaches) a lot, so Brian really formulated the game plan with the rest of the offensive staff. He's got total ownership. I decided to just let him take it and run with it."

The other part of the equation is that allowing Callahan to create the game plan and call plays freed Taylor to be more involved in the process of evaluating players, which was the No. 1 priority for the coaching staff this week.

"I've got to really pay attention to these defensive prospects as well as the offensive guys," Taylor said. "So for me to have all my time and attention over there on the offense, calling plays and deciding what schemes we're going to run isn't the best way to spend my time. I need to be more involved with these defensive guys because there's a good chance there's going to be a heavy emphasis on them for us in the draft."

Callahan's play calling got off to a great start as the South offense won the coin toss, elected to receive and went 65 yards in seven plays to take a 7-0 lead after a 16-yard touchdown pass from Oregon quarterback Justin Herbert to Florida running back Lamical Perine.

But the South wouldn't reach the end zone again until there was 6:08 remaining as the North, coached by the Lions, cruised to a 34-17 victory.

"Procedurally, it was good," Callahan said. "It was fun to call plays. The pass protection was a little shaky from time to time, so we had to make some adjustments and make sure we helped the edges, but it was a lot of fun."

Saturday was just the second time Callahan has called plays since he became an NFL coach in 2010. The other was in the fourth preseason game in 2018, when Raiders coach Jon Gruden gave Callahan the opportunity for many of the reasons Taylor did in the Senior Bowl.

The outcome of the game had little meaning and Gruden had other, more pressing things to do.

"It's kind of a common practice in that fourth preseason game because the play caller is usually the coordinator and in most cases, the coordinator is getting ready for the opening-day opponent," Callahan said. "In Oakland, we kind of split the team. The starting guys that weren't going to play in the fourth preseason game were getting a couple extra days to work on Week 1, so me and three other guys coached the rest of the team through that game, put the game plan in, installed it, taught it.

"For Jon to allow me as a younger staff member and the quarterback coach to call a game meant a lot. Those guys are competing for jobs and they're trying to make teams. That wasn't lost on me. It was important. It's not important in the grand scheme of it's not going to go on my record and it's not going to be anything that anybody looks at or even remembers that I called that game. But it was important for me to do a good job for those guys and put them in position to have success. I didn't take it lightly. And I don't think you get better at calling plays unless you call plays."

In that first experience, Callahan called a win as the Raiders beat the Seahawks 30-19. But that wasn't the only difference between that experience and the Senior Bowl.

Taylor informed Callahan he would call the plays even before the staff left for Mobile. Because of the nature of the event, an exhibition all-star game, Callahan didn't have to go heavy into the scheme. But the dynamics of the Senior Bowl also created some extra work as Callahan

had to change all of the terminologies.

"He had to do that because these guys are going to scatter and go play for a lot of different teams," Taylor said. "So there were a lot of things that we tweaked so that players didn't have our information and walk away from the game with if they took good notes. As we were getting on the plane to come down here, I'm looking at the call sheet and some of the words I didn't even know because he had changed everything."

The biggest hurdle Callahan faced in the Senior Bowl was a trainwreck of an offensive line. The North registered eight sacks against the trio of South quarterbacks — Herbert, Oklahoma's Jalen Hurts and Colorado's Steven Montez — and added several more pressures, two of which led to interceptions.

The South lost two offensive linemen to injuries during the game and four others never suited up. Oregon's Calvin Throckmorton was a late addition, arriving in Mobile late Tuesday night after the first practice.

Throckmorton also was a late addition during a humorous scenario late in Saturday's game. The South had recovered a North fumble two plays after a missed field goal, and when the South's offense took the field, it had only four offensive linemen.

That's because Throckmorton was doing an interview on the sideline with former Bengals offensive lineman Dave Lapham for bengals.com, and neither realized there had been a turnover and Throckmorton needed to be on the field.

"I thought I heard someone yelling, but we had our backs to the field and had no idea," Lapham said. "Brian came over to me after that and said, 'We're down to five linemen. Do you think you can play?"" "We were a snap away from a tight end having to play tackle," Taylor said

While talking Friday night about his opportunity to call plays, Callahan mentioned how it would be a watered-down version of the offense because he wouldn't need to make any scheme adjustments. But he found himself doing exactly that because of all the injuries and the linemen's inability to block the North's edge rushers.

"We ran it a lot more than we'd like to in an all-star game, but we're trying to help those guys so we could at least have a chance to get something," he said. "We couldn't push the ball down the field much. We had a hard time holding on to it and we had to help the edges some, too, so we had to adjust in that manner."

Another unusual element to Callahan's day as a play caller was just a few snaps after the Throckmorton situation.

With the South trailing 31-10 and only a few minutes remaining, Tennessee wide receiver Jauan Jennings made a request for a specific route. Callahan told him he would call it, but then he had to pull Jennings out of the huddle to get different personnel in.

Callahan sent Jennings — and his requested call — back in one play later, and the wide receiver caught an 18-yard touchdown pass from Hurts.

"We had some challenges today, but I enjoyed the process," Callahan said. "It was good experience."

GM RAN CARTHON MOTIVATED TO TURN TITANS AROUND, AND PROVE OWNERSHIP RIGHT

BY JIM WYATT TENNESSEETITANS.COM FEBRUARY 29, 2024

INDIANAPOLIS – Ran Carthon just received a promotion, with a bigger title and, contractually, more control.

As Executive Vice President/General Manager of the Titans, Carthon has a new head coach in Brian Callahan that he's fired up about, and as he looks ahead, he has some big ways – a premium draft pick and plenty of cap room – to improve the football team he's in charge of rebuilding.

He's both flattered, and motivated.

"You can't ask for a bigger honor to be bestowed upon you than for an owner to put their trust in you," Carthon said from the NFL Combine. "I want to prove Miss Amy right. I know how much this means to Miss Amy, what this organization means to her and the family. So yeah, I want to prove her right.

"My No.1 thing is to always give this city and this state something to be proud of, and that's how I approach every day. Even though contractually I have roster control and these things, Cally and I are still going to make every decision together. Even in the moments that we disagree, we are going to find a way to come to the best resolution because it is not just solely about me, it is not solely about him. It is about making the best decision for the organization, and that's what we're going to do."

Carthon, Callahan and the Titans have plenty of work to do, of course.

On the heels of the team's 6-11 season, Titans controlling owner Amy Adams Strunk decided to part ways with coach Mike Vrabel.

There's been plenty of speculation that the decision was about more than just the results, but the results were reason enough. After all, the franchise hasn't won a playoff game since the 2019 season, and teams in 2020 and 2021 went one-and-done in the playoffs, quickly quashing bigger expectations. The Titans lost seven straight games to close out the 2022 season, blowing a big lead in the AFC South in the final month of that season, to finish 7-10. The franchise has lost 18 of its past 24 games over the past two seasons while being riddled by injuries, and plagued by insufficient offenses. The magic Vrabel used to win close games earlier in his regime vanished somewhat in 2023, when the team lost seven one-score games.

Now, Carthon has a big role in helping to get things back on track. Last month, Carthon's duties expanded to include all areas that impact the football team, including roster control, team activities and personnel decisions including draft and free agency acquisitions, oversight of Callahan and his coaching staff, and scouting.

Callahan, hired from a big group of candidates, said working with Carthon in his first month on the job has been "incredible."

"As you guys know, Ran's a relationship builder," Callahan said of Carthon. "It's kind of his superpower, I like to say. But us being on the same page, if you're on the same page with the front office and the coaching staff, you can really do a great job finding the right people and right players to fit your team when everyone's looking for the same thing. And so that part's been really fun. I enjoy being around Ran every day. And Chad Brinker too. Between me, Ran, Chad and Anthony Robinson, we probably are in and out of each other's office probably 10, 12 times a day. I mean, we're always talking, going back and forth. But it's been a really, really fun partnership to build and relationship to start to grow with. It's been a blast."

Carthon is excited about it, too, of course.

But, as Carthon shared the Indianapolis Convention Center hallways with Callahan, and not Vrabel, here at the combine, he was also completely prepared to answer questions about his previous partnership with the franchise's former head coach.

While spreading optimism about what's ahead with Callahan, Carthon, when asked, also cleared up a few things about his relationship with Vrabel then, and now.

And, he said he feels some responsibility for things working out like they did, with Vrabel out of a job.

There are plenty of theories about how things unfolded inside the walls of Ascension Saint Thomas Sports Park as it relates to decision-making in the last year, of course.

NFL Network analyst Charles Davis provided this one in an interview with Tennessee Titans.com:

"When you're the GM, and you have a coach like Mike Vrabel, you are trying to work in tandem, in concert, with somebody like that, but Mike Vrabel has a presence, he's a force of nature, and he's not even trying to be – it's just who he is," Davis said. "And that force of nature (now) not being there gives Ran Carthon a chance, maybe his voice will be quote/unquote heard, not that it wasn't, but people will get to look at him with new eyes.

"It's just how it works – Mike was the established guy, and Ran was the new guy. Ran wants to be collaborative, and now he'll have a chance to do that with Brian."

Carthon said he and Vrabel did work together through issues, after he arrived in Tennessee, from San Francisco, following Vrabel's fifth season with the team.

While they didn't see eye to eye on everything, they worked things out.

A part of Carthon regrets not publicly clearing some misconceptions up about their relationship earlier, and he said that's a lesson learned.

"Mike deferred to me sometimes (on decisions), and I deferred to him," Carthon said. "There were guys that I didn't have exposures to that had been with the team, that I said: 'Hey Mike, you spent more time with this guy, and you know him a little bit better than I do, so I'm going to defer to you.' I did defer to him sometimes, but that's part of being in a partnership. But he deferred to me as well. It's a two-way street.

"People made so much about he and I's relationship that was completely false. At least from my vantage point, we never had an argument, we never really had much disagreements on players."

In fact, Carthon said he's remained in touch with Vrabel even after his departure. The two have wished each other well in their own endeavors since.

Carthon said his 16-year-old daughter sees a photo of herself – with Vrabel – every time she picks up her phone.

"Mike and I have texted since, and he congratulated me when we hired Cally," Carthon said. "If you look at my daughter's screensaver on her phone, it's her and coach Vrabel, because they had a really close relationship. If there was any true beef between us, it wouldn't happen that way. Even when we let (Mike) go, my daughter reached out to him, and he texted her back. And they have a good relationship. ... There's no real animosity (with us) or anything like that."

"I have so much respect for Mike and what he has done, and what he has meant to this game. Of course, you wanted it to work out, and I feel responsible for why it didn't, and you have to. But with where we are with Cally, it's onward and upward."

Yes, onward and upward.

On the final day of February, the Titans are less than two weeks away from the start of free agency, with money to spend. The Titans rank among the top teams in the NFL in cap room.

The Titans have the seventh overall pick in the first round of the draft, with eight picks total.

While questions surround the future of running back Derrick Henry, there are reasons to be optimistic about the team's young quarterback, Will Levis, who just completed his rookie season.

In many ways, it's a fresh, new start for Carthon.

He has high hopes, and yes, plenty of motivation.

"Our long-term goal," Carthon said, "is to build this football team into a consistent winner."

### HOW TITANS GM RAN CARTHON GOT HIS DREAM JOB

### BY TURRON DAVENPORT ESPN SEPTEMBER 4, 2023

NASHVILLE, Tenn. -- As Ran Carthon was being introduced as Tennessee Titans general manager in January, his mind flashed back to 2003.

The thought brought a smile to his face. Carthon was a senior at Florida when his then-girlfriend, Heaven, asked him what he wanted to do for a living.

"I told her, 'One day I want to be a GM of an NFL football team," Carthon said. "She later told me that she almost stopped dating me because she never met somebody that lived in la-la land."

Carthon thanked myriad people during his speech before he smiled at Heaven, who's now his wife, and said "Honey, today that dream comes true."

Carthon became the fifth GM of the Titans since the franchise moved to Nashville in 1997, achieving a goal dating back to childhood. It was an arduous process. He employed unconventional methods to get his foot in the door after spending 2004 to 2006 as a running back with the Indianapolis Colts before finishing the second half of his third and final season with the Detroit Lions.

"He can connect with anyone," Houston Texans coach DeMeco Ryans said of Carthon, whom he worked with in San Francisco. "Everybody is Ran's best friend. He's ... very relatable, very personable."

CARTHON'S PASSION FOR scouting started in 1995, when he was 14 years old and studying draft previews. When draft day came, he and his younger brother would record the all-day event on their VCR. Carthon watched each selection, rewinding and scribbling the picks on his "little legal pad."

That passion only grew in Indianapolis.

Future Hall of Famers like quarterback Peyton Manning and running back Edgerrin James were pivotal for his development on and off the field. He had to be ready for Manning's famous "Omaha" calls at the line of scrimmage, constant audibling and knowing everyone's job on any given play.

"You can't just know your spot when playing with a guy like that," Carthon said. "You have to know what everybody is doing.

"It opens up your eyes from the vantage point of being a talent evaluator, being able to understand who is making the mistake, who is right, who is wrong."

Even as a player, he scoured advanced scouting reports. James was impressed with the way Carthon read every report and evaluated film, calling his former teammate "a student of the game."

"Ran, he was going a little bit deeper," James said. "He's studying the sheets and really knew everything when he didn't have to."

Carthon was first exposed to the NFL personnel world when he was in college. The New York Jets staff visited Florida for pro days, and his father, Maurice -- a former NFL fullback -- was a member of the Jets' coaching staff. They ended up putting Ran to work as he timed the 40-yard dash and tabulated results. He also would meet with the coaches and watch film.

"That was my introduction to the business side of it and not just be a fan of the draft," Carthon said.

As Carthon's playing career was ending, he knew he had to create

connections that would help him take steps toward becoming a GM - including taking workouts to network to set -- but little did he know, it would be the key to his future.

THE WORKOUT CARTHON took with the Atlanta Falcons might have been the most valuable. He was able to establish a relationship with thengeneral manager Thomas Dimitroff, and that led to a scouting job in 2008.

He spent four seasons attending games, practice sessions and studying prospects' tapes.

Carthon's next job was director of player personnel with the Rams from 2012 to 2016. He was still a scout, but he was also in charge of pulling together reports from other scouts and coaches to present to the general manager and head coach.

The most pivotal move came in 2017 after he joined the San Francisco 49ers as director of propersonnel. Carthon was required to have extensive knowledge of all 32 NFL rosters.

"I came from a good situation in San Francisco," Carthon said. "It was a really great building with a lot of strong relationships there."

Carthon went on to become the director of player personnel in 2021, a move that put him on track to become a GM.

"Ran's had a tremendous amount of experience in a variety of roles," 49ers general manager John Lynch said. "He did a tremendous job in our pro department. Then we wanted him involved in more than just the pro department because he was worthy of that. So Ran got involved in our college process."

The 49ers selected former Louisiana running back Elijah Mitchell in the sixth round of the 2021 draft, in part, because Carthon pushed for it. The football research and development manager, Demetrius Washington, came to Carthon saying his numbers were telling him Mitchell was the

best outside zone running back in the draft, but he wanted Carthon to watch the game film.

Carthon agreed with Washington, and they took their findings to 49ers coach Kyle Shanahan. DeMeco Ryans, who was the defensive coordinator at the time, agreed as well, and the 49ers selected Mitchell instead of a linebacker they originally focused on selecting.

Injuries to running backs Raheem Mostert and Jeff Wilson Jr. thrust Mitchell into duty in 2021, where he rushed for 963 yards and five touchdowns as a rookie in 11 games and helped push the 49ers to the NFC Championship Game.

San Francisco's success in the draft and free agency led to a Super Bowl appearance in 2019 and back-to-back NFC Championship Game appearances in 2021 and 2022. The 49ers' winning ways landed Carthon in the conversation for multiple general manager roles.

CARTHON INTERVIEWED FOR the general manager position with the Chicago Bears, New York Giants and Pittsburgh Steelers in 2022.

The opportunity to become the Titans' general manager may not have been possible if Carthon didn't attend. The NFL Front Office Accelerator program in December. The program is designed to enhance opportunities for diverse front office prospects to strengthen relationships with club ownership and executives.

"The goal of our accelerator program is to foster relationships between owners and potential candidates for front office positions," said Steelers president Art Rooney II, chairman of the NFL Diversity, Equity and Inclusion Committee. "Both the clubs and the accelerator participants understand the importance of the exposure, professional development and networking opportunities."

The accelerator program put candidates like Carthon in a meet-

and-greet setting with NFL team leadership groups.

"I am extremely appreciative to commissioner [Roger] Goodell, [NFL chief diversity and inclusion officer] Jonathan Beane and all those beautiful people at the league office there that spearheaded the program," Carthon said.

"It works. I'm here in part because of it, so it works."

During the program, Carthon was encouraged to meet with the Titans leadership panel that included controlling owner Amy Adams-Strunk, president/CEO Burk Nihill and chief external and league affairs officer Adolpho Birch III.

"What impressed me the most was his growth mindset and clear vision," Adams-Strunk said of Carthon.

Adams-Strunk was also struck by Carthon's "ability to connect" with the Titans' leadership group.

Developing relationships has always been one of Carthon's strengths, going all the way back to his time in Gainesville, Florida, where he was nicknamed, "The Mayor."

"He gets to know people in a really authentic way," Lynch said. "I can't tell you how many times I was like, 'Ran, I need you to go find this out.' He'd always deliver because people connect with Ran."

When Carthon landed his first scouting job, there were three Black general managers (Ozzie Newsome, Baltimore Ravens; Rick Smith, Texans; Jerry Reese, Giants) in NFL history.

Now he's one of eight in the NFL.

"There have been plenty of men that have come before me that have laid this foundation," Carthon said. "It is paramount in my mind to do the work and be successful in order to leave the door open for other young Black men that are coming behind me."

CARTHON WAS TESTED immediately in his new role. The Titans entered the offseason with multiple holes to fill -- including retooling the offensive line, adding playmakers to an anemic offense and replacing free agents that went on to other teams -- with limited cap space.

Under Carthon's leadership, the Titans added low-cost starters for a franchise with approximately \$14.4 million left of a possible \$224.8 million salary cap for 2023.

"He's a guy that's motivated for the right reasons to do what he evaluate does best. football players," Miami **Dolphins** coach Mike McDaniel said of Carthon, who he knows from his days as 49ers offensive coordinator. "He has a great scope of what it takes for a team to win and all the different variables that are encompassed in that."

Carthon opened the line of communication with defensive tackle Jeffery Simmons' agent, Paul DeRousselle, about a contract extension soon after he got the job. Simmons had already made it clear after the 2022 season finale that he wanted a new deal to stay with the Titans and didn't want to play on the franchise tag.

"When I first met Ran, he told me I would be here in Tennessee," Simmons said. "I would say Ran kept his word."

The two parties kept the communication going through free agency and brokered a deal that made Simmons the highest-paid player at his position at the time with four-year, \$96 million extension through the 2027 season.

"[Negotiations were] collaborative and never combative," DeRousselle said. "We never got away from the purpose. We didn't negotiate through the media. We just did good, clean business."

Then the focus turned to the draft in April where the Titans held the No. 11 pick. Carthon said he woke up at 3 a.m. and struggled to go back to sleep one of the nights leading up to the draft because he wondered who would be there when the Titans were on the clock.

That No. 11 pick ended up being Northwestern offensive lineman Peter Skoronski, a player they thought would be gone.

Carthon was excited when they were put on the clock. He likened the moment to when a player scores their first touchdown and does a dance to celebrate before the coach tells him to act like he's been there before.

"I told Ran, you never forget your first [pick]," Titans coach Mike Vrabel said.

The Titans still needed to address the wide receiver position after finishing 30th in receiving yards last season. Carthon decided to play the long game, trusting his belief an option would open as teams continued to churn their rosters.

Then the Arizona Cardinals released two-time All-Pro receiver DeAndre Hopkins in late May. Tennessee moved in quickly by hosting Hopkins on his first free agent visit in June. As Hopkins waited to make his decision, Carthon had to free up cash.

Five-time captain Kevin Byard was asked to take a pay cut earlier in the offseason but he refused. Carthon and the Titans went back to Byard in July about restructuring his deal.

This time it was a success.

The Titans were able to sign Hopkins to a two-year deal worth \$26 million a little over a month after they first brought him to Nashville.

Carthon breathed a sigh of relief before speaking to the media on Day 1 of training camp. He called the process of signing Hopkins "a long date."

The ever evolving roster construction process came to an end as the Titans released their initial 53-man roster. There's still more work to be done but after seven months into the job, Carthon is comfortable with the group he has in place.

"I'm in a lucky spot to come into a place that's pretty much established and has a culture." Carthon said. "Myself, [assistant general managers] Chad [Brinker] and [Anthony Robinson], we get to come in and add our flavor, bring it all together. It's a collaborative effort."

# RAN CARTHON SHARES WHAT HE'S THINKING ABOUT FUTURE FOOTBALL PLANS AND THE MUSIC CITY

# BY JULIE BROWN PATTON CITY LIFESTYLE MAY 30, 2023

Ran Carthon became the Tennessee Titan franchise's 14th general manager in January.

Previously, he served for two seasons as director of player personnel with the 49ers after handling five seasons as the director of pro personnel in San Francisco.

Ran, 42, was one of seven candidates to interview for the position with the Titans. "I want us to build the best team possible – a competitive, sound football team that Nashville and other surrounding areas are proud of," he says.

"We're excited to add Ran to our organization," Titans Controlling Owner Amy Adams Strunk states. "He brings a variety of valuable experiences to our team. I was impressed with his natural leadership qualities and ability to connect with people. With talent evaluation being critical to this role, the roster they've built in San Francisco stands out. He played an important role there constructing one of our league's best teams."

Ran's father, Maurice, also played in the NFL with the New York Giants and Indianapolis Colts.

Ran himself played running back for University of Florida and signed as an undrafted free agent with the Indianapolis Colts in 2004. He played for three NFL seasons with the Colts and Detroit Lions.

This new Titans' leader says he doesn't miss playing as much as he misses locker room camaraderie. "In my new role, I have to leave the locker room more to the guys and let it be their personal space."

So far, he says one of the toughest parts of his new job is being away from his family. "In terms of the job, I've been doing this for a while, but I knew things would come up that I had no experience with. In those cases, you lean on your mentors and people who've been there."

Football executives and former players Martin Mayhew and John Lynch Jr. are a couple of the advisers with whom Ran says he's fortunately collaborated.

Regarding Ran's main considerations heading into the NFL draft as a first-year general manager, he says, "The cool thing about this experience was having a partner in Mike Vrabel. He's done it all before. Of course, there was pressure because this was my first time facilitating an NFL Draft as a general manager, but I had a lot of experience around me to lean on and bounce ideas off of.

We also had to just trust our board, and not allow outside circumstances dictate our plan. I think we did that well."

Ran says he's looking forward to exploring Nashville. "I've found a few places I already frequent, so I'm excited to keep growing that list."

Regarding hobbies, Ran quips, "If you ask my wife, she'll tell you I have no hobbies. I have no life outside of my family and football. I do like music, though. I'm not musically inclined myself, but I appreciate it."

He says he relishes being around creators, so when he goes to Miami in the summers, he joins studio artists to just watch them create their music. "I'm looking for a studio in Nashville to engage with and spend time drawing inspiration from artists and musicians," he announces.

Ran's charitable interests lie in taking action on things that touch his heart. "I always want to lend a

hand and show up for things that make an impact," he adds.

A good example of Ran's idea of support is the "Fatherhood Ticket Program" he created in Atlanta, which gives two tickets and two sideline passes to a deserving father.

"Usually kids write-in and tell us why their dad deserves it. We hear those stories about single parent households where dad wasn't really involved, but you rarely hear the stories about where dad was involved and played a big role. It's a great way to celebrate the men who are stepping up to fill such an important role in a kid's life. I definitely want to bring the Fatherhood Ticket Program to Nashville. I think the community will love it," he says.

Regarding how his family's brood is getting acclimated, he says, "Our daughter is going off to college this year. I also have an assistant general manager in my house. My oldest son, at 6 years old, critiques every signing we do and every draft pick. My kids are amazing. I love spending time with them. Our house is always busy, and no one is short on opinions."

He shares that he met his wife, Heaven, during college in a Haitian-Creole class.

Ran's Father's Day tradition? "It's the best. I like to just chill out for the day. The kids will bring me breakfast and then I just have a relaxing day for myself."

FROM THE SENIOR BOWL: TITANS GM RAN CARTHON LIVING HIS CHILDHOOD DREAM WHILE KEEPING HIS FOCUS ON THE "MAIN THING"

## BY JIM WYATT TENNESSEETITANS.COM JANUARY 31, 2023

MOBILE, Ala. – Way back in middle school, Ran Carthon did his homework leading up to NFL drafts.

The son of an NFL player, Carthon used to go to the local convenience stores and buy all the magazines – Athlon Sports, Street & Smith, etc. He researched the prospects, and the teams.

And then on draft nights, he'd get out a legal pad and try to predict the NFL landing spots for players.

"I didn't know what I was doing at the time," a smiling Carthon said from the Senior Bowl on Tuesday. "I didn't realize there was a career based on this when I was doing it. Back then, it was just something I liked doing. I think I recorded every draft from '95 or '96 up until the year I came out in '04."

Later, after his own college and NFL playing career, Carthon began taking things even more seriously. When he went back to the University of Florida to get his degree, he got his big break.

He credits former Gators coach Urban Meyer for giving him a chance to help out with the staff, and after one Florida Pro Day, he met with some NFL scouts, and he began to make connections.

All of that helped lead Carthon to where he is today – general manager of the Tennessee Titans.

On Tuesday, Carthon was on hand for his first Senior Bowl as a GM.

The Titans hire Carthon, who spent the previous six seasons with the 49ers and prior to that worked with the Rams and Falcons, two weeks ago.

His world has been a whirlwind since.

Here at the Mobile Convention Center and at Hancock Whitney Stadium on the campus at the University of South Alabama, it's included a lot of handshakes and hugs from those wishing him congratulations.

"I think it goes back to the moment the news broke," Carthon said. "From the moment the news broke to the time I boarded my flight back to San Jose – a matter of maybe an hour-and-a-half – when I got on the plane, I had 600 text messages. It's just a testament to the relationships I've build around the league. Everyone knows my nature is to be low-key, off the grid. One of my buddies from another team told me: Those days are over. But I know it's coming from a good place. People are generally happy for me and happy for me to get this opportunity and it's been coming from guys I look up to in the industry to guys I have mentored.

"It has been great, but you'll hear me say constantly: I just want to keep the main thing the main thing. So being out here on the football field, being around talent, being around the staff, that is getting back to the main thing for me."

Carthon, who spent the previous two seasons as Director of Player Personnel for the 49ers, had traveled to Mobile in the past to scout players.

On Tuesday, Carthon said he feels like he's made great progress in getting more familiar and comfortable, and on the same page, with those he's now working with, from head coach Mike Vrabel and members of the team's scouting staff, who also made the trip here from Nashville.

He's also learning the prospects better as well.

So, what's Carthon looking for in future Titans?

"From a physical attributes standpoint, you want guys that are tough and physical," Carthon said. "But more than anything you want guys that love football. You want guys who are passionate about it, that football is life, and that is what they live for – they live to play this game.

"I'll give you an example: Fred Warner, who is one of the elite players in our league, he is never not in the building. And even after he got paid, he is never not in the (49ers) building. We have guys like that who are currently on our team. We just want to add more guys like that."

Carthon, who has spent time with prospects in interviews, is quick to point out he's just part of the team, despite his big title.

He's made that clear at Saint Thomas Sports Park from the day controlling owner Amy Adams Strunk hired him to replace Jon Robinson.

"One of the young guys in the office said to me: I'm excited to work for you," Carthon said. "And I stopped him and said, "No, work with.' We are in this together. I am in this position, yes, and I embrace it. But this is a collective thing. I don't have all the answers and I am not going to always be right just because of the title I have. It is going to be collaborative - I want to hear what the scouts have to say. They have the most exposure to (the players), so I want these guys to feel very much a part of it. We're going to be a partnership."

After this week's Senior Bowl, the Titans will continue the work leading up to April's NFL Draft. The NFL Combine in Indianapolis is a month away, and Pro Days are on the horizon.

The team has some tough decisions to make regarding current players, and new additions, in free agency. Carthon wants to do his part to help take the Titans to the next level.

"It has been a good team here, a competitive team, a winning team," Carthon said. "I have been brought in to help elevate that and bring another component to it. So, I am here to partner with Mike and partner with Ms. Amy and work with these scouts and do our part in taking the Tennessee Titans to the next step."

### TITANS' 1ST BLACK GM SAYS HE STANDS ON 'SHOULDERS OF GIANTS'

### BY TERESA M. WALKER ASSOCIATED PRESS JANUARY 20, 2023

NASHVILLE, Tenn. (AP) — Ran Carthon looked up, pausing before answering a question his aunt warned would come.

He is the first Black general manager in the history of the Tennessee Titans, a franchise founded in 1960 as the then-Houston Oilers in the original American Football League.

"I understand I'm standing on the shoulders of giants, and there have been plenty of men that have come before me that have laid this foundation that allowed me to be in this spot," Carthon said Friday at his introductory news conference.

Carthon, who turns 42 in February, has been too busy putting himself in this position and hadn't had time to contemplate the history of the moment. Not after a whirlwind week of interviews, a wild-card playoff victory with the San Francisco 49ers and accepting his new job.

Becoming an NFL GM had been Carthon's only goal after he went from undrafted rookie running back out of Florida to a brief playing career before front-office jobs in Atlanta and with the Rams and the 49ers.

"It's paramount in my mind to do the work and be successful to leave the door open for other Black men that are coming behind me because there are a lot of talented young Black men who can do the job," Carthon said. "They just need the opportunity."

The Titans made Carthon the sixth person of color among the past eight GMs hired, and he now is the NFL's eighth Black general manager and ninth person of color overall.

The NFL has held two accelerator programs since late May to promote more minority candidates for front-office jobs. Carthon said he met Titans controlling owner Amy Adams Strunk and Burke Nihill, the team's president and CEO, during the owners' winter meetings in December.

For Strunk, the hiring moved quickly starting Jan. 12. The Titans interviewed two internal candidates, and Arizona hired their director of player personnel, Monti Ossenfort, on Monday.

Carthon interviewed with the Titans on Jan. 13 in Nashville, flew back for the 49ers' wild-card win over Seattle, then returned to Nashville for a second interview Tuesday. He learned he was being offered the job while at the airport.

He replaces Jon Robinson, fired Dec. 6 in his seventh season in the midst of what wound up a sevengame skid as Tennessee finished 7-10. The Titans missed a third straight AFC South title with a loss in the regular season finale in Jacksonville.

Strunk said Carthon stood out as the clear choice with his background as a former player who grew up around the game. Carthon's father, Maurice, not only played in the NFL but also coached with seven different teams.

The Titans also liked Carthon's record of success evaluating talent as a pro scout for the Atlanta Falcons starting in 2008, as director of pro personnel for the Rams between 2012 and 2016 and his last six seasons with the 49ers, the last two as director of player personnel.

"We called as many potential references as we could find to learn more about Ran as a person, talent evaluator and leader," Strunk said. "Whether current and former colleagues, the scouting community, the former teammates, the feedback was unanimous. Ran is exceptional."

Carthon, who also interviewed last year for general manager jobs with Chicago and the New York Giants, said his vision for the franchise includes lifting trophies and holding parades in Nashville. Strunk said she has those same high expectations despite how this last season ended.

"We have some big questions to answer offseason, but I'm excited for what the future brings," she said.

The Titans are projected to be \$23.3 million over the 2023 salary cap by Spotrac.com. Both quarterback Ryan Tannehill and two-time NFL rushing champ Derrick Henry, who finished second in the league in rushing in 2022, are going into the final seasons of their current contracts.

Two-time Pro Bowl defensive lineman Jeffery Simmons has made clear he wants an extension. The Titans also hold the No. 11 overall pick in the April draft.

Carthon and coach Mike Vrabel, 48-34 in his five seasons in Tennessee, both emphasized their plans to collaborate on roster building down to position coaches working with scouts to identify talent.

"We got a lot of work to do," Vrabel said. "We're excited to get to work on that."

### AFTER A GRAND ENTRANCE, NEW TITANS GM RAN CARTHON READY TO GET TO WORK

### BY JIM WYATT TENNESSEETITANS.COM JANUARY 19, 2023

NASHVILLE — Ran Carthon made a memorable entrance on his first day on the job.

After being named general manager of the Titans earlier in the week, Carthon received a rousing, celebratory welcome to Saint Thomas Sports Park when he walked through the doors on Thursday afternoon.

"I've never had a party this big," Carthon said as he flashed a big smile.

Titans controlling owner Amy Adams Strunk then officially introduced Carthon, formerly director of player personnel with the San Francisco 49ers, to employees of the team.

Carthon, accompanied by his wife and children, seemed to be taken by surprise by the gathering, as members of the organization filled the lobby and lined the staircases of the recently renovated MetroCenter facility.

Carthon then addressed the crowd, and said he's ready to get to work.

"We are all here, rowing in the same direction," Carthon said, "and we all want to hoist the Lombardi (Trophy) one day. All of us play a part in that. So, I am here to do the work. I am willing to do the work. And I look forward to working with everybody."

Strunk, who led interviews with seven candidates since the end of the 2022 season, informed Carthon earlier this week he'd been chosen as the team's next GM.

"How do you feel about being the Titans general manager?," Strunk asked Carthon when delivering the news. "Well, we'd love to have vou."

Carlton flew to California after his second interview in Nashville, and he returned with his family on Thursday.

After making a grand entrance, Carthon made the rounds in the building, going from the locker room to the team's indoor practice facility to the C.O. Brocato Draft room to his new office.

"The welcome, walking in," Carthon said. "It just makes everything that I thought when I met (for the interview) real, and it confirms this is a great place, and we're going to do some great things together here. I am excited."

Carthon will be introduced to Nashville media at his introductory press conference at noon Friday at STSP.

### LLOYD CUSHENBERRY III

EYE ON THE TITLE LLOYD CUSHENBERRY III KNOWN BY HIS PARENTS AS A GENTLE GIANT WHOSE DREAM IS COMING TRUE

### WAFB.COM JANUARY 12, 2020

CARVILLE, La. (WAFB) - One of the "big" reasons LSU has had such a prolific season offensively is the man in the middle of the line.

Center Lloyd Cushenberry III, a 6-foot-4, 315-pound junior from Carville, La. quarterbacks the unit that was named the best in college football this season.

So, your son's in the national championship game.

"It's a dream come true; it's just something we always imagined going through and it's coming true," said Lloyd Cushenberry II.

"He told me one day, 'Mom, that's going to be me one day,' and I said, 'Yeah and I'm going to be a proud mama,' and it's a dream that's came true. And I said, 'When you hit the field, remember, someone is looking at you, so do your best,'" added Debbie Cushenberry.

So, what kind of kid was he?

"Humble, quiet, very intelligent, didn't have to do no homework with him. He had his homework done," Debbie Cushenberry answered.

"One of the best, man. You couldn't ask for a better kid, man," Lloyd Cushenberry II noted.

Is he kind of a gentle giant?

"Yeah, yeah. That sums it up right there. He's a great kid, man. Staying humble all the way through and just, enjoying the ride, and having nothing but fun," Lloyd Cushenberry II pointed out.

"He loves the game and he takes it seriously. So, if he sees something not going right, he's going to correct it. They all connect together. They're all humble guys, willing to work with each other, listen to each other. That's what makes a team," Debbie Cushenberry explained.

"Brotherhood thing - on and off the field," added Lloyd Cushenberry II.

"I see that he's a good coach with them. He has a lot of respect for them and they have a lot of respect for him. That's what makes a teamwhen your coaches are right connected with you," Debbie Cushenberry described.

The fact he snaps to a Heisman Trophy winner. He'll have that for the rest of his life.

"That was a blessing, man. For Joe [Burrow] to come ... that was just God-sent, man," said Lloyd Cushenberry II.

So, what did it mean to beat Alabama this year?

"Oh, it meant so good. I told my boy ... that's what, this summer I told him, 'I want you to win them all but go beat Alabama," Debbie Cushenberry replied.

How does it feel, Lloyd?

"Feel great," said Lloyd Cushenberry III. "On to the next one. On to the next one."

Kelly Orgeron joined by LSU, Clemson fans volunteering at food bank ahead of game

LSU players look relaxed, exude confidence during media day; practice in Saints indoor facility

"The day of the game, I had some co-workers who were Alabama fans and they come back saying, 'Alabama,' and I'd say, 'You've got to let me come back and say LSU," Debbie Cushenberry stated.

Those people you work with, you really think they're Alabama fans?

"No. I think they just do it to me," she answered.

"Yeah, it was our turn," Lloyd Cushenberry II added.

Lloyd Cushenberry III has started at center for LSU in 27 straight games.

### TITANS TRUSTING IN CUSHENBERRY'S BRAINS, BRAWN AT CENTER

### BY JOHN GLENNON NASHVILLE POST JUNE 11, 2024

Titans coach Brian Callahan spends the majority of his time bettering the team's offense.

Defensive coordinator Dennard Wilson focuses his attention on the other side of the ball.

But both men share the belief that when it comes to pressuring a quarterback, the middle of the pocket is the most critical of all battlegrounds.

"You can manage edge rushers," Callahan said. "You can help on edge rushers. But if the middle of your pocket gets pushed, there's not a lot of places for the quarterback to go."

Added Wilson: "When you dominate the offensive line through the [interior], there's no step-up lanes for the quarterback. And if there's no step-up lanes, if we go back to the corners being connected at the top of the route with no step-up lane, where is there for the quarterback to throw?"

Those comments are a clear reflection of the philosophy behind the Titans' offseason signing of center Lloyd Cushenberry, who will be asked to fortify a trench position that was all too often overrun in 2023.

Titans quarterback Will Levis was pressured on 45 percent of his throws last season, per Pro Football Focus, the second-highest rate among quarterbacks who played at least nine games.

Most of the problems stemmed from Tennessee's turnstile situation at left tackle. But the center of the line failed to hold all too often as well.

Former Titans starter Aaron Brewer, who stood 6-1 and weighed 295

pounds, was mobile but not particularly meaty — and as a result was on many occasions overwhelmed in pass protection. He surrendered the second-most sacks among league centers (six), allowed the second-most quarterback hits (seven) and the third-most pressures (34), per PFF.

Enter the 6-4, 315-pound Cushenberry, who allowed just one sack, four hits and 14 pressures in about the same amount of snaps while in Denver last season. His pass-blocking grade of 76.4 ranked third among centers who played at least 10 games, well above Brewer at 52.5.

"I've always believed in the firmness of the interior of the pocket," Callahan said. "Strong players tend to keep it that way, so there's a place for the quarterback to move and to run and to step up, when needed. That's a huge benefit. These guys inside on the other side of defense keep getting bigger and better and stronger and faster every year. You want people that can match that, and Lloyd can do all those things."

What the Titans have found so far in the offseason is that they admire Cushenberry's brains as well as his brawn.

Titans offensive line coach Bill Callahan began to understand that almost as soon as Cushenberry signed his four-year, \$50 million deal with Tennessee, ending a multiteam pursuit of the four-year veteran.

"The thing that strikes me about Lloyd is he's a guy who could have gone anywhere," Bill Callahan said. "But he wanted to be with a team that could improve his game, and he wants to be great. It really struck me that the game goes deeper than the wallet for him. He has a tremendous passion, curiosity and intellect that goes beyond anything. So he's great for our room, super for the team in terms of running the show up front."

Likewise, Cushenberry said the presence of Bill Callahan, who's

coached NFL offensive lines for 22 years, was a big plus for the Titans.

"That was a big reason [I signed]," Cushenberry said. "He's very detailed ... He has a whole encyclopedia of terms and things he teaches. So, it's a lot to have learned.

"I love going back and watching old film and just picking his brain sometimes. He does a great job because he remembers things as well. I remember in meetings, he pretty much told us a whole series of what happened in a game in 2009 with the Jets. It was amazing to hear."

The Titans have wasted no time in challenging Cushenberry this offseason.

That's because one area the team wants improvement, in addition to pass protection, is efficiency on the offensive line. Tennessee was flagged for 30 false starts last season, the second-highest figure in the league behind the New York Jets (31). In comparison, Brian Callahan's Cincinnati offense last year was whistled 13 times for false starts.

Part of the problem in Tennessee was that there were cadence and communication issues between Levis and Brewer — and between Brewer and his fellow linemen.

What better time to work on that than the offseason?

"We've been hammering [Cushenberry] every single day, and the whole offensive line, about how we're not going to hold back when it comes to cadences, and we're going to empty the bag and start using them all right now," Levis said. "We can't be the team we were last year with all the shooting-ourselves-in-the-foot penalties.

"So they've been doing a really good job with that, and obviously [Cushenberry] is leading that group. He has a lot of great experience and has a really good hold on our protection system. He's been great for me, and he's been great for

everyone else in the offense. I feel really comfortable with him when I get under center or when I'm in the gun with him."

It's possible, of course, that the bond between the two was strengthened in late April before a Predators playoff game, when Cushenberry assumed the center position on a Bridgestone Arena stage and snapped a sizable catfish — Nashville's unofficial good-luck charm — to Levis, sending the crowd into a frenzy.

"I didn't know we were going to do it until about 10 minutes before that," Cushenberry said. "So leading up to it, my heart was racing. In my head, I was just like, `Get the snap to him.' I didn't want to mess that up in front of thousands of people."

Cushenberry executed the shotgun snap smoothly, the same way he's handled his first offseason.

# LLOYD CUSHENBERRY EAGER TO LEARN FROM BILL CALLAHAN TO REBUILD TITANS OFFENSIVE LINE

#### BY TERRY MCCORMICK TITANINSIDER.COM MARCH 14, 2024

As the Tennessee Titans begin the process of rebuilding their offensive line, they know the culture, as well as the personnel, has to change on a unit that gave up 64 sacks in 2023.

The first move along that road to a rebuild was signing center Lloyd Cushenberry to a four-year deal on the first day of freea agency.

Cushenberry, 26, comes over from the Denver Broncos to put a big body in the middle of the Titans offensive line. At 6-4, 315, Cushenberry replaces the undersized Aaron Brewer and gives the Titans three more inches of height, and more importantly, 40 pounds of man to play the center position.

Cushenberry was matter of fact when asked what attracted him to the Titans in his foray into free agency, and he replied, "Bill Callahan."

"His resume speaks for itself. He's coached a lot of great guys and I've heard a lot of great things about him. I think it's a good opportunity for me to continue to grow my game and take the next step as a player," Cushenberry said.

Cushenberry said it is his understanding that Callahan bring a high level of detail and expectation and he is eager to be his pupil.

"It's a different level of offensive line play that he kind of unlocks. It's a lot that goes in to his game planning," Cushenberry said.

As for rebuilding the culture as part of revamping the offensive line, Cushenberry said it is of the utmost importance.

"It's a big part of offensive line play, just having a good culture and having a good room, a good group of guys that's willing to play for each other. That's what I look forward to trying to build," he said.

Cushenberry's NFL foundation was laid by a familiar name to Titans fans, as he was coached by Mike Munchak in Denver.

"Coach Munch was amazing and I see a lot of similarities to what Callahan is teaching. Coming in, he helped me a lay a great foundation and since that point, every year I've gotten better and that's what I want to continue to do," Cushenberry said.

#### MORGAN COX

TITANS LONG SNAPPER MORGAN COX NOMINATED FOR ART ROONEY SPORTSMANSHIP AWARD

#### BY JIM WYATT TENNESSEETITANS.COM NOVEMBER 22, 2023

NASHVILLE – Titans long snapper Morgan Cox has been nominated for the Art Rooney Sportsmanship Award.

The award is presented each year to an NFL player who best demonstrates the qualities of onfield sportsmanship, including fair play, respect for the game and opponents, and integrity in competition.

On Wednesday, the NFL announced the 32 player nominees for the ninth annual award. Each NFL team nominated one of its players for the award, which recognizes players around the league who exemplify outstanding sportsmanship on the field.

Created in 2014, the award honors the late founding owner of the Pittsburgh Steelers and Pro Football Hall of Famer Art Rooney Sr.

Cox, who played at the University of Tennessee, joined the Titans in 2021 after playing 11 seasons with the Baltimore Ravens. The Collierville, Tenn., native has been named to five Pro Bowls, and he's one of the team's captains this season.

After every game, Cox identifies a player or two from the opposing team's special teams unit, and he offers words of encouragement and support, while praising them for their work and commitment.

Cox also regularly brings together the two teams in postgame for an on-field prayer.

"I could not be more excited and prouder to hear that Morgan has been nominated for the Art Rooney award," Titans special teams coordinator Craig Aukerman said.
"Morgan has demonstrated excellence in competition and sportsmanship both on and off the field. His respect of the game and to his opponents is second to none. As a team captain, Morgan's leadership qualities and willingness to mentor younger players have helped them achieve a high level of integrity to succeed in the National Football League."

A panel of former players from the NFL Legends Community — Warrick Dunn, 2014 Art Rooney Sportsmanship Award recipient Larry Fitzgerald, Pro Football Hall of Famer Curtis Martin and Leonard Wheeler — will select eight finalists (four in the AFC and four in the NFC) from the 32 nominees.

The eight finalists will be listed on the Pro Bowl ballot under the NFL Sportsmanship Award category when players vote in December.

"Sportsmanship is the core of the game, the vanguard of public confidence, the keeper of game integrity," said Troy Vincent, NFL executive vice president of football operations. "These Rooney Sportsmanship Award nominees exemplify the spirit of fair play and the values of respect, integrity, commitment to team and resiliency at the highest level of competition."

The winner of the Art Rooney Sportsmanship Award is determined by a vote of current NFL players. From the eight finalists, each team's players will submit a consensus vote of their choice for the winner. As in Pro Bowl voting, a team cannot vote for its own player.

The winner will be announced as part of NFL Honors. He will receive a \$25,000 donation from the NFL Foundation to a charity of his choice.

#### FROM THE PRO BOWL: LONG SNAPPER MORGAN COX REFLECTS ON LIFE'S BLESSINGS, AND HIS JOURNEY TO THE TITANS

#### BY JIM WYATT TENNESSEETITANS.COM FEBRUARY 2, 2023

LAS VEGAS – Morgan Cox has experienced a lot during his 13-year playing career.

The Titans long snapper has played in a Super Bowl and been named to five Pro Bowls. He's played in over 200 career games, in stadiums all over the country. He's made lifelong friends, and countless memories.

As Cox took a helicopter ride on Thursday morning into the Grand Canyon, over Lake Mead and the Hoover Dam, and then over the Las Vegas strip, Cox reflected on his journey, and the blessings that have come with it.

"I've seen God's hands on a lot of things as I kind of reflect on my career," Cox said. "I am grateful for the opportunities I have been given, and the unique experiences I have gotten to have because of this game."

Cox is in Las Vegas for the 2023 Pro Bowl Games. It's his first trip as a Titan after being named a Pro Bowler on four earlier occasions during his playing days with the Ravens, where he won a Super Bowl ring during the 2012 season.

Cox, who just finished his second season in Tennessee, admits this one is special. A Collierville native who played at the University of Tennessee, Cox is representing his home state – and the team he grew up cheering for as a youngster.

While overlooking the Las Vegas Strip on Thursday, Cox told a story about the time he traveled to a Titans game his senior year in high school with his buddies.

They took his mom's Suburban, and they painted "Titans" on it. They

also painted letters on their chests, spelling out T-I-T-A-N-S.

"It was a memorable trip," Cox said with a smile.

Long before that, Cox remembers watching the Titans play in Super Bowl XXXIV, at his aunt and uncle's house in Memphis. The Titans-Rams game was projected on a bed sheet.

"I remember (Kevin) Dyson stretching out the ball," Cox said, "and being heartbroken."

Cox never dreamed he'd end up playing in the NFL himself.

It started with a childhood competition, and it's continued because of a lot of hard work.

As an 11-year-old, Cox went out for a football team called the 'Buccaneers' in the Collierville Youth Athletic Association. The coach was his dentist, Bill Burriss.

On the first day of practice, Burris brought all the players up and said they needed to fill the position of 'long snapper'. Everyone got in line, and they all got a chance to snap.

"My first shot at it was really pretty bad," Cox recalled. "So, they moved onto the next person."

But Cox said his father, who happened to be at practice that day, encouraged him to try it again, so he went to the side and practiced. He started to get the hang of it, and he got back in line.

The following year he was back in the mix, as a seventh grader, for the long snapping position at Evangelical Christian School.

"Over time," Cox said, "I got better and better."

Cox played in high school at ECS, got recruited by the University of Tennessee, and after paying his dues for a few years at the school – and learning from FG snapper Adam Miles and punt snapper Ryan West – he got his chance.

Cox ended up playing in 38 games in three seasons at Tennessee, and was then signed by the Ravens as an undrafted free agent in 2010.

As they say, the rest is history.

Cox is humbled to be at the Pro Bowl again.

"It's an honor for me to be here, being a part of the Titans now," Cox said. "To be in my 13th year and to be able to experience the Pro Bowl again, it is truly an amazing honor and tough to put into words what it means to me."

Along the way, Cox said the backing from family and friends has made it even more special.

"The support from my home state has been amazing," he said. "No shortage of ticket requests, but that's been great as well. It's awesome to be able to play in front of people I've been around my whole life. I grew up in Memphis, went to school in Knoxville and everybody converging in Nashville is pretty cool."

Cox plans to enjoy the events surrounding the Pro Bowl Games this week.

He's scheduled to take part in a "Kick-Tac-Toe" event, and has other things planned as well.

"This isn't my kind of town to be honest," he said. "I'm a big saver, not much of a spender."

As he looks ahead, Cox plans to keep working to sharpen his craft.

Even after 13 years, he believes there's always room for improvement.

"I've put in a lot of time and work in kind of honing the craft," he said. "I can never say I have perfected it. I don't think there is such a thing. You're constantly want to chase perfection and find ways to improve your game, whether it be snapping, blocking, covering. I can always improve."

Cox is already looking forward to Year 14.

He's hoping it will be with the Titans.

"God has a plan, and I certainly hope to be back with the Titans next year," he said. "I am going to play as long as I possibly can. I love what I get to do, and I am grateful. I feel like I am still playing at a high level, and I am going to keep playing as long as I can."

#### COLTON DOWELL

LEBANON'S COLTON DOWELL ALL SMILES AS HE BEGINS HIS NFL JOURNEY WITH THE TITANS

BY JIM WYATT TITANS ONLINE MAY 16, 2023

NASHVILLE – Colton Dowell took his rookie mishap in stride.

While working on a footwork drill over the weekend, the Titans receiver stumbled and fell to the ground during the team's rookie minicamp.

It happened right in front of a big group of reporters on hand to cover the debut of the team's first-year players – and also, directly in front of Titans coach Mike Vrabel.

"My body was moving faster than my mind," Dowell said with a smile. "I had a lot of adrenalin going. ... I'd be lying if I said that was the first time I've ever done that, and I'm sure that's not going to be the last time.

"But it's a great thing I can look at it and know I'm not where I need to be at yet. And I can just keep getting better."

So, what did his new head coach say?

"Coach Vrabel, he just kind of looked at me and just moved on," Dowell said, smiling even bigger. "He knows it happens – I am a rookie. So, it is what it is."

Dowell, a seventh-round draft pick of the team, settled in and made some plays – including some nice catches – over the weekend.

The 6-foot-3, 212-pounder sure looked the part as he lined up across from defenders, and in a group of other receivers added by the team since the draft. Two others in his position group over the weekend were undrafted free agents, while two others were in town for a tryout.

The Titans saw something in Dowell that led the team to pick him in the draft, and on Monday he'll join the veterans on the field for the first time in the offseason program. Organized team activities start next week.

This start of this experience is special for Dowell, who grew up in Lebanon, Tennessee, attended Wilson Central High School, and played at Tennessee-Martin.

Growing up, Dowell attended training camp practices at Ascension Saint Thomas Sports Park, and he went to Titans games at Nissan Stadium.

Over the weekend he put in a Titans helmet for the first time.

"I'd like to say he'd be happy," Dowell responded when asked what a younger version of himself would be thinking right now. "And he'd realize this is a dream come true. This is just the start, and I want to continue to make that younger self happy as I keep going."

Dowell said the support from those back home has been great.

"It's been awesome," he said. "I've said it a couple of times, but when you are wanted and you are supported by people you don't even know, it is really great, and I cherish that. It is really a blessing to have that in my life right now because I know as quick as it came it can leave, so I am thankful for that and really enjoying it."

Dowell smiled when asked if he was able to commute from home.

He's actually staying at a nearby hotel with the team's other rookies, rooming with quarterback Will Levis.

Dowell is beginning his new life, as a pro.

"It's been awesome," Dowell said.
"I've had a really good time being able to dive completely into football, and not have to worry about classes or anything else

coming up. I don't even have to worry about where I am going to eat at — we eat right in there (pointing inside), so it is really awesome to see the level of professionalism that can come with playing this game. I've had a great time."

#### TITANS' COLTON DOWELL WILL BE A HIGHLY SCRUTINIZED SEVENTH-ROUND DRAFT PICK

#### BY JOHN GLENNON NASHVILLE POST MAY 6, 2023

Seventh-round draft picks in the NFL do not normally draw a lot of attention.

Nor are they generally burdened by expectations.

There are at least two reasons to believe the scenario will be different, however, for wide receiver Colton Dowell, the Titans' seventh-round pick in April's NFL Draft.

First of all, Dowell is a local. He grew up a Titans fan in nearby Lebanon, attended Wilson Central High and played his college football at UT-Martin, about 150 miles west of Nashville.

Second, and more important in the grand scheme of things, the Titans really need help at wide receiver, even though the team waited until pick No. 228 in the draft before addressing the position by selecting Dowell.

So expect the spotlight to shine a little brighter on Dowell starting at rookie camp on May 13 than it might normally on an FCS player chosen 32 picks before the end of the draft.

"They just said that I could come in there and carve my role in their offense with hard work, and I am buying into that," Dowell said. "I am a hard-working guy. That's basically what they said. It is up to me how far I go."

Dowell's background alone makes him an intriguing local story.

He and his father, a former fire chief in Lebanon, attended multiple Titans training camps as fans over the years, never guessing Dowell might one day be selected by the home team.

An under-the-radar recruit in high school, Dowell chose UT-Martin of the Ohio Valley Conference over offers from Chattanooga, Richmond, Mercer and Furman.

The 6-3, 215-pound Dowell, who has recorded an unofficial time of 4.4 seconds in the 40-yard dash, gradually turned himself into an NFL prospect at UT-Martin. In 2022, the 24-year-old caught 67 passes for 1,036 yards and six touchdowns — including an eye-opening seven-catch, 112-yard performance in a loss to the University of Tennessee.

Those kinds of numbers led to the Titans' storybook selection of the underdog, home-state kid.

"It shows to me, and I hope it shows to a lot of other kids around my area, that hard work and perseverance, you know, they outshine going to a small school," Dowell said. "UT-Martin, I love it, but going to a small school, it doesn't define you. Your hard work defines you."

Said Titans general manager Ran Carthon: "It was a cool phone call. He's right here locally, right down the road. And to hear a player say, 'This was the phone call I was hoping I was going to get.' Not just a phone call of being drafted, but wanting to play for your team."

But the tale will be an even better one if Dowell can fill a need for the team beyond just playing special teams.

The Titans parted ways with leading pass-catcher Robert Woods (53 catches, 527 yards), meaning the returning receivers — Treylon Burks, Nick Westbrook-Ikhine, Kyle Philips, Racey McMath and Mason Kinsey — accounted for a combined 69 catches for 962 yards and six touchdowns in 2022.

Since then, the Titans added veteran Chris Moore from the Houston Texans.

"I would say I'm a deep threat and I get out and stretch the field," Dowell said. "I make those contested catches. I'm a big-body guy, so I like to use my body to maneuver myself around the [defensive back] and just make those tough, contested catches."

The Titans, like most teams, haven't received a ton of production from seventh-round picks over the years.

Two of the big exceptions were cornerback Cortland Finnegan (2006 draft), a five-year starter, and center Eugene Amano (2004 draft), a four-year starter.

A more recent seventh-round contributor was cornerback Chris Jackson (2020 draft), as he played 25 games in his first two seasons (starting six) before a knee injury limited him to just one game last year.

Might Dowell turn into a "lucky seven" in a draft class Carthon described as "rolling the dice?"

The opportunity certainly exists.

More importantly, the need exists.

#### JAELYN DUNCAN

#### UNPACKING THE 'UPSIDE' TENNESSEE TITANS HOPE TO FIND IN DRAFT PICK JAELYN DUNCAN

#### BY PAUL SKRBINA THE TENNESSEAN APRIL 30, 2023

The weight of the wait didn't weigh Jaelyn Duncan down.

Duncan, the Tennessee Titans' sixth-round pick in the 2023 NFL Draft, has a history of waiting.

Duncan didn't start playing football until he was 14 years old.

For the next four of five years, the 6-foot-6, 306-pound tackle who played at the University of Maryland, had little idea about what he was doing.

"It probably took me until my redshirt freshman year, maybe even a year after that," Duncan said. "Throughout high school I was just out there moving people and just being a bigger body, not really using a lot of techniques. So when I got to college, that was one of the main focuses.

"It probably took me until my redshirt freshman year, maybe even a year after that."

Duncan was a three-time All-Big Ten honorable mention selection in five seasons with Maryland, where he allowed 58 quarterback hurries, 15 quarterback hits and 19 sacks in 2,551 snaps spanning 43 games, including 39 starts. He also was selected to play in the East-West Shrine Bowl.

He knows the learning will be accelerated come training camp.

"Just technique things, hand timing, punch timing, hand placement, just keeping great balance, stuff like that," Duncan said of areas where he needs to improve. "You don't want to lean and stuff. Just being more consistent and finishing, just continuing to drive and get it done every play."

Duncan's relationship with football began late, he said, because "some life stuff was going on. It wasn't the right circumstances at a young age."

Duncan won't be walking into completely unfamiliar company when he joins the Titans. He and Titans first-round pick Peter Skoronski, who faced off in the Big Ten, worked out together and shared the same trainer. He also will reconnect with Titans tight end Chigoziem Okonkwo and defensive tackle Sam Okuayinonu, with whom he played at Maryland.

"He's a guy we envision having a ton of upside," Titans general manager Ran Carthon said. "He's really, really athletic. He has some highend traits we'd love to work with and develop. We look forward to working with him."

The weight of the wait of being picked didn't discourage Duncan, even though he said he thought he would have been picked Friday during the second or third round.

"You just sit around the house, wait for your phone to ring," he said. "I've been a little bit anxious and a little bit nervous, but God has a plan, so I've just been waiting."

He had three meetings with the Titans before the draft, including one at the combine and one at the Senior Bowl.

His next stop will be rookie minicamp, which for Duncan, can't come soon enough.

#### CALEB FARLEY

TITANS CB CALEB FARLEY 'EXTREMELY GRATEFUL' TO BE PLAYING AGAIN

#### BY TURRON DAVENPORT ESPN.COM JUNE 7, 2024

NASHVILLE, Tenn. -- The mere experience of being out there on the field is something that Tennessee Titans cornerback Caleb Farley doesn't take for granted every time he puts on a jersey and laces his cleats. There was a point where Farley thought football was no longer a possibility for him.

"I've been feeling extremely grateful," Farley said on Thursday. "I don't think you guys understand. I really truly believed I would never play football again. To be out here and running around, I just feel grateful."

Farley, a 2021 first-round pick by the Titans, has faced his share of adversity since entering the NFL. Various injuries limited Farley to 12 games over the past three seasons. Farley's most recent injury, a herniated disk, required a microdiscectomy and raised concerns that he would never be able to step on the field again.

Less than a year ago, Farley's home in Mooresville, North Carolina, was leveled in an explosion that killed his father, Robert Farley, and injured another man. Farley has battled his way back to the football field and taken part in all of the Titans OTAs along with minicamp.

Farley's perseverance has impressed new Titans coach Brian Callahan.

"I'm proud of the fact that he keeps working at it," Callahan said in May. "What might have shut a lot of guys down and the fact that he keeps coming out, keeps trying to play, keeps rehabbing is really impressive."

Farley credits his faith as the primary source that "nudged him along during some very low and dark moments." He also made sure to point out how new Titans teammate Chidobe Awuzie has been a steadying presence since he joined the team as a free agent in March.

"I don't think anybody could really relate to what he's going through," Awuzie said Thursday. "It's always about how you respond to it. I saw very quickly he's a very competitive guy."

Farley admitted to having a lot of emotions and passion from the adversity. But in his mind, getting to put the pads on and play football is an ideal opportunity to release it all. While he's thankful for all of the well-wishes and sympathy he has received, Farley is only focused on the opportunity in front of him.

"I'm ready to come to training camp not to participate, to come compete," he said.

TITANS CB CALEB FARLEY KEEPING THE FAITH DESPITE HEARTBREAK, LINGERING HEALTH ISSUES

BY JIM WYATT TENNESSEETITANS.COM JANUARY 11, 2024

NASHVILLE – Titans cornerback Caleb Farley sat alone at his locker in the final days of the 2023 season, a Bible in his hands, as he readied himself for practice.

When approached, a smile came to his face, which is usually the case for the outwardly upbeat Farley.

Then, Farley shared a secret.

"That's not how I always feel on the inside," Farley said. "But that's how I choose to obey. It's my faith. But I am human, like everybody else. All of this has been incredibly hard, since I have been in the league. But that's what I have been told to do in my book here (the Bible), so that's what I obey. And I do it because it does lighten the burden on me. Inside, it does help me get through these things."

Life hasn't been easy for the 25-year-old Farley, a first-round pick of the Titans in the 2021 NFL Draft.

Back in 2018, Farley lost his mother to breast cancer. In August 2023, his father was killed suddenly in a house explosion in North Carolina due to a natural gas leak. Farley was in Nashville at the time, and he hurried back home following the tragic event.

Farley rejoined the Titans not long after in the fall, and he said having teammates around helped him through it all.

"They've all been a blessing to me," Farley said. "I thank God for every single one of them."

Through it all, Farley has continued to deal with frustration about his health.

Farley didn't play at all in 2023 because of lingering issues related to his back, which now have his career in jeopardy. He spent the whole season on the team's Physically Unable to Perform list, but he was able to practice the last few weeks of the season.

"It forces me to stay out of the past," Farley said of trying to keep a good disposition. "I can't change nothing. I have to stay in the present, because when I think about the past, I get sad. When I think about the future, I get anxious.

"I just stay in the present, and I'm doing my best."

Selected 22nd overall back in 2021, Farley has played in just 12 games over the past two seasons while dealing with injuries. In addition to lingering issues with his back, Farley tore his ACL during his rookie season, which cut that season short.

This past season, Farley was involved with the team, but not available to play because of issues related to a nerve. Farley had back surgery leading up to the draft, and he also had a back surgery in 2022.

"My back is fine," Farley said.
"Nothing in my back hurts. But
there's a nerve that has been affected
at different times that has cause a
lack of strength in my left leg. It is
an odd situation."

For a second, he went back to the past.

"I wish I could go back to college," Farley said, "when I was doing those heavy ass deadlifts, and never do them."

But Farley quickly went back to looking ahead again.

Three years into his NFL career, Farley now has one year left on his contract.

The general manager who drafted him is gone, and now the only NFL

head coach he's ever played for is no longer with the organization either.

Farley can't do anything about any of that, so he plans to keep working, and control what he can control.

"I'm just going to push it," he said.
"It's do-or-die for me. It's now or never. I'm just going to push it, and whatever my body allows me to do, my body allows me to do, I'll do. A lot of things are out of my control, but what I can control is my effort and how much I push it. That's what I plan to do.

"I'm going into my last year. I haven't really been able to play at all, healthy anyways. I've been fighting the situation, trying to get healthy for so long. The type of situation I have going on now, no doctors can help me. I don't know what is going to happen with it, if it's going to get better or not. I am just going to empty the tank, put as much effort in as I can and get my body as ready as I can.

"But I still love football," Farley continued. "I always say I am going to play until the wheels fall off, so I am going put in the effort I need to. But I am confident. I wouldn't be here if I didn't think I could make an impact in this league, and that is what I am here to prove."

# DOUBT TENNESSEE TITANS' CALEB FARLEY AT YOUR OWN RISK. HIS MOTIVATION COMES FROM LATE MOTHER

#### BY GEORGE ROBINSON THE TENNESSEAN APRIL 30, 2021

It doesn't take long to realize the kind of player the Tennessee Titans selected with the 22nd pick in the 2021 NFL Draft on Thursday.

Caleb Farley isn't interested in talking about the injuries he has suffered, including his two back surgeries and a knee injury before college. His recent positive COVID-19 test result is of no mind, and his decision to opt out of the 2020 college football season at Virginia Tech has already been discussed ad nauseam.

Farley is a Titan. And that's enough for him.

Would have been enough for his late mother, too.

"I was telling my mother I was going to be a first-round draft pick when I was like 7 years old," he said. "I hope she's smiling down on me from the sky."

Any physical obstacles Farley has faced through football pale in comparison to the loss of his mother, Robin, to breast cancer in 2018.

The memories of conversations he had with her as a child are still fresh, and his thoughts drifted to her when the Hickory, North Carolina, native heard his name called Thursday.

"She always believed in me," he said.

Robin was diagnosed with cancer in 2009 and endured two years of chemotherapy and radiation. For a while it looked like she had beaten the disease. But the cancer returned aggressively and invaded her bones.

"After some time it started to wear on her," Caleb's father, Robert Farley, told The Tennessean. "I think Caleb accepted what happened because he knew that his mother had faithfully lived the life she wanted to live. She didn't die in regret."

Robin died without seeing her son play college football.

She attended every game from the time he began playing little league at 7 through his high school career at Maiden High School in North Carolina, where he starred as a quarterback.

Caleb tore the ACL and MCL ligaments in one of his knees prior to arriving at Virginia Tech in 2017. He took a redshirt his first year on campus, and was moved to wide receiver. Months later, in January 2018, Robin died with her family, including Caleb, by her side.

"He never once thought about not playing football after his mother's death," Robert said. "He's always been committed to it. His mom encouraged that commitment. I mean it was difficult on all of us and it took some time to adjust but Caleb pours himself into football. He loves it that much."

Football is Caleb's love, but family has been the foundation. It's the reason why he decided to opt out last fall despite coming off a 2019 year in which he led the ACC in passes defended (16) and finished with four interceptions as a converted cornerback.

It was a risky move. He was the first high-profile college football player to make that decision, and some questioned whether it would hurt his rising draft stock.

"Yeah, it's just frustrating," Farley said about having to answer questions about his health. "It gets to the point where you want a team to draft you, that believes in you, and if you don't believe in me, then play against me."

"Caleb opted out because of his concern with COVID," Robert said. "It was as simple as that. It had nothing to do with his injuries. He wasn't hurt. You have to understand, we were still learning about the short- and long-term effects of this virus. He didn't want to risk his health or possibly the health of his family members."

Virginia defensive back Caleb Farley, right, intercepts a pass intended for Miami wide receiver Dee Wiggins during the first half of an NCAA college football game, Saturday, Oct. 5, 2019, in Miami Gardens, Fla. (AP Photo/Lynne Sladky)

Caleb maintained a strength and conditioning schedule last fall. Despite not seeing the field in 2020, his instincts and ability in man coverage were enough to convince NFL scouts. The Titans felt his 6-foot-2, 207-pound frame and athletic skillset at cornerback — a position of need — were too good to pass up.

"He's long and I think (man coverage) is something they did a lot of at Virginia Tech," Titans coach Mike Vrabel said. "Those guys were manned up outside without a whole lot of help. He's coming from a very aggressive scheme that puts a lot of pressure on those guys on the outside."

Farley was invited to attend the draft in Cleveland on Thursday, but a positive COVID-19 test result earlier in the week prevented him from attending.

Farley was tested again Thursday and that result came back negative, he said. But the questions about his health remain. And so will the memories of his late mother, and the motivation she gave him to overcome any obstacles en route to the NFL.

"When coach called me to tell me I was going to be a Tennessee Titans, the first thing out of my mouth was 'When can I get the playbook?'," Caleb said. "I'm extremely excited

to get back on the field and rep these colors."

#### NICK FOLK

HEADING INTO HIS 17TH NFL SEASON, TITANS VETERAN KICKER NICK FOLK STILL FINDING WAYS TO IMPROVE

BY JIM WYATT TENNESSEETITANS.COM JUNE 29, 2024

NASHVILLE – Nick Folk has built his career on consistency.

Heading into the 2024 season, the veteran kicker carries an all-time NFL-record streak of 78 consecutive field goals from under 40 yards – a streak going back to 2017.

Folk has made 83.8 percent of his kicks during his 16 NFL seasons, and he was near perfect for the Titans in his first season with the team last year.

Folk, along with others, dealt with a shake-up earlier this offseason, with a coaching change.

At least a part of him wondered what it might mean for him.

The Titans ended up re-signing Folk, and he's glad to be back.

"For me, it's always been a patient game," Folk said. "I kind of understand the game, and I understand the business side of it. I was patient with it, and I knew I wanted to play. I told that to Ran (Carthon) at the end of the season, that I wanted to keep playing, that I loved it here.

"I wanted to come back, and I'm excited to be back. Now it's about getting ready for another season."

In 2024, all NFL kickers will deal with a new kickoff format. Folk will make the adjustment under a new special teams coordinator in Colt Anderson.

Folk, who will turn 40 in November, said he's made some adjustments to himself as he's gotten older as well.

"A lot of it has to do with how I've trained, the timing of training, the timing of kicking," Folk said. "When I was younger, I used to be able to kick a lot, go multiple days in a row, kick a lot more balls. Now I am very rep conscious, if you will. I've always kind of been quality over quantity and I know there's going to be days when I need the quantity, but I still want to make it quality.

"You could maybe look at my technique and say not much has changed, but there are little nuances. You could probably talk to a golfer, and they'd say the same thing. You might not see the changes, but they're making small, minute changes. And I think a lot of that changes as your body changes. When you get older, maybe you're not as flexible, the leg is not as lively, so you're going to have to change some things technically to continue going. So, it is just small, little things ... to try to find ways to continue to improve."

Folk was magnificent for the Titans in 2023, when he made 29-of-30 field goals and 28-of-30 extra point attempts.

At the conclusion of the 2023 campaign, Folk's career 382 career field goals ranked fourth among active kickers behind only Matt Prater (401), Mason Crosby (400) and Justin Tucker (395), and Folk's number also ranked 19th in NFL history. His 1,632 total points scored ranked 23rd in league annals.

Among all active NFL players at the conclusion of 2023, Folk's 228 career games ranked 10th.

The Titans acquired Folk in a trade from the Patriots prior to last season, and he kept his strong career going while kicking in all 17 games. Folk's first season in the NFL was in 2007, with the Dallas Cowboys. In addition to the Titans, Patriots and Cowboys, he's also kicked for the Jets, Buccaneers.

In Year 17, Folk aims on being dependable again this fall.

"Just continuing to work, put your head down and refine the craft every day," he said. "You are going to have ups and downs, and you try and make the good days better than the bad days.

"It's been a good offseason so far. I feel like I'm kicking pretty well. So, I'm going to keep rolling and keep the rhythm going and get ready for training camp at the end of July. I want to make sure I am working toward Week One of the season so I'm ready to roll then."

#### BY PETER KING NBC SPORTS NOVEMBER 12, 2023

Tennessee kicker Nick Folk, 39, is on an all-time streak for aging kickers—for all kickers, really. Since his age-36 season in 2020, Folk has made 91.3 percent of his field goals (115 of 126), including all 65 from inside of 40 yards. The one recent kicker in the Hall of Fame, Morten Anderson, made 79 percent of his field goals from age 36 to 39; the one looming Hall of Famer, Adam Vinatieri, hit 85.4 percent of his kicks in the same fouryear span. Only three much younger kickers—Younghoe Koo, Matt Gay and Daniel Carlson-have been more accurate, and none by more than a percentage point, since 2020.

Folk's a fascinating story—out of football as recently as 2018—and when you understand his family background, you can better understand why he can step up to big kicks and be a relative flat-liner. What Nick Folk has learned about how to succeed as an NFL kicker:

"I think the biggest thing is perseverance. You look at my career and it's full of ups and downs. Keep focusing on the journey and persevere through the journey. Results come with the work. How much work are you willing to put in? Good example is what happened in New England. I had an appendectomy Thanksgiving week in 2019, then got re-signed. Next year they draft a kicker and I get COVID. I'm on the COVID practice squad, but I end up winning the job. On the practice squad again to start '21, kick that season. I signed a twoyear deal in March of '22. They draft a kicker in April of '23. I get traded here to Tennessee. The whole time, all I can control is my kicking. That's what I do-focus on the journey. Perseverance is what I'd tell any young kicker.

"So many people in my family were in the medical field. They dealt with high levels of pressure. My mom, Dr. Lorraine Stiles, was a

pediatrician. My grandfather, Dr. Quentin Stiles, was a cardiac surgeon, and he and his team pioneered a lot of the bypass stuff way back. He used to tell me stories of holding beating hearts in his hands. He's dealing with life and death on a daily basis. My grandmother, Dr. Claire Stiles, was an anesthesiologist, in the first or second class with women at Harvard Medical School. My aunt, Lorraine Stiles, was a high-risk OB-GYN. She told us a story once of a woman who wasn't feeling well and she examined her and figured out they had almost no time to save the baby and the mom, and they got rushed into surgery and it was almost bite down on a stick and here we go. They both made it, I believe.

"Pressure was part of their daily lives. I would say that's part of how I was raised by my family all the way from my parents to grandparents and everyone in between. They understood what life really is about. One of the things I've learned in my job is there's a lot greater things happening in the world. We're playing a game. It's very serious to everyone in the locker room, everyone on each team, but at the end of the day, there's a lot more important things out there.

"I just try to live in the moment with everything I do. When I'm out there trying to make a kick, the reality is we're just a big team and my job happens to be the guy kicking. I just try to do my job the same way the other 10 guys out there try to do their jobs. There's not really what I would call extra pressure on it. I've kicked a million footballs in my life. What's one more?

"[Kicking so well now], I think a lot of it is experience. You're able to glean information from good years, good kicks and bad years, bad kicks. I think my teammates know I've done everything I can to prepare so that I can perform at the best level for them.

"One other thing: The most important kick is the next kick."

#### NICK FOLK

#### WHAT TO KNOW ABOUT TENNESSEE TITANS KICKER NICK FOLK

#### BY NICK GRAY NASHVILLE TENNESSEAN SEPTEMBER 17, 2023

Nick Folk began Year 16 of his NFL career on Sept. 10 when the Tennessee Titans faced the New Orleans Saints in Week 1.

Folk, 38, was acquired by the Titans from the New England Patriots for a 2025 seventh-round pick after the team ran through three kickers in the preseason and was looking for stability.

The ex-Arizona Wildcats player has stayed in the NFL with his dependability and consistency inside 50 yards.

Here's what to know about the Titans' new kicker:

Nick Folk goes from Dallas to the New York Jets

The Dallas Cowboys took Folk in the sixth round of the 2007 NFL Draft. He earned a Pro Bowl nod after a good rookie season (26 of 31 field goals made) that included the winning 53-yard field goal against the Buffalo Bills on Oct. 8 on "Monday Night Football."

Folk was even better the next season, making 20-of-22 field goals, including both attempts from more than 50 yards., but he missed 10 attempts in 2009. He was released before the end of the season, and signed with the Jets in 2010.

During the next seven seasons, Folk was good enough (making 82.2% of his field goal tries) to entrench himself as the Jets kicker. He is second on the Jets' all-time points scored list and is the most accurate kicker in team history (minimum 100 field goal attempts). He was released in a salary-cap move after the 2016 season.

Tampa Bay struggles

The lowest point of Folk's career came with Tampa Bay in 2017 — specifically, in a 19-14 loss to New England on "Thursday Night Football" on Oct. 5.

Folk replaced the struggling Roberto Aguayo to start the season but missed five field goals and two extra points in the first four games. Against the Patriots, Folk missed from 56, 49 and 31 yards in the five-point loss. He was placed on injured reserve shortly after the game, ending his season. The Bucs released Folk in the offseason.

Nick Folk's revival with the New England Patriots

Folk did not kick in the 2018 NFL season, spending time in the Alliance of American Football league in spring 2019.

He was not on any NFL team to start the 2019 season until October, when the Patriots signed him to replace the injured Stephen Gostkowski.

Folk kicked well enough: 14 of 17 on field goals and 12-for-12 on extra points, even after missing a week because of an appendectomy. The Patriots attempted to replace him with a younger option in Justin Rohrwasser, but re-signed Folk before the 2020 season.

He was a consistent and accurate kicker for the Patriots during the next three seasons, making 89.3% of his field goal attempts and 91.3% of his extra point tries.

Nick Folk off to good start with Tennessee Titans

Folk was 5-for-5 on field goals, accounting for all of the Titans' points, in the 16-15 loss to the Saints. He already has gained the trust of the Titans coaching staff, as evidenced by a decision to attempt a 29-yard field goal with 2:20 left and Tennessee down by four points.

"Find a way to get (the ball) inside the 40 and kick a field goal to win the game, that's what I believed," Titans coach Mike Vrabel said about the decision to kick at that point. Not the biggest leg at this stage of his career

Folk made a 50-yard field goal in Week 1, which may be toward the edge of his range at this point of his career.

He career long is 55 yards, made with the Jets in 2015. As accurate as he has been from inside 50 yards, don't expect the Titans to try many 60 yarders in 2023.

Folk also had one touchback in six kickoffs against the Saints, which is in line with his recent history. Last season with New England, he had three touchbacks on 33 kickoffs. He was never the full-time kickoff player for the Patriots, with 49 in four seasons.

#### 'YOU CAN'T TEACH THAT SIZE': ALI GAYE'S JOURNEY FROM THE GAMBIA TO LSU STARTER

#### BY BRODY MILLER THE ATHLETIC SEPTEMBER 22, 2020

BATON ROUGE, La. — When Ali Gaye came to visit Baton Rouge, Bill Busch ensured it was different from most college visits. Because Gaye is a little different than most players he recruits.

Gaye is a Muslim. A devout one. He's a 6-foot-6 defensive lineman born in The Gambia in West Africa who moved to the Seattle area when he was 12. He was a soccer player. His first language is Wolof. His parents' first languages are two different dialects. Gaye himself speaks three fluently and knows a good amount of five or six.

Busch did his research. The LSU safeties coach is known for recruiting the details. He often starts his texting campaign to recruits at 5:30 a.m. And with this visit, he was going to make Gaye and his parents, Omar Gaye and Afsatou Jallow, feel comfortable.

"We did a lot of things with how his Muslim religion fit in here in Louisiana," Busch told The Athletic in December.

Busch planned what meals they'd eat. They introduced the family to former Gambian LSU athletes to explain their experiences. One they discovered was from Afsatou's neighboring town. He had LSU Muslim outreach groups meet with them. He even made sure Gaye's high school coach — John Gradwohl, who Gaye at one point lived with — got a waiver to come on the visit.

So by the final day of the trip, after LSU made Gaye and his parents feel comfortable he could continue following his faith, Gradwohl asked Gaye what he thought. It was the first of five scheduled college visits.

"This is where I want to be," Gaye decided. He committed to LSU by the end of the weekend.

Fourteen months later, less than a week before LSU's season opener against Mississippi State, Gaye called Gradwohl with some surprising news. Ed Orgeron named him LSU's starting left defensive end.

"I was just so happy because I knew the winding road he took to get there," Gradwohl said. "And if anybody appreciates it, I tell you, he sure does."

Let's go back, though. Back to the eighth-grader moving to Washington from The Gambia. There were problems there, and Omar and Afsatou wanted their children growing up in a better education system (All three of their children are now either in college or have earned their degree).

Gaye was sharp, but he had understandable issues that went with jumping into a school where they speak a language that isn't your natural one. Plus, the education system in The Gambia left him behind. And it was somewhere around this time a junior high football coach spotted Gaye walking around — you couldn't miss him — and told him he ought to go out for the football team. With Gaye's affable personality, he just said, "Sounds like fun. I'll try it."

Soon he joined Gradwohl at Edmonds-Woodway High. He was raw, but he was also huge and athletic and became a three-time all-conference standout with an offer from the University of Washington.

But during his high school career, his parents' home was severely damaged. There was a fire, a small one, but the water from the sprinklers caused a great deal of harm. Gaye, his cousin and his sister, Ida, moved in with the Gradwohls. There, the Gradwohls were able to help him a great deal academically. Ida and their cousin eventually moved out, but Gaye

stayed. He was developing so much there.

The initial adjustment for the Gradwohls was the increase in Costco runs to feed the large child, but they also became invested in his life. Gradwohl's wife, Margie, always reminded him when it was time to pray. She helped him with school. They call him their nephew, making sure never to say son because Gaye has two great parents.

Fasting was another adjustment. During Ramadan, Muslims must abstain from food or drink from dawn to sunset for the entire month. One of his junior college assistant coaches, Tom Orthmann, would look at his cafeteria plate when he could eat during Ramadan and joke, "Whatever you can eat, eat more of it."

"I think one of the biggest problems was a lot of these kids wanted to do all these activities, and we had to restrict them," Gradwohl said. "Because if it's hot out and they're trying to do all these exercises, it wasn't healthy for them."

Gaye signed to play football for Chris Petersen and Washington in 2017, a dream come true for a local prospect. But his SAT scores weren't high enough, and he had to take summer classes. Even after that, he wasn't eligible to play for the Huskies. He was informed of that on a Monday. By Wednesday, Gradwohl took him on a visit to check out Arizona Western Community College, a junior college that's developed many professional athletes.

He enrolled by the spring semester and got right to work under coach Tom Minnick. That fall, he showed his potential despite not showing much on the stat sheet.

"He was a little bit raw on film," Minnick said. "He was raw as a freshman, and he got better and better and better. You knew he was going to get better ... You can't teach that size."

#### ROAD LESS TRAVELED LEADS FORMER E W FOOTBALL STAR TO LSU

#### BY ZAC HERETH HEARALDNET.COM JUNE 18, 2019

The road less traveled is a familiar path for former Edmonds-Woodway High School football standout Ali Gaye.

The 6-foot-6, 270-pound defensive end came to the United States from Gambia as a 12-year-old and although he didn't start playing football until the eighth grade, he developed into a major-college prospect.

By his senior year, he was a three-star recruit with scholarship offers from several Pac-12 schools. Gaye signed a national letter of intent with the University of Washington after his senior season and planned to grayshirt — which allows a signee to enroll during the second term of the following school year.

Gaye never ended up being a Husky. He said his SAT scores weren't high enough to enroll at UW. The three-time All-Wesco 3A/2A South selection was tasked with finding a different avenue for his college football career. He ended up going the junior-college route, enrolling at Arizona Western College in 2018.

A year later — and now at Garden City Community College in Kansas after Arizona Western dropped its football program — Gaye has earned himself another chance at his dream, this time with perennial Southeastern Conference power LSU.

Gaye made a verbal commitment to the school last week via Twitter, and hopes to suit up for the Tigers beginning with the 2020 season.

"I've always been interested in playing in the SEC, especially at a school like LSU," Gaye said in a phone interview. "It's a place I can see myself being successful on the field, (in) the classroom and just as a person."

Gaye was a soccer player when he moved to the United States from Gambia. He said he stood just 5-foot-5 when he was 12 and had more of a soccer player's body. Turning out for the football team in eighth grade was an "experiment" with the sport.

The following year is when Gaye started to grow. He said he shot up about 5 inches and put on around 50 pounds his freshman year, eventually measuring in at 6-3, 225 pounds.

"I didn't really get into (football) until freshman year going into sophomore year," Gaye said. "That's when I really got serious with it, and that's when I really got bigger and started to look more like a football (player)."

He also played basketball and wrestled in middle school, which he credited along with soccer for helping develop his footwork and agility.

"You got a kid that's 6-6 while weighing 265, 270 who moves like a basketball player," said John Gradwohl, Gaye's football coach at Edmonds-Woodway. "Not a lot of those guys move that well. He's competitive, he loves to learn, he's coachable, he's got all those qualities."

While Gaye was on the football team, he developed a close relationship with the longtime Warriors coach.

"He's been able to walk through (the recruiting process) with me, just give me advice and just mentoring me through my journey," Gaye said. "I'd say he's been kind of like a second father figure who really just cares for me — him and his family."

Said Gradwohl of Gaye: "He's just a warm-hearted, nice young man."

As Gaye developed into a majorcollege football recruit, he still was adjusting to school in the United States.

"In high school, my grades weren't all that well because the learning here is really different than the learning back home," he said. "Everything here is a whole other level."

Gaye said he's doing better than ever academically since entering junior college, and he's "keeping his head down" while working toward his goals.

"I feel like my parents really set me up in the right direction bringing me here to this country and there's a lot of opportunities for me," he said. "I just gotta go get it, so that's what I'm trying to do right now."

But junior-college football presents its own challenges.

"Juco is not for everybody. A lot of guys quit it. Sometimes people go through it and be successful," Gaye said. "I'm blessed enough to be able to have the opportunities that I have and have the people that have supported me through it, especially my coaches and my mentors, my parents and friends. Without them, there's no way I could've gone through it."

After Gaye's freshman year at Arizona Western, it was announced the program would come to an end. Luckily for Gaye, his head coach at Arizona Western, Tom Minnick, took over at Garden City and asked him to come along.

"He knows the type of dude I am and the type of player I could turn into. So he asked me to go with him and I did," Gaye said. "I believe in him and I believe in what he's doing. He's had a lot of success in bringing players to the next level. I'm really thankful to have him."

Gaye has one season of juniorcollege football remaining and won't be able to make his commitment official until the early signing period for junior-college transfers opens Dec. 18. He also has offers from Iowa State, Kansas State, Minnesota, Nebraska, Oklahoma and Mississippi State, according to recruiting website 247sports.com.

And while the path for the Gambia native has been the one far less traveled when compared to the routes taken by his future teammates, it ultimately led to the same destination.

"With the opportunities I've been given, I never thought I'd be in the position I'm in — coming from a third-world country and being a stranger in this country and just now adjusting," Gaye said. "I'm just a person trying to make it out and be somebody the kids — anybody like me — can just look at me and just know that there's always a way. No matter how little you are or how big you are, there's always an opportunity out there for anybody that wants to accomplish something."

Then, the Arizona Western football program was shut down in December 2018. So Gaye followed Minnick and his staff to Garden City Community College in Kansas. Once again, he developed a close relationship with a coach's wife, this time Minnick's — who ran study halls — helping Gaye with his academics.

Busch made a trip out to Kansas that spring, and he was all in on Gaye right away. He only had eight career tackles, but Busch could see the talent. Mix that with his character, and LSU offered him a scholarship soon thereafter.

Gaye began to put it all together in 2019 at Garden City. He compiled 44 tackles, one sack and 7.5 tackles for loss. Even if the stats weren't impressive, the growth was evident.

"He was dedicated," Minnick said.
"He's such a great kid. He does everything right. He works his butt off. That's what you get from a lot of international kids. Those kids work their butts off. We always used to tease him that he hasn't been Americanized yet."

Gaye eventually came to LSU as an afterthought in a loaded 2020 class. It wouldn't be an exaggeration to say he was the least-discussed player coming in. But he enrolled early in January. He got to work. He developed his body. He began earning the trust of the coaching staff.

Still, Gaye was by no means a projected starter this summer. He was often the sixth or seventh name Orgeron mentioned at defensive end. Even just two weeks ago Orgeron implied Gaye was just a rotation guy. Few expected the news that came Monday.

The hardly discussed new guy who didn't even focus on football until midway through high school is now LSU's starting left end. He'll split reps with Travez Moore, but Gaye is the one who knows his assignments and who the staff can trust.

"I like his range," Orgeron said Monday. "He's 6-foot-6. He's smart. Works hard every day. Very humble young man, wants to learn, physical at the point of attack. A very good pass rusher. He's tall; he's got a lot of batted balls. He had a batted ball for an interception I think the third play of the scrimmage last Friday. Great young man."

We have no clue how ready Gaye is to be an SEC starter. We don't know how polished he is or if his 262-pound frame is strong enough. He got the job at the last second, and he still has plenty to prove.

But he's here. He came over from The Gambia. He caught up in school despite obvious limitations. He adapted to a football world that rarely sees Muslim players. He went from an afterthought to a starter for the defending national champions. It's a journey to stop and appreciate.

"A kid like that," Orthmann said, "that is that good a kid, that always tries to do his best, that always tries to do the right thing, is an easy kid to encourage. He never got down. He felt like if he continued to work hard the opportunities would come.

"That proved to be the case."

#### **JACK GIBBENS**

STARTING ILB JACK GIBBENS MAKING THE MOST OF HIS SECOND CHANCE WITH THE TITANS

BY JIM WYATT TENNESSEETITANS.COM SEPTEMBER 21, 2023

NASHVILLE – Jack Gibbens put in the work last offseason, doing everything he could to make the Titans roster out of training camp.

Yet when the Titans made their cuts at the end of last August, the Titans rookie linebacker was informed he was being waived by the team.

"After training camp, I got sent home," Gibbens, who initially joined the team as an undrafted free agent in May 2022, recalled earlier this week. "So, I drove back to Texas."

A week later, however, Gibbens got another call from the Titans.

The team wanted to sign him back to the practice squad, and that's where he spent most of the 2022 season, before ending the year on the team's 53-man roster.

"When I got back out here, I just kind of said: I am going to make the most of this opportunity," Gibbens said. "They gave me a second chance and I just kind of took the mindset of: 'I have to get better every day. I have to fight to earn every day.' And that's the same mindset I am trying to have right now.

"Everybody is trying to earn their job every day; nothing is guaranteed in this league. So, just make the most of every opportunity you get every time you get to step on the field."

A year later, things are much different for Gibbens.

Gibbens isn't just on the team – he's one of the team's starters, at inside linebacker, next to Azeez Al-Shaair.

Gibbens has recorded 11 tackles in the first two games, including a tackle for a loss. Gibbens played in 45 of the team's 68 defensive snaps (66%) against the Chargers, along with 12 snaps on special teams.

Titans Coach Mike Vrabel, who nicknamed Gibbens "Dr. Gibby" last year because of his smarts, said the inside backer has improved over the past year.

"I just think he's a tall, linear, lengthy player," Vrabel said of Gibbens. "And I think he worked extremely hard to improve his lower body strength. (Gibbens) was running just as well (this year), was running better than he ran last year. Just from a tracking standpoint. Not that that's the end all, be all. But, he knows what to do. He communicates. He's a good communicator and he's where he's supposed to be."

The 6-foot-3, 242-pound Gibbens didn't take the easy path to the NFL.

Gibbens played four seasons at Abilene Christian (2017-2020) before transferring to Minnesota, where he played his final college season in 2021. Gibbens spent time working as a financial analysis intern while also serving as a teaching and research assistant in college.

But he never stopped chasing his NFL dream, even after going undrafted.

Gibbens ended up appearing in five games with two starts a year ago for the Titans, registering 27 tackles, an interception, and a special teams stop. He spent 11 games on the team's practice squad in 2022.

Now, he wants to keep doing his part on the Titans.

"Coach Vrabel always preaches: It doesn't matter how you got here, it's just what you do when you get here," Gibbens said. "It's been a journey, obviously last year getting cut, being on the practice squad and then finally getting an opportunity

to play, and this year in a completely different role.

"I'm just trying to keep the same process that I've had since I got here: Just get better every day, keep my head down and keep working."

#### CEDRIC GRAY

#### HOW TENNESSEE TITANS PICK CEDRIC GRAY SAW HIS MOM'S ADVICE PAY OFF IN 2024 NFL DRAFT

#### BY NICK SUSS NASHVILLE TENNESSEAN APRIL 27, 2024

Cedric Gray's mother Esther has officially been proven right.

The Tennessee Titans drafted Gray, a linebacker out of North Carolina, early in the fourth round of the 2024 NFL Draft. A two-time All-ACC player who ended his college career with three-straight 100-plus tackle seasons, Gray said he turned down opportunities to transfer in high school and college to stay where he felt most comfortable, bearing in mind what his mother likes to tell him.

"Something my mom always told me was 'Don't rush your blessing,'" Gray said. "This blessing, it came today."

Gray prides himself on being a "sideline-to-sideline" linebacker, someone who plays a complete game with an emphasis on athleticism who's just comfortable filling in against the run as he is rushing the passer or dropping in coverage. He looks up to star NFL inside linebackers like Zaire Franklin and Fred Warner. He was North Carolina's defensive play caller for two seasons in college and thinks he'll be able to take over that skill with the Titans as well.

He admits his knowledge for the game developed later in his career. When he was in high school, he was a "see ball, hit ball" player. It wasn't until the summer before his sophomore year of college when his understanding broadened. And from there, he quickly emerged as one of the best linebackers in the ACC.

Despite this success, and the Titans' need for an inside linebacker, Gray says the Titans never met with him in the pre-draft process and he didn't have that big of a sense that the

Titans would be picking him Saturday.

The Titans had the confidence to pick him anyway, slotting him into a linebacker room that also includes Kenneth Murray II, Otis Reese and Jack Gibbens.

This is the type of player Gray says Titans fans should expect in him.

"A guy who gets to the ball a lot. A guy who can cover a lot," Gray says. "Linebackers today in the NFL need to have the athletic ability, the athleticism to be able to match up with running backs, tight ends and receivers and be able to make plays."

#### CHARLOTTE'S CEDRIC GRAY GAVE UP CATCHING TDS AT UNC. IN EXCHANGE, HE GOT A CHANCE AT THE NFL BY ALEX ZIETLOW

#### BY ALEX ZIETLOW CHARLOTTE OBSERVER APRIL 16. 2024

Ask Cedric Gray about his football-playing life before he arrived at UNC, where he eventually became a standout four-year linebacker as the Tar Heels surged into a new era of success, and you learn something pretty quick: All along, he thought he'd be a receiver. He made that known to everyone. "Oh yes!" said Cedric's mother, Esther, when asked about her son's wide receiver dreams. She laughed. "I mean, a receiver is all the pride and joy. You get to have all the fun and score touchdowns."

Four years ago, Cedric Gray exchanged touchdown catches for interceptions. Yards for tackles. Playing with Drake Maye in youth 7-on-7 camps to practicing against him in college. When he arrived on the Chapel Hill campus from Ardrey Kell High School in Charlotte, he even exchanged his No. 11 jersey number he wore throughout his life — his favorite player was the remarkable Julio Jones — for No. 33. As a result, he's now a few days away from the NFL.

Gray, the 6-foot-2, 234-pound linebacker, will be one of the handful of prospects from the Carolinas to hear his name called at some point during the 2024 NFL Draft, which will be hosted in Detroit from April 25-27. Gray's draft profile states that he'll contribute most as a weak-side linebacker at the next level, that he has the athleticism and traits to handle man coverage and that he can be a disruptive defender when "playing proactively and taking aggressive, downhill shots" through gaps. He's projected to be a thirdround pick — a result of his prolific career at UNC and the agility and speed (4.64 40-yard dash) he

showcased at the NFL Scouting Combine in February. And when he does hear his name called, he'll be proud to call Charlotte home, he said.

"I'm very proud to come out of Charlotte," Gray said at his Pro Day in March. "We have a lot of talented guys to come out of Charlotte. Definitely the best football that's being played in North Carolina at the high school level. So just glad to be a part of that group, glad to represent my city well, and to be the next Charlotte guy to come out and put on."

Gray, 21, was born in Fort Washington, Maryland, about 20 miles south of Washington, D.C. He's the youngest of three brothers, Devon (nine years older) and Michael (six years older), and has played football and basketball all his life. He's remained competitive and singularly focused throughout. A few flashpoints that give you a picture of who Cedric Gray is: There was the time when he was 8 years old, when he scored the gamewinning touchdown in a youth championship game on a fourthand-goal from the 1-yard line, a result of a play that his coaches spelled out simply for their team: Get Cedric the ball. (Cedric's mother still has a photo of that day, with Cedric holding up a trophy larger than him and smiling ear to ear.)

At 11, Gray moved from Fort Washington to Charlotte and used football to find his friends, find his community. Throughout high school, with all the pressures to transfer to another football program, he stayed at Ardrey Kell.

At 19, in the third game of his sophomore season, he started his first game at linebacker for the Tar Heels and "it was on" from there, posting 99 tackles and 2.5 sacks and two interceptions that sophomore year — one INT was the gamesealer against Miami in a 45-42 shootout that marked Gray's arrival. And simply throughout college, he was consistent — as a player on the field, yes, but also as a presence; not

resentful because he only played special teams as a freshman; not tempted to leave by any other opportunities out there; not motivated to do anything but lead the team he's on.

Gray finished his senior season with 121 tackles, five sacks, two forced fumbles and a fumble recovery en route to a First-Team All-ACC nod, a Butkus Award Semifinalist nomination and a second-team All-American accolade. He hopes to showcase all this at the next level. "This is something I've dreamed of since I was a child," Gray said, reflecting on his move from Maryland to Charlotte, his transition from wide receiver to linebacker, his switch from college standout to an NFL prospect with everything to prove. "So if this is what it takes, this is what it takes."

### BORN & BRED: SECOND HOME

#### BY LEE PACE THE RAM CLUB OCTOBER 13, 2023

In another time and place, Cedric Gray could be wearing the red, yellow and black of the University of Maryland. And Power Echols could be adorned in Spartan green and white and rampaging through Big Ten backfields.

Gray and Echols are the opposite of legacy members of the Tar Heel football roster, players like Drake Maye and Caleb Hood, whose fathers (Mark Maye and Errol Hood, respectively) wore the Carolina blue jersey many years ago.

Gray and Echols were born and grew up in distant locales with far-flung geographical influences, Gray spending 10 years in the District of Columbia area before moving to Charlotte in 2012 and Echols having the Big Ten influence of his father, a former Michigan State defensive back, and spending his adolescence in Arizona before moving to Charlotte when he was 12 years old.

#### But no matter.

Both fell under the umbrella of Mack Brown's emphasis on recruiting in-state talent and, in particular, the Charlotte area. Gray came to Chapel Hill from Ardrey Kell High in south Charlotte in 2020, and Echols from Julius Chambers High (the former Vance High) northeast of the city the following year.

"If you control Charlotte, you win the state in recruiting," says Tommy Thigpen, the Tar Heel linebackers coach who recruits the Queen City and the surrounding area. "And if you win the state of North Carolina, you'll be right there for the ACC championship. Coach Brown made a big statement as soon as he got here, getting Sam Howell [from Sun Valley High in the southeast suburbs of Charlotte]. We've done well there ever since."

And Gray and Echols represent the opposite ends of the spectrum in how their recruiting stories unfolded— with Gray getting scant Power 5 attention as a wide receiver and Echols establishing himself as a fierce linebacker in the ninth grade and able to write his ticket to any elite school in the country.

Gray was a victory for the Tar Heels in talent evaluation, in sniffing out a diamond in the rough.

Echols was a win in offering a collegiate opportunity and program juice that beat off everyone from Clemson to Tennessee to Penn State.

"Coach Brown always says, the evaluation is the most important thing," Thigpen says. "We don't care about the so- called stars or whatever. People who give out stars are in the recruiting business, not the football business. There can be a huge difference."

Gray won "offensive player of the year" honors on his team as a sophomore in 2017, prompting Kell assistant coach Trey Kavanaugh to tweet at various times, "Will be telling your story for a long time" and "This kid's special." He played both ways as his career evolved, lining up at receiver and at safety and linebacker on defense. But the consensus among the college scouts was that his size and skills were not ideal fits for either side of the ball.

Through 2018 and early into 2019, Gray's social media timeline included "Blessed to receive an offer from ...." with Youngstown State, Campbell, Marshall, Kent State, UMass, Appalachian State, Toledo and Coastal Carolina the schools jockeying for position.

Thigpen saw something more.

"You talked to the local coaches and his name just kept coming up," he says. "It's not what the recruiting services think, it's what do your peers think about you, what do opposing coaches think about you? A common theme about Ced was that he's a dawg and he's an alpha male. He loved football. He was crazy aggressive and had a huge football I.Q. As a 17 or 18-year-old, his demeanor was just different."

Gray committed to the Tar Heels in April 2019, the spring before his senior year, signed in December and enrolled in January 2020.

He learned his way playing under Chazz Surratt and Jeremiah Gemmel as a freshman and was given the chance to start in the third game of the 2021 season. Since then, he's started 25 straight games, hardly ever leaving the field, and in 2022 was first team All-ACC, his 145 tackles and 82 solos ranking first among all Power 5 defenders.

"I look at guys and the offers they had and see where they are now and just kind of chuckle," he says. "It was frustrating, but I carried a chip on my shoulder. It's been there ever since. God had a plan for me, and it's worked out best for me. You can only go to one school, so it doesn't matter how many offers you get. I brought the mentality I was just going to grind until my opportunity comes."

Meanwhile, there was no question about Echols.

Brian Echols played at Michigan State for head coach George Perles and secondary coach Mark Dantonio in the late 1990s. When his son was born, Echols wanted a name that reflected the essence of "power."

"I had all these ideas and tried different words that I thought represented what the word 'power' stood for," says Echols, today a private school athletic director in Mesa, Ariz. "Finally, I realized the best word was 'power' itself."

Father gave son an introduction and access to all sports as a youngster and watched as Power gravitated to football, that passion enhanced by watching NFL Films tapes of John Facenda's voice narrating old-school, smash-mouth games on the frozen tundra.

"His eyes lit up watching those films," Brian says. "He was so dialed-in. He connected the dots as a kid."

That's what Thigpen saw when Echols was in the ninth grade. He not only showed that signature tenacity but speed as well, clocking a 4.5 time in the 40-yard dash at summer camp in Chapel Hill before he played a high school down.

"He was an alpha, alpha male, the most impactful and most feared guy in Charlotte," Thigpen says. "He was a natural terror on the football field. He was so much fun to watch. You throw a fade he's going to run to the fade. Blitz him and he'll destroy your running back. His energy and love for football were really contagious."

Carolina was the first school to offer Echols, this in the spring of his sophomore year. He committed in January 2020, while a junior in high school, then enrolled the following January. He drew a round of "oh my" the first day of live contact that spring when he flattened a senior offensive guard in the backfield. He stepped into the starting lineup as a sophomore in 2022, earning honorable mention All-ACC honors while making 103 tackles, with 70 solo stops that ranked fifth in the Power 5. At Miami in mid-October, he was all over the field, notching 14 tackles.

"Power knows one speed," Thigpen says. "He will impose his will on you. He loves football. He's violent and extremely intelligent. He and Ced are both like Sam Howell—they're football junkies. They're always watching tape, always figuring out how they can get better."

Gray and Echols rarely left the field during the 2022 season not only because they were so lethal together but also because the Tar Heels had limited depth at the position. Brown told them every week, "Don't get hurt, don't get a targeting flag and don't let your helmet pop off. We can't have you coming out." Gray in

No. 33 and Echols in No. 23 harkened comparison to another dynamic duo of yesteryear—Michael Jordan and Scottie Pippen from the Chicago Bulls' 1990s championship runs.

They also stood out in 2022 because they were the one position on defense that was truly outstanding, with the unit in tandem ranking No. 101 among FBS schools in scoring defense with 31 points allowed per game and No. 115 in total defense with 436 yards allowed. The front wall didn't generate enough pass rush, the back line allowed too many explosive plays. With this being year two in coordinator Gene Chizik's system, with some staff tweaks, with the return of several injured defenders and the addition of several newcomers via the transfer portal, Gray and Echols are both confident the defense will stage a turnaround in 2023.

"Last year everyone was getting accustomed to a new defense," Gray says. "I definitely think we were a very talented team on defense but definitely had a few wrinkles to shake out. Toward the end of the year, I think you saw better defensive play. We will only grow now that we have that year under us. I am very confident. I think we will have a special year."

"I am really tired of talking about it," Echols says. "It irks me we even have to have this conversation about the defense. I know how good we are. Now I just want to put it on the field."

Thigpen says to have one player like Gray or Echols every 10 years is a delight to a coach. But have two at the very same time?

"Power and Ced make practice enjoyable," Thigpen says. "I call it 'recess.' It's fun. You go out there they push each other so hard. The power and energy are like nothing you've ever seen."

#### NEW TITANS OC NICK HOLZ READY TO WORK ALONGSIDE HC BRIAN CALLAHAN

#### BY JIM WYATT TENNESSEETITANS.COM FEBRUARY 14, 2024

NASHVILLE – On the same day he was hired as head coach of the Tennessee Titans, Brian Callahan last month made his plans of calling the team's offensive plays known.

On Wednesday, Callahan introduced Nick Holz, the man he hired as his offensive coordinator.

So, what will the dynamics between the two look like?

Callahan said the working relationship will develop further in time, but he knows it can work since he operated in a similar structure at his previous job, as offensive coordinator with the Bengals.

"It's a little different than maybe you're used to around here," Callahan said, "having an offensive head coach that's calling the plays with an offensive coordinator by title, that doesn't call the plays. But it's a set-up I'm trying to emulate from how we were set up in Cincinnati with myself and (head coach) Zac Taylor. And it's a system that I know is important, and I know that it works.

"(Most) of Nick's job is to make sure the offensive staff and the offensive players and the offensive scheme keeps running all the moments I am not available to be there, particularly during the course of the week. There's a preparation part of it that is critically important to me."

Holz brings 11 years of NFL coaching experience to the Titans, and a total of 16 years coaching.

He joins the Titans after one season with Jacksonville as their Passing Game Coordinator.

"You need to be yourself first," Holz said of how he'll handle the set-up,

and approach his job. "I am not going to try and be Brian. We are different people in that regard. ... As each day goes, just seeing a few more things I can take off his plate .... It is really kind of an open dialogue the whole time in how we're trying to figure stuff out, and structure it this way."

Holz has deep ties with the Callahan, and his family. Holz and Brian Callahan were teammates at De La Salle High School (Calif.), and Holz got his start in coaching on Bill Callahan's staff at the University of Nebraska in 2007. Bill Callahan was officially named offensive line coach with the Titans.

Prior to joining the Jaguars, Holz spent 10 years (2012-21) with the Oakland/Las Vegas Raiders and served in a variety of roles on offense, mostly focused on wide receivers.

As an offensive unit, Holz said he wants to see players playing with effort and toughness, and "we really want to see guys playing with great speed, detail and execution."

Callahan and Holz believe they're like-minded in their offensive philosophy, and approach.

He plans to do his part to help the Titans be successful as a unit.

"Everybody has their own management style," Holz said. "I don't think you'll see me as a yeller and a screamer or anything like that. But I think if you build relationships with people, you kind of empower them to do their jobs.

"I feel like the people I have worked for, they empowered me ... As a leadership style, the same thing with the players, 'We're going to give you this, and you keep going and we'll build the connection in that regard."

#### AMANI HOOKER

WITH NEW FACES AROUND HIM, TITANS VETERAN SAFETY AMANI HOOKER READY TO LEAD THE WAY

#### BY JIM WYATT TENNESSEETITANS.COM JULY 5, 2024

NASHVILLE – When veteran safety Amani Hooker looks around, he sees a lot of newness.

New head coach, new defensive coordinator, new position coach, and plenty of new faces around him on the defense.

Hooker, heading into his sixth season with the Titans, wants to do his part to help lead the way.

"It's all about accountability, with me as well," Hooker said. "This is all new for me – it's a new style, a new defense, new scheme, so just like everyone else is learning, I am doing the same thing.

"But my job is to make sure everyone learns at a progressive level and we're doing it together as a unit."

Hooker is the second-longest tenured Titan alongside defensive lineman Jeffery Simmons, behind only outside linebacker Harold Landry. Hooker and Simmons were part of the 2019 draft class, and they've been mainstays ever since.

Before looking ahead, Hooker looked back at last season, and it reminded him of things he can do better moving forward.

"(Things I can) improve on is having ball disruption, getting my hands on the ball, whether that is interceptions, pass break-ups, forced fumbles," Hooker said. "Overall, just being the best overall safety I can be. I know I have a long road to get there, but I know my capabilities are there and I just have to improve this offseason and help my guys around me."

In five NFL seasons, Hooker has played in 66 games, with 37 starts. He's tallied 245 tackles, seven interceptions, and 22 passes defenses, along with two quarterback pressures and two forced fumbles.

In 2023, while playing in 13 games, Hooker totaled 80 tackles and an interception, along with three tackles for a loss.

Hooker said he's excited about the additions the team has made around him, including the addition of veteran cornerbacks L'Jarius Sneed and Chidobe Awuzie.

"We have two dogs – we have Chido and Sneed out there," Hooker said. "I can't wait to go full speed with them, with the pads on. I have been watching them make plays for the other team against us, so I am excited that they're on our team now and it's going to be a lot of fun.

"These guys have proven they can be in the right position to make the plays, and when I'm out there I am able to do my job now, and start searching for plays as they come to me. Knowing you have guys that are aggressive out there, it makes me as a safety have that same mentality that they have and bring it to our defense."

Hooker said he's also fired up about new defensive coordinator Dennard Wilson, and the mindset he's preaching.

Across the board, Hooker said guys are excited, and they see opportunities, whether they're new to the team, or been around several years like himself.

"I'll just say it's a lot more aggressive," Hooker said of the defense. "It has been aggressive there's times when it can be aggressive and there's times when not to, so our coaches are doing a good job teaching that."

#### AMANI HOOKER

#### TITANS SAFETY AMANI HOOKER THANKFUL FOR CONTRACT EXTENSION WITH THE TEAM

#### BY JIM WYATT TENNESSEETITANS.COM SEPTEMBER 9, 2022

NASHVILLE – The Titans on Friday agreed to terms on a multiyear contract extension with safety Amani Hooker.

After practice on Friday, Hooker said he's thankful for several reasons.

"It means a lot," Hooker said. "It shows how much the Titans believe in me and trust me, and I have that same trust and confidence in them. I am just going to do my job to make sure I can help this team win and help them win a Super Bowl."

Hooker said he called his parents when the deal became official.

Growing up, Hooker recalled cutting grass, walking dogs, and working a construction job to make money. Hooker said he knew after two days the construction job wasn't for him.

The NFL has worked out well for Hooker and his family.

"My parents, they were with me when I was in little league and they knew my dream when I was in kindergarten," Hooker said. "For them to see where I am at today, I know they are very proud of me, and I wouldn't be here without them.

"Growing up, the dream was for me to get to the NFL, and it was also my dream to stay in the NFL and be able to provide for my family. Being able to do that is a blessing from God."

Hooker, heading into his fourth season, has played in 44 games, with 15 starts, for the Titans since being picked in the fourth round of the 2019 NFL Draft.

Over the years, Hooker has developed into a key player on the team's defense.

In 2021, Hooker started 12 games and finished the year with 62 tackles, and an interception. Hooker also added an interception on the team's playoff contest against the Bengals.

Hooker had a team-high four interceptions in 2020.

In three seasons, Hooker has recorded 119 tackles, five interceptions, 12 passes defensed and a forced fumble.

With five career interceptions, Hooker is tied with Juan Thornhill for the third-most among safeties from the 2019 draft class, behind only Darnell Savage Jr. (eight) and Taylor Rapp (seven). From 2020 to 2021, only 11 NFL safeties had more interceptions than Hooker.

Hooker, whose contract was set to expire after the 2022 season before the extension, said the thought of playing alongside veteran safety Kevin Byard long-term is key.

"It is definitely a blessing," Hooker said of Byard. "Watching KB and how he is around the building, I wanted to mimic that because I've seen the success that he had off the field, and on the field as well.

"We have been together for four years, and we're about to be together for another four right now. So we're going to be able to be on the same page and be able to make plays and we'll be the best we can be."

The Titans kick off the 2022 season against the New York Giants on Sunday at Nissan Stadium.

#### BYARD SAYS HOOKER HAS FOLLOWED PROPER PATH TO LEADERSHIP

#### BY MICHAEL HOGAN SI.COM JUNE 3, 2021

Amani Hooker figures to make a bigger impact in more than one way this season.

First, the Tennessee Titans safety figures to be a full-time starter for the first time in his career after the team released veteran Kenny Vaccaro as part of a secondary overhaul in March.

He also hopes to be more of a leader for the defensive unit.

And nobody knows how to properly establish leadership than the man he will be playing beside in the defensive backfield this season, Kevin Byard, who has been a team captain in each of the past two seasons.

In order to become a good leader, Byard said, one must first be a good follower. And Hooker has done that well over his first two NFL seasons.

"I think Amani has been a great follower since he's been here," Byard said. "Watching me and (Vaccaro), or just watching any of the veteran guys and learning from them, learning how to be a pro."

A third-round pick out of Middle Tennessee State in 2016, that's exactly how Byard became one of the Titans' most prominent voices in the locker room, for both on and off-field matters.

The Pro Bowler and All-Pro observed and learned from the likes of defensive back Jason McCourty and linebacker Brian Orapko.

Not only would Byard listen to what veterans had to say on a daily basis, but he paid close attention to the smallest of details. In the NFL, of course, doing the "little things" matters most.

"One thing that I did when I first got into the league was I looked at the parking lot," Byard said. "When I got there in the morning, I was looking at cars ... what car is here early in the morning? Okay, this guy here. I was asking Jason, 'Hey, what time are you getting here in the morning? Why are you coming here so early?" They were getting rehab or doing the little things."

A fourth-round pick out of Iowa in 2019, Hooker's ascension to a more significant role on the defense started last season. His snaps with the defense increased, and when Vaccaro missed three games due to a lingering concussion, Hooker was called upon to start.

He finished tied for the team lead in interceptions with four and second in passes defended eight while also making 51 total tackles. All of those marks are career-highs.

Entering the 2021 season, Hooker is in a position to evolve as a leader for many reasons. Many younger players will fill the secondary after numerous moves in free agency and the NFL Draft.

But most importantly, he's taken after many veterans over his first two seasons, including Byard.

"He's into that role where he's out there playing, he's out there being more vocal, making calls and checks. That's the start of it," Byard said. "Going out there being sure of yourself, knowing what you need to do. When you assure yourself and know what you need to do, you can coach another guy up. I think he's been doing pretty great at that.

"I think we're going to be pretty good running mates this year."

#### JHA'QUAN JACKSON

TITANS ROOKIE WR JHA'QUAN JACKSON DRAWS INSPIRATION FROM HIS 104-YEAR-OLD GREAT-GRANDMOTHER

BY JIM WYATT TENNESSEETITANS.COM AUGUST 21, 2024

NASHVILLE – Jha'Quan Jackson is headed back home this weekend.

That storyline is special enough for the Titans rookie receiver, who grew up in New Orleans and played in college at Tulane University.

Making it even better: Jackson will get a chance to see his 104-year-old great-grandmother, who has been an inspiration to him since he was a little boy.

"She's a great, young-looking lady," Jackson said with a smile. "She is all about putting God first, and I love her to death. I talk to her each and every day, and I love her for everything she's done for me.

"She taught me a lot when I was a kid, and let me do a lot of things to learn to be the man that I am. If you get a chance to go talk to her, it's a blessing."

Elizabeth Ann Thomas was born on January 25, 1920, when Woodrow Wilson was president.

Jackson, a sixth-round draft pick on the 2024 who has been a preseason standout, said his greatgrandmother still gets around well while continuing to inspire him, and everyone in the family. Thomas lives in Metairie, La., about five minutes from the Saints practice facility.

Jackson, who has eight siblings (five sisters and three brothers), said there was a time when he lived with his great-grandmother, up until the third grade.

"She's a lady who had 12 kids," Jackson said. "My great-grandfather lost his life early, before I was born. She raised all her kids, even

working for other people, cleaning up houses. Battling all that, going to work and then coming home and cooking for the kids. She's always been an amazing woman."

Jackson has tried talking his greatgrandmother into going to Sunday's Titans-Saints preseason game, even offering to put her in a suite at the Caesars Superdome.

And while it sounds like that won't happen, Jackson said he'll be happy to see her while in town.

Jackson keeps a photo of his greatgrandmother and other family members in his locker at Ascension Saint Thomas Sports Park.

"I always want to give her her flowers," Jackson said, "because I love her so much.

"My family, the ones I love, I think of them each and every day. I am doing this for them."

#### COMFORTABLE SURROUNDINGS LEADING TO OFFSEASON GROWTH FOR TITANS' JHA'QUAN JACKSON

BY JUSTIN MELO BROADWAY SPORTS MEDIA JUNE 17, 2024

Tennessee Titans rookie wide receiver Jha' Quan Jackson has been acclimating to professional football. From getting into a huddle to defeating press-man coverage, Jackson has showcased consistent improvement. One thing that's helped him is his relationship with running back Tyjae Spears.

Jackson and Spears have leaned on each other beyond football. Whether it was navigating Nashville following the NFL draft, or playing top golf and laser tag to ensure an escape from football was present when appropriate, Jackson has counted on his best friend. It led to desirable on-field results throughout OTAs and mandatory minicamp.

Jackson recently spoke exclusively with Broadway Sports. Jackson discussed his acclimation growth throughout minicamp and OTAs, route running in a new offense, his bond with Spears, and more. We also discussed his relationship with wide receivers coach Tyke Tolbert and veteran players like Jeffery Simmons and DeAndre Hopkins.

JM: You've now completed three offseason workout phases as a Tennessee Titans rookie receiver. You participated in rookie minicamp, mandatory minicamp, and OTAs. How do you feel you're acclimating to professional football? What was the overall experience like?

Jha'Quan Jackson: It's been a great experience so far. It's an honor to be here. It's the blessing of a lifetime. I've dreamed about playing in the NFL ever since I was a young boy. I've always wanted to be the best player I can be.

Going into that first week of minicamp, I was learning the playbook and getting to know the coaching staff. I was learning about the organization and how the culture wants to function. We had OTAs the following week and that's when they started ramping up my reps.

The reps ramped up once again when I got to mandatory minicamp. By the time minicamp came around, I felt like I knew the playbook inside-out. I was getting my splits right and being a great communicator.

I was seeing coverages faster as well. That first week, you're just trying to get your feet underneath you. It's a new offense so you're trying to do the right things, trying to be in the right spot at the right time

It goes back to what coach Brian Callahan did with the Cincinnati Bengals. There's a lot of different ways you can scheme things up to get your guy open.

JM: Expanding on that, did you have a "Welcome to the NFL" moment during that first week of practice? Something that made you say wow, this is definitely different?

Jha'Quan Jackson: I mean, that was probably the first time I really got into a huddle (laughs). We didn't huddle in college. We used to get the call from the sidelines. That's where we got our signals from. I could probably mention a few things, but really being in the huddle for the first time was the biggest difference.

JM: I love that (laughs). Wide receivers coach Tyke Tolbert attended your pro day at Tulane. Do you remember your interactions with him at pro day?

Jha' Quan Jackson: I definitely do. It was great. I had great interactions with every member of the Titans I met with throughout the pre-draft process. When coach Tolbert came to Tulane, we spoke before the pro day workout even started. We talked about my background and my family. We didn't even really talk

about football until after the workout.

We got on the white board a little bit. He wanted to see how fast I could recall the offense. He was impressed with what I showed him that day. I recalled the offense to him.

Who would've thought I would be with the Titans, man? Remember Justin, the last time you and I spoke, you told me I was going to be a Titan [at the Senior Bowl] (laughs). That's crazy that you called it in January. It's funny. I'm back with my guy [Tyjae Spears] and a lot of other great players.

It's a great organization with an amazing general manager and head coach. I can't forget the owner Mrs. Amy Adams Strunk. She's an amazing person.

JM: She sure is! I appreciate your kind words. What's your relationship like with coach Tolbert today? How is he helping you get better?

Jha'Quan Jackson: It's been great. It goes beyond coach Tolbert. All of the assistant coaches around him have been great as well. They're always ready and willing to help. You might see the defensive backs coach telling the receivers how the DB might play a route. Everybody wants to help everybody.

It's been nothing but love since the moment I got here, not just from the coaches, but from the veteran receivers as well. Guys like Arden Key, Tony Pollard, Tyjae Spears, and Jeffery Simmons have been trying to help out us rookies.

Everybody is pushing us to be great. From the head coach to the defensive coordinator, it's all of their first seasons in charge. It's a new team and a new organization. It's a new offense and a new defense for everybody, not just for the rookies.

Even the veterans feel like it's a brand new team. Everybody is really starting from square one. It's all about how quickly you can learn and pick up the scheme. Coach Tolbert has been a great asset for us in that regard.

Coach Tolbert wants us to be the best players we can be. We're working on developing the tools we need to be successful. He coached Darnell Mooney in Chicago, Anquan Boldin, Odell Beckham Jr., Peyton Manning, and so on. He's been around a lot of great players.

JM: He has a terrific resume. One of the biggest challenges any rookie receiver faces is getting used to seeing more press coverage. You didn't see a lot of it at Tulane. How are you managing so far? The Titans have an incredible room of cornerbacks that will challenge you at the line of scrimmage.

Jha'Quan Jackson: That's one of the biggest things when going from college to the NFL. You have guys that are just as fast as you. Everybody is good in this league. You have some guys that lean on football I.Q. and technique. Game speed, tendencies, it's all completely different from college.

At the end of the day, constantly working on your craft is what separates you and makes you better. It goes back to what coach Brian Callahan did with the Cincinnati Bengals. There's a lot of different ways you can scheme things up to get your guy open.

Press coverage doesn't necessarily have to be harder. It's all about knowing who you're up against. If you're going up against L'Jarius Sneed or Chauncey Gardner-Johnson, or somebody like Sauce Gardner, there are different types of players and different ways to win in this league.

It's all about how you prepare yourself for that specific opponent.

JM: Your relationship with Tyjae Spears has been well documented. You guys were best friends and roommates at Tulane. What's it been like to reunite with him?

Jha'Quan Jackson: It's been great. Once I got the call, everybody knew he was at my draft party (laughs). He was right there with me. He thought I was going to get drafted by a different team. We were both so excited when the Titans made that call.

I've been here in Nashville ever since I got drafted. It goes beyond being with Tyjae. I'm loving the city of Nashville. It's nice, calm, and quiet. I'm thankful that I get to wake up and spend almost every day with my best friend.

JM: I love the way you guys are leaning on each other. It goes way beyond football.

I told Tyjae Spears just yesterday when we were together, I probably would have been sad if I got drafted somewhere else. I would've been alone in that city. You can try to make it feel like home wherever you end up, but it's hard when you don't have anybody that you really know in that city. Being with him makes it feel like home.

He told me he was sad a lot last year when he first got to Nashville. Don't get me wrong, he was so happy to be a Titan, but he didn't have anybody from back home here. I don't know what that feels like because I've been lucky enough to have him by my side every step of the way. I can't imagine not having him here with me.

I felt way more confident and better about myself when I got here. I'm talking about life away from football. We can go play top golf or laser golf together. Hey man, let's do something to get you out of the house. He didn't really have that person last year.

We both feel so comfortable right now.

JM: We couldn't be happier for you both. As you continue getting familiar with everybody else on the team, what's your first impressions of Will Levis as a quarterback?

Jha'Quan Jackso: All three quarterbacks have been doing a great job. It's a new offense like I said earlier. We're all hammering down and learning the new system. From the first read to the second and third, it's totally different. Those quarterbacks are learning the playbook to make sure they put the ball in the right position.

That's true for Mason Rudolph as well. Malik Willis is doing a great job every single day. All three of those quarterbacks are competing. They're trying to be the best quarterbacks they can be.

JM: You practiced returning kicks and punts at OTAs. That's something you did frequently at Tulane. Are you hoping to be the starting kick and punt returner this season?

Jha'Quan Jackson: My goal is just to come in every day and go to work. Everything else will work itself out. I'm leaving that up to the coaches. They'll be the ones to make those decisions. They want to put the right guys on the field to help us win games. I try to be the best teammate I can be. I'm pushing myself to be better and I'm pushing my teammates to go harder as well.

JM: We've appreciated your time today. This has been outstanding. You're now on a midsummer break before training camp begins in late July. What are your goals heading into camp?

Jha'Quan Jackson: My main goal is to ensure that I'm both physically and mentally ready for camp. I have to make sure I'm prepared and up to par. This is going to be my first training camp at the NFL level. I'm going to keep my eyes and ears open.

I'm going to be a sponge. We have guys like DeAndre Hopkins, Calvin Ridley, and Tyler Boyd in our receiver room. Those guys are going to help make me a better player. I'm going to listen to all of their tips so I can catch on faster.

Say we have a formation out there with a play-call and concept versus a certain coverage. I know those receivers are going to help me understand what and why our approach is. It's all about those quicker tendencies. I'm trying to learn something in five seconds as opposed to 12 seconds (laughs).

I want to be efficient. That's how you line up fast and play fast.

LA RAMS NOSE TACKLE JOSEPH-DAY DONATES NEARLY 7,000 MEALS TO HELP FIGHT CHILDHOOD HUNGER

#### BY FRANK PISCANI POCONO RECORD MARCH 29, 2021

Brittney Smith isn't normally one to break down in front of her kids.

But in mid-February, the 35-year-old Houstonian sat atop the stairs to her house at nearly 3 a.m., sobbing. Texas' historic snowstorm had left Smith, a mother of three, without power for days. The temperature inside her house had dropped into the 30s. She knew she had to get her kids somewhere warmer.

Eliminating the possibility of escaping to a storm shelter was the fact her oldest son, Kentory, 17, had tested positive for COVID-19 just before the snowstorm. Luckily, Smith said, she was able to find a motel with heat and power that would offer her family a room where they could also safely quarantine.

Smith arrived at the motel with her three boys at 4 a.m. and waited in her car for over six hours before they could check in. When she finally could, it meant heat and electricity for the first time in days.

When he first saw the news of February's historic and devastating snowstorms in Houston, Sebastian Joseph-Day knew he had to take action. The news of Texans losing power and heat inspired the Stroudsburg native to do what he always has: help others.

Joseph-Day, the starting nose tackle for the Los Angeles Rams, reached out to then-teammate Michael Brockers, who grew up in Houston. More like brothers than teammates, the defensive linemen decided they would join forces off the field to provide support for Houstonians in need.

The Rams' community service team communicated on their behalf with the Houston Texans organization, which connected Joseph-Day and Brockers to Kids' Meals, Inc., a Houston-based charity that aims to end childhood hunger by delivering meals to children whose families are fighting the cycle of poverty and helping parents .

It was with the help of Kids' Meals that Smith made it to the motel.

Donations to Kids' Meals, Smith said, allow struggling parents to focus on finding employment and spend quality time with their children rather than stressing every second about whether there would be food on the table.

Former Los Angeles Rams teammates Sebastian Joseph-Day, No. 69, and Michael Brockers, No. 90, stand together on the sideline before their division round playoff game against the Green Bay Packers at Lambeau Field on Saturday, January 16, 2021. Although the Rams traded since Brockers to the Detroit Lions on March 17, Joseph-Day describes the veteran defensive tackle as his big brother.

"You could not put a price tag on the amount of, you know, strength that gives me," Smith said. "The worst thing I think a parent could go through, other than losing a child, is sitting there watching your children not being able to eat."

Asking for help wasn't easy. Smith worried that admitting she struggled to provide for her children could result in her losing custody of them.

Smith found the courage to seek support two years ago, after years of struggling on her own. In August 2011, Smith escaped from an abusive relationship, but it came at the cost of financial security.

The day she walked into Kids' Meals changed Smith's life. She met chief development and communications officer Cynthia Stielow, who, after hearing Smith's story, told her everything would be all right. Stielow has personally

played a key role in the support Smith receives.

"Cynthia has been more to me like a mother than ... a coordinator at Kids' Meals," Smith said.

With that help, Smith has been able to make major strides professionally. Currently Smith volunteers time at Kids' Meals, but Stielow and the organization have helped Smith improve her resume, build experience and skills in social work and search for jobs.

Smith is actively searching for a job that will allow her to support domestic violence victims.

On March 2, Joseph-Day and Brockers donated nearly 7,000 meals to Kids' Meals.

"Kids growing up, man, that shouldn't be their worries at all," Joseph-Day said. "Their worry shouldn't be next time they're going to eat a meal."

Relieving that worry allows kids like Smith's to focus instead on living their lives. Kentory, a senior in high school who loves video games and soccer, has been better able to pour energy into pursuing his goal of becoming an underwater welder.

Smith described seven-year-old Dorrian as inquisitive, art-loving and a perfectionist. Smith's youngest, four-year-old Jordan, loves motorcycles, four-wheelers and race cars. With food in their bellies, Dorrian and Jordan have the freedom to be little kids who can play outside and color and spend time with their mom when she's off work.

'Use your blessings to bless others:' The origin story of Joseph-Day's volunteer work

Even before he became an NFL player equipped with the resources of a professional athlete, Sebastian Joseph-Day always stood out among football players.

Sure, his talent was obvious, but the 2013 Stroudsburg High School graduate's welcoming personality, booming laugh and radiant smile set him apart from all other high schoolers. It was clear that even as a teenager Joseph-Day, also known as "Bash," was a role model to those around him.

"He was just such a great presence in the school," Stroudsburg High School principal Jeffrey Sodl said. "He just was kind of an inspiration to a lot of people."

Joseph-Day took the younger guys under his wing, creating a fun environment by always joking around but also offering help to anyone who needed it. Jim Miller, who coached Joseph-Day in football from seventh through ninth grade and all four years of high school track, added that Joseph-Day's willingness to help others also extended off the field.

Whether it be in school or outside of school, academically or athletically, Joseph-Day actively sought to help others and become involved in the community. He participated in Best Buddies, a nonprofit that seeks to create friendship and learning opportunities for those with intellectual and developmental disabilities.

While it was his kindness that others noticed, his size certainly played a role in highlighting it.

The image sticks in Sodl's mind today. Joseph-Day, the massive defensive lineman, reading a princess book to the elementary school student sitting on his lap when he volunteered at book fairs.

To help his wife, who organized the book fairs at B.F. Morey Elementary School, Sodl asked varsity athletes to volunteer and help spark young students' interest in reading. Joseph-Day was always among the first to sign up.

In addition to reading to the young students, Sodl said Joseph-Day would help students pick out books and even help out the kids who didn't have money to buy one.

"He was always a very giving person," Sodl said.

When it comes to his charity work, Joseph-Day credits his family and faith for forming his passion for volunteering. One particular piece of advice from his father has stuck with him: "Always use your blessings to bless others."

That single piece of advice has most fueled the former Mountaineer's passion for charity and volunteering, which Joseph-Day focused in on helping youth.

"They're the future of this country," Joseph-Day said. "I just want to help them succeed as much as they can."

Empowering the future through authentic philanthropy

After seeing the news of the suffering the snowstorm caused in Houston, there was never a question in Joseph-Day's mind about what he'd do next. It was simply a matter of figuring out how to support kids in Houston.

His donation with Brockers to Kids' Meals came during a massive outpouring of global support for the Houston charity. Kids' Meals CEO Beth Harp said the organization now provides about 7,400 meals every weekday, with the COVID-19 pandemic forcing many more families to need the support. The snowstorm caused Kids' Meals to lose power, spoiling its inventory of perishables.

Combined with dangerous road conditions and staff members suffering from their own losses of water and electricity, Kids' Meals was unable to make deliveries for four days. Donations from all over the world like that from Joseph-Day and Brockers completely replenished Kids' Meals' shelves.

"It was just like Heaven's gates opening, it was amazing," Harp said. "A real tribute to the American spirit."

"I hope his hometown is proud," Stielow added. "That is just an authentic philanthropist."

Part of that authenticity is his efforts to be involved by volunteering his own time.

The fourth-year Rams defender comes home whenever he can, even though the COVID-19 pandemic has made that difficult. He planned to organize his own camp over the summer but was unable to with the pandemic. Joseph-Day said he still hopes to organize something similar in the future.

Most recently in Monroe County, Joseph-Day donated an autographed game-worn jersey to Big Brothers Big Sisters NEPA for a February fundraising auction. An acquaintance of Miller's asked him to text Joseph-Day to see if he could contribute, and Joseph-Day responded with an enthusiastic "yes" almost immediately.

"I don't even think he questioned it," Miller said. "He just, you know, got a jersey to them and that was it."

Miller's right that Joseph-Day acts without hesitance when it comes to charity, but there is one question he asks.

"If I don't do it, then who else, you know?" Joseph-Day said. "That's kind of just my mindset about it."

## HOW THE RAMS' SEBASTIAN JOSEPH-DAY PLANS TO TACKLE THE LOCAL FOOD SCENE

#### BY RICHARD GUZMAN LOS ANGELES DAILY NEWS JANUARY 1, 2021

As a nose tackle for the Los Angeles Rams, Sebastian Joseph-Day's only goal is to devour quarterbacks and chew up his opponents on the gridiron.

Off the field, however, the foodloving defensive lineman is looking to tackle the local restaurant scene with a new YouTube food show called "Dine & Bash," which not only puts the spotlight on food, but also on the stories behind the kitchens.

"Every storefront has a story and I think what people sometimes don't realize is that the people who have these restaurants and have these food places, they have amazing stories and they went through so much to become successful," the 25-year-old athlete said a few days before the Jan. 1 premiere of his new digital series.

On the show, Joseph-Day, whose nickname is "Bash," will check out local Los Angeles mom and pop restaurants as well as well-known L.A. gems to look at the dishes that define each place and learn about each restaurant's unique L.A. story.

"My thought was why not? Especially in these COVID times, why not connect with the community and share the stories of the amazing owners of these restaurants?" he said.

While he's known for football, Joseph-Day's passion for food came from his mother, whose cooking made her famous among his friends.

"Both my parents are from Haiti and when my mother was going to school she actually studied culinary arts and cooking, so she's a very good cook and growing up she always made amazing meals," he said.

It was so good that when he came back home from college, all of his local friends would hit him up right away to see if they could come over, not so much to see him but to eat her food, he said.

For Joseph-Day, that also exemplified how food and community are intertwined, which is a driving force behind his show.

"I want everyone to see the hard work and dedication that it takes to run a restaurant, and not only that but to know that people have gone through all these things and made it, and have done a great job and made it through adverse situations and followed their dreams," he said.

Since it's being filmed during the pandemic, Joseph-Day has to follow strict social distancing protocols set by the NFL.

So for now he's meeting restaurant owners via Zoom. A film crew then goes out to the restaurants and films the chefs in their kitchens while Joseph-Day hosts the show from a separate studio, where he eats some of the food his crew brings back from the restaurants.

"I try their food and then I give it the Bash stamp of approval," he said.

So far he's being tight-lipped about which L.A. spots they visited, but in the first episode the crew visits The Sammiche Shop in Inglewood. And from his studio, Joseph-Day digs into a turkey sandwich and the house specialty, the Lucy Mae chicken sandwich, while talking about the restaurant's goal of bringing healthier food to the community.

"The one thing I've learned is that there are so many unique stories. It's really cool," he said. "I don't want to give anything away but some of the stories are so inspirational about how these restaurants became what they are. I'm just excited to share these stories," he said.

He was also excited to share the news with his mom, since she wasn't aware he was doing a food show until he called her during the first episode to tell her all about it.

"She didn't know so it was my first time telling her and she was a little confused but it was funny. I was trying to show my personality a little bit more because when you play football all people see is the helmet and pads, so it's really cool to be able to show who I am as well," he said.

#### SEBASTIAN JOSEPH-DAY

## HOW THE RAMS' SEBASTIAN JOSEPH-DAY PLANS TO TACKLE THE LOCAL FOOD SCENE

#### BY RICHARD GUZMAN LOS ANGELES DAILY NEWS JANUARY 1, 2021

As a nose tackle for the Los Angeles Rams, Sebastian Joseph-Day's only goal is to devour quarterbacks and chew up his opponents on the gridiron.

Off the field, however, the foodloving defensive lineman is looking to tackle the local restaurant scene with a new YouTube food show called "Dine & Bash," which not only puts the spotlight on food, but also on the stories behind the kitchens.

"Every storefront has a story and I think what people sometimes don't realize is that the people who have these restaurants and have these food places, they have amazing stories and they went through so much to become successful," the 25-year-old athlete said a few days before the Jan. 1 premiere of his new digital series.

On the show, Joseph-Day, whose nickname is "Bash," will check out local Los Angeles mom and pop restaurants as well as well-known L.A. gems to look at the dishes that define each place and learn about each restaurant's unique L.A. story.

"My thought was why not? Especially in these COVID times, why not connect with the community and share the stories of the amazing owners of these restaurants?" he said.

While he's known for football, Joseph-Day's passion for food came from his mother, whose cooking made her famous among his friends.

"Both my parents are from Haiti and when my mother was going to school she actually studied culinary arts and cooking, so she's a very good cook and growing up she always made amazing meals," he said

It was so good that when he came back home from college, all of his local friends would hit him up right away to see if they could come over, not so much to see him but to eat her food, he said.

For Joseph-Day, that also exemplified how food and community are intertwined, which is a driving force behind his show.

"I want everyone to see the hard work and dedication that it takes to run a restaurant, and not only that but to know that people have gone through all these things and made it, and have done a great job and made it through adverse situations and followed their dreams," he said.

Since it's being filmed during the pandemic, Joseph-Day has to follow strict social distancing protocols set by the NFL.

So for now he's meeting restaurant owners via Zoom. A film crew then goes out to the restaurants and films the chefs in their kitchens while Joseph-Day hosts the show from a separate studio, where he eats some of the food his crew brings back from the restaurants.

"I try their food and then I give it the Bash stamp of approval," he said.

So far he's being tight-lipped about which L.A. spots they visited, but in the first episode the crew visits The Sammiche Shop in Inglewood. And from his studio, Joseph-Day digs into a turkey sandwich and the house specialty, the Lucy Mae chicken sandwich, while talking about the restaurant's goal of bringing healthier food to the community.

"The one thing I've learned is that there are so many unique stories. It's really cool," he said. "I don't want to give anything away but some of the stories are so inspirational about how these restaurants became what they are. I'm just excited to share these stories," he said.

He was also excited to share the news with his mom, since she wasn't aware he was doing a food show until he called her during the first episode to tell her all about it.

"She didn't know so it was my first time telling her and she was a little confused but it was funny. I was trying to show my personality a little bit more because when you play football all people see is the helmet and pads, so it's really cool to be able to show who I am as well," he said.

#### LA RAMS NOSE TACKLE JOSEPH-DAY DONATES NEARLY 7,000 MEALS TO HELP FIGHT CHILDHOOD HUNGER

#### BY FRANK PISCANI POCONO RECORD MARCH 29, 2021

Brittney Smith isn't normally one to break down in front of her kids.

But in mid-February, the 35-year-old Houstonian sat atop the stairs to her house at nearly 3 a.m., sobbing. Texas' historic snowstorm had left Smith, a mother of three, without power for days. The temperature inside her house had dropped into the 30s. She knew she had to get her kids somewhere warmer.

Eliminating the possibility of escaping to a storm shelter was the fact her oldest son, Kentory, 17, had tested positive for COVID-19 just before the snowstorm. Luckily, Smith said, she was able to find a motel with heat and power that would offer her family a room where they could also safely quarantine.

Smith arrived at the motel with her three boys at 4 a.m. and waited in her car for over six hours before they could check in. When she finally could, it meant heat and electricity for the first time in days.

When he first saw the news of February's historic and devastating snowstorms in Houston, Sebastian Joseph-Day knew he had to take action. The news of Texans losing power and heat inspired the Stroudsburg native to do what he always has: help others.

Joseph-Day, the starting nose tackle for the Los Angeles Rams, reached out to then-teammate Michael Brockers, who grew up in Houston. More like brothers than teammates, the defensive linemen decided they would join forces off the field to provide support for Houstonians in need.

The Rams' community service team communicated on their behalf with the Houston Texans organization, which connected Joseph-Day and Brockers to Kids' Meals, Inc., a Houston-based charity that aims to end childhood hunger by delivering meals to children whose families are fighting the cycle of poverty and helping parents .

It was with the help of Kids' Meals that Smith made it to the motel.

Donations to Kids' Meals, Smith said, allow struggling parents to focus on finding employment and spend quality time with their children rather than stressing every second about whether there would be food on the table.

"You could not put a price tag on the amount of, you know, strength that gives me," Smith said. "The worst thing I think a parent could go through, other than losing a child, is sitting there watching your children not being able to eat."

Asking for help wasn't easy. Smith worried that admitting she struggled to provide for her children could result in her losing custody of them.

Smith found the courage to seek support two years ago, after years of struggling on her own. In August 2011, Smith escaped from an abusive relationship, but it came at the cost of financial security.

The day she walked into Kids' Meals changed Smith's life. She met chief development and communications officer Cynthia Stielow, who, after hearing Smith's story, told her everything would be all right. Stielow has personally

played a key role in the support Smith receives.

"Cynthia has been more to me like a mother than ... a coordinator at Kids' Meals," Smith said.

With that help, Smith has been able to make major strides professionally. Currently Smith volunteers time at Kids' Meals, but Stielow and the organization have helped Smith improve her resume, build experience and skills in social work and search for jobs.

Smith is actively searching for a job that will allow her to support domestic violence victims.

On March 2, Joseph-Day and Brockers donated nearly 7,000 meals to Kids' Meals.

"Kids growing up, man, that shouldn't be their worries at all," Joseph-Day said. "Their worry shouldn't be next time they're going to eat a meal."

Relieving that worry allows kids like Smith's to focus instead on living their lives. Kentory, a senior in high school who loves video games and soccer, has been better able to pour energy into pursuing his goal of becoming an underwater welder.

Smith described seven-year-old Dorrian as inquisitive, art-loving and a perfectionist. Smith's youngest, four-year-old Jordan, loves motorcycles, four-wheelers and race cars. With food in their bellies, Dorrian and Jordan have the freedom to be little kids who can play outside and color and spend time with their mom when she's off work.

'Use your blessings to bless others:' The origin story of Joseph-Day's volunteer work

Even before he became an NFL player equipped with the resources of a professional athlete, Sebastian Joseph-Day always stood out among football players.

Sure, his talent was obvious, but the 2013 Stroudsburg High School graduate's welcoming personality, booming laugh and radiant smile set him apart from all other high schoolers. It was clear that even as a teenager Joseph-Day, also known as "Bash," was a role model to those around him.

"He was just such a great presence in the school," Stroudsburg High School principal Jeffrey Sodl said. "He just was kind of an inspiration to a lot of people."

Joseph-Day took the younger guys under his wing, creating a fun environment by always joking around but also offering help to anyone who needed it. Jim Miller, who coached Joseph-Day in football from seventh through ninth grade and all four years of high school track, added that Joseph-Day's willingness to help others also extended off the field.

Whether it be in school or outside of school, academically or athletically, Joseph-Day actively sought to help others and become involved in the community. He participated in Best Buddies, a nonprofit that seeks to create friendship and learning opportunities for those with intellectual and developmental disabilities.

While it was his kindness that others noticed, his size certainly played a role in highlighting it.

The image sticks in Sodl's mind today. Joseph-Day, the massive defensive lineman, reading a princess book to the elementary school student sitting on his lap when he volunteered at book fairs.

To help his wife, who organized the book fairs at B.F. Morey Elementary School, Sodl asked varsity athletes to volunteer and help spark young students' interest in reading. Joseph-Day was always among the first to sign up.

In addition to reading to the young students, Sodl said Joseph-Day would help students pick out books and even help out the kids who didn't have money to buy one.

"He was always a very giving person," Sodl said.

When it comes to his charity work, Joseph-Day credits his family and faith for forming his passion for volunteering. One particular piece of advice from his father has stuck with him: "Always use your blessings to bless others."

That single piece of advice has most fueled the former Mountaineer's passion for charity and volunteering, which Joseph-Day focused in on helping youth.

"They're the future of this country," Joseph-Day said. "I just want to help them succeed as much as they can."

Empowering the future through authentic philanthropy

After seeing the news of the suffering the snowstorm caused in Houston, there was never a question in Joseph-Day's mind about what he'd do next. It was simply a matter of figuring out how to support kids in Houston.

His donation with Brockers to Kids' Meals came during a massive outpouring of global support for the Houston charity. Kids' Meals CEO Beth Harp said the organization now provides about 7,400 meals every weekday, with the COVID-19 pandemic forcing many more families to need the support. The snowstorm caused Kids' Meals to lose power, spoiling its inventory of perishables.

Combined with dangerous road conditions and staff members suffering from their own losses of water and electricity, Kids' Meals was unable to make deliveries for four days. Donations from all over the world like that from Joseph-Day and Brockers completely replenished Kids' Meals' shelves.

"It was just like Heaven's gates opening, it was amazing," Harp said. "A real tribute to the American spirit."

"I hope his hometown is proud," Stielow added. "That is just an authentic philanthropist."

Part of that authenticity is his efforts to be involved by volunteering his own time.

The fourth-year Rams defender comes home whenever he can, even though the COVID-19 pandemic has made that difficult. He planned to organize his own camp over the summer but was unable to with the pandemic. Joseph-Day said he still hopes to organize something similar in the future.

Most recently in Monroe County, Joseph-Day donated an autographed game-worn jersey to Big Brothers Big Sisters NEPA for a February fundraising auction. An acquaintance of Miller's asked him to text Joseph-Day to see if he could contribute, and Joseph-Day responded with an enthusiastic "yes" almost immediately.

"I don't even think he questioned it," Miller said. "He just, you know, got a jersey to them and that was it."

Miller's right that Joseph-Day acts without hesitance when it comes to charity, but there is one question he asks.

"If I don't do it, then who else, you know?" Joseph-Day said. "That's kind of just my mindset about it."

ARDEN KEY IS SET TO PLAY CRITICAL ROLE FOR TITANS' DEFENSE, WRITES MIKE HERNDON

BY MIKE HERNDON, COLUMNIST PAULKUHARSKY.COM AUGUST 2, 2023

NASHVILLE, Tenn. -- It has been impossible not to notice Arden Key early in Titans' training camp.

When the free agent addition isn't popping up in the backfield again... and again, he's – loudly – rooting on his defensive teammates and chirping at the offense. His energy level is intense and unrivaled among players on both the current Titans squad and any other version of the team that I've covered over the past six years.

Key brings an easy smile, a big personality, and a loud voice to a team that has sometimes lacked that type of presence. Defensive coordinator Shane Bowen talked on Tuesday about him being able to bring some teammates along, which can be an asset for a team over the grind of a 17-game season.

Of course, being loud and energetic means nothing if there isn't production to go along with it. Practice sacks don't count, but if they did, Key would probably already be ready to renegotiate his contract. His current running total – as estimated by Key and Austin Stanley of AtoZ Sports – is now at 14 through his first five training camp practices in Tennessee, including a seven-sack day last Friday.

Speaking of Key's contract, it's worth noting that he received the most guaranteed money (\$13 million) of any of the Titans' veteran additions this offseason, including DeAndre Hopkins (\$10.98 million) and the man often tasked with blocking him in camp, Andre Dillard (\$10 million). That's a pretty clear indication of how Ran Carthon and Mike Vrabel viewed

him as a free agent and it makes him one of a very short list of Titans players who are virtually guaranteed to be on the roster in 2024.

Key was the first name I mentioned back in February when I previewed the market for edge rushers. As I wrote then:

"The best options aren't big names, but could be good investments, starting with Arden Key, who saw his career get revived in San Francisco in 2021 and then provided good value as a rotational rusher for the Jaguars last season.

His 18.1 percent win rate was 15th among 49 edge rushers with at least 325 pass rush snaps last season, sandwiched between Montez Sweat and teammate Josh Allen. He'll be 27 next season and seems to still be ascending as a player at the NFL level after a slow start to his career."

Key's career has become quite a redemption story. After breaking out with 11 sacks as a sophomore at LSU, he was largely viewed as a future first-round pick. Injuries and off-field issues, which included him checking into rehab for marijuana addiction, dropped his draft stock in 2017, leading to him being selected by the Raiders in the third round with the 87th overall pick.

In Oakland, he was thrown directly into the fire, playing more than 50 percent of snaps in 13 of 16 games as a rookie for the league's worst defense. Key struggled to produce, notching just one sack despite heavy playing time.

He was reduced to a rotational role in 2019 and had his season ended early by a foot fracture, producing no sacks and just 12 total pressures by PFF charting. After getting healthy before the start of the 2020 season, Key remained in a depth role, contributing two sacks in over 14 games. Before the start of the 2021 NFL draft, Key was released by the Raiders.

Key's time with the Raiders was clearly a failure, but there are some advanced numbers that suggested the career rebirth that we've seen over the past two years was coming. His pass rush win rate, again as charted by PFF, went from 9.1 percent in 2018 (60th among 109 qualified edge rushers) to 11.2 percent in 2019 (38th out of 118) to 11.6 percent in 2020 (36th out of 117).

Next came an extremely smart move by Key.

He signed a one-year, \$1 million contract to go play under defensive line guru Kris Kocurek in San Francisco, a man widely viewed as the best in the business at developing young pass rushers. Despite playing just 35 percent of defensive snaps on a loaded defensive line that also featured Nick Bosa, Arik Armstead, Samson Ebukam, and D.J. Jones, Key produced career highs in sacks (6.5), total pressures (39), QB hits (14), and pass rush win rate (11.8 percent) while lining up all over the 49ers' defensive front.

That breakout season earned him a pay raise, and he signed a one-year, \$4 million contract in Jacksonville, where again, he found himself in a rotational role behind Josh Allen and first overall pick Travon Walker. Like in San Francisco, Jaguars defensive coordinator Mike Caldwell deployed Key all over the defensive line, giving him almost 100 snaps as an interior rusher as well as his rotational spot on the edge. Key's performance continued to improve, setting yet another career-best mark in pass rush win rate at 13.8 percent to go along with 51 total pressures and 13 QB hits.

While in Jacksonville, Key also produced the highest PFF run defense grade that he's earned in his career at 75.1, good for 17th among edge rushers, something that the Titans will want to see expanded as he transitions into more of a full-time role.

There is good reason to believe that Key's best football may be ahead of him as well. He's still just 27 years old, and by his own self-admission, has grown a lot over the course of his five-year NFL career.



While talking to the media – and teammate Azeez Al-Shaair – on Tuesday, Key claimed that he "used to be fat" during his time in San Francisco, something he's focused on during training over the last two offseasons. His performance in training camp to this point indicates that the increased focus on conditioning has paid off for the talented edge rusher.

What will be fascinating to watch as the season begins is how the Titans choose to deploy their pass rush pieces. Both Denico Autry and Key have inside-outside versatility from a rush standpoint as Key has primarily lined up as a defensive tackle on third downs for both the 49ers and Jaguars the last two seasons. That's something Autry has done frequently since signing with Tennessee in 2021. In fact, Key mentioned Autry last week as a guy who he's studied and modeled some of his game after even before joining him with the Titans.

That versatility should allow Bowen to hunt matchups throughout the season and keep defenses from knowing where any of the Titans' top pass rushers might be lining up consistently.

To get a feel for Key as a player, let's look at some snaps from last season in Jacksonville, starting with his usage as an interior pass rusher. This first clip features Key lined up in as a three-technique in the gap between the left guard and left tackle. He uses an impressive chopswim combo to beat Dalton Risner and sack Russell Wilson.

Here is another similar rep.

Key's positioning is even wider here as he's lined up outside of Titans' right tackle Nicholas Petit-Frere, but he quickly jumps inside and uses another swim move to beat Jordan Roos and flush Josh Dobbs from the pocket. Key was a menace in both matchups against Tennessee last year.

While I think he's most effective rushing from inside, Key can also create pressure as a traditional edge rusher. Here, he beats Broncos left tackle Calvin Anderson with a nice cross-chop move, forcing a rushed throw from Wilson.

And here, he uses his hands to get inside leverage against Cowboys left tackle Tyler Smith and pushes his way all the way to a sack of Dak Prescott.

As I mentioned above, Key scored highly as a run defender last season and the tape backs it up. He only played limited snaps on early downs, but when he was out there, he was effective at setting the edge as he does here against Tyler Smith. This is textbook from Key here.

I'll finish with something that was a bit of a surprise for me when I really cut on the Key tape... his motor and instincts are outstanding. Here, he flashes high-level awareness as he notices the back leaking out for a screen during his pass rush, redirects, and breaks up the play, nearly grabbing a one-handed interception in the process.

Key's motor was non-stop on tape, constantly making plays like the one below where he chases down a screen from the backside of the play and puts a massive hit on Chargers running back Joshua Kelly.

Key's fit into this defense is excellent, especially from a passrush standpoint. No team likes to use games and stunts up front more than the Titans and Key should thrive in that scheme with his athleticism benefitting from playing with two of the best "pickers" in the NFL in Jeffery Simmons and Autry.

I'd describe Key's game as a mashup of Landry and Autry, bringing some elements of Landry's athleticism and Autry's length and power to the table for a unique blend of skills. The Titans' ability to mix and match where Simmons, Autry, Landry, and Key all line up along with the talent level of those four players give Mike Vrabel's defense one of the best fronts in the NFL heading into 2023, and early returns on Key suggest that we all may be underrating what this group could be.

### TITANS BIRTHDAY BOY HAROLD LANDRY AIMS TO CELEBRATE ALL YEAR IN 2024

#### BY JIM WYATT TENNESSEETITANS.COM JUNE 5, 2024

NASHVILLE – Harold Landry smiled when wished a happy birthday.

It's today, in fact.

"How old am I?," Landry said. "28."

The Titans edge rusher seemed to bristle a bit seconds later on Wednesday when asked about his knee, which he now considers a thing of the distant past.

"I don't even know how long it's been (since surgery), it's been so long," he said. "That's an afterthought. It's all good."

It's been nearly two years since Landry suffered a torn ACL just weeks before the 2022 season, a year he spent on Injured Reserve.

Heading into 2024, Landry said his focus is on having the best season of his NFL career.

A second-round pick of the Titans in the 2018, Landry is now the longest tenured Titan, something he can hardly believe.

"It's crazy," said Landry, smiling again. "Obviously it's a great thing when you can be with one organization for that period of time. I am really just taking it one year at a time. I feel that is a pretty cool achievement, to be the longest tenured Titan.

"But I am just focused on trying to go out there and have a career year this year."

Landry tallied 10.5 sacks and 48 quarterback pressures in 2023, after spending the entire 2022 season on IR. Prior to the injury, Landry recorded 12 sacks and 49 pressures in 2021.

This offseason, Landry said his training has been great, and he's on the same page with his new coaches and teammates.

"Play in and play out," Landry said,
"I want to be a consistent, impact
player, and that is what I am
focusing on this year, going out and
cutting it loose and trying to make
an impact day in and day out."

Landry made it clear the locker room is in a good place as well.

"I'll just say I feel like the energy right now is at an all-time high, whether that's in meetings or on the field," Landry said. "There's a lot of excitement in the building with all the new faces. I feel like we have so much talent, and that's what I feel like the excitement is around – the potential.

"The energy is at an all-time high and we're just focused on getting all the details down and going out there stacking days. ... This could be an awesome year."

TITANS PASS RUSHER HAROLD LANDRY III TURNS IN 1 OF NFL'S BEST COMEBACK SEASONS AFTER TORN ACL

#### BY TERESA M. WALKER ASSOCIATED PRESS JANUARY 5, 2024

NASHVILLE, Tenn. (AP) — Tennessee pass rusher Harold Landry III has produced a comeback season for the decades.

Fresh off earning a Pro Bowl nod with his best season yet to earn a five-year contract extension, Landry was poised for a strong follow-up. Except the outside linebacker tore an ACL days before the 2022 season opener. With a full year for recovery, Landry returned for the 2023 opener.

Now Landry has 10 1/2 sacks. That makes him just the third NFL veteran since 1982 (when the sack became an official individual statistic) and first since 2001 to miss an entire season and return with at least 10 sacks the next.

Joe Johnson did it in 2000 with 12 sacks for New Orleans before Charlie Clemons had 13 1/2 sacks — also for the Saints — in 2001.

"It definitely feels good knowing all the work that I put in is paying off," Landry said.

Getting back to this level wasn't easy after what Landry called an injury and recovery that "probably was the hardest thing that I've had to go through in my life." The slow start to this didn't help, and Landry credits his wife and two sons for being his best support.

"It just hurts when you're not seeing the results just yet," Landry said.

Better yet? Most of Landry's production has come since Week 6.

Landry had only one sack and a tackle for loss when the Titans flew to London to play Baltimore, and that's where the 41st overall pick of

the 2018 draft started looking like himself. Tennessee lost, but Landry had his second sack of the season and a pair of tackles for loss.

"I just feel like it kind of just started to click for me and I was able to improve each week and kind of get back into the groove playing like the player that I know I can be for this organization," Landry said.

Landry has been one of the NFL's best-producing pass rushers ever since

He is tied for sixth in the NFL with 9 1/2 sacks and tied for third in the league with 13 tackles for loss with Maxx Crosby of the Raiders and Khalil Mack of the Chargers since Week 6. Only Cleveland's Jeremiah Owusu-Koramoah (15) and Tampa Bay's Lavonte David (14) have had more.

As the Titans (5-11) conclude this season on Sunday against Jacksonville (9-7), Landry is second in sacks only to Pro Bowl alternate Denico Autry, who has a career-high 11 1/2 sacks.

They give the Titans the NFL's only team with two defenders with double-digit sacks. Only 10 teams have more than Tennessee's 45 sacks, up from 39 last season and the franchise's highest total since having 55 in 2000.

Titans coach Mike Vrabel says he just likes where Landry is at with his maturity, consistency, daily approach and work ethic.

"He does a lot of different things for us," Vrabel said. "I think that he's really factored in, I think, starting to feel better, cutting it loose. And happy for whatever personal success that he has or making a bunch of plays and helping us out."

Landry ranks fifth on the Titans in total tackles (69), third with 46 quarterback pressures and his 14 tackles for loss are a team-high. He's been at his best in the final 15 minutes where he has gotten 8 1/2 of his sacks.

It helps having Autry, having a career-year with 11 1/2 sacks and 28 1/2 in his three seasons with Tennessee. Landry wouldn't mind joining Autry by finishing off this season with a couple more sacks and a win.

"You always want to set personal records from a production standpoint," Landry said. "And if I go out there and handle my business from a production standpoint, all that does is help the team find a way to get a win."

# HAROLD LANDRY "ECSTATIC" TO BE BACK ON THE FIELD FOR TITANS

#### BY JIM WYATT TENNESSEETITANS.COM JULY 28, 2023

NASHVILLE – Harold Landry stepped up to the podium on Friday after practice, and the big smile on his face said it all.

"I'm excited to be here for sure," the Titans edge rusher said. "It's been awesome. Being away from the game as long as I have, missing all of last year, obviously you miss making plays in front of fans at the games because, you know, that feeling is euphoric.

"But honestly, being away for that long, you start to appreciate it and miss it even more, just like coming out on the practice field and hearing Jeff (Simmons) talk (trash), or just hearing your guys joking around. But everybody is just out here grinding and having a good time. ... I'm ecstatic to be back."

Landry, who tore his ACL leading up to last season, didn't take part in OTAs or the minicamp during the offseason.

But on the first day of training camp, Landry was on the field with his teammates, without a knee brace.

And, he feels great.

"What happened was I tore it a while ago," Landry said of the knee. "And now it's damn near perfect."

A second-round pick of the Titans in the 2018 NFL Draft out of Boston College, Landry made it to his first Pro Bowl in 2021 after racking up 12 sacks and 49 quarterback pressures.

The sack total ranked 10th in the NFL and led the team, and it finished off a four-year stretch in which Landry accumulated a teamhigh 31 sacks, the second-highest total by a Titans/Oilers player in his

first four NFL seasons since 1982, when individual sacks became an official NFL statistic 1982 (37 by Jevon Kearse).

He was looking forward to picking up where he left off before the injury.

A year later, he's champing at the bit for the 2023 season to begin.

Landry still has time to work, but the worst is behind him.

"It's a long process, and throughout it you're definitely frustrated a little bit because there's times you're doing everything you can and you feel like you're kind of staying the same," Landry said. "Then out of nowhere, you just stick to the plan, trust the people you're working with and you make those jumps.

"Now, being where I'm at, it feels great. I don't even think about it when I'm out on the field. It's awesome, so kudos to all the people I've been working with and all the time and energy because it feels great."

Is there a chance he could come back better than ever?

Landry said he's been motivated by seeing others return in grand fashion after an ACL injury.

"I'm definitely stronger, more explosive for sure, faster," Landry said. "I mean, I would say I'm most definitely just more strict on my diet because I'm into that stuff and I was doing everything possible to make my knee feel better the next day.

"... Expectations are high, you know what I am saying? I worked my ass off to get to this point, and the people here have helped me so much. I feel great."

ON THE DAY HAROLD LANDRY SIGNED HIS LUCRATIVE NEW CONTRACT, THE TITANS OLB SAID HE'S INDEBTED TO THOSE WHO HELPED HIM REACH SUCCESS

#### BY JIM WYATT TENNESSEETITANS.COM MARCH 10, 2022

NASHVILLE – Harold Landry III strolled down the hallway at Saint Thomas Sports Park on Thursday, his two young boys on the move in front of him, his wife doing her best to keep them under control, and happy.

Landry, on the day he signed his lucrative contract extension with the Titans, had plenty of reasons to be thankful.

He started with his wife, Danielle, for helping him reach success.

"I wouldn't be here signing this contract today without her," Landry said of his wife. "Everything she does for me, it is incredible, really, how she raises our kids, how she makes sacrifice after sacrifice to make sure I am able to handle my business with football. I am extremely thankful for her, and what she has done for me.

"She deserves so much credit for me being here today."

Landry, a second-round pick of the Titans in the 2018 NFL Draft out of Boston College, inked his new deal on Thursday before holding a press conference at the team's training facility. The outside linebacker earned his new deal with the team after racking up 12 sacks and 49 quarterback pressures in 2021.

The sack total ranked 10th in the NFL and led the team, and it finished off a four-year stretch in which Landry accumulated a teamhigh 31 sacks, the second-highest total by a Titans/Oilers player in his first four NFL seasons since 1982, when individual sacks became an

official NFL statistic 1982 (37 by Jevon Kearse).

On the day he signed his contract, Landry reflected on his path to the NFL, while thanking those around him.

Born and raised in Spring Lake, N.C., just down the road from Fort Bragg U.S. Army military base, Landry said his parents, Doreen and Harold Landry, sacrificed back then just like his wife does now to give him a chance to be successful.

Landry's dad was a FexEx driver, his mother worked in IT support. Landry said his parents sometimes worked multiple jobs so he and his sister had everything they needed.

"I'll be honest: I've never had a job my whole life besides football," Landry said with a smile. "I am so grateful to the parents that I have, because they did everything they had to do to make sure I could just focus on sports and football.

"As a kid growing up, every day, as soon as the sun came up, we were outside playing sports, and we didn't come home until the street lights came on. It was sports, sports, sports."

Landry's goal back then?

"I always wanted to make my parents proud, whether it was football, baseball or basketball," Landry said. "I just always wanted to put smiles on their faces. As I got older and got to high school it was the same thing.

"My motivation, it was simple: I wanted to be the best."

Landry earned All-America and allstate honors at Pine Forest (Fayetteville, N.C.) High School, and he also earned a scholarship to Boston College.

Once there, Landry said he got really serious about putting himself in a position to have an NFL career.

Landry recorded 26 sacks while at Boston College, which put him on

the radar of NFL teams. The Titans picked him 41st overall in 2018.

And then, over the past four years with the Titans, Landry has emerged as one of the NFL's best pass rushers. At the same time, his family has grown as well. Harold and Danielle, who met while at Boston College, have two sons – Greyson (4) and Ollie (2).

"I feel like these past four years, they have been amazing, to be honest," Landry said. "Obviously there's ups and downs – you play this game long enough you are going to experience a whole bunch of different things. And I feel like I have experienced a lot in my four years here, and it's done nothing but take me to the next level, and make me a better player for it.

"I feel like I have grown so much as a player, and as a man, the past four years."

From 2018 to 2021, Landry joined Pittsburgh's Cameron Heyward as the NFL's only players to be credited with at least 250 tackles, 30 sacks and two interceptions. His 12sack season in 2021 was the highest total by a Titans player since Jason Babin reached 12.5 sacks in 2010. Landry also tied for second on the squad with 75 tackles, ranked second with a career-high 49 quarterback pressures, led the team with 14 tackles for loss, and added a forced fumble. He joined Micah Parsons. Aaron Donald Heyward as the only NFL players in 2021 to post at least 75 tackles and 10 sacks.

Landry said he won't let up now.

Money, he said, won't change him.

He's thrilled to remain in Nashville, because he said it's where is family is happy.

The Titans, of course, are sure happy to have him.

"My motivation," Landry said, "is when I step on the field, I want to be considered the best player on the field. So, that is the motivation. The money, I am extremely blessed and grateful that this organization believes in me, and gave me this contract. But I feel like the money is a byproduct of the work that I put in to achieve the goal of being considered one of the best players in the NFL.

"All of this, I am just feeling so blessed and grateful and thankful for the life that I get to live and experience, with the awesome family that I have. ... And I am so thankful that this organization has the faith and trust they have in me. I am just extremely grateful and thankful for all of this."

#### JC LATHAM

FROM MOTOR CITY TO MUSIC CITY: TITANS FIRST ROUND PICK JC LATHAM ARRIVES IN NASHVILLE, AND HE'S READY TO GET TO WORK

#### BY JIM WYATT TENNESSEETITANS.COM APRIL 26, 2024

NASHVILLE – A lifelong dream became reality for JC Latham on Thursday night in Detroit.

A day later, the newest member of the Tennessee Titans opened up his portable gaming monitor on the plane ride to Nashville, and he played Madden – as the Titans.

"It was surreal," Latham said with a smile. "It's a surreal moment, knowing I'm a Titan now, and I'm finna be in the game. It's a great feeling."

Latham slept a few hours last night in Motor City, after being picked 7th overall in the first round of the NFL Draft.

When he woke up, he noticed the text messages and DMs had piled up even more from the night before. Former Titans lineman Taylor Lewan congratulated him, and new teammate Calvin Ridley followed him on social media. On Thursday night, Titans quarterback Will Levis and offensive lineman Peter Skoronski FaceTimed him, welcoming him to the team.

"At some point, I'm going to get back to everyone who wished me congratulations," Latham said. "But it's going to take a while. I probably got like a thousand."

Yes, after playing at the University of Alabama the last three seasons, Latham is now a Titan.

On Friday morning, he boarded a plane in Detroit with his mom, dad, stepmom, brother, girlfriend, and his best friend, and went from Motor City to Music City.

A few hours later he was entering the front door at Saint Thomas Sports Park, where he was greeted by Titans controlling owner Amy Adams Strunk, along with Kenneth Adams IV and Barclay Adams from the team's ownership group.

Titans General Manager Ran Carthon also greeted Latham with a handshake and a hug, and so did head coach Brian Callahan.

Levis was on the lobby as well, welcoming him to town.

"How was your draft night?," a smiling Levis asked Latham.

Latham said it was great, and his first day in the facility as a Titan was officially underway.

"It's been crazy busy," Latham said of the last 24 hours. "But it sums up everything I have been doing, having traveled all over the place and meeting so many people. This is kind of like a crash course on everything."

Latham, who made a pre-draft visit to the Titans earlier this month, took another tour of the facility on Friday. He saw his locker inside the team's locker room, and he walked around the indoor practice facility.

He also picked out his NFL number. Latham wore 65 at Alabama, but that number is retired with the Oilers/Titans organization. Hall of Famer Elvin Bethea wore 65 for the Oilers during his 16 seasons with the team.

"But 55 will do me just right," Latham said, smiling again. "That was my number originally."

The 6-foot-6, 342-pound Latham also grabbed lunch in the cafeteria.

"I had me some barbecue chicken," Latham said. "Had some macaroni & cheese, baked beans and some broccoli, too."

Latham, who made a total of 12 30 visits leading up to the draft, said after a whirlwind life the past few months, he's ready to play football.

Latham played in 41 games at Alabama over the past three seasons, with 27 starts. He was a first team All-SEC selection in 2023, when he started all 14 games at right tackle. Latham was also a second team Associated Press All-American in 2023.

Carthon said on Thursday night the team plans to start Latham out at left tackle in the NFL.

"Every night I am thinking about it, every time I put some music on," Latham said of playing his first game. "Every single hour of the day that goes by, it's like, 'pretty soon you are going to be (on the field).'

"I'm just so happy to be here, and ready to get going."

#### TITANS DRAFTED JC LATHAM TO PLAY LEFT TACKLE — BUT HE PLAYED ON RIGHT SIDE AT ALABAMA

# BY NICK SUSS NASHVILLE TENNESSEAN APRIL 25, 2024

JC Latham played 1,753 snaps in three years at Alabama. A big, whopping zero of them were at left tackle.

Meet the Tennessee Titans' new left tackle.

"We're going to start him at left tackle," Titans general manager Ran Carthon said Thursday night, minutes after selecting Latham with the No. 7 pick in the 2024 NFL Draft.

One year after drafting All-American left tackle Peter Skoronski in the first round and bumping him inside to guard, the Titans took a first-round right tackle and move him to the left side. They're confident in his traits. His 6foot-6, 342-pound frame. His power. His ability to anchor himself in pass protection. His athleticism that led coach Brian Callahan to say: "There's not a whole lot of guys who look like him on Earth."

Latham played left tackle in high school, as the best linemen often do. But he flipped to the right side when he got to Alabama out of courtesy to upperclassman and eventual top-10 pick Evan Neal. Neal headed to the NFL after Latham's freshman year, but Alabama passed the left tackle baton to Tyler Steen, the Vanderbilt transfer who became a third-round pick in 2023. Heading into Latham's junior year, Alabama brought in five-star recruit Kadyn Proctor, who immediately produced as a freshman All-American at left tackle, with Latham staying on the right side.

"There's a precedent. Guys have played right and played left and made the switch," Callahan said. "It's not super uncommon. It's happened before. We have a comfort level with the player and the athlete and what he's capable of. Having him go to left and starting out there, look, if he doesn't feel comfortable there and it doesn't look natural, we'll move him back to right. Like I said the other day, we need tackles, period."

JC Latham: Tennessee Titans OT history

Latham is quick to point out this won't be the first time he has switched positions. Or the second, for that matter. When he transferred to IMG Academy in Florida after his sophomore year of high school in Wisconsin, he was a defensive end. And a good one at that, ranked the No. 8 overall prospect in his class by Rivals.com. But he got to IMG, arguably the nation's premier college feeder program, and had other talented defensive ends in front of him.

So, just as he'd later do because of Neal, he saw an opportunity and changed positions.

"I was the No. 2 player in the country, No. 1 at my position, after two seasons," Latham said. "One of my closest friend's family tells me that success is when preparation meets opportunity. I hold that near and dear to my heart. I apply that as soon as I get into the building and get to work."

But can he play left tackle for the Titans? Quarterback Will Levis was bullied, bruised and battered from his blind side as a rookie, and his predecessor Ryan Tannehill dealt with the same level of punishment for the year and a half prior. The Titans allowed a higher pressure rate on pass plays than any team in the NFL in 2023.

The team is clearly investing in and building around its passing attack with Levis, receivers Calvin Ridley and DeAndre Hopkins, dual-threat running backs Tyjae Spears and Tony Pollard, high-priced center Lloyd Cushenberry III and Callahan's experience as a quarterbacks coach and offensive

coordinator. Finding a left tackle was the last step, and arguably the most important one.

But as Callahan sees it, the Titans didn't explicitly need a left tackle. They needed a good tackle. And that's how they see Latham.

"He almost expected (to move to left tackle), which is the attitude you want guys to have," Callahan said. "I think he possesses the requisite traits to do it. There's not going to be too many guys that are going to turn down a chance to play on the left side, either. They all think they can do it. So I think he's fully capable of it."

'TRENCH KING' JC LATHAM IS HERE TO HELP ALABAMA FOOTBALL REESTABLISH ITS RULE

#### BY NICK ALVAREZ AL.COM SEPTEMBER 6, 2023

Jerome Latham watched his son's third-grade football practice intently.

People thought Jerome forced his sons into the game. He didn't. The boys went to Jerome, a former high school player himself, with a request. They wanted him to stop coaching and help them. The lessons started early. Young JC Latham would learn how to play any position, then find his niche; he'd list his top five colleges before taping the piece of paper on the back of his bedroom closet. But wait, before any of that could happen, Jerome noticed a problem in front of him.

The coaching staff, Jerome recalled, told players it was OK to walk to the line of scrimmage after breaking the huddle. No, that wouldn't do. So, Jerome "put a kibosh on that" and came out of a pseudo-retirement to coach Pop Warner.

His son would learn the right habits, and if Jerome couldn't provide it personally, he'd bring Latham to someone who could. That meant Jerome taking a break from coaching until JC and his younger brother, Langston, were off to college. Along the way, Latham inherited the drive. Nature reinforced by nurture. And now, their efforts are the bedrock of No. 3 Alabama's right tackle.

Latham is the only returner from last year's line who started all 13 games. Hours after the Sugar Bowl on New Year's Eve 2022, the junior made his goals for this fall clear —make Alabama's offensive line the best in the nation; go undefeated; bring home a national title; and win the Outland Trophy presented to the nation's best interior lineman. His

declaration preceded the hiring of offensive coordinator Tommy Rees and projections of a run-first offense behind one of the largest sets of blockers in the SEC.

If the Crimson Tide possess an edge this season, which continues Saturday against No. 11 Texas in primetime (6 p.m., ESPN), it'll be fronted by Latham, who calls himself the "Trench King."

"Just seeing how I matched up with other people at my position and seeing the competition out there, I knew that I needed to take more advantage of the opportunity that I have right now," Latham said, "... Just making sure every chance I get to showcase my best, making sure I do it every single play. Just let it be known that's the standard of what I am

"Honestly it's really who I've been since I was little. Anything that I do that I have a passion for, I always wanted to be the best at."

Bill Young saw that passion at Wisconsin's Catholic Memorial High. He remembered the gangly kid that multiple coaches referred to as a "puppy" with a jovial attitude when Young visited Tuscaloosa for a spring practice a couple of months ago. Three inches taller and nearly 150 pounds heavier than his varsity days, Latham had grown into a star, but he still had that smile, Young recalled.

Originally born in Mississippi, Latham and his dad were living in Oak Creek, Wisc., 11 miles south of Milwaukee, when they connected with Andre Powell, a former Penn linebacker with State **NFL** experience. Latham and Powell's son, Andre Powell Jr., became best friends and in talking shop, Jerome soon approached Powell about coaching Latham on a few things. Jerome wanted a coach to supplement the hand and footwork drills he and Latham would do before practices.

When Powell enrolled his son 35 minutes away at Catholic, a program known for its football

team, Jerome made sure Latham followed. At the time, Latham wasn't even an offensive lineman. He lined up at nose tackle primarily, practicing as a blocker for the first time during his sophomore year playoff run. Down 24 at halftime in the state title game, Young decided it was better late than never.

Latham wrapped his arm around the seniors on the sideline, offered a pep talk, then executed a few combo blocks and forced three fumbles defensively to spark a comeback, eventually beating West De Pere, 37-24.

"Some guys grow up when they're 40 (years old)," Young said, "others do it when they're 20."

After the victory, Jerome sat Latham down and they had a talk about being a big fish in a small pond. They were grateful to Catholic and Young, and vice versa — Young said he hadn't seen anything like Latham in his 50-year career — but Latham's progress would take him to Florida's IMG Academy. After the season, Jerome contacted IMG's coaches and set a meeting.

Due to a few spring injuries on the Ascenders' roster, Latham switched to left tackle under coach Bobby Acosta, now at UAPB, and George Hegmain, a Super Bowl champion with the Dallas Cowboys. On the school's YouTube series "Brotherhood." Latham is interviewed and shown harping on the details, saying he felt like he needed to be prepared for any defense.

call Jerome would Acosta constantly for updates, and Acosta relayed what he saw when he looked out of his office window and onto the field each night. Eyes closed and alone, Latham ran through his practice routine. Meanwhile, once the SEC offers rolled in. Latham cross-referenced his childhood list with his personal research of schools sending linemen to the NFL. Alabama had been on the list since elementary school.

IMG and Tide alum Evan Neal took Latham under his wing in Tuscaloosa. Latham didn't allow a sack across 14 games as a freshman guard before winning the right tackle job a year ago and tallying 29 knockdown blocks. But a two-loss 2022 wore on Latham. He voiced the "disrespect" he believed he and the Tide were facing at preseason media days in Nashville, two years removed from its last title. He was open about reasserting Alabama over Georgia and the rest of the college football world.

"He means that. That's who JC is," Acota said of Latham's preseason declaration.

Like Neal did before him, Latham started group chats with the young offensive linemen on the team. He'd organize group dinners, forming a bond with another IMG teammate, current sophomore guard Tyler Booker. This week, Latham referred to leadership not as a challenge, but "more of an expectation" to provide a blueprint.

Senior center Seth McLaughlin noted that while Latham gave himself his Trench King nickname, others are starting to catch on and the mantra is wearing off on the group.

He's trying to reduce his penalties (he committed 10 last fall and allowed two sacks) and added 25 pounds of muscle in the offseason. The 6-foot-6, 360-pound Latham said in August the weight gain is to round out his NFL profile. Like Tide head coach Nick Saban tells players, development is about building value for yourself. The dynastic head coach reminded Jerome of a personal hero, Grambling State's late Eddie Robinson. When Jerome met Saban, he realized the influence Saban could have on his son.

"(Latham) is a full-blown disciple of Nick Saban," Powell said. " ... I just see what is innately in JC in the Coach Saban fashion. He does enjoy the work. He loves being bigger, stronger, faster. He loves being dominant." Starting halfway through last season, Latham said he began thinking about his goals in potentially his final year with UA. Just like Saban, Latham seemed to learn more from losses than wins and Latham blamed one specifically on himself, the Tide's overtime defeat at LSU, citing his penalties and sacks.

It's what partially motivated him to look ahead after stomping Kansas State. Latham foregoed the team's 24-hour rule of celebrating wins and looked ahead. Recent mock drafts have Latham as one of the first offensive linemen off the board, confirming what coaches have seen for years.

While Latham was still an underclassman in high school, something Jerome kept hearing bugged him. Too often, people were telling players to make sure they had backup plans once their NFL hopes faded. When he got Latham to IMG's Bradenton, Fla., campus, defensive line Ernie Logan sat with father and son and asked Latham what his dreams were. Latham mentioned a pro career, but it wasn't atop the list.

"'If you want to go to the NFL, damnit, you don't let anybody stop you and stop your dream," Jerome remembered Logan saying, "'If you want to go to the NFL, you try to dream and achieve and get to the NFL."

Jerome tagged Logan as a straight shooter. He liked how Logan delivered the message, too, with vigor. Glancing over to Latham, Jerome noticed a smile flash across his son's face.

IS WILL LEVIS THE NEXT JOSH ALLEN? TITANS' SECOND-YEAR QB DRIVEN TO JOIN RANKS OF NFL'S ELITE

BY PETE PRISCO CBSSPORTS.COM JULY 26, 2024

NASHVILLE, Tenn. -- Some of the top things to do in the Tuscany region of Italy are to enjoy a wine tasting in a Tuscan castle or maybe visit the Leaning Tower of Pisa. Or even hit the beaches with their crystal-clear waters nestled on the rocks for a day of relaxation.

There probably isn't a spot on most people's itineraries where they make time for football-throwing sessions with dad, who is a former Division III tight end, or hopping the fence to get in some sprint work on a locked-up soccer field.

That was indeed part of the itinerary for Will Levis on his visit to Italy in early July, so much so that the second-year Tennessee Titans quarterback actually scouted out the soccer fields and a gym for his workouts before making the trip with his extended family.

"We were 45 minutes from Siena, which is kind of the big city, so I went to a gym there and I thought it was Gold's gym, but it turns out it was Gold Gym," Levis said. "First gym I ever saw that opened at 10 a.m. I had to wait until 10 a.m to go there every day. I was doing stuff in there that nobody in there has probably ever seen, just in terms of the football stuff we do. It was funny. There were a couple soccer fields I scouted out beforehand. One of those I had to jump the fence to go on. I had the cops called on me. I got out of there before anything crazy happened."

The video player is currently playing an ad. You can skip the ad in 5 sec with a mouse or keyboard

There was no arrest, although Levis said he had to use a translator app to help get him out of the situation

since nobody really cared he was an NFL quarterback. He can laugh about it now, but the whole situation goes to show a lot about who he is as a quarterback and why he will be a special one.

We know the skill set is there by watching his throws as a rookie last year, the power arm and the quick release. But it's the drive and determination of scheduling workouts in paradise that will make him into a big-time NFL quarterback.

The great ones all have it. Peyton Manning was legendary for his workouts on the road and Levis is no different. It doesn't mean he will be in that class, but it sure doesn't hurt to work like him.

"This is important to him," Titans first-year coach Brian Callahan said. "Being a good quarterback matters to him. He wants to be great. He does everything in his power to do that. I respect that. It's not fake. It's real. He's willing to do whatever it takes. When your have that mindset, you can solve a lot of problems like that."

Callahan knows a lot about working with special quarterbacks. In his career, he's coached Manning, Matthew Stafford, Derek Carr and Joe Burrow the past four years when he was the offensive coordinator of the Cincinnati Bengals. Callahan is considered a quarterback guru of sorts and certainly knows what it takes to be a good one.

He sees that in Levis. In fact, Levis was a big reason why he was drawn to the Titans job.

"I was excited as hell to come down here and work with him," Callahan said.



Why wouldn't he be? Levis impressed as a rookie last season after taking over as the Titans starter eight games into his rookie season, showing off his big arm and his ability to stand in and make throws

in the face of constant pressure. To say Levis was beat up is not doing it justice when it comes to how may hits he took.

Yet he never backed down. Not once. Even when he had games that might not be impressive on paper or on tape, the one thing that never wavered was his toughness and his ability to stare down the gun barrel.

"Playing quarterback, toughness is one of the most important parts," Callahan said. "You are going to get hit and teammates needs to know you can bounce up after a hit and make a throw the next time when everything is collapsing around you. The pocket it going to be muddied and you have to navigate it. That was the most impressive thing about him last year. For a quarterback who hadn't played much to do that, take hits, get back up and play hard, was impressive. He did so some dumb things like lowering his shoulder into people, stuff like that. But he was trying to earn the respect of this teammates so they would ride with that guy."

Levis said he felt those hits after the season. The shots took their toll.

"There are things I can learn from and not take as many hits," Levis said. "My body was pretty beat up. I have to be better in that area."

He paused for a second and chuckled.

"I have yet to slide in a game," he said. "I have to implement that."

Despite playing behind a bad offensive line, with not much help in terms of speed on the outside, the second-round pick did enough to show that he can be the Titans' longterm answer. He led the Titans to a 3-6 record in his nine starts with touchdowns and interceptions. The numbers aren't gaudy, but when you see his throws on tape, especially in the comeback victory against the Miami Dolphins late in the season, it's easy to understand why the Titans feel they have a real franchise quarterback.

When Levis came into the draft last year, I had him ranked as my top quarterback. I saw a kid who played in a bad system as a senior at Kentucky with little around him, yet despite an injury he continued to play most of that season and took a beating.

His stock crashed some and his reputation also took a beating. He became the quarterback everybody loved to rip that year. It reminded me of another quarterback who seemed to have a lot of the same draft cult analysts ripping him to shreds during the draft process a few years back.

That quarterback is Josh Allen of the Buffalo Bills. Like Allen, Levis didn't have big-time completion numbers and accuracy was something many scouts said would hold him back. Like Allen, I thought he would get past it.

Levis fell to the second round. He saw Bryce Young, C.J. Stroud and Anthony Richardson all go before him. Stroud had a special rookie season for the Texans last year, but Levis was as good as the other two, especially since Richardson was limited to four games because of injury.

I see a similar trajectory for Levis as Allen. Yes, that's high praise, but I believe that's where he is headed.

Levis also had to overcome doubts about him away from the field heading into the draft. Many NFL personnel people and draft analysts questioned his persona. Was he mature enough? That's because he had some social media stuff that made him seem different, such as eating a banana with the skin on. That made people question him.

"Rightfully so with some of that stuff," Levis said. "A lot of people might have been perturbed by how I handled myself on social media. They thought I was drawing too much attention to myself. It was just something I enjoyed doing, something I could make some extra money from since I wasn't making anything from NIL. When people

get to know me and see the real person, that's what people on the internet don't get to see."

Callahan admits he heard some of those pre-draft critiques of Levis, even though the Bengals had Burrow and Callahan didn't do a deep dive on the 2023 quarterback class.

"All I knew about Will as a person is what I heard and I heard all the stories of him being kind of quirky weird," Callahan "Everybody heard them. But Will has done a really good job of being himself. He is really comfortable with who he is. He has grown up since then. There was some growing up that had to happen. I don't see Will Levis, the college kid. I see Will Levis, the pro quarterback. His demeanor and the way he communicates and speaks is much different than a lot of the stuff that was out there."

Tightly wound was another knock on Levis by some scouts. They said he was too hard on himself, which would make it tough to get past the bad plays that all quarterbacks have, even the great ones. Levis admits now he's worked on that part of his game, sometimes even catching himself when he is too tough on his play.

That happened Tuesday. Levis walked off the field thinking he had a tough time. After watching the tape following practice, he saw it a lot differently.

"Looking at the tape, I had a pretty good day," he said. "Coming off the field, I didn't think it was close to that. I have to do a better job of that. You have to take the good with the bad and move one."

You can tell watching practice that the misses bother him. He missed a big-time throw down the field Wednesday, and after practice he said he could have thrown a better ball. Oh, well. The good news was he seemed to quickly move on from it and had a good practice.

That's because he's much more comfortable in his skin. It's his team now -- and he knows it. That's why he got a group together to go to Cabo this summer to work out when the team was away from the facility. It was part workout, with a lot of bonding.

"He's taken the next steps to be the face of the franchise and the responsibilities that come with that," Callahan said. "He's done a nice job building on that. Going to Cabo was part of that."

"It took me a little time to realize that," Levis said. "I still have to earn a lot of stuff. Being the starting quarterback gives me a lot of grace. As the starter, I feel a lot more confident and a lot less nervous than last training camp. I wasn't sleeping at night because I was worried about fumbling a snap or getting the play call wrong. I don't even think about those things anymore. I am a lot more confident."

Levis did work on his footwork this offseason, both at the facility and with his quarterback coach away from it. That has tightened up his ability to get the ball out -- with force. If you thought his arm was big last year, you should see it now. The release is quick, the ball on the receiver in a hurry.

"We wanted him to get his base wider so he could play a little bit better from the ground to generate power with his legs," Callahan said. "He has natural arm strength, but it doesn't have to be that hard. It helps get the ball out quicker and he can be more efficient in his movements."

"I can see the results too," Levis said.

So could those watching practice thus far in camp. Levis has been sharp, the ball out quickly and accurately. The team didn't want him throwing deep passes early in camp, in large part to keep the receivers from running those deep routes as they get acclimated to being back on the field. But on one play Tuesday, the read was for a

deep throw and Levis ripped it. He missed the throw, but there seemed to be some route issue against that four-deep coverage. Levis blamed himself, but did mention that he wasn't supposed to throw deep at all.

"That's the right read against that coverage," he said. "So I let it go."

That's the gunslinger in him. The big arm will show off a lot this season, but it's clear he's much more comfortable in this new Callahan offense. It's why you can expect big things from him and the rebuilt receiver room that includes Calvin Ridley and Tyler Boyd to go with DeAndre Hopkins.

The table is set and Callahan is excited to see where his second-year quarterback can go as a player. He has his ideas, so when I asked him what the ceiling could be for Levis, he didn't hesitate.

"I think he can be one of the top-five quarterbacks in football," Callahan said. "He has everything you need to get to that point. Now he has to prove it. The good thing is he's trying to prove to people who believed in him they were right rather than trying to prove people wrong. It's been a fun offseason coaching him. He's everything you want. He's readily coachable and he has a good sense of the things he can and can't do."

Levis echoed some of the same sentiments when asked about his belief in himself.

"I never doubted myself," he said. "I always felt I was the No. 1 guy coming off that draft and I still feel that way. I don't want to prove (the many doubters) wrong. I just want to prove myself right."

Stroud has a big head start in that race to be the best, but the way I see it Levis is Josh Allen 2.0. Allen started his career slowly and then took off and is now one of the top-two quarterbacks in the league. The draft cult was wrong about him and they will be wrong again.

Will Levis will be a star -- provided he doesn't get locked up trying to work out in some foreign country.

### WILL LEVIS LOOKING TO RAISE TITANS FROM WORST TO FIRST IN AFC SOUTH

#### BY ARMANDO SALGUERO OUTKICK.COM JULY 18, 2024

Tennessee Titans quarterback Will Levis saw the Houston Texans go from last place in the AFC South two years ago to first place last season, and he's also seen the recent influx of talent into a suddenly competitive division. So, excuse him if he's thinking his team is similarly ready for a worst-to-first leap this coming NFL season.

"Yeah, I mean, that's our goal," Levis told OutKick on Wednesday. "It's crazy to think how our division has gone from a second thought in the league to now one of the most competitive, exciting, young divisions. We know what it's going to take because of that now.

"The NFL is the NFL because anyone can win on any day, and we understand that. As much as people like to believe we're not going to be worth anything this year, we're going out there, not necessarily to prove them wrong, but to prove ourselves right and show people what we're about."

The Titans got good news from play of Will Levis just before NFL trade deadline.

Will Levis Must Join List Of Fine OBs

Levis and the Titans report to training camp next Tuesday. And if the Titans, lined with new talent, boasting a new coaching staff, and carrying high hopes, are indeed going to be a factor in the chase for the postseason, Levis has to lead the charge.

Tennessee, you see, plays in a conference stocked with great quarterbacks. Consider the lineup:

Josh Allen, Aaron Rodgers, Joe Burrow, Lamar Jackson, Russell Wilson, Justin Herbert, and Tua Tagovailoa all play in the AFC. That isn't even mentioning Patrick Mahomes who reigns over all of them as a three-time Super Bowl champion.

So, if the Titans are going to compete at any high level, Levis has to find a way of climbing onto that list of outstanding quarterbacks by this time next year.

"Yeah, we know it's a competitive league," Levis said. "We're not focused on the names on the other teams. We're just focused on the names in our locker room and how we can [lift] up each other to the best of our abilities and reach our potential.

"But, yeah, it's a grind for sure. Because of all those people, we know there's [competition] and anyone can win on any given Sunday. But it's not going to be worth it for us to focus on people other than ourselves."

A Busy Offseason For Titans' Levis

Levis has indeed been focusing on himself this offseason. He's been doing promotion work on behalf of NOBULL apparel, for which he is a spokesman. He's learning a new offense installed by new Titans coach Brian Callahan. He's been working on getting his body right after struggling with some lower body injuries last season, and says that has led to him losing four or five pounds.

Levis has, in short, been managing a hectic offseason, so that when the regular season comes, he's in position to make a seismic second-year leap that so many NFL players experience from their rookie to the second season.

"I think just having a year of being the guy and going through all the spring and OTA periods stuff of being the starter, and really taking the bull by the horns, has been big for me -- as opposed to last year waiting around, waiting for an opportunity, and jumping in midway through the season," Levis said.

"Having a full offseason and now a full training camp, I'm really, really excited getting the ball rolling and developing as a player and a leader."

Titans Bonding Before Training Camp

That leadership was recently on display when Levis gathered receivers DeAndre Hopkins, Calvin Ridley, tight ends Chigoziem Okonkwo and Josh Whyle, and running back Tyjae Spears in Cabo San Lucas for four days and three nights of work and bonding.

"I wanted to bring out as many guys as possible, but we had a great group of six of us out there," Levis said. "I took that really seriously, and we got some really good work out there. And even more importantly, some really great team bonding and getting to know each other.

"It was a great time."

Levis is in an interesting situation now. He's not yet arrived, but he exudes a confidence that suggests that arrival looms. It's in everything he says during our 15-minute conversation.

Will Levis Eyes AFC Playoffs

Consider his collaboration with NOBULL...

"We obviously have a lot of competitors and we're trying to disrupt the market,' he said. "And I'm trying to do my part in blowing it up how I can. And being as good a face for it as I can."

Then on his role in the Titans' new and evolving offense...

"I think that as long as the quarterback earns the trust of the coach in the system, then we have opportunities to do some really cool and fun things," Levis said, "so that's my goal to continue to earn that trust and get the ball in the air as much as possible. Start whipping it around."

And, perhaps most importantly, getting the Titans back in the postseason for the first time since the 2021 season...

"We're trying to make a playoff run," Levis said. "We've been looking the last couple of years to make something shake, and we feel like we have a team now to make it happen."

# INSIDE THE EDUCATION OF TITANS QB WILL LEVIS

#### BY ALBERT BREER SPORTS ILLUSTRATED MAY 28, 2024

NASHVILLE—Will Levis had been in Tennessee Titans coach Brian Callahan's office for all of five minutes, still in workout clothes after finishing a May OTA day filled with practice and meetings, and Callahan shot Levis a smirk as he fired up footage of the quarterback's first start.

I'd asked Callahan to take me through some tape to show why he was so all-in on Levis, to the point where the Titans, in Callahan's first year and in possession of the seventh pick, didn't so much as sniff around on the quarterbacks available high in the draft. The first play he showed was a first-and-10 at Tennessee's 36 in the first quarter, right after the Titans converted a fake punt, with Derrick Henry square behind Levis and tight ends to each side.

"This is one of them," Callahan says, now smiling as if to anticipate the reaction. "Some of these playactions, some of these deeper shots. I watched this ..."

"This is a stupid f---ing throw," Levis interjects with a grimace.

"I didn't have to have to say it," Callahan responds. "But, yes. That's the point."

We'll go through this particular snap in-depth in a bit. But for now, in a nutshell, what would play out on the screen was a microcosm of how Callahan's initial, and more thorough, study of his quarterback had gone. On one hand, on this play, the coach saw a 24-year-old make a throw that no more than a couple of dozen people on the planet could execute. On the other hand, as Levis intimated himself, the throw was also the wrong one to make.

So continues the education of Will Levis.

It's been a weird road here for the first pick in the second round of the 2023 NFL draft. He flashed early on at Penn State from 2018 to '20, but was stuck behind veteran Sean Clifford. His stock soared after his '21 transfer to Kentucky, with his arrival coinciding with the hire of offensive coordinator Liam Coen from the Los Angeles Rams. Things weren't as smooth in '22 after Coen's departure, which left Levis's projections—after draft collegiate seasons—scattered all over the map. He fell out of the first round and landed with the Titans.

Now, he's here in Nashville, entrenched as the starting quarterback after nine up-and-down starts last year with a lot to prove. His first NFL coach, Mike Vrabel, is gone. He's fully aware of how things might've gone a different way with a different hire.

Instead, this latest turn just so happened to break his way.

Levis plans on taking advantage of it—and paying off the gamble by Callahan and the Titans. Reaching the comfort level the quarterback and coach have already, with brutal honesty on the agenda daily, is just the start, as Levis sees it.

June's almost here, offseason programs are in high gear and the NFL break is right around the corner. Here's what we've got in the takeaways ...

- Why Patrick Mahomes is even more valuable to the Chiefs than you might think.
- A timeframe for, and the trouble with, an 18-game schedule in the NFL.
- The only player who was the subject of trade talks at the top of the draft.

And a whole lot more. But we're starting with Levis, the Titans, and the chance for everyone to take advantage of a unique opportunity.

Tennessee Titans coach Brian Callahan

Callahan and the Titans are gambling on Levis developing into a top-tier NFL quarterback. / Nathan Ray Seebeck-USA TODAY Sports

Callahan's research ahead of the 2023 draft into Levis was cursory at best. He was the OC in Cincinnati, the Bengals have Joe Burrow, and there were better uses of his time than to grind tape on a player his team was never going to pick.

So while a little film work, and a more from Bengals little quarterback coach Dan Pitcher (who'd watched Levis more intently) gave Callahan some depth of knowledge going into his January interviews, he had catching up to do as he prepped for his four Zoom interviews. The one he did with Titans GM Ran Carthon revealed, to both, a level of chemistry everyone wanted to explore, which was one reason why Carthon pushed to get Callahan in-person for a second interview the Monday (Jan. 22) after the divisional playoffs.

With Tennessee up first, and Carolina and Atlanta slotted for their second interviews with him that Tuesday and Wednesday, Callahan crammed on those three. It meant studying rosters in general, quarterbacks in particular and, as part of it, Callahan watched four full games of Levis, along with cut-ups of all of his 2023 pass attempts.

"Every time I watched him, I was like, 'This guy's a pretty good player,' " Callahan says. "And I think everybody was a little shocked that he slipped the way he did [in 2023]."

Callahan communicated to Carthon, president of football operations Chad Brinker, and the rest of the Titans crew what he saw, which was captured succinctly on that Week 8 snap against Atlanta—Levis had what you can't coach, and could be coached up on what he wasn't bringing to the table yet.

Callahan told the Titans, in fact, that a lot of what he saw in Levis's 2023 rookie tape matched the Kentucky tape from '21, when the quarterback broke through working with Coen.

"You see he's athletic, he's strong, he's tough," Callahan says. "He'll stand in the pocket and he's got a great release. It's quick. And he's got a really legitimate arm. And he will play a little bit in that kind of swashbuckling style. He was trying to earn guys' respect. He was trying to show people he could play. That's part of earning your way as a young quarterback. He did some things that I think that his teammates rallied around, which was fun to watch."

Carthon's instinct on Callahan was confirmed quickly, and the Titans never let him leave Nashville—hiring him that Monday before he could even get on the plane to Charlotte. In turn, with the perception that Tennessee—with Ryan Tannehill a free agent—had uncertainty at quarterback, Callahan acted quickly. His first call after being hired was to two-time All-Pro and captain Jeffery Simmons, and his second call was to Levis.

He told the quarterback he wasn't going in with any preconceived notions, which was music to Levis's ears after his personality had been dissected nonstop before the draft. He told Levis he just wanted him to be himself.

"I remember being very at ease," Levis says. "He instilled a lot of confidence in me as a player and did his best to explain to me what he saw on tape with me and that he was excited to coach me and that he knew that I could be a great player in this league. To hear that from a dude who's going to be walking in, leading the charge for hopefully a long time from here on out, was cool."

And as Carthon, Brinker, Callahan and the coaches and scouts dove into their draft prep, it only reinforced what the coach said to the GM in their interview about Levis.

"I'd told Ran the truth," Callahan says. "I said he has real talent, real ability and I think he's got a chance to be a very good starting quarterback in the NFL. He's got enough tools to where his ceiling is high. If he's all the things mentally you need to be to play quarterback, his physical talent, it's a high ceiling. He's got a chance to be (a) really, really good, top-end starting quarterback. And I believe that. ...

"[The scouts] still do their due diligence and put grades on guys and all that. I had the conversation with Ran. Part of it was like, If Will's coming out in this draft class, I don't know that I feel like anybody is better than him at this point."

It may sound like a strong statement to make, given the type of class that was coming.

That said, it was backed with actions. The Titans didn't have any quarterbacks to Nashville for visits prior to the draft, and they didn't have big contingents at their pro days, either. The assumption had been, from the start, that Tennessee would take a tackle. That's exactly what it did, selecting Alabama's JC Latham with the seventh pick.

Meanwhile, the Titans spent the money they were saving in having a cheaper quarterback to support Levis, signing top free agents Calvin Ridley, Tony Pollard and Lloyd Cushenberry, which helped fortify the foundation of younger talent they'd be bringing along.

So, the idea goes, one way or the other, they'll know if they're right on Levis faster than they might have otherwise.

Tennessee Titans receiver DeAndre Hopkins and quarterback Will Levis

Levis tossed four touchdown passes in his rookie debut last year, including three scores to Hopkins. / Andrew Nelles / The Tennessean / USA

Now, we can go back to that firstquarter play against the Falcons, and a few more from that game that explain the gamble, with Callahan holding the clicker and Levis following along.

The two paint a vivid picture of where they're going.

• On that first play, Levis carries out play-action to Henry to his right, and drops straight back in the pocket. As he sets up, Atlanta clearly isn't fooled. Nose tackle LaCale London's quickly in Levis's face, as he looked to his left. London gets to Levis, knocks him off-balance, and Levis somehow wills the ball deep downfield and to his right, just outside corner Dee Alford and past safety Richie Grant. It fell incomplete, but hit Treylon Burks on the hands.

Meanwhile, tight end Chigoziem Okonkwo was wide open in the opposite flat, releasing late into his route, as the play intended, to give Levis an outlet.

"This was not an advisable throw, nor was it an advisable position to be in," Callahan says. "It was like, Holy s--t, this is not smart. I look at it as I go. God, if Will can just learn that on a first-and-10, let's just throw the ball right there in the flat. That's Chigs in the flat. Chigs in the flat is going to catch this ball, and he's going to run for 12 yards and it's going to be first-and-10 again at the 50-yard line. Instead, Will's trusting his arm and his ability."

"That's a clear out," Levis adds. "We're trying to take the safety out of it, throw the dagger behind it. Dagger slips. I can sort of see out of the corner of my eye that the clear wins. I'm trying to pull him to the sideline. Just come down and take the check down."

"The other part of this, it's a f---ing unbelievable throw," Callahan continues. "You watch it from the end zone, there's a guy in his face, it's horrendous eyes, horrendous progression, guy bearing down on him. He can't step into the throw. This guy's 40 yards down the field, and he just sort of flicks it while he's getting hit and drops the ball right in his hands. It's an incredibly accurate

throw for what was going on. I'm watching this, I'm like, Goddamn."

Gathering himself, Callahan then summarizes: "First of all, decisionmaking can be coached. This right here, you don't coach that. Will's mom and dad gave that to him."

• The next play was a third-and-1 from the Titans 48, with Tennessee down 3–0 at the end of the first quarter. From under center in an I-formation with two tight ends, Levis carries out play-action to his right to Henry, then is patient in letting Henry leak out to the flat.

With Atlanta linebacker Nate Landman blitzing, Levis calmly stands his ground, and feathers a ball over Arnold Ebiketie's head to Henry, who turns it upfield for 5 yards and a first down.

"I was watching this game and I was like, Man, this reminds me of the junior year tape that I watched from Kentucky," Callahan says. "This doesn't seem like much, but this is a third-and-1, and this is thrown to a back that generally isn't a great catcher of the football. Just knowing that, he puts it in an accurate spot and puts a little touch on it so he can handle the ball. Small, minor thing, but just shows some awareness."

"This is one of my favorite plays of this game, too, just for that reason," Levis adds. "This wasn't the premier [option on the play]. We're trying to get to the shallow backside, have him get lost and come back. We always say if we have the back, take it. He's there. There's [a linebacker] in my face, not a throw that you necessarily practice. You got to get it up and down, put it in his hands, just let him get the first."

Callahan then says, "What I kept reminding myself of when I'm watching the game, I'm like, This is this kid's first start. He played the game like someone who's played the game. It didn't look, at any moment, like the game looked too big or too fast. I didn't feel like I was watching a rookie."

Levis, by the way, hit DeAndre Hopkins for a 47-yard touchdown on the next play.

• From there, Callahan pulls up a third-and-3 with 10:29 left in the first half. Levis identified the coverage, saw a look, and took a shot—standing in with Calais Campbell closing on him, and delivering a perfect pass down the right sideline that hit Treylon Burks on the hands. It was incomplete but subtly showed things the earlier shot did, too.

In watching it, Levis immediately mentions how off-rhythm he is during the play. The key, though, and the reason Callahan is showing it is because it almost didn't matter.

"Bad timing, bad footwork, but I like the decision," Callahan says. "I had a feeling that there was probably some alert here and there was a go route that was versus the press. Great, he's got it, take it. The timing was wrong. The footwork was bad. This is the same idea as the first play. These are all things that are incredibly easy to fix and incredibly easy to impart the knowledge where, OK, good, you want to take the go route."

Except that, as Callahan continues, "If you knew it was zone coverage and you just wanted to take a completion on third-and-3, that is situational awareness."

And, indeed, slot receiver Kyle Philips was open in the flat, running a pivot route out of a bunch look for an easy first down.

"Early in the game, we got pressed and I didn't throw it," Levis says. "Coach said next time we get any press with Treylon, let's hit the go. If it's first or second down, take it. Or third-and-long, yeah, take it. But that was in my head. It's third-and-3. I see press, I'm on it, but I know the situation. I know that pivot's going to get it."

• After that, Callahan puts up a firstand-10 at the two-minute warning that looks like, well, not much. Levis drops back off play-action, subtly shuffles to avoid the rush, and puts the ball on Okonkwo a little low. Okonkwo drops it, but still there's a lot for a coach to like.

"Watch his pocket movement, a little slide away from the pressure, trying to buy himself an extra second, off-platform throw but still accurate, puts the ball in a good spot, obviously it's a drop," "That's NFL Callahan savs. quarterbacking. That's what it looks like. That's what your pocket looks like. That's what the throws feel like. It was just the subtleness of how that played out, you're like, This doesn't feel like he's making his first start."

"This is the play all day," Levis says. "We're running play-action off split zone. Tight end's going to take the Will [linebacker] here. He's thinking he's blocking it. He's coming up the pipe. We're clearing out the safety and the corner on the front side. Those two receivers, it's really Chig down to the running back. ... I could lead him to the sideline more. The movement probably changes the location."

"If you're nitpicking," Callahan adds, "you'd love to see him hit him in stride on the move so he doesn't have to stop and turn."

• Callahan wrapped up the film session with the final two big-play touchdowns of Levis's four-touchdown afternoon. The first one was good for 61 yards to Hopkins and the second for 33 yards to Nick Westbrook-Ikhine.

On the Hopkins score, Callahan says, "He puts the ball ... it's in a great spot. It's a big touchdown. I don't know how you couldn't watch this and not be like, Hell, yeah, I want to coach this guy."

"Earlier in the game, we were seeing these safeties getting a little [aggressive] with the depth they were playing at, really when they ran their quarters coverage," Levis adds. "This is his cloud, and he's still very aggressive inside. Seeing that inbreaker (route), he's playing that, and we end up, we would call it pump, so we'd pump to the inbreaker. He's just showing like he's coming in, safety stutters his feet for a second, throw it behind him."

Touchdown, Titans.

And on the second snap, playing the tape back, Levis rolled right, had two defenders coming free at him, and threw the ball back to the left corner of the end zone for the score.

"They're running the corner post here, and you get Jesse Bates in the post who's a smart player but a little over aggressive and you get the win," Callahan says. "To throw this ball with two guys bearing down and just putting it in an unbelievable spot, I didn't need to watch a whole lot more after I watched this game."

Tennessee Titans quarterback Will Levis

Levis goes through offseason workouts learning Callahan's offense. / Denny Simmons / The Tennessean / USA

Then, there was the other part of the assessment on Levis coming out—his personality.

Some of it Levis understands, and some of it he sees as ridiculous. And headlining the latter category is all of the stuff you've seen on social media. That he eats bananas with the peel on. How he puts mayo in his coffee. Which, he gets, is largely his own doing.

Carthon told Callahan that he'd addressed the stunts already with the quarterback. The GM's stance to his 2023 second-round pick was that if what everyone saw on video really is Levis, then roll with it. But if any of it was an act, or a swing at boosting engagement on Instagram or TikTok or whatever else, he should knock it off.

Callahan called the hysteria over it "really bizarre" and Levis agrees.

"It was mostly people that don't know me," he says. "Any team or any coach that got a chance to sit down with me and understand who I am as a person realized that, sure, that's definitely part of my personality, but it's nothing that you should be worried about. I don't regret it at all. I still think it's funny. It's still something that I get a laugh at. That's the reason why I did it. I don't care how people responded to it.

"It's something that I enjoyed and got a little laugh out of. And, hopefully, that's the case [for other people]. Then I'm happy about it. It's all good, and it's something that's going to be tied to me forever. A little Hellman's marketing deal came out of it. too."

The other part is, well, actually important to Levis's professional success.

The same way teams raised it in the pre-draft process, Callahan and Carthon discussed it as they got to know each other—Levis can come off as, and really can be, wound pretty tight. And the coach was explaining it this Thursday afternoon as Levis was walking into the room. Callahan didn't stop, or pause, as the quarterback sat down. "Come on in, Will," he says before continuing. None of it was anything that they hadn't already talked through.

"It doesn't have to be head down all the time," he says as Levis sits down. "You can be relaxed and you can enjoy the process and you can enjoy practice and you're gonna enjoy communication back and forth. I think those things are where you start."

"It's been tough," Levis says. "I'm just hard on myself. That's [the] individual I am. I mean, I have very high standards. And if I'm not perfect, it's easy for me to get down on myself sometimes. But with a new offense, for the first time, taking the reins and having the ability to be the guy, I definitely felt that at first."

On the flip side was the intent of not just fishing around the quarterbacks in the draft, but giving Levis the job from the start—the hope being that he, Callahan, OC Nick Holz and quarterbacks coach Bo Hardegree could accelerate the process of establishing trust.

That was key for a guy who hasn't had the same OC in consecutive years since he was a teenager and, as such, is more at risk of getting confused during the learning process.

"Right now, it's our first time as a team going through it all," Levis says. "And I'm able to live in that 100-200 world, but he's starting to mix in, sprinkle in the different layers and further the things that we could think about doing."

Callahan then explained how, from his vantage point, it's part of not just building an offense, but tailoring it to Levis.

The first stage is showing players everything that's available to them. From there, it's going over things a second time during OTAs, and then a third time in training camp to figure out what's best for the group, and the quarterback. That way, when the season starts, gameplans seem like light lifting.

And that'd be much more difficult to pull off if Levis was in some faux competition for the job. As Callahan saw it coming in, that's one big reason why establishing the guy he saw as clearly the best option at the most important position made sense.

Which, again, worked to unwind any tension Levis had, and strengthen their trust.

"I think you do a disservice to guys, particularly if you're drafting them, and you make them compete for a job. Guys need to play," Callahan says. "They need to be put in a position where they are the quarterback. There's something about that that matters to a team and a locker room. If you're going to do it, do it. It all sounds good—He should sit. That's not the reality. That's not the financial reality of the NFL, either. You're trying to take advantage of a young quarterback

on a rookie contract, that's the other part of it.

"There's something about being the quarterback and knowing ... when you walk into the building and walk onto the field, you know that you're the quarterback and you know that everyone around you knows that you're the quarterback. It allows you some freedom. Especially when you're a young player, there's no growth unless you make mistakes.

"The problem is, if you're competing for a job, you're not going to be willing to make the mistakes you need to make in order to improve at a rapid rate. You're more worried about the perception of the mistake than actually learning from the mistake. I think that does guys a disservice, and I think it stunts growth when you have to be constantly worried about it. If I know I can make this throw, but it's going to be kind of hairy, and I probably shouldn't, but I'm going to do it anyway. Maybe it takes a hell of a throw, but I can coach off that."

"It's the first time in my career where I've felt comfortable going to a coach and suggesting something, because I feel like I'm comfortable enough with the offense to where I know the machinations of it."

#### - Will Levis

It'd be silly, of course, to say in May that this will all turn out like things did for Callahan, Zac Taylor and Pitcher in Cincinnati with Burrow. Levis is far from that, which, of course, is something he'd readily admit.

But, obviously, all of these guys think that by doing things this way, like Callahan did with Burrow, Levis is getting his best chance to get there. And that's something Levis feels every day, even in May.

"It's the first time in my career where I've felt comfortable going to a coach and suggesting something, because I feel like I'm comfortable enough with the offense to where I know the machinations of it," Levis says. "That's been cool for me, to be

able to speak my mind. And even if they say no, I know at least I tried and we talked about it."

That effectively means that Callahan's intent, to accelerate Levis's development by getting him to trust his coaches and make and learn from mistakes, is being carried out.

For now, it's created a situation where both Levis and Callahan answer quickly when I ask whether they think that the NFL missed on the ex-Kentucky star by letting him fall all the way to the 33rd slot in the 2023 draft.

"Yeah," Levis says, smiling.

"I do, too," Callahan says.

Even better, now Levis has the chance to reward the people around him for having that faith in him—both those who were with him last year, and those that are here now.

"It definitely leaves a little bit of a chip on my shoulder and makes me want to go out there and work and keep showing people that teams might have made a mistake by not taking me," Levis said. "Hopefully I'm that guy that they talk about that did slip, and I can be that example for other kids that are in that same position in the green room like me."

"There's a part of that, I feel it from Will," Callahan adds. "I don't feel this, I'm going to show the world that they were all wrong. I don't feel that. What I more feel, and this is just my opinion of how I see his demeanor, it's more about I'm trying to prove these people right."

"I'm trying to prove this organization right," Levis says.

And the Titans are giving him every opportunity now to do just that.

HOW WILL LEVIS
EARNED LIFETIME
SUPPLY OF HELLMANN'S,
AND HOW THE 'MAYO
MOCHA' RECIPE WAS
BORN

#### BY NICK SUSS NASHVILLE TENNESSEAN NOVEMBER 22, 2023

The leaves are changing. There's a chill in the air. Every day gets dark a little earlier. And there's a creamy dollop of Hellmann's mayonnaise plopped in your coffee mug.

You know, football weather.

Long before rookie Will Levis was the Tennessee Titans' quarterback of the future, he was the man who drank coffee with mayonnaise in it. Now he has the pleasure of being both. Back in August, Levis secured a lifetime endorsement deal with Hellmann's, America's biggest mayo brand, to be the condiment's athletic spokesperson. Hellmann's announced the partnership with a faux press conference, in which Levis proudly advocated on behalf of the Mayo Mocha, sipped his signature drink and even ate a mayotopped muffin for good measure.

"It's hard to articulate, but people love talking about him," said Chris Symmes, director of marketing for Hellmann's. "He has this charisma that I don't think you see too often with athletes. He's clearly very comfortable in front of a camera. He likes to have fun. He's clearly a very gifted athlete. And people love talking about him. He does stuff that makes people want to talk about him."

The story behind Will Levis' lifetime mayonnaise endorsement

Levis had been on Hellmann's radar as a potential spokesperson since his culinary quirk started going viral on social media when he was still in college at Kentucky. In addition to his coffee experiment, he also gained notoriety for eating bananas, peel and all. The stunts were what they were: stunts. He's since said he

doesn't actually drink coffee with mayonnaise on the regular (he's a one-cream, one-sugar guy), but he knows gimmicks attract attention and get people talking.

Brands salivate at the value of charismatic athletes who are game to get silly. Hellmann's sent Levis a care package in February complete with a Letterman's jacket and bucket hat to rep the brand as well as a panini maker and recipes. Still, in the process of preparing for the NFL draft with a cadre of aspiring quarterbacks, Levis said the care package provided him, Max Duggan, Clayton Tune and Dorian Thompson-Robinson roughly a week's worth of meals.

Levis took to TikTok to thank Hellmann's for the haul. Symmes' courtship only intensified from there, culminating in the press conference ad in August.

"I think there's always some doubts like 'mayonnaise and coffee, it's a little peculiar,'" Symmes said. "But that wasn't really the intent. The key part of this was how Hellmann's can be used as a versatile ingredient."

Titans quarterback Will Levis squirts mayo onto a muffin in an advertisement for Hellmann's, the company he's a spokesman for.

Versatile for Will Levis, and for Nashville

Ahead of Levis' NFL debut in October, Hellmann's partnered with Humphrey's Street, a nonprofit South Nashville coffee shop with two locations, to make the Mayo Mocha available to curious Titans fans with adventurous palates. Humphrey's Street's baristas competed to perfect the recipe, going through several rounds of drink creation and taste testing, before landing on a concoction that's been described as having a brownie batter or chocolate ganache taste.

The drink was only supposed to be available from Oct. 25-31, but thanks to Levis' four-touchdown debut; positive press for Humphrey's Street's business model

of providing job training for teenagers in national outlets such as Axios and Buzzfeed; and customers actually liking the product, the Mayo Mocha has twice returned to menus.

"I personally wish we had done a blind taste test with customers so they didn't know," said Camille Cannada, senior director of development for Harvest Hands CDC, the nonprofit arm of Humphrey's Street. "Because I don't think they would've known."

For enterprising roasters, Hellmann's recipe for an at-home Mayo Mocha is simple to replicate:

Pour 1 ¼ cups of hot milk into a bowl and whisk vigorously for 1-2 minutes until frothy.

Pour two hot espresso shots into another bowl. Whisk in one tablespoon of Hellmann's REAL mayonnaise and one tablespoon of chocolate or mocha flavored syrup until smooth and well-blended.

Pour into a large coffee mug and top with frothed milk. If desired, add a sprinkle of cinnamon.

'It Must Be The Mayo'

As part of his sponsorship deal, Levis gets a "lifetime supply" of Hellmann's. The average consumer, Hellmann's says, goes through three 30-ounce jars per year. Since Levis' passion for the product outpaces the average consumer, Hellmann's is starting him off with six jars per year and he can request more whenever he's running low.

Levis says he's already on his second shipment.

After Levis threw for 238 yards and four touchdowns in his NFL debut, Titans fans online started rallying together with the cry "it must be the mayo." Symmes jokes that he didn't coin the phrase but he supports the idea.

Hellmann's can't comment on whether there are more projects planned with Levis or how the partnership has helped sales or boosted their profile. But Symmes says the goal is to get people to use more mayonnaise, and targeting tailgaters and Super Bowl party hosts is part of the plan.

"As a marketer, it's fantastic to have an athlete/celebrity that is game to do fun stuff," Symmes said. "I think that was evident before he even joined the NFL or the Titans. So I think it gives us, as we think about what the future holds, I think it gives us a lot of freedom to think about ways to partner with him in the future. It's fun to have different ideas floating around given his willingness to not take himself too seriously and also just have a good time with things."

TO UNDERSTAND HOW WILL LEVIS' DRAFT SLIDE COULD TURN INTO ROCKET FUEL, START IN HIGH SCHOOL

BY NICK SUSS THE TENNESSEAN MAY 10, 2023

Will Levis has a big mouth.

That's not a figure of speech.

When it comes to food, the Tennessee Titans' second-round pick and potential quarterback of the future is less Julia Child and more a child dipping his hot dog in chocolate milk to test his mom's patience.

Culinary experiments made Levis famous on social media. Long before he was the lightning-rod prospect NFL draft pundits compared to everyone from Josh Allen to Blake Bortles, he was the Kentucky passer who went viral for stirring mayonnaise into his coffee and eating bananas without peeling them.

He doesn't do these things because he likes the taste. He does them because he can. It's audacious. And people react to his audacity.

Like when Levis was at Xavier High School in Middletown, Connecticut. He and some teammates were eating McDonald's. Levis told his friends he could down a Big Mac in five seconds. No one dared him. He just wanted to do it.

So he did.

"A lot of people wouldn't do that because it's weird," said Kyle MacGillis, Levis' high school receiver and close friend. "But he's funny like that. He doesn't really care what a lot of people actually do think about him. He's genuine. I think he's just like 'I bet I can do this.' And then he goes and does it. It's not like he's trying to prove anyone wrong or something."

Now Levis actually does have people to prove wrong. Twenty-six NFL teams passed on Levis before the Titans traded up to pick him 33rd in the 2023 NFL Draft. Levis languished backstage for 31 picks across the four-hour first round, drawing sympathy from some and mockery from others.

Levis has never much cared about being laughed at, though. He's the mayonnaise-in-his-coffee guy. He's the don't-peel-your-bananas guy. He's the guy who doesn't mind swallowing two all-beef patties, special sauce, lettuce, cheese, pickles, onion and three sesame seed buns whole.

A few draft-night memes won't hurt him

"Regardless of where I got picked I feel like it's not going to change my work ethic," Levis said. "Regardless of if I went first overall or 33rd. You can't let the circumstances dictate your preparation and the level of intensity you bring every day."

Meet Will Levis

The first impression of Levis often elicits the same reaction: That guy looks like a quarterback.

He's 6-foot-4 and 229 pounds with biceps that look like they belong in a 1980s action movie. Every time he throws, he flashes the tattoo on his billboard of a right arm. It reads "2nd Chronicles 15:7" a verse seemingly written for a quarterback: Be strong and do not give up, for your work will be rewarded.

Levis' work wasn't instantly rewarded. Because of injuries, he didn't emerge as a star high school talent until his junior year. He went to Penn State and backed up Trace McSorley and Sean Clifford for three years before transferring to Kentucky. He led the Wildcats to a 10-3 season his first year as a starter but regressed as a senior.

Still, Levis arrived at the NFL Scouting Combine in February a projected top-10 pick. Along with quarterbacks Bryce Young, C.J.

Stroud and Anthony Richardson, Levis was in the conversation to go first overall.

Former Titans quarterback Matt Hasselbeck was one of Levis' league-assigned mentors at the combine and was instantly impressed.

"They said, 'What does Will Levis look like,' and I said 'He looks like a create-a-player on Madden,'" Hasselbeck said. "He's got everything you'd be looking for physically."

But Levis' self-described cannon arm wasn't what stuck with Hasselbeck. The subtle and not-so-subtle quirks of Levis' personality impressed the retired 18-year NFL veteran. Like the way Levis was always the guy who broke down the huddle before and after drills. And how Levis was vocally and emphatically cheering on receivers he'd just met doing their bench presses as if he was, as Hasselbeck puts it, "a tag-team partner at WWE WrestleMania."

The morning of the quarterback and receiver workouts, the NFL tweaked what brand of shoes players were allowed to wear because of a partnership with apparel brand NOBULL. Hours before the biggest workouts of their lives, players were told they couldn't wear the cleats they'd brought.

"Guys freaked out," Hasselbeck remembered. "A lot of guys really freaked out. Will, he didn't even blink. He was like 'Alright, no problem.' He was kind of like 'Can I just put tape on it? Let's find solutions. Let's not gripe.' That was probably the first time I noticed him other than his physical stature."

The joker becomes the butt of the joke

Food-based material isn't the only way Levis knows how to provoke a laugh.

"He does a great Borat imitation. He'll probably kill me for saying that," said Andy Guyon, Levis' coach at Xavier. "That would always make us laugh."

"Me and him actually quote a lot of different comedy movies together," MacGillis added. "Like 'Step Brothers' all the time. Borat I think is honestly his favorite. But he knows a lot of funny movies."

Levis was 7 when Borat hit theaters. He wasn't exactly doing timely material in high school.

But it's obvious something Levis did in high school resonated with his peers, because he wasn't the only one who weathered four hours of NFL draft coverage on what was supposed to be a celebratory night.

MacGillis and some of Levis' teammates watched at a nearby house. Guyon hosted a draft party at Xavier that began with around 150 people in the building. Instead of showcasing celebrations, a local news station ran footage of Guyon sitting by himself, dejectedly watching the draft on his phone.

"If you looked at NFL Memes on Twitter and stuff they were getting him pretty good," Guyon said. "It hurt a little bit. I definitely felt for the family. But they're strong people. They're good people. That which doesn't kill you makes you stronger."

#### Why Will Levis?

The Titans were cagey on draft night about why they drafted Levis. Coach Mike Vrabel and general manager Ran Carthon labeled Levis the Titans' third-string quarterback behind Ryan Tannehill and Malik Willis. When asked who Levis reminds him of, Carthon said the only player he wants to compare Levis to is Levis.

Discussions about Levis' talent and projectability divide football experts. Some point to Levis' impressive stature, bountiful physical tools and experience in pro-style offenses as a reason why he should've been a top-five pick. Others saw Levis as a Day 2 prospect because his Kentucky tape

leaves much to be desired. He's been erratic, inconsistent and turnover-prone, and his play was significantly worse against Power Five competition than it was against softer opponents.

One of the common criticisms hurled Levis' way is he played a lot worse in 2022 than in 2021. The numbers don't exactly bear that out (he averaged more yards per attempt and had a better passer efficiency rating as a senior while his completion percentage, touchdown percentage and interception percentage all essentially stayed the same), but something was different.

His Pro Football Focus grade dipped from 90.6 to 68.6. His passer rating on throws targeted 20 yards downfield or longer fell by nearly 12 points. Adjusting for sacks, he went from averaging 5.98 yards per carry with nine rushing touchdowns to averaging 4.24 yards per carry with two rushing touchdowns while battling a toe injury.

Everyone from Levis to Vrabel to Hasselbeck tells the same story on why Levis regressed. A new offensive coordinator changed the playbook to an offense less suited for Levis' strengths, particularly one that de-emphasized play-action passes, and two of the Wildcats' starting offensive lineman and Levis' favorite receiver turned pro.

"It's kind of tough for all 11 guys to be on that same page," former Kentucky cornerback Keidron Smith said. "Not everybody's maturity level is at the same point and not everybody's able to comprehend the playbook at the same time. It's difficulties when it comes to playing offense, having a new offense and having the expectations of doing well and the season that we had. It was a lot of built-up things that people had on their shoulders."

Smith said Levis wore the pressure well. Levis battled through injuries when he could've packed up and prepared for the draft. He describes Levis as the kind of person who leads without needing a push.

"For him, it comes easy," Smith said. "Him being comfortable up there and speaking in front of a whole bunch of guys and reaching them, that's one thing. And he knows how to speak to people. He's not going to cuss anybody out or anything. He finds a way to reach his players and his teammates and the coaches really like that about him."

Levis and the Titans: A perfect match?

The Titans called Levis to tell him they were picking him as he was walking through the door into his family home in Connecticut. He left Kansas City after his long wait on Day 1, but travel holdups meant the family barely made it home to hear his name called.

Levis couldn't control his tears when Carthon, Vrabel and Titans controlling owner Amy Adams Strunk called with the news.

The next night, Levis' loved ones gathered for a proper party. Friends, family, coaches and teammates celebrated Levis, and he responded with a speech thanking everyone for standing by him.

"His underlying message was his journey wasn't easy," MacGillis said. "A lot of weird stuff happened. So obviously why would the draft be any easier? But he ended up exactly where he knew he needed to be."

Being an NFL quarterback means weaponizing adversity into triumph. Hasselbeck was a sixth-round pick who worked his way up from a practice squad to starting in a Super Bowl. Tom Brady, Levis' childhood hero, also was a sixth-round pick. NFL MVPs Aaron Rodgers and Lamar Jackson had to withstand similar long waits backstage at the draft before hearing their names called.

Hasselbeck brings up another example of a quarterback he feels is analogous to Levis: Donovan McNabb, the Philadelphia Eagles' TK MCLENDON MAKING IMPACT AS TITANS UNDRAFTED FREE AGENT, TIGHT END TO DEFENSIVE LINE CONVERT

BY BLAINE KELLAR TITANS INSIDER DECEMBER 5, 2023

The last five years of TK McLendon's football career took him through three different colleges, an offense-to-defense position change and an undrafted rookie contract with the Tennessee Titans.

It also offered him his first NFL start last week.

Four years removed from catching gauntlets at tight end for Copiah-Lincoln Community College and LSU, McLendon is making his impact on defense for the Titans.

"I'm just here to do whatever I can," McLendon said after Sunday's overtime loss to the Colts. "Starting off on the practice squad to making the active roster, it's a hard job. But I'm just here to do whatever they want me to do."

McLendon has played in every game since being elevated to the 53-man roster in early November. He logged 15 defensive end snaps at Tampa Bay and Jacksonville before picking up his first career start against Carolina.

But coming out of junior college in 2018 as one of the nation's top transfer tight ends – and far before that, growing up playing the position – McLendon likened himself to NFL stars Antonio Gates and Travis Kelce.

He signed and transferred to LSU as a junior, appearing in three games and catching one ball against Georgia Southern during the Tigers' national championship season.

McLendon made the switch from tight end to defensive line one year after LSU's title run. A few months following a redshirt season he entered the transfer portal and landed at FCS Eastern Kentucky.

"Here's a guy who's played tight end his whole life," EKU head coach and Nashville native Walt Wells said. "In high school everybody plays everything, but if you're playing everything you're not learning anything."

The Colonels targeted him through defensive line coach Jeremy Hawkins, who recruited McLendon to LSU when serving as assistant director of player personnel.

McLendon said Hawkins was one of the first people to call once he hit the transfer portal, and the two created a plan for his success at a still-new position.

"We were looking for transfer defensive linemen, so (Hawkins) brought the film in," said Wells, who took a chance on the 6-foot-3, 270-pound project.

"Because of (Hawkins') connections we were able to get practice film, which was huge because he didn't have any game film from playing on the defensive line."

Wells said the position change wasn't much of a challenge once McLendon arrived in Richmond – the staff saw pro potential through his size, movement and power at the line of scrimmage.

McLendon grew an inch and gained 30 pounds to start his first season at EKU.

"When you watch him just naturally run, obviously he was a tight end so he's a gifted athlete," Wells said. "Probably not just flat-line fast that you want in a tight end, which makes him fast for a defensive lineman."

As a senior McLendon racked up a team-leading 11.5 tackles for loss

and six sacks, five of which came in five different games.

"I just stuck with the plan," he said, "and look where I'm at now."

Those figures – plus some of Hawkins and EKU's coaching connections with the Titans – helped garner NFL interest for him and fellow undrafted free agent Matthew Jackson, a Hillsboro High School alum and Colonels teammate.

Hawkins was part of the Titans' Bill Walsh Diversity Coaching Fellowship in training camp last season. Wells worked alongside recently fired special teams coordinator Craig Aukerman at Western Kentucky in the early 2000s.

Jackson underwent a position change at the pro level too, moving from linebacker to safety. He's played in over half of Tennessee's special-teams snaps in seven of his nine appearances this season.

McLendon, who signed with the Titans over Kansas City as a UDFA, may see his ever-increasing role grow with two-time All-Pro Jeffery Simmons sidelined. He recorded two tackles and played a career-high 21 snaps (11 defense, 10 special teams) against Indianapolis.

"They continue to grow and take pride in the fact that the Titans took a chance on them, both as undrafted free agents," Wells said of McLendon and Jackson. "And they continue to be thankful and work their tails off to be the best player they can be for them."

#### DAVID MARTIN-ROBINSON

'KEEP DREAMING:'
HEMPFIELD GRAD DAVID
MARTIN-ROBINSON
READY TO JOIN THE
TENNESSEE TITANS

# BY JASON GUARENTE LANCASTERONLINE.COMA PRIL 29, 2024

David Martin-Robinson's first team was called Mean Green because of the color of its T-shirts. The 5-year-olds played at LANCO Fieldhouse.

If Martin-Robinson didn't know it then, he knew it soon. He loved football, even the flag variety, and he wanted to play in the NFL someday.

"That was my first dream ever," the Hempfield grad said. "Everyone who has been part of my life through this whole process knows I used to talk about that as a child."

Martin-Robinson is about to get his chance. The 6-foot-4, 255-pound tight end from Temple has signed with the Tennessee Titans as a free agent.

The deal came together during the seventh round of last week's NFL Draft. Martin-Robinson had an offer from the Dallas Cowboys and interest from the Carolina Panthers. His choice came down to the Philadelphia Eagles and the Titans.

The Titans showed the most consistent interest as 257 names were called during the three-day draft. Martin-Robinson agreed to terms Saturday.

It's always a longshot for an undrafted player to make a 53-man roster or even the 16-man practice squad. The Titans only have three tight ends plus Martin-Robinson and Iowa's Steve Stilianos, who also signed after the draft, on their depth chart.

Martin-Robinson decided this was his best hope to stick around past Week 1.

"The foot's in the door," he said. "That's all that matters right now. I'm just gonna go after it. Every opportunity they give me, I'll make sure I'm as prepared as I can be."

It wasn't an easy road from Landisville to Nashville. Martin-Robinson graduated from Hempfield in 2018 and played six seasons at Temple. Injuries and COVID-19 stalled his progress. He caught just 21 passes combined in his first four years.

The lowest point came in 2021 when Martin-Robinson was limited to five games because of a broken collarbone and broken foot. He said he struggled with depression and began to ask himself difficult questions.

"I'd say my time at Temple built my character," Martin-Robinson said. "The lows definitely were lows. Every time I would get injured, I would question whether football was trying to give me a sign. If this was really for me."

Martin-Robinson's college fortunes started to shift in Year 5 and continued last season when he caught 40 passes for 537 yards and four touchdowns while being named second team all-conference.

A great all-around athlete, who played basketball and ran track for Hempfield, was recruited to play wide receiver in college. Temple shifted Martin-Robinson to tight end his first year.

Conestoga Valley grad Jose Barbon gets his NFL chance with the Dallas Cowboys

Conestoga Valley grad Jose Barbon gets his NFL chance with the Dallas Cowboys

The 110s nearly broke Jose Barbon. He made the required time for a few before his legs start...

Martin-Robinson returned home for the weekend and had a party with friends and family as the draft reached its conclusion. Although some teams gave him a draft grade, he knew he was likely going to sign as a free agent.

It doesn't bother Martin-Robinson that he wasn't selected. All he wanted was an offer.

"Everybody's path is different," he said. "It's all about staying consistent, keep showing up and keep dreaming. That's really what it was for me. It was a test of my perseverance through all these years and my development as a football player."

Martin-Robinson follows in the footsteps of Conestoga Valley grad Jose Barbon, who also went to Temple and signed as an undrafted free agent with the Cowboys last year. Barbon signed with the Montreal Alouettes of the Canadian Football League in January.

Both played flag football at LANCO. Both were MVPs at the Tri-County All-Star Game six years ago.

Martin-Robinson will attend rookie minicamp starting on May 9 and will try to make a strong first impression with the Titans. That's where his next chapter begins. He said he won't be intimidated when he walks into that locker room.

"It's gonna be surreal in the moment," he said. "I've been playing football for so long and I have belief in myself. When I get on the field, it's a comfortable thing."

From Mean Green to the Titans, Martin-Robinson has kept his childhood dream alive.

all-time leader in passing yards, touchdowns and wins, who was booed relentlessly by Eagles fans on draft night.

"The reaction Eagles fans had when he got drafted, they didn't trust Andy Reid," Hasselbeck said. "Sorry, I think they were wrong. In this case, if anyone's not trusting Ran Carthon and Mike Vrabel, you probably know how I feel."

WHAT TENNESSEE TITANS' ROGER MCCREARY IS LEARNING FROM VETERAN DEFENSIVE BACKFIELD

# BY ALEX DAUGHERTY NASHVILLE TENNESSEAN JULY 25, 2024

Cornerback Roger McCreary is confident in his chances to be one of the Tennessee Titans' starters on defense.

He also knows — given the additions general manager Ran Carthon made to the Titans' defensive backfield this offseason — the task won't be easy.

In March, Carthon signed eighthyear cornerback Chidobe Awuzie and traded for fifth-year cornerback L'Jarius Sneed. Then, two weeks before training camp began, he added three-time Pro Bowl safety Jamal Adams.

McCreary, a third-year player who finished third in pass breakups (6) and fourth in combined tackles (86) on the Titans last season, is suddenly one of the least experienced players in the Titans' defensive backfield.

"Those guys are who you look up to and just want to play with," McCreary said at Ascension Saint Thomas Sports Park on Thursday. "They make you better just by how they play."

Awuzie, 29, played seven seasons with the Dallas Cowboys and Cincinnati Bengals before signing with the Titans. He has 369 tackles and six interceptions in 86 career games.

Sneed, 27, played four seasons with the Kansas City Chiefs where he was part of two Super Bowl wins. He was traded to the Titans for a third-round pick on Mar. 29.

"Those guys are great," McCreary said of Sneed and Awuzie. "We studied them up close when we played them. They are veterans, and

they give me tips on what I should do."

Tennessee Titans' Roger McCreary wants to be aggressive like Jamal Adams

While McCreary learns technique and skill from Sneed and Awuzie, he's learning to be more aggressive from the Titans' newest addition Jamal Adams.

Aggressive play near the line of scrimmage is the calling card of Adams, who is looking to reestablish his NFL presence after missing 24 games over the last two seasons. Injuries suffered while playing with the Seattle Seahawks seemingly derailed his career and had many wondering if he would play again.

Adams signed a one-year, \$1.125 deal with the Titans on July 11, something he sees as a "prove it" deal.

One of the most physical safeties in the game during his time with the Seahawks and New York Jets, Adams has 21.5 sacks and 494 tackles in 80 career games. McCreary says he's eager to grow the physical side of his game learning from Adams.

"I've seen his games, I know how he plays," McCreary said about Adams. "He's aggressive and I see how he is in that box. I'm trying to be aggressive like him."

As the Titans continue through training camp, McCreary has a clear shot to be one of the Titans' starting defensive backs. With Awuzie and Sneed ahead of him, he would slot as the nickel corner, a position that Adams has also played in his career.

With more defensive veteran leaders in the room, McCreary is also ready to establish himself as a leader.

"For me, I'm trying to be more of a vocal guy," McCreary said. "We got new guys coming in, so my main goal is to be that vocal leader and set the example."

TO UNDERSTAND ROGER MCCREARY'S PATH TO TENNESSEE TITANS, START WITH THE STERN WORDS OF A COACH

BY BEN ARTHUR THE TENNESSEAN JUNE 12, 2022

In 2017, at a Williamson High School football practice in Mobile, Alabama, Antonio Coleman chewed out Roger McCreary.

The defensive coordinator, Coleman felt his star senior was going through the motions. McCreary's activity level looked lackadaisical, so Coleman reminded him that next for him was Power Five football, where lagging could cost his team a touchdown. Lagging in the NFL could cost him his job.

"Do it right all the time!" Coleman told McCreary. "Do it right every time!"

McCreary didn't talk back or pout.

He cried.

"Coach, I apologize," he said through tears. "I get exactly what you're saying."

As Coleman tells it now, "That really let me know that the game of football and what I was saying to him really meant something to him."

Nearly five years later, McCreary is beginning his NFL career with the Tennessee Titans. A second-round draft pick, he'll compete for starting snaps at cornerback and nickelback during his rookie season.

In the offseason program, McCreary already is impressing his new coaches with his mindset.

"He wants to have the right answers all the time and that's unrealistic as a rookie," defensive coordinator Shane Bowen said.

It's an approach molded by his upbringing.

'We often said he had ice water in his veins'

Felicia James, McCreary's mother, ingrained a routine in her son from the time he was a toddler.

She had delivered him before starting 10th grade. By 2 years old, he accompanied her to her high school basketball practices and games, and they always went outside. A single mother, she taught him how to catch a football and baseball. How to dribble and shoot a basketball. He played soccer, too.

James shuttled him between practices and the park as he grew older. If work kept her from taking him to the next sport or activity, she had somebody waiting to do it for her.

Keeping McCreary busy and his mind focused was a priority for James. Free time increased his chances of drifting into the streets of their Mobile neighborhood, where shootings and stabbings were commonplace. The bad influences landed a nephew who grew up with McCreary in jail.

So she automated her son's schedule. If he wasn't at school or playing sports, he was at home getting ready for bed or waking up getting ready for the day.

"Just trying to keep his head going right instead of going left," James said.

James played football growing up. She was a nose tackle and linebacker, playing on organized teams in Mobile with boys. She built a reputation as hard hitter, according to Coleman.

A strict disciplinarian, a vocal James could speak with authority on football, where her son starred at multiple positions in all three phases for Williamson.

"She was one of those parents who'd cuss me out if I didn't do (well) in the game. She would cuss the coach out," McCreary said. "That's the kind of strong, tough love she would always give."

It fueled his drive.

Since high school, he's made off days work days. At Williamson, McCreary called Coleman to open the weight room on Saturdays and Sundays. On Mondays at Auburn, McCreary came to the football offices eager to find a competitive advantage against the elite receivers the Tigers faced weekly in the SEC.

McCreary could take a piece of information once and be able to absorb and apply it, Auburn defensive backs coach Zac Etheridge said. If there's something he's unsure about, he'll ask about it, preferring to pull the coach off to the side for a one-on-one conversation.

"He understands formations and splits and alignment on the field and what that tells him is coming," said Miami defensive coordinator Kevin Steele, McCreary's defensive coordinator at Auburn from 2018-20. "He's not just out there covering routes and guarding people. He's a smart guy that studies the game, that understands concepts and what people are trying to do to him."

Despite his smaller frame — the Titans list him at 5-foot-11 and 190 pounds — McCreary excelled as an outside cornerback at Auburn, where he led the SEC and tied for seventh in the FBS in passes defended last season. His former coaches point to his strength being a key part of his success in single coverage.

Coleman recalled McCreary benching 355 pounds when he weighed around 170 pounds in high school.

"I wasn't benching that much and I was a defensive lineman," said Coleman, who played two NFL

seasons after a career of his own at Auburn. "So you could tell there was something special about him."

McCreary's demeanor is unwavering on the field, according to his former coaches. He stays emotionally neutral after good or bad plays.

"We often said he had ice water in his veins," Steele said. "Nothing bothered him."

'I always tell him to stay in the moment'

At the end of every season, on the Friday night before the final game, Etheridge honors his senior defensive backs departing the program. They go bowling. Expectations for the final game are discussed.

For the 2021 rendition, at the team hotel, McCreary got up to speak. The clarity and delivery of his message about the next day's Iron Bowl against Alabama floored Etheridge. It fired up the entire room, he said. McCreary had never talked like that before.

He proceeded to have perhaps the best game of his career in the quadruple overtime thriller, a loss for Auburn. McCreary posted four of the Tigers' seven pass breakups. He locked up future first-rounder Jameson Williams and second-rounder John Metchie III.

The performance cemented his status as a top cornerback in the 2022 draft.

"Everything that (we had) worked on since the time I got (to Auburn) to one of the biggest games of his career and facing those top receivers, he was just in a different mode and you could just tell that it paid off in that game," Etheridge said.

It meant Coleman's message four years prior – when he ripped into McCreary at practice – had paid off.

He took nothing for granted before and during the game of his life.

"Our relationship will always be great because it's about Roger succeeding at whatever he wants to do at the highest level and enjoying life and working hard because he earned every moment that he's having right now," Coleman said.

"I always tell him to stay in the moment."

TENNESSEE TITANS'
ROGER MCCREARY
WILLING TO SACRIFICE
BAKED BEANS TO
IMPROVE

# BY MARK INABINETT AL.COM MAY 5, 2023

During his rookie season, Tennessee Titans cornerback Roger McCreary played more defensive snaps than any player in the NFL. Despite his ironman status, the former Auburn All-American wants to go into the 2023 campaign even better prepared physically for the rigors of an NFL season.

"You can't get much faster than what you are now, really," McCreary said on Wednesday, "so really I was just focusing more on my body – being more professional, being more healthy, and all that stuff because the season is long and I learned that guys are just going down, so I feel like that's what I need to focus on, just being more healthy and just trying to focus more on my body."

How serious is McCreary about his preparation? A player whose scouting report said "likes cereal and bologna sandwiches and baked beans" made changes to his diet.

"I'll admit diet, I still need to work on that," McCreary said. "That's something I still need to work on. I'm getting better. ...

"I've been trying. I've been doing good. I haven't had baked beans in a while."

While at Auburn, McCreary ate a bowl of baked beans topped with sugar for his Friday night meal before games.

McCreary is hoping the changes lead to improved performance on the field.

Among the NFL's cornerbacks in 2022, McCreary ranked fifth in total tackles and second in solo tackles. But only one defensive player was

thrown at more by opposing quarterbacks, and he gave up six touchdowns in coverage last season as he spent much of 2022 as the nickel or slot corner for the Titans.

"I spent a lot on just watching over the last games – the bad plays, the good plays," McCreary said. "First starting out with the bad plays. I pay attention mostly to that. Playing that slot, that was something different for me, so I feel like that was something I needed to focus on and look to see what I need to improve on the most, and I noticed what I needed to work on in the offseason.

"I feel like I wasn't at the top of my game at the nickel, so I feel like it would be great just to get back from Day 1 to how they want me to play the nickel, literally everything from off to press to knowing the plays to better reaction to knowing how the game speed goes and everything, so I felt it was just great seeing myself on tape."

The Titans have started their offseason program after posting a 7-10 record in 2022. Seven consecutive losses to close the season ended a three-year playoff streak for Tennessee that included the AFC South title the previous two seasons.

McCreary is experiencing his first full NFL offseason.

"It's been great just to have that little down time just to get your body back right after a long season, after the rookie season and everything," the former Williamson High School star said. "It was all great, and coming back here, meeting the new people that have come on the team, new coaches and stuff, it's just great, again, how we've started to find a foundation here, and I feel like the stuff we got going on now in the offseason is going to be great. ...

"Last year, I did a lot. I feel like I did a lot. Now I feel like I know a lot. I feel like I know what's coming at me now, so just coming out there, going over the plays, I just feel confident, I just feel comfortable that I know what I'm doing. I did it before."

FEEL BETTER, PLAY
BETTER: TITANS TE CHIG
OKONKWO EXCITED
ABOUT HOW HIS BODY
FEELS, AND VIBES
AROUND TEAM

BY JIM WYATT TENNESSEETITANS.COM JUNE 19, 2024

NASHVILLE – Feel better, play better?

Tight end Chig Okonkwo believes changes he's made this offseason, as well as a new feel on the team this offseason, could pay off for the Titans this fall.

Time will tell, but right now it's all smiles for the third-year pro.

"A fresh start is always good, especially when you are coming off losing a lot," Okonkwo said. "The building, the vibes are immaculate right now. They are great. The future is exciting right now.

"I feel like guys are more relaxed now, in the building. Guys are coming in and they're not as tense, not as stressed out. And it allows people to be a lot more free in the locker room, a lot more free on the field."

A fourth-round pick of the Titans in the 2022 NFL Draft, Okonkwo is looking to be at his best in 2024.

In 2023, Okonkwo caught 54 passes for 528 yards and a touchdown while playing in 17 games, with 11 starts. A year before, Okonkwo caught 32 passes for 450 yards, but with three touchdowns, and a 14.1 average per reception (compared to 9.8 yards in 2023).

This offseason, Okonkwo said he focused on making changes to the way his body moves on the football field.

Earlier this offseason while in Florida, he worked to prepare himself to make strides.

He did a lot of stability work, in an effort to get in and out of his cuts better. Okonkwo said he could tell a difference in practices in May and June.

"I feel like I maximized the potential I had in my body, and if I wanted to get better, I had to change the structure of how I move and stuff," he said. "(I feel) a big difference, even the way I feel, my body. I feel a lot better when I move. After a long day of moving, I don't feel as sore."

A new coaching staff, and new offensive weapons around him, also has Okonkwo optimistic about what's head.

Brian Callahan is known for his offensive mind, and receivers Calvin Ridley and Tyler Boyd coming aboard alongside DeAndre Hopkins should make things better for the offense.

And, the way Okonkwo sees it, all of the team's tight ends should benefit, from himself to Josh Whyle and Nick Vannett.

"I think more down the field, attacking stuff, I would say," Okonkwo said of potential changes for the tight end. "Using our speed to get those balls down the field. A lot of stuff has been shorter stuff in the past. I think we're going to be able to open up a lot more things.

"It is very exciting when you see the stuff we're bringing in. It feels like we're going to be relying a lot on the pass, and that is going to be a big part of my game, too. So, I am very excited for that. I am very excited to have those guys on the outside, and get a lot of the attention, and then make plays on the inside."

'JUST A FINAL SHOVE, MAN.' A DAY IN THE TRAINING CAMP LIFE OF TITANS TE CHIG OKONKWO

BY JOE REXRODE THE ATHLETIC AUGUST 2, 2023

NASHVILLE, Tenn. — Chig Okonkwo emerged from the Tennessee Titans locker room at 9:25 a.m. Tuesday, the second day in full pads for a team and player pursuing the same objective — block better.

Okonkwo showed as a rookie fourth-round pick out of Maryland last season that he can run, change speeds, nail routes, win downfield and make plays in the passing game. Fellow second-year pro Treylon Burks has been the early standout of camp, and that in tandem with the addition of DeAndre Hopkins makes the Titans look a lot more dangerous on the outside than anyone would have guessed as of mid-July. Add Okonkwo and healthy second-year slot receiver Kyle Philips to the equation and Ryan Tannehill has intriguing options at hand when he's not handing to Derrick Henry.

And when he has enough time to throw behind a highly unproven offensive line. One thing that can help this offense is Okonkwo getting to the point where he can more effectively help that front when needed, which will also get him on the field more often. Which will remove his presence as any sort of tell for defenses. The Athletic watched Tuesday's practice from the perspective of Okonkwo as he continues to work on blocking, special teams and the skills that should allow him to improve on last year's 32 catches for 450 yards and three touchdowns — 24 of those catches, 278 yards and two touchdowns in the final seven games.

Okonkwo guzzled a bottled water and started jogging toward Field 3, the most distant of three grass practice fields at St. Thomas Sports Park. He gave a "Shhhh" sign with his right index finger into the filming camera of social media coordinator Katie Moseley, then did some head bobs into the filming camera of social video producer Troy Wisneski. Team stretch ended at 9:40, at which point Vrabel gathered the entire team close for a few words that could not be picked up by observing media or fans.

Then it was time for individual drills. The first two for Okonkwo were special teams drills on Field 2, and Vrabel was front and center for the first, stopping it often to give technique instructions as would-be blockers tried to hold up would-be tacklers. Most of the participants were receivers, but Okonkwo, rookie tight end Josh Whyle and rookie linebacker Thomas Rush took turns engaging each other.

Then it was a kickoff return drill for Okonkwo, with special teams coordinator Craig Aukerman running the show. The point was to "flatten your guy out so he can't cut across your face and make the tackle," Okonkwo said later, and he did his best to stay in front of receiver Nick Westbrook-Ikhine and redirect him. Then Rush did the same with Okonkwo sprinting toward him.

At 9:51, it was time for Okonkwo to leave the skill group on Field 2 and get with the big uglies on Field 1. Combination blocks were the order of the day. Okonkwo and Jamarco Jones — who is trying to earn the starting right tackle spot for the first six games while Nicholas Petit-Frere sits out a gambling suspension — lined up next to each other and fired forward when offensive line coach Jason Houghtaling barked, "Turbo!"

Petit-Frere was waiting for them with a blocking pad, and they combined to drive him backward.

Players rotated spots often, Okonkwo holding the pad for a rep and combining on another rep with Chris Hubbard, the primary competitor with Jones to fill Petit-Frere's spot.

"Pad level!" Houghtaling reminded one and all, and it's leverage and precision that have occupied Okonkwo's focus in an offseason of trying to become a more well-rounded player.

"And you can feel it too, when you're going, if you can stick a guy versus not quite getting it right," he said. "Technique is a lot more important than strength. Strength doesn't matter. Everybody's strong."

At 9:57, Okonkwo got back into skill mode on Field 1. A Titans practice tradition is a gathering of the entire team and Vrabel in the center. An offensive player and defensive player face each other. At Vrabel's whistle, the offensive player circles back and is flipped the football, the defensive player circles back the other way, and they meet in the middle to see if the ball carrier can elude the defender. There's no tackling to the ground, but there's an "Oooooohhhhhh!" every time a defender is juked and left grasping air.

Okonkwo elicited no such reaction, but he made a nice move on linebacker Chance Campbell, getting past him going left with Campbell getting a touch on Okonkwo. The 6-3, 238-pound Okonkwo got a defensive rep too—he may not play as much on special teams this season, but he has to be ready— and that was more impressive. He was all over one of the shiftiest players in camp, 5-11, 196-pound rookie receiver Kearis Jackson.

At 10:04, it was time for a 25-minute team period on Field 3. The closest thing the Titans have to real football in practice. No tackling to the ground. No hitting quarterbacks. But serious hitting all the same. And the first play of the team period

illustrated the work Okonkwo is trying to get done.

He lined up as an in-line tight end, on the left side of the line. In front of him was new outside linebacker Arden Key, whose energy, voice and playmaking have been constants throughout camp. Key has been trouble at times for new left tackle Andre Dillard. On this play, it was Okonkwo who engaged him with a big pop on a handoff to Derrick Henry, and Henry cut left off the block to reach the second level.

To the naked eye, it also looked like Okonkwo may have given Key's jersey a tug. Key said later it was not holding, and Okonkwo said of the finish to the block: "A shove. Just a final shove, man."

But the fact that it looked like it might have been speaks to the details Okonkwo and the Titans are pursuing.

"I think the biggest thing for Chig is going to continue to be his hand placement," Vrabel said. "I don't think we're going to make him any bigger, he's not going to be a 260-pound player. But I think we have to just continue to focus on his hands and making sure that they're inside, that they're strong and they're powerful. (He's) not going to be able to sustain against Arden or any player with your hands outside. You just don't have enough power. He's willing. I just think that the technique has to improve."

#### So ... holding then?

"No, I felt like on the first glance ... like he let go when Arden broke the framework of his body, and tried to give him a shove, as what we coached to," Vrabel said. "I looked at it with a critical eye and I didn't see restriction at the point of attack. But again, I'm not an official. I just try to look and see what they call. I felt like he did let go and he did try to give him a shove. Then we'll see if that guy, in that case, Arden, can tackle Derrick. So again, I think it could have been better. I thought that it was smart not to grab him and

tug him. It was smart to give him a shove at the end like we teach. So started off not so well and probably then finished OK."

That's the level of analysis that can go into one rep. For the rest of the team period when the first-team offense was on the field, Okonkwo was in the lineup more often than not. He moved all around, did some more blocking — including a good pass protection rep on a completion to Hopkins — and ran several types of routes downfield. Tannehill targeted him on a short pass over the middle, but Amani Hooker read it perfectly and broke up the pass.

Okonkwo got open with sharp routes against Kristian Fulton, Sean Murphy-Bunting and Kevin Byard, but the ball went elsewhere each time. When the twos and threes hit the field, he mostly stood close to Tony Dews, who has switched this season from running backs coach to tight ends coach. Dews' instruction, for Okonkwo and other tight ends, was frequent.

More special teams drills followed the team period, with Okonkwo and others getting low to bat a large blue ball back toward Dews three times while shuffling from left to right—a drill designed to work on lateral quickness. After that, Okonkwo and Whyle were back at each other, one trying to block and the other trying to slip past. At 10:47, it was time for another long team drill. But this time, as planned before practice, just the twos and threes would go.

Okonkwo and other starters ran 10 sprints on Field 2 while it got started. Then they jogged over and cheered on their teammates. The horn sounded at 11:12 after a series of plays run by Malik Willis and Will Levis. Vrabel gathered the team close in the middle of Field 3. And at 11:16, it was time to break some players heading to fans to sign autographs, some doing media interviews, some getting individual work such as catching passes from the Jugs machines.

Okonkwo and Dews stood by those machines for several minutes, Dews

grabbing Okonkwo's arms and getting into some technique intricacies. Reporters gathered around Okonkwo a few minutes later and he was asked about playing for Dews.

"It's been fun, it's been interesting," Okonkwo said. "The man's loud. A loud guy, man, he likes to coach you really hard. It's a different coaching style, you just have to understand it, and you just have to get used to it. He just coaches you hard and that's how I wanted to be coached."

And that was after a light day. Heavier ones are on the way.

TITANS TE CHIG OKONKWO, P RYAN STONEHOUSE NAMED TO PFWA'S ALL-ROOKIE TEAM

BY JIM WYATT TENNESSEETITANS.COM JANUARY 24, 2023

NASHVILLE – A pair of Titans have been named to the Pro Football Writers Association's All-Rookie team – tight end Chig Okonkwo and punter Ryan Stonehouse.

Okonkwo, a fourth round draft pick of the team from Maryland, finished the 2022 season with 32 catches for 450 yards and three touchdowns.

Stonehouse, signed as an undrafted free agent from Colorado State, finished the 2022 season with a gross average of 53.10 yards per punt (90 punts for 4,779 yards). Stonehouse broke Sammy Baugh's single-season NFL record of 51.40 yards per punt, which was established in 1940 and was never matched among qualifiers (2.5 punts per team game) until Stonehouse's rookie campaign.

The rookie team was chosen in voting conducted by the Professional Football Writers of America (PFWA).

#### CHIG OKONKWO'S CREW: TITANS REMIND HIM OF HOME, REFLECT NFL'S AFRICA PUSH

#### BY JOE REXRODE THE ATHLETIC AUGUST 22, 2022

Titans rookie tight end Chigoziem Okonkwo got the football bug in second grade, his first year of playing and the first year he realized he could make some money off it.

So obsessed was young Okonkwo with the sport that he made sure it was on any TV he was around in his hometown of Powder Springs, Ga. He read whatever he could read, memorized every stat, every player, every bit of analysis he could find. He so impressed his classmates at the lunch table that he started charging them \$1 apiece — or an ice cream cup, their choice — for his commentary. They paid it, until the principal found out, halted the operation and called Okonkwo's parents.

"I told (the principal) it would never happen again," Okonkwo's mother, Isioma, recalled of a conversation from 15 years ago. "But I was so proud of that boy. He came home and thought he was in trouble, but I said, 'That's a very, very good thought, that is our culture, and maybe some time in the future you can bring that out. For now, allow your friends to come listen to you talk about the football for free."

Entrepreneurship is a staple of the Igbo people of Nigeria, Isioma said, and that's the first thing that came to mind for her and her husband, Charlton, when they heard of their youngest child's exploits. Nigerian culture is something they talked about throughout the raising of Okonkwo and his two older sisters. It is something Okonkwo became more aware of at 15 when his father tragically passed away of a heart attack while out to dinner with his mother. And it is something he celebrates daily now.

Saturday, a night that saw Okonkwo catch a touchdown pass from Malik Willis in a 13-3 preseason win over Tampa Bay at Nissan Stadium, could be the last time a group of Titans who have bonded over their shared heritage are all in uniform together. Tuesday is another roster cut day, to get it down to 80. The Titans waived four players Monday, so one more must go. Okonkwo and four Nigerian teammates have very different stories and football trajectories.

Okonkwo, a promising fourth-round tight end out of Maryland, will be on the team and potentially a handy addition to the passing game. Ola Adeniyi, born in Nigeria, raised mostly in Houston and a Nashville revelation last season, should again provide quality outside linebacker depth. David Anenih, born in Dallas to parents who had recently moved from Nigeria, has been a passrushing standout in two preseason games, and the rookie looks like a practice squad candidate at least. Rookie tight end Thomas Odukova, born in Amsterdam to a Dutch mother and Nigerian father, can occupy that practice squad without costing the Titans a spot — that's the advantage of the NFL's Player Pathway International program, which got Odukoya to Nashville.

"But I feel like I've got to come out every day and prove I deserve that spot," said the 6-foot-6, 253-pound Odukoya, who dominated club football in the Netherlands, sent highlight tapes to coaches all over the United States, played for two junior colleges and finally found success at Eastern Michigan.

The guy to watch Tuesday is defensive tackle Sam Okuayinonu. "Sam O.," as they call him around Titans camp, is a popular figure around the team. He's close with Okonkwo, his Maryland teammate, and that relationship is part of why Okuayinonu signed with the Titans after going undrafted. He was a captain at Maryland and he's doing all he can to add his name to an NFL trend and pursuit — the league is pouring resources into outreach

efforts in Africa. Last season it reported more than 100 players on active rosters who were either born in Africa or whose parents were born in Africa.

Okuayinonu also is quite undersized for an NFL defensive tackle at 6-1, 269, and based on his opportunities and play in camp he's an active roster long shot, a practice squad hopeful and a Tuesday cut candidate. Ask Okonkwo about Okuayinonu and he'll tell you he's "an inspiration to me" and someone who shouldn't be underestimated. He's certainly been through more than most, seeing things as a young child that no one should have to see.

Born in Monrovia, Liberia, to a Liberian mother and Nigerian father, Okuayinonu was raised there by his mother, Clara, and was attending her college graduation party as a 5-year-old in 2003 when gunfire turned the celebration into chaos. The Second Liberian Civil War, which had been raging since 1999, had reached the doorstep of Monrovia. He ended up separated from his mother, fleeing with his aunt and cousin.

"The gunfire was so heavy, we couldn't turn around," said Okuayinonu, who ended up south of a primary bridge near the city, hiding in an uncle's house, protected from becoming a child soldier but not from seeing dead bodies floating in the water or starving people resorting to cannibalism.

He found out his mother was still alive when her first shipment of food — delivered by clandestine kayak — arrived. They could not speak or communicate for months, until the August 2003 ceasefire resulted in the reopening of the bridge and thousands of people streaming across to find their loved ones. That's a memory seared into Okuayinonu's brain.

"An incredible moment, a blessing," he said. "My mom's my everything. I got to reunite with her, and a lot of kids didn't get that privilege."

They moved together a few years later to Lowell, Mass., where some of their family members had already relocated. That's where he fell in love with American football. That's how it usually goes for kids from other parts of the world with a sport that dominates American culture but does not have the global pull of sports such as soccer or basketball, and that's what the NFL wants to change. That's how it went for Chic Eijasi, too.

Ejiasi was born in Houston to parents who had recently emigrated from Nigeria. The family moved a few years later to Iowa, where Ejiasi's parents worked as nurses and he became an Iowa Hawkeyes enthusiast. He eventually walked on to Kirk Ferentz's program, lettering all four seasons as a defensive back and contributing to Big Ten championship teams in 2002 and 2004. He graduated with a health and sports studies degree in 2005, tried coaching briefly but ultimately returned as the program's first director of player development helping players transition from high school to college, helping them excel in college, helping them find internships and employment.

The Titans hired him away from Iowa in 2016 to be their director of player engagement. He has been with the franchise since and he and his wife, Ellie, have a 2-year-old son named Obi — officially Miles Obioma, Obioma translating to "kind hearted." Ejiasi's job is much the same, helping Titans transition to this life. He loves serving and seeing young professionals benefit from and give to their community. He might be having as much fun during this preseason camp as he's had in this job.

"Taking over the league," Ejiasi said with a smile of the increase of African players in the league and with the Titans, which has meant in recent weeks a lot of sharing of stories, conversations about culture and even discovering others on the team with African heritage — such as receiver Nick Westbrook-Ikhine and safety Josh Kalu.

"It's like we kind of all have that understanding of how we grew up," Ejiasi said, and they all have strong feelings on how that culture led them here.

Ejiasi: "For me it was, we were very academically focused in our family. All about giving our best and trying and being the best we could be, especially academically."

Anenih: "I would say it's a pretty big difference from American culture. In terms of how to live, maturity. Like my parents, they've done a really good job of teaching me how to live and good habits to have. ... Respect. Respect for your elders, that's probably the biggest thing I would say."

Adeniyi: "We see our elderly, we respect them. We respect everybody we come around. Coaches, custodians, cafeteria ladies. That's what it is."

Okuayinonu: "To me it's like there's a little bit more pressure to go harder, knowing the sacrifices my mom made to make this possible for me."

Odukoya: "Obviously there's the genetic component of being big and strong, and I'm proud of that, but I also think Nigerians are known for their hard work and work ethic, which you need in the NFL. That shared culture, we definitely take pride in that."

Okonkwo: "Relentless hard work. That's the only way you're going to get anything in life."

Okonkwo also realized he had misperceptions of Nigeria until he visited for the first time. This was in 2017, three years after the tragic passing of his father, to visit extended family and celebrate the life of his father with them.

"People obviously have a negative perception of Africa. They think it's like dirt, everything is poor. That's not the case. It's literally like anywhere else," Okonkwo said. "If you see my uncles' houses over there, they're bigger than multimillion dollar houses here. That's a big thing I took away, the perception and reality. Everything isn't dirt and poverty."

Okonkwo would like to go back soon to get involved in outreach efforts, NFL-devised or otherwise. Adenivi is committed to doing so next offseason, as part of NFL Africa. Former Giants star defensive end Osi Umenyiora, who was born in London to Nigerian parents, idea brought the to NFL commissioner Roger Goodell years ago and led in June in Ghana an event called NFL Africa: The Touchdown.

combine-like included development camp, a flag football clinic and fan events. The idea is to find and develop talent but also to increase international exposure to the game. The Philadelphia Eagles, for example, are marketing in Ghana as part of an effort to create regional fandom for various teams in different parts of the continent. This had to make business sense for the league to happen. The NFL reports 85 foreign-born players took at least one snap in the 2021 season — compared with 62 in 2014 — and that Nigeria, Canada and Australia are driving the growth.

But for Umenyiora and others with African roots who took part and will continue to take part, it's personal and about providing opportunities. The NFL isn't the only pathway for football to change a life. College football can open many more doors for kids with ability. Foreign-born FBS players more than doubled from 2014 to 2020, from 162 to 325. Roman Oben, the NFL's vice president of football development and the first Cameroon-born player drafted into the NFL, said he got emotional on the trip to Ghana.

"The school kids, the genuine passion and excitement they had, the appreciation, it takes you back," said Oben, a 12-year offensive tackle who won a Super Bowl with the Bucs. "It makes you think about where you came from."

And sometimes that's best explained with a story. Second-grade Okonkwo was surprised that day he came home from school and his parents weren't mad about his entrepreneurial efforts. A couple years later, he came home proudly showing them a 93 he got on a math test.

"A 93?" Isioma Okonkwo said to her son. "Did somebody get 100? Why weren't you the one who got 100?"

CONNECTED BY THEIR
WEST AFRICAN LINEAGE,
TITANS TEAMMATES
CHIG OKONKWO AND
SAM OKUAYINONU
DISCUSS THEIR JOURNEY
TO THE NFL IN MUSIC
CITY FOOTBALL, TRACK
2

# BY JIM WYATT TENNESSEETITANS.COM AUGUST 4, 2023

NASHVILLE – The second edition of Music City Football takes a look into the NFL journey for second-year Titans teammates Chig Okonkwo and Sam Okuayinonu, two players with African lineage.

The 11-minute feature, titled "Afrobeat", went live on Thursday night on Tennessee Titans YouTube channel.

There are more than 125 African-born or first-generation players in the NFL, including Okonkwo and Okuayinonu.

At the start of the episode, Okonkwo and Okuayinonu sit down with Director of Player Engagement Chic Ejiasi, whose parents are from Nigeria, for a dinner, and it spawns into a deeper dive into the personal lives of the two Titans.

Okonkwo, a tight end, discussed the impact his father's death had on him at a young age. Okonkwo was just 15 when his father died of a heart attack.

"In the Nigerian culture, I became the man of the house right then, at 15," Okonkwo said. "All I wanted to do was make sure my family was straight. ... When my dad died, it opened my eyes to, Man, the world is real."

Okuayinonu, a native of Liberia, lived in the country until he was 12 years old, when he escaped the country's civil war.

"Growing up in Liberia, it was great," Okuayinonu said. "My mom and my grandmom, my grandmom worked really hard to get us into a comfortable place in Liberia. (Then) in 2003, the civil work broke out in my country, and it was a really tough time. A lot of kids didn't get to see their parents again.

"Me and my mom ended up getting separated during the war, and that was a tough time for me, because my mom is my best friend. She's my everything."

Okuayononu and his mom reunited after the war. Okuayinonu returned to Liberia in 2021.

Music City Football, which will air exclusively on YouTube, will include roughly four to six stories that will air into the fall.

The premier episode, which debuted in May, featured new Titans General Manager Ran Carthon.

"We have incredible access, and we feel like with that access, there's another level to the layer we can tell," said Surf Melendez, Vice President and Executive Creative Director for the Titans. "We're trying to create a closer connection with our fans, with our team, so they see things they don't normally get to see. We want to be close with our fans."

Also in the works:

-A feature on new Titans linebacker Azeez Al-Shaair and his road to the NFL. A crew went to Tampa, Fla., to visit with Al-Shaair and his mother, showing his long journey, which included a time when he was homeless.

-A feature on Titans fan Colin Jones, a drummer in Circa Waves with a Middle Tennessee connection. Jones, who lives in London, is a big Titans fans who even named his son "Tennessee."

All the episodes will be roughly eight to 12 minutes.

"Every episode has its own story," said Michael Fertig, Producer, Video Content with the Titans. "We're trying to humanize our players, coaches, and members of the organization. We're trying to go beyond the podium, beyond what people see on a Sunday. We're trying to show these are real people with real lives, and they struggle with real things just like everybody else, but they're a part of this great organization."

Subscribe to the Tennessee Titans YouTube and never miss and episode of the Music City Football, presented by SeatGeek.

## 3 THINGS TO KNOW ABOUT OHIO STATE OL NICHOLAS PETIT-FRERE, A TENNESSEE TITANS THIRD-ROUND PICK

BY MIKE ORGAN THE TENNESSEAN APRIL 29, 2022

Ohio State offensive tackle Nicholas Petit-Frere was taken by the Tennessee Titans in the third round with the No. 69 pick of the 2022 NFL Draft on Friday.

Petit-Frere comes from Titans coach Mike Vrabel's alma mater where he got a wealth of experience in his college career.

Here's what to know about Petit-Frere:

As versatile as he is large

Ohio State's Nicholas Petit-Frere addresses media before Maryland game

Petit-Frere is huge at 6-foot-5, 316 pounds and he's also flexible with the ability to play either tackle position on the offensive line.

His wide base gives allows him to cover a lot of space when he moves laterally.

Petit-Frere's footwork is exceptional for his size and the main reason he was used at right and left tackle. He is better at right tackle, which is where he is expected to begin his NFL career.

Lofty expectations

Petit-Frere grew up in grew up in Tampa, Florida, and played football and basketball at Berkeley Preparatory School.

He quickly became a better football player than basketball and developed into one of the nation's top offensive line prospects by the time he was a senior. He was a consensus five-star recruit who also received offers from Alabama, Florida and several other Power

Five programs before choosing Ohio State.

After redshirting his freshman year at Ohio State, Petit-Frere earned the starting right tackle position heading into the 2020 season. He played in 35 games between 2018-21 and started in 20.

Petit-Frere earned All-America first-team honors in 2021 by the Football Writers Association of America and CBS Sports. He was also on the 2021 Outland Trophy Watch List.

Improvement needed

Quarterback Ryan Tannehill was sacked 47 times last season so it's easy to see why the Titans went after an offensive lineman.

The problem, however, is that Petit-Frere was a better run blocker in college than pass protector.

He'll need to work on his pass blocking to become the valuable asset the Titans hope he will become.

#### TONY POLLARD

TONY POLLARD'S
JOURNEY FROM
FAMILY'S MEMPHIS
BARBECUE JOINT TO
TENNESSEE TITANS
RUNNING BACK

# BY PAUL SKRBINA NASHVILLE TENNESSEAN SEPTEMBER 25, 2024

MEMPHIS — Tony Pollard wasn't there.

Tony Pollard is always there.

Everywhere.

Arms outstretched, the first-year Tennessee Titans running back is on a poster on the wall to the left of the menu hanging behind the counter at Pollard's Bar-B-Q. Two words are spelled out in white.

#### WELCOME HOME

There he is a few feet to the right, in the window and next to it, on posters touting his college success at Memphis.

#### CHANGE THE GAME

# PLAYER OF THE YEAR ALL-AMERICAN

Tarrance Pollard, Tony Pollard's father and the owner of Pollard's Bar-B-Q, and Terrion Pollard, Tony Pollard's brother and an employee at Pollard's Bar-B-Q, pose for a portrait at the counter in the family's restaurant in front of a poster celebrating Tony Pollard's return to Tennessee with him in his Titans uniform in Memphis, Tenn., on Friday, September 13, 2024.

There he is again, around the corner, framed and matted in black and Memphis blue, in a Commercial Appeal story with a larger-than-life headline.

#### A SPECIAL PLAYER

Add the entire wall dedicated to Tony Pollard inside the brick building with the red roof on 4560 Elvis Presley Blvd., and you get the point: Tarrance Pollard is proud of his son, who led the Titans with 82 yards and a touchdown on 16 carries during the team's season-opening loss to the Chicago Bears.

"I wish all of 'em could have been like Tony," he said.

The smell of the ribs he had started smoking was still stuck to his black T-shirt when he took a seat at a table near the front window.

"Truthful. Never got in no trouble," he continued.

'A stampede of kids trying to fight my brother'

Well, almost never.

Tony Pollard showed his moxie as a running back early — and out of necessity — all the way home from a friend's house.

He was there with his brother, Terrion. Most of the boys were much older than him.

"We were on a trampoline, jumping around and stuff," said Terrion, who helps run the family business with his father. "Tony hit some kid, busted his nose by accident."

The boy didn't take too kindly to it and went after Tony. So did a lot of the other boys.

"It was basically a stampede of kids trying to fight my brother," said Terrion, who played collegiately at Lane, an HBCU in Jackson, Tennessee. "I remember him running up the street, a line of guys chasing him. He ran back home so fast I couldn't even catch him."

Neither could anyone else.

His speed also came in handy one day in third grade after he returned home from school and thought the family's home had been robbed. Some cabinets had fallen off the wall and it looked "like chaos."

Tony panicked. Visions of the time his family's apartment was robbed danced in his head. Tarrance, who was returning home, caught a glimpse of his son "running till he got almost clean off the two acres of land."

'He told me he wanted to run'

Once upon a time, Pollard was afraid of football.

He was 4 years old playing against older boys, some twice his age. Terrion, four years Tony's senior, was one of those kids.

"He's standing out there with his little uniform as I pull up to a practice," Tarrance said of Tony. "The coach had a line of dudes running, and Tony gets the tackle. He tackled maybe two or three of those little boys."

And then?

"And then the next one came," Tarrance continued. "Man, came and laid him out.

"Them eyes were really heavy with the water, but he wouldn't let it run out."

That day, Tony Pollard told his father he wanted to quit football.

The way Tarrance remembers it, Tony didn't play again until he was 8. Terrion remembers it differently, said Tony never quit.

Either way, Tony was a lineman by then, "a tackling machine."

"But he used to nag me all the time, told me he wanted to run," Tarrance said.

Tarrance "nagged" the coach. Tony eventually ran in practice. Tony eventually ran in a game.

He's been a running back since.

Derrick Henry helped convince Tony Pollard to play for Titans

How did Tony Pollard end up playing for the Tennessee Titans?

The man he's trying to help replace, Derrick Henry, had something to do with it.

Pollard and Henry, who signed a two-year deal with the Baltimore Ravens in March after eight seasons with the Titans, work out together in Dallas. That's where Pollard used to play for the Cowboys.

"Derrick let him know it's going to be real good in Tennessee," Tarrance said. "He told Tony it was great, he loved it in Tennessee."

Playing close to home was a consideration when the 6-foot, 209-pounder pondered where to sign. That's what he did in March, for three years and \$21.75 million.

"That definitely went into my decision making," said Tony, who was picked by the Dallas Cowboys in the fourth round of the 2019 NFL Draft. "Just being close to family, having games so close to home so I can have a good home crowd coming out to support. Just coming where I was wanted."

'I was getting paid something'

Tony Pollard worked one summer at Pollard's Bar-B-Q, before his sophomore year at Memphis Melrose.

He helped ring up orders, cooked burgers and hot dogs and smoked sausage.

"I don't remember what I was getting paid," he said, pausing to try to recall. "But I was getting paid something."

Then football got in the way.

"I just got too heavily involved in football," Tony said.

'We think this is going to be his best year'

Tarrance Pollard learned how to cook barbecue from his grandfather, who worked at a packing house and helped raise him in Memphis.

He seared rabbit. He slaughtered cows. He made barbecue.

He began working at Gridley's Bar-B-Q in Memphis when he was 16. Two years later, he joined the Navy.

He began his business in a food truck in 1995. He moved to a small carryout location a year later and landed on Elvis Presley Boulevard in 2011. Four months later, the restaurant was featured on The Food Network's "Restaurant: Impossible," a show that helps renovate and reinvigorate eateries.

Tarrance feels right at home here. He thinks his son will feel right at home being so close to home with the Titans, for whom he hopes to cook barbecue the way he and Terrion once did for the Dallas Cowboys.

Tony Pollard has come full circle. The 2019 NFL Draft was held in Nashville.

"We think it's going to be his best year," Tarrance said.

#### TONY POLLARD

## WHY NEW TENNESSEE TITANS RB TONY POLLARD FEELS RIGHT AT HOME IN NASHVILLE

#### BY PAUL SKRBINA NASHVILLE TENNESSEAN JULY 31, 2024

Tennessee Titans fans leaned over the blue padded wall at Nissan Stadium and took turns screaming his name.

Tony! Tony! Tony! Tony!

A woman with a blue Titans flag. A young boy with a football. A young girl with a mini helmet. A boy with a powder blue Oilers jersey.

They all wanted the attention of new Titans running back Tony Pollard.

They got it.

Pollard obliged requests for autographs and fist bumps and selfies for more than 20 minutes Saturday after a Titans open practice, part of the team's "Back Together Weekend."

Shadowing him most of the time was his girlfriend, Kania Taylor, and their 1- and 3-year-old daughters.

Pollard, who grew up a Titans fan in Memphis, feels at home in Nashville after signing a three-year, \$21.75 million free agent contract in March. His professional career was born in Nashville, too, where the 2019 NFL Draft was held, and the Dallas Cowboys picked him in the fourth round.

"That definitely went into my decision making," he said. "Just being close to family, having games so close to home so I can have a good home crowd coming out to support. Just coming where I was wanted."

Pollard, who spent the past five seasons with the Cowboys, had just finished posing for pictures with his family in the end zone before he spoke. Tony Pollard shows off, shows out

Fans at Nissan were screaming Pollard's name earlier Saturday, too.

Quarterback Will Levis acquainted Pollard's hands with the football 40-some yards downfield and watched him run another 33 yards to the end zone, causing fans to rise to their feet in salute of the feat. Pollard had snagged the ball away from cornerback Roger McCreary's reach.

They cheered again when his lastsecond block in the backfield allowed a scrambling Levis to find a receiver downfield.

"That's a little showcase of what Tony's capable of," first-year Titans coach Brian Callahan said. "He runs routes and catches the ball like a receiver. He runs the ball as good as any running back."

Pollard was a receiver during his senior season at Melrose High School. With the Memphis Tigers, his receiving yards outdid his rushing yards 1,292 to 941. He also tied an FBS record with seven kick-return touchdowns.

"I love being able to show all of my ability on the field," he said. "I was more natural, more comfortable at running back but I was always good at open field."

Pollard was signed to try to help fill the void left by Derrick Henry. Pollard's contract makes him the 10th-highest paid running back in terms of average per year.

A little help from his friends

With Henry gone to the Baltimore Ravens, the load of the Titans' backfield has been left to the legs and hands of Pollard and Tyjae Spears.

They are similar backs who both can run and catch the ball.

Pollard, who topped the 1,000-yard mark the past two seasons and was given the franchise tag by the

Cowboys last season, is used to sharing responsibilities.

He shared a backfield with Ezekiel Elliott for four seasons, during which he accumulated 3,621 rushing yards to go with 23 touchdowns. He also caught 176 passes for 1,319 yards and five touchdowns.

He shared time in the backfield with Darrell Henderson at Memphis, where Pollard is second all-time in all-purpose yards (4,860) and Henderson third (4,790).

How he and Spears will complement each other remains to be seen.

"That's a good question," Callahan said earlier during camp. "I think Tyjae's got a little bit different routerunning ability. Tony, he's a smoother runner. They're both really explosive. Of all the groups that we have, I think those guys are the ones that are the most exciting for me."

WHY NEW TENNESSEE TITANS RUNNING BACK TONY POLLARD MADE MEMPHIS MENTAL HEALTH SUMMIT A PRIORITY

BY DAMICHAEL COLE MEMPHIS COMMERCIAL APPEAL MAY 4, 2024

Tony Pollard was on a tight schedule. The former Dallas Cowboys turned Tennessee Titans running back was making a quick stop in Memphis, and it was important for him to attend a mental health summit.

Pollard stopped by the Bend Dxnt Break Athletes Summit on Saturday afternoon at Hope Church. He was joined by keynote speaker C.L. Shepherd and notable Memphis celebrities, former Grizzlies player Tony Allen and rapper Project Pat.

The group spoke to Memphis-area high school students on Saturday. The two-day event started on Friday. Nearly 500 students across the Memphis area attended the events, coming from high schools such as Whitehaven, KIPP, Manassas, Germantown, ECS, Oakhaven, Houston and Briarcrest.

"Just being able to talk to the youth, I'm just trying to make sure they're going down the right path and got their heads on right," Pollard, a former Memphis football and Melrose standout, told The Commercial Appeal.

Shepherd, who goes around the country speaking at engagements similar to two-day summit, wanted to empathize with the students as someone who struggled with mental health as a teenager.

For Project Pat, Saturday was about continuing to show up and let his voice be heard around Memphis where he can leave an impact. Allen has increased his presence at these type of events in Memphis over the past few months.

"I love to target areas in need, because at one point, I was that person," Allen told The Commercial Appeal. "Growing up, I had a lot of issues that I thought was normal. That's what I want to do. Change the community norm."

Tony Pollard talks joining Tennessee Titans

Multiple students at Hope Church attended in Dallas Cowboys No. 20 Pollard jerseys. After Pollard signed with the Tennessee Titans, those jerseys are now throwbacks.

Pollard joined the Titans in March, putting him closer to his Memphis roots. While Pollard said he made a business decision in going from Dallas to Nashville, he called being closer to home "the icing on the cake." Playing less than three hours from Memphis impacted his decision.

"I've been enjoying it. I've been able to come home a lot more, see my family, kids get to play with their cousins and things like that," Pollard said.

Being close to home also means Pollard can keep a closer eye on the Tigers football team.

"Ever since I've been there, it's been a good program," Pollard said. "Every year, they're getting guys in the league, so they're definitely in the right direction."

## HOW TITANS ROOKIE WR EARNED THE NICKNAME 'THE PROFESSOR'

#### BY MICHAEL GALLAGHER THE NASHVILLE POST AUGUST 15, 2022

Thirteen practices into his rookie season, and Tennessee Titans receiver Kyle Philips has already earned a reputation for being deceptively difficult to cover.

But Philips' uncanny ability to seemingly always have the right answer during team meetings has also earned him a nickname from the Titans coaching staff.

"He's a bit of a know-it-all, but that's why I call him 'The Professor' because there's nothing he doesn't know," Titans wide receivers coach Rob Moore said on Monday. "His passion for the game shows up a lot. When you talk to him about it, he really does have a good mind for the game. You can make adjustments [for him] in a quick moment, and he can adjust to it."

Added Philips: "It definitely makes me feel good. But it also puts a little bit of a target on my back. He'll throw some trick questions out there to try and catch me. When he does, he doesn't let me live it down. So, it goes both ways."

From terminology to route running, Philips spends most of his free time breaking down film — of himself, of his teammates and of any receiver who happens to have a highlight reel on YouTube.

"I started [studying receivers] in middle school," Philips admitted, adding he will watch a video on YouTube and say to himself, "I want to try and add that to my game."

Although Tennessee's WR group is relatively young and inexperienced, Robert Woods notwithstanding, Philips disclosed there is plenty to learn from the group of fellow pass catchers.

The Titans have a solid mix of physical, speed and possession receivers. That eclectic mix of size, quickness, strength, route running and elusiveness is what Philips credits for helping him round out his skillset.

"I study every receiver I can," Philips said. "Just being out here, I'd say [I study] a lot of Robert Woods, Mason Kinsey and Nick Westbrook-Ikhine. I like to take an aspect of every little bit of their game — with Robert just how good he is with his hands, Nick his releases, and Mason just how explosive he is in and out of his cuts."

#### WHO IS DILLON RADUNZ AND WHY DID THE TITANS DRAFT HIM IN ROUND 2?

## BY MICHAEL HOGAN SI.COM MAY 2, 2021

The right tackle competition for the Tennessee Titans got much more interesting on day two of the NFL Draft.

A few weeks ago, coach Mike Vrabel, when asked about the position, said there was no predetermined depth chart. Those with a chance to end up on top include free agent Kendall Lamm, the recently re-signed Ty Sambrailo and David Quessenberry.

Dillon Radunz, Tennessee's second-round pick, will add some youth to the battle. While the 6-foot-6, 298-pound North Dakota State product knows he will be the least experienced player compared to the three veterans, but he also has every intention of winning the job. Because that's just who he is.

"I'm always going to want to start. I'm not going to speak it into existence that I won't be (the starter), if that for some reason happens," Radunz said. "I'm always going to be competitive. I'm always going to want teams to win. I'm always going to want my team to win, so I'll push the guys in front of me and make sure they're on their P's and Q's about that. It's going to be a competitive atmosphere."

What to know about the newest candidate to be the Titans' right tackle:

He prides himself on versatility. A few days before the NFL Draft, ESPN's Jeremy Fowler reported that Radunz's stock was rising because some people around the league believed he could play all five offensive line spots.

Radunz said he focused on making himself versatile throughout the draft process. That will be important because he primarily played left tackle in college. He will be shuffling over to the other side in the NFL, at least early on, and may also be expected to play other positions.

"I've been working on it in the offseason, doing drills and stuff with the right tackle if that is the position they want me to be at," he said. "So, I've been working on both sides of the ball, switching up my stance like that, so that is probably the biggest challenge and then making sure everything you're dotting your I's and crossing your T's when you switch over."

He has plenty of experience with NFL players and coaches. Leading up to the NFL Draft, Radunz trained with one of the best offensive tackles in recent league history, Joe Staley, the former San Francisco 49er who made six Pro Bowl appearances and made the Pro Football Hall of Fame All-2010s team. He has also worked with former NFL offensive line coach Paul Alexander.

"I flew out to California immediately after that game, went to train with Joe Staley, ex-49er, future Hall of Famer, so he was super good in mv development," Radunz said "He was a huge testament to that, so shout out to him. I did that a lot with previous NFL players. I worked out with Paul Alexander. He was a previous NFL coach."

And of course, he has played with some NFL players at NDSU, including the No. 3 overall pick in this year's draft, quarterback Trey Lance, and 2016 No. 1 overall pick, quarterback Carson Wentz.

He feels like his stock rose at Senior Bowl. Radunz played in just two games in the past several months due to COVID-19, and only one of those was for the NDSU Bison due to COVID-19. The other was at the Reese's Senior Bowl, where he was named player of the week after a strong showing throughout.

different about hitting guys," he said. "So, being able to just hit pads, being able to train with other offensive linemen, they understand the physicality of the game, so having them hold pads for you and stuff. It's been difficult, but at the same time, I think I did a good job at it. Things showed at the Senior Bowl, and we'll continue to do that through OTAs and rookie minicamp."

Titans general manager Jon Robinson agreed.

"Their season was shortened obviously. That Senior Bowl exposure was really good for him to go against some of the best of the best in college football," Robinson said. "Got a chance to spend some time down there with him, get to know him. He's about what we're about, you know, football-wise and makeup and commitment to being a good football player."

He's durable. After redshirting as a freshman, he entered the 2017 season with a much large role. However, he tore his ACL after playing 15 snaps in NDSU's season-opener the following season and went on to miss the entire season.

After that, though, he went on to start 32 consecutive games for the Bison. He enters the NFL about as healthy as could be.

"My body is super fresh," he said. "I literally have no injuries at all, no nicks and bruises. I was able to gain a lot of strength too through that because I wasn't playing in the season, so my body's in tip-top shape. It's just a matter of getting back into or I should say coasting into that football shape that I was talking about since I haven't played football, but I'd say there's a lot of positives about only playing one game."

#### CALVIN RIDLEY

# NEW TITANS WR CALVIN RIDLEY HAS A NEW TEAM AND PLENTY OF MOTIVATION

#### BY JIM WYATT TENNESSEETITANS.COM MARCH 15, 2024

NASHVILLE – Calvin Ridley has a new team, and plenty of motivation.

Ridley, who officially signed a lucrative, multi-year contract with the Titans this morning, said he's ready to go.

"This is my first day, and I'm learning what it is to be a Titan," Ridley said at a Friday morning press conference. "But it's amazing, man. This is my third team. They gave me some years here, so I am excited to show my talent and my skills and learn the city and learn the fans. Honestly, I am overwhelmed."

A first-round pick of the Falcons in the 2018 NFL Draft who jumpstarted his career last season with the Jaguars, Ridley agreed to terms with the Titans earlier in the week after drawing interest from a number of teams.

Ridley said he's looking forward to a new start.

He knows he has something to prove.

"I do listen to some of the stuff," Ridley said, "just to give me a boost to go out there and play well."

During his five-year NFL career, Ridley (6-1, 190) has totaled 4,358 yards and 36 touchdowns on 324 receptions while playing in Atlanta (2018-22) and Jacksonville (2023).

Last year for the Jaguars, Ridley recorded 76 receptions for 1,016 yards and eight touchdowns. He registered four of his 15 career 100-yard performances in 2023.

"I'm a good player," Ridley said. "I am the type of player who deserves this contract, I am going to say that. I am the type of player you want in

the building, someone who is going to work for your organization. ... (The Titans) got a player who is going to come in and work for whatever ya'll gave me. Ya'll got a player."

Selected 26th overall by the Falcons in the 2018 NFL Draft, Ridley got off to a great start in his first three NFL seasons, recording 1,374 yards and nine touchdowns on 90 catches during the best season of his NFL career in 2020 after posting 60-plus catch and 800-plus receiving yards seasons in 2018 and 2019.

After a shortened 2021 season, Ridley was acquired by the Jaguars in a trade with the Falcons while he was suspended for the 2022 season for a violation of the league's gambling policy.

Then came the 2023 season, which helped change the course of his career.

Ridley wants to change the recent fate of the Titans as well.

"I want to bring this team through the roof," Ridley said, "and do everything I can to help. From now on, I'm only going up, because my work ethic is good. I am going to put the work in to be good. I am only going up from here. I am ready to take off."

###

#### OTIS REESE IV

AFTER A YEAR OF GROWTH, LB OTIS REESE IV PLANS TO GET BIGGER STRONGER, AND BETTER IN SECOND NFL SEASON

## BY JIM WYATT TENNESSEETITANS.COM MARCH 22, 2024

NASHVILLE – When the Titans signed linebacker Otis Reese IV last May, his first priority was to make the team.

The undrafted free agent did that and more in his rookie NFL season, a year when he built confidence, and improved as a player.

"I think I learned a lot," Reese said at season's end. "Being able to play in the (seven) games I played in, special teams and the games I played on defense, getting that experience meant a lot.

"Games started slowing down for me a little bit. So, I want to take that into the offseason and build on that and just get better."

Reese, who played in college at Mississippi, started the final three games of the season in 2023 while playing in the seven games total. Reese tallied 16 tackles, including nine in a game against the Texans.

Reese spent a good chunk of the year on the team's practice squad, but injuries at the position opened the door for him to get playing time.

"I always knew I could play football at any level," Reese said. "It's just about having pride and having courage and believing in yourself, and executing at the highest level."

Reese's mission now is to build on the success, while getting bigger, and stronger.

Reese said he planned to go back home to Georgia to train during the offseason, but he's spent part of the offseason at Ascension Saint Thomas Sports Park as well. Reese, who is 6-foot-3, said he planned to put on some weight as well. Reese, who played at 222 pounds in 2023, said he hopes to be at 227 pounds in 2024. He plans to eat better, and be more consistent with his diet this offseason.

After playing at 210 pounds his final year in college, he feels like the extra size helped him.

Now, he wants to help the Titans even more moving forward.

"It's always a blessing to walk in the door in the NFL," Reese said.
"Every day I walk in here, I am grateful for the opportunity to be here. It's just a blessing to play this game. It was a roller coaster (rookie year), some ups and downs, but that comes with the game is part of the business."

#### MASON RUDOLPH

#### TITANS REBORN RUDOLPH HAS PROVEN HIS READINESS

#### BY JOHN GLENNON NASHVILLE POST MAY 30, 2024

Heading into Week 16 of the 2023 season, the Pittsburgh Steelers looked dead in the water.

They were in last place in the rugged AFC North, had made the decision to bench quarterback Mitchell Trubisky and were without the services of injured Kenny Pickett, who had started most of the season. Pittsburgh had lost three straight games and had been held under 20 points in five straight contests.

Enter current Titans quarterback Mason Rudolph, who had made all of two starts over the previous three years and was third on the Steelers' depth chart.

In a showdown game against Cincinnati — and with current Titans coach Brian Callahan watching from the opposite sideline — Rudolph produced a shocking performance. He completed 17-of-27 passes for 290 yards, two touchdowns and zero interceptions, guiding the offensively challenged Steelers to a 34-11 win.

How happy were Steelers fans with their team's Dec. 23 offensive outburst? Many sang "Rudolph the Red-Nosed Reindeer" in the home stands, serenading the team's new quarterback.

It was the start of a three-game tour de force for Rudolph, who would go on to lead the Steelers to wins over Seattle and Baltimore as well, the final victory earning Pittsburgh an unlikely playoff berth. In those final three must-win, regular-season contests, the 28-year-old Rudolph completed 53-of-71 passes (74.6 percent) for 716 yards, three touchdowns and zero interceptions, guiding the Steelers to back-to-back games with 30-plus points for the first time since October of 2020.

The Steelers lost their playoff game, 31-17, to Buffalo, but Rudolph put up solid numbers, going 22-for-39 for 229 yards, two touchdowns and an interception.

Overall, Rudolph's four-game stretch was an impressive display of staying ready and prepared, especially after playing so infrequently for the better part of four years.

"I got an opportunity to play and loved it, had a lot of fun," Rudolph said Wednesday following a Titans OTA session. "I got a lot of great relationships with the guys in Pittsburgh and we were able to clinch a playoff berth. Didn't get it done [in the playoffs], didn't play as well as we would have liked. But I was happy with the way I played, the way we played, felt like we kind of fed off each other there at the end."

Thanks to those four games, the free-agent market for Rudolph was much better in 2024 than what greeted him in 2023, when his phone wasn't exactly lighting up with offers.

The Titans — in part because of what Callahan had seen a few months earlier — signed the 6-5, 235-pound Rudolph to a one-year, \$3.6 million deal to back up starter Will Levis. Rudolph likely has a leg up on teammate Malik Willis, a third-round Titans pick in 2022, because of his experience and recent track record.

"He's been in Pittsburgh for most of the time I was in Cincinnati, so a very familiar divisional opponent," Callahan said. "Mason, when he's had a chance to play, has played pretty well, and he was never the full-time starter. But you see his record as a starter (8-4-1). He did a really nice job doing what they needed him to do when he played, and that's the name of the game if you're a backup quarterback, to be ready to play."

A third-round draft pick of the Steelers in 2018, Rudolph was attracted to the Titans in a sign of mutual respect for Callahan, knowing the Titans' first-year leader worked with quarterbacks like Peyton Manning, Matt Stafford and Joe Burrow in the past.

"I think the pieces they already had in place [was an attraction], and coach Callahan, I've got a lot of respect for him [from] the division," Rudolph said. "Being an offensive teacher, an offensive mind, [and he] spent some time obviously with Peyton back in Denver, with Matt Stafford, did a good job with the Bengals offense."

Just how much Rudolph plays this season remains to be seen.

The Titans would love to see Levis play all 17 games, but the injury rate of quarterbacks in the NFL makes that seem unlikely.

Ankle injuries kept previous Titans starter Ryan Tannehill out of multiple games in 2022 and 2023, ultimately costing him his job. An ankle injury also sidelined Levis for almost all of the Titans' final three games last season.

No one can predict if or when Levis might suffer an injury. But should the circumstances dictate, Callahan will expect the next man up to do more than simply hand off the football.

"When your moment comes, [you have] to perform well enough to help your team win, and [if] you play for four or five or six games, you're expected to go out and play well enough to win those," Callahan said. "I think he's proven that over his career when he's had opportunities and he's played well. He's big, he's strong, he throws the ball well, he's accurate, and he's got the playing experience to back it up."

We know this much about Rudolph, based on his effectiveness after a long wait last season: The man won't be caught unprepared.

"I did all the things that a back-up quarterback can do to kind of maximize your readiness," Rudolph said. "Felt like I had good training camps each year [in Pittsburgh], and didn't get an opportunity until I did. You can't really predict when it will come, but you can be ready and I felt like I was.

"That's how I prepare. I'm always going to be ready."

# JEFFERY SIMMONS AIMS TO BE THE LEADER THAT UNFAMILIAR TENNESSEE TITANS NEED | ESTES

## BY GENTRY ESTES NASHVILLE TENNESSEAN AUGUST 22, 2024

The Tennessee Titans were about to practice. Their highest-paid player was on a knee.

Jeffery Simmons had taken a few steps out of the facility, and then he suddenly dropped.

Praying. For teammates. For himself. For health. For protection on the field. After a few seconds, he jumped up, patted his chest, pointed up, and jogged into another day of leading a rebuilt NFL franchise into its unfamiliar future. In 2024, there are new concerns, new schemes, new coaches and a whole bunch of new players.

Not much new about the chieftain of the Titans' locker room, though. Or his prayers. Simmons has always done that, he said, and he always will.

"A lot of people don't know," he said, "every morning, no matter if I'm headed to football practice or home on an off day, I wake up and listen to gospel. That kind of eases me into my day. That's me starting my morning off and thanking the man above for giving me the opportunity to do what I do."

That other side of Simmons – the reflective, spiritual one – indeed is seldom noticed amid the carnage of his profession. As a defensive lineman, Simmons is paid to take what's orderly on the other side and tear it apart with brutal force. Simmons is good at it, too. One of the best.

"He's never going to take it easy," said rookie left tackle JC Latham, who just got to Tennessee and has already concluded that he's practicing against "the best interior defensive player in the league."

Simmons plays with ferocity and emotion that isn't always easy to contain. For years, he's scrapped in practices. He, too, has been known to take criticism personally. Earlier this preseason, Simmons confronted local radio host Buck Reising near the sideline after practice. Not the first time Simmons had quarreled with a reporter's social media takes. But in this case, everyone noticed. That radio host was on the air.

While Simmons later took accountability and walked back his actions publicly, it was a terrible look and a bad example – for a reason more important in 2024 than ever before:

This is Simmons' team. He's held to a higher standard.

Whereas the Titans of recent years also leaned on a group of veteran stalwarts like Derrick Henry, Ryan Tannehill and Kevin Byard for leadership, the only one of the bunch left is Simmons.

Other players' voices may stand out, but they'd seem a tad young (quarterback Will Levis) or new (receivers Calvin Ridley and Tyler Boyd among others) or reserved (edge rusher Harold Landry) to equal Simmons' personality as a firebrand – and his reputation as an elite player – to galvanize a locker room of relative strangers.

Seldom, if ever, has a defensive lineman been as important a presence as Simmons for this year's Titans.

"You feel Jeff is not only the leader of the D-line group and the defense, but the whole team," general manager Ran Carthon told reporters prior to training camp. "And you feel it, and you see it."

What does that look like?

It's rookie defensive lineman T'Vondre Sweat stressing how Simmons, who's basically serving as a mentor for the second-round pick, is "a great guy" more so than just "an amazing football player." "That's what people don't see," Sweat said. "Off the field, he's a great person. That's what I wanted to come into (in the NFL), and I did. I can't be more thankful to have a vet like Jeff, man.

"Really."

It's Simmons going up to Levis and telling him, as he did recently, "I think we should try to do something as a team." Simmons had been pondering it for a while, going back to something he said Von Miller told him about tighter teams being more willing to play for one another.

Position groups had hung out previously, but the Titans previously hadn't done "much of the team bonding outside of the building," Simmons said.

So they went to Topgolf, and they had a blast.

"A great number of guys showed up," Simmons said. "It's just something we can do outside of the building. We're around each other all day, and in the building it's football, football, football. But the more you know your teammates when it's not just about the game of football, that'll help us be a better team on the field."

New Titans coach Brian Callahan plans to have players vote for captains once the active roster in finalized. Once those captains are named, they'll have C's on their jerseys, continuing a custom Callahan has been a part of in previous coaching stops.

Callahan also plans to have a group of Titans that he'll meet with regularly for feedback.

"The best teams I've ever been around are player led," Callahan said. "You have strong player leadership, it generally correlates to the type of team you're looking for. That's something that I think a lot about."

Good news, coach.

Your best player appears to be thinking about it, too.

## NFL STAR JEFFERY SIMMONS COMES HOME TO MACON FOR SECOND ANNUAL COMMUNITY FUN DAY

#### BY BENJAMIN ROSENBURG COMMERCIAL DISPATCH JULY 9, 2024

MACON — When Jeffery Simmons was growing up in Noxubee County, the youth football infrastructure was not exactly robust, despite a strong pipeline of players making it to the top levels of college football and even the NFL.

Now that Simmons has become arguably the most decorated player to ever come out of Noxubee County High, the Tennessee Titans' star defensive tackle has dedicated much of his time off the field to giving back to his hometown.

He was back home in Macon on Saturday for the second annual Jeffery Simmons Community Fun Day — featuring food, games, live music and fireworks — and he also spent time with the players in the Noxubee Titans youth football program he founded earlier this year. More than 120 boys and girls aged 5-12 are part of the Noxubee Titans, according to Simmons' business manager, Freddie Poindexter.

"At the end of the day, we have to be there for the kids," Simmons said. "This is about the kids and whatever we can do for the kids, promoting good behavior and whatever it may be to stay in school. When you've been through it, you've been there before, you don't want to go back. I don't want these kids to experience what I went through as a kid."

Simmons played for the Macon Broncos youth program before becoming a dominant force on the football field in high school, helping the Tigers win three MHSAA state championships. The top prospect in his class in Mississippi, Simmons had offers from Alabama, Ole Miss and plenty of other top programs, but he chose to remain close to home and play at Mississippi State.

In three years with the Bulldogs, Simmons racked up 32.5 tackles for loss. Even after tearing his ACL while training for the 2019 NFL Draft, Simmons was selected 19th overall by Tennessee, returning to the field midway through his rookie season. He became a true star in 2021, finishing with 8.5 sacks and making his first of back-to-back Pro Bowls.

Following his second Pro Bowl in 2022, Simmons signed a four-year contract extension with the Titans worth \$94 million, and he has spent a good chunk of that money helping kids back in Macon. The practice facility at Noxubee County High has beared Simmons' name since 2020 and was officially dedicated as the Jeffery B. Simmons Field House in 2022 after Simmons presented the program with all new equipment.

"I do it because I care about my community," Simmons said. "I just want to push something positive to our community. At the end of the day, that's what it's about, just giving back. I enjoy doing this and we want everyone to have a good time. You get on social media, you see things you don't want to see, but hopefully today, we just bring everybody together for one big fun day for the kids and for the community."

Tyre Phillips, J.T. Gray and Willie Gay, all former MSU players currently in the NFL, were also in attendance Saturday to support Simmons and the Noxubee Titans. The high school team has remained a powerhouse since Simmons graduated, winning another state title in 2017 and appearing in the championship game each of the last two years.

The Tigers are now led by rising senior quarterback KaMario Taylor, a Mississippi State commit and the No. 6 player in the state for his class, according to the 247Sports Composite rankings.

"(Simmons) definitely inspired me," Taylor said. "When he signed that big contract, it inspired a whole bunch of kids to keep playing football, keep grinding, because he's been through the same things we've been through. It means a lot because we know he doesn't have to do this. He takes his time to give back to this small town, and we're thankful for it."

Simmons also started the Give Em A Reason Foundation to "inspire youth and youth empowerment through sport, by way of self-esteem building and opportunity creation" in 2023. He was rewarded for his philanthropy as the Titans' nominee last year for the Walter Payton NFL Man of the Year Award, which recognizes an NFL player for excellence on and off the field.

"The award's cool and all, (but) I don't do it for the publicity. I don't do it for the awards," Simmons said. "Being a nominee for the Walter Payton Man of the Year, it's a dream come true, but the real dream come true (would be) winning it. That just shows how much I care about my community. I don't do it for publicity; I do it because I care."

WHY TENNESSEE TITANS STAR JEFFERY SIMMONS IS SENDING 'SECOND DAD' TO SUPER BOWL | ESTES

## BY GENTRY ESTES NASHVILLE TENNESSEAN FEBRUARY 4, 2024

High school football coach Tyrone Shorter long believed his first Super Bowl would be to see former pupil and current NFL star defensive lineman Jeffery Simmons.

In a way, Shorter was correct.

While Simmons' Tennessee Titans won't be playing in Sunday's Super Bowl, it's because of Simmons that Shorter and his wife are planning to be in Las Vegas to witness the game.

As the Titans' nominee this season for the Walter Payton NFL Man of the Year Award, Simmons had two Super Bowl trips — tickets, flights, hotel accommodations — to give out.

"They were the first people that came to mind," Simmons said, "because he has done so much for me, just mentally or off the field. . . . He's not just my high school coach. I look at him as a second dad."

Simmons surprised Shorter in person, telling him he had a Christmas present for him.

Shorter and his wife are to fly out Friday and back on Monday, enjoying a weekend that'll include time spent with Simmons, his former player at Noxubee County High School in Mississippi.

"It's just the guy he is," said Shorter, now the coach at nearby Louisville High School. "To me, I'm just glad that I had an influence on his life and helped mold him to be the man that he is today. He could have given those tickets to anybody, but he decided to give them to me and my wife. It just makes me feel good. That's the reason why I do what I do, coaching high school football."

The Payton Award is one of the most prestigious in the NFL because it recognizes outstanding service and impact away from the field in addition to strong play on it.

The reasons for Simmons' inclusion, according to the Titans, are his community efforts for families and children both in Nashville and back in Mississippi.

Among the highlights: In November, Simmons handed out more than 500 turkeys to families for Thanksgiving. In July, he held a full week of events in his hometown of Macon, Mississippi, hosting a football camp and community fun day while giving gift cards to local athletes for a shopping spree.

"Some of the things that he's doing now (in giving back)," Shorter said, "we talked about that stuff when he was in high school. . . . It makes me so proud of the man that he's become."

Simmons referred to Shorter as "Coach Dad," an indication of a relationship that's far deeper than most high school coaches and players have. It goes back to when Simmons was a fifth grader, hanging around the football fields. Shorter put him to work as a water boy then.

Louisville head coach Tyrone Shorter signals for a time out at the MHSAA Class 4A State Football Championship on Saturday, December 5, 2020, at Mississippi Veterans Memorial Stadium in Jackson, Miss.

Years later, when Simmons entered high school, he was determined to play quarterback. That wasn't going to happen. "You're going to be a dlineman," Shorter told him.

"He looked at me like, 'Huh? I ain't going to play football then if I can't play quarterback,' " Shorter recalled with a laugh.

Shorter wasn't about to let him quit playing football, either, telling him as far back as ninth grade that he had the potential to make it to the NFL.

"I think (the tight relationship) is because he looked up to me as a father," Shorter said. "He called me Coach Dad, because he didn't grow up with his father. He didn't have that male figure in his life. . . . I was there for him, whatever advice, whatever he needed, we made sure that he had it."

At the Super Bowl, Shorter says he'll be rooting for the Kansas City Chiefs, because he coached against defensive lineman Chris Jones and linebacker Willie Gay — both attended Mississippi State, like Simmons — during their high school careers.

For Simmons, too, it'll be a nice moment. He was thrilled to get the chance to treat someone who he says taught him how to be a man and told him: "Use football. Don't let it use you."

"He always held me accountable," Simmons said. "I was grateful to have him in my life, so it's like a small token of appreciation to him and his wife to get to go to the Super Bowl."

#### TITANS DL JEFFERY SIMMONS NAMED WEEK 12 NFLPA COMMUNITY MVP

#### BY JIM WYATT TENNESSEETITANS.COM NOVEMBER 24, 2023

NASHVILLE – Titans defensive lineman Jeffery Simmons has been named the Week 12 NFLPA Community MVP after providing turkeys to more than 500 Nashville families for the Thanksgiving holiday.

"The Bible says in Luke 12:48 that 'To whom much is given, much will be required.' Growing up in Noxubee County, Mississippi, I watched my mother make countless sacrifices for me and my four siblings, especially during the holidays," Simmons said in a release provided by NFLPA. "Knowing that God has put me in a position to be a blessing to others means the world to me, and I realize there is still so much work for me to do in the community. I want to sincerely thank everyone for helping with the Give Em A Reason Foundation Turkey Distribution."

Coach Mike Vrabel gave Simmons permission to leave Tuesday's walkthrough early so he could attend an event for his Give Em A Reason Foundation, and cars lined up outside of Nissan Stadium for the drive-thru turkey delivery.

Simmons partnered with Kroger to help feed families for the holidays.

"Being able to give back to the community means so much to me," Simmons said earlier this week. "This is a time of giving, and being in the position I am today ... I always think about how I am thankful to play the game of football. I'm thankful to be able to give back to the community. I think, around this time, maybe someone didn't have the money, or whatever it might be, to buy a turkey? I think about those things."

Following the event, Second Harvest Food Bank of Middle Tennessee, FrankTown Open Hearts, and other local nonprofit organizations were able to use and distribute the remaining turkeys to additional recipients who were unable to attend.

"Just the excitement on their faces," Simmons said. "All the 'thank yous', the 'thank you for what you do for the community.' That's what it is all about. I don't look for the publicity on the outside, I do it because that is my heart. I do it for my community. ... It meant a lot to be out there."

In honor of Simmons being named this week's Community MVP, the NFLPA is making a \$10,000 contribution to his foundation or charity of choice. In turn, Simmons will take part in a virtual or inperson visit to a school or children's hospital. Along with the other 2023-24 Community MVPs, he will also become eligible for this year's Alan Page Community Award, which is the highest honor that the NFLPA can bestow upon a player.

Now in its 10th season, the Community MVP campaign is part of the NFLPA's continued efforts to support the year-round, civic outreach and engagement of its player members. Please visit the NFLPA Community MVP website to learn more about the program.

2023-24 NFLPA Community MVP winners:

Week 1: Alexander Mattison, Minnesota Vikings

Week 2: Bijan Robinson, Atlanta Falcons

Week 3: Justin Hardee, New York Jets

Week 4. Frank Ragnow, Detroit Lions

Week 5: Arik Armstead, San Francisco 49ers

Week 6: Emmanuel Ogbah, Miami Dolphins

Week 7: Calais Campbell, Atlanta Falcons

Week 8: Cam Heyward, Pittsburgh Steelers

Week 9: Kayvon Thibodeaux, New York Giants

Week 10: Saquon Barkley, New York Giants

Week 11: Jalen Pitre, Houston Texans

Week 12: Jeffery Simmons, Tennessee Titans

Coach Mike Vrabel gave Simmons permission to leave Tuesday's walkthrough early so he could attend an event for his Give Em A Reason Foundation.

Cars lined up outside of Nissan Stadium for the drive-thru event.

Simmons partnered with Kroger to help feed families for the holidays.

"Being able to give back to the community means so much to me," Simmons said earlier this week. "This is a time of giving, and being in the position I am today ... I always think about how I am thankful to play the game of football. I'm thankful to be able to give back to the community. I think, around this time, maybe someone didn't have the money, or whatever it might be, to buy a turkey? I think about those things."

Following the event, Second Harvest Food Bank of Middle Tennessee, FrankTown Open Hearts, and other local nonprofit organizations were able to use and distribute the remaining turkeys to additional recipients who were unable to attend.

"Just the excitement on their faces," Simmons said. "All the 'thank yous', the 'thank you for what you do for the community.' That's what it is all about. I don't look for the publicity on the outside, I do it because that is my heart. I do it for my community. ... It meant a lot to be out there."

In honor of Simmons being named this week's Community MVP, the NFLPA is making a \$10,000 contribution to his foundation or charity of choice. In turn, Simmons will take part in a virtual or inperson visit to a school or children's hospital. Along with the other 2023-24 Community MVPs, he will also become eligible for this year's Alan Page Community Award, which is the highest honor that the NFLPA can bestow upon a player.

Now in its 10th season, the Community MVP campaign is part of the NFLPA's continued efforts to support the year-round, civic outreach and engagement of its player members. Please visit the NFLPA Community MVP website to learn more about the program.

2023-24 NFLPA Community MVP winners:

Week 1: Alexander Mattison, Minnesota Vikings

Week 2: Bijan Robinson, Atlanta Falcons

Week 3: Justin Hardee, New York Jets

Week 4. Frank Ragnow, Detroit Lions

Week 5: Arik Armstead, San Francisco 49ers

Week 6: Emmanuel Ogbah, Miami Dolphins

Week 7: Calais Campbell, Atlanta Falcons

Week 8: Cam Heyward, Pittsburgh Steelers

Week 9: Kayvon Thibodeaux, New York Giants

Week 10: Saquon Barkley, New York Giants

Week 11: Jalen Pitre, Houston Texans

Week 12: Jeffery Simmons, Tennessee Titans

# HOW TITANS' SIMMONS SAW FOOTBALL AS LIFE-CHANGING OPPORTUNITY

#### BY TURRON DAVENPORT ESPN.COM OCTOBER 18, 2023

NASHVILLE, Tenn. -- The bye week couldn't have come at a better time for the Tennessee Titans.

A frustrating 24-16 loss to the Baltimore Ravens pushed the Titans (2-4) to the bottom of the division, causing team captain Jeffery Simmons to suggest his teammates do some soul-searching.

"We need to figure out the guys that want to be out there," the defensive tackle said. "We need to reevaluate our team and figure out who wants to play football for the Titans."

The pain shows on Simmons' face after every loss.

It's from the competitive spirit he developed from going against his older brother, Dylan Bradley, whose NFL aspirations were cut short due to injuries. They competed in everything from tackling drills to video games and more.

"He used to be so competitive," Simmons said. "I used to be mad at him. We used to fight each other every time he beat me."

During position meetings, Titans defensive line coach Terrell Williams pulls up clips of Simmons hustling to the football even when the play isn't near him as an example of how he wants the other players to compete.

"There's nothing better than showing guys that are at [Simmons'] status and still play hard," Williams said. "Not every Pro Bowler is running to the ball the way he is. If Jeff Simmons can run to the ball, the rest of the guys better get going, too."

Simmons and Bradley are only two years apart, so Simmons had to wait his turn to start playing when he was watching his big brother play at 5. The two used to practice tackling by putting their pads on so they could hit each other and by hitting a tree in their backyard.

"Tough" is how Simmons described it.

Bradley said he knew his little brother was built different when he had tightrope ankle surgery during his senior year in high school. The procedure normally has a four-tosix-week recovery time, but Simmons came back to play two weeks later.

As the oldest of five siblings (three sisters and Simmons), Bradley had to be "the man of the house." He quickly saw football as a way that he could make things better.

"Football gave me the opportunity to change my life and my family's life," Bradley said. "So, I had to put all my energy into football."

Simmons took on the same belief from a young age. Growing up they always talked about being able to make things better for the family.

That's why Simmons was emotional during his press conference after he signed a four-year, \$94 million contract extension, making Simmons the second-highest paid defensive tackle in the NFL --behind only the Los Angeles Rams' Aaron Donald. Simmons came a long way from when he had to share the bed with his brother.

"Every day I wake up and think about those hard times and how my mother didn't feel like it," Simmons said as he fought through tears. "Sometimes, I'll be like Tm hurt and think about my mom. My family, that's my motivation."

Their uncle, Jason Hatcher, played defensive line for the Dallas

Cowboys. Having played the same position, Simmons and Bradley wanted to follow in their uncle's footsteps.

Simmons remembers going to his uncle's house in Dallas and seeing the things that football provided.

"It was like me being around that made me love the game more because I know my uncle also came from a small town [in Louisiana]," Simmons said. "That motivated me, just knowing that I could do the same thing."

Meeting his uncle's teammate, Hall of Famer Demarcus Ware, was a huge moment for Bradley to push for the NFL.

Simmons was a freshman on the football team at Noxubee County High School in Mississippi when Bradley was starring on the team as a senior.

Ole Miss and Mississippi State recruited Bradley in high school, but he chose to play at Southern Miss from 2013 to 2016.

Bradley signed with the Minnesota Vikings as an undrafted free agent in 2017, but he was waived during the final roster cuts and re-signed to the practice squad. He had a good chance to make the roster in 2018, but an ankle and knee injury ended his dreams.

As for Simmons, he would also become a standout for Noxubee County before suiting up for Mississippi State, where he'd go on to be an All-American from 2016 to 2018.

Although it wasn't career-ending, Simmons had a devastating injury in February 2019 before the scouting combine. He thought he just hyperextended his knee, but Hatcher, who served as a pre-draft mentor, had to break the news he got from Simmons' trainer, Tony Villani of XPE Sports, that the injury was actually a torn ACL, according to Simmons.

Simmons told ESPN he called Bradley in tears and told him he considered going back to Mississippi State. Before the injury, Simmons was projected to be a top-10 pick.

But Bradley promised things would work out.

"You're the best defensive tackle in the draft," Bradley said. "You'll get picked in the first round."

The injury gave the brothers the opportunity to lean on one another as the draft approached and spend some time together.

Simmons almost joined the Vikings like his brother, as Minnesota considered taking him at No. 18. but they took center Garrett Bradbury instead.

The Titans gave Simmons the call of his life when they were on the clock at No. 19. The two brothers, who were wearing matching outfits, embraced as soon as Simmons got off the phone. They were on their way to Nashville.

Bradley worked for a framing company when he first got to the city. He got into training when the COVID-19 pandemic hit in 2020, first by helping his sister lose a significant amount of weight through workouts they did in Simmons' garage.

Bradley got the certification to be a trainer soon after that, which led to an offer to work at a sports training facility called D1 that opened in Spring Hill, Tennessee -- where he is now the head strength and conditioning coach.

Simmons approached Bradley last winter about being his trainer after he decided to stay in Nashville to train during the offseason. Bradley was honored to train his younger brother along with former Titans' and current Buffalo Bills defensive lineman DaQuan Jones.

"I could tell training is his passion," Simmons said. "This past offseason, I'm like, 'I'm going to give you a chance.' He did a hell of a job with that, helped me get stronger as well."

He was coming off a season where he had to push through an ankle injury for most of it. Simmons told ESPN he had to get shots in the ankle over the last eight weeks just to be able to play.

The emotions came spilling out after a loss to the Jacksonville Jaguars in Week 18, which made the Titans miss the playoffs, when Simmons was asked about playing through his injuries.

That loss also marked the first time that Simmons would miss the playoffs.

"As his older brother, I was like, 'Don't let them see you cry,'" Bradley said. "But that's him allowing himself to be vulnerable and showing his passion. If everyone on a given team had that much passion about football that team wouldn't lose."

With Simmons' passion comes belief. In himself and his team, and though the Titans haven't gotten off to the start they would have wanted, Simmons believes things can turn around.

"We have a long season ahead," Simmons said. "We have a bye week, and hopefully guys get healthy, hit that reset button and come back ready to roll."

Their next shot to start to turn the season around comes Week 8 when they host the Atlanta Falcons on Oct. 29 (1 p.m. ET, CBS).

#### KEY TO CITY PRESENTED JEFFERY SIMMONS DURING FUN DAY

#### BY GRANT MCLAUGHLIN DISPATCH JULY 5, 2023

MACON – When Macon resident William Mitchell was looking for something to do with his daughter, Rachel, this weekend, he wasn't sure what would shake out.

After hearing that Tennessee Titan Defensive End and former Noxubee County High School football player Jeffery Simmons was hosting a community fun day, he knew just what to do.

"I watched (Simmons) play all four years of high school football," Mitchell said. "We were just at home and I really wanted to bring her out to this, and because she loves water games."

Mitchell was one of around 3,000 people who signed up to attend the Jeffery Simmons Fun Day event at the Noxubee County Sportsplex, featuring local food vendors, music and games for children, as well as a firework show that evening, Simmons said.

Simmons told The Dispatch he wanted to come home and host an event to pay homage to his hometown of Macon and bring people out for the Fourth of July holiday.

"(Events like this) motivate me," Simmons said. "This is where I started from. I am going to help people from all over, but right here in Noxubee County is what made me. I wanted to bring something back to where I came from."

Mayor of Macon, Buz McGuire, said the city provided fireworks for the event, and also presented Simmons a key to the city for his philanthropic efforts in Noxubee County.

"For me, the most important thing is he's willing to give back to his community," McGuire said. "I know he's done some work at (Noxubee County High School), and now he's putting on this day. I'm sure there'll be other things in the future too."

In 2021, Simmons provided free meals to Macon Electric workers and 4-County Electric Power Association linemen for their work following a severe winter storm, and funded a \$50,000 renovation project for NCHS to revitalize its field house and weight room in 2022.

Simmons also donated \$75,000 to the Starkville Parks and Recreation Department that same year to build a turf field at the Starkville Sportsplex.

Simmons said he plans to continue making trips back home to work with local high school students and put on more events, but could not comment on the nature of those future endeavors.

"Everything is not set in stone," he said. "I don't want to speak on anything just yet right now. But we want to grow this city. We don't have a lot here. So, I think that's where it starts."

Another attendee, Johnathan Morris, said he brought his whole family out to the event to support Simmons, but also to see the firework show and enjoy the holiday as a family.

"I'm a big fan of Tennessee Titan Jeffery Simmons, and we came out to support (him)," Morris said. "But it's also pretty nice because it has a lot of stuff for the kids."

FOUR YEARS LATER, TITANS DT JEFFERY SIMMONS STILL BUOYED BY CONTROLLING OWNER AMY ADAMS STRUNK'S TRUST IN HIM

#### BY JIM WYATT TITANS ONLINE APRIL 14, 2023

NASHVILLE – Four years ago, after being selected by the Titans in the first round of the 2019 NFL Draft, an emotional Jeffery Simmons vowed to reward controlling owner Amy Adams Strunk for having faith in him.

Simmons, sitting two seats down from Strunk at his introductory press conference, tucked his head and shed tears when Strunk spoke about her trust in him while welcoming him into the organization.

Simmons, who was recovering from an ACL injury at the time, had faced questions following an off-field incident he was involved in back in high school. The well-publicized incident resulted in heavy scrutiny over the pick, but Strunk spoke about second chances, and her faith in Simmons.

"Coming from a woman," Simmons, fighting back tears, said of Strunk at the time. "I'll tell her in front of you guys that she can trust me. I won't let her down."

Strunk was involved in the process that led to the Titans selecting Simmons.

"We are getting a great football player, that goes without saying, but we are getting a great man," Strunk said in April of 2019. "We are a nation that gives second chances, and this young man, Jeffery Simmons, he deserved that second chance."

On Wednesday, the Titans officially awarded Simmons with a second contract.

The big defensive lineman signed his long-term contract extension before another emotional press conference when he once again thanked Strunk for believing in him.

Simmons said he exchanged texts with Strunk after the two sides agreed to terms.

"From day one I told Miss Amy that I would never let her down," Simmons said. "I texted Miss Amy after we came to an agreement, and I told her how much I appreciated her trusting in me from day one. What she sent back to me, she told me: 'You promised me that you would never let me down and you haven't.' And that right there, it hit something inside.

"To have a female owner, a lady owner, in the NFL to trust in you so much, from the adversity I went through on my journey to get here, it means so much to me. Miss Amy, I appreciate you so much."

Simmons has held up his end of the bargain since the Titans selected him with the 19th overall pick on the 2019 NFL Draft out of Mississippi State.

Simmons has been named to two Pro Bowls in four years, and since joining the Titans he ranks second on the team with 21 sacks, trailing only outside linebacker Harold Landry III (26.5). His career totals also include 196 tackles, 19 passes defensed, two forced fumbles and three fumble recoveries.

After missing the first six games of his rookie season due to a pre-draft injury, Simmons played in 56 of the team's last 60 games (54 starts). He was a team captain in each of the last two campaigns.

Simmons said he's grown on and off the field over the past four years.

"I know for a fact I have grown," Simmons said. "If you don't grow, especially as a player in this league. From year one, I am going into year five now, I don't think I'd be standing at this podium right now.

"As a man, I try to be better than I was. .... That's been my motto forever: Be better than I was yesterday, on the field and off the field. Of course, I feel like I have grown as a man, and as a player."

#### ON HIS BIG DAY, TITANS DT JEFFERY SIMMONS IS SMILING THROUGH THE TEARS

## BY JIM WYATT TITANS ONLINE APRIL 13, 2023

NASHVILLE – Jeffery Simmons had a lot of things on his mind when he stepped up to the podium on Wednesday.

Among his thoughts: "I'm going to try not to cry today."

Then the big defensive lineman looked at his mother, and the tears started streaming down his cheeks. At one point he paused for 12 seconds before gathering himself.

"My mom, single parent," Simmons said. "Just to see the journey we have been on as a family. It's crazy," Simmons said. "I think, man, from house to house, apartment to apartment. Sharing a bed with my brother. Now, we're good. ... It's generational wealth, as we call it. It's who I do it for. Every day I wake up, I think about those hard times where I know my mom didn't feel like it. Sometimes I am hurting, but I think about my mom, having raised five kids on her own. For me to say, I don't want to do this. That's my motivation, my family."

Titans General Manager Ran Carthon, Coach Mike Vrabel and a big group of family members were on hand at Ascension Saint Thomas Sports Park on Wednesday for a press conference celebrating the long-term contract extension Simmons signed earlier in the day.

At the conclusion of the press conference, Simmons talked more about his mother, Brenda Bradley, and his upbringing.

Simmons said his mission since first stepping on the football field as a five-year-old – when he used to put on his shoulder pads and hit a big pear tree in the backyard – has always been to make his family proud.

And give them a better life.

"I didn't want to make too much eye contact with my mom today because I knew she'd be there crying, and then I'd cry, too," Simmons said with a smile. "But to think about that upbringing, and all the adversity we've been through. ... I know she is proud of me."

Simmons said the family moved six or seven times when he was younger, including a move from Louisiana to Mississippi.

At most places, Simmons shared room with brother, and his two sisters also shared room. Simmons said his mom adopted his uncle's daughter, a cousin, who he also calls a sister.

With a household of five kids, Brenda Bradley had to work all kinds of jobs, from working at a convenience store to working at a prison. She did everything she could to make ends meet, Simmons said.

"But she never missed a birthday," Simmons said.

Simmons said he pulled weeds as a kid to make extra money, to keep her from having to pay for his football uniforms.

Not too long after signing his first NFL contract with the Titans in 2019, Simmons bought his mom a house in Spring Hill, Tennessee, so she could be close.

Now, after signing a mammoth deal with the Titans, the two-time Pro Bowler knows his family will be taken care of for years and years and years to come.

He's also now finally ready to reward himself – he plans to buy a new home, perhaps with a pool.

"I never picture myself wearing another color than two-tone blue, other than a gold jacket," Simmons said. "This is a great day. I hope I retire here, and I hope I can make this franchise happy."

IT'S BIGGER THAN FOOTBALL': TITANS' JEFFERY SIMMONS SPENDS WEEK GIVING BACK IN MISSISSIPPI

BY STEFAN KRAJISNIK THE TENNESSEEAN -MISSISSIPPI CLARION LEDGER JULY 9, 2022

STARKVILLE – Before he was an All-Pro and All-SEC defensive tackle, Tennessee Titans star Jeffery Simmons was a manager for his high school football team.

Simmons was in middle school but served as a varsity football manager when he walked through the weight room at Noxubee County High School and saw the rusty weights and bent bars.

It's a sight that stuck with him, particularly as he saw opponents such as West Point with better equipment to help build a "winning culture."

So Simmons made a promise. He wasn't a 6-foot-4, 300-pound menace yet, but his potential had always been apparent as a five-star prospect. Once he made it to the NFL, Simmons said, he'd ensure future Noxubee County athletes had access to better equipment.

The former Mississippi State standout fulfilled the promise Thursday as he stood outside newly named and renovated Jeffery B. Simmons Field House. The only thing more eye-popping than the shiny oversized scissors used in the ribbon cutting was his neon yellow shorts suit.

"I cannot really show my appreciation for Noxubee County enough," Simmons said.

Simmons' time in high school wasn't always as successful as his football career. As a senior in 2016, he was found guilty of malicious mischief and pleaded no contest to a simple assault charge. It came after he was helping break up a fight

between his sister and another woman. Simmons was shown on video striking the woman before walking away.

Simmons said the donations and work he does for his high school are not an attempt to cover up for what happened.

"I moved on from all that," Simmons said. "I don't even talk about it anymore. I don't live in the past. My thing is, what I'm doing now is to make sure my name, my brand — the Jeffery Simmons brand — will leave a legacy not just for me but for my kids and their future.

"That's my biggest thing. I have nephews, nieces. What can I do to make sure they're good in their future and make sure they don't have to live off that – live off something that happened 20 years ago, 30 years ago."

NCHS athletics director Karen Dixon — who has known Simmons since he was in her fourth-grade class — says once the school was informed of Simmons' plan with the weight room, it was their idea to name the field house after him.

The unveiling in Macon, Mississippi, was only the start of an eventful week back home for Simmons. He made the short trek Friday to Starkville, where he signed a \$75,000 check for Starkville Parks and Recreation toward a new turf field at the Starkville Sportsplex.

The field was also named in his honor and was used through the weekend for his third annual youth camp.

"It's bigger than football," Simmons said Saturday. "It's not all about just these young kids seeing us play on Thursdays, Monday nights and Sundays. These kids matter. The town of Starkville matters."

Tennessee Titans defensive lineman Jeffery Simmons reacts after a play in the first half against the Cincinnati Bengals at Nissan Stadium.

Simmons was joined at his camp by NFL players Elgton Jenkins, Tyre Phillips, J.T. Gray and Gerri Green, among others. The group remains tight-knit as their careers have shifted away from Mississippi, and Simmons says there is never hesitation when they ask each other to help with events such as youth camps.

Mississippi State quarterback Will Rogers also received an invitation from Simmons. He remembers the angst of being a kid at a youth camp with successful football players around. Now he notes the commitment that comes with being on the adult side.

"They're pros, for sure," Rogers said. "The way they conduct themselves — not only on the field but also coming back and doing things like this for the community. Helping people that don't have as much ... It's humbling to see and definitely something I'm going to learn from."

#### PETER SKORONSKI

DESPITE CHANGES
AROUND HIM TITANS
GUARD PETER
SKORONSKI MORE
CONFIDENT AND
COMFORTABLE HEADING
INTO SECOND NFL
SEASON

#### BY JIM WYATT TENNESSEETITANS.COM MAY 22, 2024

NASHVILLE – When Peter Skoronski looks back at his rookie season, he realizes the strides he's already made.

"This time last year, I felt like I was all over the place," Skoronski said after Tuesday's OTA. "I didn't even know how to play guard, or get into a guard stance."

Fast-forward to 2024.

Skoronski, the 11th overall pick of the Titans in the 2023 NFL Draft, is now in his second NFL season, and he's much more comfortable at the guard position after playing tackle in college at Northwestern.

Skoronski has a new head coach (Brian Callahan), a new position coach (Bill Callahan), and plenty of new faces around him, from center Lloyd Cushenberry to left tackle JC Latham, the expected starters on each side of him this fall.

But Skoronski feels more comfortable, and ready to be successful at left guard.

"My comfort level is night and day, comparing last year to this year," Skoronski said. "A lot more comfortable in the position. I played (14) games at guard, so definitely night and day. Having a year in the league, for sure, (helps). But also having a year at guard and just having that overall comfort level where I'm not so nervous, I'm not a rookie any more."

He's also ready to show Latham the way.

"Definitely a similar situation coming into it," Skoronski said of Latham, the team's 7th overall pick in this year's draft. "I feel like now I have a little more perspective having gone through a year, so helping him any way I can in terms of whether that be on the field or off the field. He has been great so far. I think he is just ready to get out there and play ball. He is eager to learn, really eager to play. Making mistakes like everyone, everyone does, and I sure as hell made a ton of mistakes. Just helping him learn and get better."

Listed at 6-foot-4, 313 pounds, Skoronski said he's a little heavier than where he started out the offseason program, but "it wasn't really intentional, it was just working out and trying to eat right."

"You have to be big and strong to play inside," he added, "so I'm not complaining about anything."

Skoronski also said he has been more intentional about pass protection so far this offseason, "whether that be hands or posture."

"I feel like that's something that kind of got away from me toward the end of the year last year," he said. "So, I've definitely been trying to focus in a little more on that. Having Bill here, he's been big on that too. We spend a lot of time doing that too, especially hands."

Looking back at last year, as a group, Skoronski knows the offensive line can be better.

In 2023, Titans quarterbacks were sacked a total of 64 times.

"I think you have to have a little bit of a culture established in your oline room," he said. "You never want to be that group where people are pointing a finger to. We know we can be better. Bill has done a great job setting that culture here, but someone like me is coming back and knows that feeling of being that group that maybe was a liability, and not wanting that to happen again. I think that is a motivating factor even going through drill work now."

So, what's it going to take?

"It's reps, that's the biggest thing," Skoronski said. "Tons of new guys, tons of new technique. So it's everyone working together and getting used to that, and that can really only happen through reps. We're going to get plenty of them now and in camp, so we'll get that rapport going."

#### PETER SKORONSKI

TENNESSEE TITANS
DRAFT PICK PETER
SKORONSKI'S
GRANDFATHER PLAYED
FOR VINCE LOMBARDI:
WHAT ELSE TO KNOW

BY MIKE ORGAN THE TENNESSEAN APRIL 28, 2023

The Tennessee Titans selected former Northwestern offensive tackle Peter Skoronski with the 11th pick in the first round of the 2023 NFL Draft Thursday.

Skronski was the third offensive lineman taken in the draft behind Ohio State's Paris Johnson Jr. to Arizona and Tennessee's Darnell Wright to Chicago.

Here are three things to know about Skoronski:

Grandfather played for Vince Lombardi

Skoronski's grandfather Bob Skoronski was an offensive tackle for the Green Bay Packers when Vince Lombardi was building a dynasty. He spent nine seasons with the franchise.

He was a rookie in 1956, spent two years in the U.S. Air Force, and returned to Green Bay from 1959-68

Bob Skoronski, 84, played in two Super Bowls, was an All-Pro in 1966 and is in the Green Bay Packers Hall of Fame.

Peter Skoronski tweeted earlier Thursday that his grandfather served as his inspiration to make it to the NFL.

Nation's best pass blocker

Skoronski finished the 2022 season with Pro Football Focus' highest pass-blocking grade in the country at 93.0. That also is one of the highest ratings of all time.

The 6-foot-4, 315 pounder allowed only six pressures on 480 pass-blocking snaps.

Skoronski posted a 79.1 runblocking grade, which was fifth among Power 5 offensive tackles.

Skoronski was Northwestern's first offensive lineman to earn the Rimington-Pace Big Ten Offensive Lineman of the Year. He also became only the third Wildcat offensive lineman to earn two All-Big Ten first team awards under Pat Fitzgerald.

He was a finalist for the 2022 Outland Trophy.

Didn't translate

Even with Skoronski anchoring the line, Northwestern was not among the top offensive teams in the Big

The Wildcats finished 10th in the Big Ten and 94th nationally in passing (210.3 yards) and ninth in the Big Ten and 98th nationally in rushing (125.1 yards).

Northwestern scored only 10 passing touchdowns and 11 rushing.

# FOR TENNESSEE TITANS 1<sup>ST</sup>-ROUNDER PETER SKORONSKI, CHICAGO HOMECOMING COMES WITH BIG CHANGE

# BY NICK SUSS NASHVILLE TENNESSEAN AUGUST 11, 2023

Peter Skoronski isn't at the position he's used to, and isn't in the position to complain about it.

Skoronski's been starting at left guard for the Tennessee Titans since the day he arrived in Nashville after the Titans made him the No. 11 pick in the 2023 NFL Draft. The only problem? Skoronski isn't a guard. Never has been. He was an All-America left tackle at Northwestern and a five-star recruit as a left tackle before that.

He's always played the most premium position on the offensive line and he's always done it well. But now, in the days before his preseason debut as an NFL guard, Skoronski isn't caught up in where he's playing so long as he is, in fact, playing.

"My real goal is just to be a great NFL player," Skoronski said. "I'd love to just be on the field if at all. Beggars can't be choosers I guess in that sense."

The Titans' preseason opener against the Chicago Bears on Saturday (noon, News Channel 2) represents a big moment for Skoronski for a few reasons. One, it's his first opportunity to play in the NFL. Two, it's his first opportunity to play guard in the NFL. And three, he's playing in friendly confines. Skoronski grew up and played high school and college football in the Chicago area and says he's been coordinating ticket requests with friends and family for months.

It's hard to call this a grand homecoming for Skoronski. He hasn't been in Nashville long enough to miss a Windy City winter. He's only been with the Titans for about as long as a college freshman would spend in the dorms before packing a few loads of laundry in the car and heading home for Thanksgiving dinner.

Instead of laundry, Skoronski's bringing a bus-load of offensive linemen home with him. Skoronski says he's in charge of sating their Thanksgiving-sized appetites by picking the restaurant for the linemen dinner Friday night.

Whether it's picking the perfect eatery or sliding inside to guard for the first time in his life, Skoronski has the same mission.

"I'm trying to be a great teammate," Skoronski said.

Why guard matters

Titans offensive line coach Jason Houghtaling says it wasn't hard to project Skoronski's skills at guard.

"You watch that tape from his college days at Northwestern," Houghtaling said. "When he gets his hands on people he can control them. That's the name of the game there. Just his physicality. Any of their in-the-box runs, he looked really comfortable climbing to second-level defenders, redirecting and all those things."

There's a stigma in football circles that guards are less important than tackles. And it's not hard to see why. Defensive ends and outside linebackers have always been the biggest threats to quarterbacks. So tackles, naturally, are most important for protecting passers. This is especially true of left tackles, since most quarterbacks are right handed and left tackles are tasked with preventing rushers from sneaking up on quarterbacks from behind.

From 2000-20, there were 76 tackles picked in the first round versus 35 guards and centers combined. Six guards and centers make at least \$15 million per year compared to 22 tackles. If an offensive lineman wants to be picked higher or paid more, he's better off on the outside.

But times are changing. For nearly a decade, the league's most fearsome pass rusher has been Aaron Donald, a defensive tackle. And as a new generation of interior pass rushers like the Titans' Jeffery Simmons, the New York Jets' Quinnen Williams, the Washington Commanders' Daron Payne and the New York Giants' Dexter Lawrence are approaching their prime and earning big pay days, guards are only going to become more vital.

"Guys like Jeff are some of the best in the league at getting to the quarterback and stopping the pass game," Skoronski said. "That makes your job important. If they're paying the guy across from you, you better be good at it too."

Making the most of the preseason

The Titans' other guard, Daniel Brunskill, knows a thing or two about changing positions. He was a tight end until his senior year of college when he moved to tackle, and he's played center, guard and tackle as a pro. Unlike Skoronski, Brunskill was undrafted. He made his pro debut as an Atlanta Falcon in a preseason game against the Miami Dolphins in 2017, mostly playing as a reserve tackle.

To Brunskill, the challenge of playing your first preseason game is the immediacy of it all.

"They had told us the ones were going to go a certain amount and then all of the sudden the ones went like one drive and it was like 'Hey, go!'" Brunskill remembers. "You've got to go from zero to 100 right now and just kind of go out there and perform."

That type of urgency is what Brunskill is telling Skoronski and the other rookies to be prepared for. Football moves fast. One second you're on the bench. Another there's been a turnover so you're scrambling to find your mouthpiece before running out onto the field. Preseason simulates that at warp speed, with units cycling through

and players trying new positions on nearly every drive.

Not that Skoronski's teammates are concerned about the first-rounder acclimating. Titans tackle Nicholas Petit-Frere, who is suspended the first six games of 2023 for violating the NFL's gambling policy, was in Skoronski's position last year: a former five-star recruit from the Big Ten thrust into starting as a rookie Day 1.

But Petit-Frere doesn't consider his situation and Skoronski's equal.

"Peter's in an even better position than me," Petit-Frere said. "He's coming in and he's really come out running."

#### BEHIND THE SCENES ON TITANS DRAFT NIGHT: HOW PETER SKORONSKI LANDED IN TENNESSEE

#### BY DAN POMPEI THE ATHLETIC MAY 4, 2023

CHICAGO — In an alcove of a cozy restaurant, Peter Skoronski, known for being impenetrable, is surrounded by hope.

His phone rings, Skoronski answers, and his eyes get wide.

He could have been at Kansas City's Union Station, hobnobbing with Roger Goodell, Mel Kiper Jr. and Bryce Young. He could have been bowing before 1,500 media members, 300,000 fans and 54 million who watched on ABC, ESPN or NFL Network.

Ever an offensive lineman, Skoronski preferred a dimly lit hideaway with family, friends, coaches and teammates, the people, he says, who helped him get here. So he invited about 75 of them to a private gathering — sorry ABC, ESPN and NFL Network.

Piece Pizza in Wicker Park was where his family celebrated his baptism to Christianity 21 years ago, and the place they celebrate his baptism to the NFL today.

Among the people in that alcove eating New Haven-style pizza are his grandmother Ruth, wife of the late Bob Skoronski, his sister Elizabeth and brother Robbie, a contingent from Connecticut where his family's roots grew, and many Northwestern teammates and classmates.

With the phone to his ear, Peter bounds up a few stairs to the back of the restaurant as if he is hunting linebacker. Just past a board listing the eight beers brewed on-site, he covers one ear and talks on his phone.

Skoronski removes a cap with a question mark on it. He and his

family had the question mark caps made for a Christmas party. He will be wearing another hat soon.

He puts the phone down, turns to the crowd and yells, "Tennessee!"

Cheers, raised fists.

Chants, "Pete! Pete! Pete!"

As it should be, mom Anne gets the first hug, then his father, Bob Jr.

Next is his agent, Tommy Condon. Robbie and Elizabeth give him a group hug.

Kurt Anderson, his offensive line coach at Northwestern, gives his special salutation — the "too sweet high five" inspired by professional wrestlers with only the middle fingers and thumbs pinched together.

Then Anderson gives him an embrace that would break a lesser man's ribs. Northwestern head coach Pat Fitzgerald wraps his arms around Skoronski next. Skoronski makes his way around the room, hug after hug after hug.

His father addresses the group. "He's earned every single thing he's gotten," he says. "He took zero shortcuts. Ever. His teammates know. So do his coaches. No shortcuts. We should all be like that."

Peter's grandfather Bob, a stalwart of the Lombardi dynasty as the left tackle for the Packers for 11 years, loved custard. Peter loves custard, so much, in fact, that his brother and sister call him "Custard." So now, it's time for some celebratory custard, distributed in small plastic containers.

And Peter is ready — more than ready — for that first beer of the evening — a Miller Lite.

"Very relieved, very happy," he says in a private moment between sips. "I couldn't be happier with the destination. I knew when the process started that the Titans were

a great option. I'm ready to be a Titan."

He could have been a Packer like his grandfather — he was always a Packers fan. Or a Bear in his hometown. He could have been an Eagle or a Jet or who knows what.

The hope was only for a place he would belong.

At Maine South High School in Park Ridge, Ill., Skoronski received his first college scholarship offer as a sophomore. Among his many suitors were Michigan, Notre Dame and Stanford. The reality is he would have been given a football scholarship any place he wanted. Well, almost any place.

Intrigued by Vanderbilt's academic reputation and the thought of calling Nashville home, he visited the university his junior year. And he might have chosen Vanderbilt, but Vanderbilt did not offer him a scholarship. Perhaps that explains why the Commodores were everyone's favorite opponent back then.

At Northwestern, he was a day-one starter at left tackle. Over three seasons, his consistency, fastidiousness and brute force made the case that he was the best blocker in the college game. Skoronski was voted Big Ten offensive lineman of the year and a consensus All-American.

To train for the combine after his final college season, he hired offensive line savant Duke Manyweather and trained at Sports Academy at The Star in Frisco, Texas.

Early in the year, Skoronski's arm length — or lack of it — became a talking point. Manyweather recommended Skoronski hang from a pullup bar daily to stretch the muscles and tendons, potentially lengthening his arms by as much as a half-inch. Skoronski tried it, but his arms still measured 32 1/4 at the combine in March. Over the past two decades, that put him in the fourth percentile of NFL tackles.

So began the narrative that Skoronski would have to play guard, which could have diminished his stock for two reasons — it was a new position for him, and guards aren't valued as much as tackles. Other than hanging from a pullup bar, there wasn't anything he could do about it.

At the combine, Skoronski was interviewed by most of the teams in the league, including 14 formally—the Cardinals, Chargers, Commanders, Giants, Falcons, Jaguars, Jets, Lions, Packers, Raiders, Seahawks, Steelers, Texans and Titans.

None of the interviewers brought up his arm length, but most asked him what position he saw himself playing. His answer to them all was, "I think I can play tackle. But I'm more than happy to move inside or play anywhere."

Still, Skoronski was irked by the idea that he couldn't be a tackle because his arms were too short.

"I sort of let them know that I didn't like being reduced to a measurement like that," he says. "And most teams were pretty open to understanding. No one really put me in the box of 'you can't play tackle.' So I was encouraged by that."

A few of the interviews were memorable. He enjoyed time with Steelers coach Mike Tomlin and seemed to connect with Titans coach Mike Vrabel. "I liked his energy," Skoronski says.

The conversation was a little less comfortable with the Falcons — undoubtedly by design. Skoronski had been told that some interviewers are purposely abrasive in an attempt to see how prospects react. He was prepared.

"The head coach was on me the second I got in there," Skoronski says of Arthur Smith. "I was giving them generic answers to their questions, and he said, 'You're really boring me right now. Your answers are so boring.' The whole

meeting, he kept looking at his computer. I was kind of laughing to myself and said, 'Sorry, I don't know what you want me to do. I'm answering you honestly.'"

The combine is known for testing participants' physical skills and mental acumen. It is less known for testing endurance, but that is absolutely a part of the process. Twelve of Skoronski's formal combine interviews came rapid-fire one morning over four hours.

It didn't help that he had a sore throat and congestion that required a box of tissue nearby. His combine numbers still were impressive — his vertical jump of 34 1/2 inches was the best among offensive linemen, and his 30 bench-press reps of 225 pounds were second most among offensive tackles. Skoronski was disappointed with his 40-yard dash time of 5.12 because he had run faster in training.

For Northwestern's pro day two weeks later, Skoronski still was not feeling himself. His conditioning was off, and it showed in positional drills. "I felt pretty gassed," he says. "A few things were sloppy, in my opinion. I wasn't pleased."

At the pro day, Skoronski met individually with offensive line coaches of the Bears, Bills, Jets, Raiders, Steelers and Titans. Each of them did a sample installation for him, then asked him to repeat back to them what he had learned.

About nine more offensive line coaches asked him to talk offense with them in video conferences in the following weeks. Among them were coaches from the Bucs, Cardinals, Chiefs, Cowboys, Packers and Ravens.

Between the combine and the draft, Skoronski moved back to his Evanston apartment and trained with Bears great Olin Kreutz, who has worked with numerous prospects and NFL offensive linemen.

Only the Eagles and Jets invited Skoronski for top-30 visits.

In Philadelphia, he spent significant time with general manager Howie Roseman, head coach Nick Sirianni and offensive line coach Jeff Stoutland. The Eagles made it clear they thought he could play tackle in the NFL. He came away impressed with the organization and how they treat people, thinking it would be an excellent place to play.

After talking with Jets general manager Joe Douglas, offensive coordinator Nathaniel Hackett and offensive line coach Keith Carter, Skoronski thought the Jets were on the right track. He was intrigued by the opportunities there.

The Bears and Packers also invited him to their facilities on their local prospect days. In about two hours at Halas Hall, Skoronski spent most of his time with offensive line coach Chris Morgan and never met with general manager Ryan Poles — perhaps a tipoff about how the team felt about him.

His visit to Lambeau Field also did not encourage him about a future with the team. He underwent medical testing and met with offensive line coach Luke Butkus — that was it.

"If I hadn't been a Packers fan," he says, "I probably would have considered it a waste of time."

A little over three months ago, Ran Carthon was introduced as the Titans' general manager. He came from the 49ers, where, as their player personnel director, he helped the team draft offensive tackle Mike McGlinchey in the first round and trade for offensive tackle Trent Williams.

Carthon played running back for the Colts and Lions. He is the son of Maurice Carthon, who played fullback for Bill Parcells and later coached on his staff. As much as anyone, Ran understands the value of a domineering blocker. And he understands the Titans didn't have enough of them last season when they gave up the fifth most sacks in the league.

In the offseason, two of the pillars of the Titans' offense, tackle Taylor Lewan and center Ben Jones, became casualties of time and were released. Another starter, guard Nate Davis, went to Chicago as a free agent.

They needed replacements, and they needed upgrades. So when Carthon watched the tape of Skoronski, he was desirous.

"I thought he was a complete offensive lineman," Carthon says. "You like the efficiency he plays with. He's one of those guys who just knows how to block his man and does it at a high level. The number one word I think of when I think about the way he plays is efficient."

Nobody respects commanding blockers more than Vrabel, the former Super Bowl champion linebacker who has presided over four rushing offenses that finished in the top five of the league in five seasons as the head coach in Tennessee.

Vrabel did his own research on Skoronski, including making a call to Fitzgerald. He had a thorough understanding of the player and person before he shook his hand and interviewed him at the combine.

"There wasn't a whole lot of concern with him," Vrabel says. "The reason you have to interview some of these players is you have to figure out if they are a fit. It was easy to see he'd be an easy fit. It was an easy conversation."

The comfort level with Vrabel and the organization was such that the Titans didn't think it was necessary to bring Skoronski to Nashville for a top-30 visit.

"He was just clean," Carthon says.

"After our meetings with the scouts and meeting with him at the combine, we didn't have any further questions we wanted to dig on. It was easy for us."

The evaluation was made easier, Vrabel says, by watching tape of Skoronski back-to-back with tape of other top tackle prospects. Carthon added that they separated the tackles in part by who fit their scheme best.

Analytics for blocking efficiency broken down by run and pass confirmed what the eyes attested, Carthon says, as did blocking win percentages in man and zone concepts.

And so Carthon chuckled at the armlength discussion.

"He's played at a high level against some high-round draft picks, NFL players with arm length," he says. "Although it doesn't check a box you typically would want, he knows how to play the game within the confines of what he has."

The Titans are not typecasting Skoronski as a guard. Or tackle. Carthon is impressed that he has the physical capability to play either, as well as the willingness. Vrabel says he will not even rule out center.

"I would not put a restriction on where I felt he could play," he says. "When he starts working here, we will do drills that are conducive to overall offensive line fundamentals. Then when we put him in team reps in training camp, we'll figure out where he can help the team."

Before the draft, the Titans, picking 11th, thought Skoronski was beyond their reach. Carthon suspected the Raiders might take him with the seventh selection. It turned out their reach was long enough.

When the Titans chose him, Carthon's phone buzzed. And buzzed and buzzed. About nine texts came in from his friends around the NFL.

"Loved him."

"He was one of our top guys."

"Had he been there for us, we were taking him."

And then there was one from John Lynch, his former boss with the 49ers.

"Great pick," it said.

The next day, Skoronski and his parents were flown to Nashville on a private G2 jet, courtesy of the Titans.

The Titans could have selected quarterback Will Levis with the 11th pick. Instead, they picked Skoronski and chose Levis in the second round. That's interesting because Levis' grandfather Dave Kelly was the defensive line coach at Yale when Skoronski's father was a defensive lineman for the Bulldogs. Bob Skoronski has known Levis' mother, Beth, since she was a little girl.

Peter is where he should be, in Nashville, after all.

At the indoor practice facility at Saint Thomas Sports Park, the first-round pick smiled easily and held up a jersey with his name and the number 1 on it.

On his right was Carthon. On his left, Vrabel.

He wore a Titans cap, and the team photographer captured the moment, this time for the world to share.

There was Peter Skoronski, once again surrounded by hope.

# PETER SKORONSKI WAS THE ONLY PLAYER TO DECLINE NFL DRAFT INVITE. HIS LIFE STORY EXPLAINS WHY

# BY PAUL SKRBINA THE TENNESSEAN MAY 1, 2023

Long before the NFL became a reality, little Peter Skoronski dreamed big about being a lot of things — a lifeguard, a crossing guard, an airport worker.

And a musher. Wait, a musher?

The Tennessee Titans' first-round draft pick, an offensive lineman out of Northwestern who stands 6-foot-4 and weighs 313 pounds, wanted to be the guy who controls the dogs from a sled in the Iditarod.

"One year we found someone that had the Huskies and the sleds ... "
Skoronski's father, Bob, said Friday after watching his son's introductory press conference at the Titans' practice facility.

"His uncle actually gave him that for his birthday," Skoronski's mother, Anne, added.

"He was standing on the back of one of the sleds and did the mushing," his father continued. "He was a small, little boy but he was really into that."

While those dreams of being pulled across the Alaska wilderness grew smaller as Skoronski grew larger, he still is an avid follower of the famous sled dog race.

Skoronski's parents didn't allow him to play football until he was a 12-year-old sixth-grader playing against seventh- and eighth-graders. They couldn't remember exactly how big their son was then, but he was big enough that he had a stripe on his helmet, signifying he wasn't allowed to carry the ball.

"I had to play O-line," Skoronski said. "So there wasn't really much of

a question about it. I was an O-lineman right off the bat."

What type of offensive lineman Skoronski will be for the Titans — a tackle, which he played in college, or a guard — remains to be seen. But one thing is for sure: the kid who received a tackling dummy as a birthday gift when he was younger, the not-so-little kid who would sit in his backyard and draw up football plays, is in the NFL now, the 11th overall pick of the 2023 NFL Draft.

The pomp and circumstance of the draft wasn't Skoronski's jam, which is part of the reason he respectfully declined the offer to be there. He also wanted to share the moment with those close to him, at a place close to his heart.

With around 100 family, friends and former coaches in attendance, including a "busload" who flew in from Connecticut, Skoronski took the call he's been waiting a long time for Thursday night from new Titans general manager Ran Carthon, owner Amy Adams Strunk and coach Mike Vrabel.

"We knew somebody was going to call at some point," Skoronski's father said. "We kind of mentally eliminated the Titans because everyone said they were going to trade up for a quarterback. Even though this was a destination that we were very much hoping for, I did everything I could to not pay attention to what was going on just because of the nervous aspect of it."

Those nerves settled after Skoronski was picked. By Friday, a smiling Peter Skoronski was plastered on the Titans' Twitter profile.

Though he wasn't in Kansas City for the draft, Skoronski made it a point to go there for another reason. Leading up to the draft, Skoronski and fellow draftee Bijan Robinson took part in a "day in the life" experience at Whiteman Air Force Base. The trip included a flight over the site of the NFL draft in a National Guard UH-60 Black Hawk helicopter.

Skoronski did it, in part, to honor his grandfather, who missed two seasons after his rookie year in the NFL to serve in the Air Force.

"He's as humble as the day is long," Skoronski's college coach Pat Fitzgerald said.

'Look at the bloodlines for this kid'

Fitzgerald was at Maine South evaluating another player when the school's football coach, Dave Inserra, suggested that Fitzgerald remember the name of an eighthgrader who was coming in the next school year. The name was Peter Skoronski.

"I'm like 'Dave, whatever. Come on, man," Fitzgerald said. "He's like, 'You won't forget (his name)."

Curious, Fitzgerald went home and googled the name. What he found was a surprise. What he found was that Skoronski's grandfather, also named Bob Skoronski, was a Pro Bowl tackle and captain under Vince Lombardi with the Green Bay Packers, whom he helped to five NFL championships and two Super Bowl champions in his 11 seasons with the team. He died in 2018.

Fitzgerald also found that Skoronski's father was a defensive lineman at Yale.

"'Oh, wow. Look at the bloodlines for this kid," Fitzgerald thought to himself. "'It will be interesting to see if he ends up being a player."

Fitzgerald found out for himself after Skoronski chose Northwestern over Notre Dame and Stanford.

Skoronski had the highest passblocking grade in the nation (93.0) and allowed just six pressures on 480 pass-blocking snaps. He was the Big Ten offensive lineman of the year last season, a first in Northwestern history. Twice he was named All-Big Ten first team. He was a unanimous first-team Allin 2022, American another Northwestern first. He also was a finalist for the 2022 Outland Trophy, awarded to the nation's best interior lineman on both offense and defense.

Inserra's premonition wasn't the first about Skoronski. When he was 4, his father told Inserra he had his next offensive lineman.

"His dad looked at me and said 'I've got a tackle for you,'" Inserra said. "It's a very athletic family. He wasn't saying 'I've got a QB, I've got a receiver, I've got a RB.' He straight up said, 'I've got a tackle for you,' when he was 4 years old."

## 'That's unheard of'

Skoronski chose not to graduate early from high school, like some college football players do. Instead he wanted to chase down another goal — being his school's valedictorian in a class of 630. Mission accomplished.

Staying for his full senior year of high school also allowed Skoronski to participate in track and field, in which he also was an all-state selection, and spend some more precious time with his friends and family.

Staying also meant Skoronski reported to college on Father's Day, giving the high school All-American and three-time all-state selection just 15 install practices and two weeks to prepare for his first college season. No matter, Skoronski started as a true freshman and went on to start 33 games in his three seasons with the Wildcats.

"That's unheard of," Fitzgerald said.

There will be an NFL learning curve, of course. But if Skoronski's past is indicative of his future, which includes blocking for Derrick Henry, that curve will be short.

"Peter has an ability to move people against their will in an era of football where it's all high school 7-on-7 and throwing the rock all over the place," Fitzgerald said. "Peter's fundamentals and his functional strength, he's got unbelievable strength numbers. ... It's a perfect fit for what the Titans do."

Skoronski showed up in Nashville on Friday wearing a simple blue suit, a simple blue tie, brown dress shoes and a big smile, his parents by his side, the future he's dreamed about right in front of him. He held up a blue Titans jersey with his last name and the number 1 on the back as he stood quietly between Vrabel and Carthan.

"Peter is exactly who he is. He's not going to be the loud guy boasting walking down the hallway," Inserra said. "He's not going to overtake a room. But when it's time for business, heads up, because he's all business.

"The Rams were asking me and they were like, 'It's been easy for him. How's he going to deal with a challenge?' I was like, 'It hasn't been easy for him. Everything behind the scenes, you can't understand how hard he's worked. He's prepared to the utmost for everything.' "

Including the Iditarod, which he follows closely to this day.

### L'JARIUS SNEED

# NEW TITANS CB L'JARIUS SNEED THANKFUL TO BE VESSEL OF GOD FOR HIS FAMILY

# BY JIM WYATT TENNESSEETITANS.COM APRIL 4, 2024

NASHVILLE – L'Jarius Sneed walked the hallways at Ascension Saint Thomas Sports Park for the first time on Tuesday, and he was beaming with pride.

After agreeing to a whopping new contract with the Titans following the team's trade with the Chiefs, Sneed couldn't help but think of his good fortune.

And, about how far he'd come.

"It is a feeling that I can't explain," said Sneed, his six-year-old son and his mother by his side for the experience. "I've tried not to shed tears, but I was just thinking about how blessed I am. To be able to give my kids this experience, that I wish I had when I was little. I am glad God made me a vessel to show my kids."

Sneed arrives in Tennessee after experiencing big success with the Chiefs.

In Kansas City, he won two Super Bowl rings, and developed into one of the NFL's top young cornerbacks.

It's where he was first able to begin giving back to those around him after going through tough times growing up, when nothing came easy. Sneed managed to fight through it all, a childhood when both his parents were imprisoned, and times were hard as he tried to find his own way, his brothers leading the way then.

After being introduced as the newest Titan on Tuesday, Sneed reflected on his life's experiences, and how much he wanted to change things moving forward.

"I want things different," Sneed said. "I even sat down with my

family, and I have meetings with my family, on how I want to be better at this. 'I want this, I want that. I don't want things done this way.' It is cycle breaking. I want to break the cycle for my family, for generation curses. And I thank God for letting me be that person to change their lives."

Sneed is doing that by the way he lives, with perseverance, and faith.

After playing football at Minden High School (Louisiana), Sneed didn't have offers from big schools as he looked to play at the next level.

"Louisiana Tech, Grambling, Southern, Alabama State, Nichols State," Sneed said, "and that was it."

Sneed picked Louisiana Tech, where he made the transition from receiver to defensive back.

"My first year of college, 2016, I could say it was hell," Sneed said with a chuckle. "We had two-a-days, it was my first time playing defense. It was a whole lot of new stuff. But I found my way."

After playing at Louisiana Tech, Sneed wasn't sure what would come next, but he had the NFL on his mind.

Sneed said he got a "late invite" to the NFL Combine, where he had a chance to put his talents on display.

The Chiefs ended up drafting him in the fourth round of the 2020 NFL Draft, and he earned All-Rookie honors from the Pro Football Writers Association of America his first NFL season.

In 57 games (54 starts) over four seasons (2020-23) with the City Chiefs, Sneed totaled 303 tackles, 19 tackles for loss, 6.5 sacks, 10 interceptions, 40 passes defensed, four forced fumbles, three fumble recoveries. He developed a reputation for being one of the league's rising defensive standouts.

When the Chiefs placed the franchise tag on him last month, the

Titans targeted, and eventually traded, for him.

"I am definitely living proof that if you put the work in, it doesn't matter where you are from or what school you went to," Sneed said. "If you stay close to God, things will work out, with His will."

In addition to his accomplishments on the field, Sneed did some pretty cool things off it in Kansas City as well

After his rookie season, he bought his mother, Jane, a four-bedroom house in Minden, Louisiana.

A year ago, he surprised her with a new car – a black Audi.

Since his second year in the NFL, Sneed has also raised more than \$35,000 for Big Brothers Big Sisters.

"Kids with needs, foster kids," he explained. "If they need prom dresses, other things. I wish I had that when I was little, someone to help me, because my mother and father weren't there when I was young.

"For me, it is such a blessing, being the baby boy of the family, to be able to take care of your family and put them in a better position, and to be able to help others who need it."

On the field, Sneed plans to pay off for the Titans with his aggressive style of play.

The 6-foot-1, 192-pounder is talented, and confident.

"Confidence, resiliency, relentless," Sneed said of what he brings to the Titans. "I am a hell of a player. I love my game. I don't fear anything. I am not afraid to lose, but I am going to win most of my reps."

Off the field, he plans to continue leading the way for his family.

In addition to his son, Kyson, Sneed also has a two-month-old daughter, Kaimira.

Young Kyson gave a thumbs up when asked about his dad's new team as he bounced through the Titans facility this week, after giving his dad some comic relief through the trade process.

"He tells me: Dad, why did (the Chiefs) get rid of you?," Sneed said with a laugh. "To be six years old, he knows what's going on. But he likes the (Titans') logo, the colors. He has a new team now, a new family."

So, too, does dad.

And he's ready to get started on his new chapter, in Tennessee.

"A new team, a new city to raise my kids," Sneed said. "I can't wait to see what Nashville brings me and my family."

TITANS RB TYJAE SPEARS: "I HAVE THE GREATEST GIFT IN THE WORLD, AND THAT'S MY DAD"

# BY JIM WYATT TENNESSEETITANS.COM JUNE 15, 2024

NASHVILLE – Margene Spears was cooped up inside his Louisiana home, recovering from a knee scope after a staph infection.

While he recovered, those around him went on with their daily lives.

Spears remembers one day when his older children raced to go outside.

One child stayed behind.

"Two-year-old Tyjae," Margene Spears recalled with a smile. "He didn't want to leave me. As a two-year-old kid, with his older brothers wanting to go outside and play, he was barely able to talk and was like, "Daddy, can I do anything for you?" He wanted to get me water. He wanted to help me.

"Ever since then I just noticed he was different."

Roughly 20 years later, Titans running back Tyjae Spears smiled when hearing his father had retold that story.

Spears, set to begin his second NFL season, said his father has looked out for him since the day he was born.

And, on Father's Day weekend, he thinks about how lucky he's been.

"In my life, I look at a lot of different things, and sometimes I think I don't have this or that," Tyjae Spears said. "But I have the greatest gift in the world, and that's my dad."

Tyjae Spears was born in 2001 in Hammond, Louisiana. He was raised in Ponchatoula, in a big family with five brothers and three sisters. Tyjae was the baby for a long

time, until one of his sisters was

Even at a young age, Margene Spears said there was something special about his son, as a youngster, and as an athlete. After Spears first began playing in Pop Warner, in fact, some used to tell the elder Spears his young son would be playing on Sundays one day.

"They were right," he said with a smile.

Margene Spears said he did his best to steer Tyjae out of trouble, and keep him involved in sports, football in particular.

While other kids in the neighborhood lost their way in the streets, Margene kept Tyjae focused, and he became a star at Ponchatoula High School.

"Football is what kept him calm," Margene Spears said. "When football was going on, he was good. When football season stopped, I had my hands full."

Tyjae Spears ended up playing college football at Tulane University, not too far away.

It allowed Margene Spears to continue going to all his games.

But as young Tyjae emerged as a star, things weren't always easy. After suffering a torn ACL in high school, Spears suffered another torn ACL in college.

A part of him wanted to give up football. Margene Spears wouldn't let him.

Along the way, dad got to repay his son for his good deed as a kid.

"After my (ACL) surgeries, my dad was the one making sure I had pillows under my leg, had ice in my ice machine," Tyjae Spears said. "He was the one helping me out of the bathroom, making sure I wash off. He's always been there."

Their relationship today is as strong as ever. Tyjae Spears said he talks to

his dad every day, sometimes five times a day. Margene Spears went to 18 of 20 Titans games last season, including preseason. He made the drive 8 ½ each way to Nashville for home games.

When talking about his son, Margene Spears beams when thinking about the young man he has become, then about the player he is on the football field. This fall, Tyjae Spears is expected to have a much bigger role alongside running back Tony Pollard on a team looking for production following departure of Henry. During season, his rookie **Spears** showed flashes of stardom.

Margene Spears also smiles when thinking about the adversity his son has faced in his life, and that he's been able overcome it.

"I'm so proud of him," he said.

He laughed when telling a story about teen-aged Tyjae and one on of his brothers joining him for work one day. Margene Spears does carpentry work, remodeling houses in Louisiana.

"He went with me, and I tried to get him to hold sheetrock over head," Margene recalled. "He'd be complaining, whining. I told them both of you play football, taking hits. But you can't hold a piece of sheetrock over your head?"

Tyjae Spears remembers that day.

"It was after a heavy squat day," Tyjae recalled. "Do you know how heavy sheetrock is? It's heavy, plus you're holding it over your head."

Margene Spears said he hopes his son knows how proud of him, so tells him daily. Tyjae Spears said he can tell from the look on his dad's face. He knows his dad changed some things in his own life to be more present in his.

He wants to repay him every day of his life, and as he grows older.

"My relationship with my dad, it makes me see what real love, genuine love is," Tyjae Spears said. "And as days go on, I always wish I could be a better son to him in different ways.

"When I have kids in the future, I'm going to try to be the same, but it's going to be hard with the great example he's set in my life."

HOW TYJAE SPEARS, REPAIRED KNEE AND ALL, IS SPRINTING TO STARDOM WITH TENNESSEE TITANS | ESTES

# BY GENTRY ESTES NASHVILLE TENNESSEAN SEPTEMBER 7, 2023

When the topic comes up, rookie running back Tyjae Spears extends his right leg instinctively, stretching out across the steps on which he's seated. As he does, a large scar becomes visible.

"Some dark times," he says, thinking back. "... I've been through a lot."

That scar says more than Spears will — or needs to — about his knee.

It's a part of his story that's already well-known. It's why some NFL teams reportedly removed him from their draft boards. It's why Spears felt the need to warn attendees at his event on Day 2 of the draft: "Pump the brakes. I don't want to see long faces at the end of the night if I don't get picked."

The knee is also why Spears once considered giving up football, the sport in which he's so immensely gifted that the Tennessee Titans took him in the third round anyway, turning Spears' draft gathering into a party that the bayou town of Ponchatoula, Louisiana (population just shy of 8,000) won't soon forget.

Now that Spears has made it out, he doesn't plan on going back.

"I guess what people consider their chip (on their shoulder), my chip is where I come from," Spears says. "I just can't go back to it."

He doesn't mean that as a slight on his upbringing or where he's from. He speaks with pride about his family, his eight siblings — five brothers, three sisters — and his parents who worked hard to make ends meet. And also about his hometown. Did you know, for instance, that Ponchatoula is the Strawberry Capital of the World? "We got the best strawberries in the world, man," Spears says.

It's not just the small town or "humble" beginnings (an adjective that can be a cliché, though Spears agrees with it). His ambition runs a lot deeper than that. Through the parts of his story that aren't as well-known, ones that collectively molded him into someone who understands how special the opportunity he has.

But, yeah, it's the knee, too.

"I didn't come from the worst place," Spears says, "but I didn't come from the best place. There's a lot of things that I went without. I just don't want to have those same feelings recycled again. As I get older in my life, I just don't want to go without anymore, and I don't want my kids to go without. ... I'm depending on myself, and I've got a dad and a mom depending on me, too. Also nephews and little cousins and nieces and all looking up to me.

"So if I stop now, if I quit now, I'm quitting not just on myself. I'm quitting on all of them."

Early steps with Tennessee Titans, Derrick Henry

Two ACL surgeries. Arthritis. After the Titans took Spears, NFL Network's Ian Rapoport told viewers that Spears lacked an ACL, leaving questions about whether he'd last past his first NFL contract. Colleague Daniel Jeremiah echoed, "He was not on every draft board, but nobody disputes how talented he is."

You can imagine, of course, how this struck Titans fans. A running back with a bum knee? In the third round? For the Titans? Who already had Derrick Henry? Who badly needed a wide receiver or tight end? And who, above all, had their roster obliterated by injuries for two seasons in a row?

The Titans did draft Spears out of Tulane as a complement to Henry –

for now. Long-term, it's not reaching to believe that Spears is earmarked as Henry's replacement.

"Oh, he's a three-down runner," Titans general manager Ran Carthon assured during the draft. "He can run between the tackles. He's elusive. He can make guys miss as well as contribute in the passing game."

It's not unprecedented for a running back to excel with knee trouble. In 1991, the great Peter King documented for Sports Illustrated how most teams were scared of drafting Thurman Thomas before the Buffalo Bills took the risk in the second round, their owner Ralph Wilson telling GM Bill Polian, "Life's a gamble. Go ahead."

Thomas ran for 12,074 yards, caught 472 passes and totaled 88 touchdowns in 13 NFL regular seasons, and he did it – he said years later – with a torn ACL, according to NewYorkUpstate.com.

Obviously, it's way too early to compare Spears with a legend like Thomas. But this preseason showed Carthon's initial assessment to be correct, just as it has replaced concern about Spears' knee with anticipation for the explosiveness he'll add to the Titans' offense.

Spears ran for 117 yards on 22 carries (5.32 average) in three preseason games. That included an impressive 33-yard touchdown against the Vikings in which he leaped over a defender near the line of scrimmage and somehow never broke stride, sprinting untouched into the end zone.

"I know I can't do nothing like that," Henry said. "It's great to have a change-up and have a back that can be explosive. I know when he hit the ground, he took off."

After offseason practices this summer, Spears could often be seen catching passes from a machine.

He proved his toughness, too, with his willingness to pick up blocks in pass protection. "A lot of times these fast, speed backs don't want to really stick their face up in there on pass protection," Titans quarterback Ryan Tannehill said, "and he's proven on multiple occasions that he's willing and able to step up in there against a linebacker. ... I love Tyjae, man. I'm excited to have him on our team."

## That job at Wal-Mart

The first time Spears hurt his knee was in high school. The second time, it was while scoring a touchdown early in the 2020 season for Tulane. And he realized it instantly. NOLA.com wrote that he crawled and tossed "his helmet off in frustration" before trainers made it to him.

Facing another lengthy ACL recovery, Spears started wondering whether he'd make it back to football.

"It was very difficult for him. It was difficult for all of us," said Nicole Hart, Spears' mother.

About that time, during the COVID-19 pandemic, he worked at Wal-Mart to make some extra The iob entailed money. unloading delivery trucks. An 18wheeler would arrive with, say, up to 3,000 items and "we had to take off every single piece," remembers. "That humbled me so much. I said, 'Man, I'm going to do whatever I've got to do in football, because I do not want to work a real job.""

"I think that job may have lasted a week, a week-and-a-half," said Hart with a laugh.

"We don't really realize that a lot of things really do happen for a reason," she added. "In the midst of him going to get a job at Wal-Mart, maybe that was during a time when he was battling with, 'Do I really want to play football? I just want to give up. I want to quit.' Maybe he had to have that moment to see, 'Man, this is not what I really want to do.'"

Spears made it back and rushed for 863 yards in 2021. Then in 2022, he had 1,581 rushing yards and 19 touchdowns in his final 14 games for the Green Wave, who went 12-2.

A stellar season for Spears was punctuated by an MVP performance in a Cotton Bowl victory over Southern Cal. He ran for 205 yards against the Trojans, making eight consecutive 100-yard performances for a player who'd jumped well on the radar entering the NFL draft.

There was one team in particular that Spears hoped was interested in him.

Back home for Titans-Saints

As fortune has it, Spears' first regular-season game for the Titans will be Sunday against the New Orleans Saints.

In the Superdome. About 45 minutes from his hometown.

Yes, Spears grew up a Saints fan.

That made for a punch in the gut when, during the draft's third round, the Saints had the No. 71 pick and used it to take a running back: Kendre Miller from TCU.

Spears had held up well in public all night. But after that, he went off to collect himself, and "in the middle of that is when he actually got the call" 10 picks later from the Titans, said Hart.

"The whole world could have put two and two together and figured out I wanted to go to the Saints," Spears says. "I'm here in Tennessee, and I love it. I feel like things happen for a reason."

Plenty of friends and family from Ponchatoula will be on hand for Sunday's opener, but it still probably won't be enough. So many want to be there that Spears jokes, "I'm putting a limit on it. I'm buying 10 tickets. That's all I'm buying. If I'm feeling good, I might get 15."

It's the first real taste of NFL stardom for Spears. There hasn't been much to this point. Spears says he's still able to go around Nashville without being bothered or noticed — and he knows enough to appreciate that. He once went to an event with Henry and saw how many people approached the Titans' star for pictures and autographs. "Man, how do you do it?" Spears asked him. "That's just what comes with it," replied Henry.

"People still don't know who I am," Spears says. "So I can go and have fun with my family and friends and whoever else I want to take out, because nobody knows me. But is it going to be the same in six, seven months or a year?

"I don't think it's going to be the same."

# ROOKIE RB TYJAE SPEARS THANKFUL FOR HIS NFL OPPORTUNITY WITH THE TITANS

BY JIM WYATT TITANS ONLINE MAY 22, 2023

NASHVILLE – The day after the NFL Draft, Tyjae Spears drove through the streets of New Orleans looking for Titans jerseys.

Spears had been selected by the team less than 24 hours earlier, and he wanted to represent his new squad at a party celebrating the development.

This week, Spears had his own team-issued jersey.

The former Tulane running back took part in rookie minicamp last weekend before joining veterans in the offseason program this week.

The Titans are scheduled to begin OTAs next week.

The 5-foot-11, 195-pound Spears looked good in the open rookie minicamp, catching a number of balls out of the backfield, and then showing off his speed – and moves – in space. He also had some nice runs after taking handoffs.

"It felt good," Spears said. "It's just a blessing to be a part of the team. It feels good, coming from where I came from. I am on an NFL team, and I am super-excited.

"All the guys I've encountered, they've been great. Every coach, they demand a lot out of you. It's a great organization, great people."

Spears, selected in the third round of the NFL Draft, ran for 1,581 yards and 19 touchdowns in 2022 for the Green Wave, averaging 6.9 yards per carry. He also caught 22 passes for 256 yards and two touchdowns. Spears had a big game in the Cotton Bowl against USC, when he ran for 202 yards and four touchdowns. He was named the Cotton Bowl MVP after the team's win.

In four college seasons, Spears ran for 2,910 yards and 31 touchdowns while also catching 48 passes for 564 yards and three scores. Spears was the 2022 American Athletic Conference Offensive Player of the Year, when he tied for the FBS lead with 21 scrimmage touchdowns.

Spears, whose locker is located right next to veteran running back Derrick Henry's locker, brushed off a number of questions about his health, specifically one his knees.

He made one thing clear:

"I feel perfectly fine – there ain't nothing wrong with me," Spears said. "I am healthy.

"I guess (my health) is a question that's always going to pop up, but I am here. And (the Titans) had a lot of faith in me to get me where they got me at. So, I am healthy and they know I am healthy."

Spears, who is from Ponchatoula, La., is fully aware he'll get to head back home to Louisiana when the Titans open the season on September 10 against the Saints.

He also knows a lot of work needs to be down between now and then, and he's just getting started.

"That is so far away," Spears said with a smile. "I am just taking it one day at a time."

Spears also knows he's thankful for the opportunity.

"Lately, I have been praying a lot," Spears added. "And the main thing I try to start and finish with is how thankful I am for being here, being a part of an NFL organization. Because I think back, and only two or three people where I am from got that opportunity. So, I am super blessed, and super appreciative."

#### RYAN STONEHOUSE

# TITANS PUNTER RYAN STONEHOUSE AIMS TO BE BACK BETTER THAN EVER AFTER SURGERY

# BY JIM WYATT TENNESSEETITANS.COM JANUARY 9, 2024

NASHVILLE – The last time Titans fans saw punter Ryan Stonehouse he was being helped off the field at Nissan Stadium with a seasonending injury.

The next few days were rough.

"You feel sorry for yourself for a day," Stonehouse said on Monday. "Because your whole life has changed from doing one thing to totally doing something opposite. I think you maybe sit in it for two days. The first day you are confused. What do I do now? When do I get surgery? What does the (recovery) process look like? The next day, it sets in: Well, my season is over, and this sucks."

It didn't take Stonehouse long, however, to turn the page, and find optimism.

In his first public comments since injuring his left knee in the team's December 3 game against the Colts, Stonehouse said he had surgery on his non-punting leg on December 15. Stonehouse declined to reveal the specifics of the injury.

And while he's on crutches, and in a giant knee brace now, he hopes to begin walking without the crutches later this week. He's been rehabbing the knee every day since he returned to Ascension Saint Thomas Sports Park after the procedure.

"I feel great," Stonehouse said. "I literally feel like I could not feel better, after surgery. Right now, all I care about is rehab, and getting back. And you just have to attack it."

In 2024, Stonehouse plans to be back, and better than ever.

"There's nothing I want more than to not just be back, but be back better than I was this year," Stonehouse said. "And I'm confident I can do that."

But even Stonehouse knows that won't be easy after he became the first player in history to lead the NFL in gross punting average in each of his first two NFL seasons.

Before landing on Injured Reserve to finish the 2023 season, Stonehouse averaged 53.06 yards per punt. His 53 attempts (2,812 yards) qualified him for the single-season charts, and as a result, he finished with the top two numbers of all-time in his first two NFL seasons. Stonehouse posted a 53.1 average in 2022.

Stonehouse welcomes the challenge.

"The cool thing about what I went through this year is I feel like I know exactly what I need to do to be better than I was this year," Stonehouse said. "Like, I need to improve on plus-50s, and that sort of stuff. I feel like I know exactly what I need to do, and if I can just get back to where I was, I don't have any worry. I know what it takes. And, I enjoy the process of improvement."

#### RYAN STONEHOUSE

TITANS PUNTER RYAN STONEHOUSE'S JERSEY AND CLEATS HEADED TO THE PRO FOOTBALL HALL OF FAME AFTER RECORD-BREAKING ROOKIE SEASON

BY JIM WYATT TENNESSEETITANS.COM JANUARY 10, 2023

NASHVILLE – Titans punter Ryan Stonehouse set records during his rookie season.

Now, his jersey and cleats are set to make their way to the Pro Football Hall of Fame.

The Titans on Tuesday are in the process of mailing memorabilia to Canton, Ohio, for a display after Stonehouse finished the 2022 season with a gross average of 53.10 yards per punt (90 punts for 4,779 yards). Stonehouse broke Sammy Baugh's single-season NFL record of 51.40 yards per punt, which was established in 1940 and was never matched among qualifiers (2.5 punts per team game) until Stonehouse's rookie campaign.

The Pro Football Hall of Fame contacted the Titans requesting items to commemorate his recordbreaking season.

"It's surreal, honestly," Stonehouse said on Tuesday. "It's the last thing I was expecting. But it's such a cool honor. Going undrafted, and kind of having the odds against you, to be able to do something that hasn't been done for 80-something years, it is such a big honor to me. And to break it from a guy like Sammy Baugh, it's special."

Stonehouse, who made the team as an undrafted free agent from Colorado State, finished the 2022 season with a net punting average of 44.03 yards per punt, establishing a new NFL record for the highest net average by a rookie punter. He broke the record set by Indianapolis' Rigoberto Sanchez, who averaged 42.64 net yards per punt as a rookie in 2017.

Stonehouse said he'll work this offseason to be even better in 2023.

"It think this season had some highs, and I think managing those highs and trying to remain consistent was my main goal the whole time," Stonehouse said. "I felt like I did that a lot with my gross. Heading into next year I want to improve on some of the things I need to keep up in those highs, like the inside the 20 or the net average. Similarly, with how the gross went this year, I'd love to build that consistency.

"I think overall it was such a long rookie year for me, with the draft prep, and competing with Brett (Kern) in the preseason games. It flew by so quick, now that you reminisce on it. But it was such a cool way to start my career."

# TITANS PUNTER RYAN STONEHOUSE AIMS TO BE BACK BETTER THAN EVER AFTER SURGERY

# BY JIM WYATT TENNESSEETITANS.COM JANUARY 9, 2024

NASHVILLE – The last time Titans fans saw punter Ryan Stonehouse he was being helped off the field at Nissan Stadium with a seasonending injury.

The next few days were rough.

"You feel sorry for yourself for a day," Stonehouse said on Monday. "Because your whole life has changed from doing one thing to totally doing something opposite. I think you maybe sit in it for two days. The first day you are confused. What do I do now? When do I get surgery? What does the (recovery) process look like? The next day, it sets in: Well, my season is over, and this sucks."

It didn't take Stonehouse long, however, to turn the page, and find optimism.

In his first public comments since injuring his left knee in the team's December 3 game against the Colts, Stonehouse said he had surgery on his non-punting leg on December 15. Stonehouse declined to reveal the specifics of the injury.

And while he's on crutches, and in a giant knee brace now, he hopes to begin walking without the crutches later this week. He's been rehabbing the knee every day since he returned to Ascension Saint Thomas Sports Park after the procedure.

"I feel great," Stonehouse said. "I literally feel like I could not feel better, after surgery. Right now, all I care about is rehab, and getting back. And you just have to attack it."

In 2024, Stonehouse plans to be back, and better than ever.

"There's nothing I want more than to not just be back, but be back better than I was this year," Stonehouse said. "And I'm confident I can do that."

But even Stonehouse knows that won't be easy after he became the first player in history to lead the NFL in gross punting average in each of his first two NFL seasons.

Before landing on Injured Reserve to finish the 2023 season, Stonehouse averaged 53.06 yards per punt. His 53 attempts (2,812 yards) qualified him for the single-season charts, and as a result, he finished with the top two numbers of all-time in his first two NFL seasons. Stonehouse posted a 53.1 average in 2022.

Stonehouse welcomes the challenge.

"The cool thing about what I went through this year is I feel like I know exactly what I need to do to be better than I was this year," Stonehouse said. "Like, I need to improve on plus-50s, and that sort of stuff. I feel like I know exactly what I need to do, and if I can just get back to where I was, I don't have any worry. I know what it takes. And, I enjoy the process of improvement."

## T'VONDRE SWEAT

TITANS ROOKIE DL T'VONDRE SWEAT SURPRISES HIS MOM WITH HER "DREAM HOUSE"

BY JIM WYATT TENNESSEETITANS.COM AUGUST 2, 2024

NASHVILLE – Titans rookie defensive lineman T'Vondre Sweat is a self-proclaimed "mama's boy."

And, for good reason.

Sweat said his mom has sacrificed a lot for him over the years, regularly working three jobs to make ends meet so her three sons could be more comfortable. There were times, Sweat said, when she didn't eat, just so her young boys could.

"Without my mom," Sweat said, "I wouldn't be here today. I can't say in words how much I appreciate her."

Sweat offered his mother, Lashunda Ross, more proof on Friday.

He surprised her with her "dream house."

It all unfolded this morning in Houston, when Ross was handed flowers as she walked into the house her youngest son bought for her.

She then watched a video with this message:

"I just want to thank you a lot for all you have done for me," Sweat, wearing a Titans shirt, said from Nashville, where he's in the middle of training camp. "I can't be more thankful for a mom like you. Everyone in the world already knows you're special to me. I just want to say: I love you, I love you, I love you. I want to thank you for everything you've done for me since I was a little kid with my other two brothers."

And...

"Mom, I just want to say: I finally got the house you wanted. Dreams do come true. I can't appreciate you

more. And, I hope you love your new home."

Sweat beamed with pride the day before, when he talked about his mother, and the opportunity he was getting to purchase her a home in Houston, Texas.

Sweat said his mom had been living in an apartment, but they began looking for homes for her in recent months, after he signed his rookie contract.

Growing up, Sweat said the family didn't have things easy. There was a point when his mom, himself, and his two brothers had to move into his aunt's apartment.

"There were six kids in one apartment," Sweat recalled. "And that's hard."

Lashunda Ross worked at a hospital, at a Foot Locker, and at other jobs to make ends meet.

Through it all, she attended all of Sweat's games, from his Pop Warner days to his high school playing days to his years at the University of Texas.

"She's always been my No.1 fan," Sweat said of his mom. "She's always been by my side."

Now, she has a new home, thanks to her youngest son, the baby of the family.

Sweat, selected in the second round of the 2024 NFL Draft, said he's thankful for having the chance to repay his mom for all she's done.

"I have to say, I appreciate the Titans, Miss Amy, Ran Carthon and everyone for believing in me and helping me with this opportunity. Without them believing in me, I wouldn't have the opportunity to help my mom like this," Sweat said.

"My mom, she's special. I love her to death, and I respect her so much. She's a very, very, very strong woman, and she's sacrificed so much. I can't say in words how much I appreciate my mom being in

my life, so I'm happy I can do this for her. And, for all the guys out there: Love your moms, man, because you only get one."

# NO SWEAT? TITANS NT T'VONDRE SWEAT MAKES NICE FIRST IMPRESSION IN ROOKIE MINICAMP

# BY JIM WYATT TENNESSEETITANS.COM MAY 12, 2024

NASHVILLE – Titans rookie T'Vondre Sweat looked like a dancing bear as he maneuvered his way through the stand up dummies at rookie minicamp over the weekend.

The 6-foot-4, 366-pound defensive lineman showed off some pretty nifty footwork and agility as he raced around the pads.

On another drill, Sweat exploded out of his stance, pushed past another pad, and then leveled a red dummy at the conclusion of a practice rep in individual drills.

Eyes of nearby spectators lit up, about the same way Sweat did when he heard a question from a trainer during a break in the action: Need some water?

"Hell yeah!," Sweat said before dousing his mouth.

Rookie minicamp is on the books for Sweat and the team's other firstyear players.

Two practices down and many more to go as the team's second-round pick does his best to get up to speed as quickly as possible in the NFL.

"I felt great," Sweat said. "Just being here, in Nashville, it's amazing. It was awesome to be out there. ... Anyone, when you haven't played football in a minute, of course you're going to come out with a little rust. But once you're going, you're going."

Sweat said he worked with other Texas Longhorns from the time the NFL Draft took place, and minicamp, to prepare himself.

This week, he'll be incorporated into work with the veterans in the

offseason program, with OTAs and a minicamp, on the horizon.

Titans Coach Brian Callahan said he was impressed with what he saw from Sweat right out of the gate.

"He looked good," Callahan said of Sweat. "I thought he moved well. You never know when guys get here, what they're going to look like. And I thought he did a nice job. Looked like the guy we saw on tape, which was good to see."

Sweat, who said during a conference call after being selected he wanted to play in the 350- to 355-pound range this fall, has already been in communication with team nutritionist Lauren Silvio about his diet

Sweat said he'll work with Silvio and the team's coaching staff to find "that perfect weight for me," but he's not sure what it will be at this point.

Already, Sweat said he's already gotten a pretty good feel for defensive line coach Tracy Rocker, a coach he plans to bust his rear end for on a daily basis. Rocker worked with Sweat on his technique on the practice field during rookie camp, stressing the importance of keeping his feet going forward in drills.

"As far as skill set, he's a big man and this is a big man's league," Rocker said of Sweat. "And, I think that definitely helps us up front. Hopefully this guy develops into what we all want him to be. It's going to take time ... but he wants to (be great)."

After his first weekend in Nashville, Sweat is even more excited to get going.

"I'm not here to prove anything," he said. "It's a blessing to be here, in this organization. Just getting to come out here, competing with my teammates, being the best for the team. It's pretty exciting.

"I have a lot to work on. I am not a perfect person, no one here is perfect. There's a lot of stuff I have to work on, and I just have to come out here, get better at my craft, and take it day by day."

# THE TWO SIDES OF TEXAS SUPERSTAR T'VONDRE SWEAT

# BY DAVE WILSON ESPN.COM DECEMBER 30, 2023

YOU CAN'T MISS T'Vondre Sweat. It's not just that he's 6-foot-4 and 362 pounds, although it has something to do with that.

But then you add the chain. It has a dinner-plate sized, diamond-encrusted medallion that says "MAKE 'EM SWEAT." He doesn't know how much it weighs, only that it sometimes hurts his neck.

"He's about 380 with that big chain on," said Jay Oliphant, Sweat's high school basketball coach.

Sweat loves the chain, which is inspired by the giant clocks Public Enemy rapper Flavor Flav wears. It's big, it's flashy.

It was also his mom's idea.

That makes sense because if you talk to anybody who knows Sweat, the first thing they'll tell you is that he's a mama's boy.

"You get out there and make 'em sweat," Lashunda Ross, his mom, said of the inspiration for the medallion. "They're nervous when they see you. They always have two people double-teaming you."

The medallion has a second side, though. One that people rarely see. And that was all Sweat's work. The back is covered with photos of his mom, his great uncle, his grandmother and greatgrandmother.

This is the duality of T'Vondre Sweat, the wrecking ball who is the physical embodiment of Texas' climb to its first College Football Playoff appearance. The goofy, funloving mama's boy is also the Big 12 Defensive Player of the Year and weeks ago claimed Texas' first Outland Trophy, given to the best

interior lineman in the country, since 1977.

He'll play a key role for the Longhorns on Monday when No. 3 Texas faces No. 2 Washington in the College Football Playoff at the Allstate Sugar Bowl (8:45 p.m. ET, ESPN/ESPN App) with the Longhorns looking to free up defenders to slow down the Huskies' dangerous passing attack.

"He is hard to move," Texas defensive coordinator Pete Kwiatkowski said Thursday. "He takes up a lot of space. Takes multiple blockers, and so that frees up the linebackers. Gives us a little bit more luxury to play with lighter boxes."

And Sweat has already served notice to the Huskies that he's ready.

"Let me see how I can say this ... They're a great group of guys, the O-line," Sweat said. "I mean, they won awards. They're just awards to me. You know what I mean? And they've got to face guys like us, so we'll see how it goes down."

He has made 'em sweat all year, following four years of unheralded dirty work on the D-line, with his highest accolade being named honorable mention All-Big 12 last year. He has managed to break out despite arriving as one of the lowest-ranked recruits on Texas' roster, a 3-star on a team that has long underachieved with superstar prospects.

He did it by putting on 100 pounds since leaving high school in Huntsville, a town of about 45,000 in East Texas about 70 miles north of Houston. He did it by smothering defenders -- Texas allowed just 80.9 rushing yards per game, fourth best nationally -- flexing and meanmugging all over the field.

None of this surprised his coach at Huntsville High, Rodney Southern, who told Sweat when he played for him that he'd eventually be an NFL player. But Southern is surprised at just how giant Sweat has become.

"The last time he came to my office, he walked in the door, stood in the doorway and I mean, he filled up the entire doorway," he said. "What you see now is just a bigger, happier version of what I had."



LIKE THE CHAIN, there are also two sides to T'Vondre Sweat.

"He plays like a bully," Texas nickelback Jahdae Barron said. "A bully, in my eyes, is somebody that wants something and takes things from whoever they want. That's who Sweat is as a player."

"Violent," linebacker Jaylan Ford said. "He makes big people look small. This dude's a beast. He's literally making people move out of his way."

When he's not on the field?

"Goofy," Barron said.

"I know everyone on the team," Ford said. "I'd say [Sweat's] probably the easiest person to talk to, honestly. He just talks to anybody and everybody. It doesn't really matter. He'll probably have a 30-minute conversation with the guy. He's probably the nicest, softest, down-to-earth guy."

He didn't even want to play football to begin with -- "I was a coward, I can't lie," he said of his early years in the sport -- but his mom and his aunt Lisa concocted a plan to help him get excited. Lisa would make cookies, and it was clear to five-year-old T'Vondre that if he scored, he'd get one.

"He'd look over to see if she had the cookies, then he'd take off running and make a touchdown," Ross said. "He was greedy, and he can eat." The reward system worked.

"Maybe that's why I'm so big," Sweat said.

Now, as a fifth-year senior, he's the second-biggest player on Texas' best team since 2009.

Not that he wasn't big at Huntsville. He was 6-4, 280, so athletic that he played at defensive end, once racking up 4.5 sacks in a game. He also starred on the basketball team, where he was named the district's defensive player of the year.

Sweat brags about how nice he was on the court, saying he could play any position from point guard to center.

"I've had a couple of good bigs at Huntsville, but he's the only big that I've had that could actually go out there at 260-plus pounds and he could guard a point guard, he can handle the ball, he can do a little of it all," Oliphant said. "He was telling you the truth on that."

Even while reminiscing and hyperbolizing, Sweat is humble. "I should gone D-III in basketball," he said.

Basketball spotlighted his athleticism, kept him in shape and showed how light he was on his feet, making him more attractive to Texas, where former defensive line coach Oscar Giles took a shine to Sweat. He started racking up offers, about 17 in all. But Texas made the most serious push to get Sweat to sign.

"We wondered why not many people were on him," said Bryan Carrington, the cornerbacks coach at Arizona State, who was one of Sweat's main recruiters at Texas when he was the Longhorns' director of recruiting. "He got offered by Texas A&M, Alabama, TCU, Missouri. But we didn't feel like those schools recruited him hard enough."

Sweat agreed, saying there was only one consistent school in his ear. "I really felt like they didn't want me," Sweat said. "Nobody was recruiting me hard but Texas and Coach Giles."

It might not have mattered anyway. Texas' location made all the difference for his priorities.

"I'm a mama's boy," Sweat said. "I didn't want to be so far but I didn't want to be so close."

And Sweat joked that growing up as a huge fan of Kevin Durant held a little sway, too.

"Honestly, the reason I came to Texas was because I thought I was going to meet KD," Sweat said.



SWEAT ARRIVED IN Austin and embraced his new home. He says he started connecting with people outside of football, but was getting a chance to get early playing time as well. Then, he went all-in, and fell in love with country music.

"I'd love to be buddies with Luke Combs," he said, saying "Crazy Beautiful" is his favorite song, adding he also is a huge fan of Morgan Wallen and Brett Young.

"Some of my teammates don't even like riding in the car with me," Sweat said. "Ride with me, you leave me alone. You're gonna listen to this."

And then he got to work in the weight room -- and at the dining table. "When you play at the University of Texas, one thing they do is make sure you eat," Sweat said. "You don't have to worry about food."

By 2021, Sweat packed on those 100 pounds and looked the part, but was uncertain of his future when Tom Herman was fired and Steve Sarkisian replaced him. But Sarkisian hired former Longhorns (and Alabama and NFL) defensive

line coach Bo Davis back, and he brought with him a reputation as a molder of NFL talent.

That fall, Texas was blown out at Iowa State, 30-7, and Davis got on the bus after the game and heard laughing. A recording of Davis' reaction was leaked to social media, and it wasn't pretty.

"This s--- ain't a game to me," Davis screamed. "If you think it's a game, get the f--- off this bus. I got my ass kicked and you motherf---ers were laughing."

It became an inflection point in the Longhorns' turnaround, something Sarkisian discussed this season after Texas went back to Ames and won, 26-16.

"I think you could feel the passion in Bo's voice," Sarkisian said. "Bo made it very clear that we're here to win championships and we're here to compete for championships and that's day in and day out ... The fact that people remember that, I think, is a good thing."

Last month, Sweat was on a podcast and said he was the player laughing, joking that he thought maybe the statute of limitations was up on it.

Davis didn't say if he knew, but the two have come a long way since that moment. Sweat says that Davis forged a brotherhood among the defensive linemen that has made all of them better, with Sweat and Byron Murphy becoming perhaps the best pair of tackles in the country.

"It's been fun coaching him because he's got some humor with him and you enjoy that," Davis said. "But he is serious about when it's time to go to work."

Davis' handiwork has been evident in Sweat's breakout season, which came in his fifth year after he decided to bypass the NFL for one last year at Texas.

"He added several zeros to the dollar amount he's gonna get and maybe a couple of commas," Southern said.

But the NFL will have its own assessment of his size.

"Some will question the value of a 360-pound defensive tackle in the first round, but I just really like the player and think he could help an NFL defense in any situation," Mel Kiper Jr. wrote in his most recent Big Board, where he has Sweat ranked as his No. 21 overall prospect.

In 2015, Alabama coach Nick Saban told ESPN that behemoth tackles like 6-5, 349-pound Terrence Cody, a two-time consensus All-American, were going out of style.

"Cody couldn't play for us now," Saban said. "It would be hard to put him in the game, the way it is now, and he was a great player for us. Five or six years ago, nobody could block the guy."

Davis was also Cody's D-line coach. But he said that doesn't hold true for Sweat.

With Sweat in the game, Texas gets pressure on opposing quarterbacks 38% of the time, compared to 31% when he's not, according to ESPN Stats & Info. Opposing quarterbacks complete 58% of their passes to 62% when he's out, and are off-target on passes 16% of the time compared to 7% when he's not on the field.

"A lot of guys are big, but they don't have any hip flexibility," Davis said. "[Sweat] can move like a 290-pound guy. He can turn and get skinny. That's the amazing part you see when you watch him and see the things he does."

Sweat said he's aware of the discussions, saying Davis let him know how to end them.

"If you don't want the weight to be an issue, go be a dawg," Davis told him. "Don't come to me, try to come out two or three plays. Go be you."

Sweat has been himself all year. And he and the Longhorns have reaped the rewards.

"His level of maturity and growth as a teammate has been awesome to watch," Kwiatkowski said. "He's a very influential guy in that locker room."

Sweat has piled up awards, helped lead Texas to the CFP and even got to catch a touchdown pass and strike a premeditated Heisman pose in the Big 12 championship game against Oklahoma State. "Scoring a touchdown in my first Big 12 championship game, and winning it was just amazing," he said. "I mean, it can't be a better feeling than that."

The big man has made 'em sweat all year.

# TEXAS LONGHORNS: T'VONDRE SWEAT'S PATH TO COLLEGE FOOTBALL STARDOM

# BY JOSH CRISWELL HOUSTON CHORNICLE DEC 14, 2023

T'Vondre Sweat has evolved into arguably the most-feared defensive lineman in college football over the course of his five years at the University of Texas. He's also a self-described mama's boy, something that shined through as the Big 12 Defensive Player of the Year accepted the Outland Trophy—awarded to the top interior lineman in the sport—late last week.

"I give all the shout out to my mom, man," Sweat said on the ESPN broadcast, donning a chain containing a photo of his mother, Lashunda Ross. "Without that woman, I wouldn't be able to do a lot of things. That woman just stayed on my neck 24/7, and all I can say is I love that woman to death."

Ross admits her son's words almost brought her to tears on national television, as her reaction was displayed on the screen in real time via a video feed.

"Aw man, I wanted to cry," Ross said. "I really wanted to cry when he was saying those words. I got very emotional when he was talking and saying that in front of the whole [country]. Everybody is watching, but it felt really good, and he tells me all the time.

"When he sees me or we're on the phone or before the game, he always tells me, 'Mom, I appreciate you. Thank you so much for everything and thank you for being there."

With a laugh, Ross credits herself for the light-hearted, fun-loving nature of Sweat's personality, something UT fans have become well-acquainted with. This was on full display during the Longhorns' Big 12 title game win over Oklahoma State—a victory that helped secure the program's first

College Football Playoff appearance—when Sweat checked in at tight end and caught a touchdown pass, which he celebrated by striking a Heisman pose that almost instantly went viral. "I spilled my whole drink," Ross recalled, failing to contain her laughter.

Hearing from these two paints the picture of a loving mother-son bond, but in terms of Sweat's ascent to college football stardom, the driving force behind his success goes deeper. In a time when high-level youth athletics is littered with helicopter parents constantly questioning coaches, Ross took a different approach—and one that's paid obvious dividends.

In Sweat's early football-playing years, Ross "used to be that mom that was like, 'Don't yell at my baby." But as she raised her sons, an understanding was developed that "dealing with boys, you have to be hard on them, you have to keep your foot on their neck." In Huntsville High School football coach Rodney Southern and basketball coach Jay Oliphant, Ross found partners who were more than willing to embrace this type of mentality.

"She's been very valuable in his life," Southern said. "She stayed on him, and she told me way back that she wanted me to stay on him. Obviously, that was easy for me. He's talented, he's a great kid, he's so fun-loving and happy, it wasn't hard to stay on a guy like that."

In Southern's 22 years as a head coach, he's told three players that they have an opportunity to play on Sundays in the NFL. The first two—Miami Dolphins tight end Durham Smythe and former Texas quarterback David Ash—were from his time at Belton High School in Central Texas, with Sweat being the third.

Between Southern and Ross, the pair ensured that Sweat attended as many college camps as possible. He ended up with roughly 17 Division I offers, ultimately choosing the Longhorns over the likes of

Alabama and other powerhouse programs.

"[Southern] came to me and told me that T is a special kid and he sees something in him, and he doesn't want him to go the wrong way," Ross said of a conversation they had nearly a decade ago. "I agreed with him, so if somebody is coming and telling me something about my kid, I'm not going to get mad. I'm going to help them. ... If he's not listening, not doing what he's supposed to do, get on him. I give you this permission, because you don't find that too much.

"That's what's wrong with a lot of parents now. They don't want nobody else to discipline their kids when they're in the wrong. I'm not that type."



University of Texas defensive tackle T'Vondre Sweat poses for photograph with his mother, Lashunda Ross.

Recently named the top interior lineman in college football, Sweat played on the edge throughout his entire high school career, in addition to lining up at tight end during his freshman season. He arrived at Huntsville around 220 pounds and gradually grew into his body frame, playing his final two seasons at roughly 285 pounds. He's now listed at 6-foot-4, 362 pounds, yet hasn't lost the quickness and agility that—combined with his overpowering strength and size—terrorized high school opponents.

## ADVERTISEMENT

Article continues below this ad

Sweat was a similarly dominant force on the hardwood, with double-digit rebound, three-plus block performances becoming the norm by his junior year. He contemplated skipping his senior season to focus on lifting weights, before coming to an agreement with Oliphant that both parties would be better off by him returning to the team. Huntsville proceeded to win the District 20-5A title, with Sweat being named the league's Defensive MVP.

"He was extremely quick on his feet," Oliphant said. "He could guard guards, he could guard wings, he was just an extension of talent. What he's doing now doesn't really surprise me at all because he's always been a good, superior athlete. ... Sometimes he would get a rebound and dribble it coast-to-coast. He could do almost anything he wanted to, and it speaks volumes on his talent and athletic ability."

Sweat found himself pondering another decision a couple years later, one that would've had significant ramifications had he followed through.

Ross remembers her son being "scared and nervous" around the time the COVID-19 pandemic hit during his sophomore year of college, and says he contemplated giving up at UT. Her message was direct, reminding Sweat that he didn't come this far to let it all slip away.

"My thing is we don't give up, we don't quit," Ross added. "I said, 'You've got this. We're in this together. Me and you are going to figure it out, and we're going to get through it together.""

According to Ross, Sweat responded, "Yes ma'am, I'm going to stick it out. I'm not going to give up," to which Ross noted, "That's the attitude I like to hear." Then Sweat added a promise, alluding to his likely future in the NFL.

"He said, 'One day, you're not going to have to work—and I'm going to

make that promise to you," Ross said. "He's sticking by what he said to me, and I'm going to hold him to his word."

#### NICK WESTBROOK-IKHINE

# TITANS WR NICK WESTBROOK-IKHINE LOOKING TO PROVE HIMSELF ONCE AGAIN

# BY JIM WYATT TENNESSEETITANS.COM JULY 1, 2024

NASHVILLE – Nick Westbrook-Ikhine arrived in the NFL in 2020 just looking to survive.

Signed as an undrafted free agent, Westbrook-Ikhine made the team that year.

Then he made it again in 2021.

And in 2022.

And then, 2023.

Would you believe he's now the longest tenured Titan on offense?

"I guess I'm the most senior," Westbrook-Ikhine said with a smile.

Now, Westbrook-Ikhine is looking to prove himself once again, to a new staff, and with plenty of changes around him.

"It's totally different," he said. "It's a completely different staff, system. It's cool, that I'm used to the people around the building, but it's all new. It's nice to get a fresh start in that way, but also a new opportunity moving forward."

A roster underdog in his first season in the NFL, Westbrook-Ikhine played primarily on special teams in 2020.

Since, he's earned roster spots, and playing time. In fact, he's turned into a regular contributor over the years at receiver, and on special teams.

While playing in 61 games, with 30 starts, over the last four seasons Westbrook-Ikhine has caught 94 passes for 1,276 yards and 10 touchdowns. He's scored at least three touchdowns in each of his last three seasons, and in 2023 he caught 28 passes for 370 yards and three scores. Westbrook-Ikhine caught 38

passes for 476 yards and four TDs in 2021, and 25 passes for 397 yards and three TDs in 2022.

This offseason, the Titans signed veteran receivers Calvin Ridley and Tyler Boyd, and they're expected to bolster a receiving corps that returns 12-year veteran DeAndre Hopkins.

Westbrook-Ikhine will do his part to carve out a role for himself once again, most likely vying with returning receiver Treylon Burks and others for additional snaps, and opportunities.

Westbrook-Ikhine is up for the challenge again, with challenges.

"Trying to delete the old terminology in my brain," he said. "I feel like that is always something tough when you go from one offense to another. There's a lot of similarities around the league, but trying to delete certain things that maybe I spoke a certain concept this way, but we all have to speak the same language moving forward.

"I feel like everyone is learning together, but I feel I do have a nice step up just being in a system that's similar for some years now. I know the concepts, so I know the details from prior offenses. So, I feel like I can help the young guys in those little details. I've always kind of picked up offenses pretty well, and I'm trying to pick it up as quickly as I can so I can be a guy (others) can go to when they have questions."

In many ways, Westbrook-Ikhine does feel like he needs make a name for himself again under new head coach Brian Callahan, and offensive coordinator Nick Holz.

But that's no different from when he first arrived, back in 2020.

"You definitely have to prove yourself," he said. "Complacency kills, so you can't be complacent. The fact that I've been here, going into year five, doesn't really mean anything. It's a totally new staff, and a totally new year, a new room.

"So, you always have to prove yourself in this league."

# THIS RECEIVER TOOK A DIFFERENT ROUTE

# BY DAVID BOCLAIR SI.COM JANUARY 19, 2022

NASHVILLE – Nick Westbrook-Ikhine readily admits it. He had a Plan B.

His first choice was to play football for a living, but he was not convinced it would happen. It did not help that he was not selected in the 2020 NFL Draft following a productive career at Indiana University.

"There was a time I was interviewing for jobs while finishing up my senior year at IU where [I thought] I just have to have that backup," he said. "You never know what is going to happen. But I knew I was going to have an opportunity and just figured I would make the best of what I have. That's really all I could ask for – to have this opportunity."

To say that he has made the most of it would be an understatement.

There were 35 wide receivers selected in the 2020 NFL Draft, and the Titans did not take any of them. Instead, franchise officials covered their bases with four undrafted players at that spot (they did not sign more than two at any other position). Krisitian Wilkerson (Southeast Missouri State) has appeared in four games with the New England Patriots, and Mason Kinsey (Berry College) made his NFL debut with the Titans this season but has not seen the field since. Kyle Williams (Arizona State) has never played in a game.

Westbrook-Ikhine, on the other hand, has played 30 out of a possible 33 games and has progressed from a special teams performer to a role player on offense to his current role as a significant contributor in the passing game. He was the Titans' second-leading receiver this season with 38 receptions for 476 yards and four touchdowns. In the three games A.J. Brown spent on injured reserve,

#### NICK WESTBROOK-IKHINE

it was Westbrook-Ikhine who played more snaps than any of the team's other wide receivers.

Only 19 of wide receivers drafted in 2020 have caught more passes through their first two seasons than Westbrook-Ikhine, who has 41 for 509 yards and four touchdowns. Just 14 have more touchdown passes.

"There's definitely times I'm sitting at the house and I kind of realize the position I'm at and the blessing I have to be on this team (and) have a role – a solid role – on this team," Westbrook-Ikhine said. "Yeah, I'm definitely proud of what I've been able to accomplish."

That road from obscurity to importance makes Westbrook-Ikhine the exception Saturday when the Titans host the Cincinnati Bengals in a matchup that features a handful of sure-things – or as close to it as you can get.

Combined, the offenses include two wide receivers who were top 10 overall picks – Tennessee's Julio Jones (sixth, 2011) and Cincinnati's Ja'Marr Chase (fifth, 2021) – and three others who were second-round selections – Tennessee's A.J. Brown (2019) and Cincinnati's Tee Higgins (2020) and Tyler Boyd (2016).

All of them have lived up to expectations. Jones, Brown and Boyd have multiple 1,000-yard seasons to their credit, and Jones is one of the NFL's all-time leading receivers. Higgins topped 1,000 receiving yards for the first time this year, and Chase set an NFL rookie record with 1,455 this season.

Westbrook-Ikhine won't be mentioned in the same breath as any of them anytime soon, but – in the most literal sense – he absolutely is in their league.

"We have always had confidence in (Westbrook-Ikhine)," coach Mike Vrabel said. "I think he has developed. ... He blocks for us. He plays on special teams. He knows multiple positions. Those types of players are very valuable to a team."

Even if they are not obvious choices from the outset.

Or, if they question whether they belong every now and then. Westbrook-Ikhine, for example, admits to occasional insecurity about his career choice.

"I feel like that's just a natural human thing," he said. "Doubt creeps in at times. I feel like it kind of shows its head when you play poorly because there's doubt in your mind. I just have to kind of roll with those punches and realize what God put me on this earth to do – this gift and talent he gave me – and try to use it to the best of my ability."

#### JOSH WHYLE

# TITANS TE JOSH WHYLE WORKING TO CONTRIBUTE MORE IN YEAR 2

# BY JIM WYATT TENNESSEETITANS.COM JUNE 7, 2024

NASHVILLE – When Josh Whyle looks back at his rookie year, he's far from satisfied.

A year later, the Titans tight end has a new outlook.

"I was out for six games last year, and I wasn't too happy about that," Whyle said after a minicamp practice this week. "We didn't win a lot last year, so that's no bueno. But going into this year, having a full offseason, and coming into your second year, it's so much different than your rookie year.

"As a rookie, you are just trying to survive. Now, you are able to breathe. The game slows down a little bit. And I've felt that a lot so far this year. So, I am really excited to keep moving in that direction."

Drafted in the fifth round of the 2023 NFL Draft out of Cincinnati, Whyle ended up playing in 11 games for the Titans in his injury-shortened season in 2023, with three starts. He totaled nine receptions for 94 yards and a touchdown, along with a tackle on special teams.

Heading into 2024, there's optimism surrounding the 6-foot-7, 248-pound Whyle, from his coaches, and teammates.

"He's had a great offseason, I'll start with that," offensive coordinator Nick Holz said of Whyle, who set the school record at Cincinnati for career touchdowns (15) by a tight end. "(Josh) has really good ball skills for a big guy. So that kind of target, especially in the red zone and on third down and things like that. He's more of a matchup (problem) than he is probably given credit for. So, we'd love to get him in some of those 1 on 1 situations (because) he

has so much height and he has really good ball skills."

Titans quarterback Will Levis has seen a different Whyle in Year 2.

Levis and Whyle are good buddies, on the team, and away from the facility.

The two regularly golf together, and hang out.

"I love Josh," Levis said of Whyle. "He's a juice guy that we have on this team, and it's been cool to see him come out of his shell, and to be a fun presence in this locker room. He works his tail off, he is prepared every day. He puts a lot on himself; I feel like that is why we're pretty similar. Ever since we came in here as rookies, we have kind of been hip to hip, being able to keep ourselves accountable. He's made huge strides - you can tell just from the moment he got here for workouts, he really worked on himself and his body and how he's going to approach this year. It has paid off for him a lot, and I'm looking forward to continuing to see him develop."

Whyle said he's done his best to prepare himself for Year 2.

Physically, he feels leaner, and stronger, even though he said he's roughly the same weight.

"But it's better weight," Whyle said.
"I feel good."

In the coming weeks and months, he'll gear up for a second NFL season he's excited about.

The team is different, from coaches to players. At the tight end position, Whyle returns alongside Chig Okonkwo, while veteran Nick Vannett joined the team over the offseason.

"Right now, it's so early," Whyle said. "I just want to contribute to the team any way I can, any way they ask me to. So that is what we're working to do right now.

"But it's all been really exciting, (the changes). It's been really cool, to

meet all the new guys, and just as an offense in general, being so dynamic. We have a lot of playmakers on this team, and I think right now it is time to figure out what everyone can do and put them in the best spots for their skill set."

JAMES WILLIAMS
WATCHED EVERY NFL
DRAFT PICK BEFORE
TEARS STARTED WHEN
TENNESSEE TITANS
CALLED AT NO. 242

# BY GEORGE ROBINSON NASHVILLE TENNESSEAN APRIL 27, 2024

James Williams never turned away from the television.

Miami's 6-foot-4, 228-pound football star sat through three days of the 2024 NFL Draft waiting with friends and family who didn't say much as names flew off draft boards and landed with the league's 32 teams. And Williams waited patiently.

When the Tennessee Titans called toward the end of the draft, Williams was so emotional, he broke down, realizing his dream wouldn't have to be delayed as the Titans made him the 22nd pick of the seventh round (242nd overall) on Saturday.

"It was very emotional for me," Williams said. "Waiting to see my name called, to be the first one of my family to hear my name called. It was a blessing and I thank God for that, most importantly. It was a amazing phone call and it broke me down."

A hard hitter from Fort Lauderdale, Florida, Williams started 12 games last fall as a safety with the Hurricanes and had a career-high 73 tackles. He had four interceptions and 13 pass break-ups in his career. But he'll make the switch to linebacker with the Titans.

"It's a great adjustment, I just have to do some learning but I'm ready for it and embrace it," Williams said.

Despite being chosen 15 spots from the final selection of the draft, Williams wasn't fazed. He talked about his eagerness to arrive in Nashville, a city he's never been to and knows very little about but is also anxious to start the process of transitioning to linebacker. "It's a whole new position for me," he said. "I've got to learn a whole new thing from square one so I'm embracing it, I'm open, I'm willing to do it. I'm dying to do it. I can't wait to get up there."

Williams had more than 30 offers that included Tennessee, Alabama, LSU, Georgia, Michigan, Vanderbilt and Ohio State. He was a five-star prospect by 247Sports, ranked as the No. 1 safety and No. 13 overall prospect in the 2021 class.

The Hurricanes put him at safety but quickly found out he could shift down into the box as an extra linebacker. The Titans' made Williams the fourth of five defensive players chosen in this draft, including Texas defensive tackle T'Vondre Sweat (second round), North Carolina's Cedric Gray (fourth), Louisville's Jarvis Brownlee (fifth) and Michigan's Jaylen Harrell (seventh).

Williams said Gray was one of the Titans' best picks and Williams is already familiar with Brownlee, a Miami native.

"He's somebody I always competed with and helped me be the best version of James, so I appreciate him for that," Williams said about Brownlee. "And getting to be on the same team (with him) is amazing."

"Tennessee is on to something," Williams added. "They really want something, and they got something. For sure."

# TITANS DEFENSE TRANSFORMED INSIDE THE MIND OF 'CUT MAN' DENNARD WILSON

# BY PAUL KUHARSKY PAULKUHARSKY.COM AUGUST 18, 2024

NASHVILLE, Tenn. – As the older brother by about two years, Rashad Wilson always got the front seat in the blue Jeep Grand Cherokee when he and Dennard rode with their dad, Tyrone.

With one exception.

When the three Wilson men drove home from Dennard's DeMatha High School football games, Dennard got shotgun.

Dad had wisdom to impart.

The Titans' first-year defensive coordinator was a strong two-way player at DeMatha, a place where he returned to coach between his two tries at playing in the NFL and discovered what he would do for a living.

Many who have worked with him in the past, or are with him now, identify Wilson as a spectacular motivator and teacher of aggressive football with a high-energy way of identifying with his players and instilling accountability.

A good share of the team's hopes rest on his ability to turn around a unit infused with new players, many with question marks regarding age and injury history, into an effective group that can move the Titans well up from 28th in expected yards per play.

"My dad never allowed me to say the word 'can't," Wilson said. "I would get in trouble for saying 'can't.' He would say, 'You can do anything you set your mind and you work at, so you can't say the word can't when you're talking about yourself.' He was a former football coach, a former player. He used to show me tough love. He always wanted me to do the little things correct, never skip steps. You've got to go from A to B. If you get it, now you can move to C.

So Wilson grew up staying on the course, determined to conquer the small stuff and win dad's approval following his methods and then those of DeMatha coach Bill McGregor, who still runs the program.

Tyrone Wilson would watch practice and games from afar, never interfering with McGregor, but always with an eye on those details.

The rides home after the games ranging from 15 to 35 minutes became some of the biggest schoolings of the week. Sometimes agonizing ones.

"This was the only time I could sit in the front seat," Dennard Wilson said. "From wherever we played until we got home, he was teaching me a lesson. 'You scored three touchdowns, but you didn't run to the ball on these couple plays.' 'You gave up a play because you weren't looking at the right things.'

"It was always the little things that he just harped on, over and over and over again. To the point where I couldn't stand the rides home. But once we got to the house, it was done. He was always teaching me something and creating this drive to do the little things right. He created this thing where if I attack it the right way, I can accomplish it."

Now when he's got something he needs to sort out he leans on his dad along with his wife, his brother and an older cousin -- Damon Wilson, head coach at Morgan State - sounding boards with different perspectives.

\*\*\*

Wilson played four years at Maryland, appearing in 40 games, starting 32 and earning honorable mention All-ACC as a senior.

The Terrapins won the conference in 2001 and lost the Orange Bowl to Florida. Coach Ralph Friedgen then

interviewed for the head job with the Tampa Bay Buccaneers, and his college roster was very upset.

The players were doing winter workouts in the gym in February and Friedgen's future was all the talk.

Guys came into my suite and they said, 'Do you see this about Ralph leaving?' Because it's 'All about Maryland,'" Wilson recalled. "We just had success and Maryland was a place that wasn't winning."

Wilson hatched a plan: The players would show up for their 5 am workout, but once they got to the gym, no one would change into their workout clothes. When Friedgen came in, Wilson would confront him

"Ralph came in there with his cup of coffee and a couple other coaches and I told the boys, 'Let's go," Wilson said. "Some of them probably didn't believe I was going to do it. Then they were nervous. I walked up to him and I asked him, I said 'Ralph man, you talk about Maryland being all in, us building something, but we saw you interview. I got one question: Are you in or are you out?"

"He looked at me with this look and said 'I'm in."

It came naturally and easily to Wilson. He and his teammates were sold that Maryland was a special place. Was it special to the guy who did the selling?

In an AP report, Friedgen said it was something he had to look into from a monetary standpoint.

"We have a long way to go here," he said of Maryland. "I know what I have here. Sometimes you don't know what you'll have in other places."

The Bucs wound up trading for Jon Gruden.

Wilson thought he'd be a late-round draft pick, but never heard his name called.

Every undrafted player comes into the league via a patron, a scout or coach who saw something.

Wilson's was Steve Jackson, the defensive back who was a third-round draft pick by Houston out of Purdue in 1991 and played for the franchise through the Super Bowl season as the Titans in 1999. Jackson is now in his second stint as a Titans' coach, overseeing the safeties. He coached in Washington from 2004-11.

"We drafted Sean Taylor, same year, and then Dennard was an undrafted free agent," Jackson said. "Once they got out on the field, you couldn't tell which one was which. You would have thought that it was Dennard who was the fifth pick in the draft versus Sean.

"He took control out there, he got everybody lined up. The same piss and vinegar you see in him now was the same way he was back then as a little chubby undrafted free agent. He ended up getting hurt, but he never missed a day, he wanted to learn. When someone puts that much in, they do it for a reason, because there is something in them, a burning desire to be great. It's just who he is and he hasn't changed."

A few weeks into camp right before Washington's first preseason game against Baltimore, Taylor hit a receiver in practice and Wilson went up for an interception of the tipped ball. He came down and his foot got stuck on the turf. His body went the other way, breaking his fibula.

He caught the ball – Jason Campbell threw it, he thinks -- but he couldn't walk. A pin was inserted in his left leg that had to be taken out later, during seven months of rehabilitation.

"He was really doing a great job competing for a great spot," said Gregg Williams, who was Washington's defensive coordinator and assistant head coach when Wilson arrived.

In 2005, Wilson was out of the league, taking his first turn at DeMatha where he coached DBs including Rodney McLoud, who is about to play his 13th NFL season and Kenny Tate, who played at Maryland.

"That's when I really fell in love with coaching," he said. "... That's where the passion for coaching really came."

The kids responded to him.

"Whatever he said was gospel," said McGregor, the DeMatha coach.

A year later Wilson took one more crack at the NFL, back with Washington, but he tore the MCL in his right knee.

He returned to DeMatha for three seasons, was a grad assistant at Maryland, scouted for the Bears for two seasons and then started his NFL coaching path: Five years with the Rams that came with a reunion with Williams, four years with the Jets that started with another big mentor in Todd Bowles, two with the Eagles, one with the Ravens.

Bowles remembers his interview with Wilson in 2017, after Jeff Fisher's Rams' staff was blown up.

"My first impression was how he knew more than just the secondary upon the first meeting and how detailed he was in all of his position work, not just the secondary," the Buccaneers coach said. "He knew where everybody was supposed to be. I knew he was going to be more than a DB coach.

"It's very uncommon. You get a lot of people who are very good at their position and that's that. But then you get a few guys who can see the entire defense and understand what the offense is trying to do to them and can explain it, and can teach it and can coach it. And he can do all of that."

\*\*\*

Titans players quickly took to the new vibe Wilson brought from Baltimore, where he was defensive backs coach in 2023.

Wilson coached Jamal Adams for the defensive back's first three seasons in the league, which culminated with two Pro Bowls and a First-Team All-Pro appearance.

"He's a unique guy in the way he attacks – and when I say attacks, not in a vicious way – but attacks players to bring out the best in them," Adams said. "He definitely challenges each and every player, he doesn't sugar coat anything, he keeps everything straightforward. He's all about accountability. What makes him very, very special is how smart he is and how much game he gives to a player, younger players, how he develops them through years of being with them.

"You have to be around him to really understand where he's coming from. I feel like if you don't have a tough coach, how are you going to get better? And obviously all the great players want to be coached hard. He's one of those guys that's going to bring it out in you."

Callahan said it's "cool" to watch Wilson work. Because Callahan is a play-calling head coach his defensive coordinator has an extra degree of power. It's the most-coveted sort of coordinator job, basically a "head coach, defense" role.

"He's a great presenter in the meeting room, his energy, his entertainment value I think is exceptional," Callahan said.

Wilson said he likes to build a meeting to the point where he gets guys on the edge of their seats.

He's also helped reshape a roster that's often been thin in the defensive backfield to one that's strong on the back end and has a blitzing mentality formed under Williams and Bowles.

"All players at this high, high level want to be the toughest, most physical, most aggressive that they can be," Williams said. "When

you're the same as a coach, it's an easy buy in both ways. Then on top of that, being that way can hide some deficiencies too."

Coaches talking about players feeling ownership can feel like lip service.

It's still early to tell about some of the Titans' early judgments. The two-year \$15.5 million contract with \$5 million guaranteed for Kenneth Murray was hardly an outrageous deal. The big role as the team's primary inside linebacker was a surprise, however. With the Chargers, Murray didn't appear to be an instinctive player.

But the Titans are asking him to think less, just believe what he sees and go play, and so far it seems to be a philosophy that is freeing him.

"Coach Dennard is a tremendous leader of men, he empowers players," Murray said. "He's definitely done that with me and I'm extremely grateful for that. It means a lot to me and I'm trying to go out there and be the best version of myself for him."

Wilson is hard and demanding on his players, just as his dad was on him. He looks to stress players in practice, then be calm during games, allowing them to play and be free.

"I look at myself as their cut man in the ring," he said.

He's the driver now, his players riding shotgun, getting the wisdom. It may be hard to hear at the time. But it's well-intentioned and the payoff should be worth it.

"When you look back at it, you still remember it," Wilson said. "I think I made my dad the happiest when I went to Maryland. My dad was at every practice. He was nowhere near the field. Even at the game, he'd go sit up the hill by himself. He's not going to interrupt the coaches; he allowed the coaches to coach. He was all about the hustle, the effort stuff.

"When I was at Maryland, I remember having a conversation with my dad. I told him, 'You don't have to come up here no more, I got it.' It was like, 'I know what you were doing, I got the message, I can go up here and I can handle it on my own. I think that made him extremely happy because he knew I learned from what he was doing."

#### DENNARD WILSON

NEW TITANS DC
DENNARD WILSON AIMS
TO COACH WITH
"ENTHUSIASM UNKNOWN
TO MANKIND"

# BY JIM WYATT TENNESSEETITANS.COM APRIL 11, 2024

NASHVILLE – Since Dennard Wilson was hired as defensive coordinator of the Titans, the team has made some key additions to bolster the defense.

Former Bengals cornerback Chidobe Awuzie was acquired in free agency, and then the team traded for former Chiefs cornerback L'Jarius Sneed.

Linebacker Kenneth Murray Jr. (Chargers) and defensive lineman Sebastian Joseph-Day (49ers) are intriguing new pieces, and the coaching staff will work to get the most out of them following the departure of starters Azeez Al-Shaair and Denico Autry.

At the same time, teams across the division have gotten better. The Texans, the defending AFC South champs, for instance, recently acquired former All-Pro wide receiver Stefon Diggs. He'll join what was already a formidable offensive unit.

Wilson, hired by head coach Brian Callahan back in February, said he's focused on the Titans.

"Really, I don't focus on what other teams have," Wilson said. "To me, they're nameless faces. We are going to play a certain style. We are going to play with confidence. So, it doesn't matter who they have on (the other) team. It's 11 versus 11, and in terms of the defense, it's 11 versus 1 – it's 11 versus the ball.

"So, you can get a whole lot of receivers, a whole lot of weapons. But there's only one ball. And it's our job to surround the football and take it away."

Wilson, who has 12 years of NFL coaching experience, arrived in Tennessee with an impressive resume.

He spent one season (2023) in Baltimore as Defensive Backs coach, and prior to joining the Ravens, Wilson spent two seasons with the Eagles, first as Defensive Backs coach (2021) and then as Defensive Passing Game Coordinator/DB's (2022). Before that, Wilson spent four seasons (2017-20) with the Jets as Defensive Backs coach (2017-18) and Passing Game Coordinator/DBs (2019-20).

Wilson entered the NFL as a coach in 2012 with the St. Louis Rams as a Defensive Quality Control coach. In 2015 he was elevated to Defensive Backs coach. Prior to joining the NFL coaching ranks, he spent four years (2008-11) as a pro scout for the Bears.

On Wednesday, during the first week of the team's offseason program, Wilson smiled big when discussing some of the team's new players, and the returning ones.

He knows the defense is a work in progress, on paper, and ultimately, on the field. New players will be added via the draft, and free agency.

Earlier this week, the first slide he showed his new players on power point read: Opportunity is now here.

Wilson said he plans to "coach the hell out of is players."

He's loves the early interaction as the process begins.

"It's been outstanding. It's been great," Wilson said. "The first couple of things, this week, it's about a building block, it's about creating a foundation, it's about establishing culture. It's about setting a precedent about where we are going, what we need to get there, and how we are going to get there. And have been extremely receptive. As a coaching staff, myself included, we come out here and try to have enthusiasm unknown to mankind, to get these guys to come

back and want to be coached, and want to be around us. So it has been very receptive. Guys are buying in, guys are learning every day, and we're just stacking bricks and stacking bricks until we build a wall that is strong."

TITANS DC DENNARD
WILSON TO TAKE PART
IN THE NFL'S COACH
ACCELERATOR
PROGRAM AT THE
LEAGUE MEETINGS NEXT
WEEK IN NASHVILLE

# BY JIM WYATT TENNESSEETITANS.COM MAY 16, 2024

NASHVILLE – First-year Titans defensive coordinator Dennard Wilson will be among the coaches taking part in the 2024 Coach Accelerator Program at the NFL meetings next week in Music City.

The Springs Meetings are scheduled for May 20-22 in Nashville.

The Accelerator program is part of the league's efforts to strengthen the pipeline of diverse coaching candidates. It serves as a platform for clubs and owners to engage with qualified coaching candidates from diverse backgrounds.

Candidates can build relationships with club owners and executives and further develop and hone their leadership skills. To date, the program has successfully contributed to an increase in diverse candidates being interviewed for open positions, and many past participants have been promoted and hired into more senior coaching positions.

While with the San Francisco 49ers, Ran Carthon took part in the NFL's Front Office Accelerator Program prior to be hired as General Manager by the Titans.

"Developing diverse coaching talent through the Accelerator program is a key priority," said NFL Commissioner Roger Goodell. "In its fifth iteration, this program continues to be an effective avenue for club owners and executives to be exposed to the skillset and unique backgrounds of highly qualified coaching candidates, and for the program's participants to network with one another and engage in professional development sessions."

Wilson, who joined the Titans earlier this this offseason, has 12 years of NFL coaching experience, including nine seasons coaching defensive backs.

Wilson spent one season (2023) with the Baltimore Ravens as Defensive Backs coach. Prior to joining the Ravens, Wilson spent two seasons with the Philadelphia Eagles, first as Defensive Backs coach (2021) and then as Defensive Passing Game Coordinator/DB's (2022).

Wilson spent four seasons (2017-20) with the New York Jets as Defensive Backs coach (2017-18) and Passing Game (2019-20). Coordinator/DB's Wilson entered the NFL as a coach in 2012 with the St. Louis Rams as a Defensive Quality Control coach. In 2015 he was elevated to Defensive Backs coach. Prior to joining the NFL coaching ranks, he spent four years (2008-11) as a pro scout for the Chicago Bears. He originally entered coaching as a Defensive Backs coach for his high school alma mater, DeMatha Catholic (MD) from 2004-06. He also spent two seasons (2007-09) at the University of Maryland as a graduate assistant.

In addition to networking and personal development programming, the league will provide coaches with insight to future initiatives, both on and off the field, to contextualize how the game will continue to develop and where the NFL is evolving.

"Since its inception, the Coaching Accelerator has prepared candidates to succeed in various coaching roles while cultivating relationships with executives and kev decision makers," said Mark Wilf, Minnesota Vikings owner and president. "The program proves to be mutually beneficial for participants and clubs as it breaks down barriers to access and educational tools vital for success. I am proud of the progress already made and look forward to seeing the continuous growth of the Accelerator."

# 

UPDATED THROUGH LAST WEEK'S GAME THE NON-ABRIDGED HISTORY IS AVAILABLE IN THE 2024 TITANS MEDIA GUIDE

# 2023 SEASON (6-11 REGULAR SEASON) · 4TH PLACE AFC SOUTH

DATE	OPPONENT	SCORE	W/L	ATT
Sept. 10	at New Orleans	15-16	L	70.024
Sept. 17	LA. CHARGERS	27-24*	W	67,438
Sept. 24	at Cleveland	3-27	L	67,919
Oct. 1	CINCINNATI	27-3	W	68,951
Oct. 8	at Indianapolis	16-23	L	65,287
Oct. 15	BALTIMORE	16-24	L	61,011
Oct. 29	ATLANTA	28-23	W	68,008
Nov. 2	at Pittsburgh	16-20	L	65,969
Nov. 12	at Tampa Bay	6-20	L	62,725
Nov. 19	at Jacksonville	14-34	L	67,175
Nov. 26	CAROLINA	17-10	W	62,493
Dec. 3	INDIANAPOLIS	28-31*	L	65,262
Dec. 11	at Miami	28-27*	W	66,068
Dec. 17	HOUSTON	16-19	L	66,219
Dec. 24	SEATTLE	17-20	L	60,181
Dec. 31	at Houston	3-26	L	71,517
Jan. 7	JACKSONVILLE	28-20	W	63,744
* Overtime				
		TITANS	3	OPP
Total First D	owns	298	3	334

	TITANS	OPP
Total First Downs	298	334
Rushing	103	103
Passing	158	189
Penalty	37	42
3rd Down: Made/Att	71/212	89/231
3rd Down Pct.	33.5	38.5
4th Down: Made/Att	11/20	12/21
4th Down Pct.	55.0	57. <b>1</b>
Possession Avg.	29:14	30:46
Total Net Yards	4913	5697
Avg. Per Game	289.0	335.1
Total Plays	1002	1096
Avg. Per Play	4.9	5.2
Net Yards Rushing	1846	1831
Avg. Per Game	108.6	107.7
Total Rushes	444	480
Net Yards Passing	3067	3866
Avg. Per Game	180.4	227.4
Sacked/Yards Lost	64/445	45/315
Gross Yards	3512	4181
Att./Completions	494/304	571/387
Completion Pct.	61.5	67.8
Had Intercepted	11	6
Punts/Average	80/50.1	69/46.8
Net Punting Avg.	80/43.0	69/41.5
Penalties/Yards	110/882	98/776
Fumbles/Ball Lost	19/9	19/8
Touchdowns	31	33
Rushing	16	10
Passing	14	20
Returns	1	3
BY PERIODS 1 2	3 4	OT PTS

Team		58	118	5	9 6	4	6	305
Opponents		62	97	8	8 11	1	9	367
SCORING	TD	RU	PA	RT	PAT	FG	S	TP
Folk	0	0	0	0	28/30	29/30	0	115
Henry	12	12	0	0			0	72
Hopkins	7	0	7	0			0	42
Westbrook-lkh	ine 3	0	3	0			0	20
Spears	3	2	1	0			0	18
Levis	1	1	0	0			0	6
Molden	1	0	0	1			0	6
Okonkwo	1	0	1	0			0	6
J. Simmons	1	0	1	0			0	6
Tannehill	1	1	0	0			0	6
Whyle	1	0	1	0			0	6
Hooker	0	0	0	0			0	2
Team	31	16	14	1	28/30	29/30	0	305
Opponents	33	10	20	3	29/30	46/47	0	367

#### 2-Pt Conv: Westbrook-Ikhine,TM 1-1, OPP 1-2

FUM/Lost: Levis 7/4, Tannehill 4/0, Garror 2/2, Moore 1/0, Philips 1/1, Spears 1/0, Stonehouse 1/1, Willis 1/1, Zentner(TM) 1/0

DURUNG		V 1.		4.0	
RUSHING	No	Yds	Avg	Lg	TD
Henry	280	1167	4.2	69	12
Spears	100	453	4.5	23	2
Tannehill	17	74	4.4	23	1
Levis	25	57	2.3	11	1
Moore	2	39	19.5	38	0
Willis	5	21	4.2	11	0
Burks	5	18	3.6	9	0
Ward	3	11	3.7	8	0
Hopkins	2	9	4.5	5	0
Okonkwo	2	6	3.0	4	0
Hooker	1	2	2.0	2	0
Zentner	1	0	0.0	0	0
Stonehouse	1	-11	-11.0	-11	0
Team	444	1846	4.2	69	16
Opponents	480	1831	3.8	56t	10

RECEIVING	No	Yds	Avg	Lg	TD
Hopkins	75	1057	14.1	61t	7
Okonkwo	54	528	9.8	39	1
Spears	52	385	7.4	48	1
Westbrook-Ikhine	28	370	13.2	33t	3
Henry	28	214	7.6	46	0
Moore	22	424	19.3	49	0
Burks	16	221	13.8	70	0
Philips	15	181	12.1	29	0
Whyle	9	94	10.4	24	1
Wesco	1	21	21.0	21	0
Kinsey	1	6	6.0	6	0
Rader	1	6	6.0	6	0
Dowell	1	3	3.0	3	0
J. Simmons	1	2	2.0	2t	1
Team	304	3512	11.6	70	14
Opponents	387	4181	10.8	59t	20
INTERCEPTIONS	No	Yds	Avg	Lg	TD
Murphy-Bunting	2	12	6.0	10	0

vg Lg 5.0 10 4.0 44t	0
	-
.0 44t	1
3.0 18	0
0.0 10	0
2.0 2	0
.3 44t	1
2 20	1
Ī	4.3 44t 9.2 29

PUNTING	No	Yds	Avg	Net	тв	In	Lg	В
Stonehouse	53	2812	53.1	43.9	10	28	74	1
Zentner	24	1,115	46.5	41.4	2	8	64	0
Folk	2	81	40.5	39.0	12	36	74	1
Team	80	4008	50.1	43.0	12	36	74	1
Opponents	69	3231	46.8	41.5	2	26	63	0

PUNT RETURNS	No	FC	Yds	Avg	Lg	TD
Garror	21	5	159	7.6	15	0
Kinsey	11	6	100	9.1	21	0
K. Jackson	6	3	48	8.0	14	0
Philips	4	0	23	5.8	12	0
Team	42	14	330	7.9	21	0
Opponents	29	19	328	11.3	70	0
KICKOFF RETURN	NS	No	Yds	Avg	Lg	TD
Spears		13	270	20.8	33	0
Moore		4	89	22.3	26	0
Philips		1	13	13.0	13	0
Team		37	792	21.4	37	0
Opponents		32	648	20.3	54	0

FIELD GOALS	1-19	20-29	30-39	40-49	50+
Folk	0/0	9/9	9/9	6/6	5/6
Team	0/0	6/6	7/8	6/8	1/2
Opponents	0/0	7/7	10/10	6/7	2/3

Bullock: (50G,27G,31G,45G,29G)(33G,41G)(44G)(53G, 35G) (27G,53G,34G)(26G,27G,38G)()(36G,36G,48G) (38G,51N,27G)() (53G)(24G,46G)(28G,23G)(45G)(33G) (53G)() OPP: (26G,33G,52G)(27G,30G,33G)(48G,52G)(21G) (43G 35G 28G)(41G 28G 23G 29G 20G 36G)(29G 49G 39G) (29G,30G)(25G,35G)(30G,25G)(50G)(23G,46G, 23G,28G) (44B.20G.31G)(23G.27G.53G.54G)(28G **OPP:** (26G,33G,52G)(27G,30G,33G)(48G,52G)(21G)

(43G,35G,28G)(41G,28G,23G,29G,20G,36G)(29G,49G,39G) (29G,30G)(25G,35G)(30G,25G)(50G)(23G,46G,23G,28G) (44B,20G,31G)(23G,27G,53G,54G)(28G,27G) (28G,38G,27G,51G) (44G,30G)

Autry 11.5, Landry 10.5, Key 6, J. Simmons 5.5, Edmunds LG 2.5, Edmunds TM 2.5, Al-Shaair 2, McCreary 2, Davidson 1, Gibbens 1, Gipson 1, Johnson 1, Tart 1

## TM 45, OPP 64

TACKLES (Total-Assists-Solo)

Al-Shaair (163-84-79), Gibbens (92-55-37), McCreary (86-62-24), Hooker (80-65-15), Molden (72-47-25), Landry III (69-45-24), Murphy-Bunting (57-42-15), Autry (50-30-20), Byard (47-30-17), Fulton (46-37-9), Simmons (44-30-14), Wallace (42-33-9), Avery (31-27-4), Key (30-17-13), Johnson (24-11-13), Garror (22-19-3), Peko (22-12-10), Tart (21-15-6), Rice (17-8-9), Weaver (16-8-8), Edmunds (15-12-3), Reese IV (15-8-7), Davidson (10-6-4), Jones (8-0-8), McLendon (8-3-5), Brown (7-5-2), Coburn (7-2-5), Gipson (6-1-5), Wallow (6-5-1), Bohanna (4-2-2), Blacklock (2-1-1), Campbell (2-1-1), Carter (2-1-1), Jackson (1-0-1), Vildor (1-1-0)
Team Totals: 1,127-723-404

## **USUAL STARTING LINEUP**

#### OFFENSE

Nick Westbrook-Ikhine (15) WR Trevon Wesco (88) Andre Dillard (71) LT Peter Skoronski (77) Aaron Brewer (55) RG

Daniel Brunskill (60)
Dillon Radunz (75)/Chris Hubbard (66) RT TF

Chig Okonkwo (85) DeAndre Hopkins (10) WR

QB Will Levis (8)/Ryan Tannehill (17) Derrick Henry (22)

Denico Autry (96) DE NT Teair Tart (93) Jeffery Simmons (98) Harold Landry III (58) Azeez Al-Shaair (2) DT OLB ILB ILB Jack Gibbens (50) OLB CB Arden Kev (49) Roger McCreary (21) Sean Murphy-Bunting (0) СВ Elijah Molden (24) Amani Hooker (37) CB Kristian Fulton (26)

#### SPECIALISTS

Nick Folk (6) Rvan Stonehouse (4) PR Mason Kinsey (12) KR Tyjae Spears (32)

#### Pro Bowl

GM: Ran Carthon Head Coach: Mike Vrabel

Asst. Coaches: CRAIG AUKERMAN (special teams coord. 12 games) SHANE BOWEN (def. coord.), TIM KELLY (off. coord.), BRIAN BELL (asst. dir. of sports performance), SCOTT BOOKER (safeties), KYLAN BUTLER (off. asst.), RYAN CROW (outside linebackers), TONY DEWS (tight ends), JUSTIN HAMILTON (def. quality control), CHRIS HARRIS (def. pass game coord/cornerbacks), JASON HOUGHTALING (off. line), MATT JONES (off. line asst.), BOBBY KING (inside linebackers), ZAK KUHR (inside linebackers asst.), ANTHONY LEVINE (special teams asst.), LORI LOCUST (def. quality control), CHARLES LONDON (pass game coord./ quarterbacks), CLINTON McMILLAN (def. line asst.), ROB MOORE (wide receivers), PAT O'HARA (passing game analyst), JUSTIN OUTTEN (run game coord /running backs), FRANK PIRAINO (dir. of sports performance), TOM QUINN (special teams asst.), HALEY ROBERTS (sports performance asst.), TYLER ROUSE (sports performance asst.), LUKE STOCKER (off. asst.), JOHN STREICHER (dir. of football admin.), MIKE SULLIVAN (asst. off. line), TERRELL WILLIAMS (asst. head coach - def./def. line).

## AMERICAN FOOTBALL CONFERENCE STANDINGS

AFCEAST	w	L	1	Pct
Buffalo	11	6	0	.647
* Miami	11	6	0	.647
New York Jets	7	10	0	.412
New England	4	13	0	.235
AFC NORTH	W	L	T	Pct
Baltimore	13	4	0	.765
* Cleveland	11	6	0	.647
* Pittsburgh	10	7	0	.588
Cincinnati	9	8	0	.529
AFC SOUTH	W	L	T	Pct
Houston	10	7	0	.588
Jacksonville	9	8	0	.529
Indianapolis	9	8	0	.529
Tennessee	6	11	0	.353
AFC WEST	W	L	T	Pct
Kansas City	11	6	0	.647
Las Vegas	8	9	0	.471
Denver	8	9	0	.471
Los Angeles Chargers	5	12	0	.294

NFC EAST	w	L	Т	Pct
Dallas	12	5	0	.706
* Philadelphia	11	6	0	.647
New York Giants	6	11	0	.353
Washington	4	13	0	.235
NFC NORTH	W	L	Т	Pct
Detroit	12	5	0	.706
* Green Bay	9	8	0	.529
Minnesota	7	10	0	.412
Chicago	7	10	0	.412
NFC SOUTH	W	L	Т	Pct
Tampa Bay	9	8	0	.529
New Orleans	9	8	0	.529
Atlanta	7	10	0	.412
Carolina	2	15	0	.118
NFC WEST	W	L	T	Pct
San Francisco	12	5	0	.706
<ul> <li>Los Angeles Rams</li> </ul>	10	7	0	.588
Seattle	9	8	0	.529
Arizona	4	13	0	.235
<ul> <li>Wild Card for Playoffs</li> </ul>				







# **2022 SEASON (7-10 REGULAR SEASON) · 2ND PLACE AFC SOUTH**

DATE	OPPO				ORE	W/L		ATT
Sept. 11	N.Y. G		S	2	20-21	L		7,805
Sept. 19	at Buf				7-41	L		0,683
Sept. 25	LAS V				24-22	W		3,649
Oct. 2	at Indi				24-17	W		5,781
Oct. 9	at Was				21-17	W		1,836
Oct. 23	INDIA		LIS		19-10	W		9,459
Oct. 30	at Hou				17-10	W		3,467
Nov. 6	at Kar		ity		17-20*	L		3,475
Nov. 13	DENV				17-10	W		9,240
Nov. 17	at Gre				27-17	W		7,506
Nov. 27	CINCI				16-20	L		9,441
Dec. 4	at Phil				10-35	L		9,879
Dec. 11	JACK				22-36	L		3,409
Dec. 18	at L.A		gers		14-17	L		),240
Dec. 24	HOUS				14-19	L		6,634
Dec. 29	DALL				13-27	L		9,292
Jan. 7	at Jac	ksonvi	ille	1	16-20	L	70	0,050
* Overtime					TITAN	10		000
Total First D	owne				TITAN 27			339
Rushing					10			93
Passing					15			215
Penalty						20		31
3rd Dow	n: Made	e/Att			80/21		77	7/225
3rd Dow		5,7 111			36			34.2
4th Dow		e/Att			9/1		1	19/26
4th Dow		<i>3/7</i> (((			52			73.1
Possession					29:1		3	30:44
Total Net Ya					504			5978
Avg. Per					296			351.6
Total Pla					99			1100
Avg. Per					5			5.4
Net Yards R					213			1307
Avg. Per					125			76.9
Total Ru					48			390
Net Yards Pa					291			4671
Avg. Per	r Game				171		2	274.8
Sacked/		ost			49/31			9/264
Gross Y					322			4935
Att./Com		s			456/28			1/439
Complet					62			65.4
Had Inte						11		14
Punts/Avera					90/53	.1	84	/45.1
Net Pun		1.			90/44	.0	84	/40.5
Penalties/Ya		•			111/95	56	115	5/836
Fumbles/Ba	II Lost				23/1	12		19/6
Touchdowns	S				3	34		41
Rushing					1	16		9
Passing						16		29
Returns						2		3
BY PERIODS	8	1	2		3	4 (	тс	PTS
Team		83	121	5	7	37	0	298
Opponents		57	103	10	5	91	3	359
SCORING	TD	RU	PA	RT	PAT	FG	s	TP
Bullock	0	0	0	0	28/28	17/20		79
Henry	13	13	0	0			0	78

Opponents		57	103	10	5 9	1	3	359
SCORING	TD	RU	PA	RT	PAT	FG	s	TP
Bullock	0	0	0	0	28/28	17/20	0	79
Henry	13	13	0	0			0	78
Hilliard	4	0	4	0			0	24
Okonkwo	3	0	3	0			0	20
Westbrook-Ikhine	3	0	3	0			0	18
Burks	2	0	1	1			0	12
Hooper	2	0	2	0			0	12
Tannehill	2	2	0	0			0	12
Woods	2	0	2	0			0	12
Shudak	0	0	0	0	1/1	3/4	0	10
Adams	1	0	0	1			0	6
Swaim	1	0	1	0			0	6
Willis	1	1	0	0			0	6
Lambo	0	0	0	0	3/4	0/0	0	3
Team	34	16	16	2	32/33	20/24	0	298
Opponents	41	9	29	3	32/34	25/27	0	359

## 2-Pt Conversions: Okonkwo, TM 1-1, OPP 3-7

FUM/Lost: Henry 6/3, Dobbs 4/2, Tannehill 3/2, Willis 3/2, Philips 2/2, Board 1/0, Hooker 1/0, Kinsey 1/0, Thompson 1/0, Woods 1/1

RUSHING	No	Yds	Avg	Lg	TD
Henry	349	1538	4.4	56	13
Hilliard	22	145	6.6	30	0
Willis	27	123	4.6	17	1
Tannehill	34	98	2.9	17	2
Haskins	25	93	3.7	12	0
Burks	4	47	11.8	20	0
Dobbs	8	44	5.5	11	0
Ward	5	25	5.0	12	0
Chestnut	9	12	1.3	5	0
McMath	1	4	4.0	4	0
Okonkwo	3	2	0.7	6	0
Team	487	2131	4.4	56	16
Opponents	390	1307	3.4	68	9

RECEIVING	No	Yds	Avg	Lg	TD
Woods	53	527	9.9	41	2
Hooper	41	444	10.8	24	2
Burks	33	444	13.5	51	1
Henry	33	398	12.1	69	0
Okonkwo	32	450	14.1	48	3
Westbrook-Ikhine	25	397	15.9	63t	3
Hilliard	21	177	8.4	31	4
Swaim	12	58	4.8	13	1
Haskins	11	57	5.2	10	0
Philips	8	78	9.8	21	0
Conley	4	46	11.5	27	0
Hollister	3	54	18.0	27	0
Chestnut	3	41	13.7	33	0
McMath	2	40	20.0	39	0
Ward	2	7	3.5	4	0
Board	1	6	6.0	6	0
Kinsey	1	3	3.0	3	0
Team	285	3227	11.3	69	16
Opponents	439	4935	11.2	75t	29
INTERCEPTIONS	No	Yds	Avg	Lg	TD
Byard	4	57	14.3	28	0
Long	2	4	2.0	4	0

INTERCEPTIONS	No	Yds	Avg	Lg	TD
Byard	4	57	14.3	28	0
Long	2	4	2.0	4	0
Adams	1	76	76.0	76t	1
Gibbens	1	7	7.0	7	0
McCreary	1	4	4.0	4	0
Mitchell	1	1	1.0	1	0
Fulton	1	0	0.0	0	0
Hooker	1	0	0.0	0	0
Kalu	1	0	0.0	0	0
Tart	1	0	0.0	0	0
Team	14	149	10.6	76t	1
Opponents	11	179	16.3	43t	1

	PUNTING	No	Yds	Avg	Net	TB	In	Lg	В
	Stonehouse	90	4779	53.1	44.0	9	30	74	0
	Team	90	4779	53.1	44.0	9	30	74	0
	Opponents	84	3789	45.1	40.5	4	32	69	0
l	• •								

PUNT RETURNS	No	FC	Yds	Avg	Lg	TD
Board	14	5	147	10.5	19	0
Woods	11	14	90	8.2	21	0
Philips	5	2	62	12.4	46	0
Hilliard	2	0	4	2.0	4	0
Kinsey	2	3	0	0.0	0	0
Hooker	1	0	0	0.0	0	0
Thompson	1	0	0	0.0	0	0
Team	36	24	303	8.4	46	0
Opponents	59	11	636	10.8	27	0

KICKOFF RETURNS	No	Yds	Avg	Lg	TD
Haskins	19	414	21.8	37	0
Chestnut	10	215	21.5	33	0
Board	4	82	20.5	22	0
Cannon	2	33	16.5	19	0
Hilliard	1	23	23.0	23	0
Ward	1	25	25.0	25	0
Team	37	792	21.4	37	0
Opponents	32	648	20.3	54	0

FIELD GOALS	1-19	20-29	30-39	40-49	50+
Bullock	0/0	5/5	5/5	6/8	1/2
Shudak	0/0	1/1	2/3	0/0	0/0
Team	0/0	6/6	7/8	6/8	1/2
Opponents	0/0	7/7	10/10	6/7	2/3

Bullock: (46G,23G,47N) () (48G) (44G) () (27G,28G,38G,48G) (48N,29G) (44G) (35G) () () (36G) () (51N) () (37G,29G) (51G,39G,41G)

Shudak: () () () () () () () () () () (33G,35N,24G,38G) () () () () () () OPP: () (49G,37G) (21G,32G,35G) (27G,51N) (50G) (50G) (43G) (23G,47N,28G) (39G) (39G) (47G,38G) () (37G,43G,33G) (43G) (25G,22G) (36G,45G) (26G,36G)

Autry 8, Simmons 7.5, Walker 7, Weaver 5.5, Dupree 4, Edwards 3, Tart 1.5, Cole 1, N. Jones 1, Okuayinonu 0.5

TM 39, OPP 49

TACKLES (Total-Assists-Solo)

Byard (106-69-37), Long Jr. (86-52-34), McCreary (85-70-15), Rice (63-36-27), Adams (60-42-18), Simmons (53-25-28), Cole (51-34-17), Fulton (48-35-13), Hooker (46-39-7), Mitchell (39-31-8), Kalu (38-20-18), Tart (34-20-14), Walker (32-23-9), Weaver (27-18-9), Autry (27-17-10), Gibbens (27-16-11), Avery (23-20-3), Cunningham (23-14-9), Strong (23-14-9), Dupree (18-14-4), Edwards Jr. (17-11-6), Schobert (16-12-4), Jones, N. (16-6-10), Mabin (13-10-3), Okuayinonu (11-3-8), Farley (10-9-1), Johnson Jr. (9-7-2), Reid (5-5-0), Amadi (5-4-1), Molden (5-4-1), Basham (5-1-4), Adeniyi (3-2-1), Jones, J. (2-2-0), Murchison (2-1-1), Tuszka (2-1-1), Jackson (1-1-0), Ray (1-1-0) Team Totals: 1,031-688-343

PASSING	Att	Cmp	Pct	Yards	Yds/Att	TD	Int	Lg	Sk/Yds	Rating
Tannehill	325	212	65.2	2536	7.80	13	6	69	33/238	94.6
Dobbs	68	40	58.8	411	6.04	2	2	39	6/26	73.8
Willis	61	31	50.8	276	4.52	0	3	48	10/49	42.8
Henry	2	2	100.0	4	2.00	1	0	3t	0/0	118.8
Team	456	285	62.5	3227	7.08	16	11	69	49/313	85.3
Opponents	671	439	65.4	4935	7.35	29	14	75t	39/264	93.0

#### **USUAL STARTING LINEUP**

#### **OFFENSE** WR Treylon Burks (16)

TE Austin Hooper (81) Dennis Daley (71) Aaron Brewer (55) LG Ben Jones (60) Nate Davis (64) Nicholas Petit-Frere (78) RT Chig Okonkwo (85) WR Robert Woods (2) Ryan Tannehill (17)

Derrick Henry (22)

#### DEFENSE

RB

DeMarcus Walker (95) Teair Tart (93) NT DT Jeffery Simmons (98) OLB Bud Dupree (48) ILB ILB David Long Jr. (51) Zach Cunningham (41) OLB Denico Autry (96) Roger McCreary (21) CB Kevin Byard (31) Amani Hooker (37) Kristian Fulton (26)

#### **SPECIALISTS**

CB

Randy Bullock (14) Ryan Stonehouse (4) Robert Woods (2) Julius Chestnut (36)

#### Pro Bowl All-Pro

GM: Jon Robinson (first 12 games); Interim GM: Ryan Cowden (last 5

games); Head Coach: Mike Vrabel Asst. Coaches: SHANE BOWEN (def. coordinator), TODD DOWNING (off. coordinator), CRAIG AUKERMAN (ST), BRIAN BELL (sports performance coordinator), CHASE BLACKBURN (assist. ST), SCOTT BOOKER (safeties), KYLAN BUTLER (off. assistant); KEITH CARTER (OL), RYAN (Santiers), N. Law Buller, (ii). Assissatin), Reith Cantier, (UC), N. Nav CROW (OLB), TONY DEWS (RB), ERIK FRAZIER (off. skill assist.), JASON HOUGHTALING (OL assist.), TIM KELLY (passing game coord.), BOBBY KING (ILB), ZAK KUHR (ILB assist.), CLINTON McMILLAN (DL assist.), ANTHONY MIDGET (secondary), ROB MOORE (WR), PAT O'HARA (QB), FRANK PIRAINO (director of sports performance), TYLER ROUSE (sports performance assist.), JIM SCHWARTZ (senior def. assist.), LUKE STECKEL (TE), JOHN STREICHER (coord. of football development), MIKE SULLIVAN (assist. OL), TERRELL WILLIAMS (DL)

## AMERICAN FOOTBALL CONFERENCE STANDINGS

AFC EAST	W	L	T	Pct
Buffalo	13	3	0	.813
* Miami	9	8	0	.529
New England	8	9	0	.471
New York Jets	7	10	0	.412
AFC NORTH	W	L	T	Pct
Cincinnati	12	4	0	.750
* Baltimore	10	7	0	.588
Pittsburgh	9	8	0	.529
Cleveland	7	10	0	.412
AFC SOUTH	W	L	T	Pct
Jacksonville	9	8	0	.529
Tennessee	7	10	0	.412
Indianapolis	4	12	1	.265
Houston	3	13	1	.206
AFC WEST	W	L	T	Pct
Kansas City	14	3	0	.824
<ul> <li>Los Angeles Chargers</li> </ul>	10	7	0	.588
Las Vegas	6	11	0	.353
Denver	5	12	Ω	204

## NATIONAL FOOTBALL CONFERENCE STANDINGS

w	L	Т	Pct
14	3	0	.824
12	5	0	.706
9	7	1	.559
8	8	1	.500
W	L	T	Pct
13	4	0	.765
9	8	0	.529
8	9	0	.471
3	14	0	.176
W	L	T	Pct
8	9	0	.471
7	10	0	.412
7	10	0	.412
7	10	0	.412
W	L	T	Pct
13	4	0	.765
9	8	0	.529
5	12	0	.294
4	13	0	.235
	12 9 8 W 13 9 8 3 W 8 7 7 7 7 W 13 9 5	14 3 12 5 9 7 8 8 8 W L 13 4 9 8 8 9 3 14 W L 8 9 7 10 7 10 7 10 7 10 0 L 13 4 9 8 5 12	14 3 0 12 5 0 9 7 1 8 8 8 1 W L T 13 4 0 9 8 9 0 3 14 0 W L T 8 9 0 7 10 0 7 10 0 7 10 0 7 10 0 7 10 0 7 10 0 7 10 0 7 10 0 7 10 0 7 10 0 9 8 0 5 12 0

\* Wild Card for Playoffs





# **2021 SEASON** (12-5 REGULAR SEASON, O-1 PLAYOFFS) • IST PLACE AFC SOUTH

DATE	OPPONENT	SCORE	W/L	ATT
Sept. 12	ARIZONA	13-38	L	67,216
Sept. 19	at Seattle	33-30*	W	68,585
Sept. 26	INDIANAPOLIS	25-16	W	67,914
Oct. 3	at N.Y. Jets	24-27*	L	70,232
Oct. 10	at Jacksonville	37-19	W	58,282
Oct. 18	BUFFALO	34-31	W	69,419
Oct. 24	KANSAS CITY	27-3	W	69,484
Oct. 31	at Indianapolis	34-31*	W	59,175
Nov. 7	at L.A. Rams	28-16	W	71,785
Nov. 14	NEW ORLEANS	23-21	W	69,414
Nov. 21	HOUSTON	13-22	L	67,395
Nov. 28	at New England	13-36	L	65,878
Dec. 12	JACKSONVILLE	20-0	W	67,808
Dec. 19	at Pittsburgh	13-19	L	59,521
Dec. 23	SAN FRANCISCO	20-17	W	69,361
Jan. 2	MIAMI	34-3	W	69,091
Jan. 9	at Houston	28-25	W	66,722
Jan. 22	Cincinnati	16-19	L	69,242
* Overtime				
		TITAN		OPP
Total First Γ	)owns	36	2	331

Overanie	TITANS	OPP
Total First Downs	362	331
Rushing	134	90
Passing	194	204
Penalty	34	37
3rd Down: Made/Att	103/236	77/210
3rd Down Pct.	43.6	36.7
4th Down: Made/Att	15/24	14/24
4th Down Pct.	62.5	58.3
Possession Avg.	32:40	27:20
Total Net Yards	5,822	5,607
Avg. Per Game	342.5	329.8
Total Plays	1133	1039
Avg. Per Play	5.1	5.4
Net Yards Rushing	2,404	1,438
Avg. Per Game	141.4	84.6
Total Rushes	551	368
Net Yards Passing	3,418	4,169
Avg. Per Game	201.1	245.2
Sacked/Yards Lost	47/327	43/316
Gross Yards	3745	4485
Att./Completions	535/359	628/395
Completion Pct.	67.1	62.9
Had Intercepted	14	16
Punts/Average	58/44.3	67/44.6
Net Punting Avg.	58/39.8	67/38.7
Penalties/Yards	103/973	118/1,070
Fumbles/Ball Lost	25/11	21/6
Touchdowns	49	38
Rushing	23	14
Passing	22	24
Returns	4	0

BT FERIODS					3	+ 0	<u>''</u>	FIS
Team		61	167	6	5 12	0	6	419
Opponents		56	112	8	4 9	9	3	354
••								
SCORING	TD	RU	PA	RT	PAT	FG	S	TP
Bullock	0	0	0	0	42/45	26/31	0	120
Henry	10	10	0	0			0	62
Tannehill	7	7	0	0			0	42
A.J. Brown	5	0	5	0			0	30
Westbrook-Ikhine	4	0	4	0			0	24
Pruitt	3	0	3	0			0	20
Firkser	3	0	2	1			0	18
Foreman	3	3	0	0			0	18
Swaim	3	0	3	0			0	18
Byard	2	0	0	2			0	12
Hilliard	2	2	0	0			0	12
Batson	1	0	1	0			0	6
Fitzpatrick	1	0	1	0			0	6
Ju. Jones	1	0	1	0			0	6
McNichols	1	0	1	0			0	6
Molden	1	0	0	1			0	6
Peterson	1	1	0	0			0	6
Rogers	1	0	1	0			0	6
Badgley	0	0	0	0	1/2	0/1	0	1
Team	49	23	22	4	43/47	26/32	0	419
Opponents	38	14	24	0	29/34	31/38	0	354

2

OT

PTS

2-Pt Conversions: Henry, Pruitt, TM 2-2; OP 2-4 FUM/Lost: Tannehill 10/4, Rogers 4/1, Firkser 2/1, Foreman 2/1, Hilliard 2/1, Blasingame 1/1, Brewer 1/0, Henry 1/0, McMath 1/1, Westbrook-Ikhine 1/1

RUSHING	No	Yds	Avg	Lg	TD
Henry	219	937	4.3	76t	10
Foreman	133	566	4.3	35	3
Hilliard	56	350	6.3	68t	2
Tannehill	55	270	4.9	28	7
McNichols	41	156	3.8	14	0
Peterson	27	82	3.0	16	1
Batson	2	15	7.5	11	0

A.J. Brown			2	10	5.0	7		0
Rogers			1	9	9.0	9		0
D. Evans			2	7	3.5	5		0
Blasingame			3	6	2.0	3		0
Sargent			2	4	2.0	2		0
M. Johnson			2	-2	-1.0	5		0
Woodside			6	-6	-1.0	-1		0
Team			551	2,404	4.4	76	-	23
Opponents			368	1,438	3.9	58	3	14
RECEIVING			No	Yds	Avg	Lg		TD
A.J. Brown			63	869	13.8	57		5
Westbrook-lkh	ine		38	476	12.5	46	3	4
Firkser			34	291	8.6	24	1	2
Ju. Jones			31	434	14.0	51		1
Swaim			31	210	6.8	26	3	3
Rogers			30	301	10.0	39		1
McNichols			28	240	8.6	27		1
Hilliard			19	87	4.6	28		0
Henry			18	154	8.6	16		0
Pruitt			14	145	10.4	22		3
Reynolds			10	90	9.0	12		0
M. Johnson			9	160	17.8	50		0
Foreman			9	123	13.7	39		0
Fitzpatrick			5	49	9.8	18		1
Hollister			4	33	8.3	14		Ó
Peterson			4	8	2.0	5		0
Hudson			3	31	10.3	14		0
Batson			2	15	7.5	13		1
D. Evans			2	11	5.5	6		Ó
McMath			2	8	4.0	9		0
Blasingame			2	4	2.0	5		0
Hooker			1	6	6.0	ě		0
Team			359	3,745	10.4	57		22
Opponents				4,485	11.4	68		24
Opponents			333	4,403	11.4	00	•	27
INTERCEPTION	ONS		No	Yds	Avg	Lç	1	TD
Byard			5	66	13.2	24		1
Fulton			2	13	6.5	13		0
Long			2	6	3.0	6		0
R. Evans			2	1	0.5	1		0
Hooker			1	21	21.0	21		0
Skrine			1	17	17.0	17		0
J. Brown			1	2	2.0	2	2	0
Molden			1	2	2.0	2	t	1
Jenkins			1	0	0.0	(	)	0
Team			16	128	8.0	24		2
Opponents			14	252	18.0	82	2	0
PUNTING	No	Yds	Avg	n Net	ТВ	In	Lg	В
Kern	47	2,105	44.8		1	18	59	0
Townsend	11	465	42.3		1	2	63	0
Toom	EO	2 570	44.5		2	20	63	_

Kern	47	2,105	44.8	40.4	1	18	59	0
Townsend	11	465	42.3	37.0	1	2	63	0
Team	58	2,570	44.3	39.8	2	20	63	0
Opponents	67	2,986	44.6	38.7	5	27	66	0
PUNT RETUR	NS	No	FC	Yds	Avg	Lg	9	TD
Rogers		30	20	293	9.8	5	5	0
Kinsey		0	1	0			-	0
Team		30	21	292	9.8	5	5	0
Opponents		22	16	223	10.1	18	В	0
KICKOFF RE	TURN	S	No	Yds	Avg	Lg	9	TD
Rogers			14	282	20.1	3	7	0
M. Johnson			9	179	19.9	3	1	0
Hilliard			8	177	22.1	2	6	0
Batson			5	80	16.0	20	0	0
McNichols			2	31	15.5	10	6	0

Hilliard	8	177	22.1	26	0
Batson	5	80	16.0	20	0
McNichols	2	31	15.5	16	0
Blasingame	1	12	12.0	12	0
D. Evans	1	17	17.0	17	0
Team	40	778	19.5	37	0
Opponents	40	812	20.3	37	0
FIELD GOALS	1-19	20-29	30-39	40-49	50+
Bullock	0/0	5/5	12/12	8/13	1/1
Badgley	0/0	0/0	0/0	0/1	0/0
Team	0/0	5/5	12/12	8/14	1/1
Opponents	0/0	12/12	9/9	7/8	3/9

Bullock: () (33G,30G,24G,44N,36G) (32G) (44G,46G,36G,49N) (34G) (43G,38G) (34G,51G) (46G,44G) () (28G,36G,36G) () (44N) (47N,44G,29G) (26G,32G) (38G,44G) (23G,44G) (42N) TM: (46N) (33G,30G,24G,44N,36G) (32G) (44G,46G,36G,49N) (34G) (43G,38G) (34G,51G) (46G,44G) () (28G,36G, 36G) () (44N) (47N,44G,29G) (26G,32G) (38G,44G) (23G, 44G) (42N) **OPP:** (34G,43N) (31G) (43G,28G,24G,51N) (27G,22G) (53N) (24G,28G,52G) (42G,57N) (34G) (34G,22G,54G) (20G) (43G,24G,37G) (22G,37G,44G,53N,28G,52G) () (36G,56N,28G,46G,48G) (48G)(39G,53N) (31G)

SACKS
Landry 12, Autry 9, Simmons 8.5, Dupree 3, Adeniyi 2.5, N. Jones 2.5, Peko 2, Roberson 1.5, Byard 1, (group) 1 TM 43, OPP 47

PASSING	Att	Cmp	Pct	Yards	Yds/Att	TD	Int	Lg	Sk/Yds	Rating
Tannehill	531	357	67.2	3,734	7.03	21	14	57t	47/327	89.6
A.J. Brown	2	0	0.0	0	0.00	0	0		0/0	39.6
M. Farley	1	1	100.0	6	6.00	0	0	6	0/0	91.7
Henry	1	1	100.0	5	5.00	1	0	5t	0/0	127.1
Team	535	359	67.1	3,745	7.00	22	14	57t	47/327	90.0
Opponents	628	395	62.9	4,485	7.14	24	16	68t	43/316	86.4

**TACKLES (Total-Assists-Solo)**Byard (88-57-31), Landry (75-52-23), Long (75-46-29), Hooker (62-38-24), Molden (60-42-18), R. Evans (57-35-22), Jenkins (55-39-16), J. Brown (55-36-19), Simmons (54-42-12), Fulton (40-30-10), Cruikshank (38-27-11), Jackson (33-28-5), Autry (32-25-7), Rice (30-15-15), N. Jones (29-18-11), Cunningham (25-18-7), Dupree (17-13-4), Skrine (17-11-6), Tart (16-10-6), Adeniyi (11-8-3), Mabin (10-9-1), Peko (10-7-3), Roberson (10-6-4), Murchison (8-4-4), C. Jones (6-5-1), Simon (6-4-2), Cole (6-2-4), M. Farley (5-4-1), C. Farley (4-4-0), Borders (4-3-1), Dzubnar (4-1-3), McDougald (3-3-0), Strong (3-1-2), Ankou (3-3-0), Weaver (2-0-2), Bledsoe (1-1-0), A.J. Brown (1-1-0), Jo. Jones (1-0-1)

Team Totals: 954-642-312

#### USUAL STARTING LINEUP

WR A.J. Brown (11) Geoff Swaim (87) TE Taylor Lewan (77) Rodger Saffold III (76) LG Ben Jones (60) Nate Davis (64) RG David Quessenberry (72) Nick Westbrook-Ikhine (15) RT WR WR Julio Jones (2) Ryan Tannehill (17) RB Derrick Henry (22)

#### **DEFENSE**

OFFENSE

Denico Autry (96) NT Teair Tart (93) DT OLB Jeffery Simmons (98) Bud Dupree (48) David Long Jr. (51) Rashaan Evans (54) ILB OLB Harold Landry III (58) Jackrabbit Jenkins (20) CB SS Amani Hooker (36) Kevin Byard (31) Kristian Fulton (26)

#### SPECIALISTS

Randy Bullock (14) Brett Kern (6) Chester Rogers (80) Chester Rogers (80)

Pro Bowl All-Pro

GM: Jon Robinson; Head Coach: Mike Vrabel

Asst. Coaches: Shane Bowen (def. coordinator), Todd Downing (off. coordinator), Craig Aukerman (ST), Brian Bell (strength and conditioning assist.), Scott Booker (safeties), Keith Carter (OL), Ryan Crow (OLB), Tony Dews (RB), Matt Edwards (assist. ST), Erik Frazier (off. skill assist.), Mondray Gee (strength and conditioning assist.), Jim Haslett (ILB), Jason Houghtaling (assist. OL), Zak Kuhr (assist. ILB), Anthony Midget (secondary), Rob Moore (WR), Pat O'Hara (QB), Frank Piraino (strength and conditioning), Jim Schwartz (senior def. assist), Luke Steckel (TE), John Streicher (coordinator of football development), Mike Sullivan (assist, OL), Kenechi Udeze (assist. DL), Terrell Williams (DL)

#### **AMERICAN FOOTBALL CONFERENCE STANDINGS**

AFC EAST	W	L	Т	Pct
Buffalo	11	6	0	.647
* New England	10	7	0	.588
Miami	9	8	0	.529
New York Jets	4	13	0	.235
AFC NORTH	W	L	Т	Pct
Cincinnati	10	7	0	.588
* Pittsburgh	9	7	1	.559
Cleveland	8	9	0	.471
Baltimore	8	9	0	.471
AFC SOUTH	W	L	Т	Pct
Tennessee	12	5	0	.706
Indianapolis	9	8	0	.529
Houston	4	13	0	.235
Jacksonville	3	14	0	.176
AFC WEST	W	L	Т	Pct
Kansas City	12	5	0	.706
* Las Vegas	10	7	0	.588
Los Angeles Chargers	9	8	0	.529
Donwor	7	10	0	412

#### NATIONAL FOOTBALL CONFERENCE STANDINGS

NFC EAST	W	L	Т	Pct
Dallas	12	5	0	.706
* Philadelphia	9	8	0	.529
Washington	7	10	0	.412
New York Giants	4	13	0	.235
NFC NORTH	W	L	T	Pct
Green Bay	13	4	0	.765
Minnesota	8	9	0	.471
Chicago	6	11	0	.353
Detroit	3	13	1	.206
NFC SOUTH	W	L	Т	Pct
Tampa Bay	13	4	0	.765
New Orleans	9	8	0	.529
Atlanta	7	10	0	.412
Carolina	5	12	0	.294
NFC WEST	W	L	Т	Pct
Los Angeles Rams	12	5	0	.706
* Arizona	11	6	0	.647
<ul> <li>* San Francisco</li> </ul>	10	7	0	.588
Seattle	7	10	0	.412

\* Wild Card for Playoffs



BY PERIODS



# 2020 SEASON (II-5 REGULAR SEASON, O-1 PLAYOFFS) · IST PLACE AFC SOUTH

DATE	OPPONENT	SCORE	W/L	ATT
Sept. 14	at Denver	16-14	W	
Sept. 20	Jacksonville	33-30	W	
Sept. 27	at Minnesota	31-30	W	
Oct. 13	Buffalo	42-16	W	8,403
Oct. 18	Houston	42-36*	W	10,166
Oct. 25	Pittsburgh	24-27	L	10,355
Nov. 1	at Cincinnati	20-31	L	9,712
Nov. 8	Chicago	24-17	W	13,871
Nov. 12	Indianapolis	17-34	L	13,949
Nov. 22	at Baltimore	30-24*	W	
Nov. 29	at Indianapolis	45-26	W	12,464
Dec. 6	Cleveland	35-41	L	13,986
Dec. 13	at Jacksonville	31-10	W	15,896
Dec. 20	Detroit	46-25	W	13,797
Dec. 27	at Green Bay	14-40	L	
Jan. 3	at Houston	41-38	W	12,504
Jan. 10	Baltimore	13-20	L	14,029
* Overtime				
	3	OPP		
Total First D	owns	38	I	391

	TITANS	OPP
Total First Downs	381	391
Rushing	142	113
Passing	203	247
Penalty	36	31
3rd Down: Made/Att	84/182	111/214
3rd Down Pct.	46.2	51.9
4th Down: Made/Att	10/16	15/26
4th Down Pct.	62.5	57.7
Possession Avg.	28:28	31:32
Total Net Yards	6343	6372
Avg. Per Game	396.4	398.3
Total Plays	1031	1076
Avg. Per Play	6.2	5.9
Net Yards Rushing	2690	1933
Avg. Per Game	168.1	120.8
Total Rushes	521	427
Net Yards Passing	3653	4439
Avg. Per Game	228.3	277.4
Sacked/Yards Lost	25/173	19/154
Gross Yards	3826	4593
Att./Completions	485/316	630/423
Completion Pct.	65.2	67.1
Had Intercepted	7	15
Punts/Average	50/45.1	45/47.7
Net Punting Avg.	50/40.1	45/41.8
Penalties/Yards	86/783	103/840
Fumbles/Ball Lost	15/5	21/8
Touchdowns	62	55
Rushing	26	18
Passing	33	36
Returns	3	1

BY PERIODS Team Opponents		96 77	144 143	10			2	PTS 491 439
SCORING	TD	RU	PA	RT	PAT	FG	S	TP
Henry	17	17	0	0			0	104
Gostkowski	0	0	0	0	46/48	18/26	0	100
A. Brown	12	0	11	1			0	72
J. Smith	9	1	8	0			0	54
Sloman	0	0	0	0	5/5	2/2	0	11
Tannehill	7	7	0	0			0	46
C. Davis	5	0	5	0			0	30
Pruitt	3	0	2	1			0	18
Humphries	2	0	2	0			0	12
Batson	1	0	1	0			0	6
D. Evans	1	0	1	0			0	6
Firkser	1	0	1	0			0	6
Foreman	1	0	1	0			0	6
King	1	0	0	1			0	6
McNichols	1	1	0	0			0	6
Swaim	1	0	1	0			0	6
Westbrook-lkh	ine 0	0	0	0			0	2
Team Opponents	62 55	26 18	33 36	3 1	51/53 42/47	20/28 21/23	0 1	491 439

RUSHING	No	Yds	Avg	Lg	TD
Henry	378	2027	5.4	94t	17
Tannehill	43	266	6.2	45t	7
McNichols	47	204	4.3	20	1
Foreman	22	95	4.3	15	0
D. Evans	14	54	3.9	9	0
Batson	4	20	5.0	11	0
Woodside	7	10	1.4	18	0
Perry	2	9	4.5	6	0
Hooker	1	4	4.0	4	0
J. Smith	2	4	2.0	3	1
Humphries	0	0			0

- Icaiii	02	20	33		31/33	20/20		731
Opponents	55	18	36	1	42/47	21/23	1	439
2-Pt Conversi	ions: 1	anneh	ill 2, He	nry, We	stbrook-	Ikhine, TN	/I 4-	7,
FUM/Lost: Tai	on obill	6/1 LI	000,2/	) A Dec	2/4	Dotoon 1/	^	
					)WII Z/ I,	DatSUII 1/	υ,	
Brinkley 1/0, C	. Davis	5 1/1, 1	Douglas	1/0				
RUSHING			No	Yds	Ava	La		TD
Henry			378	2027				17
Tannehill			43	266	6.2	45t		7
McNichols			47	204	4.3	20		1
Foreman			22	95	4.3	15		0
D. Evans			14	54	3.9	9		0
Batson			4	20	5.0	11		0
Woodside			7	10	1.4	18		0
Perry			2	9	4.5	6		0
Hooker			1	4	4.0	4		0
J. Smith			2	4	2.0	3		1
Humphries			0	0				0
-								

Raymond			1	-3	-3.0	-3	0
Team			521	2690	5.2	94t	26
Opponents			427	1933	4.5	59	18
DECENTIAL O				V I.			
RECEIVING			No	Yds	Avg	Lg	TD
A. Brown			70	1075	15.4	73t	11
C. Davis			65	984	15.1	75t	5
J. Smith			41	448	10.9	63	8
Firkser			39	387	9.9	45	1
Humphries			23	228	9.9	23	2
Henry			19	114	6.0	53	0
Batson			12	100	8.3	18	1
McNichols			12	55	4.6	9	0
Raymond			9	187	20.8	61	0
Swaim			9	83	9.2	16	1
Pruitt			5	49	9.8	22t	2
Blasingame			4	39	9.8	16	0
Westbrook-lkh	ine		3	33	11.0	19	0
D. Evans			2	27	13.5	24	1
Hollister			1	12	12.0	12	0
Foreman			1	5	5.0	5t	1
Tannehill			1	0	0.0	0	0
Team			316	3826	12.1	75t	33
Opponents			423	4593	10.9	75t	36
INTERCEPTIO	NS		No	Yds	Avg	Lg	TD
Butler				111	27.8		
Dutiei			4	111	21.0	68	0
Hooker			4	111	2.8	68 6	0
Hooker			4	11	2.8	6	0
Hooker Fulton			4	11 44	2.8 44.0	6 44	0
Hooker Fulton Cruikshank			4 1 1	11 44 13	2.8 44.0 13.0	6 44 13	0 0
Hooker Fulton Cruikshank Joseph			4 1 1	11 44 13 5	2.8 44.0 13.0 5.0	6 44 13 5	0 0 0
Hooker Fulton Cruikshank Joseph Borders			4 1 1 1	11 44 13 5 0	2.8 44.0 13.0 5.0 0.0	6 44 13 5	0 0 0 0
Hooker Fulton Cruikshank Joseph Borders J. Brown Byard			4 1 1 1 1	11 44 13 5 0	2.8 44.0 13.0 5.0 0.0 0.0	6 44 13 5 0	0 0 0 0 0
Hooker Fulton Cruikshank Joseph Borders J. Brown Byard Landry			4 1 1 1 1 1	11 44 13 5 0 0	2.8 44.0 13.0 5.0 0.0 0.0	6 44 13 5 0 0	0 0 0 0 0 0
Hooker Fulton Cruikshank Joseph Borders J. Brown Byard			4 1 1 1 1 1 1	11 44 13 5 0 0 0	2.8 44.0 13.0 5.0 0.0 0.0 0.0	6 44 13 5 0 0	0 0 0 0 0
Hooker Fulton Cruikshank Joseph Borders J. Brown Byard Landry T. Smith Team			4 1 1 1 1 1 1 1 0	11 44 13 5 0 0 0 0	2.8 44.0 13.0 5.0 0.0 0.0 0.0	6 44 13 5 0 0 0 0	0 0 0 0 0 0 0
Hooker Fulton Cruikshank Joseph Borders J. Brown Byard Landry T. Smith			4 1 1 1 1 1 1 1 0	11 44 13 5 0 0 0 0 5	2.8 44.0 13.0 5.0 0.0 0.0 0.0 0.0	6 44 13 5 0 0 0 0 5	0 0 0 0 0 0 0
Hooker Fulton Cruikshank Joseph Borders J. Brown Byard Landry T. Smith Team Opponents	No	Yds	4 1 1 1 1 1 1 1 1 0 15 7	11 44 13 5 0 0 0 0 5 189 81	2.8 44.0 13.0 5.0 0.0 0.0 0.0 12.6 11.6	66 44 13 5 0 0 0 0 5 68 25 In	0 0 0 0 0 0 0 0 0 0 0 0
Hooker Fulton Cruikshank Joseph Borders J. Brown Byard Landry T. Smith Team Opponents	37	1695	4 1 1 1 1 1 1 1 1 0 15 7	11 44 13 5 0 0 0 5 189 81 Net	2.8 44.0 13.0 5.0 0.0 0.0 0.0 12.6 11.6 TB	6 44 13 5 0 0 0 0 5 68 25 In 22	0 0 0 0 0 0 0 0 0 0 0 0
Hooker Fulton Cruikshank Joseph Borders J. Brown Byard Landry T. Smith Team Opponents	37 8	1695 404	4 1 1 1 1 1 1 1 1 0 15 7 45.8 50.5	11 44 13 5 0 0 0 5 189 81 Net 41.5 40.0	2.8 44.0 13.0 5.0 0.0 0.0 0.0 12.6 11.6 TB 3	6 44 13 5 0 0 0 0 5 5 68 25 In 22 0	0 0 0 0 0 0 0 0 0 0 0 0 0 0 0 0 0 0 0
Hooker Fulton Cruikshank Joseph Borders J. Brown Byard Landry T. Smith Team Opponents	37 8 4	1695 404 157	4 1 1 1 1 1 1 1 1 0 15 7 45.8 50.5 39.3	11 44 13 5 0 0 0 5 189 81 Net 41.5 40.0	2.8 44.0 13.0 5.0 0.0 0.0 0.0 12.6 11.6 TB 3 1 0	6 44 13 5 0 0 0 0 5 5 68 25 In 22 0 0	0 0 0 0 0 0 0 0 0 0 0 0 0 0 0 0 0 0 0
Hooker Fulton Cruikshank Joseph Borders J. Brown Byard Landry T. Smith Team Opponents PUNTING Kern Allen	37 8 4 <b>50</b>	1695 404 157 <b>2256</b>	4 1 1 1 1 1 1 1 0 15 7 45.8 50.5 39.3	11 44 13 5 0 0 0 0 5 189 81 Net 41.5 40.0 30.0	2.8 44.0 13.0 5.0 0.0 0.0 0.0 12.6 11.6 TB 3 1 0	66 44 13 5 0 0 0 0 5 68 25 In 22 0 0 22	0 0 0 0 0 0 0 0 0 0 0 0 0 0 0 0 0 0 0
Hooker Fulton Cruikshank Joseph Borders J. Brown Byard Landry T. Smith Team Opponents PUNTING Kern Allen Daniel	37 8 4	1695 404 157	4 1 1 1 1 1 1 1 1 0 15 7 45.8 50.5 39.3	11 44 13 5 0 0 0 5 189 81 Net 41.5 40.0 30.0	2.8 44.0 13.0 5.0 0.0 0.0 0.0 12.6 11.6 TB 3 1 0	6 44 13 5 0 0 0 0 5 5 68 25 In 22 0 0	0 0 0 0 0 0 0 0 0 0 0 0 0 0 0 0 0 0 0

PUNT RETURNS	No	FC	Yds	Avg	Lg	TD
Raymond	23	11	208	9.0	40	0
Batson	0	1	0			0
Team	23	12	208	9.0	40	0
Opponents	20	13	171	8.6	57	0
KICKOFF RETURI	No	Yds	Avg	Lg	TD	
Raymond		15	275	18.3	30	0
Batson		11	231	21.0	35	0
D. Evans		9	206	22.9	31	0
Blasingame		1	11	11.0	11	0
A. Brown		1	42	42.0	42t	1
Kalu		1	2	2.0	2	0
Team		38	767	20.2	42t	1
Opponents		37	823	22.2	49	0
FIELD GOALS		1-19	20-29	30-39	40-49	50+
Gostkowski		0/0	2/3	4/5	5/10	7/8
Sloman		0/0	0/0	1/1	1/1	0/0

Opponents	0/0	7/7	6/6	5/6
Gostkowski: (47N,44B,42N				
30G,51G,54G,55G)()(27B,3	7N)(510	3,45N)(53	3N)(40G)	(50G,44N)

5/6

6/11

(40G.40G.22G)(49G)()(53G)(38G)()() Sloman, Ten.: ()()()()()()()()()()()()()()()(47G,37G)

**TM:** (47N,44B,42N,25G)(51G,49G)(39G,31G,30G,51G, 54G,55G)() (27B,37N)(51G,45N)(53N)(40G)(50G,44N) (40G,40G,22G)(49G)() (53G)(38G)()(47G,37G)

**OPP:** ()(35G)(41G,49N)(43G)(38G)(38G,30G)(33G) (22G)(24G,43G) (30G,27G,29G)()(27G,43G)(53B,53G) (53G)()(24G,43G,28G,51G)

Landry 5.5, Simmons 3, Crawford 2, D. Jones 2, King 1, J. Brown 1, Fulton 1, Ray 1, Reed 1, Vaccaro 1, R. Evans 0.5 TM 19, OPP 25

TACKLES (Solo-Assists-Total)
Byard (111-79-32), Butler (100-86-14), R. Evans (96-59-37), Vaccaro (83-62-21), Brown (76-45-31), Landry III (69-46-23), Long Jr. (50-28-22), Jones (49-29-20), Simmons (49-24-25), Hooker (44-30-14), King II (31-21-10), Joseph (29-25-4), Crawford (28-20-8), Borders (27-22-5), C. Jackson (21-12-9), Clowney (19-14-5), Fulton (16-14-2), T. Smith (14-10-4), Compton (14-8-6), A. Jackson (12-9-3), Dickerson (10-4-6), (Kalu (8-7-1), Roberson (6-4-2), Orr (5-5-0), Skipper (5-4-1), Tart (5-2-3), Murchison (5-1-4), Beasley Jr. (3-2-1), Reed (3-2-1), Correa (2-1-1), Mack (2-1-1), Dzubnar (1-1-0), Ray (1-1-0), Raymond (1-1-0) Team Totals: 680-316-996

Att	Cmp	Pct	Yards	Yds/Att	TD	Int	Lg	Sk/Yds	Rating
481	315	65.5	3,819	7.94	33	7	75t	24/173	106.5
3	1	33.3	7	2.33	0	0	7	0/0	42.4
1	0	0.0	0	0.0	0	0	0	0/0	39.6
0	0		0		0	0		1/0	
485	316	65.2	3,826	7.89	33	7	75t	25/173	105.9
630	423	67.1	4.593	7.29	36	15	75t	19/154	97.5

#### **USUAL STARTING LINEUP**

**OFFENSE** WR Corey Davis (84)

TF Jonnu Smith (81)

Taylor Lewan (77)/Ty Sambrailo (70)/David Quessenberry (72)

Rodger Saffold III (76)

C RG Ben Jones (60) Nate Davis (64) Dennis Kelly (70) RT

TF Geoff Swaim (87) WR A.J. Brown (11) Ryan Tannehill (17)

RB Derrick Henry (22)

DE Jack Crawford (94) NT DaQuan Jones (90) Jeffery Simmons (98) DT OLB Jadeveon Clowney (99)

Rashaan Evans (54) Jayon Brown (55) ILB ILB

OLB Harold Landry III (58) СВ Malcolm Butler (21) SS Kenny Vaccaro (24) Kevin Byard (31)

Desmond King II (33)/Adoree' Jackson (25)

## **SPECIALISTS**

AFC FACT

Stephen Gostkowski (3) Brett Kern (6) Kalif Raymond (14) Kalif Raymond (14)

Pro Bowl All-Pro

GM: Jon Robinson; Head Coach: Mike Vrabel

Asst. Coaches: Arthur Smith (off. coordinator), Craig Aukerman (ST), Brian Bell (strength and conditioning assist.), Scott Booker (safeties), Shane Bowen (OLB), Keith Carter (OL), Ryan Crow (assist. ST), Tony Dews (RB), Todd Downing (TE), Matt Edwards (def. assist.), Mondray Gee (strength and conditioning assist.), Jim Haslett (ILB), Chandler Henley (quality control), Zak Kuhr (def. quality control), Anthony Midget (secondary), Rob Moore (WR), Pat O'Hara (QB), Frank Piraino (strength and conditioning), Luke Steckel (off. assist.), John Streicher (coordinator of football development), Mike Sullivan (assist. OL), Terrell Williams (DL)

# AMERICAN FOOTBALL CONFERENCE STANDINGS

14/

VV	L	- 1	PCt
13	3	0	.813
10	6	0	.625
7	9	0	.438
2	14	0	.125
W	L	Т	Pct
12	4	0	.750
11	5	0	.688
11	5	0	.688
4	11	1	.281
W	L	Т	Pct
11	5	0	.688
11	5	0	.688
4	12	0	.250
1	15	0	.063
W	L	Т	Pct
14	2	0	.875
8	8	0	.500
gers 7	9	0	.438
	10 7 2 W 12 11 11 4 W 11 11 4 1 W 14 8	13 3 10 6 7 9 2 14 W L 12 4 11 5 11 5 4 11 W L 11 5 11 5 4 12 1 15 W L 14 2 8 8	13 3 0 10 6 0 7 9 0 2 14 0 W L T 12 4 0 111 5 0 111 5 0 4 11 1 W L T 111 5 0 111 5 0 111 5 0 111 5 0 111 5 0 11 5 0 W L T 11 5 0 W L T 11 5 0 11 5

## NATIONAL FOOTBALL CONFERENCE STANDINGS

NFC EAST	w	1	т	Pct
	7	_	-	
Washington		9	0	.438
New York Giants	6	10	0	.375
Dallas	6	10	0	.375
Philadelphia	4	11	1	.281
NFC NORTH	W	L	Т	Pct
Green Bay	13	3	0	.813
* Chicago	8	8	0	.500
Minnesota	7	9	0	.438
Detroit	5	11	0	.313
NFC SOUTH	W	L	Т	Pct
New Orleans	12	4	0	.750
* Tampa Bay	11	5	0	.688
Carolina	5	11	0	.313
Atlanta	4	12	0	.250
NFC WEST	W	L	Т	Pct
Seattle	12	4	0	.750
<ul> <li>Los Angeles Rams</li> </ul>	10	6	0	.625
Arizona	8	8	0	.500
San Francisco	6	10	0	.375

\* Wild Card for Playoffs



Opponents

PASSING Woodside Kern Humphries



# SEASON (9-7 REGULAR SEASON, 2-1 PLAYOFFS) · 2ND PLACE AFC SOUTH

DATE	OPPONENT	SCORE	W/L	ATT	
Sep. 8	at Cleveland	43-13	W	67,431	
Sep. 15	INDIANAPOLIS	17-19	L	62,849	
Sep. 19	at Jacksonville	7-20	L	58,613	
Sep. 29	at Atlanta	24-10	W	72,108	
Oct. 6	BUFFALO	7-14	L	66,910	
Oct. 13	at Denver	0-16	L	75,815	
Oct. 20	L.A. CHARGERS	23-20	W	62,431	
Oct. 27	TAMPA BAY	27-23	W	62,073	
Nov. 3	at Carolina	20-30	L	72,540	
Nov. 10	KANSAS CITY	35-32	W	68,864	
Nov. 24	JACKSONVILLE	42-20	W	60,926	
Dec. 1	at Indianapolis	31-17	W	60,361	
Dec. 8	at Oakland	42-21	W	52,760	
Dec. 15	HOUSTON	21-24	L	65,265	
Dec. 22	NEW ORLEANS	28-38	L	66,756	
Dec. 29	at Houston	35-14	W	71,794	
Jan. 4	at New England	20-13	W	65,878	
Jan. 11	at Baltimore	28-12	W	71,254	
Jan. 19	at Kansas City	24-35	L	73,656	
		TITAN	S	OPP	
Total First	Downs	31		335	
Rushir	ng	10		95	
Passir	ng	17	213		
Penalt	у	3	27		
	own: Made/Att	70/18		74/204	
	own Pct.	37.		36.3	
	wn: Made/Att	4/1		10/25	
	own Pct.	28.		40.0	
Possessio		28:3		31:29	
Total Net Y		5,80		5,752	
	er Game	362.		359.5	
Total F		94		1056	
	er Play	6.		5.4	
Net Yards		2,22		1,672	
	er Game Rushes	138. 44		104.5 415	
Net Yards		3,58	4,080		
	er Game	223.	255.0		
	d/Yards Lost	56/37	43/276		
Gross				4356	
// O	ompletions	448/20	598/386		
Comp	ompletions letion Pct.	448/29 66.		598/386 64.5	
	ompletions letion Pct. stercepted	66.		598/386 64.5 14	

78/47.1

78/43.1

99/932

21/9

**54** 21

71/46.5

71/42.7

16/9 **39** 

25

125/1025

OPPONENT

Punts/Average

Penalties/Yards

Touchdowns

Fumbles/Ball Lost

Rushing Passing

Returns

Net Punting Avg.

BY PERIODS		1	2		3	4 C	T	PTS
Team		69	77	11	0 14	6	0	402
Opponents		74	99	8	37 7	1	0	331
SCORING	TD	RU	PA	RT	PAT	FG	s	TP
Henry	18	16	2	0			0	108
A. Brown	9	1	8	0			0	54
Succop	0	0	0	0	24/25	1/6	0	27
Tannehill	4	4	0	0			0	26
Santos	0	0	0	0	12/12	4/9	0	24
Sharpe	4	0	4	0			0	24
Jon. Smith	3	0	3	0			0	18
Parkey	0	0	0	0	5/6	3/3	0	14
C. Davis	2	0	2	0			0	12
Humphries	2	0	2	0			0	12
De. Walker	2	0	2	0			0	12
Joseph	0	0	0	0	9/9	0/0	0	9
J. Brown	1	0	0	1			0	6
Butler	1	0	0	1			0	6
Evans	1	0	0	1			0	6
Firkser	1	0	1	0			0	6
Kelly	1	0	1	0			0	6
D. Lewis	1	0	1	0			0	6
Pruitt	1	0	1	0			0	6
Quessenberry	1	0	1	0			0	6
Raymond	1	0	1	0			0	6
T. Smith	1	0	0	1			0	6
Wake	0	0	0	0			1	2
Team	54	21	29	4	50/52	8/18	1	402
Opponents	39	14	25	0	30/35	21/27	0	331

#### 2-Pt Conversions: Tannehill, TM 1-2, OPP 2-4

FUM/Lost: Tannehill 6/3, Henry 5/3, Mariota 3/0, A. Brown 1/0, C. Davis 1/0, Humphries 1/0, Jackson 1/1, D. Lewis 1/1, Raymond 1/1,

RUSHING	No	Yds	Avg	Lg	TD
Henry	303	1,540	5.1	74t	16
D. Lewis	54	209	3.9	17	0
Tannehill	43	185	4.3	25	4
Mariota	24	129	5.4	15	0

PASSING	Att	Cmp	Pct	Yards	Yds/Att	TD	Int	Lg	Sk/Yds	Rating
Tannehill	286	201	2,742	70.3	9.59	22	6	91t	31/212	117.5
Mariota	160	95	1,203	59.4	7.52	7	2	75t	25/162	92.3
Kern	2	1	11	50.0	5.50	0	0	11	0/0	66.7
Team	448	297	3,956	66.3	8.83	29	8	91t	56/374	108.3
Opponents	598	386	4.356	64.5	7.28	25	14	63t	43/276	90.4

Jon, Smith	4	78	19.5	57	0
A. Brown	3	60	20.0	49t	1
Dawkins	11	26	2.4	14	0
Humphries	1	1	1.0	1	0
Kern	1	0	0.0	0	0
Raymond	1	-5	-5.0	-5	0
Team	445	2,223	5.0	74t	21
Opponents	415	1,672	4.0	69	14
RECEIVING	No	Yds	Avg	Lg	TD
A. Brown	52	1,051	20.2	91t	8
C. Davis	43	601	14.0	38	2
Humphries	37	374	10.1	30	2
Jon. Smith	35	439	12.5	57	3
Sharpe	25	329	13.2	47	4
D. Lewis	25	164	6.6	24	1
De. Walker	21	215	10.2	29	2
Henry	18	206	11.4	75t	2
Firkser	14	204	14.6	39	1
Raymond	9	170	18.9	52	1
Pruitt	6	90	15.0	42	1
Blasingame	4	54	13.5	24	0
Jennings	2	17	8.5	11	0
Hollister	2	13	6.5	11	0
R. Davis	1	16	16.0	16	0
Byard	1	11	11.0	11	0
Kelly	1	1	1.0	1t	1
Quessenberry	1	1	1.0	1t	1_
Team	297	3,956	13.3	91t	29
Opponents	386	4,356	11.3	63t	25
INTERCEPTIONS	No	Yds	Avg	Lg	TD
Byard	5	79	15.8	28	0
Ryan	4	16	4.0	16	0
Butler	2	61	30.5	38t	1
Vaccaro	1	2	2.0	2	0
J. Brown	1	0	0.0	0	0

Landry			1	0	0.0		0	0
Team			14	158	11.3	38	3t	1
Opponents			8	204	25.5	8	6	0
PUNTING	No	Yds	Avg	Net	ТВ	In	Lg	В
Kern	78	3,672	47.1	43.1	2	37	70	0
Team	78	3,672	47.1	43.1	2	37	70	0
Opponents	71	3,300	46.5	42.7	5	32	64	0

PUNT RETURNS	No	FC	Yds	Avg	Lg	TD
Humphries	12	19	78	6.5	21	0
Raymond	4	7	45	11.3	14	0
Jackson	3	1	26	8.7	17	0
R. Davis	2	3	9	4.5	10	0
Sims	1	0	11	11.0	11	0
Team	22	30	169	7.7	21	0
Opponents	30	19	269	9.0	42	0

KICKOFF RETURNS	No	Yds	Avg	Lg	TD
Raymond	18	403	22.4	45	0
Jennings	9	196	21.8	26	0
Jackson	2	23	11.5	23	0
Jon. Smith	1	16	16.0	16	0
Team	30	638	21.3	45	0
Opponents	37	877	23.7	47	0
FIELD GOALS	1-19	20-29	30-39	40-49	50+

FIELD GOALS	1-19	20-29	30-39	40-49	50+
Santos	0/0	0/0	1/3	2/3	1/3
Succop	0/0	0/0	1/1	0/4	0/1
Parkey	0/0	0/0	0/0	2/2	1/1
Team	0/0	0/0	2/4	4/9	2/5
Opponents	0/0	5/5	4/5	9/11	3/6

TEAM/Santos: (37G,53G) (49G,45N) () (45G) (50N,36N, 33B, 53N) () () () () () () () () () () () Succop: () () () () () () () () (43N,56N,44N) () () (31G) (42N) (45B) () ()

OPP: () () (40G,48G) (32N,42G) () (31G,53G,48G) (29G, 50G) (22G,48G,24G) (35G,49N) (30G,41G,43G,39G,52B) (49G,50G) (55N,53B,28G,46B) () (29G) (47G) ()

Landry 9, Casey 5, Correa 5, Ryan 4.5, Roberson 3, Evans 2.5, Wake 2.5, Finch 2, Simmons 2, Mack 1.5, J. Brown 1, Gilbert 1, D. Jones 1, Vaccaro 1, Woodyard 1, (group) 1, Titans 43, Opponents 56

TACKLES (Solo-Assists-Total)

Evans (139-84-55), Ryan (120-76-44), Brown (117-89-28), Vaccaro (104-62-42), Byard (91-57-34), Landry III (81-56-25), Casey (61-41-20), Jones (50-34-16), Woodyard (46-32-14), Jackson (40-36-4), Simmons (40-25-15), Correa (37-23-14), Sims (31-23-8), Butler (30-23-7), Johnson (29-16-13), Smith (24-19-5), Gilbert (24-15-9), Long Jr. (15-8-7), Brock Sr. (13-10-3), Finch (13-10-3), Hooker (13-8-5), Mack (11-6-5), Orr (9-7-2), Wake (5-3-2), Roberson (4-4-0), Urban (4-2-2), Dickerson (2-2-0), Kalu (2-2-0), Bates (1-1-0), Ivie (1-0-1)

	USUAL STARTING LINEUP
OFFENSE	

WR	Corey Davis (84)
TE	Jonnu Smith (81)
LT	Taylor Lewan (77)
LG	Rodger Saffold III (76)
С	Ben Jones (60)
RG	Nate Davis (64)
RT	Jack Conklin (78)
TE	MyCole Pruitt (85)
WR	A.J. Brown (11)
QB	Ryan Tannehill (17)
RB	Derrick Henry (22)

KR

DEFENS	SE .
DE	Jeffery Simmons (98)
NT	DaQuan Jones (90)
DT	Jurrell Casey (99)
OLB	Kamalei Correa (44)/Reggie Gilbert (93)
ILB	Rashaan Evans (54)
ILB	Jayon Brown (55)
OLB	Harold Landry III (58)
CB	Malcolm Butler (21)/Adoree' Jackson (25)
SS	Kenny Vaccaro (24)
FS	Kevin Byard (31)
CB	Logan Ryan (26)

#### **SPECIALISTS**

Cairo Santos (7)/Cody Parkey (3)/Ryan Succop (4)/ Κ Greg Joseph (7)

Brett Kern (6)
Adam Humphries (10) Kalif Raymond (14)

#### Pro Bowl All-Pro

GM: Jon Robinson; Head Coach: Mike Vrabel

Asst. Coaches: Dean Pees (def. coordinator), Arthur Smith (off. coordinator), Craig Aukerman (ST), Brian Bell (strength and conditioning assist.), Scott Booker (def. assist.), Shane Bowen (OLB), Keith Carter (OL), Kerry Coombs (secondary), Ryan Crow (def. assist.), Tony Dews (RB), Todd Downing (TE), Matt Edwards (assist. ST), Mondray Gee (strength and conditioning assist.), Chandler Henley (quality control), Tyrone McKenzie (ILB), Rob Moore (WR), Pat O'Hara (QB), Matt Pees (quality control), Frank Piraino (strength and conditioning), Luke Steckel (off. assist.). John Streicher (Assistant to Head Coach), Mike Sullivan (off. assist.), Terrell Williams (DL)

## AMERICAN FOOTBALL CONFERENCE STANDINGS

AFC EAST	W	L	Т	Pct
New England	12	4	0	.750
* Buffalo	10	6	0	.625
New York Jets	7	9	0	.438
Miami	5	11	0	.313
AFC NORTH	W	L	Т	Pct
Baltimore	14	2	0	.875
Pittsburgh	8	8	0	.500
Cleveland	6	10	0	.375
Cincinnati	2	14	0	.125
AFC SOUTH	W	L	Т	Pct
Houston	10	6	0	.625
* Tennessee	9	7	0	.563
Indianapolis	7	9	0	.438
Jacksonville	6	10	0	.375
AFC WEST	W	L	Т	Pct
Kansas City	12	4	0	.750
Denver	7	9	0	.438
Oakland	7	9	0	.438
Los Angeles Charg	iers 5	11	0	.313

			_			
NFC EAST	W	L	Т	Pct		
Philadelphia	9	7	0	.563		
Dallas	8	8	0	.500		
New York Giants	4	12	0	.250		
Washington	3	13	0	.188		
NFC NORTH	W	L	Т	Pct		
Green Bay	13	3	0	.813		
* Minnesota	10	6	0	.625		
Chicago	8	8	0	.500		
Detroit	3	12	1	.219		
NFC SOUTH	W	L	Т	Pct		
New Orleans	13	3	0	.813		
Atlanta	7	9	0	.438		
Tampa Bay	7	9	0	.438		
Carolina	5	11	0	.313		
NFC WEST	W	L	Т	Pct		
San Francisco	13	3	0	.813		
* Seattle	11	5	0	.688		
Los Angeles Rams	9	7	0	.563		
Arizona	5	10	1	.344		
* Wild Card for Playoffs						





# **2018 SEASON** (9-7 REGULAR SEASON, O-O PLAYOFFS) · 3RD PLACE AFC SOUTH

DATE	OPPONENT	SCORE	W/L	ATT
Sep. 9	at Miami	20-27	L	65,184
Sep. 16	HOUSTON	20-17	W	62,372
Sep. 23	at Jacksonville	9-6	W	64,015
Sep. 30	PHILADELPHIA	26-23*	W	69,013
Oct. 7	at Buffalo	12-13	L	68,202
Oct. 14	BALTIMORE	0-21	L	64,441
Oct. 21	at L.A. Chargers	19-20	L	84,301
Nov. 5	at Dallas	28-14	W	90,466
Nov. 11	NEW ENGLAND	34-10	W	69,363
Nov. 18	at Indianapolis	10-38	L	57,401
Nov. 26	at Houston	17-34	L	71,826
Dec. 2	N.Y. JETS	26-22	W	60,904
Dec. 6	JACKSONVILLE	30-9	W	60,344
Dec. 16	at N.Y. Giants	17-0	W	74,538
Dec. 22	WASHINGTON	25-16	W	60,746
Dec. 30	INDIANAPOLIS	17-33	L	68,978
* Overtime				
			_	

Total First Downs	289	298
Rushing	106	98
Passing	156	182
Penalty	27	18
3rd Down: Made/Att	82/205	75/205
3rd Down Pct.	40.0	36.6
4th Down: Made/Att	7/12	11/20
4th Down Pct.	58.3	55.0
Possession Avg.	29:28	30:02
Total Net Yards	4,998	5,334
Avg. Per Game	312.4	333.4
Total Plays	938	1001
Avg. Per Play	5.3	5.3
Net Yards Rushing	2,023	1,863
Avg. Per Game	126.4	116.4
Total Rushes	454	429
Net Yards Passing	2,975	3,471
Avg. Per Game	185.9	216.9
Sacked/Yards Lost	47/280	39/248
Gross Yards	3255	3719
Att./Completions	437/293	533/337
Completion Pct.	67.0	63.2
Had Intercepted	12	11
Punts/Average	75/46.4	71/46.1
Net Punting Avg.	75/41.7	71/39.4
Penalties/Yards	82/727	120/984
Fumbles/Ball Lost	18/6	14/6
Touchdowns	34	32
Rushing	15	9
Passing	16	21
Returns	3	2
BY PERIODS 1 2	3 4	OT PTS

Team		76	58	6	9 10	1	6	310
Opponents		70	105	6	3 6	2	3	303
SCORING	TD	RU	PA	RT	PAT	FG	s	TP
Succop	0	0	0	0	28/31	26/30	0	106
Henry	12	12	0	0			0	72
C. Davis	4	0	4	0			0	24
J. Smith	3	0	3	0			0	18
D. Lewis	2	1	1	0			0	12
Mariota	2	2	0	0			0	12
Sharpe	2	0	2	0			0	12
Stocker	2	0	2	0			0	12
Brown	1	0	0	1			0	6
Butler	1	0	0	1			0	6
Cruikshank	1	0	1	0			0	6
Firkser	1	0	1	0			0	6
Jennings	1	0	0	1			0	6
Pruitt LG	1	0	1	0			0	6
Pruitt TM	1	0	1	0			0	6
Taylor	1	0	1	0			0	6
Team	34	15	16	3	28/31	26/30	0	310
Opponents	32	9	21	2	31/32	26/29	1	303

## 2-Pt Conversions: TM 0-1, OPP 0-0

FUM/Lost: Mariota 9/2, Jackson 3/1, Batson 1/0, C. Davis 1/0, Henry 1/1, D. Lewis 1/1, J. Smith 1/0, Taylor 1/1

RUSHING	No	Yds	Avg	Lg	TD
Henry	215	1,059	4.9	99t	12
D. Lewis	155	517	3.3	36	1
Mariota	64	357	5.6	27	2
Davis	6	55	9.2	39	0

Fluellen		4	16	4.0	13		0
Sharpe		1	16	16.0	16		0
Jennings		1	2	2.0	2		0
Batson		1	1	1.0	1		0
Gabbert		6	0	0.0	1		0
Stocker		1	0	0.0	0		0
Team			2,023	4.5	99t		15
Opponents			1.863	4.3	97t		9
Орронента		723	1,000	4.5	371		9
RECEIVING		No	Yds	Avg	Lg	-	TD
C. Davis		65	891	13.7	51		4
D. Lewis		59	400	6.8	37		1
Taylor		37	466	12.6	55		1
Sharpe		26	316	12.2	28		2
J. Smith		20	258	12.9	61t		3
Firkser		19	225	11.8	28		1
Stocker		15	165	11.0	31		2
Henry		15	99	6.6	21		0
Jennings		11	101	9.2	36		0
Pruitt		9	102	11.3	27		1
Batson		8	82	10.3	26		0
Walker		4	52	13.0	16		0
Matthews		3	11	3.7	4		0
Cruikshank		1	66	66.0	66t		1
Mariota		1	21	21.0	21		0
Team		293	3,255	11.1	66t		16
Opponents		337	3,719	11.0	75t		21
			•				
INTERCEPTION	IS	No	Yds	Avg	Lg		TD
Byard		4	1	0.3	1		0
Butler		3	90	30.0	56t		1
Jackson		2	7	3.5	7		0
Brown		1	22	22.0	22t		1
Vaccaro		1	0	0.0	0		0
Team		11	120	10.9	56t		2
Opponents		12	219	18.3	54		1
• •							
PUNTING N	lo Yds	Avg	Net	TB	In	Lg	В
	74 3483			3		62	1_
Team	75 3483	46.4	41.7	3	39	62	1
Opponents	71 3275	46.1	39.4	12	27	68	0
PUNT RETURN		FC	Yds	Avg	Lg		TD
Jackson	16	9	148	9.3	26		0
Matthews	4	0	38	9.5	18		0

<b>PUNT RETURNS</b>	No	FC	Yds	Avg	Lg	TD
Jackson	16	9	148	9.3	26	0
Matthews	4	0	38	9.5	18	0
Williams	4	1	47	11.8	38	0
Batson	3	1	4	1.3	5	0
Team	27	11	237	8.8	38	0
Opponents	33	16	296	9.0	51	0
KICKOFF RETUR	NS	No	Yds	Avg	Lg	TD
Jennings	NS	No 22	Yds 698	Avg 31.7	<b>Lg</b> 94t	<u>TD</u> 1
	NS					
Jennings	NS		698	31.7	94t	1
Jennings Cruikshank	NS	22 1	698 39	31.7 39.0	94t 39	1
Jennings Cruikshank Team	NS	22 1 <b>23</b>	698 39 <b>737</b>	31.7 39.0 <b>32.0</b>	94t 39 <b>94t</b>	1 0 1
Jennings Cruikshank Team Opponents	NS	22 1 23 25	698 39 <b>737</b> <b>696</b>	31.7 39.0 <b>32.0</b> <b>27.8</b>	94t 39 <b>94t</b> <b>102t</b>	1 0 1 1

TEAM/Succop: (47G,53G)(42G,31G)(39G,48N,36G,28G)	(42G,
33G)(25G,54G,39G,50G)()(28G,33G,51N)(28N)(33G, 31G	)
(42G)(31G)(24G,33G)(33G)(48N,22G)(42G,33G) (38G)	
OPP: (27G,30G)(54N,34G)(46G,38G)(27G,30G,37G)	
(40G,46G)()(29G,28G)(38N)(52G,52N)(22G)(43G,47G)	
(54G 34G 43G 39G 39G)()()(50G 40G 46G)(53G 25G)	

0/0

0/0

5/6 13/13

Team

Opponents

Casey 7, Brown 6, Landry 4.5, Woodyard 4.5, Ryan 4, Correa 3.5, Byard 2, Vaccaro 2, Finch 1.5, Orakpo 1.5, Butler 1, Johnson 1, D. Morgan 0.5 Titans 39, Opponents 47

TACKLES (Solo-Assists-Total)

Woodyard (124-85-39), Brown (107-76-31), Byard (96-64-32), Ryan (85-54-31), Casey (72-46-26), Vaccaro (70-45-25), Jackson (69-62-7), Evans (63-42-21), Butler (56-49-7), Landry (46-26-20), Orakpo (40-24-16), Jones (39-19-20), Morgan (37-25-12), Lewis (28-19-9), Correa (27-17-10), Johnson (25-16-9), Finch (22-16-6), Sims (21-15-6), Logan (16-8-8), Compton (11-7-4), Bates (6-3-3), Kilgo (5-3-2), Dickerson (3-2-1), Cruikshank (2-2-0), Wallace (1-0-1) Team Totals: 655-300-955

PASSING	Att	Cmp	Pct	Yards	Yds/Att	TD	Int	Lg	Sk/Yds	Rating
Mariota	331	228	68.9	2,528	7.64	11	8	61t	42/243	92.3
Gabbert	101	61	60.4	626	6.20	4	4	35	5/37	74.9
Henry	3	2	66.7	14	4.67	0	0	8	0/0	77.1
Byard	1	1	100.0	66	66.00	1	0	66t	0/0	158.3
Jennings	1	1	100.0	21	21.00	0	0	21	0/0	118.8
Team	437	293	67.0	3,255	7.45	16	12	66t	47/280	89.8
Opponents	533	337	63.2	3,719	6.98	21	11	75t	39/248	88.4

#### **USUAL STARTING LINEUP**

)FFE	NSE	
٧R	Corey Davis (84)	
Έ	Jonnu Smith (81)	
T	Taylor Lewan (77)	
_	Ouinton Spain (67)	

C Ben Jones (60) RG Josh Kline (64) RT Jack Conklin (78) TE Luke Stocker (88) WR Tajaé Sharpe (19) QB Marcus Mariota (8) RB Derrick Henry (22)

#### **DEFENSE**

DE DaQuan Jones (90) Austin Johnson (94) Jurrell Casey (99) NT DT Derrick Morgan (91) OLB ILB ILB Wesley Woodyard (59) Jayon Brown (55)/Rashaan Evans (54) OLB Brian Orakpo (98) CB Logan Ryan (26)/Adoree' Jackson (25) SS Kenny Vaccaro (24) FS Kevin Byard (31) СВ Malcolm Butler (21)

#### **SPECIALISTS**

Ryan Succop (4) Brett Kern (6) PR Adoree' Jackson (25) Darius Jennings (15)

Pro Bowl All-Pro

AEC EAST

3/4

4/6

8/8

GM: Jon Robinson; Head Coach: Mike Vrabel Asst. Coaches: Matt LaFleur (off. coordinator), Dean Pees (def. coordinator), Craig Aukerman (ST), Brian Bell (strength and conditioning assist.), Scott Booker (def. assist.), Shane Bowen (OLB), Keith Carter (OL), Kerry Coombs (second-ary), Ryan Crow (def. assist.), Tony Dews (RB), Matt Edwards (assist. ST), Chandler Henley (quality control), Tom Kanavy (strength and conditioning), Tyrone McKenzie (ILB), Rob Moore (WR), Pat O'Hara (QB), Matt Pees (quality control), Taylor Porter (strength and conditioning assist.), Arthur Smith (TE), Luke Steckel (off. assist.), Mike Sullivan (off. assist.), Terrell Williams (DL)

# AMERICAN FOOTBALL CONFERENCE STANDINGS

AFC EAST	VV	L	- 1	PCt
New England	11	5	0	.688
Miami	7	9	0	.438
Buffalo	6	10	0	.375
New York Jets	4	12	0	.250
AFC NORTH	W	L	Т	Pct
Baltimore	10	6	0	.625
Pittsburgh	9	6	1	.594
Cleveland	7	8	1	.469
Cincinnati	6	10	0	.375
AFC SOUTH	W	L	Т	Pct
Houston	11	5	0	.688
* Indianapolis	10	6	0	.625
Tennessee	9	7	0	.563
Jacksonville	5	11	0	.313
AFC WEST	W	L	Т	Pct
Kansas City	12	4	0	.750
* I as Assalas Chara				
<ul> <li>Los Angeles Charge</li> </ul>	ers 12	4	0	.750
Denver	ers 12 6	4 10	0	.750 .375

NFC EAST	W	L	Т	Pct
Dallas	10	6	0	.625
* Philadelphia	9	7	0	.563
Washington	7	9	0	.438
New York Giants	5	11	0	.313
NFC NORTH	W	L	Т	Pct
Chicago	12	4	0	.750
Minnesota	8	7	1	.531
Green Bay	6	9	1	.406
Detroit	6	10	0	.375
NFC SOUTH	W	L	Т	Pct
New Orleans	13	3	0	.813
Atlanta	7	9	0	.438
Carolina	7	9	0	.438
Tampa Bay	5	11	0	.313
NFC WEST	W	L	Т	Pct
Los Angeles Rams	13	3	0	.813
* Seattle	10	6	0	.625
San Francisco	4	12	0	.250
Arizona	3	13	0	.188
* Wild Card for Playof	fc			





# **2017 SEASON** (9-7 REGULAR SEASON, 1-1 PLAYOFFS) · 2ND PLACE AFC SOUTH

DATE	OPPONENT	SCORE	W/L	ATT
Sep. 10	OAKLAND	16-26	L	69,089
Sep. 17	at Jacksonville	37-16	W	61,709
Sep. 24	SEATTLE	33-27	W	69,127
Oct. 1	at Houston	14-57	L	71,804
Oct. 8	at Miami	10-16	L	65,135
Oct. 16	INDIANAPOLIS	36-22	W	63,888
Oct. 22	at Cleveland	12-9*	W	59,061
Nov. 5	BALTIMORE	23-20	W	67,322
Nov. 12	CINCINNATI	24-20	W	67,432
Nov. 16	at Pittsburgh	17-40	L	60,703
Nov. 26	at Indianapolis	20-16	W	62,207
Dec. 3	HOUSTON	24-13	W	62,758
Dec. 10	at Arizona	7-12	L	64,153
Dec. 17	at San Francisco	23-25	L	70,133
Dec. 24	L.A. RAMS	23-27	L	60,097
Dec. 31	JACKSONVILLE	15-10	W	65,501
Jan. 6	at Kansas City	22-21	W	73,319
Jan. 13 * Overtime	at New England	14-35	L	65,878

	TITANS	OPP
Total First Downs	290	323
Rushing	97	68
Passing	157	231
Penalty	36	24
3rd Down: Made/Att	71/202	78/214
3rd Down Pct.	35.1	36.4
4th Down: Made/Att	5/10	10/16
4th Down Pct.	50.0	62.5
Possession Avg.	29:51	30:09
Total Net Yards	5024	5248
Avg. Per Game	314.0	328.0
Total Plays	974	1046
Avg. Per Play	5.2	5.0
Net Yards Rushing	1833	1420
Avg. Per Game	114.6	88.8
Total Rushes	443	398
Net Yards Passing	3191	3828
Avg. Per Game	199.4	239.3
Sacked/Yards Lost	35/203	43/272
Gross Yards	3394	4100
Att./Completions	496/306	605/369
Completion Pct.	61.7	61.0
Had Intercepted	17	12
Punts/Average	75/49.7	75/48.2
Net Punting Avg.	75/44.6	75/42.8
Penalties/Yards	85/785	119/942
Fumbles/Ball Lost	10/8	23/9
Touchdowns	33	36
Rushing	18	5
Passing	14	27
Returns	1	4
DV DEDIODS 4 2	2 4	OT DTC

	1	2		3	4 O	T	PTS
	52	103	9	1 8	5	3	334
	71	98	4	9 13	8	0	356
TD	RU	PA	RT	PAT	FG	S	TP
0	0	0	0	31/33	35/42	0	136
7	6	1	0			0	42
6	5	1	0			0	36
5	5	0	0			0	30
4	0	4	0			0	24
4	1	3	0			0	24
2	0	2	0			0	12
1	0	1	0			0	6
1	1	0	0			0	6
1	0	1	0			0	6
1	0	1	0			0	6
1	0	0	1			0	6
33	18	14	1	31/33	35/42	0	334
36	5	27	4	29/34	37/41	0	356
	0 7 6 5 4 4 2 1 1 1 1 1	52 71 TD RU 0 0 0 7 6 6 5 5 5 5 4 0 4 1 2 0 1 1 0 1 0 1 0 1 0 33 18	52 103 71 98 TD RU PA 0 0 0 0 7 6 5 1 5 5 0 4 0 4 4 1 3 2 0 2 1 0 1 1 1 0 1 1 0 0 33 18 14	52 103 9 71 98 4 TD RU PA RT 0 0 0 0 0 7 6 1 0 6 5 1 0 5 5 0 0 4 0 4 0 4 1 3 0 2 0 2 0 1 0 1 0 1 0 1 0 1 0 1 0 1 0 1 0 1 0 0 1 0 1 0 0 0 1	52 103 91 8 71 98 49 13  TD RU PA RT PAT  0 0 0 0 0 31/33  7 6 1 0 0 0 0 4 0 0 0 0 0 0 0 0 0 0 0 0 0 0	52 103 91 85 71 98 49 138 TD RU PA RT PAT FG 0 0 0 0 31/33 35/42 6 6 5 1 0 6 5 5 0 0 0 4 0 4 0 4 0 0 4 0 0 1 1 0 0 1 0 1	52         103         91         85         3           71         98         49         138         0           TD         RU         PA         RT         PAT         FG         S           0         0         0         31/33         35/42         0           7         6         1         0         0         0           6         5         1         0         0         0           4         0         4         0         0         0           4         1         3         0         0         0           4         1         3         0         0         0           4         1         0         0         0         0           1         0         1         0         0         0           1         0         1         0         0         0           1         0         1         0         0         0           1         0         1         0         0         0           1         0         0         1         0         0           1         0 </td

2-Pt Conversions: TM 0-0, OPP 0-2

FUM/Lost: Cassel 2/2, Walker 2/2, Mariota 2/1, Davis 1/1, Jackson 1/1, Murray 1/1, Henry 1/0

RUSHING	No	Yds	Avg	Lg	TD
Henry	176	744	4.2	75t	5
Murray	184	659	3.6	75t	6
Mariota	60	312	5.2	34t	5
Jackson	5	55	11.0	20	0
Taylor	8	43	5.4	17	0
Fluellen	4	21	5.3	10	0

Fowler	2	4	2.0	3t	1
Weems	1	0	0.0	0	0
Walker	2	-2	-1.0	1t	1
Matthews	1	-3	-3.0	-3	0
Team	443	1833	4.1	75t	18
Opponents	398	1420	3.6	34	5
RECEIVING	No	Yds	Avg	Lg	TD
Walker	74	807	10.9	42	3
Decker	54	563	10.4	29	1
Matthews	53	795	15.0	75t	4
Murray	39	266	6.8	18	1
Davis	34	375	11.0	37	0
J. Smith	18	157	8.7	32t	2
Taylor	16	231	14.4	53t	1
Henry	11	136	12.4	66t	1
Supernaw	4	39	9.8	20	1
Stocker	1	12	12.0	12	0
Douglas	1	8	8.0	8	0
Weems	1	5	5.0	5	0
Team	306	3394	11.1	75t	14
Opponents	369	4100	11.1	80t	27
INTERCEPTIONS	No	Yds	Avg	Lg	TD
Byard	8	130	16.3	33	0
T. Smith	1	14	14.0	14	0
Searcy	1	8	8.0	8	0
Dilecci			0.0		_

Орронента	303	4100		001	21
INTERCEPTIONS	No	Yds	Avg	Lg	TD
Byard	8	130	16.3	33	0
T. Smith	1	14	14.0	14	0
Searcy	1	8	8.0	8	0
Riley	1	2	2.0	2	0
Sims	1	0	0.0	0	0
Team	12	154	12.8	33	0
Opponents	17	262	15.4	41	2
					_

PUNTING	No	Yds	Avg	Net	TB	In	Lg	В
Kern	75	3728	49.7	44.6	5	28	74	0
Team	75	3728	49.7	44.6	5	28	74	0
Opponents	75	3617	48.2	42.8	5	21	64	0

FC Yds

Avg

Jackson	34	9	290	8.5	46	0
Weems	2	0	15	7.5	13	0
Team	36	9	305	8.5	46	0
Opponents	41	9	286	7.0	23	0
KICKOFF RETU	JRNS	No	Yds	Avg	Lg	TD
Jackson		25	578	23.1	57	0
Weems		2	18	9.0	18	0
Decker		1	22	22.0	22	0
Team		28	618	22.1	57	0
Opponents		32	750	23.4	60	0

FIELD GOALS	1-19	20-29	30-39	40-49	50+
Succop	0/0	10/10	7/7	16/20	2/5
Team	0/0	10/10	7/7	16/20	2/5
Opponents	0/0	9/10	7/8	14/16	7/7

TEAM/Succop: (23G,26G,52G,52N) (40G,41G,26G) (24G,37G,47G,35G) () (45G)(48G,32G,40G,48G,23G) (43G,23G,46G,53N,47G) (48G) (48N,44G) (48B,44G)(29G,45G) (40N,43G) (58N) (40G,31G,50G) (25G,37G,45N,27G) (25G,39G,38G)

**OPP:** (20G,52G,52G,43G) (43G) () (50G,40G,33G) (41G) (36G,25G,52G)(31G,47G,54G) (30G,49G) () (41G,28G,50G,26G) (26G,28G,42G)(23G,48N,27N,42G) (47G,23G,40N,32G,35G) (38G,48G,28G,50G,48G,45G) (36N) (41G)

Morgan 7.5, Orakpo 7, Casey 6, Woodyard 5, Walden 4, D. Jones 3.5, Williamson 3, Brown 1.5, Klug 1.5, Cyprien 1, A. Johnson 1, King 1, (group) 1, Titans 43, Opponents 35

PUNT RETURNS No

#### TACKLES (Solo-Assists-Total)

Woodyard (104-68-172), Williamson (70-55-125), Byard (64-23-87), Ryan (54-19-73), Casey (60-12-72), Jackson (58-9-67), Brown (42-25-67), Cyprien (46-19-65), Orakpo (39-21-60), Walden (29-15-44), Morgan (23-17-40), Jones (24-12-36), Sims (28-5-33), Johnson (20-12-32), Searcy (22-5-27), Williams (16-10-26), Klug (15-11-26), Riley (8-5-13), Smith (10-1-11), Dodd (7-4-11), McCain (7-4-11), King (3-1-4), Palmer (1-2-3) Team Totals: 750-355-1,105

PASSING	Att	Cmp	Pct	Yards	Yds/Att	TD	Int	Lg	Sk/Yds	Rating
Mariota	453	281	62.0	3232	7.13	13	15	75t	27/173	79.3
Cassel	42	25	59.5	162	3.86	1	2	17	8/30	55.9
Decker	1	0	0.0	0	0.00	0	0		0/0	39.6
Team	496	306	61.7	3394	6.84	14	17	75t	35/203	77.1
Opponents	605	369	61.0	4100	6.78	27	12	80t	43/272	87.8

#### **USUAL STARTING LINEUP**

0	F	F	Е	N	s	Е	
						_	

OI I LIN	J
WR	Rishard Matthews (18)
TE	Delanie Walker (82)
LT	Taylor Lewan (77)
LG	Quinton Spain (67)
С	Ben Jones (60)
RG	Josh Kline (64)
RT	Jack Conklin (78)
TE	Jonnu Smith (81)
WR	Corey Davis (84)/Eric Decker (87)
O D	Manager Manager (0)

Marcus Mariota (8) QB

RB DeMarco Murray (29)

#### **DEFENSE**

DE DaQuan Jones (90) NT Sylvester Williams (96) Jurrell Casey (99) Derrick Morgan (91) DT OLB ILB Wesley Woodyard (59) II B Avery Williamson (54) OLB Brian Orakpo (98) Logan Ryan (26) SS Johnathan Cyprien (37)/Da'Norris Searcy (21) FS CB Kevin Byard (31) Adoree' Jackson (25)

#### **SPECIALISTS**

TD

Lg

Ryan Succop (4) Brett Kern (6) KR/PR Adoree' Jackson (25) Brynden Trawick (41)

Pro Bowl All-Pro

GM: Jon Robinson; Head Coach: Mike Mularkey

Asst. Coaches: Dick LeBeau (asst. HC/def. coord.), Terry Robiskie (off. coord.), Craig Aukerman (asst. ST), Brandon Blaney (def. asst.), Sylvester Croom (RB), Nick Eason (DL), Russ Grimm (OL), Steve Hoffman (ST), Frisman Jackson (WR), Steve Jackson (asst. secondary), Tom Kanavy (asst. strength and cond.), Jason Michael (QB), Taylor Porter (strength and cond.), Sason Michael (QB), Taylor Porter (strength and cond. asst.), Arthur Smith (TE), Lou Spanos (LB), Luke Steckel (asst. WR), Mike Sullivan (asst. OL), Deshea Townsend (secondary), Steve Watterson (asst. HC/strength and cond.), Keith Willis (asst. DL)

## AMERICAN FOOTBALL CONFERENCE STANDINGS

AFC EAST	w	L	Т	Pct
New England	13	3	0	.813
* Buffalo	9	7	0	.563
Miami	6	10	0	.375
New York Jets	5	11	0	.313
AFC NORTH	W	L	Т	Pct
Pittsburgh	13	3	0	.813
Baltimore	9	7	0	.563
Cincinnati	7	9	0	.438
Cleveland	0	16	0	.000
AFC SOUTH	W	L	Т	Pct
Jacksonville	10	6	0	.625
* Tennessee	9	7	0	.563
Indianapolis	4	12	0	.250
Houston	4	12	0	.250
AFC WEST	W	L	Т	Pct
Kansas City	10	6	0	.625
Los Angeles Chargers	9	7	0	.563
Oakland	6	10	0	.375
Denver	5	11	Λ	313

NFC EAST	W	L	Т	Pct				
Philadelphia	13	3	0	.813				
Dallas	9	7	0	.563				
Washington	7	9	0	.438				
New York Giants	3	13	0	.188				
NFC NORTH	W	L	Т	Pct				
Minnesota	13	3	0	.813				
Detroit	9	7	0	.563				
Green Bay	7	9	0	.438				
Chicago	5	11	0	.313				
NFC SOUTH	W	L	Т	Pct				
New Orleans	11	5	0	.688				
* Carolina	11	5	0	.688				
* Atlanta	10	6	0	.625				
Tampa Bay	5	11	0	.313				
NFC WEST	W	L	Т	Pct				
Los Angeles Rams	11	5	0	.688				
Seattle	9	7	0	.563				
Arizona	8	8	0	.500				
San Francisco	6	10	0	.375				
* Wild Card for Playof	* Wild Card for Playoffs							





# **2016 SEASON** (9-7 REGULAR SEASON, O-O PLAYOFFS) · 2ND PLACE AFC SOUTH

DATE	OPPONENT	SCORE	W/L	ATT
Sep. 11	MINNESOTA	16-25	L	63,816
Sep. 18	at Detroit	16-15	W	58,466
Sep. 25	OAKLAND	10-17	L	62,370
Oct. 2	at Houston	20-27	L	71,815
Oct. 9	at Miami	30-17	W	64,425
Oct. 16	CLEVELAND	28-26	W	60,897
Oct. 23	INDIANAPOLIS	26-34	L	65,470
Oct. 27	JACKSONVILLE	36-22	W	61,619
Nov. 6	at San Diego	35-43	L	52,281
Nov. 13	GREEN BAY	47-25	W	69,116
Nov. 20	at Indianapolis	17-24	L	65,048
Nov. 27	at Chicago	27-21	W	59,494
Dec. 11	DENVER	13-10	W	68,780
Dec. 18	at Kansas City	19-17	W	68,084
Dec. 24	at Jacksonville	17-38	L	59,621
Jan. 1	HOUSTON	24-17	W	65,205

		TITA	NS		OPP
Total First Downs		;	322		324
Rushing			115		70
Passing			175		227
Penalty			32		27
3rd Down: Made/Att		100/2	217		77/210
3rd Down Pct.		4	6.1		36.7
4th Down: Made/Att		4	/11		12/22
4th Down Pct.		3	6.4		54.5
Possession Avg.		30	:32		29:28
Total Net Yards		57	728		5720
Avg. Per Game		35	8.0		357.5
Total Plays		10	800		1031
Avg. Per Play			5.7		5.5
Net Yards Rushing		2	187		1413
Avg. Per Game		13	6.7		88.3
Total Rushes		4	476		356
Net Yards Passing		35	541		4307
Avg. Per Game		22	1.3		269.2
Sacked/Yards Lost		28/	179		40/278
Gross Yards		37	720		4585
Att./Completions		504/3	307	6	35/388
Completion Pct.		6	0.9		61.1
Had Intercepted			11		12
Punts/Average		77/4	4.2		72/46.7
Net Punting Avg.		77/3	8.6		72/40.9
Penalties/Yards		110/10	012	1:	37/1191
Fumbles/Ball Lost		1	7/7		12/6
Touchdowns			46		43
Rushing			16		10
Passing			29		25
Returns			1		8
BY PERIODS 1	2	3	4	от	PTS

Team		77	149	5	9 9		0	381
Opponents		97	95	7	5 11	1	0	378
SCORING	TD	RU	PA	RT	PAT	FG	s	TP
Succop	0	0	0	0	39/41	22/24	0	105
Murray	12	9	3	0			0	72
Matthews	9	0	9	0			0	54
Walker	7	0	7	0			0	42
Henry	5	5	0	0			0	30
Wright	3	0	3	0			0	18
Fasano	2	0	2	0			0	12
An. Johnson	2	0	2	0			0	12
Mariota	2	2	0	0			0	12
Sharpe	2	0	2	0			0	12
D. Jones	1	0	0	1			0	6
Lewan	1	0	1	0			0	6
Team	46	16	29	1	39/41	22/24	0	381
Opponents	43	10	25	8	35/40	27/32	1	378

2-Pt Conversions: TM 0-5, OPP 1-3

FUM/Lost: Mariota 9/5, Murray 3/1, Mariani 2/0, Cassel 1/0, Matthews 1/1, Walker 1/0

RUSHING	No	Yds	Avg	Lg	TD
Murray	293	1287	4.4	75t	9
Henry	110	490	4.5	22	5
Mariota	60	349	5.8	41	2
Andrews	2	15	7.5	9	0
Mariani	1	15	15.0	15	0
Wright	1	15	15.0	15	0
Walker	2	11	5.5	8	0
Cassel	4	3	0.8	3	0
Fowler	1	3	3.0	3	0
Sharpe	1	1	1.0	1	0
Blake	1	-2	-2.0	-2	0
Team	476	2187	4.6	75t	16
Opponents	356	1413	4.0	68t	10

Cmp

30

307

388

51

504

635

Yards

58.8

50.0

60.9

3426

284

3720

4585

10

Yds/Att

5.57

5.00

7.38

7.22

RECEIVING	No	Yds	Avg	Lg	TD
Matthews	65	945	14.5	60	9
Walker	65	800	12.3	47	7
Murray	53	377	7.1	35	3
Sharpe	41	522	12.7	34t	2
Wright	29	416	14.3	48t	3
Douglas	15	210	14.0	35	0
Henry	13	137	10.5	29	0
An. Johnson	9	85	9.4	20	2
Fasano	8	83	10.4	17	2
Supernaw	4	62	15.5	30	0
Amaro	3	59	19.7	26	0
Fowler	1	14	14.0	14	0
Lewan	1	10	10.0	10t	1_
Team	307	3720	12.1	60	29
Opponents	388	4585	11.8	58	25

INTERCEPTIONS	No	Yds	Avg	Lg	TD
Cox	3	3	1.0	3	0
McCain	2	33	16.5	33	0
McCourty	2	7	3.5	6	0
Woodyard	1	21	21.0	21	0
Stafford	1	4	4.0	4	0
Searcy	1	0	0.0	0	0
Sims	1	0	0.0	0	0
Williamson	1	0	0.0	0	0
Team	12	68	5.7	33	0
Opponents	11	203	18.5	77t	3

PUNTING	No	Yds	Avg	Net	TB	In	Lg	В
Kern	77	3402	44.2	38.6	4	32	71	0
Team	77	3402	44.2	38.6	4	32	71	0
Opponents	72	3360	46.7	40.9	9	22	72	0

PUNT RETURN	IS No	FC	Yds	Avg	Lg	TD
Mariani	29	22	235	8.1	18	0
Blake	1	0	1	1.0	1	0
Team	30	22	236	7.9	18	0
Opponents	36	27	347	9.6	74t	2
KICKOFF RET	JRNS	No	Yds	Avg	Lg	TD
Mariani		26	560	21.5	37	0
Andrews		4	37	9.3	17	0
Wright		3	32	10.7	15	0
Wright Team		3 33	32 <b>629</b>	10.7 <b>19.1</b>	15 <b>37</b>	<u>0</u>

FIELD GOALS	1-19	20-29	30-39	40-49	50+
Succop	1/1	4/4	6/6	8/8	3/5
Team	1/1	4/4	6/6	8/8	3/5
Opponents	0/0	7/7	9/10	6/9	5/6

TEAM/Succop: (28G) (51N,46G) (34G) (48G,26G) (40G) (58N) (48G,44G) (32G,22G,33G) () (51G,23G) (47G) (19G,31G) (53G,41G) (39G,53G) (42G) (35G)

**OPP:** (37N,56N,50G,33G,45G,30G) (42G,27G) (52G) (53G,48N,45G) (24G) (45G,37G) (28G,33G) () (32G,23G, 36G) (29G,38G) (42N,49G) () (34G) (34G) (29G,48G,56G,50G) (45N,26G)

# SACKS

Orakpo 10.5, Morgan 9, Casey 5, Spence 3, Williamson 2, Woodyard 2, D. Jones 1.5, Klug 1.5, Byard 1, Dodd 1, Stafford 1, Wallace 1, (team) 1, Au. Johnson 0.5 Titans 40, Opponents 28

TACKLES (Solo-Assists-Total)
Williamson (76-73-149), Woodyard (52-36-88), Spence (41-36-77), McCourty (56-8-64), Byard (42-21-63), Stafford (42-16-58), Orakpo (40-15-55), Searcy (39-12-51), Casey (38-13-51), Morgan (29-21-50), R. Johnson (33-15-48), McCain (37-7-44), Blake (32-5-37), Cox (33-3-36), Jones (18-11-29), Klug (14-11-25), Sims (17-1-18), Woods (11-6-17), Bass (8-8-16), Au. Johnson (13-2-15), Wallace (9-6-15), Blackson (7-7-14), Dodd (6-3-9), Palmer (2-0-2), An. Woods (2-0-2), Abdesmad (1-0-1), Reed (1-0-1), Team (1-0-1) Team Totals: 700-336-1.036

#### **USUAL STARTING LINEUP**

OFFENS	iE .
WR	Rishard Matthews (18)
TE	Delanie Walker (82)
LT	Taylor Lewan (77)
LG	Quinton Spain (67)
С	Ben Jones (60)
RG	Josh Kline (64)
RT	Jack Conklin (78)
TE	Anthony Fasano (80)
WR	Tajaé Sharpe (19)
QB	Marcus Mariota (8)

RB

DaQuan Jones (90) DE NT Al Woods (96) Jurrell Casey (99)

DeMarco Murray (29)

Derrick Morgan (91)/David Bass (51) Wesley Woodyard (59)/Sean Spence (55) OLB ILB

Avery Williamson (54) Brian Orakpo (98) OLB Jason McCourty (30) СВ SS Da'Norris Searcy (21)

Rashad Johnson (25)/Kevin Byard (31)/Daimion FS Stafford (24)

СВ Brice McCain (23)/Perrish Cox (20)

## **SPECIALISTS**

Ryan Succop (4) Brett Kern (6) KR/PR Marc Mariani (87)

Pro Bowl All-Pro

GM: Jon Robinson; Head Coach: Mike Mularkey Asst. Coaches: Dick LeBeau (asst. HC/def. coord.), Terry

Robiskie (off. coord.), Bobby April (ST coord.\*), Brandon Blaney (def. asst.), Bob Bratkowski (WR), Sylvester Croom (RB), Nick Eason (DL), Russ Grimm (OL), Steve Hoffman (ST asst.\*), Steve Jackson (asst. secondary), Jason Michael (QB), Arthur Smith (TE), Lou Spanos (LB), Luke Steckel (off. asst.), Mike Sullivan (asst. OL), Deshea Townsend (secondary), Jason Tucker (asst. WR), Steve Watterson (asst. HC/

strength and cond.), Keith Willis (asst. DL)
\* April - special teams coordinator first four games; Hoffman special teams assistant first four games, special teams coordinator final 12 games

# AMERICAN FOOTBALL CONFERENCE STANDINGS

AFC EAST	W	L	Т	Pct
New England	14	2	0	.875
* Miami	10	6	0	.625
Buffalo	7	9	0	.438
New York Jets	5	11	0	.313
AFC NORTH	W	L	Т	Pct
Pittsburgh	11	5	0	.688
Baltimore	8	8	0	.500
Cincinnati	6	9	1	.406
Cleveland	1	15	0	.063
AFC SOUTH	W	L	Т	Pct
Houston	9	7	0	.563
Tennessee	9	7	0	.563
Indianapolis	8	8	0	.500
Jacksonville	3	13	0	.188
AFC WEST	W	L	Т	Pct
Kansas City	12	4	0	.750
<ul><li>* Oakland</li></ul>	12	4	0	.750
Denver	9	7	0	.563
San Diego	5	11	0	313

### NATIONAL FOOTBALL CONFERENCE STANDINGS

			_	_
NFC EAST	W	L	Т	Pct
Dallas	13	3	0	.813
<ul> <li>New York Giants</li> </ul>	11	5	0	.688
Washington	8	7	1	.531
Philadelphia	7	9	0	.438
NFC NORTH	W	L	Т	Pct
Green Bay	10	6	0	.625
* Detroit	9	7	0	.563
Minnesota	8	8	0	.500
Chicago	3	13	0	.188
NFC SOUTH	W	L	Т	Pct
Atlanta	11	5	0	.688
Tampa Bay	9	7	0	.563
New Orleans	7	9	0	.438
Carolina	6	10	0	.375
NFC WEST	W	L	Т	Pct
Seattle	10	5	1	.656
Arizona	7	8	1	.469
Los Angeles	4	12	0	.250
San Francisco	2	14	0	.125

\* Wild Card for Playoffs



PASSING

Cassel

Murray

Team



2

29

25

50

10t

60

58

2

11

Rating

71.0 104.2 **93.7** 

88.3

Sk/Yds

28/179

40/278

5/23

0/0

# 2015 SEASON (3-13 REGULAR SEASON, O-O PLAYOFFS) · 4TH PLACE AFC SOUTH

DATE	OPPONENT	SCORE	W/L	ATT
Sep. 13	at Tampa Bay	W	42-14	63,945
Sep. 20	at Cleveland	L	14-28	67,431
Sep. 27	INDIANAPOLIS	L	33-35	65,920
Oct. 11	BUFFALO	L	13-14	65,670
Oct. 18	MIAMI	L	10-38	62,342
Oct. 25	ATLANTA	L	7-10	63,329
Nov. 1	at Houston	L	6-20	71,630
Nov. 8	at New Orleans	W	34-28*	73,075
Nov. 15	CAROLINA	L	10-27	63,591
Nov. 19	at Jacksonville	L	13-19	60,121
Nov. 29	OAKLAND	L	21-24	58,075
Dec. 6	JACKSONVILLE	W	42-39	57,355
Dec. 13	at New York Jets	L	8-30	78,160
Dec. 20	at New England	L	16-33	66,829
Dec. 27	HOUSTON	L	6-34	62,153
Jan. 3	at Indianapolis	L	24-30	65,733
* Overtime				
		TITAN	NS	OPP

			ТІТ	ANS		OPP
Total First Down	าร			298		317
Rushing				66		101
Passing				195		192
Penalty				37		24
3rd Down: N	lade/Att		64	1/201		92/216
3rd Down Po	ct.			31.8		42.6
4th Down: N	lade/Att			7/15		4/12
4th Down Po	ct.			46.7		33.3
Possession Avo	1.		2	9:25		30:35
Total Net Yards	•			4988		5475
Avg. Per Ga	me			311.8		342.2
Total Plays				976		1003
Avg. Per Pla	ıy			5.1		5.5
Net Yards Rush	ing			1485		1797
Avg. Per Ga			92.8		112.3	
Total Rushes			371		462	
Net Yards Passi			3503		3678	
Avg. Per Ga		2	218.9		229.9	
Sacked/Yard	ds Lost		54	1/390		39/271
Gross Yards				3893		3949
Att./Complet	ions		551	1/342	5	02/319
Completion	Pct.			62.1		63.5
Had Intercep	oted			17		11
Punts/Average			88	/47.4	7	74/48.2
Net Punting Avo	j.		88	/40.3	7	74/43.0
Penalties/Yards			93	3/779	1	12/982
Fumbles/Ball Lo	ost		2	25/16		16/8
Touchdowns			37		51	
Rushing			10		11	
Passing				25		34
Returns				2		6
BY PERIODS	1	2	3	4	ОТ	PTS
Team	67	71	84	71	6	299

Opponents		96	127	7	5 12	5	0	423
SCORING	TD	RU	PA	RT	PAT	FG	S	TP
Succop	0	0	0	0	29/31	14/16	0	71
Walker	6	0	6	0			0	38
Green-Beckha	am 4	0	4	0			0	26
Andrews	3	3	0	0			0	18
Mariota	3	2	1	0			0	18
Wright	3	0	3	0			0	18
McCluster	2	1	1	0			0	14
Douglas	2	0	2	0			0	12
Fasano	2	0	2	0			0	12
Fowler	2	1	1	0			0	12
Sankey	2	1	1	0			0	12
Stevens	2	0	2	0			0	12
Cobb	1	1	0	0			0	6
Hunter	1	0	1	0			0	6
McBride	1	0	1	0			0	6
Mettenberger	1	1	0	0			0	6
Sensabaugh	1	0	0	1a			0	6
Woodyard	1	0	0	1b			0	6
Team	37	10	25	2	29/31	14/16	0	299
Opponents	51	11	34	6	48/50	23/27	0	423

2-Pt Conversions: Green-Beckham, McCluster, Walker, TM

FUM/Lost: Mariota 10/6. Mettenberger 4/2. Douglas 2/1. McCluster 2/2, Sankey 2/1, West(TM) 2/2, Andrews 1/1, Gallik 1/0, Supernaw 1/1

RUSHING	No	Yds	Avg	Lg	TD
Andrews	143	520	3.6	38	3
Mariota	34	252	7.4	87t	2
McCluster	55	247	4.5	44	1
Sankey	47	193	4.1	16	1
Cobb	52	146	2.8	12	1
West	16	51	3.2	12	0
			_		

West		10 5	1 3.2	12	U					
PASSING	Att	Cmp	Pct	Yards	Yds/Att	TD	Int	Lg	Sk/Yds	Rating
Mariota	370	230	62.2	2818	7.62	19	10	61t	38/258	91.5
Mettenberger	166	101	60.8	935	5.63	4	7	57t	13/98	66.7
Tanney	14	10	71.4	99	7.07	1	0	29	3/34	114.9
Andrews	1	1	100.0	41	41.00	1	0	41t	0/0	158.3
Team	551	342	62.1	3893	7.07	25	17	61t	54/390	85.5
Opponents	502	319	63.5	3949	7.87	34	11	69t	39/271	101.3

Walker         1         36         36.0         36         0           Wright         5         17         3.4         13         0           Fowler         7         13         1.9         3         1           McBride         1         8         8.0         8         0           Mettenberger         9         8         0.9         5t         1           Douglas         1         -6         -6.0         -6         0           Team         371         1485         4.0         87t         10           Opponents         462         1797         3.9         32         11           RECEIVING         No         Yds         Avg         Lg         TD           Walker         94         1088         11.6         6t1         6           Douglas         36         411         11.4         51         2           Wright         36         408         11.3         52t         3           Green-Beckham         32         549         17.2         47t         4           McCluster         31         260         8.4         35         1						
Wright         5         17         3.4         13         0           Fowler         7         13         1.9         3         1           McBride         1         8         8.0         8         0           Mettenberger         9         8         0.9         5t         1           Douglas         1         -6         -6.0         -6         0           Team         371         1485         4.0         87t         10           Opponents         462         1797         3.9         32         11           RECEIVING         No         Yds         Avg         Lg         TD           Walker         94         1088         11.6         6t1         6           Douglas         36         411         11.4         51         2           Wright         36         408         11.3         52t         3           Green-Beckham         32         549         17.2         47t         4           McCluster         31         260         8.4         35         1           Fasano         26         289         11.1         33         2	Walker	1	36	36.0	36	0
Fowler         7         13         1.9         3         1           McBride         1         8         8.0         8         0           Mettenberger         9         8         0.9         5t         1           Douglas         1         -6         -6.0         -6         0           Team         371         1485         4.0         87t         10           Opponents         462         1797         3.9         32         11           RECEIVING         No         Yds         Avg         Lg         TD           Walker         94         1088         11.6         61t         6           Douglas         36         411         11.4         51         2           Wright         36         408         11.3         52t         3           Green-Beckham         32         549         17.2         47t         4           McCluster         31         260         8.4         35         1           Fasano         26         289         11.1         33         2           Hunter         22         264         12.0         29         1 <td>Wright</td> <td>5</td> <td>17</td> <td></td> <td>13</td> <td>Ö</td>	Wright	5	17		13	Ö
Mettenberger         9         8         0.9         5t         1           Douglas         1         -6         -6.0         -6         0           Team         371         1485         4.0         87t         10           Opponents         462         1797         3.9         32         11           RECEIVING         No         Yds         Avg         Lg         TD           Walker         94         1088         11.6         61t         6           Douglas         36         411         11.4         51         2           Wright         36         408         11.3         52t         3           Green-Beckham         32         549         17.2         47t         4           McCluster         31         260         8.4         35         1           Fasano         26         289         11.1         33         2           Hunter         22         264         12.0         29         1           Andrews         21         174         8.3         23         0           Sankey         14         139         9.9         30         1		7	13	1.9	3	1
Mettenberger         9         8         0.9         5t         1           Douglas         1         -6         -6.0         -6         0           Team         371         1485         4.0         87t         10           Opponents         462         1797         3.9         32         11           RECEIVING         No         Yds         Avg         Lg         TD           Walker         94         1088         11.6         61t         6           Douglas         36         411         11.4         51         2           Wight         36         408         11.3         52t         3           Green-Beckham         32         549         17.2         47t         4           McCluster         31         260         8.4         35         1           Fasano         26         289         11.1         33         2           Hunter         22         264         12.0         29         1           Andrews         21         174         8.3         23         0           Sankey         14         139         9.9         30         1	McBride	1	8	8.0	8	0
Douglas         1         -6         -6.0         -6         0           Team         371         1485         4.0         87t         10           Opponents         462         1797         3.9         32         11           RECEIVING         No         Yds         Avg         Lg         TD           Walker         94         1088         11.6         61t         6           Douglas         36         411         11.4         51         2           Wright         36         408         11.3         52t         3           Green-Beckham         32         549         17.2         47t         4           McCluster         31         260         8.4         35         1           Fasano         26         289         11.1         33         2           Hunter         22         264         12.0         29         1           Andrews         21         174         8.3         23         0           Sankey         14         139         9.9         30         1           Stevens         12         121         10.1         27         2	Mettenberger	9			5t	
Team Opponents         371 462         1485 1797         4.0 3.9         87t 32         10           RECEIVING         No         Yds         Avg         Lg         TD           Walker         94         1088         11.6         61t         6           Douglas         36         411         11.4         51         2           Wright         36         408         11.3         52t         3           Green-Beckham         32         549         17.2         47t         4           McCluster         31         260         8.4         35         1           Fasano         26         289         11.1         33         2           Hunter         22         264         12.0         29         1           Andrews         21         174         8.3         23         0           Sankey         14         139         9.9         30         1           Stevens         12         121         10.1         27         2           Fowler         5         44         8.8         19         1           Coffman         4         42         10.5         16		1	-6	-6.0	-6	0
RECEIVING         No         Yds         Avg         Lg         TD           Walker         94         1088         11.6         61t         6           Douglas         36         411         11.4         51         2           Wright         36         408         11.3         52t         3           Green-Beckham         32         549         17.2         47t         4           McCluster         31         260         8.4         35         1           Fasano         26         289         11.1         33         2           Hunter         22         264         12.0         29         1           Andrews         21         174         8.3         23         0           Sankey         14         139         9.9         30         1           Stevens         12         121         10.1         27         2           Fowler         5         44         8.8         19         1           Coffman         4         42         10.5         16         0           Supernaw         3         32         10.7         16         0		371	1485			
Walker         94         1088         11.6         61t         6           Douglas         36         411         11.4         51         2           Wright         36         408         11.3         52t         3           Green-Beckham         32         549         17.2         47t         4           McCluster         31         260         8.4         35         1           Fasano         26         289         11.1         33         2           Hunter         22         264         12.0         29         1           Andrews         21         174         8.3         23         0           Sankey         14         139         9.9         30         1           Stevens         12         121         10.1         27         2           Fowler         5         44         8.8         19         1           Coffman         4         42         10.5         16         0           Supernaw         3         32         10.7         16         0           Turzilli         2         28         4.0         7         1 <t< td=""><td>Opponents</td><td>462</td><td>1797</td><td>3.9</td><td>32</td><td>11</td></t<>	Opponents	462	1797	3.9	32	11
Walker         94         1088         11.6         61t         6           Douglas         36         411         11.4         51         2           Wright         36         408         11.3         52t         3           Green-Beckham         32         549         17.2         47t         4           McCluster         31         260         8.4         35         1           Fasano         26         289         11.1         33         2           Hunter         22         264         12.0         29         1           Andrews         21         174         8.3         23         0           Sankey         14         139         9.9         30         1           Stevens         12         121         10.1         27         2           Fowler         5         44         8.8         19         1           Coffman         4         42         10.5         16         0           Supernaw         3         32         10.7         16         0           Turzilli         2         28         4.0         7         1 <t< td=""><td></td><td></td><td></td><td></td><td></td><td></td></t<>						
Douglas         36         411         11.4         51         2           Wright         36         408         11.3         52t         3           Green-Beckham         32         549         17.2         47t         4           McCluster         31         260         8.4         35         1           Fasano         26         289         11.1         33         2           Hunter         22         264         12.0         29         1           Andrews         21         174         8.3         23         0           Sankey         14         139         9.9         30         1           Stevens         12         121         10.1         27         2           Fowler         5         44         8.8         19         1           Coffman         4         42         10.5         16         0           Supernaw         3         32         10.7         16         0           Turzilli         2         25         12.5         18         0           McBride         2         8         4.0         7         1						
Wright         36         408         11.3         52t         3           Green-Beckham         32         549         17.2         47t         4           McCluster         31         260         8.4         35         1           Fasano         26         289         11.1         33         2           Hunter         22         264         12.0         29         1           Andrews         21         174         8.3         23         0           Sankey         14         139         9.9         30         1           Stevens         12         121         10.1         27         2           Fowler         5         44         8.8         19         1           Coffman         4         42         10.5         16         0           Supernaw         3         32         10.7         16         0           Turzilli         2         25         12.5         18         0           McBride         2         8         4.0         7         1           Mariota         1         41         41.0         41t         1						
Green-Beckham         32         549         17.2         47t         4           McCluster         31         260         8.4         35         1           Fasano         26         289         11.1         33         2           Hunter         22         264         12.0         29         1           Andrews         21         174         8.3         23         0           Sankey         14         139         9.9         30         1           Stevens         12         121         10.1         27         2           Fowler         5         44         8.8         19         1           Coffman         4         42         10.5         16         0           Supernaw         3         32         10.7         16         0           Turzilli         2         25         12.5         18         0           McBride         2         8         4.0         7         1           Mariota         1         41         41.0         41t         1           Cobb         1         -2         -2.0         -2         0						
McCluster         31         260         8.4         35         1           Fasano         26         289         11.1         33         2           Hunter         22         264         12.0         29         1           Andrews         21         174         8.3         23         0           Sankey         14         139         9.9         30         1           Stevens         12         121         10.1         27         2           Fowler         5         44         8.8         19         1           Coffman         4         42         10.5         16         0           Supernaw         3         32         10.7         16         0           Turzilli         2         25         12.5         18         0           McBride         2         8         4.0         7         1           Mariota         1         41         41.0         41t         1           Cobb         1         -2         -2.0         -2         0           Team         342         3893         11.4         6tt         25						
Fasano         26         289         11.1         33         2           Hunter         22         264         12.0         29         1           Andrews         21         174         8.3         23         0           Sankey         14         139         9.9         30         1           Stevens         12         121         10.1         27         2           Fowler         5         44         8.8         19         1           Coffman         4         42         10.5         16         0           Supernaw         3         32         10.7         16         0           Turzilli         2         25         12.5         18         0           McBride         2         8         4.0         7         1           Mariota         1         41         41.0         41t         1           Cobb         1         -2         -2.0         -2         0           Team         342         3893         11.4         6tt         25						
Hunter         22         264         12.0         29         1           Andrews         21         174         8.3         23         0           Sankey         14         139         9.9         30         1           Stevens         12         121         10.1         27         2           Fowler         5         44         8.8         19         1           Coffman         4         42         10.5         16         0           Supernaw         3         32         10.7         16         0           Turzilli         2         25         12.5         18         0           McBride         2         8         4.0         7         1           Mariota         1         41         41.0         41t         1           Cobb         1         -2         -2.0         -2         0           Team         342         3893         11.4         61t         25						
Andrews         21         174         8.3         23         0           Sankey         14         139         9.9         30         1           Stevens         12         121         10.1         27         2           Fowler         5         44         8.8         19         1           Coffman         4         42         10.5         16         0           Supernaw         3         32         10.7         16         0           Turzilli         2         25         12.5         18         0           McBride         2         8         4.0         7         1           Mariota         1         41         41.0         41t         1           Cobb         1         -2         -2.0         -2         0           Team         342         3893         11.4         6tt         25						
Sankey         14         139         9.9         30         1           Stevens         12         121         10.1         27         2           Fowler         5         44         8.8         19         1           Coffman         4         42         10.5         16         0           Supernaw         3         32         10.7         16         0           Turzilli         2         25         12.5         18         0           McBride         2         8         4.0         7         1           Mariota         1         41         41.0         41t         1           Cobb         1         -2         -2.0         -2         0           Team         342         3893         11.4         6tt         25						
Stevens         12         121         10.1         27         2           Fowler         5         44         8.8         19         1           Coffman         4         42         10.5         16         0           Supernaw         3         32         10.7         16         0           Turzilli         2         25         12.5         18         0           McBride         2         8         4.0         7         1           Mariota         1         41         41.0         41t         1           Cobb         1         -2         -2.0         -2         0           Team         342         3893         11.4         61t         25						
Fowler         5         44         8.8         19         1           Coffman         4         42         10.5         16         0           Supernaw         3         32         10.7         16         0           Turzilli         2         25         12.5         18         0           McBride         2         8         4.0         7         1           Mariota         1         41         41.0         41t         1           Cobb         1         -2.0         -2.0         -2         0           Team         342         3893         11.4         61t         25						
Coffman         4         42         10.5         16         0           Supernaw         3         32         10.7         16         0           Turzilli         2         25         12.5         18         0           McBride         2         8         4.0         7         1           Mariota         1         41         41.0         41t         1           Cobb         1         -2         -2.0         -2         0           Team         342         3893         11.4         6tt         25						
Supernaw         3         32         10.7         16         0           Turzilli         2         25         12.5         18         0           McBride         2         8         4.0         7         1           Mariota         1         41         41.0         41t         1           Cobb         1         -2         -2.0         -2         0           Team         342         3893         11.4         61t         25						
Turzilli         2         25         12.5         18         0           McBride         2         8         4.0         7         1           Mariota         1         41         41.0         41t         1           Cobb         1         -2         -2.0         -2         0           Team         342         3893         11.4         61t         25	Coffman					
McBride         2         8         4.0         7         1           Mariota         1         41         41.0         41t         1           Cobb         1         -2         -2.0         -2         0           Team         342         3893         11.4         6tt         25						
Mariota         1         41         41.0         41t         1           Cobb         1         -2         -2.0         -2         0           Team         342         3893         11.4         61t         25						
Cobb         1         -2         -2.0         -2         0           Team         342         3893         11.4         61t         25						
Team 342 3893 11.4 61t 25						
Opponents 319 3949 12.4 69t 34						
	Opponents	319	3949	12.4	69t	34
INTERCEPTIONS No Yds Avg Lg TD	INTERCEPTIONS	No	Yds	Δνα	La	TD
Brown 2 45 22.5 45 0						
Sensabaugh 2 42 21.0 26t 1						
Griffin 1 29 29.0 29 0						
Cox 1 27 27.0 27 0						
Bass 1 8 8.0 8 0						
Mount 1 8 8.0 8 0						

Griffin			1	29	29.0	2	9	0
Cox			1	27	27.0	2	7	0
Bass			1	8	8.0		8	0
Mount			1	8	8.0		8	0
Searcy			1	5	5.0		5	0
Webb			1	0	0.0		0	0
Williamson			1	0	0.0		0	0
Team			11	164	14.9	4	5	1
Opponents			17	263	15.5	69	)t	3
PUNTING					TD	la.	La	В
FUNTING	No	Yds	Avg	Net	TB	In	Lg	_
Kern	88	4175	47.4	40.3	1	34	61	0

<b>PUNT RETURN</b>	S No	FC	Yds	Avg	Lg	TD
McCluster	24	15	217	9.0	37	0
Douglas	11	2	73	6.6	18	0
Cox	3	0	17	5.7	9	0
Team	38	17	307	8.1	37	0
Opponents	47	23	605	12.9	78t	1
KICKOFF RETU	JRNS	No	Yds	Avg	Lg	TD
McCluster		13	285	21.9	32	0
McBride		10	190	19.0	31	0
Conkov		0	102	21.2	2.4	0

Team	0/0	3/3	3/3	7/7	1/3
Succop	0/0	3/3	3/3	7/7	1/3
FIELD GOALS	1-19	20-29	30-39	40-49	50+
Opponents	22	599	27.2	75	0
Team	33	680	20.6	34	0
Andrews	1	13	13.0	13	0
Sankey	9	192	21.3	34	0

6/6

9/9

6/9

1/2

**TEAM/Succop:** () () (38G,21G) (21G,41G) (37G) () (35G,44G) (51G,29G,55N) (45G) (47G,49G,53N) () () () (49G) () (49G) **OPP:** () () () () (30G) (27G,47N) (38G,24G) (46B) (48G, 19G) (31G,32G,20G,36G) (24G) ()(53N,47G,27G,42G) (43G,48N,38G,42G,32G) (22G,36G) (49G,52G,35G)

1/1

### SACKS

Opponents

Casey 7, Orakpo 7, Woodyard 5, Morgan 4.5, Klug 4, Williamson 3.5, Blackson 2.5, Bass 1.5, Griffin 1, Stafford 1, Tavai 1, Brown 0.5, Searcy 0.5 Titans 39, Opponents 54

**TACKLES (Solo-Assists-Total)**Williamson (79-58-137), Woodyard (70-40-110), Griffin (67-34-101), Brown (65-33-98), Casey (48-38-86), Jones (45-22-67), Orakpo (44-20-64), Sensabaugh (42-16-58), Searcy (41-13-54), Bass (23-19-42), Morgan (20-14-34), Cox (26-5-31), Woods (14-17-31), Klug (13-13-26), Webb (20-2-22), Stafford (16-4-20), Blackson (10-9-19), Hill (7-12-19), Wreh-Wilson (16-11-17), McCourty (10-6-16), Riggs (6-0-6), Huff (5-1-6), Pitoitua (2-2-4), Tavai (2-1-3), Martin (1-2-3), Johnson (1-1-2), Mount (0-1-1)

Team Totals: 692-382-1.074

#### **USUAL STARTING LINEUP**

n	c	c	=	N	e	=	

OFFER	)L
WR	Harry Douglas (83)
TE	Delanie Walker (82)
LT	Taylor Lewan (77)
LG	Byron Bell (76)/Quinton Spain (60)
С	Brian Schwenke (62)/Andy Gallik (69)
RG	Chance Warmack (70)
RT	Jeremiah Poutasi (73)/Byron Bell (76)
TE	Craig Stevens (88)/Anthony Fasano (80)
WR	Kendall Wright (13)
QB	Marcus Mariota (8)
RB	Antonio Andrews (26)

DEFEN	SE
DE	DaQuan Jones (90)
NT	Al Woods (96)/Sammie Hill (94)
DT	Jurrell Casey (99)
OLB	Derrick Morgan (91)/David Bass (51)
ILB	Wesley Woodyard (59)
ILB	Avery Williamson (54)
OLB	Brian Orakpo (98)
CB	Perrish Cox (29)
SS	Da'Norris Searcy (21)
FS	Michael Griffin (33)
CB	Coty Sensabaugh (24)

#### SPECIAL ISTS

K	Ryan Succop (8)
Р	Brett Kern (6)
KR/PR	Dexter McCluster (22)

Pro Bowl All-Pro

GM: Ruston Webster; Head Coach: Ken Whisenhunt (first

seven games), Mike Mularkey (final nine games) **Asst. Coaches:** Dick LeBeau (asst. HC/def.), Ray Horton Asst. Coacnes: Dick Lebeau (asst. HC/der.), Ray Horron (def. coord.), Jason Michael (off. coord.), Steve Watterson (strength and cond.), Bob Bostad (OL), Steve Brown (asst. secondary), Louie Cioffi (secondary), Sylvester Croom (RB), Nick Eason (asst. DL), Steve Hoffman (ST asst.), Shawn Jefferson (WR), Nate Kaczor (ST), Cannon Matthews (qual. ctl. coord. - def.), John McNulty (QB), Mike Mularkey (TE\*), Arthur Smith (asst. TE\*), Giff Smith (DL), Lou Spanos (LB), Luke Steckel (off. asst.), Mike Sullivan (asst. OL), Jason Tucker (asst. WR)

\* Mularkey - tight ends coach first seven games, head coach final nine games; Smith - assistant tight ends coach first seven games, tight ends coach final nine games

# AMERICAN FOOTBALL CONFERENCE STANDINGS

AFC EAST	VV	L	- 1	PCt
New England	12	4	0	.750
New York Jets	10	6	0	.625
Buffalo	8	8	0	.500
Miami	6	10	0	.375
AFC NORTH	W	L	Т	Pct
Cincinnati	12	4	0	.750
* Pittsburgh	10	6	0	.625
Baltimore	5	11	0	.313
Cleveland	3	13	0	.188
AFC SOUTH	W	L	Т	Pct
Houston	9	7	0	.563
Indianapolis	8	8	0	.500
Jacksonville	5	11	0	.313
Tennessee	3	13	0	.188
AFC WEST	W	L	Т	Pct
Denver	12	4	0	.750
* Kansas City	11	5	0	.688
Oakland	7	9	0	.438
San Diego	4	12	Ω	2508

# NATIONAL FOOTBALL CONFERENCE STANDINGS

NFC EAST	W	L	Т	Pct
Washington	9	7	0	.563
Philadelphia	7	9	0	.438
New York Giants	6	10	0	.375
Dallas	4	12	0	.250
NFC NORTH	W	L	Т	Pct
Minnesota	11	5	0	.688
* Green Bay	10	6	0	.625
Detroit	7	9	0	.438
Chicago	6	10	0	.375
NFC SOUTH	W	L	Т	Pct
Carolina	15	1	0	.938
Atlanta	8	8	0	.500
New Orleans	7	9	0	.438
Tampa Bay	6	10	0	.375
NFC WEST	W	L	Т	Pct
Arizona	13	3	0	.813
* Seattle	10	6	0	.625
St. Louis	7	9	0	.438
San Francisco	5	11	0	.3135





# 2014 SEASON (2-14 REGULAR SEASON, O-O PLAYOFFS) · 4TH PLACE AFC SOUTH

DATE	OPPONENT	SCORE	W/L	ATT
Sep. 7	at Kansas City	26-10	W	73,569
Sep. 14	DALLAS	10-26	L	69,143
Sep. 21	at Cincinnati	7-33	L	56,743
Sep. 28	at Indianapolis	17-41	L	64,757
Oct. 5	CLEVELAND	28-29	L	69,143
Oct. 12	JACKSONVILLE	16-14	W	69,143
Oct. 19	at Washington	17-19	L	75,227
Oct. 26	HOUSTON	16-30	L	69,143
Nov. 9	at Baltimore	7-21	L	70,914
Nov. 17	PITTSBURGH	24-27	L	69,143
Nov. 23	at Philadelphia	24-43	L	69,596
Nov. 30	at Houston	21-45	L	71,714
Dec. 7	NEW YORK GIANTS	7-36	L	69,143
Dec. 14	NEW YORK JETS	11-16	L	69,143
Dec. 18	at Jacksonville	13-21	L	61,202
Dec. 28	INDIANAPOLIS	10-27	L	69,143
		TITAN	S	OPP
Total Circh	Danne	25	0	257

	TITANS	OPP
Total First Downs	258	357
Rushing	75	119
Passing	159	211
Penalty	24	27
3rd Down: Made/Att	59/196	94/227
3rd Down Pct.	30.1	41.4
4th Down: Made/Att	6/17	5/11
4th Down Pct.	35.3	45.5
Possession Avg.	27:31	32:29
Total Net Yards	4859	5968
Avg. Per Game	303.7	373.0
Total Plays	919	1099
Avg. Per Play	5.3	5.4
Net Yards Rushing	1447	2195
Avg. Per Game	90.4	137.2
Total Rushes	356	515
Net Yards Passing	3412	3773
Avg. Per Game	213.3	235.8
Sacked/Yards Lost	50/326	39/222
Gross Yards	3738	3995
Att./Completions	513/299	545/347
Completion Pct.	58.3	63.7
Had Intercepted	16	12
Punts/Average	89/46.3	73/46.0
Net Punting Avg.	89/40.8	73/41.2
Penalties/Yards	111/961	93/731
Fumbles/Ball Lost	23/10	7/4
Touchdowns	28	48
Rushing	6	17
Passing	20	28
Returns	2	3

<b>BY PERIODS</b>		1	2			4 0	т	PTS
Team		40	94	7	'3 4	7	0	254
Opponents		105	110	9	7 12	6	0	438
SCORING	TD	RU	PA	RT	PAT	FG	S	TP
Succop	0	0	0	0	27/27	19/22	0	84
Wright	6	0	6	0			0	36
Walker	4	0	4	0			0	24
Hunter	3	0	3	0			0	18
Greene	2	2	0	0			0	12
Sankey	2	2	0	0			0	12
L. Washington	2	0	2	0			0	12
N. Washington	2	0	2	0			0	12
Battle	1	1	0	0			0	6
Coffman	1	0	1	0			0	6
Hagan	1	0	1	0			0	6
Huff	1	0	0	1b			0	6
Locker	1	1	0	0			0	6
McCluster	1	0	1	0			0	6
McCourty	1	0	0	1a			0	6
Team	28	6	20	2	27/27	19/22	1	254
Opponents	48	17	28	3	47/47	33/39	2	438

# 2-Pt Conversions: TM 0-1, OPP 0-1

FUM/Lost: Mettenberger 4/2, Locker 3/1, L. Washington 3/1, Whitehurst 3/0, Sankey 2/2, Spencer 2/0, Walker 2/0, Greene 1/1. McCluster 1/1. Schwenke 1/1. Wright 1/1

RUSHING	No	Yds	Avg	Lg	TD
Sankey	152	569	3.7	22	2
Greene	94	392	4.2	52	2
Locker	22	142	6.5	29	1
McCluster	40	131	3.3	16	0
Whitehurst	20	90	4.5	23	0
L. Washington	13	57	4.4	16	0
Wright	4	54	13.5	38	0
Battle	5	9	1.8	5	1
Mettenberger	5	4	8.0	8	0

Att	Cmp	Pct	Yards	Yds/Att	TD	Int	Lq	Sk/Yds	Rating
185	105	56.8	1,236	7.17	7	2	75t	18/103	87.4
179	107	59.8	1,412	7.89	8	7	80t	18/138	83.4
146	86	58.9	993	6.80	5	7	61t	14/85	70.9
3	1	33.3	7	2.33	0	0	7	0/0	42.4
513	299	58.3	3,738	7.29	20	16	80t	50/326	81.0
545	347	63.7	3,995	7.33	28	12	80	39/222	93.6
	185 179 146 3 <b>513</b>	185 105 179 107 146 86 3 1 513 299	185     105     56.8       179     107     59.8       146     86     58.9       3     1     33.3       513     299     58.3	185         105         56.8         1,236           179         107         59.8         1,412           146         86         58.9         993           3         1         33.3         7           513         299         58.3         3,738	185         105         56.8         1,236         7.17           179         107         59.8         1,412         7.89           146         86         58.9         993         6.80           3         1         33.3         7         2.33           513         299         58.3         3,738         7.29	185         105         56.8         1,236         7.17         7           179         107         59.8         1,412         7.89         8           146         86         58.9         993         6.80         5           3         1         33.3         7         2.33         0           513         299         58.3         3,738         7.29         20	185         105         56.8         1,236         7.17         7         2           179         107         59.8         1,412         7.89         8         7           146         86         58.9         993         6.80         5         7           3         1         33.3         7         2.33         0         0           513         299         58.3         3,738         7.29         20         16	185         105         56.8         1,236         7.17         7         2         75t           179         107         59.8         1,412         7.89         8         7         80t           146         86         58.9         993         6.80         5         7         61t           3         1         33.3         7         2.33         0         0         7           513         299         58.3         3,738         7.29         20         16         80t	185         105         56.8         1,236         7.17         7         2         75t         18/103           179         107         59.8         1,412         7.89         8         7         80t         18/138           146         86         58.9         993         6.80         5         7         61t         14/85           3         1         33.3         7         2.33         0         0         7         0/0           513         299         58.3         3,738         7.29         20         16         80t         50/326

Palmer		1	-1	-1.0	-1	0
Team		356	1447	4.1	52	6
Opponents		515	2195	4.3	62t	17
RECEIVING		No	Yds	Avg	Lg	TD
Walker		63	890	14.1	68	4
Wright		57	715	12.5	48	6
N. Washington		40	647	16.2	80t	2
Hunter		28	498	17.8	75t	3
McCluster		26	197	7.6	25	1
L. Washington		22	159	7.2	25	2
Hagan		19	254	13.4	38t	1
Sankev		18	133	7.4	18	0
Coffman		6	64	10.7	18	1
Durham		6	54	9.0	14	Ó
Battle		5				0
		2	28	5.6	12	0
Stevens		2	26	13.0	20	-
Thompson			24	12.0	13	0
Andrews		2	11	5.5	6	0
Greene		1	13	13.0	13	0
Klug		1	9	9.0	9	0
Schwenke		1	6	6.0	6	0
Whitehurst		0	10		10	0
Team			3738	12.5	80t	20
Opponents		347	3995	11.5	80	28
INTERCEPTIONS		No	Yds	Avg	Lq	TD
McCourty		3	0	0.0	0	0
Woodyard		2	20	10.0	13	0
Griffin		2	12	6.0	12	0
Wreh-Wilson		1	34	34.0	34	0
Stafford		1	33	33.0	33	0
Huff		1	23	23.0	23t	1
		1				
Ghee			0	0.0	0	0
Wilson		1	0	0.0	0	0
Team		12	122	10.2	34	1
Opponents		16	214	13.4	67	1
PUNTING No	Yds	Avg	Net	ТВ	In Lg	В
Kern 88	4118	46.8	40.8	7	28 79	1
Team 89	4118	46.3	40.8	7	28 79	1
Opponents 73	3356	46.0		7	26 69	0
•						
PUNT RETURNS	No	FC	Yds	Avg	Lg	TD
McCluster	22	14	155	7.0	48	0

L. Washington Griffin	7 1	4 0	47 5	6.7 5.0	10 5	0
Team	30	18	207	6.9	48	0
Opponents	43	25	350	8.1	30	0
KICKOFF RETU	RNS	No	Yds	Avg	Lg	TD
L. Washington		31	738	23.8	52	0
Sankey		7	198	28.3	42	0
Andrews		5	110	22.0	27	0
Battle		2	43	21.5	22	0
Klug		2	32	16.0	20	0
Martin		1	0	0.0	0	0
Team		48	1121	23.4	52	0
Opponents		31	855	27.6	107t	1

FIELD GOALS	1-19	20-29	30-39	40-49	50+
Succop	0/0	5/5	7/7	5/8	2/2
Team	0/0	5/5	7/7	5/8	2/2
Opponents	1/1	9/9	12/12	7/11	4/6

Titans/Succop: (36G,31G,46G,47G) (47G) (40N,44N) (36G) () (25G,21G,42G) (36G) (35G) () (20G) (20G) () (42N) (40G, 33G,51G) (50G,23G) (31G)

OPP: (35G,48N) (48G,44G,51G,48G) (29G) (31G,30G) (38G,42G) (55B)(31G,31G,27G,22G) (30G,29G,49G) () (49G,23G) (36G,26G,49N,35G,30G,50G) (37G,43B) (20G,19G,36G,52G,42G) (53N,51G) () (23G,46N,26G)

#### SACKS

Morgan 6.5, Casey 5, Griffin 3, Hill 3, Williamson 3, Woodyard 2.5, Klug 2, Phillips TM 2, Pitoitua 2, Wimbley 2, Groves 1, Huff 1, D. Jones 1, Pollard 1, Sensabaugh 1, Stafford 1, Wilson 1,

Titans 39, Opponents 50

TACKLES (Solo-Assists-Total)
Woodyard (66-68-134), Griffin (83-32-115), Williamson (55-52-107), Casey (58-28-86), McCourty (77-8-85), Morgan (52-30-82), Wilson (49-16-65), Wreh-Wilson (47-10-57), Hill (30-17-47), Pitoitua (21-24-45), Sensabaugh (37-7-44), Wimbley (18-23-41), Stafford (24-9-33), Klug (21-10-31), Woods (14-17-31), Phillips (44-14-28), Martin (41-8-28), Paletry (23-4-26), Coordon (45-8-8) (14-14-28), Martin (10-18-28), Pollard (22-4-26), Gooden (15-9-24), Groves (12-7-19), Huff (8-6-14), Jones (7-6-13), Harris (8-1-9), Moch (3-1-4), Ghee (3-0-3), Brown (1-0-1) Team Totals: 755-417-1,172

#### **USUAL STARTING LINEUP**

ŦF	EΝ	SE	
R		Nate	Was

OI

W ashington (85) Delanie Walker (82) TE Taylor Lewan (77) LG Andy Levitre (67) Brian Schwenke (62) C RG Chance Warmack (70) RT Michael Oher (72)

Craig Stevens (88)/Brett Brackett (87) Kendall Wright (13) TE

WR QB Zach Mettenberger (7) RB Bishop Sankey (20)

#### DEFENSE

Ropati Pitoitua (92) Sammie Hill (94) Jurrell Casey (99) NT DT OLB Derrick Morgan (91) ILB Wesley Woodyard (59) ILB Avery Williamson (54) Kamerion Wimbley (95) OLB Blidi Wreh-Wilson (25) SS George Wilson (21) Michael Griffin (33) FS Jason McCourty (30) СВ

#### SPECIALISTS

Rvan Succop (8) Brett Kern (6) KR/PR Leon Washington (26)

Pro Bowl All-Pro

AEC EAST

GM: Ruston Webster; Head Coach: Ken Whisenhunt Asst. Coaches: Ray Horton (def. coord.), Jason Michael (off. coord.), Bob Bostad (off. line), Steve Brown (asst. secondary), Louie Cioffi (secondary), Sylvester Croom (RB), Nick Eason (asst. DL), Steve Hoffman (ST asst.), Shawn Jefferson (WR), Nate Kaczor (ST), Cannon Matthews (qual. ctl. coord. - def.), John McNulty (QB), Mike Mularkey (TE), Kevin Patullo (asst. WR), Arthur Smith (asst. TE), Giff Smith (DL), Lou Spanos (LB), Luke Steckel (off. asst.), Mike Sullivan (asst. OL), Steve Watterson (strength and cond.)

## AMERICAN FOOTBALL CONFERENCE STANDINGS

Ar	CEASI	VV	L		PCt
1	New England	12	4	0	.750
Е	Buffalo	9	7	0	.563
N	∕liami	8	8	0	.500
1	New York Jets	4	12	0	.250
AF	C NORTH	W	L	Т	Pct
F	Pittsburgh	11	5	0	.688
* (	Cincinnati	10	5	1	.656
* E	Baltimore	10	6	0	.625
(	Cleveland	7	9	0	.438
AF	C SOUTH	W	L	Т	Pct
- 1	ndianapolis	11	5	0	.688
H	Houston	9	7	0	.563
J	lacksonville	3	13	0	.188
7	Tennessee	2	14	0	.125
AF	C WEST	W	L	Т	Pct
	Denver	12	4	0	.750
ŀ	Kansas City	9	7	0	.563
5	San Diego	9	7	0	.563
(	Dakland	3	13	0	.188

#### NATIONAL FOOTBALL CONFERENCE STANDINGS

NFC EAST	w	L	Т	Pct
Dallas	12	4	0	.750
Philadelphia	10	6	0	.625
New York Giants	6	10	0	.375
Washington	4	12	0	.250
NFC NORTH	W	L	Т	Pct
Green Bay	12	4	0	.750
* Detroit	11	5	0	.688
Minnesota	7	9	0	.438
Chicago	5	11	0	.313
NFC SOUTH	W	L	Т	Pct
Carolina	7	8	1	.469
New Orleans	7	9	0	.438
Atlanta	6	10	0	.375
Tampa Bay	2	14	0	.125
NFC WEST	W	L	Т	Pct
Seattle	12	4	0	.750
* Arizona	11	5	0	.688
San Francisco	8	8	0	.500
St. Louis	6	10	0	.375





# 2013 SEASON (7-9 REGULAR SEASON, 0-0 PLAYOFFS) · 2ND PLACE AFC SOUTH

DATE	OPPONENT	SCORE	W/L	ATT
Sep. 8	at Pittsburgh	16-9	W	61,585
Sep. 15	at Houston	24-30*	L	71,718
Sep. 22	SAN DIEGO	20-17	W	69,143
Sep. 29	NEW YORK JETS	38-13	W	69,143
Oct. 6	KANSAS CITY	17-26	L	69,143
Oct. 13	at Seattle	13-20	L	68,127
Oct. 20	SAN FRANCISCO	17-31	L	69,143
Nov. 3	at St. Louis	28-21	W	54,617
Nov. 10	JACKSONVILLE	27-29	L	69,143
Nov. 14	INDIANAPOLIS	27-30	L	69,143
Nov. 24	at Oakland	23-19	W	46,001
Dec. 1	at Indianapolis	14-22	L	65,502
Dec. 8	at Denver	28-51	L	76,554
Dec. 15	ARIZONA	34-37*	L	69,143
Dec. 22	at Jacksonville	20-16	W	60,559
Dec. 29	HOUSTON	16-10	W	69,143
* Overtime				

	TITANS	OPP
Total First Downs	311	329
Rushing	103	108
Passing	172	191
Penalty	36	30
3rd Down: Made/Att	94/227	69/201
3rd Down Pct.	41.4	34.3
4th Down: Made/Att	11/17	7/11
4th Down Pct.	64.7	63.6
Possession Avg.	30:00	30:00
Total Net Yards	5390	5407
Avg. Per Game	336.9	337.9
Total Plays	1032	1027
Avg. Per Play	5.2	5.3
Net Yards Rushing	1894	1795
Avg. Per Game	118.4	112.2
Total Rushes	462	446
Net Yards Passing	3496	3612
Avg. Per Game	218.5	225.8
Sacked/Yards Lost	37/214	36/227
Gross Yards	3710	3839
Att./Completions	533/328	545/344
Completion Pct.	61.5	63.1
Had Intercepted	16	13
Punts/Average	79/42.9	76/45.0
Net Punting Avg.	79/39.7	76/40.0
Penalties/Yards	101/900	95/779
Fumbles/Ball Lost	27/9	24/12
Touchdowns	41	40
Rushing	16	21
Passing	22	15
Returns	3	4

<b>BY PERIODS</b>		1	2		3	4 O	Г	PTS
Team		71	77	6	5 14	9	0	362
Opponents		76	83	8	8 12	5	9	381
SCORING	TD	RU	PA	RT	PAT	FG	S	TP
Bironas	0	0	0	0	41/41	25/29	0	116
C. Johnson	10	6	4	0			0	60
Walker	6	0	6	0			0	36
Greene	4	4	0	0			0	24
Hunter	4	0	4	0			0	24
Fitzpatrick	3	3	0	0			0	18
N. Washington	1 3	0	3	0			0	18
Locker	2	2	0	0			0	12
Preston	2	0	2	0			0	12
Wright	2	0	2	0			0	12
Battle	1	1	0	0			0	6
Klug	1	0	0	1b			0	6
McCourty	1	0	0	1c			0	6
Thompson	1	0	1	0			0	6
Verner	1	0	0	1a			0	6
Team	41	16	22	3	41/41	25/29	0	362
Opponents	40	21	15	4	37/38	32/39	3	381

2-Pt Conversions: TM 0-0, OPP 1-1

FUM/Lost: Fitzpatrick 9/2, C. Johnson 3/2, Locker 3/1, Kern 2/0, Williams 2/1, Wright 2/0, Wylie(TM) 2/1, Bailey 1/1, Reynaud(TM) 1/1, Walker 1/0, L. Washington(LG) 1/0, L. Washington(TM) 1/0

RUSHING	No	Yds	Avg	Lg	TD
C. Johnson	279	1077	3.9	30t	6
Greene	77	295	3.8	29	4
Fitzpatrick	43	225	5.2	26	3
Locker	24	155	6.5	39	2
Battle	36	142	3.9	37	1
Kern	2	0	0.0	0	0

PASSING	Att	Cmp	Pct	Yards	Yds/Att	TD	Int	Lg	Sk/Yds	Rating
Fitzpatrick	350	217	62.0	2454	7.01	14	12	77t	21/109	82.0
Locker	183	111	60.7	1256	6.86	8	4	66t	16/105	86.7
Team	533	328	61.5	3710	6.96	22	16	77t	37/214	83.6
Opponents	545	344	63.1	3839	7.04	15	13	55	36/227	83.3

Reynaud			1	0	0.0		)	0
Team			462	1894	4.1	39	9	16
Opponents			446	1795	4.0	60	0	21
RECEIVING			No	Yds	Avg	Lg	9	TD
Wright			94	1079	11.5	4	5	2
Walker			60	571	9.5	33	3	6
N. Washingto	n		58	919	15.8	77	t	3
C. Johnson			42	345	8.2	66	t	4
Hunter			18	354	19.7	5	7	4
Williams			15	178	11.9	32	2	0
Britt			11	96	8.7	1:	5	0
Greene			6	39	6.5	28	3	0
Mooney			6	32	5.3	2	2	0
Preston			5	37	7.4	10	lt	2
Battle			4	36	9.0	2	4	0
Thompson			3	13	4.3	9	t	1
Stevens			2	5	2.5		6	0
Shiancoe			2	2	1.0	;	3	0
Reynaud			1	4	4.0	4	4	0
Fitzpatrick			1	0	0.0	(	)	0
Team			328	3710	11.3	77	t	22
Opponents			344	3839	11.2	5	5	15
INTERCEPTI	ONS		No	Yds	Avg	Lg	9	TD
Verner			5	68	13.6	34	4	1
Pollard			3	36	12.0	32	2	0
Ayers			1	5	5.0		5	0
Brown			1	3	3.0		3	0
McCarthy			1	1	1.0		1	0
Griffin			1	0	0.0	(	)	0
G. Wilson			1	0	0.0	(	)	0
Team			13	113	8.7	34	4	1
Opponents			16	132	8.3	3	5	1
PUNTING	No	Yds	Avg			In	Lg	В
Kern	78	3386	43.4		2	32	63	1
Team	79	3386	42.9		2	32	63	1
Onnonents	76	3/122	45.0	40 0	7	28	61	Ω

Team Opponents	79 76	3386 3422	42.9 45.0	39.7 40.0	2 7	32 28	63 61	1 0
PUNT RETUR	NS	No	FC	Yds	Avg	Lg		TD
Reynaud		18	8	135	7.5	35		0
L. Washington		6	9	78	13.0	33		0
Williams		4	3	12	3.0	8		0
Wylie		2	0	4	2.0	4		0
Verner		1	0	11	11.0	11		0
Team		31	20	240	7.7	35		0
Opponents		35	25	210	6.0	24		0

WOWEE DETUDING					
KICKOFF RETURNS	No	Yds	Avg	Lg	TD
L. Washington LG	17	500	29.4	95	0
L. Washington TM	16	481	30.1	95	0
Reynaud	15	355	23.7	40	0
Williams	5	123	24.6	37	0
Wylie	5	94	18.8	23	0
Bailey	1	0	0.0	0	0
Battle	1	26	26.0	26	0
Verner	1	17	17.0	17	0
Team	44	1096	24.9	95	0
Opponents	45	1099	24.4	46	0

FIELD GOALS	1-19	20-29	30-39	40-49	50+
Bironas	0/0	10/10	8/9	5/7	2/3
Team	0/0	10/10	8/9	5/7	2/3
Opponents	2/2	6/6	6/8	15/18	3/5

**Bironas/Titans**: (26G,44G,27G) (48N,47G) (20G,43N,37G) (26G) (22G,32N) (38G,25G) (31G) () (39G,37G) (25G,38G) (33G,22G,23G) () () (45G,50N,24G) (45G,52G) (42G,55G,37G) **OPP:** () (50N,50N,46N) (44G,38B) (45G,47G) (29G,24G, 33G,48G) (31G,29G) (44G) (44N) (32G,44G) (48G,30G, 50G) (52G,48G,24G,32N,48N,42G) (47G,48G,45G,37G, 49G) (25G,64G,19G) (25G,47G,41G) (36G) (19G)

#### SACKS

Casey 10.5, Morgan 6, Brown 4, Pitoitua 4, A. Johnson 3, Wimbley 3, Klug 2, Ayers 1, Fokou 1, Mi. Martin 1, Pollard 0.5

Titans 36, Opponents 37

TACKLES (Solo-Assists-Total)

Pollard (93-49-142), Brown (80-37-117), Griffin (71-35-106), Fokou (67-31-98), Pitoitua (42-49-91), Casey (49-41-90), McCourty (68-9-77), Verner (61-12-73), Ayers (44-12-56), Morgan (31-23-54), McCarthy (35-16-51), Hill (26-14-40), Sensabaugh (29-8-37), A. Johnson (19-16-35), Wilson (25-8-33), Klug (14-12-26), Wimbley (12-12-24), Martin (9-13-22), Edwards (6-4-10), Wreh-Wilson (6-3-9), Gooden (4-3-7), Campbell (3-1-4), Stafford (1-0-1)

Team Totals: 795-408-1,203

#### **USUAL STARTING LINEUP**

F	ΕN	SE	
5		Nate	Wa

OF

WF Vashington (85) Craig Stevens (88) ΤE Michael Roos (71) Andy Levitre (67) Brian Schwenke (62) LG C RG Chance Warmack (70) RT David Stewart (76) TE Delanie Walker (82) Kendall Wright (13) WR

Jake Locker (10)/Ryan Fitzpatrick (4) RB

Chris Johnson (28)

#### DEFENSE

Derrick Morgan (91) Sammie Hill (94) Jurrell Casey (99) DT DT RE Ropati Pitoitua (92) SLB Akeem Ayers (56) MLB Moise Fokou (53) Zach Brown (55) WLB Jason McCourty (30) Alterraun Verner (20) RCB Bernard Pollard (31) SS FS Michael Griffin (33)

#### **SPECIALISTS**

Rob Bironas (2) Brett Kern (6) KR/PR Leon Washington (26)

Pro Bowl All-Pro

GM: Ruston Webster; Head Coach: Mike Munchak

Asst. Coaches: Jerry Gray (def. coord.), Dowell Loggains (off. coord.), Steve Watterson (asst. head coach/strength & cond.), Gregg Williams (senior asst./defense), Steve Brown (asst. secondary), Sylvester Croom (RB), Jonathan Gannon (def. asst./qual. ctl.), George Henshaw (TE), Steve Hoffman (ST asst.), Shawn Jefferson (WR), Nate Kaczor (ST), Bruce Matthews (OL), Brett Maxie (secondary), Keith Millard (def. asst./pass rush specialist), Chet Parlavecchio (LB), Dave Ragone (QB), Tracy Rocker (DL), Arthur Smith (OL/TE asst.)

## AMERICAN FOOTBALL CONFERENCE STANDINGS

AFC EAST	W	L	Т	Pct
New England	12	4	0	.750
New York Jets	8	8	0	.500
Miami	8	8	0	.500
Buffalo	6	10	0	.375
AFC NORTH	W	L	Т	Pct
Cincinnati	11	5	0	.688
Pittsburgh	8	8	0	.500
Baltimore	8	8	0	.500
Cleveland	4	12	0	.250
AFC SOUTH	W	L	Т	Pct
Indianapolis	11	5	0	.688
Tennessee	7	9	0	.438
Jacksonville	4	12	0	.250
Houston	2	14	0	.125
AFC WEST	W	L	Т	Pct
Denver	13	3	0	.813
* Kansas City	11	5	0	.688
* San Diego	9	7	0	.563
Oakland	4	12	0	.250

# NATIONAL FOOTBALL CONFERENCE STANDINGS

NFC EAST	W	L	Т	Pct
Philadelphia	10	6	0	.625
Dallas	8	8	0	.500
New York Giants	7	9	0	.438
Washington	3	13	0	.188
NFC NORTH	W	L	Т	Pct
Green Bay	8	7	1	.531
Chicago	8	8	0	.500
Detroit	7	9	0	.438
Minnesota	5	10	1	.344
NFC SOUTH	W	L	Т	Pct
Carolina	12	4	0	.750
* New Orleans	11	5	0	.688
Atlanta	4	12	0	.250
Tampa Bay	4	12	0	.250
NFC WEST	W	L	Т	Pct
Seattle	13	3	0	.813
* San Francisco	12	4	0	.750
Arizona	10	6	0	.625





# 2012 SEASON (6-10 REGULAR SEASON, 0-0 PLAYOFFS) · 3RD PLACE AFC SOUTH

DATE	OPPONENT	SCORE	W/L	ATT
Sep. 9	NEW ENGLAND	13-34	L	69,143
Sep. 16	at San Diego	10-38	L	60,804
Sep. 23	DETROIT	44-41*	W	69,143
Sep. 30	at Houston	14-38	L	71,581
Oct. 7	at Minnesota	7-30	L	57,652
Oct. 11	PITTSBURGH	26-23	W	69,143
Oct. 21	at Buffalo	35-34	W	68,836
Oct. 28	INDIANAPOLIS	13-19*	L	69,143
Nov. 4	CHICAGO	20-51	L	69,143
Nov. 11	at Miami	37-3	W	60,165
Nov. 18	BYE			
Nov. 25	at Jacksonville	19-24	L	63,323
Dec. 2	HOUSTON	10-24	L	69,143
Dec. 9	at Indianapolis	23-27	L	64,688
Dec. 17	NEW YORK JETS	14-10	W	69,143
Dec. 23	at Green Bay	7-55	L	70,508
Dec. 30	JACKSONVILLE	38-20	W	69,143
* Overtime				

	TITANS	OPP
Total First Downs	260	358
Rushing	70	122
Passing	166	210
Penalty	24	26
3rd Down: Made/Att	83/217	85/214
3rd Down Pct.	38.2	39.7
4th Down: Made/Att	5/15	6/14
4th Down Pct.	33.3	42.9
Possession Avg.	27:18	32:42
Total Net Yards	5,010	5,999
Avg. Per Game	313.1	374.9
Total Plays	957	1,086
Avg. Per Play	5.2	5.5
Net Yards Rushing	1,687	2,035
Avg. Per Game	105.4	127.2
Total Rushes	378	483
Net Yards Passing	3,323	3,964
Avg. Per Game	207.7	247.8
Sacked/Yards Lost	39/254	39/241
Gross Yards	3,577	4,205
Att./Completions	540/318	564/374
Completion Pct.	58.9	66.3
Had Intercepted	16	19
Punts/Average	83/46.4	70/44.1
Net Punting Avg.	83/40.4	70/36.1
Penalties/Yards	106/847	86/717
Fumbles/Ball Lost	21/12	15/5
Touchdowns	36	55
Rushing	10	16
Passing	17	31
Returns	9	8

Team		72	94	6	6 9	5	3	330
Opponents		155	58	11	6 13	6	6	471
SCORING	TD	RU	PA	RT	PAT	FG	s	TP
Bironas	0	0	0	0	35/35	25/31	0	110
C. Johnson	6	6	0	0			0	36
Britt	4	0	4	0			0	26
Cook	4	0	4	0			0	24
Washington	4	0	4	0			0	24
Wright	4	0	4	0			0	24
Harper	3	3	0	0			0	18
Reynaud	3	0	0	3b			0	18
Brown	2	0	0	2f			0	12
Campbell	1	0	0	1a			0	6
Locker	1	1	0	0			0	6
McCarthy	1	0	0	1d			0	6
Stevens	1	0	1	0			0	6
Verner	1	0	0	1c			0	6
Witherspoon	1	0	0	1e			0	6
Team Defense	0	0	0	0			1	2
Team	36	10	17	9	35/35	25/31	1	330
Opponents	55	16	31	8	52/52	29/31	0	471

2-Pt Conversions: Britt. TM 1-1. OPP 1-2

BY PERIODS

FUM/Lost: C. Johnson 5/4, Locker 4/4, Hasselbeck 3/1, Britt 2/1, Stevens 2/0, Brown 1/0, Cook 1/1, Reynaud 1/0, Washington 1/0, Wright 1/1

RUSHING	No	Yds	Avg	Lg	TD
C. Johnson	276	1,243	4.5	94t	6
Locker	41	291	7.1	32	1
Hasselbeck	13	38	2.9	16	0
Reynaud	16	33	2.1	11	0
Harper	19	30	1.6	13	3
Mooney	5	19	3.8	8	0

				-			,			
PASSING	Att	Cmp	Pct	Yards	Yds/Att	TD	Int	Lg	Sk/Yds	Rating
Locker	314	177	2,176	56.4	6.93	10	11	71t	25/151	74.0
Hasselbeck	221	138	1,367	62.4	6.19	7	5	37	14/103	81.0
Smith	5	3	34	60.0	6.80	0	0	17	0/0	80.4
Team	540	318	3,577	58.9	6.62	17	16	71t	39/254	76.9
Opponents	564	374	4,205	66.3	7.46	31	19	82t	39/241	92.7

, IO RECOLAR	DEMOUIL	,		OII D	-)1
Ringer	2	14	7.0	9	0
Babineaux	1	10	10.0	10	0
Q. Johnson	4	5	1.3	3	0
Wright	1	4	4.0	4	0
Team		1,687	4.5	94t	10
Opponents		2.035	4.2	46	16
Opponents	403	2,033	4.2	40	10
RECEIVING	No	Yds	Avg	Lg	TD
Wright	64	626	9.8	38	4
Washington	46	746	16.2	71t	4
Britt	45	589	13.1	46	4
Cook	44	523	11.9	61t	4
C. Johnson	36	232	6.4	22	0
Williams	30	324	10.8	27	0
Stevens	23	275	12.0	46	1
Thompson	6	46	7.7	12	0
Hawkins	5	62	12.4	42	0
Preston	5	59	11.8	21	0
Q. Johnson	5	40	8.0	17	0
Reynaud	5	35	7.0	9	0
Ringer	3	12	4.0	6	0
Harper	1	8	8.0	8	0
Team		3,577	11.2	71t	17
Opponents	374	4,205	11.2	82t	31
INTEROFRIONS	NI-	V-1-		1.0	TD
INTERCEPTIONS Griffin	<u>No</u> 4	Yds 59	Avg 14.8	<u>Lg</u> 33	<b>TD</b> 0
McCourty	4	29	7.3	28	0
Brown	3 2	156	52.0	79t	
Verner	1	11	5.5	11	0
McCarthy	1	49	49.0	49t	1

Ayers				_	2.0		_	U
R. Johnson			1	2	2.0		2	0
Afalava			1	0	0.0		0	0
Team			19	358	18.8	79	)t	4
Opponents			16	260	16.3	63	3t	4
PUNTING	No	Yds	Avg	Net	ТВ	In	Lg	В
Kern	81	3,855	47.6	40.4	5	30	71	2
T	83	3.855	46.4	40.4	5	30	71	2
Team	03	3,033	70.7	70.7	•			
Opponents	70	3,084	44.1	36.1	4	29	67	1

40 40.0

10 10.0 40t

10

0

TD

Reynaud	31	17	410	13.2	OIL	
Campbell	0	0	65		65t	1
Team	31	17	475	15.3	81t	3
Opponents	39	15	405	10.4	58	0
KICKOFF RETU	JRNS	No	Yds	Avg	Lg	TD
Reynaud		53	1,240	23.4	105t	1
Hawkins		7	205	29.3	71	0
McCourty		1	14	14.0	14	0
Stevens		1	18	18.0	18	0
Witherspoon		1	6	6.0	6	0
Williams		0	6		6	0
Team		63	1,489	23.6	105t	1
Opponents		33	860	26.1	89t	1

FIELD GOALS	1-19	20-29	30-39	40-49	50+
Bironas	0/0	6/6	13/13	5/10	1/2
Team	0/0	6/6	13/13	5/10	1/2
Opponents	0/0	11/11	5/6	9/9	4/5

Bironas/Titans: (28G,24G) (23G) (31G,38G,41N,48N,26G) () () (22G,38G,47G,40G) ()(39Ġ,45N,30G) (39G) (37G,38G, 53G) (38G,42N,40G,39G,33G) (37G) (57N,40G,31G,25G) (46B) () (48G)

**OPP**: (25G,31G) (26G) (47G,53G,33G,26G) (33G) (42G, 36G,26G) (29G,28G,52G,54N) (31G,42G) (20G,37B,44G) (40G,25G,22G) (40G) (41G) (50G) (53G,40G) (22G) (26G,48G)

## SACKS

Witherspoon

PUNT RETURNS No

Babineaux

Morgan 6.5, Ayers 6, Wimbley 6, Brown 5.5, Klug 3.5, Casey 3, Mi. Martin 3, Wynn 2, Marks 1.5, Griffin 1, Witherspoon 1

Titans 39, Opponents 39

TACKLES (Solo-Assists-Total)

Ayers (79-31-110), Griffin (72-31-103), McCourty (79-14-93), Brown (70-23-93), Babineaux (66-26-92), Casey (38-42-80), Verner (66-12-78), Morgan (35-31-66), Marks (31-32-63), Witherspoon (32-16-48), McCarthy (32-13-45), Mouton (33-9-42), Mike Martin (23-17-40), Shaw (30-8-38), Wimbley (18-20-38), Sensabaugh (23-4-27), Afalava (13-10-23), Robert Johnson (10-3-13), Diles (8-5-13), Klug (8-4-12), Wynn (6-6-12), Solomon (3-6-9), Campbell (6-0-6), Dawson (3-2-5), DaJohn Harris (1-4-5), Egboh (2-0-2) Team Totals: 787-369-1.156

#### **USUAL STARTING LINEUP**

O1 1 E1	101
WR	Nate Washington (85)
TE	Jared Cook (89)
LT	Michael Roos (71)
LG	Steve Hutchinson (73)

Fernando Velasco (61) Leroy Harris (64)/Deuce Lutui (72) David Stewart (76) RG RT ΤE Craig Stevens (88)

Kenny Britt (18) Jake Locker (10) WR QB RB Chris Johnson (28)

#### **DEFENSE**

OFFENSE

LE Derrick Morgan (91) DT Sen'Derrick Marks (94) DT Jurrell Casey (99) RE Kamerion Wimbley (95) HB

Akeem Ayers (56) Colin McCarthy (52)/Will Witherspoon (92) RLB

Zach Brown (55) LCB Jason McCourty (30) RCB Alterraun Verner (20) SS FS Jordan Babineaux (26) Michael Griffin (33)

#### **SPECIALISTS**

Rob Bironas (2) Brett Kern (6) KR/PR Darius Reynaud (25)

Pro Bowl All-Pro

GM: Ruston Webster; Head Coach: Mike Munchak Asst. Coaches: Jerry Gray (def. coord.), Chris Palmer/ Dowell Loggains\* (off. coord.), Steve Watterson (asst. head coach/strength & cond.), Steve Brown (asst. secondary), Frank Bush (LB), Jonathan Gannon (def. asst./qual. ctl.), Nate Kaczor (asst. off. line), Alan Lowry (ST), Bruce Mat-thews (OL), Brett Maxie (secondary), Keith Millard (def. asst./pass rush specialist), Chet Parlavecchio (ST asst.), Dave Ragone (WR), Tracy Rocker (DL), Jim Skipper (RB), Arthur Smith (off. asst./qual. ctl.), John Zernhelt (TE)

\* Palmer was offensive coordinator for first 11 games; Loggains was quarterbacks coach/passing game for first 11 games and offensive coordinator for final five games.

# AMERICAN FOOTBALL CONFERENCE STANDINGS

AFC EAST	w	L	T	Pct
New England	12	4	0	.750
Miami	7	9	0	.438
New York Jets	6	10	0	.375
Buffalo	6	10	0	.375
AFC NORTH	W	L	Т	Pct
Baltimore	10	6	0	.625
<ul> <li>Cincinnati</li> </ul>	10	6	0	.625
Pittsburgh	8	8	0	.500
Cleveland	5	11	0	.313
AFC SOUTH	W	L	Т	Pct
Houston	12	4	0	.750
<ul> <li>* Indianapolis</li> </ul>	11	5	0	.688
Tennessee	6	40	•	075
	0	10	0	.375
Jacksonville	2	14	0	. <b>375</b> .125
			-	
Jacksonville	2	14	Ō	.125
Jacksonville AFC WEST Denver San Diego	2 <b>W</b>	14 <b>L</b>	0 <b>T</b>	.125 Pct
Jacksonville AFC WEST Denver	2 <b>W</b> 13	14 L 3	0 <b>T</b> 0	.125 Pct .813
Jacksonville AFC WEST Denver San Diego	2 <b>W</b> 13 7	14 <b>L</b> 3 9	0 <b>T</b> 0 0	.125 Pct .813 .438

#### NATIONAL FOOTBALL CONFERENCE STANDINGS

NFC EAST	W	L	Т	Pct
Washington	10	6	0	.625
New York Giants	9	7	0	.563
Dallas	8	8	0	.500
Philadelphia	4	12	0	.250
NFC NORTH	W	L	Т	Pct
Green Bay	11	5	0	.688
* Minnesota	10	6	0	.625
Chicago	10	6	0	.625
Detroit	4	12	0	.250
NFC SOUTH	W	L	Т	Pct
Atlanta	13	3	0	.813
Carolina	7	9	0	.438
New Orleans	7	9	0	.438
Tampa Bay	7	9	0	.438
NFC WEST	W	L	Т	Pct
San Francisco	11	4	1	.719
* Seattle	11	5	0	.688
St. Louis	7	8	1	.469
Arizona	5	11	0	.313





# **2011 SEASON** (9-7 REGULAR SEASON, O-O PLAYOFFS) · 2ND PLACE AFC SOUTH

DATE	OPPONENT	SCORE	W/L	ATT
Sep. 11	at Jacksonville	14-16	L	61,619
Sep. 18	BALTIMORE	26-13	W	69,143
Sep. 25	DENVER	17-14	W	69,143
Oct. 2	at Cleveland	31-13	W	66,240
Oct. 9	at Pittsburgh	17-38	L	63,875
Oct. 16	BYE			
Oct. 23	HOUSTON	7-41	L	69,143
Oct. 30	INDIANAPOLIS	27-10	W	69,143
Nov. 6	CINCINNATI	17-24	L	69,143
Nov. 13	at Carolina	30-3	W	72,409
Nov. 20	at Atlanta	17-23	L	68,164
Nov. 27	TAMPA BAY	23-17	W	69,143
Dec. 4	at Buffalo	23-17	W	56,463
Dec. 11	NEW ORLEANS	17-22	L	69,143
Dec. 18	at Indianapolis	13-27	L	64,271
Dec. 24	JACKSONVILLE	23-17	W	69,143
Jan. 1	at Houston	23-22	W	71,512
* Overtime				
		TITAN	s	OPP
Total First Downs		28	1	324

		TITA	NC	OPP
Total First Downs			281	324
Rushing		•	71	111
Passing			185	187
Penalty			25	26
3rd Down: Made/Att		80/		96/236
3rd Down Pct.			6.7	40.7
4th Down: Made/Att		-	/14	8/20
4th Down Pct.			1.4	40.0
Possession Avg.		27	:52	32:08
Total Net Yards		5	361	5682
Avg. Per Game		33	5.1	355.1
Total Plays		9	984	1080
Avg. Per Play			5.4	5.3
Net Yards Rushing		14	438	2053
Avg. Per Game		8	9.9	128.3
Total Rushes		;	376	461
Net Yards Passing		39	923	3629
Avg. Per Game		24	5.2	226.8
Sacked/Yards Lost		24/	190	28/180
Gross Yards		4	113	3809
Att./Completions		584/	353	591/369
Completion Pct.		6	0.4	62.4
Had Intercepted			14	11
Punts/Average		86/4		83/43.7
Net Punting Avg.		86/3		83/36.4
Penalties/Yards		104/	960	99/812
Fumbles/Ball Lost		1	7/8	20/12
Touchdowns			34	34
Rushing			8	10
Passing			22	21
Returns			4	3
BY PERIODS 1	2	3	4	OT PTS

ETT EMIODO		<u></u>		_		-		
Team		57	110		7 9		0	325
Opponents		64	79	7	4 10	0	0	317
SCORING	TD	RU	PA	RT	PAT	FG	S	TP
Bironas	0	0	0	0	34/34	29/32	0	121
Washington	8	1	7	0			0	48
Williams	5	0	5	0			0	30
C. Johnson	4	4	0	0			0	24
Britt	3	0	3	0			0	18
Cook	3	0	3	0			0	18
Avery	1	0	1	0			0	6
Babineaux	1	0	0	1a			0	6
Campbell	1	0	0	1d			0	6
D. Graham	1	0	1	0			0	6
Harper	1	1	0	0			0	6
L. Hawkins	1	0	1	0			0	6
Locker	1	1	0	0			0	6
Mariani	1	0	0	1c			0	6
McCourty	1	0	0	1b			0	6
Ringer	1	1	0	0			0	6
Stevens	1	0	1	0			0	6
Team	34	8	22	4	34/34	29/32	0	325
Opponents	34	10	21	3	32/32	27/28	0	317

#### 2-Pt Conversions: Titans 0-0, Opponents 0-2

518

66

584

591

FUM/Lost: Hasselbeck 4/1, C. Johnson 3/1, Cook 2/2, Amato 1/0, Britt 1/1, Campbell 1/0, Hall 1/1, Harper 1/1, L. Hawkins 1/0, Mariani 1/0, Ringer 1/1

RUSHING	No	Yds	Avg	Lg	TD
C. Johnson	262	1047	4.0	48t	4
Ringer	59	185	3.1	25	1
Locker	8	56	7.0	17	1
Hasselbeck	20	52	2.6	21	0
Harper	17	44	2.6	12	1

319

353

369

61.6

51.5

60.4

62.4

Hall	6	24	4.0	12	0
Kern	1	21	21.0	21	0
Washington	2	5	2.5	3t	1
Mariani	1	4	4.0	4	0
Team	376	1438	3.8	48t	8
Opponents	461	2053	4.5	80t	10
RECEIVING	No	Yds	Avg	Lg	TD
Washington	74	1023	13.8	57	7
C. Johnson	57	418	7.3	34	0
Cook	49	759	15.5	80t	3
L. Hawkins	47	470	10.0	32	1
Williams	45	592	13.2	54	5
Ringer	28	187	6.7	18	0
Britt	17	289	17.0	80t	3
Stevens	9	166	18.4	58	1
Hall	9	46	5.1	10	0
Mariani	5	24	4.8	6	0
Harper	4	32	8.0	21	0
Avery	3	45	15.0	23	1
Q. Johnson	3	30	10.0	13	0
D. Graham	2	25	12.5	21	1
Amano	1	7	7.0	7	0
Team	353	4113	11.7	80t	22
Opponents	369	3809	10.3	78t	21
INTERCEPTIONS	No	Yds	Avg	Lg	TD
McCourty	2	52	26.0	30	0
Griffin	2	0	0.0	0	0
Babineaux	1	97	97.0	97t	1
Finnegan	1	8	8.0	8	0

McCourty			2	52	26.0	3	0	0
Griffin			2	0	0.0		0	0
Babineaux			1	97	97.0	97	7t	1
Finnegan			1	8	8.0		8	0
Hope			1	7	7.0		7	0
Witherspoon			1	7	7.0		7	0
Ruud			1	4	4.0		4	0
Verner			1	4	4.0		4	0
McCarthy			1	0	0.0		0	0
Team			11	179	16.3	97	7t	1
Opponents			14	167	11.9	38	3t	3
PUNTING	No	Yds	Avg	Net	TB	In	Lg	В
Kern	86	3747	43.6	39.4	7	31	64	_0_
Team	86	3747	43.6	39.4	7	31	64	0
Opponents	83	3628	43.7	36.4	6	22	65	2

PUNT RETURN	IS No	FC	Yds	Avg	Lg	TD
Mariani	46	18	490	10.7	79t	1
Campbell	1	0	0	0.0	0	0
Team	47	18	490	10.4	79t	1
Opponents	36	23	221	6.1	30	0
KICKOFF RETI	JRNS	No	Yds	Avg	Lg	TD
Mariani		32	748	23.4	49	0
Campbell		0	84		84t	1
Team		32	832	26.0	100t	1

FIELD GOALS	1-19	20-29	30-39	40-49	50+
Bironas	0/0	5/5	9/10	9/10	6/7
Team	0/0	5/5	9/10	9/10	6/7
Opponents	2/2	11/11	5/5	7/7	2/3

680

22.7

0

Bironas/Titans: (66N) (34N,25G,43G,39G,33G) (46G) (39G) (29G) () (51G,50G) (43G) (38G,36G,49G) (46G) (42N,31G, 52G, 38G) (48G,27G,44G) (43G) (53G,21G) (51G,51G,35G)

OPP: (48G,21G,45G) (41G,29G) () (48G,51G) (19G) (32G, 29G) (22G) (36G) (50N,29G) (19G,33G,24G) (43G) (27G) (25G,29G,22G) (47G,40G) (39G) (52G,37G,22G)

Yds/Att

6.89

7.04

6.45

3571

4113

3809

Opponents

Klug 7, Ball 4, Jones 3, Casey 2.5, Morgan 2.5, Ayers 2, Witherspoon 2, Hayes 1.5, Finnegan 1, McCourty 1, S. Smith

Titans 28, Opponents 24

# TACKLES (Solo-Assists-Total)

Babineaux (81-36-117), McCourty (85-22-107), Griffin (70-26-96), Finnegan (71-24-95), Ayers (66-22-88), McCarthy (61-15-76), Casey (41-33-74), Ruud (51-17-68), Witherspoon (51-11-62), Ball (29-26-55), Verner (29-21-50), Jones (24-24-48), Morgan (23-24-47), S. Smith (20-24-44), Marks (18-26-44), Hope (25-8-33), Klug (18-14-32), Hayes (14-15-29), Sheppard (7-9-16), McRath (11-3-14), Hawkins (9-2-11), A. Smith (4-0-4), Clayton (1-2-3), Shaw (2-0-2), Amato (0-0-0), Bailey (0-0-0), Campbell (0-0-0) Team Totals: 404-811-1,215

18

22

21

#### **USUAL STARTING LINEUP**

#### **OFFENSE**

Nate Washington (85) WR Michael Roos (71) LT Leroy Harris (64) C RG Eugene Amano (54) Jake Scott (73) RT David Stewart (76) ΤE Craig Stevens (88) WR Damian Williams (17) Ahmard Hall (45) FB QB Matt Hasselbeck (8) RB Chris Johnson (28)

#### DEFENSE

Derrick Morgan (90)/Dave Ball (98) Jurrell Casey (99) Sen'Derrick Marks (94) IT RT RE Jason Jones (91) LLB Akeem Ayers (56) MLB Colin McCarthy (52)/Barrett Ruud (55) Will Witherspoon (92) RLB

Jason McCourty (30) LCB Cortland Finnegan (31) RCB SS Jordan Babineaux (26) Michael Griffin (33) FS

#### **SPECIALISTS**

Rob Bironas (2) Brett Kern (6) KR/PR Marc Mariani (83)

# Pro Bowl

All-Pro

GM: Mike Reinfeldt; Head Coach: Mike Munchak Asst. Coaches: Jerry Gray (def. coord.), Chris Palmer (off. coord.), Steve Watterson (asst. head coach/strength & cond.), Frank Bush (LB), Curtis Fuller (asst. secondary) Dowell Loggains (QB/passing game), Charles London (off. asst./qual. ctl.), Alan Lowry (ST), Bruce Matthews (OL), Dave McGinnis (senior asst.), Chet Parlavecchio (ST asst.), Dave Ragone (WR), Marcus Robertson (secondary), Tracy Rocker (DL), Jim Skipper (RB), Arthur Smith (def. asst./qual. ctl.), Art Valero (asst. OL), John Zernhelt (TE)

## AMERICAN FOOTBALL CONFERENCE STANDINGS

AFC EAST	VV	L	- 1	PCt
New England	13	3	0	.813
New York Jets	8	8	0	.500
Miami	6	10	0	.375
Buffalo	6	10	0	.375
AFC NORTH	W	L	Т	Pct
Baltimore	12	4	0	.750
* Pittsburgh	12	4	0	.750
<ul> <li>Cincinnati</li> </ul>	9	7	0	.563
Cleveland	4	12	0	.250
AFC SOUTH	W	L	Т	Pct
Houston	10	6	0	.625
Tennessee	9	7	0	.563
Tennessee Jacksonville	<b>9</b> 5	<b>7</b> 11	<b>0</b> 0	<b>.563</b> .313
			-	
Jacksonville	5	11	0	.313
Jacksonville Indianapolis	5	11 14	0	.313 .125
Jacksonville Indianapolis AFC WEST Denver San Diego	5 2 <b>W</b>	11 14 <b>L</b>	0 0 <b>T</b>	.313 .125 <b>Pct</b>
Jacksonville Indianapolis AFC WEST Denver	5 2 <b>W</b> 8	11 14 <b>L</b> 8	0 0 <b>T</b> 0	.313 .125 <b>Pct</b> .500

# NATIONAL FOOTBALL CONFERENCE STANDINGS

NFC EAST	W	L	Т	Pct
New York Giants	9	7	0	.563
Philadelphia	8	8	0	.500
Dallas	8	8	0	.500
Washington	5	11	0	.313
NFC NORTH	W	L	Т	Pct
Green Bay	15	1	0	.938
* Detroit	10	6	0	.625
Chicago	8	8	0	.500
Minnesota	3	13	0	.188
NFC SOUTH	W	L	Т	Pct
New Orleans	13	3	0	.813
* Atlanta	10	6	0	.625
Carolina	6	10	0	.375
Tampa Bay	4	12	0	.250
NFC WEST	W	L	Т	Pct
San Francisco	13	3	0	.813
Arizona	8	8	0	.500
Seattle	7	9	0	.438
St. Louis	2	14	0	.125

\* Wild Card for Playoffs



**PASSING** 

Locker

Hasselbeck

Opponents



14

14

11

80t

80t

78t

19/153

24/190

28/180

Rating 82.4

84 4

85.1

# 2010 SEASON (6-10 REGULAR SEASON, 0-0 PLAYOFFS) · 4TH PLACE AFC SOUTH

DATE	OPPONENT	SCORE	W/L	ATT
Sep. 12	OAKLAND	38-13	W	69,143
Sep. 19	PITTSBURGH	11-19	L	69,143
Sep. 26	at New York Giants	29-10	W	79,386
Oct. 3	DENVER	20-26	L	69,143
Oct. 10	at Dallas	34-27	W	90,616
Oct. 18	at Jacksonville	30-3	W	63,625
Oct. 24	PHILADELPHIA	37-19	W	69,143
Oct. 31	at San Diego	25-33	L	59,260
Nov. 7	BYE			
Nov. 14	at Miami	17-29	L	65,585
Nov. 21	WASHINGTON	16-19*	L	69,143
Nov. 28	at Houston	0-20	L	70,855
Dec. 5	JACKSONVILLE	6-17	L	69,143
Dec. 9	INDIANAPOLIS	28-30	L	69,143
Dec. 19	HOUSTON	31-17	W	69,143
Dec. 26	at Kansas City	14-34	L	65,606
Jan. 2	at Indianapolis	20-23	L	67,188
* Overtime	·			

	TITANS	OPP
Total First Downs	252	356
Rushing	73	107
Passing	155	214
Penalty	24	35
3rd Down: Made/Att	71/204	104/242
3rd Down Pct.	34.8	43.0
4th Down: Made/Att	8/14	9/22
4th Down Pct.	57.1	40.9
Possession Avg.	25:54	34:06
Total Net Yards	4834	5883
Avg. Per Game	302.1	367.7
Total Plays	907	1139
Avg. Per Play	5.3	5.2
Net Yards Rushing	1727	1851
Avg. Per Game	107.9	115.7
Total Rushes	406	474
Net Yards Passing	3107	4032
Avg. Per Game	194.2	252.0
Sacked/Yards Lost	27/171	40/272
Gross Yards	3278	4304
Att./Completions	474/273	625/410
Completion Pct.	57.6	65.6
Had Intercepted	15	17
Punts/Average	77/42.9	61/42.9
Net Punting Avg.	77/39.1	61/34.6
Penalties/Yards	128/1040	114/1039
Fumbles/Ball Lost	22/14	25/8
Touchdowns	40	32
Rushing	13	7
Passing	24	23
Returns	3	2

Team		79	92	8	3 10	2	0	356
Opponents		65	130	6	5 7	6	3	339
SCORING	TD	RU	PA	RT	PAT	FG	S	TP
Bironas	0	0	0	0	38/38	24/26	0	110
C. Johnson	12	11	1	0			0	72
Britt	9	0	9	0			0	56
Washington	6	0	6	0			0	36
Moss LG	5	0	5	0			0	30
Scaife	4	0	4	0			0	24
Mariani	2	0	0	2			0	12
Ringer	2	2	0	0			0	12
Stevens	2	0	2	0			0	12
Cook	1	0	1	0			0	6
Finnegan	1	0	0	1			0	6
Gage	1	0	1	0			0	6
Schommer	0	0	0	0			1	2
Team	40	13	24	3	38/38	24/26	2	356
Opponents	32	7	23	2	30/30	39/48	0	339

# 2-Pt Conversions: Britt. Titans 1-2, Opponents 0-2

FUM/Lost: Young 6/4, K. Collins 5/3, C. Johnson 3/2, Mariani 3/2, Scaife 2/1, Amano 1/0, Amato 1/1, Britt 1/1

RUSHING	No	Yds	Avg	Lg	TD
C. Johnson	316	1364	4.3	76t	11
Ringer	51	239	4.7	54	2
Young	25	125	5.0	20	0
Williams	1	5	5.0	5	0
K. Collins	10	1	0.1	4	0
Hall	1	1	1.0	1	0
Kern	1	0	0.0	0	0
Washington	1	-8	-8.0	-8	0
Team	406	1727	4.3	76t	13
Opponents	474	1851	3.9	37	7

160

273

410

93

156

474

57.6

59.6

57.6

65.6

RECEIVING	No	Yds	Avg	Lg	TD
C. Johnson	44	245	5.6	25	1
Britt	42	775	18.5	80t	9
Washington	42	687	16.4	71t	6
Scaife	36	318	8.8	30	4
Cook	29	361	12.4	36	1
Moss LG	28	393	14.0	37t	5
Moss TM	6	80	13.3	26	0
Gage	20	266	13.3	30	1
Williams	16	219	13.7	39	0
Hall	15	100	6.7	19	0
Stevens	11	122	11.1	28	2
Ringer	7	44	6.3	9	0
L. Hawkins	5	61	12.2	24	0
Team	273	3278	12.0	80t	24
Opponents	410	4304	10.5	75t	23
INTERCEPTIONS	No	Yds	Avg	Lg	TD
Griffin	4	50	12.5	28	0

Opponents	410	4304	10.5	/5t	23
INTERCEPTIONS	No	Yds	Avg	Lg	TD
Griffin	4	50	12.5	28	0
Verner	3	41	13.7	19	0
Finnegan	2	41	20.5	41t	1
McCourty	2	11	5.5	11	0
Witherspoon	2	11	5.5	9	0
Hope	1	32	32.0	32	0
Tulloch	1	18	18.0	18	0
Fuller	1	0	0.0	0	0
Marks	1	-6	-6.0	-6	0
Team	17	198	11.6	41t	1
Opponents	15	120	8.0	54t	1

PUNTING	No	Yds	Avg	Net	ТВ	In	Lg	В
Kern	77	3302	42.9	39.1	4	24	68	0
Team	77	3302	42.9	39.1	4	24	68	0
Opponents	61	2618	42.9	34.6	9	15	68	1

PUNT RETURNS No FC Yds Avg

27	17	329	12.2	87t	1
27	17	329	12.2	87t	1
35	16	214	6.1	29	0
RNS	No	Yds	Avg	Lg	TD
	60	1530	25.5	98t	1
	2	21	10.5	15	0
	1	3	3.0	3	0
	1	2	2.0	2	0
	64	1556	24.3	98t	1
	56	1389	24.8	97t	1
	27	27 17 35 16 RNS No 60 2 1 1 64	27 17 329 35 16 214 RNS No Yds 60 1530 2 21 1 3 1 2 64 1556	27 17 329 12.2 35 16 214 6.1 RNS No Yds Avg 60 1530 25.5 2 21 10.5 1 3 3.0 1 2 2.0 64 1556 24.3	27 17 329 12.2 87t 35 16 214 6.1 29 RNS No Yds Avg Lg 60 1530 25.5 98t 2 21 10.5 15 1 3 3.0 3 1 2 2.0 2 64 1556 24.3 98t

FIELD GOALS	1-19	20-29	30-39	40-49	<b>50</b> +
Bironas	0/0	6/6	8/9	8/8	2/3
Team	0/0	6/6	8/9	8/8	2/3
Opponents	1/1	10/10	15/15	11/17	2/5

Bironas/Titans: (43G) (21G) (48G,22G) (35N,55G,46G) (52G, 40G) (26G,33G,36G)(41G,38G,33G) (21G) (40G) (25G, 32G,40G) () (37G,30G) () (30G) () (26G,42G,61N) **OPP:** (34G,30G,53N) (36G,34G,25G,27G) (53N,50G,44N) (36G,36G,35G,36G)(51G,44N,26G) (33G) (25G,46G,46G,28G) (34G,36G) (23G,26G,42G)(19G,51N,40G,42G,47N,48G) (35G,33G) (26G,49B,48N) (21G,28G,47G) (37G) (35G,47N,42G) (48G,44G,43G)

Babin 12.5, Ball 7, T. Brown 3.5, Jones 3.5, Ford 3, Witherspoon 3, Hayes 1.5, McRath 1.5, Morgan 1.5, Finnegan 1, Hope 1, Tulloch 1

Titans 40, Opponents 27

TACKLES (Solo-Assists-Total)
Tulloch (121-48-169), Griffin (99-54-153), Hope (85-48-133), Verner (76-27-103), Finnegan (76-24-100), Witherspoon (65-34-99), Babin (56-37-93), Ford (38-29-67), Jones (36-25-61), McRath (45-15-60), Ball (32-27-59), Haye (30-22-52), Marks (27-23-50), Hayes (27-22-49), McCourty (36-9-45), Brown (18-17-35), Fuller (22-10-32), Douglas (14-16-30), Shaw (7-4-11), Morgan (6-4-10), Sheppard (4-5-9), Winborn (4-4-8), Gordon (2-2-4), Mouton (3-0-3), Allred (2-1-3) Team Totals: 931-507-1,438

#### **USUAL STARTING LINEUP**

#### **OFFENSE** Nate Washington (85) WR Michael Roos (71) LT Leroy Harris (64) C RG Eugene Amano (54) Jake Scott (73) RT David Stewart (76)

ΤE Craig Stevens (88)/Bo Scaife (80) WR Justin Gage (12)/Kenny Britt (18) Ahmard Hall (45) FB QB Vince Young (10)/Kerry Collins (5) RB Chris Johnson (28)

#### DEFENSE

Jason Babin (93) LE IT Jason Jones (91) Tony Brown (97) RT RE Dave Ball (98) LLB Gerald McRath (51) MLB Stephen Tulloch (55) Will Witherspoon (92) RLB Alterraun Verner (20) LCB Cortland Finnegan (31) RCB Chris Hope (24) Michael Griffin (33) SS FS

#### **SPECIALISTS**

Rob Bironas (2) Brett Kern (6) KR/PR Marc Mariani (83)

Pro Bowl All-Pro

Lg

TD

GM: Mike Reinfeldt; Head Coach: Jeff Fisher
Asst. Coaches: Mike Heimerdinger (off. coord.), Chuck Cecil (def. coord.), Craig Johnson (asst. head coach/RB), Dave McGinnis (asst. head coach/LB), Steve Watterson (asst. head coach/strength & conditioning), Marty Galbraith (ST asst.), Fred Graves (WR), Tim Hauck (asst. secondary), Dowell Loggains (QB/passing game), Alan Lowry (ST), Mike Munchak (OL), Marcus Robertson (secondary), Rayna Stewart (def. asst./qual ctl.), Jim Washburn (DL), Richie Wessman (qual. control/off.), John Zernhelt (TE)

## AMERICAN FOOTBALL CONFERENCE STANDINGS

AFC EAST	W	L	Т	Pct
New England	14	2	0	.875
<ul> <li>New York Jets</li> </ul>	11	5	0	.688
Miami	7	9	0	.438
Buffalo	4	12	0	.250
AFC NORTH	W	L	Т	Pct
Pittsburgh	12	4	0	.750
* Baltimore	12	4	0	.750
Cleveland	5	11	0	.313
Cincinnati	4	12	0	.250
AFC SOUTH	W	L	Т	Pct
			0	.625
Indianapolis	10	6	U	.020
Indianapolis Jacksonville	10 8	8	0	.500
			-	
Jacksonville	8	8	0	.500
Jacksonville Houston	8	8 10	0	.500 .375
Jacksonville Houston <b>Tennessee</b>	8 6 <b>6</b>	8 10 <b>10</b>	0 0 <b>0</b>	.500 .375 <b>.375</b>
Jacksonville Houston Tennessee AFC WEST	8 6 <b>6</b> <b>W</b>	8 10 <b>10</b> L	0 0 <b>0</b> <b>T</b>	.500 .375 .375 Pct
Jacksonville Houston Tennessee AFC WEST Kansas City	8 6 <b>6</b> <b>W</b> 10	8 10 <b>10</b> <b>L</b> 6	0 0 <b>0</b> <b>T</b>	.500 .375 .375 Pct .625

# NATIONAL FOOTBALL CONFERENCE STANDINGS

NFC EAST	W	L	Т	Pct
Philadelphia	10	6	0	.625
New York Giants	10	6	0	.625
Dallas	6	10	0	.375
Washington	6	10	0	.375
NFC NORTH	W	L	Т	Pct
Chicago	11	5	0	.688
* Green Bay	10	6	0	.625
Detroit	6	10	0	.375
Minnesota	6	10	0	.375
NFC SOUTH	W	L	Т	Pct
Atlanta	13	3	0	.813
<ul> <li>New Orleans</li> </ul>	11	5	0	.688
Tampa Bay	10	6	0	.625
Carolina	2	14	0	.125
NFC WEST	W	L	Т	Pct
Seattle	7	9	0	.438
St. Louis	7	9	0	.438
San Francisco	6	10	0	.375
Arizona	5	11	0	.313

\* Wild Card for Playoffs



PASSING

K. Collins

Young

Smith

BY PERIODS



10

24

Yds/Att

6.56

8.04

5.00

6.92

6.89

1823

1255

200

3278

4304

3

15

80t

71t

80t

75t

13/91

13/80

27/171

40/272

Rating

82.2

98.6

82.6

86.4

# 2009 SEASON (8-8 REGULAR SEASON, O-O PLAYOFFS) - 3RD PLACE AFC SOUTH

DATE	OPPONENT	SCORE	W/L	ATT
Sep. 10	at Pittsburgh	10-13*	L	65,110
Sep. 20	HOUSTON	31-34	L	69,143
Sep. 27	at NY Jets	17-24	L	75,863
Oct. 4	at Jacksonville	17-37	L	49,014
Oct. 11	INDIANAPOLIS	9-31	L	69,143
Oct. 18	at New England	0-59	L	68,756
Oct. 25	BYE			
Nov. 1	JACKSONVILLE	30-13	W	69,143
Nov. 8	at San Francisco	34-27	W	69,732
Nov. 15	BUFFALO	41-17	W	69,143
Nov. 23	at Houston	20-17	W	71,153
Nov. 29	ARIZONA	20-17	W	69,143
Dec. 6	at Indianapolis	17-27	L	66,321
Dec. 13	ST. LOUIS	47-7	W	69,143
Dec. 20	MIAMI	27-24*	W	69,143
Dec. 25	SAN DIEGO	17-42	L	69,143
Jan. 3	at Seattle	17-13	W	67,002
* Overtime				
		TITANI		000

	TITANS	OPP
Total First Downs	288	323
Rushing	115	89
Passing	154	210
Penalty	19	24
3rd Down: Made/Att	89/214	89/218
3rd Down Pct.	41.6	40.8
4th Down: Made/Att	12/22	12/17
4th Down Pct.	54.5	70.6
Possession Avg.	28:27	31:33
Total Net Yards	5623	5850
Avg. Per Game	351.4	365.6
Total Plays	990	1038
Avg. Per Play	5.7	5.6
Net Yards Rushing	2592	1711
Avg. Per Game	162.0	106.9
Total Rushes	499	402
Net Yards Passing	3031	4139
Avg. Per Game	189.4	258.7
Sacked/Yards Lost	15/73	32/224
Gross Yards	3104	4363
Att./Completions	476/271	604/404
Completion Pct.	56.9	66.9
Had Intercepted	15	20
Punts/Average	69/43.4	76/44.3
Net Punting Avg.	69/38.7	76/39.5
Penalties/Yards	98/821	94/724
Fumbles/Ball Lost	27/16	20/7
Touchdowns	39	48
Rushing	19	16
Passing	16	31
Returns	4	1

BT PERIODS		1			3	4 01		PIS
Titans		77	103	6	7 10	4 3	;	354
Opponents		82	169	7	7 7	1 3	;	402
SCORING	TD	RU	PA	RT	PAT	FG	S	TP
Bironas	0	0	0	0	37/37	27/32	0	118
Johnson	16	14	2	0			0	98
Washington	6	0	6	0			0	36
Britt	3	0	3	0			0	18
Gage	3	0	3	0			0	18
Fuller	2	0	0	2			0	12
White	2	2	0	0			0	12
Young	2	2	0	0			0	12
Collins	1	1	0	0			0	6
Crumpler	1	0	1	0			0	6
Finnegan	1	0	0	1			0	6
Hood	1	0	0	1			0	6
Scaife	1	0	1	0			0	6
Titans	39	19	16	4	37/37	27/32	0	354
Opp.	48	16	31	1	46/47	22/27	0	402

2-Pt Conversions: Johnson, Titans 1-2, Opponents 1-1

FUM/Lost: Young 8/2, Mouton 4/2, Collins 3/2, Johnson 3/3, Hall 2/2, Britt 1/1, Crumpler 1/1, Finnegan 1/0, Pearman 1/1, Scaife 1/1, Washington 1/0, White 1/1

RUSHING	No	Yds	Avg	Lg	TD
Johnson	358	2006	5.6	91t	14
Young	55	281	5.1	44	2
White	64	222	3.5	11	2
Ringer	8	48	6.0	32	0
Collins	11	15	1.4	10t	1
Washington	2	15	7.5	14	0
Hall	1	5	5.0	5	0
Team	499	2592	5.2	91t	19
Opponents	402	1711	4.3	80t	16

vvasiliigion		~	10	7.5	17	0	J-10),	1100130 (3-0	)-11 <i>)</i> , O. vviiii
Hall		1	5	5.0	5	0	(0-0-0	), Nickey (0	-0-0)
Team		499	2592	5.2	91t	19	Team	Totals: 847	-454-1,301
Opponents		402	1711	4.3	80t	16			
PASSING	Att	c	mp	Pct	Yards	Yds	s/Att	TD	Int
Young	259		152	58.7	1879		7.25	10	7
Collins	216		119	55.1	1225		5.67	6	8
Johnson	1		0	0.0	0		0.00	0	0
Team	476		271	56.9	3104		6.52	16	15

14:11	P) 7:	ווטפ	, 0-0	FLH	IUI	T)	, 51
		No	Yds	Avg	Lo	3	TD
		50	503	10.1	69	t	2
		47	569	12.1	3	5	6
		45	440	9.8	2	7	1
		42	701	16.7	5	7	3
		28	383	13.7	49	9	3
		27	222	8.2	2	7	1
		12	79	6.6	1	5	0
		9	74	8.2	17	7	0
		7	110	15.7	32	2	0
		3	14	4.7		7	0
			9	9.0			0
							16
		404	4363	10.8	72	t	31
ONS							TD
							1
							1
							2
							0
							0
							0
							0
							0
					-	-	4
		15	121	8.1	20	Ď	0
No	Yds	Avg	Net	ТВ	In	Lg	В
64	2910	45.5		10	27	67	0
37	1665	45.0	41.4	4	18	67	0
22	868	39.5	31.8	2	1	50	0
9	422	46.9	44.1	0	3	60	0
	No 64 37 22	No Yds 64 2910 37 1665 22 868	No 50 47 45 42 28 27 12 9 7 3 1 271 404  ONS No 5 3 3 3 1 1 1 1 1 20 15  No Yds Avg 64 2910 45.5 37 1665 45.0 22 868 39.5	No    Yds	No    Yds	No	No

Opponents 70	3304	44.5	33.3	'	32 04	٠
PUNT RETURNS	No	FC	Yds	Avg	Lg	TD
Pearman	11	8	112	10.2	18	0
Kaesviharn	9	8	34	3.8	10	0
Mouton	6	3	37	6.2	15	0
Finnegan	4	1	14	3.5	11	0
M. Jones	3	2	23	7.7	15	0
Team	33	22	220	6.7	18	0
Opponents	29	17	208	7.2	37	0

43.4 38.7 6 22

40.0 40.0

0

40

69 2995

KICKOFF RETURNS	No	Yds	Avg	Lg	TD
Britt	24	523	21.8	56	0
M. Jones	13	264	20.3	27	0
Ringer	9	181	20.1	25	0
Pearman	8	174	21.8	27	0
Griffin	6	143	23.8	31	0
Crumpler	3	20	6.7	15	0
McCourty	3	72	24.0	27	0
Hall	1	12	12.0	12	0
Mouton	1	14	14.0	14	0
Stevens	1	14	14.0	14	0
Team	69	1417	20.5	56	0
Onnonente	71	1714	24.1	QQŧ	1

Оррононко				001	•
FIELD GOALS	1-19	20-29	30-39	40-49	50+
Bironas	0/0	8/8	4/6	10/12	5/6
Team	0/0	8/8	4/6	10/12	5/6
Opponents	0/0	9/9	8/9	4/6	1/3

Bironas/Titans: (37N,31B,45G) (40G) (38G) (29G) (49G,43G, 46G) () (48G,25G,45G) (21G,28G) (38G,60N,51G) (50G, 49N,53G) (52G,24G) (20G) (27G,34G,36G,50G) (24G,46G) (46G) (47N,47G)

Oppponents: (32G,33G) (38G,23G) (30G) (22G,50G,55N,33G) (23G) (39N,33G) () (40G,25G) (25G) (49N,26G,49N) (41G) (43G,52N,36G) () (23G,28G,45G) () (35G,20G)

Team

Ford 5.5, T. Brown 5, Hayes 4, J. Jones 4, Vanden Bosch 3, Hope 2, Tulloch 2, Fuller 1, Griffin 1, Kearse 1, Marks 1, Thornton 1, (group) 1, Haye 0.5

Titans 32, Opponents 15

#### TACKLES (Solo-Assists-Total)

Tulloch (95-37-132), Bulluck (83-35-118), Griffin (62-46-108), Hope (70-25-95), Vanden Bosch (41-45-86), W. Hayes (51-31-82), Harper (69-8-77), Finnegan (57-19-76), Brown (36-25-61), Thornton (46-14-60), J. Haye (29-26-55), Vickerson (24-25-49), Ball (19-19-38), Ford (22-16-38), McRath (25-13-38), Fuller (25-8-33), McCourty (20-10-30), Marks (9-14-23), J. Jones (15-6-21), Hood (14-4-18), Mouton (9-8-17), Allred (6-9-15), Kaesviharn (10-3-13), Kearse (5-6-11), C. Williams (5-2-7), Amato (0-0-0), Keglar

SSING	Att	Cmp	Pct	Yards	Yds/Att	TD	Int	Lg	Sk/Yds	Rating
ung	259	152	58.7	1879	7.25	10	7	66t	9/36	82.8
ollins	216	119	55.1	1225	5.67	6	8	69t	6/37	65.5
hnson	1	0	0.0	0	0.00	0	0		0/0	39.6
am	476	271	56.9	3104	6.52	16	15	69t	15/73	74.8
ponents	604	404	66.9	4363	7.22	31	20	72t	32/224	91.2

#### **USUAL STARTING LINEUP**

#### **OFFENSE**

Nate Washington (85) WR Michael Roos (71) LT Eugene Amano (54) С Kevin Mawae (68) RG Jake Scott (73) RT David Stewart (76) ΤE Bo Scaife (80)/Alge Crumpler (83)

WR Justin Gage (12) Ahmard Hall (45) FB QB Vince Young (10) RB Chris Johnson (28)

#### DEFENSE

William Hayes (95) IT Jovan Haye (75) RT Tony Brown (97) RE Kyle Vanden Bosch (93) LLB David Thornton (50) MLB Stephen Tulloch (55) Keith Bulluck (53) RLB Nick Harper (20) LCB RCB Cortland Finnegan (31) Chris Hope (24) Michael Griffin (33) SS FS

#### **SPECIALISTS**

Rob Bironas (2) Brett Kern (6)

#### Pro Bowl All-Pro

GM: Mike Reinfeldt; Head Coach: Jeff Fisher

Asst. Coaches: Mike Heimerdinger (off. coord.), Chuck Cecil (def. coord.), Dave McGinnis (asst. head coach/LB), Steve Watterson (asst. head coach/strength & conditioning), Earnest Byner (RB), Marty Galbraith (ST asst.), Fred Graves (WR), Tim Hauck (asst. secondary), Craig Johnson (QB), Dowell Loggains (off. qual. ctl.), Alan Lowry (ST), Mike Munchak (OL), Marcus Robertson (secondary), Rayna Stewart (def. asst./qual ctl.), Jim Washburn (DL), Richie Wessman (off. asst.), John Zernhelt (TE)

## AMERICAN FOOTBALL CONFERENCE STANDINGS

AFC EAST	VV	L		PCt
New England	10	6	0	.625
* N.Y. Jets	9	7	0	.563
Miami	7	9	0	.438
Buffalo	6	10	0	.375
AFC NORTH	W	L	Т	Pct
Cincinnati	10	6	0	.625
* Baltimore	9	7	0	.563
Pittsburgh	9	7	0	.563
Cleveland	5	11	0	.313
AFC SOUTH	W	L	Т	Pct
Indianapolis	14	2	0	.875
Houston	9	7	0	.563
Tennessee	8	8	0	.500
Jacksonville	7	9	0	.438
AFC WEST	W	L	Т	Pct
San Diego	13	3	0	.813
Denver	8	8	0	.500
Oakland	5	11	0	.313
Kansas City	4	12	0	.250

# NATIONAL FOOTBALL CONFERENCE STANDINGS

NFC EAST	W	L	Т	Pct
Dallas	11	5	0	.688
* Philadelphia	11	5	0	.688
N.Y. Giants	8	8	0	.500
Washington	4	12	0	.250
NFC NORTH	W	L	Т	Pct
Minnesota	12	4	0	.813
<ul> <li>* Green Bay</li> </ul>	11	5	0	.688
Chicago	7	9	0	.438
Detroit	2	14	0	.125
NFC SOUTH	W	L	Т	Pct
New Orleans	13	3	0	.813
Atlanta	9	7	0	.563
Carolina	8	8	0	.500
Tampa Bay	3	13	0	.188
NFC WEST	W	L	Т	Pct
Arizona	10	6	0	.625
San Francisco	8	8	0	.500
Seattle	5	11	0	.313
St. Louis	1	15	0	.063

\* Wild Card for Playoffs



BY DEDIONS



# 2008 SEASON (13-3 REGULAR SEASON, 0-1 PLAYOFFS) · IST PLACE AFC SOUTH

DATE	OPPONENT	SCORE	W/L	ATT
Sep. 7	JACKSONVILLE	17-10	W	69,143
Sep. 14	at Cincinnati	24-7	W	65,540
Sep. 21	HOUSTON	31-12	W	69,143
Sep. 28	MINNESOTA	30-17	W	69,143
Oct. 5	at Baltimore	13-10	W	71,131
Oct 12	BYE			
Oct. 19	at Kansas City	34-10	W	74,200
Oct. 27	INDIANAPOLIS	31-21	W	69,143
Nov. 2	GREEN BAY	19-16*	W	69,143
Nov. 9	at Chicago	21-14	W	62,124
Nov. 16	at Jacksonville	24-14	W	65,258
Nov. 23	NY JETS	13-34	L	69,143
Nov. 27	at Detroit	47-10	W	60,112
Dec. 7	CLEVELAND	28-9	W	69,143
Dec. 14	at Houston	12-13	L	70,831
Dec. 21	PITTSBURGH	31-14	W	69,143
Dec. 28	at Indianapolis	0-23	L	66,721
Jan. 10	BALTIMORE	10-13	L	69,143
* Overtime				

	TITANS	OPP
Total First Downs	268	276
Rushing	108	81
Passing	143	166
Penalty	17	29
3rd Down: Made/Att	78/216	79/226
3rd Down Pct.	36.1	35.0
4th Down: Made/Att	5/11	8/18
4th Down Pct.	45.5	44.4
Possession Avg.	29:09	30:51
Total Net Yards	5018	4698
Avg. Per Game	313.6	293.6
Total Plays	973	1022
Avg. Per Play	5.2	4.6
Net Yards Rushing	2199	1502
Avg. Per Game	137.4	93.9
Total Rushes	508	403
Avg. Per Play	4.3	3.7
Net Yards Passing	2819	3196
Avg. Per Game	176.2	199.8
Sacked/Yards Lost	12/83	44/262
Gross Yards	2902	3458
Att./Comp.	453/265	575/342
Completion Pct.	58.5	59.5
Had Intercepted	9	20
Punts/Average	87/42.8	87/42.3
Net Punting Avg.	36.5	36.2
Penalties/Yards	108/855	93/750
Fumbles/Ball Lost	18/8	28/11
Touchdowns	41	25
Rushing	24	12
Passing	13	12
Returns	4	1

BY PERIODS		_1_			3 4		1	P15
Titans		63	119	6	7 123	3	3	375
Opponents		49	87	3	4 64	ļ	0	234
SCORING	TD	RU	PA	RT	PAT	FG	S	TP
Bironas	0	0	0	0	40/40	29/33	0	127
White	15	15	0	0	0/0	0/0	0	90
Johnson	10	9	1	0	0/0	0/0	0	60
Gage	6	0	6	0	0/0	0/0	0	36
Hall	2	0	2	0	0/0	0/0	0	14
Scaife	2	0	2	0	0/0	0/0	0	12
Griffin	1	0	2	1	0/0	0/0	0	6
Ball	1	0	0	1	0/0	0/0	0	6
Jones	1	0	1	0	0/0	0/0	0	6
Finnegan	1	0	0	1	0/0	0/0	0	6
Bulluck	1	0	0	1	0/0	0/0	0	6
Crumpler	1	0	1	0	0/0	0/0	0	6
Titans	41	24	13	4	40/40	29/33	0	375
Opponents	25	12	12	1	24/24	20/30	0	234

# 2-point conversions: Hall, Titans 1-1, Opponents 0-1

FUM/Lost: Collins 5/1, Carr 2/0, McCareins 2/2, Young 2/0, Crumpler 1/0, Hall 1/1, Hentrich 1/1, C. Johnson 1/1, Mawae 1/1, Scaife 1/0, White 1/1

RUSHING	No	Yds	Avg	Lg	TD
Johnson	251	1228	4.9	66t	9
White	200	773	3.9	80t	15
Ganther	9	61	6.8	22	0
Collins	25	49	2.0	17	0
Jones	2	35	17.5	28	0
Young	8	27	3.4	8	0
Hall	8	21	2.6	6	0
McCareins	2	8	4.0	4	0

22

265

36

453

58.3

61.1

58.5

59.5

Henry	1	3	3.0	3	0
Hentrich	2	-6	-3.0	0	0
Titans	508	2199	4.3	80t	24
Opponents	403	1502	3.7	61t	12
RECEIVING	No	Yds	Avg	Lg	TD
Scaife	58	561	9.7	44	2
Johnson	43	260	6.0	25	1
Jones	41	449	11.0	40	1
Gage	34	651	19.1	56t	6
McCareins	30	412	13.7	37	0
Crumpler	24	257	10.7	28	1
Hall	13	138	10.6	54	2
Hawkins	7	68	9.7	19	0
Ganther	6	43	7.2	15	0
White	5	16	3.2	7	0
Davis	2	31	15.5	21	0
Stevens	1	9	9.0	9	0
Williams	1	7	7.0	7	0
Titans	265	2902	11.0	56t	13
Opponents	342	3458	10.1	65	12
INTERCEPTIONS	No	Yds	Avg	Lg	TD
Griffin	7	172	24.6	83t	1
Finnegan	5	100	20.0	99t	1

INTERCEPTION	ONS		No	Yds	Avg	Lg	1	TD
Griffin			7	172	24.6	83	t	1
Finnegan			5	100	20.0	99	t	1
Hope			4	53	13.3	39	9	0
Harper			2	11	5.5	15.0	)	0
Ball			1	15	15.0	15	t	1
Carr			1	0	0.0	(	)	0
Titans			20	351	17.6	99	t	3
Opponents			9	88	9.8	33	3	0
PUNTING	No	Yds	Avg	Net	TB	In	Lg	В

Hentrich	0/	3/25	42.8	30.5	13	21	75	
Titans	87	3725	42.8	36.5	13	27	75	0
Opponents	87	3676	42.3	36.2	10	28	66	1
••								
<b>PUNT RETUR</b>	RNS	No	FC	Yds	Avg	Lg	g	TD
Carr		32	20	323	10.1	4	4	0
Davis		2	1	6	3.0		9	0

Opponents	32	20	290	9.1	34	0
KICKOFF RETU	JRNS	No	Yds	Avg	Lg	TD
Carr		35	984	28.1	52	0
Hawkins		7	130	18.6	23	0
Davis		4	119	29.8	33	0
Griffin		2	32	16.0	28	0
Hall		2	21	10.5	13	0
Johnson		1	17	17.0	17	0
Stevens		1	16	16.0	16	0
Titans		52	1319	25.4	52	0
Opponents		61	1524	25.0	59	0

FIELD GOALS	1-19	20-29	30-39	40-49	50+
Bironas	0-0	6-6	7-7	15-19	1-1
Titans	0-0	6-6	7-7	15-19	1-1
Opponents	0-0	9-10	6-10	4-8	1-2

Bironas/Titans: (47G) (34G) (44G) (20G, 32G, 49G) (35G, 26G) (49G, 46G) (34G, 44G, 43N, 48G) (31G, 25G, 22G, 47N, 41G) (49N) (32G) (43G, 49G) (49G, 41G, 45G, 43G) ( ) (26G,

23G, 51G, 34G,) (42G) (48N) **Opponents:** (37N,27G) (37N) (44G, 24G) (42G, 48N) (38G, 45N) (39N, 50N, 26G) () (23G, 25G, 38G) (48B) () (20G, 30G) (53G) (47G, 41G, 44N, 39G) (32G, 26N, 24G) (33N) (28G, 21G,

#### SACKS

Yds/Att

6.4

6.4

6.0

2676

2902

3458

219

Haynesworth 8.5, Ford 7, J. Jones 5, Ball 4.5, Vanden Bosch 4.5, Brown 4, Kearse 3.5, Vickerson 1.5, Finnegan 1, Griffin 1, Hayes 1, Hope 1, Tulloch 1, Bulluck 0.5

Titans 44, Opponents 12

TACKLES (Solo-Assists-Total)

Bulluck (83-37-120), Tulloch (62-36-98), Hope (71-22-93), Thornton (63-30-93), Griffin (49-32-81), Harper (70-10-80), Paren (44-60-75), Paren (4 Finnegan (61-18-79), Haynesworth (45-30-75), Brown (41-32-73), Ball (22-29-51), Jones (28-21-49), Kearse (35-13-48), Vanden Bosch (16-30-46), Ford (27-18-45), Fuller (35-8-43), Carr (24-9-33), Fowler (14-13-27), Vickerson (10-13-23), Hayes (13-8-21), King (9-1-10), Allred (7-1-8), Nickey (3-3-6), Keglar (3-2-5), Stamer (1-1-2), Amato (0-0-0), Gordon (0-0-0), Hill (0-0-0), Williams (0-0-0)
Team Totals: 792-417-1209

#### **USUAL STARTING LINEUP**

OFFENS	SE
WR	Justin McCareins (19)
LT	Michael Roos (71)
LG	Eugene Amano (54)
С	Kevin Mawae (68)
RG	Jake Scott (73)
RT	David Stewart (76)
TE	Alge Crumpler (83)
WR	Justin Gage (12)
FB	Ahmard Hall (45)
QB	Kerry Collins (5)

#### DEFENSE

RB

LE	Jevon Kearse (90)
LT	Tony Brown (97)
RT	Albert Haynesworth (92)
RE	Kyle Vanden Bosch (93)
LLB	David Thornton (50)
MLB	Stephen Tulloch (55)
RLB	Keith Bulluck (53)
LCB	Nick Harper (20)
RCB	Cortland Finnegan (31)
SS	Chris Hope (24)
FS	Michael Griffin (33)

Chris Johnson (28)

#### **SPECIALISTS**

Rob Bironas (2) Craig Hentrich (15)

Pro Bowl All-Pro

GM: Mike Reinfeldt; Head Coach: Jeff Fisher Asst. Coaches: Mike Heimerdinger (off. coord.), Jim Schwartz (def. coord.), Dave McGinnis (asst. head coach/ LB), Bart Andrus (off. asst.), Matt Burke (def. asst./qual. ctl.), Earnest Byner (RB), Chuck Cecil (DB), Marty Galbraith (ST asst.), Fred Graves (WR), Craig Johnson (QB), Dowell Loggains (off. qual. ctl.), Alan Lowry (ST), Mike Munchak (OL), Marcus Robertson (asst. secondary), Jim Washburn (DL), Steve Watterson (asst. head coach/strength & conditioning), John Zernhelt (TE)

## AMERICAN FOOTBALL CONFERENCE STANDINGS

AFC EAST	w	L	Т	Pct
Miami	11	5	0	.688
New England	11	5	0	.688
N.Y. Jets	9	7	0	.563
Buffalo	7	9	0	.438
AFC NORTH	W	L	Т	Pct
Pittsburgh	12	4	0	.750
* Baltimore	11	5	0	.688
Cincinnati	4	11	0	.281
Cleveland	4	12	0	.250
AFC SOUTH	W	L	Т	Pct
Tennessee	13	3	0	.813
* Indianapolis	12	4	0	.750
Houston	8	8	0	.500
Jacksonville	5	11	0	.313
AFC WEST	W	L	Т	Pct
San Diego				
J Gail Diogo	8	8	0	.500
Denver	8 8	8 8	0	.500 .500

# NATIONAL FOOTBALL CONFERENCE STANDINGS

NFC EAST	w	L	т	Pct
N.Y. Giants	12	4	0	.750
* Philadelphia	9	6	1	.594
Dallas	9	7	0	.563
Washington	8	8	0	.500
NFC NORTH	W	L	Т	Pct
Minnesota	10	6	0	.625
Chicago	9	7	0	.563
Green Bay	6	10	0	.375
Detroit	0	16	0	.000
NFC SOUTH	W	L	Т	Pct
Carolina	12	4	0	.750
* Atlanta	11	5	0	.688
Tampa Bay	9	7	0	.563
New Orleans	8	8	0	.500
NFC WEST	W	L	Т	Pct
Arizona	9	7	0	.563
San Francisco	7	9	0	.438
Seattle	4	12	0	.250
St. Louis	2	14	0	.125

\* Wild Card for Playoffs



**PASSING** 

K.Collins

V.Young

C.Simms Titans

Opponents



12

13

2

56t

54

56t

65

8/60

3/13

1/10

12/83

44/262

Rating 80.2

64.5

78.8

78.8

69.2

# 2007 SEASON (10-6 REGULAR SEASON, O-1 PLAYOFFS) · 3RD PLACE AFC SOUTH

DATE	OPPONENT	SCORE	W/L	ATT
Sep. 9	at Jacksonville	13-10	W	65,437
Sep. 16	INDIANAPOLIS	20-22	L	69,143
Sep. 24	at New Orleans	31-14	W	70,002
Sep. 30	BYE			
Oct. 7	ATLANTA	20-13	W	69,143
Oct. 14	at Tampa Bay	10-13	L	65,347
Oct. 21	at Houston	38-36	W	70,734
Oct. 28	OAKLAND	13-9	W	69,143
Nov. 4	CAROLINA	20-7	W	69,143
Nov. 11	<b>JACKSONVILLE</b>	13-28	L	69,143
Nov. 19	at Denver	20-34	L	76,590
Nov. 25	at Cincinnati	6-35	L	65,489
Dec. 2	HOUSTON	28-20	W	69,143
Dec. 9	SAN DIEGO	17-23*	L	69,143
Dec. 16	at Kansas City	26-17	W	74,976
Dec. 23	N.Y. JETS	10-6	W	69,143
Dec. 30	at Indianapolis	16-10	W	57,202
Jan. 6	at San Diego	6-17	L	65,640

\* Overtime

	TITANS	OPP
Total First Downs	306	268
Rushing	118	80
Passing	171	165
Penalty	17	23
3rd Down: Made/Att	89/217	97/230
3rd Down Pct.	41.0	42.2
4th Down: Made/Att	2/11	8/16
4th Down Pct.	18.2	50.0
Possession Avg.	31:38	28:22
Total Net Yards	4987	4665
Avg. Per Game	311.7	291.6
Total Plays	1037	978
Avg. Per Play	4.8	4.8
Net Yards Rushing	2109	1478
Avg. Per Game	131.8	92.4
Total Rushes	543	369
Avg. Per Play	3.9	4.0
Net Yards Passing	2878	3187
Avg. Per Game	179.9	199.2
Sacked/Yards Lost	30/199	40/241
Gross Yards	3077	3428
Att./Comp.	464/288	569/349
Completion Pct.	62.1	61.3
Had Intercepted	17	22
Punts/Average	73/41.9	81/44.6
Net Punting Avg.	36.5	37.6
Penalties/Yards	101/773	90/745
Fumbles/Ball Lost	32/17	26/12
Touchdowns	28	35
Rushing	17	11
Passing	9	21
Returns	2	3

BY PERIODS Titans Opponents		59 65	64 78	9	8 80	)	0 6	9TS 301 297
SCORING	TD	RU	PA	RT	PAT	FG	S	TP
Bironas	0	0	0	0	28/28	35/39	0	133
White	7	7	0	0	0/0	0/0	0	42
C.Brown	5	5	0	0	0/0	0/0	0	30
R.Williams	4	0	4	0	0/0	0/0	0	24
Young	3	3	0	0	0/0	0/0	0	18
Henry	2	2	0	0	0/0	0/0	0	12
Jones	2	0	2	0	0/0	0/0	0	12
Fuller	2	0	0	2	0/0	0/0	0	12
Gage	2	0	2	0	0/0	0/0	0	12
Scaife	1	0	1	0	0/0	0/0	0	6
Titans	28	17	9	2	28/28	35/39	0	301
Opponents	35	11	21	3	31/33	18/25	0	297

2-Pt Conversions: Titans 0-0, Opponents 1-1

FUM/Lost: Young 10/3, Davis 6/3, White 5/5, Mawae 2/1, Scaife 2/2, Bell 1/1, C. Brown 1/1, Bulluck 1/0, Collins 1/1, Gage 1/0, Griffin 1/0, B. Jones 1/0, M. Williams (LG) 1/1

RUSHING	No	Yds	Avg	Lg	TD
					שו
White	303	1110	3.7	28	7
C.Brown	102	462	4.5	42	5
Young	93	395	4.2	21	3
Henry	31	119	3.8	24t	2
Jones	2	37	18.5	19	0
Davis	2	19	9.5	14	0
Hall	1	8	8.0	8	0
Barclay	1	3	3.0	3	0
Troupe	1	-1	-1.0	-1	0
Collins	3	-3	-1.0	-1	0

Hentrich	1	-8	-8.0	-8	0
Bell	1	-15	-15.0	-15	Ö
R.Williams	2	-17	-8.5	-6	Ō
Titans	543	2109	3.9	42	17
Opponents	369	1478	4.0	62t	11
RECEIVING	No	Yds	Avg	Lg	TD
Gage	55	750	13.6	73	2
R.Williams	55	719	13.1	48	4
Scaife	46	421	9.2	26	1
Moulds	32	342	10.7	46	0
Jones	21	248	11.8	35t	2
White	20	114	5.7	15	0
C.Brown	19	128	6.7	16	0
Hartstock	12	138	11.5	27	0
Hall	9	60	6.7	11	0
Henry	6	53	8.8	18	0
Troupe	5	47	9.4	13	0
Davis	5	38	7.6	13	0
Barclay	2	13	6.5	7	0
Ealy	1	6	6.0	6	0
Titans	288	3077	10.7	73	9
Opponents	349	3428	9.8	69t	21
INTERCEPTIONS	No	Yds	Avg	Lg	TD
Bulluck	5	63	12.6	35	0
Harper	3	62	20.7	32	0
Griffin	3	3	1.0	3	0

Titans	288	3077	10.7	73	9
Opponents	349	3428	9.8	69t	21
INTERCEPTIONS	No	Yds	Avg	Lg	TD
Bulluck	5	63	12.6	35	0
Harper	3	62	20.7	32	0
Griffin	3	3	1.0	3	0
Fuller	2	137	68.5	76t	2
Hope	2	45	22.5	45	0
Lowry	2	18	9.0	17	0
Thornton	2	16	8.0	11	0
Finnegan	1	14	14.0	14	0
Hill	1	0	0.0	0	0
LaBoy	1	0	0.0	0	0
Titans	22	358	16.3	76t	2
Opponents	17	116	6.8	23	0

PUNTING	No	Yds	Avg	Net	ТВ	In	Lg	В
Hentrich	70	2939	42.0	36.5	6	24	66	0
Miller	3	121	40.3	37.0	0	1	52	0
Titans	73	3060	41.9	36.5	6	25	66	0
Opponents	81	3615	44.6	37.6	10	23	70	0

<b>PUNT RETURNS</b>	No	FC	Yds	Avg	Lg	TD
Davis	31	12	293	9.5	39	0
Jones	6	0	29	4.8	13	0
Barclay	3	1	34	11.3	19	0
Finnegan	2	3	11	5.5	9	0
Titans	42	16	367	8.7	39	0
Opponents	31	16	274	8.8	80t	1
KICKOFF RETUR	NS	No	Yds	Avg	Lg	TD
Criffin		10	422	22.4	10	

KICKOFF RETURNS	No	Yds	Avg	Lg	TD
Griffin	18	422	23.4	48	0
Barclay	14	304	21.7	37	0
Henry	13	272	20.9	46	0
Davis	2	37	18.5	19	0
Troupe	2	21	10.5	12	0
Lowry	1	15	15.0	15	0
Hartsock	1	14	14.0	14	0
Cramer	1	13	13.0	13	0
Titans	52	1098	21.1	48	0
Opponents	58	1404	24.2	76	0

FIELD GOALS	1-19	20-29	30-39	40-49	50+
Bironas	0-0	10-12	12-12	9-10	4-5
Titans	0-0	10-12	12-12	9-10	4-5
Opponents	0-0	7-8	5-6	3-5	3-6

Bironas/Titans: (20G, 31G), (30G, 36G), (33G, 27N), (30G, 40G, 47N), (48G), (52G, 25G, 21G, 30G, 28G, 43G, 29G, 29G), (35G, 23G), (47G, 53G), (36G, 49G), (56G, 37G), (28G, 23G), (53N), (44G, 29N), (37G, 37G, 40G, 25G), (46G) (40G, 54G, 33G) Opponents: (22G), (22G, 39G, 20G, 36N), (), (32G, 53N, 28G, 48N, 50N), (23G, 43G), (), (50G, 43G, 54G), (40N), (), (21G, 39G), (26N), (45G, 50G), (20G), (36G), (51N), (37G)

Vanden Bosch 12.0, Odom 8.0, Haynesworth 6.0, LaBoy 6.0, T.Brown 4.0, Finnegan 1.0, Fuller 1.0, Nickey 1.0, Thornton 1.0 Titans 40.0, Opponents 30.0

#### TACKLES (Solo-Assists-Total)

Thornton (97-43-140), Vanden Bosch (65-50-115), Bulluck (75-34-109), Finnegan (84-25-109), T.Brown (46-37-83), Harper (75-5-80), Fowler (42-31-73), Haynesworth (41-28-69), Hope (39-21-60), Lowry (41-20-61), Griffin (34-15-49), Odom (24-20-44), Starks (21-18-39), Tulloch (28-8-36), Fuller (27-8-35), LaBoy (15-5-20), Hill (13-1-14), Fisher (5-4-9), Veal (4-4-8), King (5-2-7), Conover (2-2-4), Herndon (3-0-3), Vickerson (2-1-3),

PASSING	Att	Cmp	Pct	Yards	Yds/Att	TD	Int	Lg	Sk/Yds	Rating
Young	382	238	62.3	2546	6.7	9	17	73	25/157	71.1
Collins	82	50	61.0	531	6.5	0	0	46	5/42	79.9
Titans	464	268	62.1	3077	6.6	9	17	73	30/199	72.6
Opponents	569	349	61.3	3428	6.0	21	22	69t	40/241	74.5

Gardner (1-0-1), Nickey (1-0-1), Simon (0-1-1), Amato (0-0-0), Mahelona (0-0-0), Woods (0-0-0) Team Totals: 790-383-1173

#### USUAL STARTING LINEUP

#### **OFFENSE** WR

Roydell Williams (86) Michael Roos (71) LT LG Jacob Bell (60) Kevin Mawae (68) C RG Benji Olson (75) RT David Stewart (76) TE Bo Scaife (80) Justin Gage (12) Ben Hartsock (88) WR TE QB Vince Young (10) RB LenDale White (25)

LE Antwan Odom (98) IT Tony Brown (97) Albert Haynesworth (92) RT RE Kyle Vanden Bosch (93) LLB David Thornton (50) Ryan Fowler (52) MLB RLB Keith Bulluck (53) Nick Harper (20) **RCB** Cortland Finnegan (31) SS Chris Hope (24) Michael Griffin (33)

#### **SPECIALISTS**

Rob Bironas (2) Craig Hentrich (15)

#### Pro Bowl All-Pro

GM: Mike Reinfeldt: Head Coach: Jeff Fisher Asst. Coaches: Norm Chow (off. coord.), Jim Schwartz (def. coord.), Dave McGinnis (Asst. head coach/LB), Sherman Smith (Asst. head coach/RB), Matt Burke (def. asst.), Chuck Cecil (DB), Marty Galbraith (ST asst.), Fred Graves (WR), Craig Johnson (QB), Alan Lowry (ST), Mike Munchak (OL), Marcus Robertson (Asst. Secondary), Jim Washburn (DL), Steve Watterson (strength & rehab.), John Zernhelt (TE)

# AMERICAN FOOTBALL CONFERENCE STANDINGS

AFC EAST	W	L	Т	Pct
New England	16	0	0	1.000
Buffalo	7	9	0	.438
N.Y. Jets	4	12	0	.259
Miami	1	15	0	.063
AFC NORTH	W	L	Т	Pct
Pittsburgh	10	6	0	.625
Cleveland	10	6	0	.625
Cincinnati	7	9	0	.438
Baltimore	5	11	0	.313
AFC SOUTH	W	L	Т	Pct
Indianapolis	13	3	0	.813
<ul> <li>* Jacksonville</li> </ul>	11	5	0	.688
* Tennessee	10	6	0	.625
Houston	8	8	0	.500
AFC WEST	W	L	Т	Pct
San Diego	11	5	0	.688
Denver	7	9	0	.438
Kansas City	4	12	0	.250
Oakland	4	12	0	.250

### NATIONAL FOOTBALL CONFERENCE STANDINGS

NFC EAST	W	L	Т	Pct
Dallas	13	3	0	.667
<ul> <li>N.Y. Giants</li> </ul>	10	6	0	.625
<ul> <li>* Washington</li> </ul>	9	7	0	.563
Philadelphia	8	8	0	.500
NFC NORTH	W	L	Т	Pct
Green Bay	13	3	0	.813
Minnesota	8	8	0	.500
Detroit	7	9	0	.438
Chicago	7	9	0	.438
NFC SOUTH	W	L	Т	Pct
Tampa Bay	9	7	0	.563
Carolina	7	9	0	.438
New Orleans	7	9	0	.438
Atlanta	4	12	0	.250
NFC WEST	W	L	Т	Pct
Seattle	10	6	0	.625
Arizona	8	8	0	.500
San Francisco	5	11	0	.313
St. Louis	3	13	0	.188

<sup>\*</sup> Wild Card for Playoffs





# 2006 SEASON (8-8 REGULAR SEASON, 0-0 PLAYOFFS) - 2ND PLACE AFC SOUTH

DATE	OPPONENT	SCORE	W/L	ATT
Sep. 10	N.Y. JETS	16-23	L	69,143
Sep. 17	at San Diego	7-40	L	64,344
Sep. 24	at Miami	10-13	L	72,733
Oct. 1	DALLAS	14-45	L	69,143
Oct. 8	at Indianapolis	13-14	L	57,021
Oct. 15	at Washington	25-22	W	88,550
Oct. 22	BYE			
Oct. 29	HOUSTON	28-22	W	69,143
Nov. 5	at Jacksonville	7-37	L	66,524
Nov. 12	BALTIMORE	26-27	L	69,143
Nov. 19	at Philadelphia	31-13	W	69,232
Nov. 26	N.Y. GIANTS	24-21	W	69,143
Dec. 3	INDIANAPOLIS	20-17	W	69,143
Dec. 10	at Houston	26-20*	W	70,760
Dec. 17	JACKSONVILLE	24-17	W	69,143
Dec. 24	at Buffalo	30-29	W	54,765
Dec. 31	NEW ENGLAND	23-40	L	69,143
* Overtime				
		TITAN	S	OPP

	TITANS	OPP
Total First Downs	261	329
Rushing	105	121
Passing	133	181
Penalty	23	27
3rd Down: Made/Att	67/205	90/221
3rd Down Pct.	32.7	40.7
4th Down: Made/Att	7/17	10/17
4th Down Pct.	41.2	58.8
Possession Avg.	27:17	32:43
Total Net Yards	4810	5915
Avg. Per Game	300.6	369.7
Total Plays	945	1062
Avg. Per Play	5.1	5.6
Net Yards Rushing	2214	2313
Avg. Per Game	138.4	144.6
Total Rushes	469	506
Avg. Per Play	4.7	4.6
Net Yards Passing	2596	3602
Avg. Per Game	162.3	225.1
Sacked/Yards Lost	29/152	26/148
Gross Yards	2748	3750
Att./Comp.	447/226	530/335
Completion Pct.	50.6	63.2
Had Intercepted	19	17
Punts/Average	88/42.7	68/42.5
Net Punting Avg.	37.3	34.4
Penalties/Yards	94/803	102/906
Fumbles/Ball Lost	29/7	19/11
Touchdowns	36	46
Rushing	15	20
Passing	13	24
Returns	8	2

Opponents		84	116	8	5 115	5	0	400
SCORING	TD	RU	PA	RT	PAT	FG	s	TP
Bironas	0	0	0	0	32/32	22/28	0	98
Henry	7	7	0	0	0/0	0/0	0	44
Young	7	7	0	0	0/0	0/0	0	44
A.Jones	4	0	0	4	0/0	0/0	0	24
B.Jones	4	0	4	0	0/0	0/0	0	24
Bennett	3	0	3	0	0/0	0/0	0	20
Scaife	3	1	2	0	0/0	0/0	0	18
Troupe	2	0	2	0	0/0	0/0	0	12
Wade	2	0	2	0	0/0	0/0	0	12
T.Brown	1	0	0	1	0/0	0/0	0	6
Bulluck	1	0	0	1	0/0	0/0	0	6
Hope	1	0	0	1	0/0	0/0	0	6
Finnegan	1	0	0	1	0/0	0/0	0	6
Titans	36	15	13	8	32/32	22/28	2	324
Opponents	46	20	24	2	41/44	27/33	0	400

98

2-Pt Conversions: Bennett, Henry, Young, Titans 3-3, Opponents 1-2

BY PERIODS Titans

RUSHING	No	Yds	Avg	Lg	TD
Henry	270	1211	4.5	70t	7
Young	83	552	6.7	39t	7
White	61	244	4.0	26	0
C.Brown	41	156	3.8	21	0
Hall	7	21	3.0	11	0
Scaife	1	13	13.0	13t	1
A.Jones	2	8	4.0	7	0
Roby	1	3	3.0	3	0
B.Jones	1	3	3.0	3	0

B.Jones		1	3	3.0	3	0					
PASSING	Att	Cmp	)	Pct	Yards	Yds/Att	TD	Int	Lg	Sk/Yds	Rating
Young	357	184	1 5	51.5	2199	6.2	12	13	53	25/129	66.7
Collins	90	42	2 4	16.7	549	6.1	1	6	36	4/23	42.3
Titans	447	226	o 5	50.6	2748	6.1	13	19	53	29/152	61.8
Onnononte	520	221		32.2	2750	7 1	24	17	69+	26/1/19	86.0

O-O KEUULAK 3	EASU	1, U-U	PLA	TUFF 31	. 61
Givens	1	3	3.0	3	0
Nickey	1	0	0.0	0	0
Titans	469	2214	4.7	70t	15
	506	2313	4.7	73	20
Opponents	300	2313	4.0	13	20
RECEIVING	No	Yds	Avg	Lg	TD
Bennett	46	737	16.0	39	3
Wade	33	461	14.0	25	2
Scaife	29	370	12.8	34	2
B.Jones	27	384	14.2	53	4
Henry	18	78	4.3	12	0
Hall	15	138	9.2	28	0
White	14	60	4.3	13	0
Troupe	13	150	11.5	32	2
R.Williams	8	121	15.1	20	0
Givens	8	104	13.0	27	0
Hartsock	6	68	11.3	23	0
A.Jones	2	31	15.5	17	0
Roby	2	28	14.0	21	0
Cramer	2	8	4.0	6	0
C.Brown	2	4	2.0	4	0
Wallace	1	6	6.0	6	0
Titans	226	2748	12.2	53	13
Opponents	335	3750	11.2	68t	24
INTERCEPTIONS	No	Yds	Avg	Lq	TD
Hope	5	105	21.0	61t	1
A.Jones	4	130	32.5	83t	1
Thompson	3	14	4.7	11	0
Hill	2	20	10.0	11	0
Sirmon	1	13	13.0	13	0
Bulluck	1	0	0.0	0	0
Tulloch	1	Ō	0.0	Ö	0
Titans	17	282	16.6	83t	2
Opponents	19	250	13.2	55t	2
• •					

Opponents			19	250	13.2	55		2
PUNTING	No	Yds	Avg	Net	ТВ	In	Lg	В
Hentrich	88	3760	42.7	37.3	10	32	73	0
Titans Opponents	88 68	3760 2888	42.7 42.5	37.3 34.4	10 4	32 18	73 61	0

PUNT RETURNS	No	FC	Yds	Avg	Lg	TD
A.Jones	34	3	440	12.9	90t	3
Wade	3	3	27	9.0	18	0
Titans	37	6	467	12.6	90t	3
Opponents	33	24	278	8.4	39	0
KICKOFF RETUR	NS	No	Yds	Avg	Lg	TD
Wade		50	1194	23.9	48	0
A.Jones		20	521	26.1	70	0
Scaife		4	64	16.0	18	0
Cramer		3	37	12.3	21	0
White		1	14	14.0	14	0
Hartsock		1	5	5.0	5	0
Titans		79	1835	23.2	70	0
Opponents		58	1263	21.8	52	0

FIELD GOALS	1-19	20-29	30-39	40-49	50+
Bironas	0-0	10-11	7-7	4-8	1-2
Titans	0-0	10-11	7-7	4-8	1-2
Opponents	1-1	10-11	6-10	10-10	0-1

**Bironas/Titans:** () () (51N, 22G) (33G, 39G) (22G, 47G) (32G, 26G, 30G) () () (21G, 41N, 43B) (36G) (48N, 49G) (25G, 60G) (41G, 33G) (44N, 27G) (42G, 20G, 30G) (25G, 23N, 27G, 27G) Opponents: (18G, 34N, 30N) (28G, 31G, 35G, 44G) (40G, 30N, 39G) (26N, 43G) () () (27G) (47G, 21G, 39G) (27G, 40G) (42G, 38G) () (53N,20G) (49G, 46G) (43G) (21G, 36G, 45G, 21G, 24G) (28G, 26G, 33N)

SACKS
Vanden Bosch 6.5, LaBoy 3.5, Starks 3.0, Bulluck 2.5, Haynesworth 2.0, Finnegan 2.0, T.Brown 1.5, Mahelona 1.0, A.Jones 1.0, Bockwoldt 1.0, Odom 0.5, Smith 0.5, Sirmon 0.5, Tulloch 0.5

Titans 26.0, Opponents 29.0

TACKLES (Solo-Assists-Total)
Bulluck (107-54-161), Hope (99-29-128), Thornton (93-29-122),
Vanden Bosch (67-51-118), Sirmon (67-38-105), Thompson (58-19-77), Smith (43-33-76), P.Jones (54-13-67), Hill (41-18-59), Haynesworth (34-25-59), Finnegan (47-10-57), LaBoy (31-26-57), Starks (36-20-56), T. Brown (33-18-51), Tulloch (23-14-37), Conover (12-9-21), Mahelona (12-9-21), Fuller (11-4-15), Odom (9-6-15), Bockwoldt (4-3-7), Scott (2-3-5), Woolfolk (4-0-4), Savage (2-2-4), Amato (2-1-3), Reynolds (2-0-2), Lowry (0-1-1)
Team Totals: 893-435-1328

	RTING	

#### **OFFENSE**

WR

Michael Roos (71) LT Jacob Bell (60) C RG Kevin Mawae (68) Benji Olson (75) RT David Stewart (76) ΤE Bo Scaife (80) Drew Bennett (83) Ahmard Hall (45) WR FB QB Vince Young (10) RB Travis Henry (20)

Brandon Jones (81)

#### DEFENSE

Kyle Vanden Bosch (93) IT Robaire Smith (98) Albert Havnesworth (92) RT RE Travis LaBoy (91) LLB David Thornton (50) MLB Peter Sirmon (59) Keith Bulluck (53) RLB LCB Reynaldo Hill (21) Pacman Jones (32) RCB Chris Hope (24) Lamont Thompson (28) SS FS

#### **SPECIALISTS**

Rob Bironas (2) Craig Hentrich (15)

# Pro Bowl

All-Pro

GM: Floyd Reese; Head Coach: Jeff Fisher Asst. Coaches: Norm Chow (off. coord.), Jim Schwartz (def. coord.), Dave McGinnis (Asst. head coach/LB), Sherman Smith (Asst. head coach/RB), Matt Burke (def. asst.), Chuck Cecil (S/nickel), Marty Galbraith (ST asst.), Craig Johnson (QB), Alan Lowry (ST), Mike Munchak (OL), Ray Sherman (WR), Jim Washburn (DL), Steve Watterson (strength & rehab.), Everett Withers (DB), John Zernhelt

## AMERICAN FOOTBALL CONFERENCE STANDINGS

AFC EAST	VV	L	- 1	PCt
New England	12	4	0	.750
* N.Y. Jets	10	6	0	.625
Buffalo	7	9	0	.438
Miami	6	10	0	.375
AFC NORTH	W	L	Т	Pct
Baltimore	13	3	0	.812
Cincinnati	8	8	0	.500
Pittsburgh	8	8	0	.500
Cleveland	4	12	0	.250
AFC SOUTH	W	L	Т	Pct
AFC SOUTH Indianapolis	<b>W</b> 12	<b>L</b> 4	<b>T</b> 0	Pct .750
		_		
Indianapolis	12	4	0	.750
Indianapolis Tennessee	12 <b>8</b>	4 8	0 <b>0</b>	.750 <b>.500</b>
Indianapolis <b>Tennessee</b> Jacksonville	12 <b>8</b> 8	4 <b>8</b> 8	0 <b>0</b> 0	.750 <b>.500</b> .500
Indianapolis Tennessee Jacksonville Houston	12 <b>8</b> 8 6	4 <b>8</b> 8 10	0 <b>0</b> 0 0	.750 . <b>500</b> .500 .375
Indianapolis Tennessee Jacksonville Houston AFC WEST	12 <b>8</b> 8 6 <b>W</b>	8 8 10 L	0 0 0 0 T	.750 .500 .500 .375 Pct
Indianapolis Tennessee Jacksonville Houston AFC WEST San Diego	12 <b>8</b> 8 6 <b>W</b> 14	8 8 10 L 2	0 0 0 7 0	.750 .500 .500 .375 Pct .875

# NATIONAL FOOTBALL CONFERENCE STANDINGS

NFC EAST	W	L	Т	Pct
Philadelphia	10	6	0	.625
* Dallas	9	7	0	.562
<ul> <li>N.Y. Giants</li> </ul>	8	8	0	.500
Washington	5	11	0	.312
NFC NORTH	W	L	Т	Pct
Chicago	13	3	0	.812
Green Bay	8	8	0	.500
Minnesota	6	10	0	.375
Detroit	3	13	0	.188
NFC SOUTH	W	L	Т	Pct
New Orleans	10	6	0	.625
Carolina	8	8	0	.500
Atlanta	7	9	0	.438
Tampa Bay	4	12	0	.250
NFC WEST	W	L	Т	Pct
Seattle	9	7	0	.562
St. Louis	8	8	0	.500
San Francisco	7	9	0	.438
Arizona	5	11	0	.312

<sup>\*</sup> Wild Card for Playoffs





# 2005 SEASON (4-12 REGULAR SEASON, 0-0 PLAYOFFS) · 3RD PLACE AFC SOUTH

DATE	OPPONENT	SCORE	W/L	ATT
Sep. 11	at Pittsburgh	7-34	L	62,931
Sep. 18	BALTIMORE	25-10	W	69,149
Sep. 25	at St. Louis	27-31	L	65,835
Oct. 2	INDIANAPOLIS	10-31	L	69,149
Oct. 9	at Houston	34-20	W	70,430
Oct. 16	CINCINNATI	23-31	L	69,149
Oct. 23	at Arizona	10-20	L	39,482
Oct. 30	OAKLAND	25-34	L	69,149
Nov. 6	at Cleveland	14-20	L	72,594
Nov. 13	BYE			
Nov. 20	JACKSONVILLE	28-31	L	69,149
Nov. 27	SAN FRANCISCO	33-22	W	69,149
Dec. 4	at Indianapolis	3-35	L	57,228
Dec. 11	HOUSTON	13-10	W	69,149
Dec. 18	SEATTLE	24-28	L	69,149
Dec. 24	at Miami	10-24	L	72,001
Jan. 1	at Jacksonville	13-40	L	65,485
* Overtime				
		TITAN	S	OPP

	TITANS	OPP
Total First Downs	279	294
Rushing	72	89
Passing	191	180
Penalty	16	25
3rd Down: Made/Att	75/218	71/200
3rd Down Pct.	34.4	35.5
4th Down: Made/Att	9/31	7/11
4th Down Pct.	29.0	63.6
Possession Avg.	31:13	28:47
Total Net Yards	5122	5110
Avg. Per Game	320.1	319.4
Total Plays	1022	960
Avg. Per Play	5.0	5.3
Net Yards Rushing	1525	1894
Avg. Per Game	95.3	118.4
Total Rushes	397	449
Avg. Per Play	3.8	4.2
Net Yards Passing	3597	3216
Avg. Per Game	224.8	201.0
Sacked/Yards Lost	31/200	41/246
Gross Yards	3797	3462
Att./Comp.	594/358	470/296
Completion Pct.	60.3	63.0
Had Intercepted	14	9
Punts/Average	78/43.2	85/44.1
Net Punting Avg.	78/37.8	85/37.5
Penalties/Yards	125/1002	95/718
Fumbles/Ball Lost	27/12	20/11
Touchdowns	33	51
Rushing	8	12
Passing	20	33
Returns	5	6

BY PERIODS		1	2		3	4 0	Т	PTS
Titans		50	88	8	3 7	8	0	299
Opponents		79	132	10	8 10	2	0	421
SCORING	TD	RU	PA	RT	PAT	FG	s	TP
	0	0	0	0	30/32		0	99
Bironas	7	5	2	0	30/32	23/29		42
Brown	-			-			0	
Bennett	4	0	4	0			0	24
Troupe	4	0	4	0			0	24
B. Jones	2	0	2	0			0	12
Kinney	2	0	2	0			0	12
Odom	2	0	0	2			0	12
Payton	2	2	0	0			0	12
Scaife	2	0	2	0			0	12
R. Williams	2	0	2	0			0	12
Fleming	1	0	1	0			0	6
Hill	1	0	0	1			0	6
P. Jones	1	0	0	1			0	6
Kassell	1	0	0	1			0	6
McNair	1	1	0	0			0	6
Roby	1	0	1	0			0	6
Wade LG	1	0	0	1			0	6
Reynolds	0	0	0	0			1	2
Titans	33	8	20	5	30/32	23/29	1	299
Opponents	51	12	33	6	48/49	21/27	0	421

## 2-Pt Conversions: Titans 0-1, Opponents 2-2

RUSHING	No	Yds	Avg	Lg	TD
Brown	224	851	3.8	38t	5
Henry	88	335	3.8	29	0
McNair	32	139	4.3	19	1
Payton	33	105	3.2	15	2
Mauck	7	39	5.6	12	0
Nash	6	32	5.3	8	0

PASSING	Att	Cmp	Pct	Yards	Yds/Att	TD	Int	Lg	Sk/Yds	Rating
McNair	476	292	61.3	3161	6.64	16	11	57	20/134	82.4
Volek	88	50	56.8	474	5.39	4	2	55t	9/45	77.6
Mauck	27	15	55.6	136	5.04	0	1	17	1/8	53.9
Hentrich	2	1	50.0	26	13.0	0	0	26	0/0	95.8
Bennett	1	0	0.0	0	0.0	0	0	0	0/0	39.6
P. Jones	0	0		0		0	0		1/13	
Titans	594	358	60.3	3797	6.39	20	14	57	31/200	80.3
Opponents	470	296	63.0	3462	7.37	33	9	63t	41/246	100.7

Roby	2	16	8.0	11	0
Bennett	1	3	3.0	3	Ö
Volek	1	3	3.0	3	0
B. Jones	1	1	1.0	1	Ō
Wade LG	1	1	1.0	1	Ö
Wade TM	1	1	1.0	1	0
Hentrich	1	0	0.0	0	Ō
Titans	397	1525	3.8	38t	8
Opponents	449	1894	4.2	52	12
RECEIVING	No	Yds	Avg	Lg	TD
Bennett	58	738	12.7	55t	4
Kinney	55	543	9.9	27	2
Troupe	55	530	9.6	35	4
Scaife	37	273	7.4	19	2
Brown	25	327	13.1	57	2
B. Jones	23	299	13.0	38t	2
Calico	22	191	8.7	18	0
R. Williams	21	299	14.2	50t	2
Roby	21	289	13.8	32	1
Wade LG	14	120	8.6	17	0
Wade TM	4	40	10.0	15	0
Henry	13	117	9.0	42	0
Fleming	10	69	6.9	18	1
Payton	6	30	5.0	9	0
Nash	3	14	4.7	7	0
Guenther	2	13	6.5	8	0
Nickey	1	26	26.0	26	0
Small	1	6	6.0	6	0
Roos	1	-7	-7.0	-7	0
Titans Opponents	358 296	3797 3462	10.6 11.7	57 63t	20 33

Opponents	296	3462	11.7	63t	33
INTERCEPTIONS	No	Yds	Avg	Lg	TD
Hill	3	88	29.3	52t	1
Bulluck	2	16	8.0	16	0
Kassell	1	21	21.0	21t	1
Woolfolk	1	3	3.0	3	0
T. Williams	1	1	1.0	1	0
Thompson	1	0	0.0	0	0
Titans	9	129	14.3	52t	2
Opponents	14	293	20.9	85t	4

PUNTING	No	Yds	Avg	Net	TB	In	Lg	В
Hentrich	78	3371	43.2	37.8	14	21	59	0
Titans	78	3371	43.2	37.8	14	21	59	0
Opponents	85	3746	44.1	37.5	7	16	74	1

<b>PUNT RETURNS</b>	No	FC	Yds	Avg	Lg	TD
Wade LG	33	9	317	9.6	73t	1
P. Jones	29	8	272	9.4	52t	1
Thurman TM	9	5	31	3.4	11	0
B. Jones	5	0	75	15.0	32	0
Thompson	1	0	31	31.0	31	0
Ta. Williams	1	0	9	9.0	9	0
Titans	45	13	418	9.3	52t	1
Opponents	32	20	144	4.5	15	0
KICKOFF RETUR	NS	No	Yds	Avg	Lg	TD
P. Jones		43	1127	26.2	85	0
P. Jones Roby		43 22	1127 495	26.2 22.5	85 59	0
						-
Roby		22	495	22.5	59	0
Roby Payton Thurman TM Fleming		22	495 24	22.5 12.0 21.0 9.0	59 24	0
Roby Payton Thurman TM		22 2 2	495 24 42	22.5 12.0 21.0	59 24 25	0 0 0

FIELD GOALS	1-19	20-29	30-39	40-49	50+
Bironas	0/0	10/10	6/7	5/7	2/5
Titans	0/0	10/10	6/7	5/7	2/5
Opponents	1/1	6/6	9/14	5/5	0/1

**Bironas/Titans:** (47N) (39G, 29G, 47G) (41G, 39G) (34G, 38N) (52G, 58N, 49G) (24G, 29G, 47G) (53G) (39G, 24G) (50N) ( ) (35G, 41G, 21G, 22G) (51N, 24G) (46N, 23G, 21G) (38G) (24G) ()

Opponents: (44G, 27G) (30G) (46G) (20G) (32G, 38G, 43G, 47G) (52N, 21G) (33G, 24G) (22G, 32G) (37G, 19G, 39N) (31G) (34N) ( ) (30G, 37B, 31N) (36B) (25G) (46G, 38G)

Vanden Bosch 12.5, LaBoy 6.5, Bulluck 5, Long 3.5, Haynesworth 3, Starks 3, Sirmon 2.5, Odom 2, Schobel 1, Thompson 1, Clauss 0.5, Waddell 0.5 Titans 41, Opponents 31

TACKLES (Solo-Assists-Total)
Bulluck (106-44-150), Vanden Bosch (55-45-100), Sirmon (56-33-89), Kassell (56-33-89), Haynesworth (52-33-85), T. Williams

(65-18-83), Thompson (63-15-78), Starks (40-38-78), LaBoy
(36-28-64), P. Jones (43-10-53), Woolfolk (42-10-52), Odom
(28-22-50), Long (30-19-49), Hill (40-6-46), Clauss (13-17-30),
Boiman (13-15-28), Waddell (13-4-17), Reynolds (9-5-14),
Schobel (7-4-11), Beckham (9-1-10), Sandy (1-1-2), Spencer
(1-0-1), Nickey (1-0-1), Gardner (0-0-0), Fuller (0-0-0)
Teem Tetale: 770 404 4400

### **USUAL STARTING LINEUP**

#### **OFFENSE**

Drew Bennett (83) WR Brad Hopkins (72) LG Zach Piller (69) Justin Hartwig (77) Benji Olson (75) С RG Michael Roos (71) Erron Kinney (88) RT TE WR Brandon Jones (81) Troy Fleming (44)/Ben Troupe (84) Steve McNair (9) FB/TE

QB Chris Brown (29)

## DEFENSE

#### Kyle Vanden Bosch (93)

LE Randy Starks (90) Albert Haynesworth (92) LT RT RE Antwan Odom (98) LLB Peter Sirmon (59) MLB Brad Kassell (55) Keith Bulluck (53) Reynaldo Hill (21) RLB LCB RCB Pacman Jones (32) SS FS Tank Williams (25) Lamont Thompson (28)

#### **SPECIALISTS**

Rob Bironas (2) Craig Hentrich (15)

#### Pro Bowl All-Pro

GM: Floyd Reese; Head Coach: Jeff Fisher Asst. Coaches: Norm Chow (off. coord.), Jim Schwartz (def. coord.), George Henshaw (asst. head coach/ off.), Dave McGinnis (LB), Chuck Cecil (S/nickel), Marty Galbraith (ST asst.), Ned James (off. asst.), Craig Johnson (QB), Alan Lowry (ST), Mike Munchak (OL), Ray Sherman (WR), Sherman Smith (RB), Jim Washburn (DL), Steve Watterson (strength and conditioning), Everett Withers (DB)

AMERICAN FOO	TBALL C	ONFERE	NCE ST	ANDINGS
AFC EAST	W	L	Т	Pct
New England	10	6	0	.625
Miami	9	7	0	.562
Buffalo	5	11	0	.312
N.Y. Jets	4	12	0	.250
AFC NORTH	W	L	Т	Pct
Cincinnati	11	5	0	.688
* Pittsburgh	11	5	0	.688
Baltimore	6	10	0	.375
Cleveland	6	10	0	.375
AFC SOUTH	W	L	Т	Pct
Indianapolis	14	2	0	.875
* Jacksonville	12	4	0	.750
Tennessee	4	12	0	.250
Houston	2	14	0	.125
AFC WEST	W	L	Т	Pct
Denver	13	3	0	.812
Kansas City	10	6	0	.625
San Diego	9	7	0	.562
Oakland	4	12	0	.250

NATIONAL FOOT	BALL C	ONFERE	NCE ST	ANDINGS
NFC EAST	W	L	Т	Pct
N.Y. Giants	11	5	0	.688
<ul> <li>* Washington</li> </ul>	10	6	0	.625
Dallas	9	7	0	.562
Philadelphia	6	10	0	.375
NFC NORTH	W	L	Т	Pct
Chicago	11	5	0	.688
Minnesota	9	7	0	.562
Detroit	5	11	0	.312
Green Bay	4	12	0	.250
NFC SOUTH	W	L	Т	Pct
Tampa Bay	11	5	0	.688
<ul> <li>* Carolina</li> </ul>	11	5	0	.688
Atlanta	8	8	0	.500
New Orleans	3	13	0	.188
NFC WEST	W	L	Т	Pct
Seattle	13	3	0	.812
St. Louis	6	10	0	.375
Arizona	5	11	0	.312
San Francisco	4	12	0	.250

<sup>\*</sup> Wild Card for Playoffs





# 2004 SEASON (5-11 REGULAR SEASON, 0-0 PLAYOFFS) · 4TH PLACE AFC SOUTH

DATE	OPPONENT	SCORE	W/L	ATT
Sep. 11	at Miami	17-7	W	69,987
Sep.19	INDIANAPOLIS	17-31	L	68,932
Sep. 26	JACKSONVILLE	12-15	L	68,932
Oct. 3	at San Diego	17-38	L	54,006
Oct. 11	at Green Bay	48-27	W	70,420
Oct. 17	HOUSTON	10-20	L	68,932
Oct. 24	at Minnesota	3-20	L	64,108
Oct. 31	CINCINNATI	27-20	W	68,932
Nov. 7	BYE			
Nov. 14	CHICAGO	17-19*	L	68,932
Nov. 21	at Jacksonville	18-15	W	69,703
Nov. 28	at Houston	21-31	L	70,721
Dec. 5	at Indianapolis	24-51	L	57,278
Dec. 13	KANSAS CITY	38-49	L	68,932
Dec. 19	at Oakland	35-40	L	44,299
Dec. 25	DENVER	16-37	L	68,809
Jan. 2	DETROIT	24-19	W	68,809
* Overtime				

	TITANS	OPP
Total First Downs	308	318
Rushing	85	99
Passing	200	189
Penalty	23	30
3rd Down: Made/Att	74/217	62/186
3rd Down Pct.	34.1	33.3
4th Down: Made/Att	12/27	9/12
4th Down Pct.	44.4	75.0
Possession Avg.	31:40	28:20
Total Net Yards	5487	5724
Avg. Per Game	342.9	357.8
Total Plays	1053	977
Avg. Per Play	5.2	5.9
Net Yards Rushing	1871	1917
Avg. Per Game	116.9	119.8
Total Rushes	420	421
Avg. Per Play	4.5	4.6
Net Yards Passing	3616	3807
Avg. Per Game	226.0	237.9
Sacked/Yards Lost	44/317	32/220
Gross Yards	3933	4027
Att./Comp.	589/356	524/333
Completion Pct.	60.4	63.5
Had Intercepted	19	18
Punts/Average	79/42.9	74/43.6
Net Punting Avg.	79/38.2	74/38.8
Penalties/Yards	110/923	95/774
Fumbles/Ball Lost	33/12	22/12
Touchdowns	41	52
Rushing	12	18
Passing	27	29
Returns	2	5

Titans		106	111	4	9 7	8	0	344
Opponents		76	117	9	9 14	5	2	439
SCORING	TD	RU	PA	RT	PAT	FG	s	TP
Anderson	0	0	0	0	37/37	17/22	0	88
Bennett	11	0	11	0			0	66
Mason	7	0	7	0			0	42
Brown	6	6	0	0			0	36
A. Smith	4	4	0	0			0	24
Kinney	3	0	3	0			0	18
Fleming	2	0	2	0			0	12
Meier	2	0	2	0			0	12
McNair	1	1	0	0			0	8
Berlin	1	0	1	0			0	6
Bulluck	1	0	0	1			0	6
Thompson	1	0	0	1			0	6
Troupe	1	0	1	0			0	6
Volek	1	1	0	0			0	6
Elling TM	0	0	0	0	2/2	1/2	0	5
Hentrich	0	0	0	0	0/0	1/3	0	3
Titans	41	12	27	2	39/39	19/27	0	344
Opponents	52	18	29	5	50/50	23/28	3	439

ОТ

2-Pt Conversions: McNair, Titans 1-2, Opponents 1-2

RUSHING	No	Yds	Avg	Lg	TD
Brown	220	1067	4.9	52	6
A. Smith	137	509	3.7	43	4
McNair	23	128	5.6	23	1
Holcombe	17	62	3.6	20	0
Volek	11	50	4.5	14	1
Fleming	7	40	5.7	13	0
Bennett	1	12	12.0	12	0
Hentrich	1	8	8.0	8	0

Johnson	2	-2	-1.0	-1	0
Mason	1	-3	-3.0	-3	0
Titans	420	1871	4.5	52	12
Opponents	421	1917	4.6	55	18
RECEIVING	No	Yds	Avg	Lg	TD
Mason	96	1168	12.2	37t	7
Bennett	80	1247	15.6	48t	11
Troupe	33	329	10.0	33	1
Kinney	25	193	7.7	21	3
Meier	25	127	5.1	29	2
A. Smith	22	169	7.7	31	0
Berlin	20	278	13.9	31	1
Brown	20	147	7.4	21	0
Fleming	19	164	8.6	37	2
Holcombe	11	60	5.5	9	0
McAddley	2	38	19.0	36	0
Calico	2	13	6.5	9	0
Volek	1	0	0.0	0	0
Titans	356	3933	11.0	48t	27
Opponents	333	4027	12.1	62	29
INTERCEPTIONS	No	Yds	Avg	Lg	TD
Dyson	6	135	22.5	44	0
Thompson	4	77	19.3	37t	1
Bulluck	2	25	12 E	25	0

INTERCEPTIONS		No	Yds	Avg	Lg		TD
Dyson		6	135	22.5	44		0
Thompson		4	77	19.3	37t		1
Bulluck		2	25	12.5	25		0
Woolfolk		1	25	25.0	25		0
Tank Williams		1	13	13.0	13		0
McGarrahan		1	11	11.0	11		0
Rolle		1	0	0.0	0		0
Waddell		1	0	0.0	0		0
Gardner		1	-1	-1.0	-1		0
Titans		18	285	15.8	44		1
Opponents		19	306	16.1	51t		2
PUNTING No	Yds	Avg	Net	ТВ	In	Lg	В

Hentrich	13	3117	42.7	30.0	0	20	04	U
Elling TM	6	272	45.3	40.2	1	1	58	0
Titans	79	3389	42.9	38.2	9	21	64	0
Opponents	74	3223	43.6	38.8	9	24	66	0
PUNT RETUR	RNS	No	FC	Yds	Avg	L	g	TD
Massa		24	10	02	2.0	- 4	2	_

Waddell	9	3	54	6.0	18	0
Berlin	7	1	26	3.7	13	0
Titans	40	16	173	4.3	20	0
Opponents	31	26	195	6.3	75t	1
KICKOFF RET	JRNS	No	Yds	Avg	Lg	TD
McAddley	JRNS	No 38	<b>Yds</b> 849	<b>Avg</b> 22.3	<b>Lg</b> 45	<b>TD</b> 0
	URNS					
McAddley	URNS	38	849	22.3	45	0

Opponents	69	1389	20.1	35	0
Titans	79	1558	19.7	45	0
Schobel	1	12	12.0	12	0
Kinney	1	21	21.0	21	0
Bennett	1	-8	-8.0	-8	0
Holcombe	3	26	8.7	14	0
Waddell	17	342	20.1	33	0
Fieming	18	316	17.6	30	U

FIELD GOALS	1-19	20-29	30-39	40-49	50+
Anderson	0/0	4/5	4/4	9/12	0/1
Hentrich	0/0	0/0	0/0	0/0	1/3
Elling TM	0/0	1/1	0/1	0/0	0/0
Titans	0/0	5/6	4/5	9/12	1/4
Opponents	0/0	12/12	5/7	3/6	3/3

Anderson: () (39G) (26G, 40G) (24G) (36G, 38G, 42B) (40G) (40G) (23G, 45G) (33G) (41G) () (45G, 43B) (50N, 27G) (41N) (44G, 43G) (40G, 27B)

Hentrich: ()()()()()()()()(58N, 52B)()()()()()(50G)() Team: (33N, 22G) (39G) (26G, 40G) (24G) (36G, 38G, 42B) (40G) (40G) (23G, 45G) (58N, 33G, 52B) (41G) ( ) (45G, 43B) (50N, 27G) (41N) (44G, 43G, 50G) (40G, 27B)

Opponents: (46N) (28G) () (31G) (39G, 53G) (21G, 50G) (29G, 29G) (28G, 50G) (39N, 29G) (35G, 48G, 44N) (29G, 41B) (47G, 20G, 37G) ( ) (42G) (22G, 34N, 22G, 30G) (26G, 26G)

Carter 6.0, Bulluck 5.0, Long 5.0, Starks 4.5, LaBoy 3.5, Hall 2.5, Odom 2.0, Haynesworth 1.0, Williams 1.0, Schulters 1.0,

Titans 32.0, Opponents 44.0

TACKLES (Solo-Assists-Total)
Bulluck (108-63-171), Kassell (83-45-128), Carter (40-42-82),
Hall (42-30-72), Thompson (56-7-63), Haynesworth (39-23-62), Starks (28-25-53), Williams (42-10-52), Long (31-17-48), Odom (21-22-43), Dyson (34-6-40), Woolfolk (35-5-40), LaBoy (18-16-34), Nickey (28-6-34), Waddell (29-2-31), McGarrahan

PASSING	Att	Cmp	Pct	Yards	Yds/Att	TD	Int	Lg	Sk/Yds	Rating
Volek	357	218	61.1	2486	6.96	18	10	48t	30/216	87.1
McNair	215	129	60.0	1343	6.25	8	9	37t	13/95	73.1
Johnson	12	6	50.0	68	5.67	0	0	33	1/6	67.4
Hentrich	4	2	50.0	10	2.50	0	0	6	0/0	56.3
Bennett	1	1	100.0	26	26.00	1	0	26t	0/0	158.3
Titans	589	356	60.4	3933	6.68	27	19	48t	44/317	82.1
Opponents	524	333	63.5	4027	7.69	29	18	62	32/220	91.2

(26-3-29), Rolle (24-2-26), Ena (15-10-25), Boiman (7-17-24), Clauss (9-8-17), Schobel (10-5-15), Calmus (11-4-15), Schulters (12-0-12), Gardner (9-1-10), Thomas (5-2-7), Reynolds (4-1-5), Beckham (5-0-5), Amato (3-1-4) Team Totals: 774-373-1,147

#### **USUAL STARTING LINEUP**

OFFEN	ISE
WR	Derrick Mason (85)
LT	Brad Hopkins (72)
LG	Jacob Bell (60)
С	Justin Hartwig (77)

Justin Hartwig (77) Benji Olson (75) RT Fred Miller (71) TE Erron Kinney (88) WR Drew Bennett (83) FΒ Robert Holcombe (35)

Steve McNair (9)/Billy Volek (7) ΩB RB Chris Brown (29)

### **DEFENSE**

Antwan Odom (98) LE LT Kevin Carter (93) Albert Haynesworth (92) Carlos Hall (97) RT RE Rocky Boiman (50) Brad Kassell (55) Keith Bulluck (53) MLB RLB LCB Andre Dyson (22) RCB Samari Rolle (21) SS Tank Williams (25) FS Lamont Thompson (28)

#### **SPECIALISTS**

Gary Anderson (1) Craig Hentrich (15)

#### Pro Bowl All-Pro

GM: Floyd Reese; Head Coach: Jeff Fisher Asst. Coaches: Mike Heimerdinger (off. coord.), Jim Schwartz (def. coord.), George Henshaw (asst. head coach/off.), Dave McGinnis (LB), Chuck Cecil (S/Nickel), Ned James (off. asst.), Craig Johnson (QB), Alan Lowry (ST), Mike Munchak (OL), Sherman Smith (RB), Steve Walters (WR), Jim Washburn (DL), Steve Watterson (strength & rehab.), Everett Withers (DB)

AMERICAN FOOT	TBALL C	ONFERE	NCE ST	ANDINGS
AFC EAST	W	L	Т	Pct
New England	14	2	0	.875
* N.Y. Jets	10	6	0	.625
Buffalo	9	7	0	.562

Buffalo Miami 12 0 .250 AFC NORTH Pct Pittsburgh 15 0 938 Baltimore 0 .562 Cincinnati .500 Cleveland 12 0 250 AFC SOUTH W Pct Indianapolis .750 .lacksonville 9 0 562 Houston .438 Tennessee .312 AFC WEST W L Т Pct San Diego .812 13

# NATIONAL FOOTBALL CONFERENCE STANDINGS

0

0

.625

.438

.312

10

5

NFC EAST	VV			PUL
Philadelphia	13	3	0	.812
N.Y. Giants	6	10	0	.375
Dallas	6	10	0	.375
Washington	6	10	0	.375
NFC NORTH	W	L	Т	Pct
Green Bay	10	6	0	.625
* Minnesota	8	8	0	.500
Detroit	6	10	0	.375
Chicago	5	11	0	.312
NFC SOUTH	W	L	Т	Pct
Atlanta	11	5	0	.688
New Orleans	8	8	0	.500
Carolina	7	9	0	.438
Tampa Bay	5	11	0	.312
NFC WEST	W	L	Т	Pct
Seattle	9	7	0	.562
<ul> <li>* St. Louis</li> </ul>	8	8	0	.500
Arizona	6	10	0	.375
San Francisco	2	14	0	.125

<sup>\*</sup> Wild Card for Playoffs

Denver Kansas City

Oakland



BY PERIODS



# 2003 SEASON (12-4 REGULAR SEASON, 1-1 PLAYOFFS) · 2ND PLACE AFC SOUTH

DATE	OPPONENT	SCORE	W/L	ATT
Sep. 7	OAKLAND	25-20	W	68,809
Sep.14	at Indianapolis	7-33	L	59,999
Sep. 21	NEW ORLEANS	27-12	W	68,809
Sep. 28	at Pittsburgh	30-13	W	63,244
Oct. 5	at New England	30-38	L	68,436
Oct. 12	HOUSTON	38-17	W	68,809
Oct. 19	at Carolina	37-17	W	72,851
Oct. 26	at Jacksonville	30-17	W	55,918
Nov. 2	BYE			
Nov. 9	MIAMI	31-7	W	68.809
Nov. 16	JACKSONVILLE	10-3	W	68,809
Nov. 23	at Atlanta	38-31	W	70,891
Dec.1	at NY Jets	17-24	L	77,710
Dec. 7	INDIANAPOLIS	27-29	L	68,809
Dec. 14	BUFFALO	28-26	W	68,809
Dec. 21	at Houston	27-24	W	70,758
Dec. 28	TAMPA BAY	33-13	W	68,809
Jan. 3	at Baltimore	20-17	W	69,452
Jan. 10	at New England	14-17	L	68,436
* Overtime				

	TITANS	OPP
Total First Downs	310	275
Rushing	84	79
Passing	211	167
Penalty	15	29
3rd Down: Made/Att	86/211	51/184
3rd Down Pct.	40.8	27.7
4th Down: Made/Att	6/14	11/18
4th Down Pct.	42.9	61.1
Possession Avg.	32:52	27:08
Total Net Yards	5501	4901
Avg. Per Game	343.8	306.3
Total Plays	1013	926
Avg. Per Play	5.4	5.3
Net Yards Rushing	1623	1295
Avg. Per Game	101.4	80.9
Total Rushes	486	342
Avg. Per Play	3.3	3.8
Net Yards Passing	3878	3606
Avg. Per Game	242.4	225.4
Sacked/Yards Lost	25/153	38/223
Gross Yards	4031	3829
Att./Comp.	502/315	546/332
Completion Pct.	62.7	60.8
Had Intercepted	9	21
Punts/Average	71/43.9	78/42.2
Net Punting Avg.	71/37.8	78/35.9
Penalties/Yards	110/887	96/793
Fumbles/Ball Lost	24/12	21/13
Touchdowns	48	35
Rushing	11	10
Passing	30	20
Returns	7	5

Titans		103	120		2 13		0	435
Opponents		52	75	7	5 12:	2	0	324
SCORING	TD	RU	PA	RT	PAT	FG	s	TP
Anderson	0	0	0	0	42/42	27/31	0	123
Mason	8	0	8	0			0	48
McCareins	8	0	7	1			0	48
George	5	5	0	0			0	30
Calico	4	0	4	0			0	26
McNair	4	4	0	0			0	26
Bennett	4	0	4	0			0	24
Kinney	4	0	3	1			0	24
Holcombe	2	1	1	0			0	14
Hentrich	0	0	0	0	1/1	4/5	0	13
Dyson	2	0	0	2			0	12
Wycheck	2	0	2	0			0	12
Boiman	1	0	0	1			1	8
Berlin	1	0	1	0			0	6
Bulluck	1	0	0	1			0	6
Rolle	1	0	0	1			0	6
Volek	1	1	0	0			0	6
Nedney	0	0	0	0	0/1	1/1	0	3
Titans	48	11	30	7	43/44	32/37	1	435
Opponents	35	10	20	5	34/34	26/30	0	324

2

3

ОТ

2-Pt Conversions: Calico, McNair, Holcombe, Titans 3-4, Opponents 0-1

RUSHING	No	Yds	Avg	Lg	TD
George	312	1031	3.3	27	5
Brown	56	221	3.9	28	0
Holcombe	63	201	3.2	21	1
McNair	38	138	3.6	23	4

McCareins			1	13	13.0	13	2	0
Mason			3	11	3.7	7		0
Calico			1	5	5.0	5		0
Volek			11	4	0.4	E		1
O'Donnell			1	-1	-1.0	-1		Ö
Titans			486	1623	3.3	28		11
Opponents			342	1295	3.8	42		10
Opponents			342	1233	3.0	42	-	10
RECEIVING			No	Yds	Avg	Lo	1	TD
Mason			95	1303	13.7	50	t	8
McCareins			47	813	17.3	73	3	7
Kinney			41	381	9.3	28	3	3
Bennett			32	504	15.8	48	3	4
George			22	163	7.4	22	2	0
Holcombe			19	121	6.4	11	I	1
Calico			18	297	16.5	45	5	4
Wycheck			17	165	9.7	25	5	2
Meier			13	159	12.2	27	7	0
Brown			8	61	7.6	11	ı	0
Berlin			1	50	50.0	50	t	1
McGarrahan			1	10	10.0	10	)	0
McNair			1	4	4.0	2	1	0
Titans			315	4031	12.8	73	3	30
Opponents			332	3829	11.5	86	t	20
INTERCEPTION	ONS		No	Yds	Avg	Lo	1	TD
Rolle			6	141	23.5	52	2	0
Dyson			4	62	15.5	51	t	2
Boiman			2	70	35.0	60	t	1
Calmus			2	26	13.0	15	5	0
Bulluck			2	9	4.5	ç	9	0
Tank Williams			2	0	0.0	Ċ	)	0
Woolfolk			1	4	4.0	_	1	0
Beckham			1	0	0.0	(	)	0
Kearse			1	0	0.0	Ċ	)	0
Titans			21	312	14.9	60	t	3
Opponents			9	264	29.3	95	t	3
PUNTING	No	Yds	Avg		TB	In	Lg	В
Hentrich	71	3117	43.9		8	26	58	0
Titans	71	3117	43.9		8	26	58	0
Opponents	78	3290	42.2	35.9	3	24	65	0
PUNT RETUR	NS	No	FC	Yds	Avg	Lg	1	TD
McCareins		29	17	330	11.4	58	t	1
Mason		8	5	99	12.4	21	l	0
Titans		37	22	429	11.6	58	t	1
Opponents		30	13	276	9.2	59	t	1

Titans	37	22	429	11.6	58t	1
Opponents	30	13	276	9.2	59t	1
KICKOFF RETI	JRNS	No	Yds	Avg	Lg	TD
Schifino		35	703	20.1	39	0
McCareins		13	256	19.7	25	0
Mason		5	106	21.2	34	0
Jackson		3	77	25.7	31	0
Berlin		4	73	18.3	25	0
Holcombe		4	38	9.5	20	0
Kinney		3	37	12.3	17	0
Meier		1	9	9.0	9	0
Titans		68	1299	19.1	39	0
Opponents		81	1521	18.8	71	0
FIELD GOALS		1-19	20-29	30-39	40-49	50+
Anderson		0/0	5/5	12/12	10/14	0/0
Hentrich		0/0	0/0	2/2	2/2	0/1
Nedney		0/0	0/0	0/0	0/0	1/1
Titans		0/0	5/5	14/14	12/16	1/2

Anderson: () () (22G, 43G) () (43G, 46N, 33G, 37G, 41G) (33G) (40G, 32G, 34G) (43G, 43G, 33G) (35G) (33G, 48N) (44N, 22G) (35G) (40G, 40G) (29G, 39G, 41N) (41G, 26G) (37G, 33G, 43G, 23G)

0/0 11/11

6/9

8/9

Hentrich: (49G, 34G, 33G) () () () ( 48G) () () () () () (52N) () () () ()

(40G) (27G) (21G, 35G, 36G, 23G, 26G) (27G, 32G) (49G) (27G, 33G)

Opponents

Kearse 9.5, Carter 5.5, Smith 4.5, Thomas 4.0, Bulluck 3.0, Hall 3.0, Haynesworth 2.5, Boiman 1.5, Calmus 1.0, Long 1.0, McGarrahan 1.0, Schulters 1.0, Tank Williams 0.5, Titans 38.0, Opponents 25.0

TACKLES (Solo-Assists-Total)
Bulluck (110-61-171), Sirmon (76-65-141), Schulters (68-21-89),
Tank Williams (58-23-81), Carter (49-30-79), Smith (36-37-73), Kearse (40-27-67), Hall (42-24-66), Dyson (54-10-64), Calmus (34-27-61), Boiman (26-29-55), Haynesworth (25-24-49), Kassell

PASSING	Att	Cmp	Pct	Yards	Yds/Att	TD	Int	Lg	Sk/Yds	Rating
McNair	400	250	62.5	3215	8.04	24	7	73	19/108	100.4
Volek	69	44	63.8	545	7.90	4	1	50t	6/45	101.4
O'Donnell	27	18	66.7	232	8.59	2	1	34t	0/0	102.7
Hentrich	5	2	40.0	25	5.00	0	0	15	0/0	56.3
Bennett	1	1	100.0	14	14.00	0	0	14	0/0	118.8
Titans	502	315	62.7	4031	8.03	30	9	73	25/153	100.3
Opponents	546	332	60.8	3829	7.01	20	21	86t	38/223	78.2

(23-18-41), Rolle (23-6-29), McGarrahan (20-7-27), Thomas (16-11-27), Atkins (11-9-20), Woolfolk (15-4-19), Beckham (16-1-17), Thompson (5-2-7), Echols (3-1-4), Long (2-0-2), Wells (1-0-1),

Kramer (0-0-0), Nickey (0-0-0) Team Totals: 753-437-1,190

# USUAL STARTING LINEUP

OFFE	NOE
WR	Derrick Mason (85)
TF	Erron Kinney (88)

Erron Kinney (88) Brad Hopkins (72) LT LG Zach Piller (69) Justin Hartwig (77) Benji Olson (75) С RG RT Fred Miller (71) Frank Wycheck (89) TE WR Drew Bennett (83) WR QB Justin McCareins (86) Steve McNair (9) Eddie George (27)

#### DEFENSE

Kevin Carter (93) ΙT Robaire Smith (98) Albert Haynesworth (92) RT Jevon Kearse (90) IIB Peter Sirmon (59) Rocky Calmus (54) MLB Keith Bulluck (53) RLB Andre Dyson (22) Samari Rolle (21) I CB RCB SS Tank Williams (25) FS Lance Schulters (31)

#### **SPECIALISTS**

Gary Anderson (1) Craig Hentrich (15)

NFL Co-MVP: Steve McNair Pro Bowl All-Pro

GM: Floyd Reese; Head Coach: Jeff Fisher Asst. Coaches: Mike Heimerdinger (off. coord.), Jim Schwartz (def. coord.), George Henshaw (asst. head coach/ off.), Gunther Cunningham (asst. head coach defense/LB), Chuck Cecil (def. asst.), Ned James (off. asst.), Craig Johnson (QB), Alan Lowry (ST), Mike Munchak (OL), Sherman Smith (RB), Steve Walters (WR), Jim Washburn (DL), Steve Watterson (strength & rehab.), Everett Withers (DB)

AMERICAN FOOT		ONFERE			
AFC EAST	W	L	Т	Pct	
New England	14	2	0	.875	
Miami	10	6	0	.625	
Buffalo	6	10	0	.375	
N.Y. Jets	6	10	0	.375	
AFC NORTH	W	L	Т	Pct	
Baltimore	10	6	0	.625	
Cincinnati	8	8	0	.500	
Pittsburgh	6	10	0	.375	
Cleveland	5	11	0	.312	
AFC SOUTH	W	L	Т	Pct	
Indianapolis	12	4	0	.750	
* Tennessee	12	4	0	.750	
Jacksonville	5	11	0	.312	
Houston	5	11	0	.312	
AFC WEST	W	L	Т	Pct	
Kansas City	13	3	0	.812	
* Denver	10	6	0	.625	
Oakland	4	12	0	.250	
San Diego	4	12	0	.250	
NATIONAL FOOT					
NFC EAST	W	Ļ	T	Pct	
Philadelphia			0	.750	
	12	4	-		
* Dallas ·	10	6	Ō	.625	
* Dallas Washington	10 5	6 11	0	.625 .312	
* Dallas Washington N.Y. Giants	10 5 4	6 11 12	0 0 0	.625 .312 .250	
* Dallas Washington N.Y. Giants	10 5 4 <b>W</b>	6 11 12 <b>L</b>	0 0 0 <b>T</b>	.625 .312 .250 Pct	
* Dallas Washington N.Y. Giants NFC NORTH Green Bay	10 5 4 <b>W</b> 10	6 11 12 <b>L</b> 6	0 0 0 <b>T</b> 0	.625 .312 .250 <b>Pct</b> .625	
* Dallas Washington N.Y. Giants NFC NORTH Green Bay Minnesota	10 5 4 <b>W</b> 10 9	6 11 12 <b>L</b> 6 7	0 0 0 <b>T</b> 0	.625 .312 .250 <b>Pct</b> .625 .562	
* Dallas Washington N.Y. Giants NFC NORTH Green Bay Minnesota Chicago	10 5 4 <b>W</b> 10 9 7	6 11 12 <b>L</b> 6 7	0 0 0 <b>T</b> 0 0	.625 .312 .250 <b>Pct</b> .625 .562 .438	
* Dallas Washington N.Y. Giants NFC NORTH Green Bay Minnesota Chicago Detroit	10 5 4 <b>W</b> 10 9 7	6 11 12 <b>L</b> 6 7 9	0 0 0 <b>T</b> 0 0	.625 .312 .250 <b>Pct</b> .625 .562 .438 .312	
* Dallas Washington N.Y. Giants NFC NORTH Green Bay Minnesota Chicago Detroit NFC SOUTH	10 5 4 <b>W</b> 10 9 7 5	6 11 12 <b>L</b> 6 7 9 11 <b>L</b>	0 0 0 T 0 0 0	.625 .312 .250 Pct .625 .562 .438 .312 Pct	
* Dallas , Washington N.Y. Giants NFC NORTH Green Bay Minnesota Chicago Detroit NFC SOUTH Carolina	10 5 4 <b>W</b> 10 9 7 5 <b>W</b>	6 11 12 <b>L</b> 6 7 9 11 <b>L</b> 5	0 0 0 T 0 0 0	.625 .312 .250 Pct .625 .562 .438 .312 Pct	
* Dallas Washington N.Y. Giants NFC NORTH Green Bay Minnesota Chicago Detroit NFC SOUTH Carolina New Orleans	10 5 4 <b>W</b> 10 9 7 5 <b>W</b> 11 8	6 11 12 <b>L</b> 6 7 9 11 <b>L</b> 5	0 0 0 T 0 0 0 0 T	.625 .312 .250 Pct .625 .562 .438 .312 Pct .688	
* Dallas , Washington N.Y. Giants NFC NORTH Green Bay Minnesota Chicago Detroit NFC SOUTH Carolina New Orleans Tampa Bay	10 5 4 <b>W</b> 10 9 7 5 <b>W</b> 11 8 7	6 11 12 <b>L</b> 6 7 9 11 <b>L</b> 5 8	0 0 0 0 T 0 0 0 0 T	.625 .312 .250 Pct .625 .562 .438 .312 Pct .688 .500 .438	
* Dallas , Washington N.Y. Giants NFC NORTH Green Bay Minnesota Chicago Detroit NFC SOUTH Carolina New Orleans Tampa Bay Atlanta	10 5 4 <b>W</b> 10 9 7 5 <b>W</b> 11 8 7 5	6 11 12 <b>L</b> 6 7 9 11 <b>L</b> 5 8 9	0 0 0 T 0 0 0 0 T 0	.625 .312 .250 Pct .625 .562 .438 .312 Pct .688 .500 .438 .312	
* Dallas , Washington N.Y. Giants NFC NORTH Green Bay Minnesota Chicago Detroit NFC SOUTH Carolina New Orleans Tampa Bay	10 5 4 <b>W</b> 10 9 7 5 <b>W</b> 11 8 7	6 11 12 <b>L</b> 6 7 9 11 <b>L</b> 5 8	0 0 0 0 T 0 0 0 0 T	.625 .312 .250 Pct .625 .562 .438 .312 Pct .688 .500 .438	



BY PERIODS



.625

.438 .250

0

Seattle

Arizona \* Wild Card for Playoffs

San Francisco

# 2002 SEASON (II-5 REGULAR SEASON, I-1 PLAYOFFS) · IST PLACE AFC SOUTH

DATE	OPPONENT	SCORE	W/L	ATT
Sep. 8	PHILADELPHIA	27-24	W	68,804
Sep. 15	at Dallas	13-21	L	62,527
Sep. 22	CLEVELAND	28-31*	L	68,804
Sep. 29	at Oakland	25-52	L	58,719
Oct. 6	WASHINGTON	14-31	L	68,804
Oct. 13	JACKSONVILLE	23-14	W	68,804
Oct. 20	BYE			
Oct. 27	at Cincinnati	30-24	W	52,822
Nov. 3	at Indianapolis	23-15	W	56,752
Nov. 10	HOUSTON	17-10	W	68,804
Nov. 17	PITTSBURGH	31-23	W	68,804
Nov. 24	at Baltimore	12-13	L	69,365
Dec. 1	at N.Y. Giants	32-29*	W	78,640
Dec. 8	INDIANAPOLIS	27-17	W	68,804
Dec. 16	NEW ENGLAND	24-7	W	68,809
Dec. 22	at Jacksonville	28-10	W	51,033
Dec. 29	at Houston	13-3	W	70,694
Jan. 11	PITTSBURGH	34-31*	W	68,809
Jan. 19	at Oakland	24-41	L	62,544
* Overtime				

	TITANS	OPP
Total First Downs	312	297
Rushing	112	75
Passing	182	197
Penalty	18	25
3rd Down: Made/Att	94/216	76/202
3rd Down Pct.	43.5	37.6
4th Down: Made/Att	9/16	9/18
4th Down Pct.	56.3	50.0
Possession Avg.	32:47	27:13
Total Net Yards	5272	4964
Avg. Per Game	329.5	310.3
Total Plays	1032	974
Avg. Per Play	5.1	5.1
Net Yards Rushing	1952	1424
Avg. Per Game	122.0	89.0
Total Rushes	511	372
Avg. Per Play	3.8	3.8
Net Yards Passing	3320	3540
Avg. Per Game	207.5	221.3
Sacked/Yards Lost	21/121	40/213
Gross Yards	3441	3753
Att./Comp.	500/306	562/339
Completion Pct.	61.2	60.3
Had Intercepted	15	18
Punts/Average	66/41.3	77/41.6
Net Punting Avg.	66/33.9	77/36.2
Penalties/Yards	112/891	99/853
Fumbles/Ball Lost	20/10	22/11
Touchdowns	42	40
Rushing	16	7
Passing	22	27
Returns	4	6

Iltans		76	127	6				367
Opponents		72	71	6	8 110	) 3	3	324
SCORING	TD	RU	PA	RT	PAT	FG	s	TP
Nedney	0	0	0	0	36/36	25/31	0	111
George	14	12	2	0			0	86
Mason	5	0	5	0			0	30
K. Dyson	4	0	4	0			0	24
Simon	4	1	3	0			0	24
McNair	3	3	0	0			0	20
Bennett	2	0	2	0			0	12
McCareins	2	0	2	0			0	12
Wycheck	2	0	2	0			0	12
Bulluck	1	0	0	1			0	6
Coady	1	0	0	1			0	6
A. Dyson	1	0	0	1			0	6
Green	1	0	1	0			0	6
Meier	1	0	1	0			0	6
Sirmon	1	0	0	1			0	6
Titans	42	16	22	4	36/36	25/31	0	367
Opponents	40	7	27	6	36/36	14/21	0	324

### 2-Pt Conversions: George, McNair, Titans 2-6, Opponents 3-4

RUSHING	No	Yds	Avg	Lg	TD
George	343	1165	3.4	35	12
McNair	82	440	5.4	26	3
Holcombe	47	242	5.1	39	0
Green	21	71	3.4	12	0
McCareins	2	18	9.0	16	0
Simon	9	18	2.0	13	1
Hentrich	1	5	5.0	5	0

301

306

339

3

61.2

60.0

50.0

100.0

61.2

60.3

3387

3441

3753

24

13

6.88

4.80

6.50

17.0

6.88

6.68

492

500

5

Comella	1	0	0.0	0	0
O'Donnell	3	-3	-1.0	-1	0
K. Dyson	2	-4	-2.0	5	0
Titans	511	1952	3.8	39	16
Opponents	372	1424	3.8	42	7
RECEIVING	No	Yds	Avg	Lg	TD
Mason	79	1012	12.8	40	5
K. Dyson	41	460	11.2	40	4
Wycheck	40	346	8.7	19	2
George	36	255	7.1	14t	2
Bennett	33	478	14.5	53	2
McCareins	19	301	15.8	55	2
Simon	16	167	10.4	42t	3
Kinney	13	173	13.3	31	0
Holcombe	10	91	9.1	18	0
Comella	10	70	7.0	17	0
Green	7	57	8.1	21	1
Meier	1	17	17.0	17t	1
Berlin	1	14	14.0	14	0
Titans	306	3441	11.2	55	22
Opponents	339	3753	11.1	75	27
INTERCEPTIONS	No	Yds	Avg	Lg	TD
Schulters	6	56	9.3	28	0
Sirmon	3	88	29.3	32t	1

INTERCEPTIONS	No	Yds	Avg	Lg	TD
Schulters	6	56	9.3	28	0
Sirmon	3	88	29.3	32t	1
A. Dyson	3	27	9.0	16t	1
Rolle	2	0	0.0	0	0
Coady	1	24	24.0	24t	1
Bulluck	1	5	5.0	5	0
Williams	1	0	0.0	0	0
Mitchell	1	-2	-2.0	-2	0
Titans	18	198	11.0	32t	3
Opponents	15	179	11.9	82t	2

PUNTING	No	Yds	Avg	Net	TB	In	Lg	В
Hentrich	65	2725	41.9	33.9	5	28	56	1
Titans	66	2725	41.3	33.9	5	28	56	1
Opponents	77	3202	41.6	36.2	10	22	61	1

PUNT RETURNS	No	FC	Yds	Avg	Lg	TD
Simon	13	6	113	8.7	30	0
Mason	9	12	60	6.7	21	0
McCareins	6	4	44	7.3	16	0
Titans	28	22	217	7.8	30	0
Opponents	28	19	390	13.9	83t	3
KICKOFF RETUR	NS	No	Yds	Avg	Lg	TD
Simon		20	371	18.6	29	0
Berlin		40	000	00.0	00	0
beriin		13	260	20.0	32	U

Opponents	74	1482	20.0	54	0
Titans	50	982	19.6	48	0
Green	1	10	10.0	10	0
Kinney	3	41	13.7	25	0
McCareins	13	300	23.1	48	0
Berlin	13	260	20.0	32	0
SIIIIOII	20	37 1	10.0	25	U

FIELD GOALS	1-19	20-29	30-39	40-49	50+
Nedney	0/0	9/9	10/12	5/8	1/2
Titans	0/0	9/9	10/12	5/8	1/2
Opponents	1/2	3/3	5/7	4/6	1/3

Nedney: (33G, 47G) (37G, 53G) () () () (40G, 26G, 33G, 32N) (33G, 28G, 46G) (28G, 34G, 39G) (49N, 24G) (39N, 43G) (32G, 37G, 40G, 21G) (54N, 38G) (35G, 29G) (45N, 28G) (46N) (28G, 26G)

Opponents: (3OG) ( ) (52N, 33G) (28G) (31G) ( ) (44G) (46N) (51G) (31N, 37N) (26G, 43G) (38G, 36G, 19G) (44G, 44N) ( ) (24G) (50N, 19N, 42G)

#### SACKS

OT

Carter 10.0, C. Hall 8.0, Ford 3.5, Smith 2.5, Kearse 2.0, Schulters 2.0, Sirmon 2.0, Thornton 2.0, Williams 2.0, Bulluck 1.0, A. Dyson 1.0, Godfrey 1.0, Haynesworth 1.0, J. Thomas 1.0

Titans 40.0, Opponents 21.0

# TACKLES (Solo-Assists-Total)

Bulluck (116-64-180), Sirmon (83-47-130), Schulters (75-19-94), Smith (41-32-73), Carter (42-29-71), Hall (43-27-70), Williams (55-14-69), A. Dyson (54-7-61), Haynesworth (31-24-55), Mitchell (40-11-51), Ford (24-21-45), Rolle (37-7-44), Godfrey (27-17-44), Thornton (21-23-44), Chamberlin (14-13-27), Echols (13-6-19), Thomas (11-5-16), Calmus (9-4-13), Aldridge (8-5-13), Coady (10-2-12), Kearse (6-5-11), Morris (7-2-9), Boiman (1-5-6), Beckham (1-0-1), Kassell (0-1-1)

Team Totals: 769-390-1159

eam iotais. 709-390-1138

22

0

0

22

27

# USUAL STARTING LINEUP

#### OFFENSE WR D

Derrick Mason (85)

TE/FB Erron Kinney (88)/Greg Comella (33)

LT Brad Hopkins (72) LG Zach Piller (69) C Gennaro DiNapoli (64) RG Benji Olson (75) RT Fred Miller (71)

TE Frank Wycheck (89)
WR Kevin Dyson (87)
QB Steve McNair (9)
RB Eddie George (27)

#### DEFENSE

LE Kevin Carter (93)
LT John Thornton (78)
RT Henry Ford (92)
RE Carlos Hall (97)

LLB Peter Sirmon (59)
MLB Randall Godfrey (56)
REB Keith Bulluck (53)
LCB Andre Dyson (22)
RCB Samari Rolle (21)
SS Tank Williams (25)
FS Lance Schulters (31)

#### SPECIALISTS

Joe Nedney (6)
Craig Hentrich (15)

Pro Bowl All-Pro

GM: Floyd Reese; Head Coach: Jeff Fisher
Asst. Coaches: Mike Heimerdinger (off. coord.), Jim
Schwartz (def. coord.), George Henshaw (asst. head
coach/off.), Gunther Cunningham (asst. head coach defense/LB), Chuck Cecil (def. asst.), Ned James (off. asst.),
Craig Johnson (QB), Alan Lowry (ST), Mike Munchak (OL),
Sherman Smith (RB), Steve Walters (WR), Jim Washburn
(DL), Steve Watterson (strength & rehab.), Everett Withers
(DB)

#### AMERICAN FOOTBALL CONFERENCE STANDINGS

AFC EAST	w	L	Т	Pct
N.Y. Jets	9	7	0	.562
New England	9	7	0	.562
Miami	9	7	0	.562
Buffalo	8	8	0	.500
AFC NORTH	W	L	Т	Pct
Pittsburgh	10	5	1	.656
* Cleveland	9	7	0	.562
Baltimore	7	9	0	.438
Cincinnati	2	14	0	.125
AFC SOUTH	W	L	Т	Pct
Tennessee	11	5	0	.688
Tennessee * Indianapolis	<b>11</b> 10	<b>5</b> 6	<b>0</b> 0	. <b>688</b> .625
			-	
* Indianapolis	10	6	0	.625
<ul> <li>* Indianapolis Jacksonville</li> </ul>	10 6	6 10	0	.625 .375
* Indianapolis Jacksonville Houston	10 6 4	6 10 12	0 0 0	.625 .375 .250
* Indianapolis Jacksonville Houston AFC WEST	10 6 4 <b>W</b>	6 10 12 <b>L</b>	0 0 0 <b>T</b>	.625 .375 .250 <b>Pct</b>
* Indianapolis Jacksonville Houston <b>AFC WEST</b> Oakland	10 6 4 <b>W</b> 11	6 10 12 <b>L</b> 5	0 0 0 <b>T</b>	.625 .375 .250 <b>Pct</b> .688

#### NATIONAL FOOTBALL CONFERENCE STANDINGS

NFC EAST	W	L	Т	Pct
Philadelphia	12	4	0	.750
* N.Y. Giants	10	6	0	.625
Washington	7	9	0	.438
Dallas	5	11	0	.312
NFC NORTH	W	L	Т	Pct
Green Bay	12	4	0	.750
Minnesota	6	10	0	.375
Chicago	4	12	0	.250
Detroit	3	13	0	.188
NFC SOUTH	W	L	Т	Pct
Tampa Bay	12	4	0	.750
* Atlanta	9	6	1	.594
New Orleans	9	7	0	.562
Carolina	7	9	0	.438
NFC WEST	W	L	Т	Pct
San Francisco	10	6	0	.625
St. Louis	7	9	0	.438
Seattle	7	9	0	.438
Arizona	5	11	0	.312

<sup>\*</sup> Wild Card for Playoffs



PASSING

O'Donnell

Wycheck

Hentrich

Opponents

Titans

McNair

BY PERIODS



15

15

18

0

55

55

75

0

84.0

72.1

70.8

118.8

83.9

82.8

Sk/Yds

21/121

21/121

40/213

0/0

0/0

# 2001 SEASON (7-9 REGULAR SEASON, 0-0 PLAYOFFS) · 3RD PLACE AFC CENTRAL (TIED)

DATE	OPPONENT	SCORE	W/L	ATT
Sep. 9	MIAMI	23-31	L	68,798
Sep. 23	at Jacksonville	6-13	L	65,994
Sep. 30	BYE			
Oct. 7	at Baltimore	7-26	L	69,494
Oct. 14	TAMPA BAY	31-28*	W	68,798
Oct. 21	at Detroit	27-24	W	76,940
Oct. 29	at Pittsburgh	7-34	L	63,763
Nov. 4	JACKSONVILLE	28-24	W	68,798
Nov. 12	BALTIMORE	10-16	L	68,798
Nov. 18	at Cincinnati	20-7	W	63,865
Nov. 25	PITTSBURGH	24-34	L	68,801
Dec. 2	at Cleveland	31-15	W	72,818
Dec. 9	at Minnesota	24-42	L	64,271
Dec.16	GREEN BAY	26-20	W	68,804
Dec. 22	at Oakland	13-10	W	61,934
Dec. 30	CLEVELAND	38-41	L	68,798
Jan. 6	CINCINNATI	21-23	L	68,798
* Overtime				

	TITANS	OPP
Total First Downs	288	300
Rushing	87	79
Passing	179	192
Penalty	22	29
3rd Down: Made/Att	98/233	74/212
3rd Down Pct.	42.1	34.9
4th Down: Made/Att	2/15	7/14
4th Down Pct.	13.3	50.0
Possession Avg.	31:29	28:31
Total Net Yards	5352	5515
Avg. Per Game	334.5	344.7
Total Plays	1026	996
Avg. Per Play	5.2	5.5
Net Yards Rushing	1794	1431
Avg. Per Game	112.1	89.4
Total Rushes	468	405
Avg. Per Play	3.8	3.5
Net Yards Passing	3558	4084
Avg. Per Game	222.4	255.3
Sacked/Yards Lost	43/309	32/175
Gross Yards	3867	4259
Att./Comp.	515/307	559/328
Completion Pct.	59.6	58.7
Had Intercepted	17	13
Punts/Average	85/42.0	82/41.3
Net Punting Avg.	85/37.0	82/35.7
Penalties/Yards	119/1025	88/832
Fumbles/Ball Lost	18/11	21/11
Touchdowns	39	46
Rushing	12	17
Passing	23	27
Returns	4	2

Titans		84	73	9			-	336
Opponents		61	127	7	4 12	6 (	)	388
SCORING	TD	RU	PA	RT	PAT	FG	S	TP
Nedney	0	0	0	0	34/35	20/28	0	94
Mason	10	0	9	1			0	62
K.Dyson	7	0	7	0			0	44
George	5	5	0	0			0	30
McNair	5	5	0	0			0	30
Wycheck	4	0	4	0			0	24
Green	2	1	1	0			0	12
Mitchell	2	0	0	2			0	12
Bennett	1	0	1	0			0	8
Hicks	1	1	0	0			0	6
Kinney	1	0	1	0			0	6
Mvers	1	0	0	1			0	6

34/35

44/44

20/28

22/29

336

0 388

2-Pt Conversions: Mason, K. Dyson, Bennett, Titans 3-4, Opponents 1-2

12 23

27

46 17

RUSHING	No	Yds	Avg	Lg	TD
George	315	939	3.0	27	5
McNair	75	414	5.5	24	5
Hicks	56	341	6.1	51	1
Green	15	71	4.7	21	1
O'Donnell	6	28	4.7	15	0
Wycheck	1	1	1.0	1	0
Titans	468	1794	3.8	51	12
Opponents	405	1431	3.5	48t	17

RECEIVING	No	Yds	Avg	Lg	TD
Mason	73	1128	15.5	71t	9
Wycheck	60	672	11.2	30	4
K.Dyson	54	825	15.3	68t	7
George	37	279	7.5	25	0
Kinney	25	263	10.5	24	1
Bennett	24	329	13.7	50	1
Green	12	64	5.3	10	1
Sanders	5	74	14.8	22	0
Hicks	5	22	4.4	9	0
McCareins	3	88	29.3	36	0
Meier	3	31	10.3	18	0
Natkin	2	42	21.0	27	0
Berlin	2	28	14.0	19	0
Coleman	1	19	19.0	19	0
Ours	1	3	3.0	3	0
Titans	307	3867	12.6	71t	23
Opponents	328	4259	13.0	78	27
INTERCEPTIONS	No	Yds	Avg	Lg	TD
A. Dyson	3	36	12.0	36	0
Rolle	3	3	1.0	3	0

320	7233	13.0	70	21
No	Yds	Avg	Lg	TD
3	36	12.0	36	0
3	3	1.0	3	0
2	21	10.5	21	0
2	13	6.5	13	0
1	5	5.0	5	0
1	0	0.0	0	0
1	0	0.0	0	0
13	78	6.0	36	0
17	163	9.6	45t	2
	No 3 3 2 2 1 1 1 1	No Yds 3 36 3 3 2 21 2 13 1 5 1 0 1 0 13 78	No         Yds         Avg           3         36         12.0           3         3         1.0           2         21         10.5           2         13         6.5           1         5         5.0           1         0         0.0           1         0         0.0           13         78         6.0	No         Yds         Avg         Lg           3         36         12.0         36           3         3         1.0         3           2         21         10.5         21           2         13         6.5         13           1         5         5.0         5           1         0         0.0         0           1         0         0.0         0           13         78         6.0         36

PUNTING	No	Yds	Avg	Net	ТВ	In	Lg	В
Hentrich	85	3567	42.0	37.0	8	28	70	0
Titans	85	3567	42.0	37.0	8	28	70	0
Opponents	82	3388	41.3	35.7	9	25	58	1

<b>PUNT RETURNS</b>	No	FC	Yds	Avg	Lg	TD
Mason	20	19	128	6.4	20	0
J.Walker	14	4	125	8.9	36	0
McCareins	2	0	29	14.5	18	0
Titans	36	23	282	7.8	36	0
Opponents	36	20	264	7.3	31	0
KICKOFF RETUR	NS	No	Yds	Avg	Lg	TD
Mason		34	748	22.0	101t	1
Rorlin		12	252	10 E	22	0

NICKOFF RETURNS	NO	ras	Avg	Lg	עו
Mason	34	748	22.0	101t	1
Berlin	13	253	19.5	32	0
Coleman	11	251	22.8	34	0
McCareins	4	70	17.5	21	0
J. Walker	3	33	11.0	19	0
Green	2	20	10.0	12	0
Bennett	1	11	11.0	11	0
Kinney	1	13	13.0	13	0
Long	1	10	10.0	10	0
Rolle	1	3	3.0	3	0
Titans	71	1413	19.9	101t	1
Opponents	57	1418	24.9	81	0

FIELD GOALS	1-19	20-29	30-39	40-49	50+
Nedney	0/0	6/6	5/5	8/15	1/2
Titans	0/0	6/6	5/5	8/15	1/2
Opponents	0/0	4/4	15/17	2/7	1/1

Nedney: (51G) (47N, 22G,43G) (46N) (44G, 45G, 47N,49G) (38G, 4G, 30G, 46G) (48N) (51N, 46G) (48N, 27G) (41G, 37G) (49G) (29G) (37G) (44N, 24G) (22G, 21G) (31G) () **Opponents:** (37G) (35G,37N,39G) (26G,25G) () (40B, 23G) (48N,42G, 27G) (38G) (31G,33G30G) () (39G),47N37G) () () (33G,54G) (40N,35G,33N,42N) (30G,44G) (30G,33G, 34G)

#### SACKS

Kearse 10.0, Evans 5.5, Fisk 2.5, Carter 2.0, Rolle 2.0, Smith 2.0, Favors 1.5, Morris 1.5, Bulluck 1..0, Chamberlin 1.0, Ford 1.0, Godfrey 1.0, Robinson 1.0

Titans 32.0, Opponents 43.0

TACKLES (Solo-Assists-Total)
Godfrey (79-32-111), Robinson (58-43-101) Phenix (63-24-87), Evans (53-24-77), Fisk (38-30-68), Kearse (39-25-64), Bulluck (35-29-64), Carter (39-22-61), Favors (34-27-61), A. Dyson (52-6-58), Rolle (52-4-56), Morris (34-12-46), Ford (24-20-44), Jenkins (12-3-15), Porter (26-5-31), Bishop (22-5-27), Mitchell (22-3-25), Salave'a (6-12-18), J. Walker (8-9-17), Smith (8-8-16). Chamberlin (12-3-15), Booker (6-2-8), Myers (2-2-4), Thomas (2-1-3), Green (1-0-1)

Team Totals: 751-352-1103

PASSING	Att	Cmp	Pct	Yards	Yds/Att	TD	Int	Lg	Sk/Yds	Rating
McNair	431	264	61.3	3350	7.77	21	12	71t	37/251	90.2
O'Donnell	76	42	55.3	496	6.53	2	2	35t	6/58	73.1
Volek	3	0	0.0	0	0.00	0	0	0	0/0	39.6
Green	2	0	0.0	0	0.00	0	2	0	0/0	0.0
Hentrich	2	0	0.0	0	0.00	0	1	0	0/0	0
Wycheck	1	1	100.0	21	21.00	0	0	21	0/0	118.8
Titans	515	307	59.6	3867	7.51	23	17	71t	43/309	84.2
Opponents	559	328	58.7	4259	7.62	27	13	78	32/175	89.1

## **USUAL STARTING LINEUP**

#### **OFFENSE**

WR

Erron Kinney (88) TE/FB Brad Hopkins (72) Zach Piller (69)
Bruce Matthews (74) LG С RG Benji Olson (75) RT Fred Miller (71) TE Frank Wycheck (89) WR Kevin Dyson (87) Steve McNair (9) RB Eddie George (27)

Derrick Mason (85)

#### DEFENSE

Kevin Carter (93) Josh Evans (91) Jason Fisk (97) IT RT RE Jevon Kearse (90) LLB Greg Favors (51) Randall Godfrey (56) Eddie Robinson (55) MLB RLB Andre Dyson (22) LCB RCB Samari Rolle (21) SS Aric Morris (28) FS Perry Phenix (35)

#### SPECIALISTS

Joe Nedney (6) Craig Hentrich (15)

#### Pro Bowl All-Pro

GM: Floyd Reese; Head Coach: Jeff Fisher Asst. Coaches: Mike Heimerdinger (off. coord.), Jim Schwartz (def. coord.), George Henshaw (asst. head coach/off.), Gunther Cunningham (asst. head coach defense/LB), Chuck Cecil (def. asst.), Craig Johnson (off. asst.), Alan Lowry (ST), Mike Munchak (OL), Sherman Smith (RB), Steve Walters (WR), Jim Washburn (DL), Steve Watterson (strength & rehab.), Everett Withers (DB)

#### AMERICAN FOOTBALL CONFERENCE STANDINGS

AFC EAST	W	L	Т	Pct
New England	11	5	0	.688
* Miami	11	5	0	.688
* N.Y. Jets	10	6	0	.625
Indianapolis	6	10	0	.375
Buffalo	3	13	0	.188
AFC CENTRAL	W	L	Т	Pct
Pittsburgh	13	3	0	.812
* Baltimore	10	6	0	.625
Cleveland	7	9	0	.438
Tennessee	7	9	0	.438
Jacksonville	6	10	0	.375
Cincinnati	6	10	0	.375
AFC WEST	W	L	Т	Pct
Oakland	10	6	0	.625
Seattle	9	7	0	.562
Denver	8	8	0	.500
Kansas City	6	10	0	.375
San Diego	5	11	0	.312

#### NATIONAL FOOTBALL CONFERENCE STANDINGS

NFC EAST	W	L	Т	Pct
Philadelphia	11	5	0	.688
Washington	8	8	0	.500
N.Y. Giants	7	9	0	.438
Arizona	7	9	0	.438
Dallas	5	11	0	.312
NFC CENTRAL	W	L	Т	Pct
Chicago	13	3	0	.812
* Green Bay	12	4	0	.750
* Tampa Bay	9	7	0	.562
Minnesota	5	11	0	.312
Detroit	2	14	0	.125
NFC WEST	W	L	Т	Pct
St. Louis	14	2	0	.875
<ul> <li>* San Francisco</li> </ul>	12	4	0	.750
New Orleans	7	9	0	.438
Atlanta	7	9	0	.438
Carolina	1	15	0	.062

\* Wild Card for Playoffs



**BY PERIODS** 

Fisk

Opponents



# 2000 SEASON (13-3 REGULAR SEASON, O-1 PLAYOFFS) · IST PLACE AFC CENTRAL

DATE	OPPONENT	SCORE	W/L	ATT
Sep. 3	at Buffalo	13-16	L	77,492
Sep. 10	KANSAS CITY	17-14*	W	68,203
Sep. 17	BYE			
Sep. 24	at Pittsburgh	23-20	W	51,769
Oct. 1	NY GIANTS	28-14	W	68,341
Oct. 8	at Cincinnati	23-14	W	63,406
Oct. 16	JACKSONVILLE	27-13	W	68,498
Oct. 22	at Baltimore	14-6	W	69,200
Oct. 30	at Washington	27-21	W	83,472
Nov. 5	PITTSBURGH	9-7	W	68,498
Nov. 12	BALTIMORE	23-24	L	68,490
Nov. 19	CLEVELAND	24-10	W	68,498
Nov. 26	at Jacksonville	13-16	L	65,454
Dec. 3	at Philadelphia	15-13	W	65,639
Dec. 10	CINCINNATI	35-3	W	68,498
Dec. 17	at Cleveland	24-0	W	72,318
Dec. 25	DALLAS	31-0	W	68,498
Jan. 7	BALTIMORE	10-24	L	68,527
* Overtime				

	TITANS	OPP
Total First Downs	299	215
Rushing	107	62
Passing	167	134
Penalty	25	19
3rd Down: Made/Att	97/228	68/221
3rd Down Pct.	42.5	30.8
4th Down: Made/Att	4/11	1/12
4th Down Pct.	36.4	8.3
Possession Avg.	33:48	26:12
Total Net Yards	5350	3814
Avg. Per Game	334.4	238.4
Total Plays	1036	908
Avg. Per Play	5.2	4.2
Net Yards Rushing	2085	1390
Avg. Per Game	130.3	86.9
Total Rushes	546	387
Net Yards Passing	3265	2424
Avg. Per Game	204.1	151.5
Sacked/Yards Lost	28/165	55/337
Gross Yards	3430	2761
Att./Comp.	462/286	466/242
Completion Pct.	61.9	51.9
Had Intercepted	16	17
Punts/Average	76/40.8	105/42.7
Net Punting Avg.	76/36.3	105/35.0
Penalties/Yards	107/870	97/778
Fumbles/Ball Lost	24/14	39/13
Touchdowns	38	20
Rushing	14	7
Passing	18	10
Returns	6	3

Opponents		36	50	3	0 /	5	U	191
SCORING	TD	RU	PA	RT	PAT	FG	s	TP
Del Greco	0	0	0	0	37/38	27/33	0	118
George	16	14	2	0			0	96
Mason	6	0	5	1			0	36
Wycheck	4	0	4	0			0	24
Neal	2	0	2	0			0	12
Thigpen	2	0	2	0			0	12
Bulluck	1	0	0	1			0	6
K.Dyson	1	0	1	0			0	6
Ford	1	0	0	1			0	6
Godfrey	1	0	0	1			0	6
Kinney	1	0	1	0			0	6
Phenix	1	0	0	1			0	6
Rolle	1	0	0	1			0	6
Thomas	1	0	1	0			0	6
Hentrich	0	0	0	0	0/0	0/1	0	0
Titans	38	14	18	6	37/38	27/34	0	346
Opponents	20	7	10	3	20/20	17/22	0	191

#### 2-Pt Conversions: Titans 0-0, Opponents 0-0

396

462

466

64

65

111

75

92

3 346

RUSHING	No	Yds	Avg	Lg	TD
George	403	1509	3.7	35t	14
McNair	71	404	5.7	25	0
Thomas	61	175	2.9	20	0
Mason	1	1	1.0	1	0
Neal	1	-2	-2.0	-2	0
O'Donnell	9	-2	2	4	0
Titans	546	2085	3.8	35t	14
Opponents	387	1390	3.6	80t	7

248

286

242

36

62 6

56.3

100.0

61.9

51.9

RECEIVING	No	Yds	Avg	Lg	TD
Wycheck	70	636	9.1	26	4
Mason	63	895	14.2	34	5
George	50	453	9.1	24	2
Sanders	33	536	16.2	54	0
Kinney	19	197	10.4	19	1
Thigpen	15	289	19.3	56t	2
Pickens	10	242	24.2	67	0
Neal	9	31	3.4	8	2
Thomas	8	35	4.4	9t	1
Dyson	6	104	17.3	30t	1
Roan	3	12	4.0	6	0
Titans	286	3430	12.0	67	18
Opponents	242	2761	11.4	48	10
INTERCEPTIONS	No	Yds	Avg	Lg	TD
Rolle	7	140	20.0	81t	1
Sidney	3	19	6.3	19	0
Godfrey	2	25	12.5	24t	1
D. Walker	2	4	2.0	4	0
Phenix	1	87	87.0	87t	1
Bulluck	1	8	8.0	8t	1
Booker	1	2	2.0	2	0
Titeran	47	005	400	071	

-  -  -  -  -  -  -  -  -  -  -  -  -  -								_
PUNTING	No	Yds	Avg	Net	ТВ	In	Lg	В
Hentrich	76	3101	40.8	36.3	9	33	67	0
Titans	76	3101	40.8	36.3	9	33	67	0
Opponents	105	4484	42.7	35.0	7	30	64	0

285

16.8

87t

No	FC	Yds	Avg	Lg	TD
51	17	662	13.0	69t	1
1	1	9	9.0	9	0
1	0	0	0.0	0	0
53	18	671	12.7	69t	1
28	21	160	5.7	20	0
NS	No	Yds	Avg	Lg	TD
	42	1132	27.0	66	0
	2	54	27.0	27	0
	1	10	10.0	10	0
	1	15	15.0	15	0
	1	16	16.0	16	0
	47	1227	26.1	66	0
	76	1587	20.9	38	0
	1-19	20-29	30-39	40-49	50+
	0/0	13/15	7/8	6/9	1/1
	0/0	0/0	0/0	0/0	0/1
	51 1 1 <b>53</b>	51 17 1 1 1 1 0 53 18 28 21 NS No 42 2 1 1 1 1 47 76	51 17 662 1 1 9 1 0 0 53 18 671 28 21 160 NS No Yds 42 1132 2 54 1 10 1 15 1 16 47 1227 76 1587	51 17 662 13.0 1 1 9 9.0 1 0 0 0.0 53 18 671 12.7 28 21 160 5.7 NS No Yds Avg 42 1132 27.0 2 54 27.0 1 10 10.0 1 15 15.0 1 16 16.0 47 1227 26.1 76 1587 20.9 1-19 20-29 30-39 0/0 13/15 7/8	51 17 662 13.0 69t 1 1 9 9.0 9 1 0 0 0.0 0.0 53 18 671 12.7 69t 28 21 160 5.7 20  NS No Yds Avg Lg 42 1132 27.0 66 2 54 27.0 27 1 10 10.0 10 1 15 15.0 15 1 16 16.0 16 47 1227 26.1 66 76 1587 20.9 38  1-19 20-29 30-39 40-49 0/0 13/15 7/8 6/9

Opponents	0/0	5/5	6/8	6/7	0/2
<b>Del Greco:</b> (38G, 27G) 33N, 34G) (26G, 44N, 2 (23G, 43N) (22G) (30G,	8G) () (4	6G, 21G)	(21G, 2	4Ń, 31G	, 29G)

13/15

() (33G) (21G) Opponents: (51N, 42G, 41G, 33G) (36N) (32G, 32G, 50N) () (35B, 46N) (23G, 45G) (21G, 38G) () () (45G) (38G) (27G, 20G, 38G) (23G, 40G) (45G) () ()

Titans

SACKS
Kearse 11.5, Holmes 8.0, Favors 5.5, Robinson 4.0, Salave'a 4.0, Thornton 4.0, Embray 3.5, Godfrey 3.0, Bishop 2.5, Smith 2.5, Fisk 2.0, Ford 2.0, Rolle 1.5, Killens 1.0 Titans 55.0, Opponents 28.0

TACKLES (Solo-Assists-Total)
Godfrey (97-72-169), Bishop (76-29-105), Robertson (62-30-92), Robinson (59-32-91), Kearse (53-31-84), Fisk (41-35-76), Holmes (44-29-73), Favors (37-24-61), Thornton (27-28-55), Ford (28-19-47), Salave'a (22-21-43), Walker (40-3-43), Rolle (27-15-42), Phenix (20-5-25), Sidney (15-6-21), Bulluck (13-8-21), Booker (11-9-20), Embray (7-9-16), Myers (8-3-11), McCullough (6-2-8), Smith (4-2-6), Chamberlin (0-2-2), Killens (2-0-2), Morris (0-1-1) Team Totals: 693-416-1109

#### **USUAL STARTING LINEUP**

#### OFFENSE Derrick Mason (85) WR **Brad Hopkins (72)**

Bruce Matthews (74) Kevin Long (60) Benji Olson (75) RG RT Fred Miller (71) ΤE Frank Wycheck (89) WR Chris Sanders (81) Steve McNair (9) QB RB Eddie George (27) Lorenzo Neal (41)

#### DEFENSE

LT

Jevon Kearse (90) LE IT John Thornton (78) Jason Fisk (97) RT RE Kenny Holmes (99) LLB Greg Favors (51) Randall Godfrey (56) Eddie Robinson (55) MLB RLB Denard Walker (25) Samari Rolle (21) SS Blaine Bishop (23) Marcus Robertson (31) FS

#### **SPECIALISTS**

Al Del Greco (3) Craig Hentrich (15)

#### Pro Bowl All-Pro

GM: Floyd Reese; Head Coach: Jeff Fisher Asst. Coaches: Mike Heimerdinger (off. coord.), Gregg Williams (def. coord.), George Henshaw (asst. head coach/ off.), Jerry Gray (DB), Craig Johnson (off. asst.), Alan Lowry (ST), Mike Munchak (OL), Jim Schwartz (LB), Sherman Smith (RB), Ronnie Vinklarek (def. asst.), Steve Walters (WR), Jim Washburn (DL), Steve Watterson (strength & rehab.)

# AMERICAN FOOTBALL CONFERENCE STANDINGS

ALC ENGI	44			FUL
Miami	11	5	0	.688
<ul> <li>* Indianapolis</li> </ul>	10	6	0	.625
N.Y. Jets	9	7	0	.563
Buffalo	8	8	0	.500
New England	5	11	0	.313
AFC CENTRAL	W	L	Т	Pct
Tennessee	13	3	0	.813
* Baltimore	12	4	0	.750
Pittsburgh	9	7	0	.563
Jacksonville	7	9	0	.438
Cincinnati	4	12	0	.250
Cleveland	3	13	0	.188
AFC WEST	W	L	Т	Pct
Oakland	12	4	0	.750
* Denver	11	5	0	.688
Kansas City	7	9	0	.438
Seattle	6	10	0	.375
San Diego	1	15	0	.063

# NATIONAL FOOTBALL CONFERENCE STANDINGS

NFC EAST	W	L	Т	Pct
N.Y. Giants	12	4	0	.750
* Philadelphia	11	5	0	.688
Washington	8	8	0	.500
Dallas	5	11	0	.313
Arizona	3	13	0	.188
NFC CENTRAL	W	L	Т	Pct
Minnesota	11	5	0	.688
<ul> <li>* Tampa Bay</li> </ul>	10	6	0	.625
Green Bay	9	7	0	.563
Detroit	9	7	0	.563
Chicago	5	11	0	.313
NFC WEST	W	L	Т	Pct
New Orleans	10	6	0	.625
* St. Louis	10	6	0	.625
Carolina	7	9	0	.438
San Francisco	6	10	0	.375
Atlanta	4	12	0	.250

\* Wild Card for Playoffs



**PASSING** 

O'Donnell

Wycheck Titans

Opponents

McNair

**BY PERIODS** 

Titans



13

3

16

17

Rating

83.2

74.3

158.3

83.2

62.0

Sk/Yds

24/141

28/165

55/337

3/23

56t

67

67

48

15

2

18

10

Yds/Att

7.19

8.28

7 42

5.92

2847

530

3430

2761

# 1999 SEASON (13-3 REGULAR SEASON, 3-1 PLAYOFFS) · 2ND PLACE AFC CENTRAL

DATE	OPPONENT	SCORE	W/L	ATT
Sep. 12	CINCINNATI	36-35	W	65,272
Sep. 19	CLEVELAND	26-9	W	65,904
Sep. 26	at Jacksonville	20-19	W	61,502
Oct. 3	at San Francisco	22-24	L	67,447
Oct. 10	BALTIMORE	14-11	W	65,486
Oct. 17	at New Orleans	24-21	W	51,875
Oct. 24	BYE			
Oct. 31	ST. LOUIS	24-21	W	66,415
Nov. 7	at Miami	0-17	L	74,109
Nov. 14	at Cincinnati	24-14	W	46,017
Nov. 21	PITTSBURGH	16-10	W	66,619
Nov. 28	at Cleveland	33-21	W	72,008
Dec. 5	at Baltimore	14-41	L	67,854
Dec. 9	OAKLAND	21-14	W	66,357
Dec. 19	ATLANTA	30-17	W	66,196
Dec. 26	JACKSONVILLE	41-14	W	66,641
Jan. 2	at Pittsburgh	47-36	W	48,025
Jan. 8	BUFFALO	22-16	W	66,782
Jan. 16	at Indianapolis	19-16	W	57,097
Jan. 23	at Jacksonville	33-14	W	75,206
Jan. 30	ST. LOUIS	16-23	L	72,625
* Overtime				

	TITANS	OPP
Total First Downs	294	300
Rushing	109	81
Passing	167	193
Penalty	18	26
3rd Down: Made/Att	83/217	70/200
3rd Down Pct.	38.2	35.0
4th Down: Made/Att	7/12	4/14
4th Down Pct.	58.3	28.6
Possession Avg.	31:30	28:30
Total Net Yards	5296	5245
Avg. Per Game	331.0	327.8
Total Plays	1011	994
Avg. Per Play	5.2	5.3
Net Yards Rushing	1811	1550
Avg. Per Game	113.2	96.9
Total Rushes	459	383
Net Yards Passing	3485	3695
Avg. Per Game	217.8	230.9
Sacked/Yards Lost	25/137	54/305
Gross Yards	3622	4000
Att./Comp.	527/304	557/312
Completion Pct.	57.7	56.0
Had Intercepted	13	16
Punts/Average	90/42.5	80/42.9
Net Punting Avg.	90/38.1	80/37.2
Penalties/Yards	114/1069	128/1010
Fumbles/Ball Lost	17/9	39/24
Touchdowns	46	39
Rushing	19	8
Passing	23	26
Returns	4	5

BY PERIODS		1	2			4 O	Т	PTS
Titans		113	97		5 9	7	0	392
Opponents		44	93	10	3 8	4	0	324
SCORING	TD	RU	PA	RT	PAT	FG	S	TP
Del Greco	0	0	0	0	43/43	21/25	0	106
E. George	13	9	4	0			0	78
McNair	8	8	0	0			0	48
Dyson	4	0	4	0			0	24
Thigpen	4	0	4	0			0	24
Neal	3	1	2	0			0	18
Roan	3	0	3	0			0	18
Byrd	2	0	2	0			0	12
Wycheck	2	0	2	0			0	12
Harris	1	0	1	0			0	8
Kearse	1	0	0	1			0	6
Mason	1	0	0	1			0	6
Mitchell	1	0	0	1			0	6
Sanders	1	0	1	0			0	6
Thomas	1	1	0	0			Ō	6
Walker	1	0	Ö	1			0	6
Thornton	0	0	0	Ö			1	2
Titans	46	19	23	4	43/43	21/25	4	392
Opponents	39	8	26	5	33/33	15/22	2	324

#### 2-Pt Conversions: Harris, Titans 1-3, Opponents 4-6

9
8
1
0
0

PASSING	Att	Cmp	Pct	Yards	Yds/Att	TD	Int	Lg	Sk/Yds	Rating
McNair	331	187	56.5	2179	6.58	12	8	65t	16/74	78.6
O'Donnell	195	116	59.5	1382	7.09	10	5	54t	9/63	87.6
Wycheck	1	1	100.0	61	61.00	1	0	61t	0/0	158.3
Titans	527	304	57.7	3622	6.87	23	13	65t	25/137	83.1
Onnonents	557	312	56.0	4000	7 18	26	16	78t	54/305	823

Neal	2	1	0.5	1t	1
O'Donnell	19	1	0.1	4	0
Titans	459	1811	3.9	40	19
Opponents	383	1550	4.0	72	8
RECEIVING	No	Yds	Avg	Lg	TD
Wycheck	69	641	9.3	35	2
Dyson	54	658	12.2	47t	4
E. George	47	458	9.7	54t	4
Thigpen	38	648	17.1	35	4
Harris	26	297	11.4	62t	1
Sanders	20	336	16.8	48t	1
Byrd	14	261	18.6	65t	2
Roan	9	93	10.3	24t	3
Thomas	9	72	8.0	26	0
Mason	8	89	11.1	31	0
Neal	7	27	3.9	8	2
Kent	3	42	14.0	25	0
Titans	304	3622	11.9	65t	23
Opponents	312	4000	12.8	78t	26
INTERCEPTIONS	No	Yds	Avg	Lg	TD
Rolle	4	65	16.3	30	0
Sidney	3	12	4.0	7	0

INTERCEPTIONS	No	Yds	Avg	Lg	TD
Rolle	4	65	16.3	30	0
Sidney	3	12	4.0	7	0
Holmes	2	17	8.5	19	0
Dorsett	1	43	43.0	43	0
Mitchell	1	42	42.0	42t	1
Bowden	1	29	29.0	29	0
Walker	1	27	27.0	27	0
Fisk	1	17	17.0	17	0
Robertson	1	3	3.0	3	0
Jackson	1	2	2.0	2	0
Titans	16	257	16.1	43	1
Opponents	13	227	17.5	47t	2

PUNTING	No	Yds	Avg	Net	TB	ln	Lg	_B_
Hentrich	90	3824	42.5	38.1	3	35	78	0
Titans	90	3824	42.5	38.1	3	35	78	0
Opponents	80	3435	42.9	37.2	5	25	72	2

PUNT RETURNS	No	FC	Yds	Avg	Lg	TD
Mason	26	15	225	8.7	65t	1
Preston TM	8	2	59	7.4	12	0
Byrd	2	0	8	4.0	8	0
S. George	1	0	18	18.0	18	0
Rolle	1	0	23	23.0	23	0
Sidney	1	0	4	4.0	4	0
Thigpen	1	0	21	21.0	21	0
Titans	40	17	358	9.0	65t	1
Opponents	45	22	335	7.4	32	0

KICKOFF RETURNS	No	Yds	Avg	Lg	TD
Mason	41	805	19.6	41	0
Preston TM	5	119	23.8	29	0
S. George	4	63	15.8	22	0
Byrd	2	16	8.0	9	0
Kent	2	24	12.0	13	0
Neal	2	15	7.5	14	0
Titans	56	1042	18.6	41	0
Opponents	76	1596	21.0	99t	2

FIELD GOALS	1-19	20-29	30-39	40-49	50+
Del Greco	1/1	8/8	7/9	4/6	1/1
Titans	1/1	8/8	7/9	4/6	1/1
Opponents	0/0	4/4	4/7	6/9	1/2

**Del Greco:** (50G, 33G) (35G,44N) (44G, 48G) (21G, 22G,28G) () (42N,19G) (27G) (33N) (26G) () (27G,31G, 37N) (39G,33G) () (38G,27G,43N) (30G,20G) (42G)

Opponents: (33G,38G) (41G) (42G) (39G) (44G,46G,50G) (24G,42G) (54N,38N) (43N,46G) (32N) (44N,24G) () (21G,27G) (32N,45N) (32G) () ()

#### SACK

Kearse 14.5, Robinson 6.0, Ford 5.5, Thornton 4.5, Fisk 4.0, Holmes 4.0, Bowden 3.5, Evans 3.5. Rolle 3.0, Bishop 2.5, Jones 1.0, Frederick 0.5, Jackson 0.5, Robertson 0.5, Wortham

0.5 Titans 54.0, Opponents 25.0

# TACKLES (Solo-Assists-Total)

Bishop (80-33-113), Robinson (84-49-113), Robertson (64-28-92), Kearse (59-26-85), Bowden (54-27-81), Wortham (50-31-81), Fisk (41-39-80), Rolle (57-13-70), Walker (47-9-56), Evans (26-28-54), Ford (26-15-41), Phenix (32-7-39), Sidney (34-5-39), Holmes (20-18-38), Thornton (23-10-33), Killens (13-12-25), Jackson (18-4-22), Colman (12-9-21), Jones (12-7-19), Dorsett (10-1-11), Frederick (2-8-10), Salave'a (4-6-10), Mitchell (6-1-7), McCullough (3-0-3)
Team Totals: 760-383-1143

USUAL STARTING LINEUP

#### **OFFENSE**

WR Kevin Dyson (87) LT Brad Hopkins (72) Bruce Matthews (74) C RG Kevin Long (60) Benji Olson (75) RT Jon Runyan (69) ΤE Frank Wycheck (89) WR Yancey Thigpen (82) Steve McNair (9) QB Eddie George (27) FΒ Lorenzo Neal (41)

#### DEFENSE

Jevon Kearse (90) <u>LE</u> Josh Evans (91) Jason Fisk (97) IT RT RE Kenny Holmes (99) LLB Eddie Robinson (55) MLB Barron Wortham (52) Joe Bowden (58) RLB Denard Walker (25) RCB Samari Rolle (21) Blaine Bishop (23) Marcus Robertson (31) SS FS

#### **SPECIALISTS**

K Al Del Greco (3) P Craig Hentrich (15)

#### Pro Bowl All-Pro

GM: Floyd Reese; Head Coach: Jeff Fisher Asst. Coaches: George Henshaw (asst. head coach/ run game), Les Steckel (off. coord.), Gregg Williams (def. coord.), Bart Andrus (QB), O'Neill Gilbert (LB), Jerry Gray (DB), Alan Lowry (ST), Mike Munchak (OL), Jim Schwartz (def. asst.), Sherman Smith (RB), Steve Walters (WR), Jim Washburn (DL), Steve Watterson (strength & rehab.)

# AMERICAN FOOTBALL CONFERENCE STANDINGS

AFC EAST	W	L	Т	Pct
Indianapolis	13	3	0	.813
* Buffalo	11	5	0	.688
* Miami	9	7	0	.563
N.Y. Jets	8	8	0	.500
New England	8	8	0	.500
AFC CENTRAL	W	L	Т	Pct
Jacksonville	14	2	0	.875
* Tennessee	13	3	0	.813
Baltimore	8	8	0	.500
Pittsburgh	6	10	0	.375
Cincinnati	4	12	0	.250
Cleveland	2	14	0	.125
AFC WEST	W	L	Т	Pct
Seattle	9	7	0	.563
Kansas City	9	7	0	.563
Oakland	8	8	0	.500
San Diego	8	8	0	.500
Denver	6	10	0	.375

# NATIONAL FOOTBALL CONFERENCE STANDINGS

NFC EAST	VV	L	- 1	PCt
Washington	10	6	0	.625
* Dallas	8	8	0	.500
N.Y. Giants	7	9	0	.438
Arizona	6	10	0	.375
Philadelphia	5	11	0	.313
NFC CENTRAL	W	L	Т	Pct
Tampa Bay	11	5	0	.688
<ul> <li>Minnesota</li> </ul>	10	6	0	.625
* Detroit	8	8	0	.500
Green Bay	8	8	0	.500
Chicago	6	10	0	.375
NFC WEST	W	L	Т	Pct
St. Louis	13	3	0	.813
Carolina	8	8	0	.500
Atlanta	5	11	0	.313
San Francisco	4	12	0	.250
New Orleans	3	13	0	188





# TITANS VS. THE NFL

All-time regular season and playoff records versus 31 current NFL opponents

	FIRST	REGI	JLAR SEA	ASON	PO	STSEAS	ON		COMBINE	D		
OPPONENT	MEETING	HOME	AWAY	TOTAL	HOME	AWAY	TOTAL	HOME	AWAY	TOTAL	STREAK	LAST TIME
Arizona Cardinals	1970	2-5-0	2-3-0	4-8-0	0-0	0-0	0-0	2-5-0	2-3-0	4-8-0	L3	9/12/21 at Ten, L 13-38
Atlanta Falcons	1972	6-2-0	3-5-0	9-7-0	0-0	0-0	0-0	6-2-0	3-5-0	9-7-0	W2	10/29/23 at Ten, W 28-23
Baltimore Ravens	1996	6-6-0^	5-5-0	11-11-0	0-3	2-0	2-3	6-9-0	7-5-0	13-14-0	L2	10/15/23 at Ten, L 16-24
Buffalo Bills	1960	15-8-0	14-11-0	29-19-0	1-0	0-2	1-2	16-8-0	14-13-0	30-21-0	L2	10/20/24 at Buf, L 10-34
Carolina Panthers	1996	2-2-0	2-1-0	4-3-0	0-0	0-0	0-0	2-2-0	2-1-0	4-3-0	W1	11/26/23 at Ten, W 17-10
Chicago Bears	1973	3-4-0	4-3-0	7-7-0	0-0	0-0	0-0	3-4-0	4-3-0	7-7-0	L1	9/8/24 at Chi, L 17-24
Cincinnati Bengals	1968	24-14-1	17-21-0	41-35-1	0-1	0-1	0-2	24-15-1	17-22-0	41-37-1	W1	10/1/23 at Ten, W 27-3
Cleveland Browns	1970	14-20-0	17-17-0	31-37-0	0-0	1-0	1-0	14-20-0	18-17-0	32-37-0	L2	9/24/23 at Cle, L 3-27
Dallas Cowboys	1970	2-6-0	5-3-0	7-9-0	0-0	0-0	0-0	2-6-0	5-3-0	7-9-0	L1	12/29/22 at Ten, L 13-27
Denver Broncos	1960	16-6-0	8-10-1	24-16-1	1-0	0-2	1-2	17-6-0	8-12-1	25-18-1	W2	11/13/22 at Ten, W 17-10
Detroit Lions	1971	6-2-0	4-2-0	10-4-0	0-0	0-0	0-0	6-2-0	4-2-0	10-4-0	L1	10/27/24 at Det, L 14-52
Green Bay Packers	1972	3-4-0	5-3-0	8-7-0	0-0	0-0	0-0	3-4-0	5-3-0	8-7-0	L1	9/22/24 at Ten, L 14-30
Houston Texans	2002	12-10-0	11-11-0	23-21-0	0-0	0-0	0-0	12-10-0	11-11-0	23-21-0	L3	12/31/23 at Hou, L 3-26
Indianapolis Colts	1970	10-18-0	11-20-0	21-38-0	0-0	1-0	1-0	10-18-0	12-20-0	22-38-0	L3	10/13/24 at Ten, L 17-20
Jacksonville Jaguars	1995	19-10-0	15-14-0	34-24-0	0-0	1-0	1-0	19-10-0	16-14-0	35-24-0	W1	1/7/24 at Ten, W 28-20
Kansas City Chiefs	1960	14-10-0	10-18-0	24-28-0	0-2	1-1	1-3	14-12-0	11-19-0	25-31-0	L1	11/6/22 at KC, L 17-20 (OT)
Las Vegas Raiders	1960	15-14-0	7-12-0	22-26-0	0-0	0-4	0-4	15-14-0	7-16-0	22-30-0	W2	9/25/22 at Ten, W 24-22
Los Angeles Chargers	1960	13-9-0	3-20-1^	16-29-1	1-0	2-1	3-1	14-9-0	5-21-1	19-30-1	L1	11/10/24 at LAC, L 17-27
Los Angeles Rams	1973	3-4-0	3-3-0	6-7-0	0-0	0-0	0-1*	3-4-0	3-3-0	6-8-0*	W1	11/7/21 at LAR, W 28-16
Miami Dolphins	1966	9-8-0	10-13-0	19-21-0	0-0	1-0	1-0	9-8-0	11-13-0	20-21-0	W3	9/30/24 at Mia, W 31-12
Minnesota Vikings	1974	3-3-0	2-7-0	5-10-0	0-0	0-0	0-0	3-3-0	2-7-0	5-10-0	L1	11/17/24 at Ten, L 13-23
New England Patriots	1960	12-7-0	5-17-1	17-24-1	0-0	2-2	2-2	12-7-0	7-19-1	19-26-1	W1	11/3/24 at Ten, W 20-17 (OT)
New Orleans Saints	1971	3-4-1	6-3-0	9-7-1	0-0	0-0	0-0	3-4-1	6-3-0	9-7-1	L1	9/10/23 at NO, L 15-16
New York Giants	1973	3-4-0	3-3-0	6-7-0	0-0	0-0	0-0	3-4-0	3-3-0	6-7-0	L1	9/11/22 at Ten, L 20-21
New York Jets	1960	18-8-0	6-14-1	24-21-1	1-0	0-0	1-0	19-8-0	6-13-1	25-21-1	L2	9/15/24 at Ten, L 17-24
Philadelphia Eagles	1972	3-3-0	2-5-0	5-8-0	0-0	0-0	0-0	3-3-0	2-5-0	5-8-0	L1	12/4/22 at Phi, L 10-35
Pittsburgh Steelers	1970	19-19-0	12-27-0	31-46-0	1-1	0-2	1-3	20-20-0	12-29-0	32-49-0	L5	11/2/23 at Pit, L 16-20
San Francisco 49ers	1970	3-5-0	3-4-0	6-9-0	0-0	0-0	0-0	3-5-0	3-4-0	6-9-0	W1	12/23/21 at Ten, W 20-17
Seattle Seahawks	1977	4-4-0	3-7-0	7-11-0	1-0	0-0	1-0	5-4-0	3-7-0	8-11-0	L1	12/24/23 at Ten, L 17-20
Tampa Bay Buccaneers	1976	8-0-0	2-3-0	10-3-0	0-0	0-0	0-0	8-0-0	2-3-0	10-3-0	L1	11/12/23 at TB, L 6-20
Washington Commanders	1971	4-2-0	4-4-0	8-6-0	0-0	0-0	0-0	4-2-0	4-4-0	8-6-0	W2	10/9/22 at Was, W 21-17

<sup>\*</sup> Series vs. Los Angeles Rams includes Super Bowl XXXIV loss in Atlanta, Ga.

**Notes:** The Cardinals were previously the Phoenix Cardinals (1988-93), St. Louis Cardinals (1960-87) and Chicago Cardinals (1920-59). The Bears were previously the Decatur Staleys (1920) and Chicago Staleys (1921). The Browns did not play from 1996-98 and rejoined league as expansion team in 1999. The Colts were previously the Baltimore Colts (1953-83). The Chiefs were previously the Dallas Texans (1960-62). The Patriots were previously the Boston Patriots (1960-70). The Jets were previously the New York Titans (1960-62). The Raiders were previously the Oakland Raiders (1960-81 and 1995-2019) and the Los Angeles Raiders (1982-94). The Rams were previously the Cleveland Rams (1937-42, 1944-45) and the St. Louis Rams (1995-2015).





<sup>^</sup> Series vs. Los Angeles Chargers includes a 2018 road loss in London, U.K.

<sup>^</sup> Series vs. Baltimore Ravens includes a 2023 home loss in London, U.K.

# TEAM-BY-TEAM RESULTS

#### Oilers/Titans Home Stadium Dates

1960-64: Jeppesen Stadium, Houston 1965-67: Rice Stadium, Houston

1968-96: Astrodome, Houston 1997: Liberty Bowl, Memphis

1998: Vanderbilt Stadium, Nashville

1999-Present: Nissan Stadium, Nashville

### Abbreviations

AFL Champ - AFL Championship game AFL Div - AFL Divisional playoff game WC - first round playoff game (Wild Card)

Div - Divisional playoff game Champ - AFC Championship game

SB - Super Bowl XXXIV



# vs. ARIZONA CARDINALS

# Regular Season: 4-8 (Home 2-5, Away 2-3) • Playoffs: 0-0

Date	Site	W/L	Score
11-1-70	St.L	L	0-44
10-20-74	Hou	L	27-31
10-7-79	Hou	L	17-24
10-27-85	St.L	W	20-10
11-20-88	Hou	W	38-20
12-4-94	Hou	L	12-30
10-26-97	Ariz	W	41-14
10-23-05	Ariz	L	10-20

Date	Site	W/L	Score
11-29-09	Tenn	W	20-17
12-15-13	Tenn	L	34-37 OT
12-10-17	Ariz	L	7-12
9-12-21	Tenn	L	13-38

Points: Titans 239, Cardinals 297 Longest Win Streak: 2 (1985-88) Longest Losing Streak: 3 (Twice, last 2013-21)

At Nissan Stadium: 1-2

At Univ. of Phoenix Stadium: 0-1



# vs. ATLANTA FALCONS

# Regular Season: 9-7 (Home 6-2, Away 3-5) • Playoffs: 0-0

Date	Site	W/L	Score
12-3-72	Atl	L	10-20
11-28-76	Hou	W	20-14
9-3-78	Atl	L	14-20
11-29-81	Hou	L	27-31
9-23-84	Atl	L	10-42
10-25-87	Hou	W	37-33

Site	W/L	Score
Atl	L	27-47
Hou	W	33-17
Atl	W	23-13
Tenn	W	30-17
Atl	W	38-31
Tenn	W	20-13
	Atl Hou Atl Tenn Atl	Atl L Hou W Atl W Tenn W Atl W

Date	Site	W/L	Score
11-20-11	Atl	L	17-23
10-25-15	Tenn	L	7-10
9-29-19	Atl	W	24-10
10-29-23	Tenn	W	28-23

Points: Titans 365, Falcons 364 Longest Win Streak: 5 (1993-2007) Longest Losing Streak: 3 (1978-84) At Nissan Stadium: 3-1

At Georgia Dome: 2-1 At Mercedes-Benz Stadium: 1-0

# vs. BALTIMORE RAVENS

# Regular Season: 11-11 (Home 6-6, Away 5-5) • Playoffs: 2-3 (Home 0-3, Away 2-0)

Date	Site	W/L	Score
9-15-96	Hou	W	29-13
12-22-96	Balt	W	24-21 OT
9-21-97	Tenn	L	10-36
12-14-97	Balt	L	19-21
10-11-98	Balt	W	12-8
12-6-98	Tenn	W	16-14
10-10-99	Tenn	W	14-11
12-5-99	Balt	L	14-41
10-22-00	Balt	W	14-6

Date	Site	W/L	Score
11-12-00	Tenn	L	23-24
1-7-01	Tenn	L	10-24 (Div)
10-7-01	Balt	L	7-26
11-12-01	Tenn	L	10-16
11-24-02	Balt	L	12-13
1-3-04	Balt	W	20-17 (WC)
9-18-05	Tenn	W	25-10
11-12-06	Tenn	L	26-27
10-05-08	Balt	W	13-10

Date	Site	W/L	Score
1-10-09	Tenn	L	10-13 (Div)
9-18-11	Tenn	W	26-13
11-9-14	Balt	L	7-21
11-5-17	Tenn	W	23-20
10-14-18	Tenn	L	0-21
1-11-20	Balt	W	28-12 (Div)
11-22-20	Balt	W	30-24 OT
1-10-21	Tenn	L	13-20 (WC)
10-15-23	Tenn*	L	16-24

Points: Titans 435, Ravens 482 Longest Win Streak: 3 (1998-99) Longest Losing Streak: 5 (2000-02) At Nissan Stadium: 4-7 At M&T Bank Stadium: 6-4 \*At Tottenham Hot Spur Stadium: 0-1 Series Sweeps: Titans (1996, 98); Ravens (1997, 2001)



## vs. BUFFALO BILLS

## Regular Season: 29-19 (Home 15-8, Away 14-11) • Playoffs: 1-2 (Home 1-0, Away 0-2

Date	Site	W/L	Score
10-30-60	Buf	L	24-25
12-11-60	Hou	W	31-23
10-8-61	Hou	L	12-22
10-29-61	Buf	W	28-16
9-9-62	Buf	W	28-23
10-7-62	Hou	W	17-14
9-28-63	Buf	W	31-20
10-20-63	Hou	W	28-14
10-11-64	Hou	L	17-48
11-1-64	Buf	L	10-24
10-31-65	Buf	W	19-17
12-5-65	Hou	L	18-29
9-25-66	Buf	L	20-27
11-20-66	Hou	L	20-42
9-17-67	Buf	W	20-3
10-29-67	Hou	W	10-3

Date	Site	W/L	Score
10-27-68	Buf	W	30-7
12-7-68	Hou	W	35-6
9-21-69	Buf	W	17-3
10-5-69	Hou	W	28-14
12-12-71	Buf	W	20-14
11-10-74	Buf	W	21-9
9-19-76	Buf	W	13-3
10-15-78	Hou	W	17-10
9-25-83	Buf	L	13-30
11-10-85	Buf	L	0-20
12-21-86	Hou	W	16-7
9-20-87	Buf	L	30-34
1-1-89	Buf	L	10-17 (Div)
9-24-89	Hou	L	41-47 OT
11-26-90	Hou	W	27-24
12-27-92	Hou	W	27-3

Date	Site	W/L	Score
1-3-93	Buf	L	38-41 OT (WC)
10-11-93	Buf	L	7-35
9-18-94	Hou	L	7-15
12-24-95	Buf	W	28-17
11-23-97	Tenn	W	31-14
1-8-00	Tenn	W	22-16 (WC)
9-3-00	Buf	L	13-16
12-14-03	Tenn	W	28-26
12-24-06	Buf	W	30-29
11-15-09	Tenn	W	41-17
12-4-11	Buf	W	23-17
10-21-12	Buf	W	35-34
10-11-15	Tenn	L	13-14
10-7-18	Buf	L	12-13
10-6-19	Tenn	L	7-14
10-13-20	Tenn	W	42-16

Date	Site	W/L	Score	
10-18-21	Tenn	W	34-31	
9-19-22	Buf	L	7-41	
10-20-24	Buf	L	10-34	

Points: Titans 1,106, Bills 1,038 Longest Win Streak: 10 (1967-78) Longest Losing Streak: 3 (last 2015-19)

At Nissan Stadium: 5-1 overall (1-0 post)

At Ralph Wilson Stadium: 6-7 over-

all (0-2 postseason) At New Era Field: 0-1 overall

At Highmark Stadium: 0-2 overall Series Sweeps: Titans (1962, 63, 67,

68, 69); Bills (1964, 66)



# vs. CAROLINA PANTHERS

# Regular Season: 4-3 (Home 2-2, Away 2-1) • Playoffs: 0-0

Date	Site	W/L	Score
11-24-96	Hou	L	6-31
10-19-03	Car	W	37-17
11-4-07	Tenn	W	20-7
11-13-11	Car	W	30-3
11-15-15	Tenn	L	10-27

Date	Site	W/L	Score	
11-3-19	Car	L	20-30	
11-26-23	Tenn	W	17-10	

Total Points: Titans 140, Panthers 125 Longest Win Streak: 3 (2003-11)

Longest Losing Streak: 2 (2015-19) At Nissan Stadium: 2-1 At Bank of America Stadium: 2-1







# vs. CHICAGO BEARS

# Regular Season: 7-7 (Home 3-4, Away 4-3) • Playoffs: 0-0

Date	Site	W/L	Score	Date	Site	W/L	Score
10-28-73	Chi	L	14-35	12-7-92	Hou	W	24-7
11-6-77	Hou	W	47-0	10-22-95	Chi	L	32-35
11-16-80	Chi	W	10-6	10-25-98	Tenn	L	20-23
10-12-86	Hou	L	7-20	11-14-04	Tenn	L	17-19 OT
10-15-89	Chi	W	33-28	11-9-08	Chi	W	21-14

Date	Site	W/L	Score
11-4-12	Tenn	L	20-51
11-27-16	Chi	W	27-21
11-8-20	Tenn	W	24-17
9-8-24	Chi	L	17-24

Total Points: Titans 313, Bears 290 Longest Win Streak: 2 (last 1989-92) Longest Losing Streak: 3 (1995-04) At Nissan Stadium: 1-2 At Soldier Field: 4-3

vs. CINCINNATI BENGALS Regular Season: 41-35-1 (Home 24-14-1, Away 17-21) • Playoffs: 0-2 (Home 0-1, Away 0-1)

Date	Site	W/L	Score	Date	Site	W/L	Score	Date	Site	W/L	Score	Date	Site \	W/L	Score
11-3-68	Cin	W	27-17	10-26-80	Hou	W	23-3	10-27-91	Hou	W	35-3	10-16-05	Tenn	L	23-31
11-9-69	Hou	Τ	31-31	10-4-81	Hou	W	17-10	10-11-92	Cin	W	38-24	11-25-07	Cin	L	6-35
10-4-70	Cin	W	20-13	11-1-81	Cin	L	21-34	10-25-92	Hou	W	26-10	9-14-08	Cin	W	24-7
12-13-70	Hou	L	20-30	9-12-82	Cin	L	6-27	10-24-93	Hou	W	28-12	11-6-11	Tenn	L	17-24
10-31-71	Hou	W	10-6	1-2-83	Hou	L	27-35	11-14-93	Cin	W	38-3	9-21-14	Cin	L	7-33
11-21-71	Cin	L	13-28	11-6-83	Hou	L	14-55	9-25-94	Hou	W	20-13	11-12-17	Tenn	W	24-20
10-29-72	Cin	L	7-30	11-20-83	Cin	L	10-38	11-13-94	Cin	L	31-34	11-1-20	Cin	L	20-31
12-17-72	Hou	L	17-61	10-7-84	Cin	L	3-13	9-24-95	Cin	W	38-28	1-22-22	Tenn	L	16-19 (Div)
9-23-73	Cin	L	10-24	10-28-84	Hou	L	13-31	11-12-95	Hou	L	25-32	11-27-22	Tenn	L	16-20
12-16-73	Hou	L	24-27	10-20-85	Hou	W	27-44	10-6-96	Cin	W	30-27 OT	10-1-23	Tenn	W	27-3
10-27-74	Cin	W	21-34	12-1-85	Cin	L	27-45	12-15-96	Hou	L	13-21				
11-17-74	Hou	W	20-3	10-19-86	Cin	L	28-31	10-12-97	Tenn	W	30-7	Total Poi	nts: Tita	ans 1	,804, Bengals
10-5-75	Hou	L	19-21	11-9-86	Hou	W	32-28	12-4-97	Cin	L	14-41	1,827			
11-30-75	Cin	L	19-23	11-1-87	Cin	W	31-29	9-6-98	Cin	W	23-14	Longest	Win Str	eak:	7 (last 1998-01)
10-24-76	Hou	L	7-27	12-27-87	Hou	W	21-17	10-18-98	Tenn	W	44-14	Longest	Losing	Stre	<b>ak:</b> 7 (1981-84)
11-14-76	Cin	L	27-31	10-23-88	Cin	L	21-44	9-12-99	Tenn	W	36-35	At Nissa	n Stadiu	um: {	5-5
10-30-77	Cin	L	10-13 OT	12-11-88	Hou	W	41-6	11-14-99	Cin	W	24-14	At Paul E	Brown S	Stadi	<b>um:</b> 4-3
12-18-77	Hou	W	21-16	11-13-89	Hou	W	26-24	10-8-00	Cin	W	23-14	Series S	weeps:	Titan	ıs (1974, 79, 80,
10-29-78	Cin	L	13-28	12-17-89	Cin	L	7-61	12-10-00	Tenn	W	35-3	87, 91, 92	2, 93, 98	3, 99,	00); Bengals
11-26-78	Hou	W	17-10	10-14-90	Hou	W	48-17	11-18-01	Cin	W	20-7	(1972, 73	, 75, 76	, 82,	83, 84)
9-23-79	Cin	W	30-27 OT	12-23-90	Cin	L	20-40	1-6-02	Tenn	L	21-23				
11-18-79	Hou	W	42-21	1-6-91	Cin	L	14-41 (WC)	10-27-02	Cin	W	30-24				
9-28-80	Cin	W	13-10	9-8-91	Cin	W	30-7	10-31-04	Tenn	W	27-20				

vs. CLEVELAND BROWNS Regular Season: 31-37 (Home 14-20, Away 17-17) • Playoffs: 1-0 (Home 0-0, Away 1-0)

Date	Site	W/L	Score	Date	Site	W/L	Score	Date	Site	W/L	Score	Date	Site	W/L	Score
11-22-70	Clev	L	14-28	9-15-80	Clev	W	7-16	11-18-90	Clev	W	35-23	12-7-08	Tenn	W	28-9
12-7-70	Hou	L	10-21	11-30-80	Hou	L	14-17	12-9-90	Hou	W	58-14	10-2-11	Clev	W	31-13
9-19-71	Clev	L	0-31	9-13-81	Clev	W	9-3	11-17-91	Hou	W	28-24	10-5-14	Tenn	L	28-29
11-28-71	Hou	L	24-27	12-3-81	Hou	W	17-13	12-15-91	Clev	W	17-14	9-20-15	Clev	L	14-28
10-22-72	Hou	L	17-23	12-26-82	Hou	L	14-20	11-8-92	Hou	L	14-24	10-16-16	Tenn	W	28-26
11-5-72	Clev	L	0-20	10-30-83	Clev	L	19-25 OT	12-20-92	Clev	W	17-14	10-22-17	Clev	W	12-9
10-21-73	Clev	L	13-42	12-11-83	Hou	W	27-34	11-21-93	Clev	W	27-20	9-8-19	Clev	W	43-13
11-11-73	Hou	L	13-23	11-25-84	Clev	L	10-27	12-12-93	Hou	W	19-17	12-6-20	Tenn	L	35-41
9-22-74	Clev	L	7-20	12-16-84	Hou	L	20-27	10-13-94	Hou	L	8-11	9-24-23	Clev	L	3-27
12-15-74	Hou	W	24-28	10-13-85	Hou	L	6-21	11-27-94	Clev	L	10-34				
10-12-75	Clev	W	10-40	12-15-85	Clev	L	21-28	9-17-95	Hou	L	7-14	Total Poi	nts: T	tans 1	1,371, Browns
12-21-75	Hou	W	10-21	9-14-86	Hou	L	20-23	11-5-95	Clev	W	37-10	1,391			
11-7-76	Hou	L	7-21	11-30-86	Clev	L	10-13 OT	9-19-99	Tenn	W	26-9	Longest	Win S	treak:	6 (1995-01)
12-5-76	Clev	L	10-13	10-11-87	Clev	W	15-10	11-28-99	Clev	W	33-21	Longest	Losin	g Stre	eak: 9 (1970-74)
10-16-77	Hou	L	23-24	11-22-87	Hou	L	7-40	11-19-00	Tenn	W	24-10	At Nissa	n Stad	ium:	4-4
12-11-77	Clev	W	15-19	11-7-88	Hou	W	24-17	12-17-00	Clev	W	24-0	At Clevel	and B	rown	s Stadium: 6-3
10-1-78	Clev	W	13-16	12-18-88	Clev	L	23-28	12-2-01	Clev	W	31-15	Series S	weeps	: Titar	ns (1975, 78, 81,
11-5-78	Hou	W	10-14	12-24-88	Clev	W	24-23 (WC)	12-30-01	Tenn	L	38-41	90, 91, 93	3, 99, 0	00); Bi	rowns (1970, 71,
9-30-79	Hou	W	31-10	10-29-89	Clev	L	17-28	9-22-02	Tenn	L	28-31 OT	72, 73, 76	5, 84, 8	35, 86	, 89, 94)
12-2-79	Clev	L	7-14	12-23-89	Hou	L	20-24	11-6-05	Clev	L	14-20				



# Regular Season: 7-9 (Home 2-6, Away 5-3) • Playoffs: 0-0

Date	Site	W/L	Score	Date	Site	W/L	Score	Total Points: Titans 295, Cowboys
12-20-70	Dal	L	10-52	11-27-97	Dal	W	27-14	374
11-24-74	Hou	L	0-10	12-25-00	Tenn	W	31-0	Longest Win Streak: 2 (last 1997-00)
11-22-79	Dal	W	30-24	9-15-02	Dal	L	13-21	Longest Losing Streak: 2 (last
12-13-82	Hou	L	7-37	10-1-06	Tenn	L	14-45	2002-06)
9-29-85	Hou	L	10-17	10-10-10	Dal	W	34-27	At Nissan Stadium: 1-3
11-24-88	Dal	W	25-17	9-14-14	Tenn	L	10-26	At AT&T Stadium: 2-0
11-10-91	Hou	W	26-23 OT	11-5-18	Dal	W	28-14	
9-11-94	Dal	L	17-20	12-29-22	Tenn	L	13-27	







# vs. DENVER BRONCOS

# Regular Season: 24-16-1 (Home 16-6, Away 8-10-1) • Playoffs: 1-2 (Home 1-0, Away 0-2)

Date	Site	W/L	Score	Date	Site	W/L	Score	Date	Site	W/L	Score
11-6-60	Den	W	45-25	10-1-67	Hou	W	10-6	10-6-85	Den	L	20-31
11-20-60	Hou	W	20-10	11-12-67	Den	W	20-18	10-4-87	Den	W	40-10
11-5-61	Den	W	55-13	11-17-68	Hou	W	38-17	1-10-88	Den	L	10-34 (Div)
11-26-61	Hou	W	45-14	10-26-69	Hou	W	24-21	10-6-91	Hou	W	42-14
10-21-62	Den	L	10-20	11-16-69	Den	Τ	20-20	1-4-92	Den	L	24-26 (Div)
12-2-62	Hou	W	34-17	11-29-70	Hou	W	31-21	10-18-92	Den	L	21-27
9-14-63	Hou	W	14-20	9-17-72	Den	L	17-30	11-26-95	Hou	W	42-33
10-13-63	Den	W	33-24	10-14-73	Hou	L	20-48	12-25-04	Tenn	L	16-37
9-27-64	Den	W	38-17	12-8-74	Den	L	14-38	11-19-07	Den	L	20-34
12-20-64	Hou	W	34-15	10-10-76	Hou	W	17-3	10-3-10	Tenn	L	20-26
10-17-65	Den	L	17-28	12-4-77	Hou	L	14-24	9-25-11	Tenn	W	17-14
11-14-65	Hou	L	21-31	12-23-79	Hou	W	13-7 (WC)	12-8-13	Den	L	28-51
9-3-66	Hou	W	45-7	11-2-80	Den	W	20-16	12-11-16	Tenn	W	13-10
10-2-66	Den	L	38-40	10-9-83	Hou	L	14-26	10-13-19	Den	L	0-16

Date	Site	W/L	Score
9-14-20	Den	W	16-14
11-13-22	Tenn	W	17-10

Total Points: Titans 1,073, Broncos

Longest Win Streak: 5 (1962-65) Longest Losing Streak: 3 (1972-74,

2004-10)

At Nissan Stadium: 3-2

At Empower Field at Mile High: 1-3 Series Sweeps: Titans (1960, 61, 63, 64, 67, 68); Broncos (1965)



# vs. DETROIT LIONS

# Regular Season: 10-4 (Home 6-2, Away 4-2) • Playoffs: 0-0

Date	Site	W/L	Score	Date	Site	W/L	Score
10-17-71	Hou	L	7-31	12-10-95	Hou	L	17-24
10-26-75	Hou	W	24-8	10-21-01	Det	W	27-24
11-13-83	Hou	W	27-17	1-2-05	Tenn	W	24-19
10-5-86	Det	L	13-24	11-27-08	Det	W	47-10
11-5-89	Hou	W	35-31	9-23-12	Tenn	W	44-41 OT
11-26-92	Det	W	24-21	9-18-16	Det	W	16-15

Site W/L Score 12-20-20 Tenn W 46-25 10-27-24 Det L 14-52

Total Points: Titans 365, Lions 342 Longest Win Streak: 6 (2001-20) Longest Losing Streak: 1 (last 2024) At Nissan Stadium: 3-0

# vs. GREEN BAY PACKERS

# Regular Season: 8-7 (Home 3-4, Away 5-3) • Playoffs: 0-0

Date	Site	W/L	Score
11-19-72	Hou	L	10-23
9-25-77	GB	W	16-10
12-14-80	GB	W	22-3
9-4-83	Hou	L	38-41 OT
9-7-86	GB	W	31-3
12-13-92	Hou	L	14-16

Site W/L Score Date 12-20-98 GB 22-30 1 12-16-01 Tenn W 26-20 10-11-04 GB W 48-27 11-02-08 Tenn W 19-16 OT 12-23-12 GB L 7-55 11-13-16 Tenn W 47-25

Site W/L Score 12-27-20 GB 14-40 1 11-17-22 GB W 27-17 9/22/24 Ten 14-30 L

Total Points: Titans 355, Packers

Longest Win Streak: 3 (last 2001-08) Longest Losing Streak: 2 (1992-98)

At Nissan Stadium: 3-1 At Lambeau Field: 5-3

At Ford Field: 2-1



# vs. HOUSTON TEXANS

# Regular Season: 23-21 (Home 12-10, Away 11-11) • Playoffs: 0-0

Date	Site	W/L	Score
11-10-02	Tenn	W	17-10
12-29-02	Hou	W	13-3
10-12-03	Tenn	W	38-17
12-21-03	Hou	W	27-24
10-17-04	Tenn	L	10-20
11-28-04	Hou	L	21-31
10-9-05	Hou	W	34-20
12-11-05	Tenn	W	13-10
10-29-06	Tenn	W	28-22
12-10-06	Hou	W	26-20 OT
10-21-07	Hou	W	38-36
12-2-07	Tenn	W	28-20
9-21-08	Tenn	W	31-12
12-14-08	Hou	L	12-13

Site W/L Score Date 9-20-09 Tenn L 31-34 11-23-09 Hou W 20-17 11-28-10 Hou 0-20 12-19-10 W Tenn 31-17 10-23-11 Tenn 7-41 1-1-12 23-22 Hou W 9-30-12 Hou 14-38 12-2-12 Tenn 10-24 9-15-13 24-30 OT Hou 12-29-13 Tenn W 16-10 10-26-14 Tenn L 16-30 11-30-14 Hou L 21-45 11-1-15 Hou 6-20 L 12-27-15 Tenn L 6-34

Site W/L Score Date 10-2-16 Hou 20-27 L 1-1-17 Tenn W 24-17 10-1-17 14-57 Hou 12-3-17 \/\ 24-13 Tenn 9-16-18 Tenn W 20-17 11-26-18 Hou 17-34 L 12-15-19 Tenn L 21-24 12-29-19 Hou W 35-14 10-18-20 Tenn \/\ 42-36 OT 1-3-21 W 41-38 Hou 11-21-21 Tenn L 13-22 1-9-22 Hou W 28-25 10-30-22 Hou W 17-10 12-24-22 Tenn L 14-19

Site W/L Score 16-19 OT 12-17-23 Tenn L 12-31-23 Hou L 3-26

Total Points: Titans 910, Texans 1,038 Longest Win Streak: 7 (2005-08) Longest Losing Streak: 5 (2014-16) At Nissan Stadium: 12-10 At NRG Stadium: 11-11 Series Sweeps: Titans (2002, 03, 05, 06, 07, 20); Texans (2004, 12, 14, 15, 23)



## vs. INDIANAPOLIS COLTS

# Regular Season: 21-38 (Home 10-18, Away 11-20) • Playoffs: 1-0 (Home 0-0, Away 1-0)

Date	Site	W/L	Score	Date	Site	W/L	Score	Date	Site	W/L	Score	Date	Site	W/L	Score
10-11-70	Hou	L	20-24	12-7-03	Tenn	L	27-29	12-9-12	Ind	L	23-27	10-31-21	Ind	W	34-31 OT
11-4-73	Balt	W	31-27	9-19-04	Tenn	L	17-31	11-14-13	Tenn	L	27-30	10-2-22	Ind	W	24-17
11-1-76	Balt	L	14-38	12-5-04	Ind	L	24-51	12-1-13	Ind	L	14-22	10-23-22	Tenn	W	19-10
10-14-79	Balt	W	28-16	10-2-05	Tenn	L	10-31	9-28-14	Ind	L	17-41	10-8-23	Ind	L	16-23
9-21-80	Hou	W	21-16	12-4-05	Ind	L	3-35	12-28-14	Tenn	L	10-27	12-3-23	Tenn	L	28-31 OT
12-18-83	Balt	L	10-20	10-8-06	Ind	L	13-14	9-27-15	Tenn	L	33-35	10-13-24	Tenn	L	17-20
9-9-84	Hou	L	21-35	12-3-06	Tenn	W	20-17	1-3-16	Ind	L	24-30				
12-22-85	Ind	L	16-34	9-16-07	Tenn	L	20-22	10-23-16	Tenn	L	26-34	Total Poi	nts: T	itans 1	1,1204, Colts
11-23-86	Hou	W	31-17	12-30-07	Ind	W	16-10	11-20-16	Ind	L	17-24	1,481			
11-29-87	Ind	L	27-51	10-27-08	Tenn	W	31-21	10-16-17	Tenn	W	36-22	Longest	Win S	treak:	5 (2020-22)
9-4-88	Ind	W	17-14 OT	12-28-08	Ind	L	0-23	11-26-17	Ind	W	20-16	Longest	Losin	g Stre	ak: 11 (2011-
9-23-90	Hou	W	24-10	10-11-09	Tenn	L	9-31	11-18-18	Ind	L	10-38	16)			
9-13-92	Ind	W	20-10	12-06-09	Ind	L	17-27	12-30-18	Tenn	L	17-33	At Nissai	n Stad	lium:	7-16
9-4-94	Ind	L	21-45	12-9-10	Tenn	L	28-30	9-15-19	Tenn	L	17-19	At RCA	ome:	5-8	
1-16-00	Ind	W	19-16 (Div)	1-2-11	Ind	L	20-23	12-1-19	Ind	W	31-17	At Lucas	Oil St	tadiur	<b>n:</b> 5-11
11-3-02	Ind	W	23-15	10-30-11	Tenn	W	27-10	11-12-20	Tenn	L	17-34	Series Sv	veeps	: Titar	ns (2002, 17, 21
12-8-02	Tenn	W	27-17	12-18-11	Ind	L	13-27	11-29-20	Ind	W	45-26	22); Colts	(2003	3, 04, 0	05, 09, 10, 12,
9-14-03	Ind	L	7-33	10-28-12	Tenn	L	13-19 OT	9-26-21	Tenn	W	25-16	13, 14, 15	5, 16, 1	18, 23	)

30







Date	Site	W/L	Score	Date	Site	W/L	Score	Date	Site	W/L	Score	Date	Site	W/L	Score
9-3-95	Jax	W	10-3	11-16-03	Tenn	W	10-3	12-30-12	Tenn	W	38-20	12-12-21	Tenn	W	20-0
10-1-95	Hou	L	17-16	9-26-04	Tenn	L	15-12	11-10-13	Tenn	L	27-29	12-11-22	Tenn	L	22-36
9-8-96	Jax	W	34-27	11-21-04	Jax	W	18-15	12-22-13	Jax	W	20-16	1-7-23	Jax	L	16-20
12-8-96	Hou	L	17-23	11-20-05	Tenn	L	28-31	10-12-14	Tenn	W	16-14	11-19-23	Jax	L	14-34
11-2-97	Tenn	L	24-30	1-1-06	Jax	L	13-40	12-18-14	Jax	L	13-21	1-7-23	Tenn	W	28-20
11-16-97	Jax	L	9-17	11-5-06	Jax	L	7-37	11-19-15	Jax	L	13-19				
9-27-98	Tenn	L	22-27	12-17-06	Tenn	W	24-17	12-6-15	Tenn	W	42-39	Total Poi	i <b>nts:</b> Tita	ans 1	,278, Ja
12-13-98	Jax	W	16-13	9-9-07	Jax	W	13-10	10-27-16	Tenn	W	36-22	1,126			
9-26-99	Jax	W	20-19	11-11-07	Tenn	L	13-28	12-24-16	Jax	L	17-38	Longest	Win Str	reak:	5 (2019-
12-26-99	Tenn	W	41-14	9-7-08	Tenn	W	17-10	9-17-17	Jax	W	37-16	2001-03)			
1-23-00	Jax	W	33-14 (Champ)	11-16-08	Jax	W	24-14	12-31-17	Tenn	W	15-10	Longest	Losing	Stre	ak: 4 (19
10-16-00	Tenn	W	27-13	10-4-09	Jax	L	17-37	9-23-18	Jax	W	9-6	At Nissa	n Stadi	um:	19-6
11-26-00	Jax	L	13-16	11-1-09	Tenn	W	30-13	12-6-18	Tenn	W	30-9	At EverE	Bank Sta	adiur	<b>n:</b> 16-14
9-23-01	Jax	L	6-13	10-18-10	Jax	W	30-3	9-19-19	Jax	L	7-20	Series S	weeps:	Titar	ns (1999,
11-4-01	Tenn	W	28-24	12-5-10	Tenn	L	6-17	11-24-19	Tenn	W	42-20	08, 17, 1	8, 20, 2	1); Ja	iguars (1
10-13-02	Tenn	W	23-14	9-11-11	Jax	L	14-16	9-20-20	Tenn	W	33-30	05, 22)			
12-22-02	Jax	W	28-10	12-24-11	Tenn	W	23-17	12-13-20	Jax	W	31-10				
10-28-03	Jax	W	30-17	11-25-12	Jax	L	19-24	10-10-21	Jax	W	37-19				



#### vs. KANSAS CITY CHIEFS Regular Season: 24-28 (Home 14-10, Away 10-18) • Playoffs: 1-3 (Home 0-2, Away 1-1)

Date	Site	W/L	Score	Date	Site	W/L	Score	Date	Site	W/L	Score	Date	Site	W/L	Score
10-16-60	Hou	W	20-10	10-22-67	KC	W	24-19	11-03-85	Hou	W	23-20	12-26-10	KC	L	14-34
12-04-60	Dal	L	0-24	9-09-68	Hou	L	21-26	9-21-86	KC	L	13-27	10-6-13	Tenn	L	17-26
10-01-61	Dal	L	21-26	11-28-68	KC	L	10-24	10-09-88	Hou	W	7-6	9-7-14	KC	W	26-10
10-22-61	Hou	W	38-7	10-12-69	KC	L	0-24	11-26-89	KC	L	0-34	12-18-16	KC	W	19-17
10-28-62	Hou	L	7-31	11-08-70	KC	L	9-24	12-16-90	KC	W	27-10	1-6-18	KC	W	22-21 (WC)
11-04-62	Dal	W	14-6	9-26-71	Hou	L	16-20	9-16-91	Hou	W	17-7	11-10-19	Tenn	W	35-32
12-23-62	Hou	L	17-20 (AFL	11-18-73	KC	L	14-38	9-20-92	Hou	W	23-20	1-19-20	KC	L	24-35 (Champ)
			Champ)	9-29-74	Hou	L	7-17	9-12-93	Hou	W	30-0	10-24-21	Tenn	W	27-3
10-06-63	KC	L	7-28	11-02-75	KC	W	17-13	1-16-94	Hou	L	20-28 (Div)	11-6-22	KC	L	17-20 (OT)
10-27-63	Hou	W	28-7	11-27-77	Hou	W	34-20	12-18-94	KC	L	9-31				
10-04-64	KC	L	7-28	9-10-78	KC	W	20-17	11-19-95	KC	L	13-20	Total Poi	nts: Ti	tans 1	,046, Chiefs
11-22-64	Hou	L	19-28	9-16-79	Hou	W	20-6	9-01-96	Hou	L	19-20	1,208			
10-24-65	Hou	W	38-36	10-12-80	KC	L	20-21	9-10-00	Ten	W	17-14	Longest	Win St	treak:	4 (last 2014-19)
11-28-65	KC	L	21-52	11-15-81	KC	L	10-23	12-13-04	Ten	L	38-49	Longest	Losing	g Stre	eak: 7 (1968-74)
10-30-66	KC	L	23-48	10-23-83	Hou	L	10-13	12-16-07	KC	W	26-17	At Nissai	n Stad	ium:	3-2
9-09-67	Hou	L	20-25	11-11-84	KC	W	17-16	10-19-08	KC	W	34-10	At Arrow	head \$	Stadiu	<b>ım:</b> 9-10



# vs. LAS VEGAS RAIDERS Regular Season: 22-26 (Home 15-14, Away 7-12) • Playoffs: 0-4 (Home 0-0, Away 0-4)

	12							``								
Date	Site	W/L	Score	Date	Site	W/L	Score	Date	Site	W/L	Score	Date	Site	W/L	Score	
9-11-60	Oak	W	37-22	9-29-68	Hou	L	15-24	11-19-89	Hou	W	23-7	12-8-19	Oak	W	42-21	
9-25-60	Hou	L	13-14	9-14-69	Oak	L	17-21	9-1-91	Hou	W	47-17	9-25-22	Tenn	W	24-22	
9-9-61	Hou	W	55-0	12-21-69	Oak	L	7-56 (AFL Div)	10-30-94	LA	L	14-17					
12-17-61	Oak	W	47-16	11-14-71	Oak	L	21-41	8-31-97	Tenn	W	24-21 OT	Total Poi	i <b>nts:</b> Ti	tans 1	,177, Ra	aiders
11-11-62	Oak	W	28-20	10-9-72	Hou	L	0-34	12-9-99	Tenn	W	21-14	1,243				
12-9-62	Hou	W	32-17	12-2-73	Hou	L	6-17	12-22-01	Oak	W	13-10	Longest	Win S	treak:	4 (1961	-62)
9-7-63	Hou	L	13-24	12-14-75	Oak	W	27-26	9-29-02	Oak	L	25-52	Longest	Losing	g Stre	ak: 9 (19	966-73)
12-22-63	Oak	L	49-52	9-26-76	Hou	L	13-14	1-19-03	Oak	L	24-41 (Champ)	At Nissa	n Stad	ium:	5-4	
9-19-64	Hou	W	42-28	11-13-77	Oak	L	29-34	9-7-03	Tenn	W	25-20	At Oakla	nd Ala	meda	Colise	ım:
11-15-64	Oak	L	10-20	10-8-78	Oak	L	17-21	12-19-04	Oak	L	35-40	3-11				
9-26-65	Oak	L	17-21	11-11-79	Hou	W	31-17	10-30-05	Tenn	L	25-34	At Allegi	ant Sta	adium	: 0-0	
11-7-65	Hou	L	21-33	12-28-80	Oak	L	7-27 (WC)	10-28-07	Tenn	W	13-9	Series S	weeps	: Titar	ıs (1961,	,62);
9-10-66	Hou	W	31-0	11-8-81	Hou	W	17-16	9-12-10	Tenn	W	38-13	Raiders (	1963, (	65)		
11-6-66	Oak	L	23-38	9-11-83	LA	L	6-20	11-24-13	Oak	W	23-19					
12-10-67	Hou	L	7-19	9-2-84	Hou	L	14-24	11-29-15	Tenn	L	21-24					
12-31-67	Oak	L	7-40 (AFL	10-26-86	Hou	L	17-28	9-25-16	Tenn	L	10-17					
			Champ)	9-11-88	Hou	W	38-35	9-10-17	Tenn	L	16-26					





31



# vs. LOS ANGELES CHARGERS Regular Season: 16-29-1 (Home 13-9, Away 3-20-1) • Playoffs: 3-1 (Home 1-0, Away 2-1)

Date	Site	W/L	Score	Date	Site	W/L	Score	Date	Site	W/L	Score	Date	Site	W/L	Score
9-18-60	Hou	W	38-28	9-24-67	SD	L	3-13	9-30-90	SD	W	17-7	11/10/24	LA	L	17-27
11-13-60	LA	L	21-24	12-16-67	Hou	W	17-24	9-27-92	Hou	W	27-0				
1-1-61	Hou	W	24-16 (AFL	9-21-68	SD	L	14-30	9-19-93	SD	L	17-18	Total Poi	nts: Ti	tans 1	1,059, Chargers
			Champ)	11-27-69	Hou	L	17-21	9-13-98	Tenn	L	7-13	1,226			
9-24-61	SD	L	24-34	10-25-70	SD	Т	31-31	10-3-04	SD	L	17-38	Longest	Win S	treak:	4 (1961-62,
12-3-61	Hou	W	33-13	12-19-71	Hou	W	49-33	9-17-06	SD	L	7-40	1987-92)			
12-24-61	SD	W	10-3 (AFL	11-26-72	SD	L	20-34	12-9-07	Tenn	L	17-23 OT	Longest	Losing	g Stre	ak: 9 (1993-
			Champ)	9-15-74	Hou	W	21-14	1-6-08	SD	L	6-17 (WC)	2012)			
9-23-62	SD	W	42-17	9-28-75	Hou	W	33-17	12-25-09	Tenn	L	17-42	At Nissa	n Stad	ium:	3-2
11-25-62	Hou	W	33-27	10-17-76	SD	L	27-30	10-31-10	SD	L	25-33	At Qualc	omm S	Stadiu	ım: 3-13-1
12-1-63	SD	L	0-27	12-17-78	Hou	L	24-45	9-16-12	SD	L	10-38	At StubH	lub Ce	nter:	0-0
12-15-63	Hou	L	14-20	12-29-79	SD	W	17-14 (Div)	9-22-13	Tenn	W	20-17	At SoFi S	Stadiu	<b>n:</b> 0-2	2
9-12-64	SD	L	21-27	9-16-84	SD	L	14-31	11-6-16	SD	L	35-43	*At Wem	bley S	tadiu	<b>m:</b> 0-1
10-25-64	Hou	L	17-20	11-24-85	Hou	W	37-35	10-21-18	LA*	L	19-20	Series S	weeps	: Titar	ns (1962); Char-
10-3-65	SD	L	14-31	12-7-86	SD	L	0-27	10-20-19	Tenn	W	23-20	gers (196	3, 64,	65)	
12-12-65	Hou	L	26-37	12-6-87	Hou	W	33-18	12-18-22	LA	L	14-17				
12-4-66	Hou	L	22-28	9-17-89	SD	W	34-27	9-17-23	Tenn	W	27-24				



# vs. LOS ANGELES RAMS

# Regular Season: 6-7 (Home 3-4, Away 3-3) • Playoffs: 0-1 (Neutral Site 0-1)

Date	Site	W/L	Score	Date	Site	W/L	Score	Total Points: Titans 314, Rams 288
10-7-73	Hou	L	26-31	10-31-99	Tenn	W	24-21	Longest Win Streak: 2 (2009-13)
9-24-78	Hou	L	6-10	1-30-00	Atl	L	16-23 (SB 34)	Longest Losing Streak: 2 (last
9-6-81	LA	W	27-20	9-25-05	St.L	L	27-31	2000-05)
12-9-84	LA	L	16-27	12-13-09	Tenn	W	47-7	At Nissan Stadium: 2-1
9-13-87	Hou	W	20-16	11-3-13	StL	W	28-21	At Edward Jones Dome: 1-1
11-4-90	LA	L	13-17	12-24-17	Tenn	L	27-23	At L.A. Memorial Coliseum: 0-0
9-26-93	Hou	L	28-13	11-7-21	LAR	W	28-16	At SoFi Stadium: 1-0
								l .



#### Regular Season: 19-21 (Home 9-8, Away 10-13) • Playoffs: 1-0 (Home 0-0, Away 1-0) vs. MIAMI DOLPHINS

Date	Site	W/L	Score	Date	Site	W/L	Score	Date	Site	W/L	Score	Date	Date Site
10-23-66	Hou	L	13-20	12-24-78	Mia	W	17-9 (WC)	9-9-01	Tenn	L	23-31	12-11-23	12-11-23 Mia
12-18-66	Mia	L	28-29	11-5-79	Mia	W	9-6	11-9-03	Tenn	W	31-7	9-30-24	9-30-24 Tenn
12-3-67	Hou	W	17-14	9-20-81	Hou	L	10-16	9-11-04	Mia	W	17-7		
12-23-67	Mia	W	41-10	12-4-83	Hou	L	17-24	12-24-05	Mia	L	10-24	Total Poi	Total Points: T
9-14-68	Mia	W	24-10	10-14-84	Mia	L	10-28	9-24-06	Mia	L	10-13	761	761
10-6-68	Hou	L	7-24	9-8-85	Hou	W	26-23	12-20-09	Tenn	W	27-24 OT	Longest	Longest Win S
9-28-69	Hou	W	22-10	11-2-86	Mia	L	7-28	11-14-10	Mia	L	17-29	78-79, 20	78-79, 2022-24
11-23-69	Mia	W	32-7	10-1-89	Hou	W	39-7	11-11-12	Mia	W	37-3	Longest	Longest Losin
9-27-70	Hou	L	10-20	10-20-91	Mia	W	17-13	10-18-15	Tenn	L	10-38	At Nissa	At Nissan Stac
9-24-72	Mia	L	13-34	11-22-92	Mia	L	16-19	10-9-16	Mia	W	30-17	At Hard	At Hard Rock
11-16-75	Hou	W	20-19	11-17-96	Hou	L	20-23	10-8-17	Mia	L	10-16	Series S	Series Sweeps
10-2-77	Mia	L	7-27	9-7-97	Mia	L	13-16 OT	9-9-18	Mia	L	20-27	Dolphins	Dolphins (1966)
11-20-78	Ноп	W	35-30	11-7-99	Mia	- 1	0-17	1-2-22	Tenn	W	34-3	·	



# vs. MINNESOTA VIKINGS

# Regular Season: 5-10 (Home 3-3, Away 2-7) • Playoffs: 0-0

A KING	3											,	, = -,,
Date	Site	W/L	Score	Date	Site	W/L	Score	_ 1	Date	Site	W/L	Score	Total Points: Titans 232, Vikings 373
10-13-74	Min	L	10-51	10-8-95	Min	L	17-23		9-11-16	Tenn	L	16-25	Longest Win Streak: 1 (last 2020)
12-21-80	Hou	W	20-16	12-26-98	Tenn	L	16-26		9-27-20	Min	W	31-30	Longest Losing Streak: 4 (1995-04)
10-16-83	Min	L	14-34	12-9-01	Min	L	24-42		11-17-24	Tenn	L	13-23	At Nissan Stadium: 1-2
12-14-86	Hou	W	23-10	10-24-04	Min	L	3-20						At Metrodome: 1-6
9-10-89	Min	L	7-38	9-28-08	Tenn	W	30-17						At U.S. Bank Stadium: 1-0
11-15-92	Min	W	17-13	10-7-12	Min	L	7-30						



# vs. NEW ENGLAND PATRIOTS Regular Season: 17-24-1 (Home 12-7, Away 5-17-1) • Playoffs: 2-2 (Home 0-0, Away 2-2)

Date	Site	VV/L	Score	Date	Site	VV/L	Score	Date	Site	VV/L	Score	Date	Site	VV/L	Score
11-25-60	NE	W	24-10	11-5-67	NE	L	7-18	10-18-87	Hou	L	7-21	11-11-18	Tenn	W	34-10
12-18-60	Hou	W	37-21	11-26-67	Hou	W	27-6	9-25-88	Hou	W	31-6	1-4-20	NE	W	20-13 (WC)
10-13-61	NE	Τ	31-31	10-13-68	NE	W	16-0	10-8-89	NE	L	13-23	11-28-21	NE	L	13-36
11-12-61	Hou	W	27-15	12-15-68	Hou	W	45-17	9-22-91	NE	L	20-24	11-3-24	Tenn	W	20-17 OT
9-16-62	NE	L	21-34	11-2-69	NE	L	0-24	10-17-93	NE	W	28-14				
11-18-62	Hou	W	21-17	12-14-69	Hou	W	23-27	9-20-98	NE	L	16-27	Total Poi	nts: Tita	ans 9	24, Patriots
11-1-63	NE	L	3-45	11-7-71	NE	L	20-28	12-16-02	Tenn	W	24-7	1,135			
12-8-63	Hou	L	28-46	11-25-73	Hou	L	0-32	10-5-03	NE	L	30-38	Longest	Win St	reak:	4 (1975-80)
11-6-64	NE	L	24-25	9-21-75	NE	W	7-0	1-10-04	NE	L	14-17 (Div)	Longest	Losing	Stre	<b>ak:</b> 6 (2003-15)
11-29-64	Hou	L	17-34	11-12-78	NE	W	26-23	12-31-06	Tenn	L	23-40	At Nissai	n Stadi	um: 3	3-2
9-19-65	Hou	W	10-31	12-31-78	NE	W	31-14 (Div)	10-18-09	NE	L	0-59	At Gillett	e Stadi	um: 1	1-6
12-18-65	NE	L	14-42	11-10-80	Hou	W	38-34	9-9-12	Tenn	L	13-34	Series Sv	weeps:	Titan	s (1960, 68);
9-25-66	NE	L	21-27	10-18-81	NE	L	10-38	12-20-15	NE	L	16-33	Patriots (	1963, 6	4, 66)	)
11-13-66	Hou	L	14-38	11-28-82	NE	L	21-29	1-13-18	NE	L	14-35 (Div)				







# vs. NEW ORLEANS SAINTS

# Regular Season: 9-7-1 (Home 3-4-1, Away 6-3) • Playoffs: 0-0

Date	Site	W/L	Score	
10-3-71	Hou	Т	13-13	
10-3-76	NO	W	31-26	
12-10-78	NO	W	17-12	
11-22-81	Hou	L	24-27	
9-30-84	Hou	L	10-27	
12-13-87	NO	L	10-24	

Date	Site	W/L	Score
10-21-90	Hou	W	23-10
9-5-93	NO	L	21-33
11-10-96	NO	W	31-14
10-17-99	NO	W	24-21
9-21-03	Tenn	W	27-12
9-24-07	NO	W	31-14
0 2-1 01	140	v v	01 14

Date	Site	W/L	Score
12-11-11	Tenn	L	17-22
11-8-15	NO	W	34-28 OT
12-22-19	Tenn	L	28-38
11-14-21	Tenn	W	23-21
9-10-23	NO	L	15-16

Total Points: Titans 379, Saints 358 Longest Win Streak: 4 (1996-07) Longest Losing Streak: 3 (1981-87) At Nissan Stadium: 2-2 At Superdome: 6-3



#### vs. NEW YORK GIANTS

## Regular Season: 6-7 (Home 3-4, Away 3-3) • Playoffs: 0-0

Date	Site	VV/L	Score	
9-16-73	NY	L	14-34	
12-5-82	NY	L	14-17	
12-8-85	Hou	L	14-35	
12-21-91	NY	L	20-24	
11-21-94	Hou	L	10-13	

Date	Site	W/L	Score	
11-9-97	Tenn	W	10-6	
10-1-00	Tenn	W	28-14	
12-1-02	NY	W	32-29 OT	
11-26-06	Tenn	W	24-21	
9-26-10	NY	W	29-10	

Date	Site	W/L	Score
12-7-14	Tenn	L	7-36
12-16-18	NY	W	17-0
9-11-22	Tenn	L	20-21

Total Points: Titans 239, Giants 260 Longest Win Streak: 5 (1997-10) Longest Losing Streak: 5 (1973-94) At Nissan Stadium: 2-2

At Giants Stadium: 1-2 At MetLife Stadium: 2-0



# vs. NEW YORK JETS

# Regular Season: 24-21-1 (Home 18-8, Away 6-13-1) • Playoffs: 1-0 (Home 1-0, Away 0-0)

Date	Site	W/L	Score
10-9-60	Hou	W	27-21
10-23-60	NY	W	42-28
11-19-61	Hou	W	49-13
12-10-61	NY	W	48-21
10-14-62	Hou	W	56-17
12-15-62	NY	W	44-10
9-22-63	NY	L	17-24
11-10-63	Hou	W	31-27
10-17-64	NY	L	21-24
12-13-64	Hou	W	33-17
9-12-65	Hou	W	27-21
11-21-65	NY	L	14-41
9-18-66	NY	L	13-52
10-16-66	Hou	W	24-0

Date	Site	W/L	Score
10-15-67	NY	Т	28-28
10-20-68	Hou	L	14-20
11-10-68	NY	L	7-26
10-20-69	NY	L	17-26
12-6-69	Hou	L	26-34
10-1-72	Hou	W	26-20
11-3-74	NY	W	27-22
9-18-77	Hou	W	20-0
10-28-79	Hou	W	27-24
11-23-80	NY	L	28-31 OT
9-27-81	NY	L	17-33
11-18-84	Hou	W	31-20
9-18-88	NY	L	3-45
10-28-90	Hou	L	12-17

Date	Site	W/L	Score
10-13-91	NY	W	23-20
12-29-91	Hou	W	17-10 (WC)
1-2-94	Hou	W	24-0
12-24-94	Hou	W	24-10
12-17-95	Hou	W	23-6
12-1-96	NY	W	35-10
11-22-98	Tenn	L	3-24
12-1-03	NY	L	17-24
9-10-06	Tenn	L	16-23
12-23-07	Tenn	W	10-6
11-23-08	Tenn	L	13-34
9-27-09	NY	L	17-24
12-17-12	Tenn	W	14-10
10-6-13	Tenn	W	38-13

Date	Site	W/L	Score
12-14-14	Tenn	L	11-16
12-13-15	NYJ	L	8-30
12-2-18	Tenn	W	26-22
10-3-21	NYJ	L	24-27 OT
9-15-24	Tenn	L	17-24

Total Points: Titans 1,089, Jets 995 Longest Win Streak: 6 (last 1991-Longest Losing Streak: 4 (1968-69)

At Nissan Stadium: 4-4 At Giants Stadium: 2-3 At MetLife Stadium: 0-2 Series Sweeps: Titans (1960, 61,

62); Jets (1968, 69)



# vs. PHILADELPHIA EAGLES

# Regular Season: 5-8 (Home 3-3, Away 2-5) • Playoffs: 0-0

Date	Site	W/L	Score	
11-12-72	Hou	L	17-18	
12-16-79	Hou	L	20-26	
12-19-82	Phi	L	14-35	
10-2-88	Phi	L	23-32	
12-2-91	Hou	L	6-13	

Date	Site	W/L	Score
10-24-94	Phi	L	6-21
12-3-00	Phi	W	15-13
9-8-02	Tenn	W	27-24
11-19-06	Phi	W	31-13
10-24-10	Tenn	W	37-19

Date		Site	W/L	Score	
11-23	-14	Phi	L	24-43	
9-30-	18	Tenn	W	26-23	
12-4-2	22	Phi	L	10-35	

Total Points: Titans 256, Eagles 315 Longest Win Streak: 4 (2000-10) Longest Losing Streak: 6 (1972-94) At Nissan Stadium: 3-0 At Lincoln Financial Field: 1-2



## vs. PITTSBURGH STEELERS

Date

# Regular Season: 31-46 (Home 19-19, Away 12-27) • Playoffs: 1-3 (Home 1-1, Away 0-2)

9-20-70	Pitt	W	19-7
10-18-70	Hou	L	3-7
10-24-71	Pitt	L	16-23
12-5-71	Hou	W	29-3
10-15-72	Pitt	L	7-24
12-10-72	Hou	L	3-9
9-30-73	Hou	L	7-36
12-9-73	Pitt	L	7-33
10-6-74	Hou	L	7-13
12-1-74	Pitt	W	13-10
11-9-75	Pitt	L	17-24
11-24-75	Hou	L	9-32
11-21-76	Pitt	L	16-32
12-11-76	Hou	L	0-21
10-9-77	Hou	W	27-10
10-23-77	Pitt	L	10-27
10-23-78	Pitt	W	24-17
12-3-78	Hou	L	3-13
1-7-79	Pitt	L	5-34 (Champ)
9-9-79	Pitt	L	7-38
12-10-79	Hou	W	20-17
1-6-80	Pitt	L	13-27 (Champ)
9-7-80	Pitt	L	17-31

Site W/L Score

Date	Oite	44/L	OCOIC
12-4-80	Hou	W	6-0
10-26-81	Pitt	L	13-26
12-20-81	Hou	W	21-20
11-21-82	Hou	L	10-24
9-18-83	Hou	L	28-40
10-2-83	Pitt	L	10-17
11-4-84	Pitt	L	7-35
12-2-84	Hou	W	23-20 OT
9-22-85	Pitt	L	0-20
11-17-85	Hou	L	7-30
9-28-86	Hou	L	16-22 OT
11-16-86	Pitt	L	10-21
11-15-87	Pitt	W	23-3
12-20-87	Hou	W	24-16
10-16-88	Pitt	W	34-14
12-4-88	Hou	L	34-37
10-22-89	Hou	W	27-0
12-3-89	Pitt	W	23-16
12-31-89	Hou	L	26-23 OT (WC)
9-16-90	Pitt	L	9-20
12-30-90	Hou	W	34-14
11-24-91	Pitt	L	14-26
12-8-91	Hou	W	31-6
			1

Site W/L Score

Date	Site	W/L	Score
9-6-92	Hou	L	24-29
11-1-92	Pitt	L	20-21
11-28-93	Hou	W	23-3
12-19-93	Pitt	W	26-17
10-3-94	Pitt	L	14-30
11-6-94	Hou	L	9-12 OT
9-10-95	Hou	L	17-34
12-3-95	Pitt	L	7-21
9-29-96	Pitt	L	16-30
10-20-96	Hou	W	23-13
9-28-97	Pitt	L	24-37
12-21-97	Tenn	W	16-6
11-1-98	Pitt	W	41-31
11-15-98	Tenn	W	23-14
11-21-99	Tenn	W	16-10
1-2-00	Pitt	W	47-36
9-24-00	Pitt	W	23-20
11-5-00	Tenn	W	9-7
10-29-01	Pitt	L	7-34
11-25-01	Tenn	L	24-34
11-17-02	Tenn	W	31-23
1-11-03	Tenn	W	34-31 OT (Div)
9-28-03	Pitt	W	30-13

Date	Site	W/L	Score
9-11-05	Pitt	L	7-34
12-21-08	Tenn	W	31-14
9-10-09	Pitt	L	10-13 OT
9-19-10	Tenn	L	11-19
10-9-11	Pitt	L	17-38
10-11-12	Tenn	W	26-23
9-8-13	Pit	W	16-9
11-17-14	Tenn	L	24-27
11-16-17	Pit	L	17-40
10-25-20	Tenn	L	24-27
12-19-21	Pit	L	13-19
11-2-23	Pit	L	16-20

Total Points: Titans 1,406, Steelers

Longest Win Streak: 7 (1997-00) Longest Losing Streak: 5 (last 1994-96)

At Nissan Stadium: 6-4 At Heinz Field: 2-6

Series Sweeps: Titans (1987, 89, 93, 98, 99, 00); Steelers (1972, 73, 75, 76, 83, 85, 86, 92, 94, 95, 01)







# vs. SAN FRANCISCO 49ERS

# Regular Season: 6-9 (Home 3-5, Away 3-4) • Playoffs: 0-0

Date	Site	W/L	Score	Date	Site	W/L	Score
11-15-70	Hou	L	20-30	10-7-90	Hou	L	21-24
12-7-75	SF	W	27-13	12-25-93	SF	W	10-7
9-17-78	Hou	W	20-19	10-27-96	Hou	L	9-10
12-13-81	SF	L	6-28	10-3-99	SF	L	22-24
10-21-84	Hou	L	21-34	11-27-05	Tenn	W	33-22
11-8-87	SF	L	20-27	11-8-09	SF	W	34-27

Date	Site	W/L	Score
10-20-13	Tenn	L	17-31
12-17-17	SF	L	23-25
12-23-21	Tenn	W	20-17

**Total Points:** Titans 303, 49ers 338 **Longest Win Streak:** 2 (1975-78, 2005-09)

Longest Losing Streak: 4 (1981-90) At Nissan Stadium: 2-1 At Candlestick Park: 3-3 At Levi's Stadium: 0-1



# vs. SEATTLE SEAHAWKS

# Regular Season: 7-11 (Home 4-4, Away 3-7) • Playoffs: 1-0 (Home 1-0, Away 0-0)

Date	Site	W/L	Score	Date	Site	W/L	Score	Date	Site	W/L	Score	Total Points: Titans 380. Seah
11-20-77	Sea	W	22-10	12-2-90	Sea	L	10-13 OT	1-3-10	Sea	W	17-13	395
10-21-79	Sea	L	14-34	11-7-93	Hou	W	24-14	10-13-13	Sea	L	13-20	Longest Win Streak: 3 (1981-
10-5-80	Hou	L	7-26	12-11-94	Hou	L	14-16	9-24-17	Tenn	W	33-27	Longest Losing Streak: 5 (19
10-11-81	Hou	W	35-17	11-3-96	Sea	L	16-23	9-19-21	Sea	W	33-30 OT	At Nissan Stadium: 1-2
9-19-82	Hou	W	23-21	10-5-97	Sea	L	13-16	12-24-23	Tenn	L	17-20	At CenturyLink Field: 1-1
1-3-88	Hou	W	23-20 OT (WC)	11-29-98	Sea	L	18-20					At Lumen Field: 1-0
11-13-88	Sea	L	24-27	12-18-05	Tenn	L	24-28					



# vs. TAMPA BAY BUCCANEERS

# Regular Season: 10-3 (Home 8-0, Away 2-3) • Playoffs: 0-0

Date	Site	W/L	Score	Date	Site	W/L	Score	Date	Site
9-12-76	Hou	W	20-0	10-14-01	Tenn	W	31-28 OT	11-12-23	TB
10-19-80	Hou	W	20-14	12-28-03	Tenn	W	33-13		
11-27-83	TB	L	24-33	10-14-07	TB	L	10-13		
12-10-89	Hou	W	20-17	11-27-11	Tenn	W	23-17		
10-29-95	Hou	W	19-7	9-13-15	TB	W	42-14		
11-8-98	TB	W	31-22	10-27-19	Tenn	W	27-23		

eSiteW/LScoreTotal Points: Titans 306, Buccaneers12-23TBL6-20221

Longest Win Streak: 5 (1989-03) Longest Losing Streak: 1 (1983, 2007, 2023)

At Nissan Stadium: 4-0 At Raymond James Stadium: 2-2

V/Y/

# vs. WASHINGTON COMMANDERS

# Regular Season: 8-6 (Home 4-2, Away 4-4) • Playoffs: 0-0

Date	Site	W/L	Score
10-10-71	Wash	L	13-22
10-19-75	Hou	W	13-10
9-2-79	Wash	W	29-27
9-15-85	Wash	L	16-13
10-30-88	Hou	W	41-17
11-3-91	Wash	L	13-16 OT

Date	Site	W/L	Score
10-19-97	Tenn	W	28-14
10-30-00	Wash	W	27-21
10-6-02	Tenn	L	14-31
10-15-06	Wash	W	25-22
11-21-10	Tenn	L	16-19 OT
10-20-14	Wash	L	17-19

Date	Site	W/L	Score
12-22-18	Tenn	W	25-16
10-9-22	Was	W	21-17

Total Points: Titans 295, Commanders 267 Longest Win Streak: 2 (current, last 1997-00)

Longest Losing Streak: 2 (2010-14) At Nissan Stadium: 1-2 At Fedex Field: 3-1







# TITANS ALL-TIME FIRST-ROUND DRAFT PICKS

Year	Pick	Player	Pos.	College	Year	Pick	Player	Pos.	College
2024	7	JC Latham	Т	Alabama	1988	22	Lorenzo White	RB	Michigan State
2023	11	Peter Skoronski	OL	Northwestern	1987	3	Alonzo Highsmith	RB	Miami (Fla.)
2022	18	Treylon Burks	WR	Arkansas		20	Haywood Jeffires	WR	North Carolina State
2021	22	Caleb Farley	CB	Virginia Tech	1986	3	Jim Everett	QB	Purdue
2020	29	Isaiah Wilson	Т	Georgia	1985	3	Ray Childress	DE	Texas A&M
2019	19	Jeffery Simmons	DT	Mississippi State		11	Richard Johnson	DB	Wisconsin
2018	22	Rashaan Evans	LB	Alabama	1984	2	Dean Steinkuhler	Т	Nebraska
2017	5	Corey Davis	WR	Western Michigan	1983	9	Bruce Matthews	G	Southern California
	18	Adoree' Jackson	CB	Southern California	1982	8	Mike Munchak	G	Penn State
2016	8	Jack Conklin	Т	Michigan State	1981		(none)		
2015	2	Marcus Mariota	QB	Oregon	1980		(none)		
2014	11	Taylor Lewan	Т	Michigan	1979		(none)		
2013	10	Chance Warmack	G	Alabama	1978	1	Earl Campbell	RB	Texas
2012	20	Kendall Wright	WR	Baylor	1977	11	Morris Towns	Т	Missouri
2011	8	Jake Locker	QB	Washington	1976		(none)		
2010	16	Derrick Morgan	DE	Georgia Tech	1975	6	Robert Brazile	LB	Jackson State
2009	30	Kenny Britt	WR	Rutgers		15	Don Hardeman	RB	Texas A&M-Kingsville
2008	24	Chris Johnson	RB	East Carolina	1974		(none)		
2007	19	Michael Griffin	DB	Texas	1973	1	John Matuszak	DE	Tampa
2006	3	Vince Young	QB	Texas		14	George Amundson	RB	Iowa State
2005	6	Pacman Jones	CB	West Virginia	1972	6	Greg Sampson	DE	Stanford
2004		(none)			1971	3	Dan Pastorini	QB	Santa Clara
2003	28	Andre Woolfolk	CB	Oklahoma	1970	14	Doug Wilkerson	G	North Carolina Central
2002	15	Albert Haynesworth	DT	Tennessee	1969	15	Ron Pritchard	LB	Arizona State
2001		(none)		_	1968		(none)		
2000	30	Keith Bulluck	LB	Syracuse	1967	5	George Webster	LB	Michigan State
1999	16	Jevon Kearse	DE	Florida		23	Tom Regner	G	Notre Dame
1998	16	Kevin Dyson	WR	Utah	1966		Tommy Nobis	LB	Texas
1997	18	Kenny Holmes	DE	Miami (Fla.)	1965		Lawrence Elkins	TE	Baylor
1996	14	Eddie George	RB	Ohio State	1964		Scott Appleton	DT	Texas
1995	3	Steve McNair	QB	Alcorn State	1963		Danny Brabham	LB	Arkansas
1994	26	Henry Ford	DE	Arkansas	1962		Ray Jacobs	DT	Howard Payne
1993	13	Brad Hopkins	Т	Illinois	1961		Mlke Ditka	TE	Pittsburgh
1992		(none)			1960		Billy Cannon	HB	Loiusiana State
1991		(none)							
1990	15	Lamar Lathon	LB	Houston					
1989	23	David Williams	Т	Florida					



The Titans drafted Jeffery Simmons in the first round of the 2019 NFL Draft.





#### 2024

Rd.	Pick	Player	Pos.	College
1	7	JC Latham	Т	Alabama
2	38	T'Vondre Sweat	NT	Texas
3	71	(Traded to Arizona)		
4	106	Cedric Gray	LB	North Carolina
5a	142	(Traded to Carolina)		
5b	146	Jarvis Brownlee Jr.	CB	Louisville
6	182	Jha'Quan Jackson	WR	Tulane
7a	221	(Traded to Kansas City)		
7b	227	(Traded to Cleveland)		
7c	242	James Williams	LB	Miami (Fla.)
7d	252	Jaylen Harrell	OLB	Michigan

#### **Draft Notes**

General Manager: Ran Carthon

- 3 Pick traded to Arizona in 2023 (see 2023, 2a)
- 5a Pick traded to Carolina in 2022 for 7a and OL Dennis Daley
- 5b, 6 Picks and S Terrell Edmunds acquired (6 reacquired; see 7c)
- 5b, 6 Picks and S Terrell Edmunds acquired (6 reacquired; see 7c from Philadelphia in 2023 for S Kevin Byard
- 7a Pick and OL Dennis Daley acquired from Carolina in 2022 for 5a; traded to Kansas City in 2024 (see 7d)
- 7b Pick traded to Cleveland in 2024 for T Leroy Watson
- 7c Pick and DB Ugo Amadi acquired from Philadelphia in 2022 for 6 (see 5b)
- 7d Pick and CB L'Jarius Sneed acquired from Kansas City in 2024 for 7a and a third-round pick in 2025

## 2023

Rd.	Pick	Player	Pos.	College
1	11	Peter Skoronski	OL	Northwestern
2a	33	Will Levis	QB	Kentucky
2b	41	(Traded to Arizona)		
3a	72	(Traded to Arizona)		
3b	81	Tyjae Spears	RB	Tulane
4	110	(Traded to Atlanta)		
5	147	Josh Whyle	TE	Cincinnati
6a	186	Jaelyn Duncan	OL	Maryland
6b	189	(Traded to L.A. Rams)		
7	228	Colton Dowell	WR	Tennessee-Martin

#### **Draft Notes**

General Manager: Ran Carthon

- 2a, 3b Picks acquired from Arizona for 2b, 3a and a third-round pick in 2024
- 4 Pick traded to Atlanta in 2021 (see 2022, 2b)
- 6a Pick acquired from Atlanta in 2021 (see 2022, 2b)
- 6b Pick traded to L.A. Rams in 2022 for WR Robert Woods

## 2022

LULL	•			
Rd.	Pick	Player	Pos.	College
1a	18	Treylon Burks	WR	Arkansas
1b	26	(Traded to N.Y. Jets)		
2a	35	Roger McCreary	CB	Auburn
2b	58	(Traded to Atlanta)		
3a	69	Nicholas Petit-Frere	OL	Ohio State
3b	86	Malik Willis	QB	Liberty
3c	90	(Traded to Las Vegas)		
3d	101	(Traded to N.Y. Jets)		
4a	131	Hassan Haskins	RB	Michigan
4b	143	Chig Okonkwo	TE	Maryland
5a	163	Kyle Philips	WR	UCLA
5b	169	(Traded to Las Vegas)		
6a	204	Theo Jackson	S	Tennessee
6b	219	Chance Campbell	LB	Mississippi
7	247	(Traded to Miami)		

#### Draft Notes

General Manager: Jon Robinson

- 4b, 6b Awarded as a compensatory selections
- 1a, 3d Picks acquired from Philadelphia for WR A.J. Brown
- 2b Pick traded in 2021 with a fourth-round pick in 2023 to Atlanta for

WR Julio Jones and a sixth-round pick in 2023

- 2a, 3a, 5a Picks acquired from N.Y. Jets for 1b, 3d
- 3b Pick acquired from Las Vegas for 3c and 5b
- 7 Pick traded with T Isaiah Wilson to Miami in 2021 (see 2021 7a)

#### 2021

Rd.	Pick	Player	Pos.	College
1	22	Caleb Farley	CB	Virginia Tech
2	53	Dillon Radunz	Т	North Dakota State
3a	85	(Traded to Green Bay)		
3b	92	Monty Rice	ILB	Georgia
3c	100	Elijah Molden	CB	Washington
4a	109	Dez Fitzpatrick	WR	Louisville
4b	126	(Traded to Carolina)		
4c	135	Rashad Weaver	OLB	Pittsburgh
5	166	(Traded to Carolina)		
6a	185	(Traded to L.A. Chargers)		
6b	205	Racey McMath	WR	Louisiana State
6c	215	Brady Breeze	S	Oregon
7a	232	(Traded to Carolina)		
7b	249	(Traded to L.A. Rams)		

#### **Draft Notes**

General Manager: Jon Robinson

- 3b, 4c Picks acquired from Green Bay for 3a
- 3c Awarded as a compensatory selection
- 4a Pick acquired from Carolina for 4b, 5 and 7a
- 6a Pick acquired from Jacksonville in 2020 for OLB Kamalei Correa and 7b; traded to L.A. Chargers in 2020 for CB Desmond King II
- 6c Pick acquired from Kansas City in 2020 (see 2020, 7b)
- 7a Pick acquired from Miami for T Isaiah Wilson and a seventh-round choice in 2022; traded with 4b and 5 to Carolina for 4a
- 7b Pick and OLB Kamalei Correa traded to Jacksonville in 2020 for 6a

#### 2020

Rd.	Pick	Player	Pos.	College
1	29	Isaiah Wilson	Т	Georgia
2	61	Kristian Fulton	CB	Louisiana State
3	93	Darrynton Evans	RB	Appalachian State
4	135	(Traded to Miami)		
5	174	Larrell Murchison	DL	North Carolina State
6	208	(Traded to Green Bay)		
7a	224	Cole McDonald	QB	Hawaii
7b	237	(Traded to Kansas City)		
7c	243	Chris Jackson	DB	Marshall

# **Draft Notes**

General Manager: Jon Robinson

- 4 Pick traded to Miami in 2019 (see 2019, 6a)
- 6 Pick traded to Green Bay in 2019 for OLB Reggie Gilbert
- 7a Pick acquired in a 2019 trade with Cleveland for WR Taywan Taylor
- 7b Pick acquired in a trade with Denver for DT Jurrell Casey and then traded to Kansas City for a sixth-round choice in 2021

# 2019

Rd.	Pick	Player	Pos.	College
1	19	Jeffery Simmons	DT	Mississippi State
2	51	A.J. Brown	WR	Mississippi
3	82	Nate Davis	OL	Charlotte
4a	116	Amani Hooker	DB	lowa
4b	121	(Traded to N.Y. Jets)		
5a	157	(Traded to N.Y. Jets)		
5b	168	D'Andre Walker	OLB	Georgia
6a	188	David Long	LB	West Virginia
6b	191	(Traded to Baltimore)		
7	233	(Traded to Miami)		

# Draft Notes

General Manager: Jon Robinson

- 4a, 5b Picks acquired in a trade with N.Y. Jets for 4b and 5a
- 6a Pick and QB Ryan Tannehill acquired in a trade with Miami for a seventh-round pick (233 overall) and a fourth-round pick in 2020
- 6b Pick acquired in a trade with Baltimore for LB Kamalei Correa





#### 2018

Rd.	Pick	Player	Pos.	College
1a	22	Rashaan Evans	LB	Alabama
1b	25	(traded to Baltimore)		
2a	41	Harold Landry	OLB	Boston College
2b	57	(traded to Oakland)		
3	89	(traded to Oakland)		
4	125	(traded to Baltimore)		
5a	152	Dane Cruikshank	DB	Arizona
5b	162	(traded to Baltimore)		
6a	199	Luke Falk	QB	Washington State
6b	215	(acquired from Baltimore	and trad	ed back to Baltimore)
7	243	(traded to Kansas City)		

#### **Draft Notes**

General Manager: Jon Robinson

- 1a, 6b Picks acquired in a trade with Baltimore for 1b and 4 (6b later traded back to Baltimore)
- 2a Pick acquired in a trade with Oakland for 2b and 3
- 5a Pick acquired in a trade with Baltimore for 5b and 6b (6b originally traded from Baltimore to Tennessee before being traded back to Baltimore)
- 7 Pick traded to Kansas City in 2017 for defensive lineman David King

# 2017

2017				
Rd.	Pick	Player	Pos.	College
1a	5	Corey Davis	WR	Western Michigan
1b	18	Adoree' Jackson	CB	Southern California
2	52	(traded to Cleveland)		
3a	72	Taywan Taylor	WR	Western Kentucky
3b	83	(traded to New England)		
3c	100	Jonnu Smith	TE	Florida International
4	124	(Traded to New England)		
5a	155	Jayon Brown	LB	UCLA
5b	164	(Traded to Philadelphia)		
6a	200	(Traded to N.Y. Giants)		
6b	203	(Traded to Denver)		
6c	207	(Traded to Cincinnati)		
6d	214	(Traded to Philadelphia)		
6e	217	Corey Levin	OL	Chattanooga
7a	227	Josh Carraway	OLB	Texas Christian
7b	236	Brad Seaton	Т	Villanova
7c	241	Khalfani Muhammad	RB	California

## **Draft Notes**

General Manager: Jon Robinson

- 2 Pick traded to Cleveland during 2016 draft (see 2016, 1b)
- 3a, 6a Picks acquired in a trade with New England for 3b and 4
- $\, ^{\bullet}$  3c Compensatory selection; acquired in a trade with the Los Angeles Rams during the 2016 draft (see 2016, 1a)
- 5a Pick acquired in a trade with Philadelphia for 5b. 6d
- 6b Pick traded to Denver during 2016 draft (see 2016, 5b)
- 6c, 7c Picks acquired in a trade with the N.Y. Giants for 6a
- 6d Pick acquired in a trade with Atlanta in 2015 (see 2016, 6c)
- 6e, 7a Picks acquired in a trade with Cincinnati for 6c

# 2016

Rd.	Pick	Player	Pos.	College
1a	1	(traded to Los Angeles Ra	ıms)	_
1b	8	Jack Conklin	Т	Michigan State
1c	15	(traded to Cleveland)		_
2a	33	Kevin Dodd	OLB	Clemson
2b	43	Austin Johnson	DL	Penn State
2c	45	Derrick Henry	RB	Alabama
3a	64	Kevin Byard	S	Middle Tennessee State
3b	76	(traded to Cleveland)		
4a	100	(traded to Philadelphia)		
4b	113	(traded to Los Angeles Ra	ıms)	
5a	140	Tajae Sharpe	WR	Massachusetts
5b	157	LeShaun Sims	CB	Southern Utah
6a	176	(traded to Denver)		
6b	177	(traded to Los Angeles Rams)		

6c	193	Sebastian Tretola	G	Arkansas
7a	222	Aaron Wallace	OLB	UCLA
7b	253	Kalan Reed	CB	Southern Mississippi

#### **Draft Notes**

General Manager: Jon Robinson

- 1b, 6a Picks acquired in a trade with Cleveland for 1c, 3b and a 2017 second-round choice
- 1c, 2b, 2c, 3b Picks and 2017 first-round and third-round choices acquired in a trade with the L.A. Rams for 1a, 4b and 6b
- 4b Pick acquired in a trade with Philadelphia for 4a and RB DeMarco Murray
- 5b, 7b Picks acquired in a trade with Denver for 6a and a 2017 sixth-round choice
- $\bullet$  6c Pick and a 2017 sixth-round choice acquired in 2015 from Atlanta for G Andy Levitre.

#### 2015

Rd.	Pick	Player	Pos.	College
1	2	Marcus Mariota	QB	Oregon
2a	33	(traded to New York Giant	ts)	
2b	40	Dorial Green-Beckham	WR	Oklahoma
3	66	Jeremiah Poutasi	OL	Utah
4a	100	Angelo Blackson	DE	Auburn
4b	108	Jalston Fowler	FB	Alabama
5	138	David Cobb	RB	Minnesota
6a	177	Deiontrez Mount	OLB	Louisville
6b	208	Andy Gallik	С	Boston College
7a	219	(traded to New England)		
7b	245	Tre McBride	WR	William & Mary

#### **Draft Notes**

General Manager: Ruston Webster

- 2b, 4b, 7 Picks acquired from New York Giants for 2a.
- 6b Pick acquired in 2014 from New England for LB Akeem Ayers and 7a.

## 2014

Rd.	Pick	Player	Pos.	College
1	11	Taylor Lewan	Т	Michigan
2a	42	(traded to Philadelphia)		•
2b	54	Bishop Sankey	RB	Washington
3	77	(traded to San Francisco)		_
4a	112	DaQuan Jones	DL	Penn State
4b	122	Marqueston Huff	DB	Wyoming
5	151	Avery Williamson	LB	Kentucky
6a	178	Zach Mettenberger	QB	Louisiana State
6b	186	(traded to Washington)		
7	228	(traded to Washington)		

#### **Draft Notes**

General Manager: Ruston Webster

- ullet 2b, 4b Picks acquired in trade with Philadelphia for 2a.
- $\bullet$  3 Pick traded to San Francisco during 2013 draft (see 2013, 2a).
- 6a Pick acquired in trade with Washington for 6b and 7.

### 2013

Rd.	Pick	Player	Pos.	College	
1	10	Chance Warmack	G	Alabama	
2a	34	Justin Hunter	WR	Tennessee	
2b	40	(traded to San Francisco)			
3a	70	Blidi Wreh-Wilson	CB	Connecticut	
3b	97	Zaviar Gooden	LB	Missouri	
4	107	Brian Schwenke	С	California	
5	142	Lavar Edwards	DE	Louisiana State	
6a	176	(traded to Minnesota)			
6b	202	Khalid Wooten	CB	Nevada	
7a	216	(traded to San Francisco)			
7b	248	Daimion Stafford	S	Nebraska	
Draft Notes					

#### **Draft Notes**

General Manager: Ruston Webster





- 2a Pick acquired in trade with San Francisco for 2b, 7a and a third-round pick in 2014.
- 6a Pick traded to Minnesota in 2012 for a seventh-round pick in 2012.
- 3b, 6b, 7b Awarded as compensatory selections

#### 2012

Rd.	Pick	Player	Pos.	College
1	20	Kendall Wright	WR	Baylor
2	52	Zach Brown	LB	North Carolina
3	82	Mike Martin	DT	Michigan
4	115	Coty Sensabaugh	CB	Clemson
5a	145	Taylor Thompson	TE	Southern Methodist
5b	155	(traded to Miami)		
6	190	Markelle Martin	S	Oklahoma State
7a	211	Scott Solomon	DE	Rice
7b	227	(traded to Miami)		

#### Draft Notes

General Manager: Ruston Webster

- 5a Pick acquired in trade with Miami for 5b and 7b
- 7a Pick acquired in trade with Minnesota for a sixth-round choice in 2013

#### 2011

Rd.	Pick	Player	Pos.	College
1	8	Jake Locker	QB	Washington
2	39	Akeem Ayers	LB	UCLA
3	77	Jurrell Casey	DT	Southern California
4a	109	Colin McCarthy	LB	Miami (Fla.)
4b	130	Jamie Harper	RB	Clemson
5	142	Karl Klug	DL	lowa
6	175	Byron Stingily	Т	Louisville
7a	212	Zach Clayton	DT	Auburn
7b	251	Tommie Campbell	DB	California (Pa.)

#### **Draft Notes**

General Manager: Mike Reinfeldt

• 4b, 7b - Awarded as compensatory selections

#### 2010

Rd.	Pick	Player	Pos.	College
1	16	Derrick Morgan	DE	Georgia Tech
2	47	(traded to New England)		
3a	77	Damian Williams	WR	Southern California
3b	97	Rennie Curran	LB	Georgia
4a	104	Alterraun Verner	CB	UCLA
4b	111	(traded to Seattle)		
5	148	Robert Johnson	S	Utah
6a	176	Rusty Smith	QB	Florida Atlantic
6b	185	(traded to Seattle)		
6c	207	Myron Rolle	S	Florida State
7a	222	Marc Mariani	WR	Montana
7b	241	David Howard	DT	Brown

#### **Draft Notes**

General Manager: Mike Reinfeldt

- 3b, 6c, 7b Awarded as compensatory selections
- 2 Traded to New England in 2009 (see 2009 3a)
- 4a, 6a Picks acquired in trade with Seattle for RB LenDale White, DT Kevin Vickerson, 4b and 6b

### 2009

Rd.	Pick	Player	Pos.	College
1	30	Kenny Britt	WR	Rutgers
2	62	Sen'Derrick Marks	DT	Auburn
3a	89	Jared Cook	TE	South Carolina
3b	94	Ryan Mouton	CB	Hawaii
4a	130	Gerald McRath	LB	Southern Mississippi
4b	135	Troy Kropog	T/G	Tulane
5a	166	(Traded to Dallas)		
5b	173	Javon Ringer	RB	Michigan State

6a	203	Jason McCourty	CB	Rutgers
6b	206	Dominique Edison	WR	Stephen F. Austin
7a	239	Ryan Durand	G	Syracuse
7b	242	Nick Schommer	S	North Dakota State

#### **Draft Notes**

General Manager: Mike Reinfeldt

- 4b, 5b, 6b, 7b Awarded as compensatory selections
- 3a Pick acquired in trade with New England for second round pick in
- 5a Pick traded to Dallas (see 2008 4c)

#### 2008

	-			
Rd.	Pick	Player	Pos.	College
1	24	Chris Johnson	RB	East Carolina
2	54	Jason Jones	DL	Eastern Michigan
3	85	Craig Stevens	TE	California
4a	103	William Hayes	DE	Winston-Salem State
4b	124	(Traded to Washington)		
4c	126	Lavelle Hawkins	WR	California
4d	134	Stanford Keglar	LB	Purdue
5	157	(Traded to Washington)		
6	189	(Traded to Seattle)		
7	229	Cary Williams	CB	Washburn
D	ft NI-t			

#### **Draft Notes**

General Manager: Mike Reinfeldt

- 4d Awarded as compensatory selection
- 4a Pick acquired in trade with Washington for fourth round pick (#124 overall) and fifth round pick (#157 overall).
- 4b Traded to Washington (see 4a)
- 4c Pick acquired in trade with Dallas for Pacman Jones
- 5 Pick traded to Washington (see 4a)
- 6 Pick traded to Seattle for Bryce Fisher

## 2007

Rd.	Pick	Player	Pos.	College
1	19	Michael Griffin	S	Texas
2	50	Chris Henry	RB	Arizona
3	80	Paul Williams	WR	Fresno State
4a	115	Leroy Harris	G/C	North Carolina State
4b	128	Chris Davis	WR	Florida State
5	152	Antonio Johnson	DT	Mississippi State
6a	188	Joel Filani	WR	Texas Tech
6b	204	Jacob Ford	DE	Central Arkansas
6c	206	Ryan Smith	CB	Florida
7	223	Mike Otto	Т	Purdue

## **Draft Notes**

General Manager: Mike Reinfeldt

- 4b Pick acquired in trade with Baltimore for Steve McNair in 2006.
- 6b Pick acquired in trade with San Diego for Billy Volek in 2006.
- 6c Pick acquired in trade with Indianapolis for seventh round pick (#238 overall) in 2006. That selection was originally obtained from Indianapolis for Rocky Calmus.

# 2006

Rd.	Pick	Player	Pos.	College
1	3	Vince Young	QB	Texas
2a	39	(Traded to Philadelphia)		
2b	45	LenDale White	RB	Southern California
3	70	(Traded to Buffalo)		
4a	102	Calvin Lowry	S	Penn State
4b	116	Stephen Tulloch	LB	North Carolina State
5a	137	Terna Nande	LB	Miami (Ohio)
5b	169	Jesse Mahelona	DT	Tennessee
6	172	Jonathan Orr	WR	Wisconsin
7a	215	Cortland Finnegan	CB	Samford
7b	238	(Traded to Indianapolis)		
7c	245	Spencer Toone	LB	Utah
7d	246	Quinton Ganther	RB	Utah
Draft	Notes			





General Manager: Floyd Reese

- 5b, 7c and 7d awarded as compensatory selections
- 2a Pick traded to Philadelphia (see 2b)
- 2b Pick acquired from Philadelphia along with 2006 fourth round pick (116 overall) for the Titans second round pick (39 overall)
- 3 Pick traded to Buffalo for RB Travis Henry in 2005
- 7b Pick acquired from Indianapolis for LB Rocky Calmus in 2005 and traded back to Indianapolis for sixth round selection in 2007

# 2005

Rd.	Pick	Player	Pos.	College
1	6	Adam Jones	CB	West Virginia
2a	37	(Traded to Detroit)		
2b	41	Michael Roos	Т	Eastern Washington
3a	68	Courtney Roby	WR	Indiana
3b	96	Brandon Jones	WR	Oklahoma
4a	108	Vincent Fuller	S	Virginia Tech
4b	113	David Stewart	Τ	Mississippi State
4c	136	Roydell Williams	WR	Tulane
5a	142	Damien Nash	RB	Missouri
5b	150	Daniel Loper	Т	Texas Tech
6	179	Bo Scaife	TE	Texas
7	218	Reynaldo Hill	CB	Florida

#### **Draft Notes**

General Manager: Floyd Reese

- 3b and 4c awarded as compensatory selections
- 2a Pick traded to Detroit (see 2b)
- 2b Pick acquired from Detroit along with 2005 fourth round pick (113 overall) for the Titans second round pick (37 overall)
- 4b Pick acquired from Detroit (see 2b)
- 5b Pick acquired from Kansas City for DE Carlos Hall

#### 2004

Rd.	Pick	Player	Pos.	College
1	27	(Traded to Houston)		<del>-</del>
2a	40	Ben Troupe	TE	Florida
2b	42	Travis LaBoy	DE	Hawaii
2c	57	Antwan Odom	DE	Alabama
3a	71	Randy Starks	DT	Maryland
3b	92	Rich Gardner	CB	Penn State
4a	103	Bo Schobel	DE	Texas Christian
4b	124	Michael Waddell	CB	North Carolina
5a	138	Jacob Bell	G	Miami (Ohio)
5b	159	(Traded to Houston)		
5c	165	Robert Reynolds	LB	Ohio State
6	191	Troy Fleming	RB	Tennessee
7a	230	Jared Clauss	DT	Iowa
7b	239	Eugene Amano	С	S.E. Missouri State
7c	241	Sean McHugh	TE	Penn State

# Draft Notes

General Manager: Floyd Reese

- 5c, 7b, 7c awarded as compensatory selections
- 1 Pick traded to Houston (see 2a)
- 2a Pick acquired from Houston along with 2004 third round pick (71 overall), fourth round pick (103 overall) and fifth round pick (138 overall) for the Titans 2004 first round pick (27 overall) and fifth round pick (159 overall)
- 2b Pick acquired from New York Jets for WR Justin McCariens
- 3a Pick acquired in Houston trade (see 2a)
- 4a Pick acquired in Houston trade (see 2a)
- 5a Pick acquired in Houston trade (see 2a)
- 5b Pick traded to Houston (see 2a)

## 2003

Rd.	Pick	Player	Pos.	College
1	28	Andre Woolfolk	СВ	Oklahoma
2	60	Tyrone Calico	WR	Middle Tennessee State
3	93	Chris Brown	RB	Colorado
4	126	Rien Long	DT	Washington State

5a	154	Donnie Nickey	S	Ohio State
5b	164	(Traded to New England)		
6	201	(Traded to New England)		
7a	225	Todd Williams	Т	Florida State
7b	243	(Traded to New England)		

#### **Draft Notes**

General Manager: Floyd Reese

- 5a Pick acquired from New England along with 2003 seventh round pick (225 overall) for the Titans 2003 fifth round pick (164 overall), sixth round pick (201 overall) and seventh round pick (243 overall)
- 5b Pick traded to New England (see 5a)
- 6 Pick traded to New England (see 5a)
- 7a Pick acquired in New England trade (see 5a)
- 7b Pick traded to New England (see 5a)

## 2002

Rd.	Pick	Player	Pos.	College
1a	14	(Traded to N.Y. Giants)		<del>-</del>
1b	15	Albert Haynesworth	DT	Tennessee
2	45	Tank Williams	S	Stanford
3	77	Rocky Calmus	LB	Oklahoma
4a	110	Mike Echols	CB	Wisconsin
4b	115	Tony Beckham	CB	Wisconsin-Stout
4c	133	Rocky Boiman	LB	Notre Dame
5	151	Jake Schifino	WR	Akron
6	187	Justin Hartwig	G	Kansas
7a	225	Darrell Hill	WR	Northern Illinois
7b	240	Carlos Hall	DE	Arkansas

## **Draft Notes**

General Manager: Floyd Reese

- 4c awarded as compensatory selection
- 1a Pick traded to N.Y. Giants (see 1b)
- 1b Pick acquired from the New York Giants along with 2002 fourth round pick (115 overall) for the Titans 2002 first round pick (14 overall)
- 4b Pick acquired in Giants trade (see 1b)
- 7b Pick acquired from Green Bay for DT Rod Walker

# 2001

Rd.	Pick	Player	Pos.	College
1	29	(Traded to St. Louis)		_
2	60	Andre Dyson	CB	Utah
3	90	Shad Meier	TE	Kansas State
4	124	Justin McCareins	WR	Northern Illinois
5	159	Eddie Berlin	WR	Northern Iowa
6a	192	Dan Alexander	RB	Nebraska
6b	199	Adam Haayer	Т	Minnesota
7a	229	(Traded to Oakland)		
7b	232	Keith Adams	LB	Clemson

### **Draft Notes**

General Manager: Floyd Reese

- 6b, 7b awarded as compensatory selections
- 1 Pick traded to St. Louis for DE Kevin Carter
- 7a Pick traded to Oakland for C Gennaro DiNapoli

# 2000

Rd.	Pick	Player	Pos.	College
1	30	Keith Bulluck	LB	Syracuse
3a	68	Erron Kinney	TE	Florida
3b	93	Byron Frisch	DE	Brigham Young
4a	124	Bobby Myers	S	Wisconsin
4b	128	Peter Sirmon	LB	Oregon
5a	135	Aric Morris	S	Michigan State
5b	160	Frank Chamberlin	LB	Boston College
6	197	Robaire Smith	DE	Michigan State
7a	213	Mike Green	RB	Houston
7b	237	Wes Shivers	Т	Mississippi State

## **Draft Notes**

General Manager: Floyd Reese





- 4b awarded as compensatory selection
- 7a Pick acquired from Chicago for LB Lemanski Hall

# 1999

Rd.	Pick	Player	Pos.	College
1	16	Jevon Kearse	DE	Florida
2a	46	(Traded to New England)		
2b	52	John Thornton	DT	West Virginia
3	81	Zach Piller	G	Florida
4a	114	Brad Ware	S	Auburn
4b	117	Donald Mitchell	CB	Southern Methodist
5	151	Kevin Daft	QB	California-Davis
6	186	Darran Hall	WR	Colorado State
7	222	Phil Glover	LB	Utah

# **Draft Notes**

- General Manager: Floyd Reese
   2a Pick traded to New England (see 2b)
- 2b Pick acquired from New England along with 1999 fourth round pick (117 overall) for Titans 1999 second round pick (46 overall)
- 4b Pick acquired in New England trade (see 2b)



2024 Draft Class





# ALL-TIME TITANS/OILERS PICKS BY UNIVERSITY (1960-PRESENT)

School	Picks Picks	School	Picks	School	<u>Picks</u>	School	<u>Picks</u>
Texas	21	Southern Methodist	6	Mississippi Southern	2	La Verne	1
Alabama	15	Southern Mississippi	6	Nicholls State	2	Lake Forest	1
Auburn	15	Utah State	6	North Carolina A&T	2	Liberty	1
Oklahoma	15	Fresno State	5	North Dakota State	2	Marshall	1
Baylor	14	Iowa State	5	North Texas State	2	Maryland-Eastern Shore	1
Louisiana State	14	Jackson State	5	Northern Arizona	2	Massachusetts	1
Penn State	14	Louisiana Tech	5	Southwest Missouri	2	McMurry	1
Michigan State	13	Minnesota	5	Samford	2	Minnesota State-Mankato	1
Mississippi	13	New Mexico State	5	South Carolina State	2	Minnesota-Duluth	1
Rice	13	Texas Tech	5	South Dakota State	2	Morningside	1
Georgia	12	Washington State	5	Southern	2	North Dakota	1
Houston	12	Arizona State	4	Texas A&M-Kingsville	2	Northeast Louisiana	1
Miami (Fla.)	12	Boston College	4	Toledo	2	Northeast Missouri	1
Mississippi State	12	Brigham Young	4	Troy State	2	Northeast Oklahoma	1
Southern California	12	Cincinnati	4	Texas-El Paso	2	Northern Colorado	1
Tennessee	12	Colorado	4	Wake Forest	2	Northern Iowa	1
Texas A&M	12	Colorado State	4	Wyoming	2	Northwest Missouri State	1
Northwestern	11	Lamar	4	Air Force	1	New Mexico Highlands	1
		Prairie View	4	Akron	1	Nevada	1
Clemson	10			-	-		1
Florida State	10	Syracuse	4	Alabama-Birmingham	1	Oregon State	1
Illinois	10	Tennessee State	4	Angelo State	1	Ottawa	1
Michigan	10	Texas Southern	4	Appalachian State	1	Pacific West	1
Pittsburgh	10	Tulsa	4	Arkansas AM&N	1	Panhandle A&M	1
Purdue	10	Virginia	4	Arkansas Tech	1	Pepperdine	1
Stanford	10	Virginia Tech	4	Augustana	1	Portland State	1
Wisconsin	10	Western Kentucky	4	Austin Peay	1	Richmond	1
Florida	9	East Carolina	3	Bemidji State	1	Sam Houston State	1
Missouri	9	Florida A&M	3	Benedict	1	Santa Clara	1
Notre Dame	9	Johnson Smith	3	Bishop	1	Shepherd	1
Texas Christian	9	McNeese State	3	Boise State	1	Simpson	1
West Virginia	9	Montana	3	Boston University	1	Southeast Louisiana	1
Arizona	8	Morgan State	3	Brown	1	Southeast Missouri State	1
California	8	New Mexico	3	Cal State-Chico	1	Southern Illinois	1
Grambling State	8	North Carolina Central	3	California, Pa.	1	Southern Utah	1
Iowa	8	Northern Illinois	3	Cameron	1	St. Ambrose	1
Miami (Ohio)	8	Northwestern State (La.)	3	Central Arkansas	1	Tampa	1
Nebraska	8	Rutgers	3	Central Florida	1	Temple	1
Ohio State	8	Southwest Texas State	3	Charlotte	1	Tennessee-Martin	1
UCLA	8	Stephen F. Austin	3	Cheyney	1	Texas A&I	1
Utah	8	West Texas State	3	Concordia College (Minn.)	1	Vanderbilt	1
Kentucky	7	Abilene Christian	2	Connecticut	1	Villanova	1
Louisville	7	Alabama State	2	Detroit	1	Virginia State	1
North Carolina	7	Ball State	2	Drake	1	Washburn	1
North Carolina State	7	Bowling Green	2	East Texas State	1	Washington (Mo.)	1
Oklahoma State	7	California-Davis	2	Eastern Michigan	1	West Texas State	1
Oregon	7	Chattanooga	2	Eastern New Mexico	1	West Virginia State	1
Tulane	7	Duke	2	Eastern Washington	1	West Virginia Tech	1
Washington	7	Humboldt State	2	Florida Atlantic	1	Western Michigan	1
Alcorn State	6	Indiana	2	Florida International	1	Whittier	1
Arkansas	6	Kansas State	2	George Washington	1	Widener	1
Georgia Tech	6	Kent State	2	Hardin-Simmons	1	Wiley	1
Hawaii	6	Lincoln	2	Howard Payne	1	William & Mary	1
Kansas	6	Marquette	2	Idaho	1	Winston-Salem State	1
		Memphis State		Jacksonville State		Wisconsin-Oshkosh	1
Maryland South Carolina	6 6	Middle Tennessee State	2 2		1 1	Wisconsin-Oshkosh Wisconsin-Stout	1 1
South Carollia	O	whome refinessee state	4	Kalamazoo	ı	vviacoriairi-atout	1





# TITANS TRADE HISTORY SINCE 1997

# **2024 TRADES**

Trade Date/Teams	Compensation	0	verall	Player Selected	Note
1. March 29, 2024	-			·	
Tennessee Receives:	Player:	CB L'Jarius Sneed			
	Draft Choice:	Round 7, 2024 #2	252	OLB Jaylen Harrell	
Kansas City Receives:	Draft Choice:	, -	221	(T Travis Clayton)	Pick originally from Carolina; traded to Buffalo
	Draft Choice:	Round 3, 2025			
2. April 12, 2024					
Tennessee Receives:	Player:	T Leroy Watson			
Cleveland Receives:	Draft Choice:	•	227	CB Myles Harden	
				•	
3. Aug. 27, 2024					
Tennessee Receives:	Draft Choice:	Round 7, 2025			
Green Bay Receives:	Player:	QB Malik Willis			
4. Aug. 28, 2024					
Tennessee Receives:	Player:	LB Ernest Jones IV			0 199
	Draft Choice:	Round 6, 2026			Conditional
L.A. Rams Receive:	Draft Choice:	Round 5, 2026			
5. Aug. 29, 2024					
Tennessee Receives:	Draft Choice:	Round 7, 2026			
L.A. Chargers Receive:	Player:	DB Elijah Molden			
-	•	•			
6. Oct. 24, 2024					
Tennessee Receives:	Draft Choice:	Round 5, 2025			Conditional
Kansas City Receives:	Player:	WR DeAndre Hopkir	ns		
7. Oct. 24, 2024					
Tennessee Receives:	Player:	Jerome Baker			
Occalle Describer	Draft Choice:	Round 4, 2025			
Seattle Receives:	Player:	LB Ernest Jones IV			
		_			
		2	いつて	TRADES	

# **2023 TRADES**

Trade Date/Teams	Compensation		Overa	II Player Selected	Note
1. April 28, 2023 (Draft D	ay Trade)			-	
Tennessee Receives:	Draft Choice: Draft Choice:	Round 2, 2023 Round 3, 2023	#33 #81	QB Will Levis RB Tyjae Spears	Pick originally from Houston Pick originally from Detroit
Arizona Receives:	Draft Choice: Draft Choice: Draft Choice:	Round 2, 2023 Round 3, 2023 Round 3, 2024	#41 #72 #71	OLB B.J. Ojulari DB Garrett Williams G Isaiah Adams	
2. Aug. 29, 2023					
Tennessee Receives:	Player:	K Nick Folk			
New England Receives:	Draft Choice:	Round 7, 2025			
3. Oct. 23, 2023					
Tennessee Receives:	Player: Draft Choice: Draft Choice:	S Terrell Edmund Round 5, 2024 Round 6, 2024	ds #146 #182	CB Jarvis Brownlee Jr. WR Jha'Quan Jackson	Pick originally from Minnesota Tennessee's original pick reacquired
Philadelphia Receives:	Player:	S Kevin Byard			•

# **2022 TRADES**

Trade Date/Teams	Compensation		Overal	I Player Selected	Note
1. March 23, 2022					
Tennessee Receives:	Player:	WR Robert Wood	ds		
L.A. Rams Receive:	Draft Choice:	Round 6, 2023	#189	OLB Ochaun Mathis	
2. April 28, 2022 (Draft D	ay Trade)				
Tennessee Receives:	Draft Choice: Draft Choice:	Round 1, 2022 Round 3, 2022	#18 #101	WR Treylon Burks (TE Jeremy Ruckert)	Pick originally from New Orleans Pick originally a New Orleans compensatory selection; traded to NY Jets
Philadelphia Receives:	Player:	WR A.J. Brown			
3. April 28, 2022 (Draft D	ay Trade)				
Tennessee Receives:	Draft Choice: Draft Choice:	Round 2, 2022 Round 3, 2022	#35 #69	CB Roger McCreary OL Nicholas Petit-Frere	





		TITANS TD	VUE 1	IISTORY SINCE 19	97
		IIIANS IK	:\UE-11	IIDTUKT DINCE 12	
	Draft Choice:	Round 5, 2022	#163	WR Kyle Philips	Pick originally from Pittsburgh
N.Y. Jets Receive:	Draft Choice: Draft Choice:	Round 1, 2022 Round 3, 2022	#26 #101	OLB Jermaine Johnson TE Jeremy Ruckert	Pick originally a New Orleans compensatory selection
4. April 29, 2022 (Draft D					
Tennessee Receives:	Draft Choice:	Round 3, 2022	#86	QB Malik Willis	
Las Vegas Receives:	Draft Choice: Draft Choice:	Round 3, 2022 Round 5, 2022	#90 #169	G Dylan Parham (RB Ty Chandler)	Pick traded to Minnesota
5. Aug. 17, 2022					
Tennessee Receives:	Player:	S Tyree Gillespie			
Las Vegas Receives:	Draft Choice:	Round 7, 2024			Trade conditions not met
6. Aug. 24, 2022 Tennessee Receives:	Player:	DB Ugo Amadi			
Termessee receives.	Draft Choice:	Round 7, 2024	#242	LB James Williams	
Philadelphia Receives:	Draft Choice:	Round 6, 2024	#182	(WR Jha'Quan Jackson)	Pick reacquired by Tennessee on Oct. 23, 2023
7. Aug. 29, 2022					
Tennessee Receives:	Player:	OL Dennis Daley			
	Draft Choice:	Round 7, 2024	#221	(T Travis Clayton)	Pick traded to Buffalo through Kansas City
Carolina Receives:	Draft Choice:	Round 5, 2024	#142	(WR Anthony Gould)	Pick traded to Indianapolis
			<u>2021</u>	<u>TRADES</u>	
Trade Date/Teams	Compensation		Overall	Player Selected	Note
1. March 17, 2021 Tennessee Receives:	Draft Choice:	Round 7, 2021	#232	(DT Phil Hoskins)	Pick originally from Atlanta; traded to Carolina
Miami Receives:	Player:	T Isaiah Wilson	#232	(DT PIIII HOSKIIIS)	Fick originally from Atlanta, traded to Carolina
WildTill Treceives.	Draft Choice:	Round 7, 2022	#247	QB Skylar Thompson	
2. April 30, 2021 (Draft D	ay Trade)				
Tennessee Receives:	Draft Choice:	Round 3, 2021	#92	ILB Monty Rice	
	Draft Choice:	Round 4, 2021	#135	OLB Rashad Weaver	
Green Bay Receives:	Draft Choice:	Round 3, 2021	#85	WR Amari Rodgers	
3. May 1, 2021 (Draft Day					
Tennessee Receives:	Draft Choice:	Round 4, 2021	#109	WR Dez Fitzpatrick	Pick originally from Houston
Carolina Receives:	Draft Choice:	Round 4, 2021 Round 5, 2021	#126	RB Chuba Hubbard	
	Draft Choice: Draft Choice:	Round 5, 2021 Round 7, 2021	#166 #232	DB Keith Taylor DT Phil Hoskins	Pick originally from Atlanta through Miami
	Dian Choice.	Round 1, 2021	#232	DITIMITIOSKIIS	Tick originally from Atlanta through whathi
4. June 6, 2021					
Tennessee Receives:	Player:	WR Julio Jones	"400	01.1.1.5	
Atlanta Dagaiyaa	Draft Choice:	Round 6, 2023	#186	OL Jaelyn Duncan	
Atlanta Receives:	Draft Choice: Draft Choice:	Round 2, 2022 Round 4, 2023	#58 #110	LB Troy Andersen	) Pick traded to Indianapolis
	Dian Onoice.	110unu 4, 2023		,	Trick traded to indianapolis
			<u>2020</u>	<u>TRADES</u>	
Trade Date/Teams	Compensation		Overall	Player Selected	Note
1. March 19, 2020					
Tennessee Receives:	Draft Choice:	Round 7, 2020	#237	(CB Thakarius Keyes)	Pick originally from New England; traded to Kansas City
Denver Receives:	Player:	DT Jurrell Casey			
2. April 25, 2020 (Draft D	ay Trade)				
Tennessee Receives:	Draft Choice:	Round 6, 2021	#215	S Brady Breeze	
Kansas City Receives:	Draft Choice:	Round 7, 2020	#237	CB Thakarius Keyes	Pick originally from New England through Denver
3. Oct. 14, 2020					
Tennessee Receives:	Draft Choice:	Round 6, 2021	#185	(LB Nick Niemann)	Pick traded to L.A. Chargers
Jacksonville Receives:	Draft Choice: Player:	Round 7, 2021 OLB Kamalei Co	#249 rrea	(WR Ben Skowronek)	Pick traded to L.A. Rams
4 Nov 2 2020					
4. NOV. Z. ZUZU					
4. Nov. 2, 2020 Tennessee Receives:	Player:	CB Desmond Kin	g II		





# **TITANS TRADE HISTORY SINCE 1997**

# **2019 TRADES**

Trade Date/Teams	Compensation		Overall	Player Selected	Note
1. March 15, 2019	·			•	
Tennessee Receives:	Player:	QB Ryan Tannel	hill		
	Draft Choice:	Round 6, 2019	#188	LB David Long Jr.	
Miami Receives:	Draft Choice:	Round 7, 2019	#233	RB Chandler Cox	
	Draft Choice:	Round 4, 2020	#135	(G Kevin Dotson)	Pick traded to Pittsburgh
2. April 27, 2019 (Draft	Day Trade)				
Tennessee Receives:	Draft Choice:	Round 4, 2019	#116	DB Amani Hooker	Pick originally from Miami through New Orleans
	Draft Choice:	Round 5, 2019	#168	OLB D'Andre Walker	Pick originally from New Orleans
N.Y. Jets Receive:	Draft Choice:	Round 4, 2019	#121	TE Trevon Wesco	,
	Draft Choice:	Round 5, 2019	#157	LB Blake Cashman	
3. August 29, 2019					
Tennessee Receives:	Player:	OLB Reggie Gill	pert		
Green Bay Receives:	Draft Choice:	Round 6, 2020	#208	C Jake Hanson	
4. August 31, 2019					
Tennessee Receives:	Draft Choice:	Round 7, 2020	#224	QB Cole McDonald	
Cleveland Receives:	Player:	WR Taywan Tay	lor		
			2018	TRADES	
Trade Date/Teams	Compensation		Overall	Player Selected	Note
1. April 26, 2018 (Draft	Day Trade)			•	
Tennessee Receives:	Draft Choice:	Round 1, 2018	#22	LB Rashaan Evans	Pick originally from Kansas City through Buffalo
	Draft Choice:	Round 6, 2018	#215	(C Bradley Bozeman)	Pick traded back to Baltimore
Baltimore Receives:	Draft Choice:	Round 1, 2018	#25	TE Hayden Hurst	
	Draft Choice:	Round 4, 2018	#125	(DB Avonte Maddox)	Pick traded to Philadelphia
2. April 27, 2018 (Draft	Day Trade)				
Tennessee Receives:	Draft Choice:	Round 2, 2018	#41	OLB Harold Landry III	
Oakland Receives:	Draft Choice:	Round 2, 2018	#57	DT P.J. Hall	
	Draft Choice:	Round 3, 2018	#89	(T Joseph Noteboom)	Pick traded to L.A. Rams

#### 3. April 28, 2018 (Draft Day Trade) Tennessee Receives: Draft Choice:

Draft Choice:

	Draft Choice:	Round 6, 2018	#215	C Bradley Bozeman	Pick originally from Baltimore
4. August 28. 2018					

#162

Round 5, 2018 #152

Round 5, 2018

# 4. August 28, 2018 Tennessee Receives:

Baltimore Receives:

T. August Lo, Lo 10					
Tennessee Receives:	Player:			LB Kamalei Correa	
Baltimore Receives:	Draft Choice:	Round 6, 2019	#191	(DB Marcus Epps)	Pick traded to Minnesota

# **2017 TRADES**

DB Dane Cruikshank

WR Jordan Lasley

Trade Date/Teams	Compensation		Overal	I Player Selected	Note				
1. April 28, 2017 (Draft Day Trade)									
Tennessee Receives:	Draft Choice: Draft Choice:	Round 3, 2017 Round 6, 2017	#72 #200	WR Taywan Taylor (T Adam Bisnowaty)	Pick originally from Carolina Pick traded to N.Y. Giants; originally from Indianapolis				
New England Receives:	Draft Choice: Draft Choice:	Round 3, 2017 Round 4, 2017	#83 #124	DE Derek Rivers (LB Jalen Reeves-Maybir	n) Pick traded to Detroit				
2. April 29, 2017 (Draft Day Trade)									
Tennessee Receives:	Draft Choice:	Round 5, 2017	#155	LB Jayon Brown					
Philadelphia Receives:	Draft Choice: Draft Choice:	Round 5, 2017 Round 6, 2017	#164 #214	(G Isaac Asiata) DT Elijah Qualls	Pick traded to Miami Pick originally from Atlanta				
3. April 29, 2017 (Draft Day Trade)									
Tennessee Receives:	Draft Choice: Draft Choice:	Round 6, 2017 Round 7, 2017	#207 #241	(DB Brandon Wilson) RB Khalfani Muhammad	Pick traded to Cincinnati				
N.Y. Giants Receive:	Draft Choice:	Round 6, 2017	#200	T Adam Bisnowaty	Pick originally from Indianapolis through New England				





		TITANS TR	ADE H	IISTORY SINCE 19	97
4. April 29, 2017 (Draft Da	v Trade)				
Tennessee Receives:	Draft Choice:	Round 6, 2017	#217	OL Corey Levin	Compensatory pick
	Draft Choice:	Round 7, 2017	#227	OLB Josh Carraway	,
Cincinnati Receives:	Draft Choice:	Round 6, 2017	#207	DB Brandon Wilson	Pick originally from N.Y. Giants
5. Sept. 1, 2017					
Tennessee Receives:	Player:	DE David King			
Kansas City Receives:	Draft Choice:	Round 7, 2018	#243	(DB Keion Crossen)	Conditional draft choice; traded to New England
			<u>2016</u>	<u>TRADES</u>	
Trade Date/Teams	Compensation		Overal	Player Selected	Note
I. March 9, 2016	Discours	DD D - M M -			
Tennessee Receives:	Player: Draft Choice:	RB DeMarco Mu Round 4, 2016	rray #113	(LB Nick Kwiatkoski)	Pick traded from Tennessee to Los Angeles to Chicago
Philadelphia Receives:	Draft Choice:	Round 4, 2016	#100	(QB Connor Cook)	Pick traded from Philadelphia to Cleveland to Oakland
) Amril 44 0040					
2. April 14, 2016	Droft Chair	Doug 14 0040	ша г	(M/D Corres Calanas)	Diek traded from Torroson to Olympia d
Tennessee Receives:	Draft Choice: Draft Choice: Draft Choice:	Round 1, 2016 Round 2, 2016 Round 2, 2016	#15 #43 #45	(WR Corey Coleman) DL Austin Johnson RB Derrick Henry	Pick traded from Tennessee to Cleveland Pick originally from Philadelphia
	Draft Choice: Draft Choice:	Round 3, 2016 Round 1, 2017	#76 #5	(T Shon Coleman) WR Corey Davis	Pick traded from Tennessee to Cleveland
	Draft Choice:	Round 3, 2017	#100	TE Jonnu Smith	Compensatory pick
A. Rams Receive:	Draft Choice:	Round 1, 2016	#1	QB Jared Goff	
	Draft Choice:	Round 4, 2016	#113	(LB Nick Kwiatkoski)	Pick originally from Philadelphia; traded from Lo Angeles to Chicago
	Draft Choice:	Round 6, 2016	#177	TE Temarrick Hemingway	
3. April 28, 2016 (Draft Da		<b>B</b>	""	T. I. O	B. J
ennessee Receives:	Draft Choice:	Round 1, 2016	#8	T Jack Conklin	Pick originally from Miami through Philadelphia
Navaland Dagaina	Draft Choice:	Round 6, 2016	#176	(RB Andy Janovich)	Pick traded from Tennessee to Denver
Cleveland Receives:	Draft Choice: Draft Choice:	Round 1, 2016 Round 3, 2016	#15 #76	WR Corey Coleman T Shon Coleman	Pick originally from Los Angeles Pick originally from Los Angeles
	Draft Choice:	Round 2, 2017	#76 #52	QB DeShone Kizer	Fick originally from Los Arigeles
4. April 30, 2016 (Draft Da	v Trade)				
Tennessee Receives:	Draft Choice:	Round 5, 2016	#157	CB LeShaun Sims	Pick originally from N.Y. Jets
	Draft Choice:	Round 7, 2016	#253	CB Kalan Reed	3 ,
Denver Receives:	Draft Choice:	Round 6, 2016	#176	RB Andy Janovich	Pick originally from Cleveland
	Draft Choice:	Round 6, 2017	#203	RB De'Angelo Henderson	
5. Aug. 16, 2016					
ennessee Receives:	Player:	G/T Dennis Kelly			
Philadelphia Receives:	Player:	WR Dorial Green		n	
			<u>2015</u>	TRADES	
Trade Date/Teams	Compensation		Overal	Player Selected	Note
1. May 1, 2015 (Draft Day					
Tennessee Receives:	Draft Choice:	Round 2, 2015	#40	WR Dorial Green-Beckhar	n
	Draft Choice:	Round 4, 2015	#108	FB Jalston Fowler	Photo and also alles from 15
New York Giants Receive:	Draft Choice: Draft Choice:	Round 7, 2015 Round 2, 2015	#245 #33	WR Tre McBride S Landon Collins	Pick originally from Denver
Sont 4 2015					
2. Sept. 4, 2015 Fennessee Receives:	Draft Choice:	Round 6, 2016	#193	G Sebastian Tretola	
Atlanta Receives:	Draft Choice:	Round 6, 2017 G Andy Levitre	#214	(DT Elijah Qualls)	Pick traded to Philadelphia
	Player:	5 Andy Leville			
3. Sept. 6, 2015	Di .	DD T			
Tennessee Receives: Cleveland Receives:	Player: Draft Choice:	RB Terrance West Conditional 2016		(none)	Conditions not met for Cleveland to receive pick
Olovolaria recocivos.					
olovolaria recolivos.			204.4	TDADES	
olovolatia (vocotroci			<u>2014</u>	TRADES	





		TITANS TR	ADE H	IISTORY SINCE IS	997
1. May 9, 2014 (Draft Day	/ Trade)				
Tennessee Receives:	Draft Choice:	Round 2, 2014	#54	RB Bishop Sankey	
	Draft Choice:	Round 4, 2014	#122	DB Marqueston Huff	
Philadelphia Receives:	Draft Choice:	Round 2, 2014	#42	WR Jordan Matthews	
2. May 10, 2014 (Draft Da	ay Trade)				
Tennessee Receives:	Draft Choice:	Round 6, 2014	#178	QB Zach Mettenberger	
Washington Receives:	Draft Choice:	Round 6, 2014	#186	RB Lache Seastrunk	
	Draft Choice:	Round 7, 2014	#228	K Zach Hocker	
3. Aug. 30, 2014	D " O :	0 "" 10045	D: 1	,	0 100
Tennessee Receives: Dallas Receives:	Draft Choice: Player:	Conditional 2015 DE Lavar Edward		(none)	Conditions not met for Tennessee to receive pick
Dallas Mcccives.	i layer.	DE Lavai Edward	13		
4. Oct. 22, 2014					
Tennessee Receives:	Draft Choice:	Round 6, 2015	#208	C Andy Gallik	
New England Receives:	Player: Draft Choice:	LB Akeem Ayers Round 7, 2015	#219	(ILB Hayes Pullard)	Pick traded to Cleveland
			<u>2013</u>	TRADES	
Trade Date/Teams	Compensation		Overall	I Player Selected	Note
1. April 26, 2013 (Draft D			Overall	i i idyel Selecteu	HACIE
Tennessee Receives:	Draft Choice:	Round 2, 2013	#34	WR Justin Hunter	
San Francisco Receives:	Draft Choice:	Round 2, 2013	#40	DE Cornellius Carradine	
	Draft Choice:	Round 7, 2013	#216	(WR Charles Johnson)	Pick by Green Bay after trade from San Francisco
	Draft Choice:	Round 3, 2014	#77	LB Chris Borland	
			<u>2012</u>	TRADES	
Trade Date/Teams	Compensation		Overal	I Player Selected	Note
1. April 28, 2012 (Draft D					
Tennessee Receives	Draft Choice:	Round 5, 2012	#145	TE Taylor Thompson	
Miami Receives:	Draft Choice: Draft Choice:	Round 5, 2012 Round 7, 2012	#155 #227	LB Josh Kaddu WR Rishard Matthews	
2. April 28, 2012 (Draft D	av Trado)				
Tennessee Receives:	Draft Choice:	Round 7, 2012	#211	DE Scott Solomon	
Minnesota Receives:	Draft Choice:	Round 6, 2013	#176	(T David Quessenberry)	Pick by Houston after trade from MIN to AZ to OAK to HOU
			2011	TRADES	
Trade Date/Teams	Compensation		Overal	Player Selected	Note
1. Sept. 3, 2011 Tennessee Receives:	Player:	FB Quinn Johnso	n		
Green Bay Receives:	Draft Choice:	Conditional 2012		(none)	Conditions not met for Green Bay to receive pick
			2010	TRADES	
	_				
Trade Date/Teams	Compensation		Overal	Player Selected	Note
1. April 24, 2010 (Draft D		Down J 4 0040	4404	CD Altagram Varia	
Tennessee Receives:	Draft Choice: Draft Choice:	Round 4, 2010 Round 6, 2010	#104 #176	CB Alterraun Verner	
Seattle Receives:	Draft Choice:	Round 6, 2010 Round 4, 2010	#176 #111	QB Rusty Smith DB Walter Thurmond	
Coattio Motorvos.	Draft Choice:	Round 6, 2010	#111	TE Anthony McCoy	
	Player: Player:	RB LenDale Whit	te	127 and only indeed	
	·, -···			TDADES	
			<u>2009</u>	TRADES	
Trade Date/Teams	Compensation		<u>Ove</u> ral	Player Selected	Note
1. April 26, 2009 (Draft D	ay)				
Tennessee Receives:	Draft Choice:	Round 3, 2009	#89	TE Jared Cook	Diale latenting ded to Adinor
New England Receives:	Draft Choice:	Round 2, 2010	#47	(LB Daryl Washington)	Pick later traded to Arizona





# **TITANS TRADE HISTORY SINCE 1997**

## **2008 TRADES**

Trade Date/Teams	Compensation		Overal	I Player Selected	Note
1. April 26, 2008 (Draft I					
Tennessee Receives:	Draft Choice:	Round 4, 2008	#126	WR Lavelle Hawkins	
Dallas Receives:	Player:	CB Pacman Jone	es		
	Draft Choice:	Round 5, 2009	#166	DB Michael Hamlin	
2. April 27, 2008 (Draft I	Tav)				
Tennessee Receives:	Draft Choice:	Round 4, 2008	#103	DE William Hayes	Pick originally from Atlanta
Washington Receives:	Draft Choices:	Round 4, 2008	#124	CB Justin Tryon	
Ç	Draft Choice:	Round 5, 2008	#157	(G Roy Schuening)	Pick later traded to St. Louis
			2007	TRADES	
Trade Date/Teams	Compensation		Overal	I Player Selected	Note
1. Sept. 11, 2007	00				
Tennessee Receives:	Player:	DE Bryce Fisher			
Seattle Receives:	Draft Choice:	Round 6, 2008	#189	LS Tyler Schmitt	
			2006	TRADES	
Trade Date/Teams	Compensation		Overal	I Player Selected	Note
1. April 29, 2006 (Draft I					
Tennessee Receives:	Draft Choice:	Round 2, 2006	#45	RB LenDale White	
	Draft Choice:	Round 4, 2006	#116	LB Stephen Tulloch	
Philadelphia Receives:	Draft Choice:	Round 2, 2006	#39	T Winston Justice	
2. April 30, 2006 (Draft I	Day)				
Tennessee Receives:	Draft Choice:	Round 6, 2007	#206	CB Ryan Smith	
Indianapolis Receives:	Draft Choice:	Round 7, 2006	#238	CB T.J. Rushing	Pick originally obtained from Ind. for Rocky Calmu
3. June 9, 2006					
Tennessee Receives: Baltimore Receives:	Draft Choice: Player:	Round 4, 2007 QB Steve McNair	#128 r	WR Chris Davis	
4. Sept. 20, 2006					
Tennessee Receives:	Draft Choice:	Round 6, 2007	#204	DE Jacob Ford	
San Diego Receives:	Player:	QB Billy Volek	<i>"</i> 201	DE 00000 1 010	
			<u>2005</u>	TRADES	
Trade Date/Teams	Compensation		Overal	I Player Selected	Note
1. April 6, 2005					
Tennessee Receives: Kansas City Receives:	Draft Choice: Player:	Round 5, 2005 DE Carlos Hall	#150	T Daniel Loper	
2 April 23 2005 (Droft I	)av)				
2. April 23, 2005 (Draft I Tennessee Receives:	Draft Choice:	Round 2, 2005	#41	T Michael Roos	
Termessee Neceives.	Draft Choice:	Round 4, 2005	#113	T David Stewart	
Detroit Receives:	Draft Choice:	Round 2, 2005	#37	DE Shaun Cody	
3. July 19, 2005					
Tennessee Receives:	Player:	RB Travis Henry			
Buffalo Receives:	Draft Choice:	Round 3, 2006	#70	CB Ashton Youboty	
4. Sept. 3, 2005					
Tennessee Receives:	Draft Choice:	Round 7, 2006	#238	(CB T.J. Rushing)	Pick traded back to Indianapolis on April 30, 2006
Indianapolis Receives:	Player:	LB Rocky Calmus		·	, , ,
			2004	TRADES	
Trade Date/Teams 1. March 8, 2004	Compensation		Overal	I Player Selected	Note
Tennessee Receives: New York Jets Receive:	Draft Choice:	Round 2, 2004 WR Justin McCa	#42	DE Travis LaBoy	



New York Jets Receive:

Player:



WR Justin McCareins

# **TITANS TRADE HISTORY SINCE 1997**

2	Anril	24	2004	(Draft	Day)
∠.	Aprili	47,	2007	(Diait	Dayı

Tennessee Receives:	Draft Choice:	Round 2, 2004	#40	TE Ben Troupe
	Draft Choice:	Round 3, 2004	#71	DT Randy Starks
	Draft Choice:	Round 4, 2004	#103	DE Bo Schobel
	Draft Choice:	Round 5, 2004	#138	G Jacob Bell
Houston Receives:	Draft Choice:	Round 1, 2004	#27	DE Jason Babin
	Draft Choice:	Round 5, 2004	#159	(T Sean Bubin)

**2003 TRADES** 

Pick later traded to Jacksonville

Trade Date/Teams	Compensation		Overa	II Player Selected	Note			
1. April 27, 2003 (Draft Day)								
Tennessee Receives:	Draft Choice:	Round 5, 2003	#154	S Donnie Nickey	Pick originally from Houston			
	Draft Choice:	Round 7, 2003	#225	T Todd Williams	Pick originally from St. Louis			
New England Receives:	Draft Choice:	Round 5, 2003	#164	C Dan Koppen				
-	Draft Choice:	Round 6, 2003	#201	QB Kliff Kingsbury				
	Draft Choice:	Round 7, 2003	#243	DT Ethan Kelley				

### **2002 TRADES**

Trade Date/Teams	Compensation		Overa	II Player Selected	Note
1. April 20, 2002 (Draft	Day)			-	
Tennessee Receives:	Draft Choice:	Round 1, 2002	#15	DT Albert Haynesworth	
	Draft Choice:	Round 4, 2002	#115	CB Tony Beckham	
N.Y. Giants Receive:	Draft Choice:	Round 1, 2002	#14	TE Jeremy Shockey	

## **2001 TRADES**

Trade Date/Teams	Compensation		Overall	Player Selected	Note
1. April 4, 2001					
Tennessee Receives:	Player:	DE Kevin Carter			
St. Louis Receives:	Draft Choice:	Round 1, 2001	#29	DT Ryan Pickett	
2. Sept. 2, 2001					
Tennessee Receives:	Draft Choice:	Round 7, 2002	#240	DE Carlos Hall	
Green Bay Receives:	Player:	DT Rod Walker			
3. Sept. 2, 2001	D (( O) )	0 "" 15 1	D: 1	,	O 181
Tennessee Receives:	Draft Choice	Conditional Futur	e Pick	(none)	Conditions not met for Tennessee to receive pick
Carolina Receives:	Player:	S Perry Phenix			

### **2000 TRADES**

Trade Date/Teams	Compensation		Overa	II Player Selected	Note
1. April 15, 2000 (Draft I	Day)			-	
Tennessee Receives:	Draft Choice:	Round 3, 2000	#68	TE Erron Kinney	
	Draft Choice:	Round 5, 2000	#135	S Aric Morris	
Philadelphia Receives:	Draft Choice:	Round 2, 2000	#61	G Bobby Williams	
2. Aug. 27, 2000					
Tennessee Receives:	Player:	C Gennaro DiNa	apoli		
Oakland Receives:	Draft Choice:	Round 7, 2001	#229	WR Ken-Yon Rambo	

## **1999 TRADES**

Trade Date/Teams	Compensation		Overal	II Player Selected	Note
1. April 17, 1999 (Draft D	ay)				
Tennessee Receives:	Draft Choice:	Round 2, 1999	#52	DT John Thornton	
	Draft Choice:	Round 4, 1999	#117	CB Donald Mitchell	
New England Receives:	Draft Choice:	Round 2, 1999	#46	RB Kevin Faulk	





### **VETERAN FREE AGENCY HISTORY**

#### 2024

### Free Agents Signed (12)

S Jamal Adams (Seattle)

CB Chidobe Awuzie (Cincinnati)

WR Tyler Boyd (Cincinnati)

OL Saahdiq Charles (Washington)

T Geron Christian Sr. (Cleveland)

C Lloyd Cushenberry III (Denver)

S Quandre Diggs (Seattle)

DL Sebastian Joseph-Day (San Francisco)

LB Kenneth Murray Jr. (L.A. Chargers)

RB Tony Pollard (Dallas)

WR Calvin Ridley (Jacksonville)

QB Mason Rudolph (Pittsburgh)

TE Nick Vannett (L.A. Chargers)

#### Free Agents Lost (12)

LB Azeez Al-Shaair (Houston)

DL Denico Autry (Houston) C Aaron Brewer (Miami)

S Terrell Edmunds (Jacksonville)

CB Kristian Fulton (L.A. Chargers) OLB Trevis Gipson (Jacksonville)

RB Derrick Henry (Baltimore)

T Chris Hubbard (San Francisco)

WR Chris Moore (Arizona)

CB Sean Murphy-Bunting (Arizona)

OL Calvin Throckmorton (Denver)

S K'Von Wallace (Seattle)

#### Free Agents Signed (11)

ILB Azeez Al-Shaair (San Francisco)

OL Daniel Brunskill (San Francisco)

OL Andre Dillard (Philadelphia)

LB Luke Gifford (Dallas)

WR DeAndre Hopkins (Arizona)

DT Jaleel Johnson (Atlanta)

OLB Arden Key (Jacksonville)

WR Chris Moore (Houston)

CB Sean Murphy-Bunting (Tampa Bay)

LB Ben Niemann (Arizona)

TE Trevon Wesco (Chicago)

### Free Agents Lost (13)

OLB Tarell Basham (Cincinnati)

T Le'Raven Clark (Pittsburgh)

ILB Dylan Cole (Chicago)

WR Chris Conley (San Francisco)

T Dennis Daley (Arizona)

G Nate Davis (Chicago)

QB Joshua Dobbs (Cleveland)

DE Mario Edwards Jr. (Seattle)

TE Austin Hooper (Las Vegas)

DB Lonnie Johnson Jr. (New Orleans)

ILB David Long Jr. (Miami)

DT Kevin Strong (Arizona)

DE DeMarcus Walker (Chicago)

#### 2022

### Players Signed (7)

RB Trenton Cannon (San Francisco)

TE Austin Hooper (Cleveland)

OL Jamarco Jones (Seattle)

LB Justin Lawler (L.A. Rams)

WR Josh Malone (Green Bay)

DB A.J. Moore (Houston) DL DeMarcus Walker (Houston)

### Players Lost (11)

WR Cameron Batson (Atlanta)

FB Khari Blasingame (Chicago)

ILB Jayon Brown (Las Vegas)

S Dane Cruikshank (Chicago)

ILB Rashaan Evans (Atlanta)

TE Anthony Firkser (Atlanta)

RB D'Onta Foreman (Carolina) WR Marcus Johnson (San Francisco)

RB Jeremy McNichols (Atlanta)

DT Kyle Peko (Las Vegas)

OL David Quessenberry (Buffalo)

#### Players Signed (22)

OLB Ola Adeniyi (Pittsburgh)

DL Denico Autry (Indianapolis)

LB B.J. Bello (L.A. Chargers)

WR Fred Brown (Denver)

DT Trevon Coley (N.Y. Jets)

LS Morgan Cox (Baltimore)

T Christian DiLauro (Pittsburgh)

OLB Bud Dupree (Pittsburgh) S Matthias Farley (N.Y. Jets)

DT Woodrow Hamilton IV (Carolina)

DT Bruce Hector (Carolina)

RB Brian Hill (Atlanta)

CB Jackrabbit Jenkins (New Orleans)

CB Kevin Johnson (Cleveland)

DT Abry Jones (Jacksonville)

CB Chris Jones (Minnesota)

T Kendall Lamm (Cleveland)

WR Kalija Lipscomb (Green Bay)

CB Greg Mabin (Jacksonville)

LB Justin March (Dallas)

CB Kevin Peterson (Arizona)

WR Josh Reynolds (L.A. Rams)

### Players Lost (12)

OLB Jadeveon Clowney (Cleveland)

WR Corey Davis (N.Y. Jets)

DE Matt Dickerson (Las Vegas)

G/C Jamil Douglas (Buffalo) DT DaQuan Jones (Carolina)

DB Joshua Kalu (N.Y. Giants)

CB Desmond King (Houston)

CB Chris Milton (N.Y. Giants)

TE MyCole Pruitt (San Francisco) WR Kalif Raymond (Detroit)

TE Jonnu Smith (New England)

CB Tye Smith (Minnesota)

### 2020

### Players Signed (7)

OLB Vic Beasley, Jr. (Atlanta)

DB Ibraheim Campbell (Green Bay)

DL Jack Crawford (Atlanta)

LB Nick Dzubnar (L.A. Chargers)

CB Johnathan Joseph (Houston)

RB Senorise Perry (Buffalo)

T Ty Sambrailo (Atlanta)

#### Players Lost (6)

T Jack Conklin (Cleveland)

WR Darius Jennings (L.A. Chargers)

DL Austin Johnson (N.Y. Giants)

QB Marcus Mariota (Las Vegas) WR Tajaé Sharpe (Minnesota)

CB LeShaun Sims (Cincinnati)

### 2019

### Players Signed (7)

DL Frank Herron (New England)

TE Ryan Hewitt (Indianapolis)

WR Cody Hollister (New England) WR Adam Humphries (Tampa Bay)

G Rodger Saffold (L.A. Rams) DL Brent Urban (Baltimore) OLB Cameron Wake (Miami)

### Players Lost (2)

TE Luke Stocker (Atlanta)

G Quinton Spain (Buffalo)

### Players Signed (10)

CB Malcolm Butler (New England)

WR Michael Campanaro (Baltimore)

LB Will Compton (Washington)

QB Blaine Gabbert (Arizona)

RB Dion Lewis (New England)

S Kendrick Lewis (Baltimore)

DL Bennie Logan (Kansas City)

G Kevin Pamphile (Tampa Bay) OL Xavier Su'a-Filo (Houston)

WR Nick Williams (Atlanta)

### Players Lost (3)

DB Curtis Riley (N.Y. Giants)

QB Brandon Weeden (Houston)

LB Avery Williamson (N.Y. Jets)

### 2017 Players Signed (8)

LB Daren Bates (Oakland)

S Johnathan Cyprien (Jacksonville)

CB Demontre Hurst (Chicago)

OL Tim Lelito (New Orleans) CB Logan Ryan (New England)

S Brynden Trawick (Oakland)

KR/WR Eric Weems (Atlanta) NT Sylvester Williams (Denver)

Players Lost (9)

LB David Bass (Seattle)

T/G Byron Bell (Dallas) CB Valentino Blake (N.Y. Giants)

TE Anthony Fasano (Miami)

C/G Brian Schwenke (Indianapolis)

LB Sean Spence (Indianapolis) S Daimion Stafford (Pittsburgh)

G Chance Warmack (Philadelphia) WR Kendall Wright (Chicago)

#### 2016

Players Signed (7)

CB Brice McCain (Miami) C Ben Jones (Houston)

QB Matt Cassel (Dallas)

WR Rishard Matthews (Miami)

LB Sean Spence (Pittsburgh) CB Antwon Blake (Pittsburgh) S Rashad Johnson (Arizona)

Players Lost (5)

LB Zach Brown (Buffalo)

FB Steven Johnson (Pittsburgh) OL Joe Looney (Dallas)

DT Mike Martin (Philadelphia) CB Coty Sensabaugh (Los Angeles)

### 2015

### Players Signed (7)

T Byron Bell (Carolina)

CB Perrish Cox (San Francisco)

WR Harry Douglas (Atlanta) TE Anthony Fasano (Kansas City)

WR Hakeem Nicks (Indianapolis)



### **VETERAN FREE AGENCY HISTORY**

OLB Brian Orakpo (Washington) S Da'Norris Searcy (Buffalo)

#### Players Lost (3)

CB Brandon Ghee (Cincinnati) FB Collin Mooney (Atlanta) WR Nate Washington (Houston)

#### 2014

#### Players Signed (8)

RB Dexter McCluster (Kansas City)
DL Al Woods (Pittsburgh)
QB Charlie Whitehurst (San Diego)
LB Wesley Woodyard (Denver)
T Michael Oher (Baltimore)
LB Shaun Phillips (Denver)
G/C Eric Olsen (Pittsburgh)
WR Brian Robiskie (Atlanta)

#### Players Lost (4)

CB Alterraun Verner (Tampa Bay) WR Damian Williams (Miami) WR Kenny Britt (St. Louis) QB Rusty Smith (N.Y. Giants)

#### 2013

### Players Signed (14)

Response Wilson (Buffalo)
LB Moise Fokou (Indianapolis)
RB Shonn Greene (N.Y. Jets)
DT Sammie Hill (Detroit)
G Andy Levitre (Buffalo)
TE Delanie Walker (San Francisco)
G/C Rob Turner (St. Louis)
QB Ryan Fitzpatrick (Buffalo)
S Bernard Pollard (Baltimore)
DE Ropati Pitoitua (Kansas City)
WR Kevin Walter (Houston)
C/G Chris Spencer (Chicago)
RB Jalen Parmele (Jacksonville)
DT Antonio Johnson (Indianapolis)

### Players Lost (5)

TE Jared Cook (St. Louis)
LB Zac Diles (Kansas City)
G Leroy Harris (Detroit)
DT Sen'Derrick Marks (Jacksonville)
DE Jarius Wynn (San Diego)

#### 2012

#### Players Signed (7)

G Steve Hutchinson (Minnesota)
DE Kamerion Wimbley (Oakland)
DE Leger Douzable (Jacksonville)
LB Zac Diles (Indianapolis)
G Kyle DeVan (Philadelphia)
C Jon Cooper (Minnesota)
S Aaron Francisco (Detroit)

### Players Lost (6)

WR Donnie Avery (Indianapolis)
CB Cortland Finnegan (St. Louis)
S Chris Hope (Atlanta)
DE William Hayes (St. Louis)
DE Jason Jones (Seattle)
LB Barrett Ruud (Seattle)

#### 2011

### Players Signed (11)

QB Matt Hasselbeck (Seattle) DT Shaun Smith (Kansas City) TE Daniel Graham (Denver) LB Barrett Ruud (Tampa Bay)
CB Frank Walker (Minnesota)
S Jordan Babineaux (Seattle)
T Pat McQuistan (Miami)
S Anthony Smith (Green Bay)
T Adam Terry (Jacksonville)

RB Kestahn Moore (Washington) WR Kevin Curtis (Kansas City)

#### Players Lost (4)

DE Jason Babin (Philadelphia) QB Kerry Collins (Indianapolis) LB Stephen Tulloch (Detroit) TE Bo Scaife (Cincinnati)

#### 2010

#### Players Signed (6)

LB Will Witherspoon (Philadelphia) P/K Ricky Schmitt (San Francisco) DE Jason Babin (Philadelphia) CB Tye Hill (Atlanta) QB Chris Simms (Denver) TE Sean Ryan (Washington)

#### Players Lost (2)

DE Kyle Vanden Bosch (Detroit) TE Alge Crumpler (New England)

#### 2009

### Players Signed (5)

CB DeMarcus Faggins (Houston) DT Jovan Haye (Tampa Bay) WR Mark Jones (Carolina) QB Patrick Ramsey (Denver) WR Nate Washington (Pittsburgh)

#### Players Lost (6)

CB Chris Carr (Baltimore)
DT Albert Haynesworth (Washington)
WR Brandon Jones (San Francisco)
CB Eric King (Detroit)
T Daniel Loper (Detroit)
QB Chris Simms (Denver)

#### 2008

### Players Signed (7)

TE Dwayne Blakley (Atlanta)
CB Chris Carr (RFA-Oakland)
TE Alge Crumpler (Atlanta)
DE Jevon Kearse (Philadelphia)
WR Justin McCareins (N.Y. Jets)
OT Jake Scott (Indianapolis)
LB Josh Stamer (Buffalo)

### Players Lost (8)

G Jacob Bell (St. Louis)

RB Chris Brown (Houston) LB Gilbert Gardner (Detroit) TE Ben Hartsock (Atlanta) DE Travis LaBoy (Arizona) DE Antwan Odom (Cincinnati) DT Randy Starks (Miami) TE Ben Troupe (Tampa Bay)

#### 2007

#### Players Signed (6)

LB Ryan Fowler (RFA-Dallas) WR Justin Gage (Chicago) CB Nick Harper (Indianapolis) CB Kelly Herndon (Seattle) QB Tim Rattay (Tampa Bay) S Bryan Scott (New Orleans)

### Players Lost (3)

WR Drew Bennett (St. Louis) DT Robaire Smith (Cleveland) WR Bobby Wade (Minnesota)

#### 2006

### Players Signed (4)

WR David Givens (New England) S Chris Hope (Pittsburgh) C Kevin Mawae (N.Y. Jets) LB David Thornton (Indianapolis)

### Players Lost (4)

LB Rocky Boiman (Dallas) C Justin Hartwig (Carolina) LB Brad Kassell (N.Y. Jets) S Tank Williams (Minnesota)

#### 2005

#### Players Signed (1)

DE Kyle Vanden Bosch (Arizona)

#### Players Lost (4)

RB Antowain Smith (New Orleans) WR Eddie Berlin (Chicago) CB Andre Dyson (Seattle) TE Shad Meier (New Orleans)

#### 2004

Players Signed (0)

#### Players Lost (2)

DE Jevon Kearse (Philadelphia) DT Robaire Smith (Houston)

#### 2003

#### Players Signed (0)

### Players Lost (5)

WR Kevin Dyson (Carolina) DT John Thornton (Cincinnati) CB Dainon Sidney (Buffalo) CB Donald Mitchell (Dallas) S Rich Coady (Indianapolis)

#### 2002

### Players Signed (4)

S Lance Schulters (San Francisco) FB Greg Comella (N.Y. Giants) C Jeff Smith (Jacksonville) RB Robert Holcombe (St. Louis)

#### Players Lost (4)

DT Jason Fisk (San Diego) DT Josh Evans (N.Y. Jets) LB Greg Favors (Indianapolis) C Kevin Long (Jacksonville)

#### 2001

### Players Signed (2)

K Joe Nedney (Carolina) CB DeRon Jenkins (San Diego)

#### Players Lost (2)

DE Kenny Holmes (N.Y. Giants) CB Denard Walker (Denver)

### 2000

#### Players Signed (2)

LB Randall Godfrey (Dallas)





### **VETERAN FREE AGENCY HISTORY**

T Fred Miller (St. Louis)

Players Lost (5)

LB Joe Bowden (Dallas) LB Doug Colman (Oakland) S Anthony Dorsett (Oakland) TE Jackie Harris (Dallas) T Jon Runyan (Philadelphia)

#### 1999

#### Players Signed (5)

DT Jason Fisk (Minnesota) DT Mike Jones (New England) FB Lorenzo Neal (Tampa Bay) QB Neil O'Donnell (Cincinnati) DE Mike Frederick (Jets)

#### Players Lost (3)

DE Anthony Cook (Washington) C Mark Stepnoksi (Dallas) DT Gary Walker (Jacksonville)

#### 1998

#### Players Signed (3)

TE Jackie Harris (Tampa Bay) P Craig Hentrich (Green Bay) WR Yancey Thigpen (Pittsburgh)

#### Players Lost (1)

G Kevin Donnalley (Miami)

#### 1997

#### Players Signed (2)

QB Dave Krieg (Chicago) LB Lonnie Marts (Tampa Bay)

#### Players Lost (2)

LB Michael Barrow (Carolina) CB Cris Dishman (Washington)

#### 1996

#### Players Signed (4)

WR Willie Davis (Kansas City) RB Ronnie Harmon (San Diego) S Rafael Robinson (Seattle) P Reggie Roby (Tampa Bay)

#### Players Lost (1)

LB Eddie Robinson (Jacksonville)

#### 1995

#### Players Signed (5)

QB Chris Chandler (Rams) KR Mel Gray (Detroit) C Mark Stepnoski (Dallas) T Irv Eatman (Atlanta) WR Derek Russell (Denver)

#### Players Lost (5)

LB Lamar Lathon (Carolina) S Bo Orlando (San Diego) DE Tim Roberts (New England) G Bill Schultz (Denver) RB Lorenzo White (Cleveland)

#### 1994

#### Players Signed (5)

TE Pat Carter (Rams)
P Rich Camarillo (Arizona)
QB Sean Salisbury (Minnesota)
DE Kenny Davidson (Pittsburgh)
RB Todd McNair (Kansas City)

#### Players Lost (3)

DE William Fuller (Philadelphia) DE Sean Jones (Green Bay) P Greg Montgomery (Detroit)

#### 1993

#### Players Signed (2)

WR Willie Drewrey (Tampa Bay) LB Robert Lyles (Atlanta)

### Players Lost (3)

LB Rick Graf (Washington)
CB Jerry Gray (Tampa Bay)
T Don Maggs (Denver)

#### 1992

Plan B

### Players Signed (3)

CB Jerry Gray (Los Angeles) WR Jeff Query (Green Bay) RB Spencer Tillman (San Francisco)

### Players Lost (4)

LB Eric Fairs (Buffalo)
WR Drew Hill (Atlanta)
WR Alex Johnson (New England)
WR Tony Jones (Atlanta)

#### 1991

Plan B

#### Players Signed (7)

DE Robert Banks (Cleveland)
S Eric Bergeson (Atlanta)
LB Rick Graf (Miami)
S John Hagy (Buffalo)
WR Richard Johnson (Detroit)
WR Cedric Jones (New England)
RB Kerry Porter (Denver)

#### Players Lost (4)

CB Steve Brown (San Francisco) RB Victor Jones (New England) S Brett Tucker (Buffalo) K Tony Zendejas (Los Angeles)

### 1990

Plan B

#### Players Signed (8)

S David Arnold (Pittsburgh)
WR Bernard Ford (Dallas)
WR Carl Harry (Washington)
DE Ezra Johnson (Indianapolis)
S Terry Kinard (Giants)
S Leander Knight (Jets)
WR Geral McNeil (Cleveland)
G Tommy Robinson (Atlanta)

#### Players Lost (7)

S Jeff Donaldson (Chiefs) S Tracey Eaton (Arizona) FB Tracy Johnson (Atlanta) TE Bob Mrosko (Giants) DE Anthony Spears (Dallas) TE Chris Verhulst (Denver) C/G George Yarno (Green Bay)

#### 1989

Plan R

### Players Signed (7)

FB Carl Byrum (Buffalo)
DE Mark Garalczyk (Jets)
WR Kenny Jackson (Philadelphia)
TE Calvin Magee (Tampa Bay)
LB Matt Monger (Jets)
DE/TE Colin Scotts (Arizona)
C/G George Yarno (Atlanta)

#### Players Lost (13)

DE Robert Banks (Cleveland)
S Keith Bostic (Indianapolis)
LB Toby Caston (Detroit)
LB Kurt Crain (Green Bay)
T John Davis (Buffalo)
WR Willie Drewrey (Tampa Bay)
LB Mark Dusbabek (Minnesota)
QB Brent Pease (Miami)
RB Spencer Tillman (San Francisco)
T David Viaene (New England)
FB Ray Wallace (Pittsburgh)
T Doug Williams (Seattle)
TE Jamie Williams (San Francisco)





# **ALL-TIME COACHES ROSTER**

Andrus, Bart		
# Armstrong, Neill 1962-63 Aukerman, Craig 2017-23 Baggett, Charlie 1993-94 Baugh, Sammy 1964-65 Beatty, Bruce 11973 Beightol, Larry 1995 Bell, Brian 2018-23 Bettis, Tom 1986-87, '93-94 # Biles, Ed 1974-80, '81-83 Blackburn, Chase 2022 Blaney, Brandon 2016-17 Boghosian, Sam 1974-75 Booker, Scott 2018-23 Bostad, Bob 2014-15 Bourgeois, Andy 1973-83 # Bowen, Shane 2018-23 Bratkowski, Bob 2016 Breaux, Don 1972 Brown, Greg 1997-98 Brown, Steve 2012-15 Bugel, Joe 1977-80 Burke, Matt 2006-08 Bush, Frank 1992-94, 2011-12 Butler, Kylan 2022-23 Byner, Earnest 2008-09 Callahan, Ray 1984-85 Carpenter, Lew 1973-74 Carter, Keith 2018-22 # Cecil, Chuck 2001-10 Childress, Joe 1966-70 Cioffi, Louie 2014-15 Crown, Ryan 2018-23 Cunningham, Gunther 2001-03 * Chow, Norm 2005-07 Conkright, W. F. "Red" 1963-64 Coombs, Kerry 2018-13 Cunningham, Gunther 2001-03 * Dalton, O. Kay. 1984-85 Carpore, Hugh 1984-85 Devore, Hugh 1984-85 Devore, Hugh 1984-86 Croom, Sylvester 2013-17 Crow, Ryan 2018-23 Dickson, George 1997-98 Browl, Silvester 2013-17 Crow, Ryan 2018-23 Dickson, George 1997-99  * Bourden, Earnel 1997-99  * Galbariah, Marty 2018-21 Ettinger, John 1998-94 Gillman, Sid. 1993-94  # Fisher, Jeff 1994-10 Frazier, Erik 2021-22 Fuller, Curtis 2018-21 Galbariah, Marty 2018-21 Gelbariah, Marty 2018-21 Heimerdinger, Mike 2000-04, '08-10	Andrus, Bart 1997-	-99, 2008
Aukerman, Craig. 2017-23 Baggett, Charlie. 1993-94 Baugh, Sammy 1964-65 Beatty, Bruce 1973 Beightol, Larry 1995 Bell, Brian 2018-23 Bettis, Tom. 1986-87, '93-94 # Biles, Ed. 1974-80, '81-83 Blackburn, Chase 2022 Blaney, Brandon 2016-17 Boghosian, Sam 1974-75 Booker, Scott 2018-23 Bostad, Bob. 2014-15 Bourgeois, Andy 1973-83 # Bowen, Shane 2018-23 Bratkowski, Bob. 2016 Breaux, Don. 1972 Brown, Greg 1997-98 Brown, Steve 2012-15 Bugel, Joe. 1977-80 Burke, Matt 2006-08 Bush, Frank 1992-94, 2011-12 Butler, Kylan 2022-23 Byner, Earnest 2008-09 Callahan, Ray. 1981-82 Campbell, Hugh 1984-85 Carpenter, Lew 1973-74 Carter, Keith. 2018-22 Caecil, Chuck 2001-10 Childress, Joe. 1966-70 Cloffi, Loule 2014-15 Chow, Norm 2005-07 Conkright, W.F. "Red" 1963-64 Coombs, Kerry 2018-19 * Coury, Dick 1994-96 Croom, Sylvester 2013-17 Crow, Ryan 2018-23 Dickson, George 1971 * Downingham, Gunther 2001-03 Dalton, O. Kay. 1983-84 Devoire, Hugh 1984-85 Gapnoningham, Gunther 2014-17 * Town, Ryan 2018-23 Dickson, George 1971 * Downing, Todd 2019-22 Tyr, F.A. 1966-70 Durden, Earnel 1973 Bason, Nick 2014-17 # Eddy, Jim 1990-99 Edwards, Matt. 2018-21 Ettinger, John 1984-85 Galat, Joe 1984-86 Galat, Joe 1984-87 Galatin, Marty. 2005-07 Commingham, Gunther 2011-07 Common, John 1984-85 Galat, Joe 1984-86 Galat, Joe 1984-86 Galat, Joe 1985-86 Galat, Joe 1984-86 Galat, Joe 1984-8	April, Bobby	2016
Baggett, Charlie         193-94           Baugh, Sammy         1964-65           Beatty, Bruce         1973           Beightol, Larry         1995           Bell, Brian         2018-23           Bettis, Tom         1986-87, 93-94           # Biles, Ed         1974-80, 81-83           Blackburn, Chase         2022           Blackburn, Chase         2022           Bostad, Bob         2014-15           Booker, Scott         2018-23           Bostad, Bob         2014-15           Bowen, Shane         2018-23           Bratkowski, Bob         2016           Breaux, Don         1972           Brown, Greg         1997-98           Brown, Steve         2012-15           Bugel, Joe         1977-80           Burke, Matt         2006-08           Bush, Frank         1992-94, 2011-12           Butler, Kylan         2022-23           Syner, Earnest         2008-09           Callahan, Ray         1981-82           Carpenter, Lew         1973-74           Carter, Keith         2018-23           Paccil, Chuck         2001-0           Cheil, Louie         204-15           * Chow		
Baugh, Sammy 1964-65 Beatty, Bruce 11973 Beightol, Larry 1995 Bell, Brian 2018-23 Bettis, Tom 1986-87, '93-94 # Biles, Ed 1974-80, '81-83 Blackburn, Chase 2022 Blaney, Brandon 2016-17 Boghosian, Sam 1974-75 Booker, Scott 2018-23 Bostad, Bob 2014-15 Bourgeois, Andy 1973-83 # Bowen, Shane 2018-23 Bratkowski, Bob 2016 Breaux, Don 1972 Brown, Greg 1997-98 Brown, Steve 2012-15 Bugel, Joe 1977-80 Burke, Matt 2006-08 Bush, Frank 1992-94, 2011-12 Butler, Kylan 2022-23 Byner, Earnest 2008-09 Callahan, Ray 1981-82 Campbell, Hugh 1984-85 Carpenter, Lew 1973-74 Carter, Keith 2014-15 * Chow, Norm 2005-07 Colffi, Louie 2014-15 * Chow, Norm 2005-07 Conkright, W.F. "Red" 1963-64 Coombs, Kerry 2018-19 * Coury, Dick 1994-96 Croom, Sylvester 2013-17 Crow, Ryan 2018-23 Cunningham, Gunther 2001-03 * Dalton, O. Kay 1983-84 Devore, Hugh 1984-85 Devore, Hugh 1966-70 Dews, Tony 2018-23 Cunningham, Gunther 2001-03 * Dalton, O. Kay 1983-84 Devin, John 1984-85 Devore, Hugh 1966-70 Dews, Tony 2018-23 Cunningham, Gunther 2001-03 * Dalton, O. Kay 1983-84 Devin, John 1984-85 Devore, Hugh 1966-70 Dews, Tony 2018-23 Cunningham, Gunther 2001-03 * Dalton, O. Kay 1983-84 Devlin, John 1984-85 Devore, Hugh 1966-70 Dews, Tony 2018-23 Cunningham, Gunther 2001-03 * Dalton, O. Kay 1983-84 Devlin, John 1984-85 Devore, Hugh 1966-70 Dews, Tony 2018-23 Cunningham, Gunther 2001-03 * Dalton, O. Kay 1983-84 Devlin, John 1984-85 Galat, Joe 1994-96 Edwards, Matt 2018-21 Dry, F.A 1966-70 Dews, Tony 2018-22 Dry, F.A 1966-70 Durden, Earnel 1973 Eason, Nick 2014-17 # Eddy, Jim 1990-92 Edwards, Matt 2018-13 Gelpert, Verving 1997-00, 2011-13 Galbraith, Marty 2005-10 Gambold, Bob 1978-82 Gannon, Jonathan 2012-13 Gelpert, Curtis 2011-13 Gelpert, Curtis 2011-13 Grambold, Bob 1973-74 Grambold, Bob 1973-74 Grambold, Bob 1973-74 Heimerdinger, John 1984-85 Galat, Joe 1994-90  * Gilbride, Kevin 1989-94 Gillman, Sid 1997-90, 2011-13 Gelpert, Curtis 2021 Haletk, Jim 2002-01 Heimerdinger, Mike 2000-04, '08-10	Aukerman, Craig	. 2017-23
Beatty, Bruce 1973 Beightol, Larry 1995 Bell, Brian 2018-23 Bettis, Tom 1986-87, '93-94 # Biles, Ed 1974-80, '81-83 Blackburn, Chase 2022 Blaney, Brandon 2016-17 Boghosian, Sam 1974-75 Booker, Scott 2018-23 Bostad, Bob 2014-15 Bourgeois, Andy 1973-83 # Bowen, Shane 2018-23 Bratkowski, Bob 2016 Breaux, Don 1972 Brown, Greg 1997-98 Brown, Steve 2012-15 Bugel, Joe 1977-80 Burke, Matt 2006-08 Bush, Frank 1992-94, 2011-12 Butler, Kylan 2022-23 Byner, Earnest 2008-09 Callahan, Ray 1981-82 Campbell, Hugh 1984-85 Carpenter, Lew 1973-74 Carter, Keith 2018-02 # Cecil, Chuck 2001-10 Childress, Joe 1966-70 Cioffi, Louie 2014-15 * Chow, Norm 2005-07 Conkright, W.F. "Red" 1963-64 Coombs, Kerry 2018-19 * Coury, Dick 1994-96 Croom, Sylvester 2018-23 Cunningham, Gunther 2001-03 * Dalton, O. Kay 1983-84 Devin, John 1984-85 Devore, Hugh 1966-70 Dews, Tony 2018-23 Dickson, George 1971 Downing, Todd 2019-22 Dry, F.A 1966-70 Durden, Earnel 1973-84 Boer, John 1984-85 Galat, Joe 1984-85 Galat, Joe 1984-85 Galat, Joe 1994-96 * Faragalli, Joe 1994-96 * Faragalli, Joe 1994-96 * Faragalli, Joe 1994-96 * Groom, Sylvester 2013-17 Downing, Todd 2019-22 Dry, F.A 1966-70 Durden, Earnel 1973 Bason, Nick 2014-17 * Beddy, Jim 1990-92 Edwards, Matt. 2018-23 Gunland, George 1974-79 * Galbride, Kevin 1984-85 Galat, Joe 198	Baggett, Charlie	. 1993-94
Beightol, Larry 1995 Bell, Brian 2018-23 Beltis, From 1986-87, '93-94 # Biles, Ed 1974-80, '81-83 Blackburn, Chase 2022 Blaney, Brandon 2016-17 Boghosian, Sam 1974-75 Booker, Scott 2018-23 Bostad, Bob 2014-15 Bourgeois, Andy 1973-83 # Bowen, Shane 2018-23 Bratkowski, Bob 2016 Breaux, Don 1977-80 Brown, Greg 1997-98 Brown, Steve 2012-15 Bugel, Joe 1977-80 Bush, Frank 1992-94, 2011-12 Butler, Kylan 2022-23 Byner, Earnest 2008-09 Callahan, Ray 1981-82 Campbell, Hugh 1984-85 Carpenter, Lew 1973-74 Carter, Keith 2016-22 Carter, Keith 2016-07 Cloffi, Louie 2014-15 * Chow, Norm 2005-07 Conkright, W.F. "Red" 1963-64 Coombs, Kerry 2018-19 * Coury, Dick 1994-96 Croom, Sylvester 2013-17 Crow, Ryan 2018-23 Cunningham, Gunther 2018-23 Cunningham, Gunther 2018-23 Devin, John 1984-85 Devore, Hugh 1966-70 Dews, Tony 2018-23 Devin, John 1984-85 Devore, Hugh 1966-70 Dews, Tony 2018-23 Dickson, George 1971 * Downing, Todd 2019-22 Dry, F.A 1966-70 Dews, Tony 2018-23 Eddy Jim 1990-92 Edwards, Matt. 2018-21 Eddy, Jim 1990-92 Edwards, Matt. 2018-21 Eddy, Jim 1990-92 Edwards, Matt. 2019-21 Bason, Nick 2014-17 # Eddy, Jim 1990-92 Edwards, Matt. 2019-21 Bason, Nick 2014-17 # Eddy, Jim 1990-92 Edwards, Matt. 2019-21 Bason, Nick 2014-17 # Eddy, Jim 1990-92 Edwards, Matt. 2019-21 Bason, Nick 2014-17 # Eddy, Jim 1990-92 Edwards, Matt. 2019-21 Bason, Nick 2014-17 # Eddy, Jim 1990-92 Edwards, Matt. 2019-21 Bason, Nick 2014-17 # Eddy, Jim 1990-92 Edwards, Matt. 2019-21 Bason, Nick 2014-17 # Eddy, Jim 1990-92 Edwards, Matt. 2019-21 Bason, Nick 2011-13 Ba	Baugh, Sammy	. 1964-65
Bell, Brian		
Bettis, Tom. 1986-87, '93-94 # Biles, Ed. 1974-80, '81-84 Blackburn, Chase 2022 Blaney, Brandon 2016-17 Boghosian, Sam 1974-75 Booker, Scott 2018-23 Bostad, Bob. 2014-15 Bourgeois, Andy 1973-83 # Bowen, Shane 2018-23 Bratkowski, Bob. 2016 Breaux, Don. 1972 Brown, Greg 1997-98 Brown, Greg 1997-98 Brown, Steve 2012-15 Buglel, Joe. 1977-80 Burke, Matt. 2006-08 Bush, Frank. 1992-94, 2011-12 Butler, Kylan 2022-23 Byner, Earnest 2008-09 Callahan, Ray. 1981-82 Campbell, Hugh. 1984-85 Carpenter, Lew 1973-74 Carter, Keith. 2018-22 # Cecil, Chuck 2001-10 Childress, Joe. 1966-70 Conkright, W.F. "Red" 1963-64 Coombs, Kerry. 2018-19 Croom, Sylvester 2013-17 Crow, Ryan 2018-23 Cunningham, Gunther 2001-03 * Dalton, O. Kay. 1983-84 Devlin, John. 1984-85 Devore, Hugh. 1984-85 Devore, Hugh. 1984-85 Devore, Hugh. 1984-85 Devore, Hugh. 1994-96 From Sylvester 2013-17 Crow, Ryan 2018-23 Dickson, George 1971 * Downing, Todd 2019-22 Dry, F.A. 1966-70 Dews, Tony 2018-23 Dickson, George 1971 * Downing, Todd 2019-22 Dry, F.A. 1966-70 Dews, Tony 2018-23 Dickson, George 1971 * Downing, Todd 2019-22 Dry, F.A. 1966-70 Dews, Tony 2018-23 Dickson, George 1971 * Downing, Todd 2019-22 Dry, F.A. 1966-70 Dews, Tony 2018-23 Dickson, George 1971 * Downing, Todd 2019-22 Dry, F.A. 1966-70 Dews, Tony 2018-23 Dickson, George 1971 * Downing, Todd 2019-22 Dry, F.A. 1966-70 Dews, Tony 2018-23 Dickson, George 1971 * Downing, Todd 2019-22 Dry, F.A. 1966-70 Dews, Tony 2018-23 Dickson, George 1971 * Downing, Todd 2019-22 Dry, F.A. 1966-70 Dry, F.A.		
# Biles, Ed	Bell, Brian	. 2018-23
Blackburn, Chase         2022           Blaney, Brandon         2016-17           Boghosian, Sam         1974-75           Booker, Scott         2018-23           Bostad, Bob         2014-15           Bourgeois, Andy         1973-83           # Bowen, Shane         2018-23           Brakkowski, Bob         2016           Breaux, Don         1972           Brown, Greg         1997-98           Brown, Greg         1997-98           Brown, Steve         2012-15           Bugel, Joe         1977-80           Burke, Matt         2006-08           Bush, Frank         1992-94, 2011-12           Butler, Kylan         2022-23           Syner, Earnest         2008-09           Callahan, Ray         1981-82           Campbell, Hugh         1984-85           Carpenter, Lew         1973-74           Carter, Keith         2018-22           # Cecil, Chuck         2001-10           Childress, Joe         1966-70           Cioffi, Louie         2014-15           * Chow, Norm         2005-07           Conkright, W.F. "Red"         1963-64           Coombs, Kerry.         2014-19	Bettis, 10m	37, 93-94
Blaney, Brandon 2016-17 Boghosian, Sam 1974-75 Booker, Scott 2018-23 Bostad, Bob 2014-15 Bourgeois, Andy 1973-83 # Bowen, Shane 2018-23 Bratkowski, Bob 2016 Breaux, Don 1972 Brown, Greg 1997-98 Brown, Steve 2012-15 Bugle, Joe 1977-80 Burke, Matt 2006-08 Bush, Frank 1992-94, 2011-12 Butler, Kylan 2022-23 Byner, Earnest 2008-09 Callahan, Ray 1981-82 Campbell, Hugh 1984-85 Carpenter, Lew 1973-74 Carter, Keith 2014-15 *Chow, Norm 2005-07 Conkright, W.F. "Red" 1963-64 Coombs, Kerry 2018-12 * Coury, Dick 1994-96 Croom, Sylvester 2013-17 Crow, Ryan 2018-23 Cunningham, Gunther 2001-03 * Dalton, O. Kay 1983-84 Devlin, John 1984-85 Devore, Hugh 1966-70 Dews, Tony 2018-23 Cunningham, Genther 2001-03 * Dalton, O. Kay 1983-84 Devlin, John 1984-85 Devore, Hugh 1966-70 Dews, Tony 2018-21 Browning, Todd 2019-22 Dry, F.A. 1966-70 Dry, F.A. 1966-70 Dry, F.A. 1966-70 Dry, F.A. 1966-70 Dews, Tony 2018-21 Ettinger, John 1984-85 Galat, Joe 1984-86 Galat, Joe 1984-89 Graves, Fred 2007-10 * Gilbride, Kevin 1989-94 Gillman, Sid 1973-74 Hamilton, Justin 2023 Harris, Chris 2023 Haslett, Jim 2009-10 * Heimerdinger, Mike 2000-04, '08-10		
Boghosian, Sam         1974-75           Booker, Scott         2018-23           Bostad, Bob         2014-15           Bourgeois, Andy         1973-83           # Bowen, Shane         2018-23           Bratkowski, Bob         2016           Breaux, Don         1972           Brown, Greg         1997-98           Brown, Steve         2012-15           Bugel, Joe         1977-80           Burke, Matt         2006-08           Bush, Frank         1992-94           Butler, Kylan         2022-23           Byner, Earnest         2008-09           Callahan, Ray         1981-82           Carpenter, Lew         1973-74           Carter, Keith         2018-22           # Cecil, Chuck         2001-10           Childress, Joe         1966-70           Cioffi, Louie         2014-15           * Chow, Norm         2005-07           Conkright, W.F. "Red"         1963-64           Coombs, Kerry         2018-19           * Coury, Dick         1994-96           Croom, Sylvester         2013-17           Crow, Ryan         2018-23           Cunningham, Gunther         2001-03	Planay Prandon	2016 17
Booker, Scott         2018-23           Bostad, Bob         2014-15           Bourgeois, Andy         1973-83           # Bowen, Shane         2018-23           Brakkowski, Bob         2016           Breaux, Don         1972           Brown, Greg         1997-98           Brown, Steve         2012-15           Bugel, Joe         1977-80           Burke, Matt         2006-08           Bush, Frank         1992-94, 2011-12           Butler, Kylan         2022-23           Byner, Earnest         2008-09           Callahan, Ray         1981-82           Campbell, Hugh         1984-85           Carpenter, Lew         1973-74           Carter, Keith         2018-22           # Cecil, Chuck         2001-10           Childress, Joe         1966-70           Cioffi, Louie         2014-15           * Chow, Norm         2005-07           Conkright, W.F. "Red"         1963-64           Coombs, Kerry         2018-19           * Coury, Dick         1994-96           Croom, Sylvester         2013-17           Crow, Ryan         2018-23           Cunningham, Gunther         2018-29 <tr< td=""><td></td><td></td></tr<>		
Bostad, Bob         2014-15           Bourgeois, Andy         1973-83           # Bowen, Shane         2018-23           Bratkowski, Bob         2016           Breaux, Don         1972           Brown, Greg         1997-98           Brown, Steve         2012-15           Bugel, Joe         1997-98           Burke, Matt         2006-08           Bush, Frank         1992-94, 2011-12           Butler, Kylan         2022-23           Byner, Earnest         2008-09           Callahan, Ray         1981-82           Campbell, Hugh         1984-85           Carpenter, Lew         1973-74           Carter, Keith         2018-22           # Cecil, Chuck         2001-10           Childress, Joe         1966-70           Cloffi, Louie         2014-15           * Chow, Norm         2005-07           Conkright, W.F. "Red"         1963-64           Coombs, Kerry         2018-19           * Coury, Dick         1994-96           Croom, Sylvester         2013-17           Crown, Sylvester         2013-17           Crown, Ryan         2018-23           Cunningham, Gunther         2001-03		
Bourgeois, Andy         1973-83           # Bowen, Shane         2018-23           Bratkowski, Bob         2016           Breaux, Don         1972           Brown, Greg         1997-98           Brown, Steve         2012-15           Bugel, Joe         1977-80           Burke, Matt         2006-08           Bush, Frank         1992-94, 2011-12           Butler, Kylan         2022-23           Byner, Earnest         2008-09           Callahan, Ray         1981-82           Campbell, Hugh         1984-85           Carpenter, Lew         1973-74           Carter, Keith         2018-22           # Cecil, Chuck         2001-10           Childress, Joe         1966-70           Cloffi, Louie         2014-15           * Chow, Norm         2005-07           Conkright, W.F. "Red"         1963-64           Coombs, Kerry         2018-19           * Coury, Dick         1994-96           Croom, Sylvester         2013-17           Crow, Ryan         2018-23           Cunningham, Gunther         2001-00           * Daviningham, Gunther         2001-01           * Daviningham, Gunther         2001-01 <td></td> <td></td>		
# Bowen, Shane	Bourgeois Andy	1973-83
Bratkowski, Bob         2016           Breaux, Don.         1972           Brown, Greg         1997-98           Brown, Steve         2012-15           Bugel, Joe.         1977-80           Burke, Matt         2006-08           Bush, Frank         1992-94, 2011-12           Butler, Kylan         2022-23           Byner, Earnest         2008-09           Callahan, Ray         1981-82           Campbell, Hugh         1984-85           Carpenter, Lew         1973-74           Carter, Keith         2018-22           # Cecil, Chuck         2001-10           Childress, Joe         1966-70           Cioffi, Louie         2014-15           * Chow, Norm         2005-07           Conkright, W.F. "Red"         1963-64           Coombs, Kerry         2018-19           * Coury, Dick         1994-96           Croom, Sylvester         2013-17           Crow, Ryan         2018-23           Cunningham, Gunther         2001-03           * Dalton, O. Kay         1983-84           Devlin, John         1984-85           Devore, Hugh         2014-17           * Downing, Todd         2012-2	# Bowen Shane	2018-23
Breaux, Don.         1972           Brown, Greg         1997-98           Brown, Steve         2012-15           Bugel, Joe.         1977-80           Burke, Matt         2006-08           Bush, Frank         1992-94, 2011-12           Butler, Kylan         2022-23           Byner, Earnest         2008-09           Callahan, Ray         1981-82           Campbell, Hugh         1984-85           Carpenter, Lew         1973-74           Carter, Keith         2018-22           Cargenter, Lew         1973-74           Carter, Keith         2018-22           Cargenter, Lew         1973-74           Carter, Keith         2018-22           Cargenter, Lew         1973-74           Carter, Keith         2018-23           Cargenter, Lew         1973-74           Carter, Keith         2018-23           Cargenter, Lew         1973-74           Carter, Keith         2014-15           Cobow, Norm         2005-07           Colffil, Louie         2014-15           * Chow, Norm         2005-07           Conkright, W.F. "Red"         196-70           Cowright, W.F. "Red"         196-70	Bratkowski Bob	2016
Brown, Greg         1997-98           Brown, Steve         2012-15           Bugel, Joe         1977-80           Burke, Matt         2006-08           Bush, Frank         1992-94, 2011-12           Butler, Kylan         2022-23           Byner, Earnest         2008-09           Callahan, Ray         1981-82           Campbell, Hugh         1984-85           Carpenter, Lew         1973-74           Carter, Keith         2018-22           # Cecil, Chuck         2001-10           Childress, Joe         1966-70           Cioffi, Louie         2014-15           * Chow, Norm         2005-07           Conkright, W.F. "Red"         1963-64           Coombs, Kerry         2018-19           * Coury, Dick         1994-96           Croom, Sylvester         2013-17           Crow, Ryan         2018-23           Cunningham, Gunther         2001-03           * Dalton, O. Kay         1983-84           Devore, Hugh         1966-70           Dews, Tony         2018-23           Dickson, George         1971           * Downing, Todd         2019-22           Dry, F.A         1966-70 <tr< td=""><td>Breaux. Don</td><td>1972</td></tr<>	Breaux. Don	1972
Brown, Steve	Brown, Grea	. 1997-98
Bugel, Joe.         1977-80           Burke, Matt         2006-08           Bush, Frank         1992-94, 2011-12           Butler, Kylan         2022-23           Byner, Earnest         2008-09           Callahan, Ray         1981-82           Campbell, Hugh         1984-85           Carpenter, Lew         1973-74           Carter, Keith         2018-22           # Cecil, Chuck         2001-10           Childress, Joe         1966-70           Cioffi, Louie         2014-15           * Chow, Norm         2005-07           Conkright, W.F. "Red"         1963-64           Coombs, Kerry         2018-19           * Coury, Dick         1994-96           Croom, Sylvester         2013-17           Crow, Ryan         2018-23           Cunningham, Gunther         2001-03           * Dalton, O. Kay         1983-84           Devlin, John         1984-85           Devore, Hugh         1966-70           Dews, Tony         2018-23           Dickson, George         1971           * Downing, Todd         2019-22           Dry, F.A.         1966-70           Durden, Earnel         193 <t< td=""><td></td><td></td></t<>		
Burke, Matt	Bugel, Joe	. 1977-80
Bush, Frank         1992-94, 2011-12           Butler, Kylan         2022-23           Byner, Earnest         2008-09           Callahan, Ray         1981-82           Campbell, Hugh         1984-85           Carpenter, Lew         1973-74           Carter, Keith         2018-22           # Cecil, Chuck         2001-10           Childress, Joe         1966-70           Cioffi, Louie         2014-15           * Chow, Norm         2005-07           Conkright, W.F. "Red"         1963-64           Coombs, Kerry         2018-19           * Coury, Dick         1994-96           Croom, Sylvester         2013-17           Crow, Ryan         2018-23           Cunningham, Gunther         2001-03           * Dalton, O. Kay         1983-84           Devlin, John         1984-85           Devore, Hugh         1966-70           Dews, Tony         2018-23           Dickson, George         1971           * Downing, Todd         2019-22           Dry, F.A         1966-70           Durden, Earnel         1973           Eason, Nick         2014-17           # Eddy, Jim         1990-92 <t< td=""><td>Burke, Matt</td><td>. 2006-08</td></t<>	Burke, Matt	. 2006-08
Byner, Earnest         2008-09           Callahan, Ray         1981-82           Campbell, Hugh         1984-85           Carpenter, Lew         1973-74           Carter, Keith         2018-22           # Cecil, Chuck         2001-10           Childress, Joe         1966-70           Cioffi, Louie         2014-15           * Chow, Norm         2005-07           Conkright, W.F. "Red"         1963-64           Coombs, Kerry         2018-19           * Coury, Dick         1994-96           Croom, Sylvester         2013-17           Crow, Ryan         2018-23           Cunningham, Gunther         2001-03           * Dalton, O. Kay         1983-84           Devlin, John         1984-85           Devore, Hugh         1966-70           Dews, Tony         2018-23           Dickson, George         1971           * Downing, Todd         2019-22           Dry, F.A         1966-70           Durden, Earnel         1973           Eason, Nick         2014-17           # Eddy, Jim         1990-92           Edwards, Matt         2018-21           Ettinger, John         1984-85	Bush, Frank1992-94,	, 2011-12
Callahan, Ray       1981-82         Campbell, Hugh       1984-85         Carpenter, Lew       1973-74         Carter, Keith       2018-22         # Cecil, Chuck       2001-10         Childress, Joe       1966-70         Cioffi, Louie       2014-15         * Chow, Norm       2005-07         Conkright, W.F. "Red"       1963-64         Coombs, Kerry       2018-19         * Coury, Dick       1994-96         Croom, Sylvester       2013-17         Crow, Ryan       2018-23         Cunningham, Gunther       2001-03         * Dalton, O. Kay       1983-84         Devlin, John       1984-85         Devore, Hugh       1966-70         Dews, Tony       2018-23         Dickson, George       1971         * Downing, Todd       2019-22         Dry, F.A       1966-70         Durden, Earnel       1973         Eason, Nick       2014-17         # Eddy, Jim       1990-92         Edwards, Matt       2018-21         Ettinger, John       1964         * Faragalli, Joe       1985         #\$ Fisher, Jeff       1994-10         Frazier, Erik	Butler, Kylan	. 2022-23
Campbell, Hugh	Byner, Earnest	. 2008-09
Carpenter, Lew 1973-74 Carter, Keith 2018-22 # Cecil, Chuck 2001-10 Childress, Joe 1966-70 Cioffi, Louie 2014-15 * Chow, Norm 2005-07 Conkright, W.F. "Red" 1963-64 Coombs, Kerry 2018-19 * Coury, Dick 1994-96 Croom, Sylvester 2013-17 Crow, Ryan 2018-23 Cunningham, Gunther 2001-03 * Dalton, O. Kay 1983-84 Devlin, John 1984-85 Devore, Hugh 1966-70 Dews, Tony 2018-23 Dickson, George 1971 * Downing, Todd 2019-22 Dry, F.A 1966-70 Durden, Earnel 1973 Eason, Nick 2014-17 # Eddy, Jim 1990-92 Edwards, Matt 2018-21 Ettinger, John 1984-85 Galat, Joe 1985 #\$ Fisher, Jeff 1994-10 Frazier, Erik 2021-22 Fuller, Curtis 2011 Gaines, Gene 1984-85 Galat, Joe 1981 Galbraith, Marty 2005-10 Gambold, Bob 1978-82 Gannon, Jonathan 2012-13 Gee, Mondray 2019-21 # Glabride, Kevin 1989-94 Gillman, Sid 1973-74 # Glanville, Jerry 1984-89 Graves, Fred 2007-10 # Gray, Jerry 1997-00, 2011-13 Grimm, Russ 2018-10 # Heimerdinger, Mike 2000-04, '08-10	Callahan, Ray	. 1981-82
Carter, Keith	Campbell, Hugh	. 1984-85
# Cecil, Chuck	Carpenter, Lew	. 1973-74
Childress, Joe       1966-70         Cioffi, Louie       2014-15         * Chow, Norm       2005-07         Conkright, W.F. "Red"       1963-64         Coombs, Kerry       2018-19         * Coury, Dick       1994-96         Croom, Sylvester       2013-17         Crow, Ryan       2018-23         Cunningham, Gunther       2001-03         * Dalton, O. Kay       1983-84         Devlin, John       1984-85         Devore, Hugh       1966-70         Dews, Tony       2018-23         Dickson, George       1971         * Downing, Todd       2019-22         Dry, F.A       1966-70         Durden, Earnel       1973         Eason, Nick       2014-17         # Eddy, Jim       1990-92         Edwards, Matt       2018-21         Ettinger, John       1964         * Faragalli, Joe       1985         #\$ Fisher, Jeff       1994-10         Frazier, Erik       2021-22         Fuller, Curtis       2011         Gaines, Gene       1984-85         Galt, Joe       1981         Galbraith, Marty       2005-10         Gambold, Bob       1978		
Cioffi, Louie		
* Chow, Norm		
Conkright, W.F. "Red" 1963-64 Coombs, Kerry 2018-19 * Coury, Dick 1994-96 Croom, Sylvester 2013-17 Crow, Ryan 2018-23 Cunningham, Gunther 2001-03 * Dalton, O. Kay 1983-84 Devlin, John 1984-85 Devore, Hugh 1966-70 Dews, Tony 2018-23 Dickson, George 1971 * Downing, Todd 2019-22 Dry, F.A 1966-70 Durden, Earnel 1973 Eason, Nick 2014-17 # Eddy, Jim 1990-92 Edwards, Matt 2018-21 Ettinger, John 1964 * Faragalli, Joe 1984-85 Galat, Joe 1985 Galat, Joe 1981 Galbraith, Marty 2005-10 Gambold, Bob 1978-82 Gannon, Jonathan 2012-13 Gee, Mondray 2019-21 Gilbert, O'Neill 1997-99 * Gilbride, Kevin 1987-99 * Gilbride, Kevin 1987-90, 2011-13 Grimm, Russ 2013-10 Hauck, Tim 2020-10 # Gray, Jerry 1997-00, 2011-13 Grimm, Russ 2013-10 Hauck, Tim 2020-10 # Haimerdinger, Mike 2000-04, '08-10 * Heimerdinger, Mike 2000-04, '08-10	Cioffi, Louie	2014-15
Coombs, Kerry	Contribut W.F. "Dod"	. 2005-07
* Coury, Dick	Conkright, W.F. "Red"	1963-64
Croom, Sylvester	* Court Diek	2018-19
Crow, Ryan	Croom Sulvester	. 1994-96
Cunningham, Gunther       2001-03         * Dalton, O. Kay       1983-84         Devlin, John       1984-85         Devore, Hugh       1966-70         Dews, Tony       2018-23         Dickson, George       1971         * Downing, Todd       2019-22         Dry, F.A       1966-70         Durden, Earnel       1973         Eason, Nick       2014-17         # Eddy, Jim       1990-92         Edwards, Matt       2018-21         Ettinger, John       1964         * Faragalli, Joe       1985         #\$ Fisher, Jeff       1994-10         Frazier, Erik       2021-22         Fuller, Curtis       2011         Gaines, Gene       1984-85         Galat, Joe       1981         Galbraith, Marty       2005-10         Gambold, Bob       1978-82         Gannon, Jonathan       2012-13         Gee, Mondray       2019-21         Gilbert, O'Neill       1997-99         * Gilbride, Kevin       1989-94         Gillman, Sid       1973-74         # Glanville, Jerry       1984-89         Graves, Fred       2007-10         # Gray, Jerry <td< td=""><td>Crow Pyon</td><td>2013-17</td></td<>	Crow Pyon	2013-17
* Dalton, O. Kay		
Devlin, John         1984-85           Devore, Hugh         1966-70           Dews, Tony         2018-23           Dickson, George         1971           * Downing, Todd         2019-22           Dry, F.A         1966-70           Durden, Earnel         1973           Eason, Nick         2014-17           # Eddy, Jim         1990-92           Edwards, Matt         2018-21           Ettinger, John         1964           * Faragalli, Joe         1985           #\$ Fisher, Jeff         1994-10           Frazier, Erik         2021-22           Fuller, Curtis         2011           Gaines, Gene         1984-85           Galat, Joe         1981           Galbraith, Marty         2005-10           Gambold, Bob         1978-82           Gannon, Jonathan         2012-13           Gee, Mondray         2019-21           Gilbert, O'Neill         1987-99           * Gilbride, Kevin         1989-94           Gillman, Sid         1973-74           # Gray, Jerry         1997-00, 2011-13           Grimm, Russ         2016-17           Hamilton, Justin         2023           Hasle	* Dalton O Kay	1983-84
Devore, Hugh         1966-70           Dews, Tony         2018-23           Dickson, George         1971           * Downing, Todd         2019-22           Dry, F.A         1966-70           Durden, Earnel         1973           Eason, Nick         2014-17           # Eddy, Jim         1990-92           Edwards, Matt         2018-21           Ettinger, John         1964           * Faragalli, Joe         1985           #\$ Fisher, Jeff         1994-10           Frazier, Erik         2021-22           Fuller, Curtis         2011           Gaines, Gene         1984-85           Galat, Joe         1981           Galbraith, Marty         2005-10           Gambold, Bob         1978-82           Gannon, Jonathan         2012-13           Gee, Mondray         2019-21           Gilbert, O'Neill         1997-99           * Gilbride, Kevin         1989-94           Gillman, Sid         1973-74           # Graves, Fred         2007-10           # Gray, Jerry         1997-00, 2011-13           Grimm, Russ         2016-17           Hamilton, Justin         2023           Has		
Dews, Tony         2018-23           Dickson, George         .1971           * Downing, Todd         2019-22           Dry, F.A         .1966-70           Durden, Earnel         .1973           Eason, Nick         .2014-17           # Eddy, Jim         .1990-92           Edwards, Matt         .2018-21           Ettinger, John         .1964           * Faragalli, Joe         .1985           #\$ Fisher, Jeff         .1994-10           Frazier, Erik         .2021-22           Fuller, Curtis         .2011           Gaines, Gene         .1984-85           Galat, Joe         .1981           Galbraith, Marty         .2005-10           Gambold, Bob         .1978-82           Gannon, Jonathan         .2012-13           Gee, Mondray         .2019-21           Gilbert, O'Neill         .1989-94           Gillbraic, Kevin         .1989-94           Gillman, Sid         .1973-74           # Glanville, Jerry         .1984-89           Graves, Fred         .2007-10           # Gray, Jerry         .1997-00         .2011-13           Grimm, Russ         .2016-17           Hamilton, Justin		
Dickson, George         1971           * Downing, Todd         2019-22           Dry, F.A         1966-70           Durden, Earnel         1973           Eason, Nick         2014-17           # Eddy, Jim         1990-92           Edwards, Matt         2018-21           Ettinger, John         1964           * Faragalli, Joe         1985           #\$ Fisher, Jeff         1994-10           Frazier, Erik         2021-22           Fuller, Curtis         2011           Gaines, Gene         1984-85           Galat, Joe         1981           Galbraith, Marty         2005-10           Gambold, Bob         1978-82           Gannon, Jonathan         2012-13           Gee, Mondray         2019-21           Gilbert, O'Neill         1987-99           * Gillbride, Kevin         1989-94           Gillman, Sid         1973-74           # Glanville, Jerry         1984-89           Graves, Fred         2007-10           # Gray, Jerry         1997-00, 2011-13           Grimm, Russ         2016-17           Hamilton, Justin         2023           Haslett, Jim         2023 <td< td=""><td>Dews. Tony</td><td>2018-23</td></td<>	Dews. Tony	2018-23
* Downing, Todd 2019-22 Dry, F.A 1966-70 Durden, Earnel 1973 Eason, Nick 2014-17 # Eddy, Jim 1990-92 Edwards, Matt 2018-21 Ettinger, John 1964 * Faragalli, Joe 1985 #\$ Fisher, Jeff 1994-10 Frazier, Erik 2021-22 Fuller, Curtis 2011 Gaines, Gene 1984-85 Galat, Joe 1981 Galbraith, Marty 2005-10 Gambold, Bob 1978-82 Gannon, Jonathan 2012-13 Gee, Mondray 2019-21 Gilbert, O'Neill 1997-99 * Gilbride, Kevin 1989-94 Gillman, Sid 1973-74 # Glanville, Jerry 1984-89 Graves, Fred 2007-10 # Gray, Jerry 1997-00, 2011-13 Grimm, Russ 2018 Harris, Chris 2023 Harris, Chris 2020-10 * Heimerdinger, Mike 2000-04, '08-10		
Dry, F.A.         1966-70           Durden, Earnel         .1973           Eason, Nick         2014-17           # Eddy, Jim.         1990-92           Edwards, Matt.         2018-21           Ettinger, John.         .1964           * Faragalli, Joe         .1985           #\$ Fisher, Jeff.         1994-10           Frazier, Erik         2021-22           Fuller, Curtis         .2011           Gaines, Gene         1984-85           Galat, Joe         .1981           Galbraith, Marty         2005-10           Gambold, Bob         1978-82           Gannon, Jonathan         2012-13           Gee, Mondray         2019-21           Gilbert, O'Neill         1997-99           * Gilbride, Kevin         1989-94           Gillman, Sid         1973-74           # Glanville, Jerry         1984-89           Graves, Fred         2007-10           # Gray, Jerry         1997-00, 2011-13           Grimm, Russ         2016-17           Hamilton, Justin         2023           Haslett, Jim         2020-21           Hauck, Tim         2000-04, '08-10	* Downing, Todd	. 2019-22
Durden, Earnel         1973           Eason, Nick         2014-17           # Eddy, Jim         1990-92           Edwards, Matt.         2018-21           Ettinger, John         1964           * Faragalli, Joe         1985           #\$ Fisher, Jeff         1994-10           Frazier, Erik         2021-22           Fuller, Curtis         2011           Gaines, Gene         1984-85           Galat, Joe         1981           Galbraith, Marty         2005-10           Gambold, Bob         1978-82           Gannon, Jonathan         2012-13           Gee, Mondray         2019-21           Gilbert, O'Neill         1997-99           * Gilbride, Kevin         1989-94           Gillman, Sid         1973-74           # Glanville, Jerry         1984-89           Graves, Fred         2007-10           # Gray, Jerry         1997-00, 2011-13           Grimm, Russ         2016-17           Hamilton, Justin         2023           Haslett, Jim         2020-21           Hauck, Tim         2009-10           * Heimerdinger, Mike         2000-04, '08-10	Dry, F.A	. 1966-70
# Eddy, Jim		
Edwards, Matt.       2018-21         Ettinger, John       1964         * Faragalli, Joe       1985         #\$ Fisher, Jeff       1994-10         Frazier, Erik       2021-22         Fuller, Curtis       2011         Gaines, Gene       1984-85         Galat, Joe       1981         Galbraith, Marty       2005-10         Gambold, Bob       1978-82         Gannon, Jonathan       2012-13         Gee, Mondray       2019-21         Gilbert, O'Neill       1997-99         * Gilbride, Kevin       1989-94         Gillman, Sid       1973-74         # Glanville, Jerry       1984-89         Graves, Fred       2007-10         # Gray, Jerry       1997-00, 2011-13         Grimm, Russ       2016-17         Hamilton, Justin       2023         Haslett, Jim       2020-21         Hauck, Tim       2009-10         * Heimerdinger, Mike       2000-04, '08-10	Eason, Nick	. 2014-17
Ettinger, John		
* Faragalli, Joe		
#\$ Fisher, Jeff		
Frazier, Erik       2021-22         Fuller, Curtis       .2011         Gaines, Gene       1984-85         Galat, Joe       .1981         Galbraith, Marty       2005-10         Gambold, Bob       1978-82         Gannon, Jonathan       2012-13         Gee, Mondray       2019-21         Gilbert, O'Neill       1997-99         * Gilbride, Kevin       1989-94         Gillman, Sid       1973-74         # Glanville, Jerry       1984-89         Graves, Fred       2007-10         # Gray, Jerry       1997-00, 2011-13         Grimm, Russ       2016-17         Hamilton, Justin       2023         Harris, Chris       2023         Haslett, Jim       2020-21         Hauck, Tim       2009-10         * Heimerdinger, Mike       2000-04, '08-10		
Fuller, Curtis       2011         Gaines, Gene       1984-85         Galat, Joe       1981         Galbraith, Marty       2005-10         Gambold, Bob       1978-82         Gannon, Jonathan       2012-13         Gee, Mondray       2019-21         Gilbert, O'Neill       1997-99         * Gilbride, Kevin       1989-94         Gillman, Sid       1973-74         # Glanville, Jerry       1984-89         Graves, Fred       2007-10         # Gray, Jerry       1997-00, 2011-13         Grimm, Russ       2016-17         Hamilton, Justin       2023         Harris, Chris       2023         Haslett, Jim       2020-21         Hauck, Tim       2009-10         * Heimerdinger, Mike       2000-04, '08-10	#\$ Fisher, Jeff	. 1994-10
Gaines, Gene       1984-85         Galat, Joe       .1981         Galbraith, Marty       2005-10         Gambold, Bob       1978-82         Gannon, Jonathan       2012-13         Gee, Mondray       2019-21         Gilbert, O'Neill       1997-99         * Gilbride, Kevin       1989-94         Gillman, Sid       1973-74         # Glanville, Jerry       1984-89         Graves, Fred       2007-10         # Gray, Jerry       1997-00, 2011-13         Grimm, Russ       2016-17         Hamilton, Justin       2023         Harris, Chris       2023         Haslett, Jim       2020-21         Hauck, Tim       2009-10         * Heimerdinger, Mike       2000-04, '08-10		
Galat, Joe       1981         Galbraith, Marty       2005-10         Gambold, Bob       1978-82         Gannon, Jonathan       2012-13         Gee, Mondray       2019-21         Gilbert, O'Neill       1997-99         * Gilbride, Kevin       1989-94         Gillman, Sid       1973-74         # Glanville, Jerry       1984-89         Graves, Fred       2007-10         # Gray, Jerry       1997-00, 2011-13         Grimm, Russ       2016-17         Hamilton, Justin       2023         Harris, Chris       2023         Haslett, Jim       2020-21         Hauck, Tim       2009-10         * Heimerdinger, Mike       2000-04, '08-10		
Galbraith, Marty		
Gambold, Bob.       1978-82         Gannon, Jonathan       2012-13         Gee, Mondray.       2019-21         Gilbert, O'Neill       1997-99         * Gilbride, Kevin.       1989-94         Gillman, Sid       1973-74         # Glanville, Jerry.       1984-89         Graves, Fred.       2007-10         # Gray, Jerry.       1997-00, 2011-13         Grimm, Russ.       2016-17         Hamilton, Justin       2023         Harris, Chris.       2023         Haslett, Jim.       2020-21         Hauck, Tim.       2009-10         * Heimerdinger, Mike       2000-04, '08-10		
Gannon, Jonathan       2012-13         Gee, Mondray       2019-21         Gilbert, O'Neill       1997-99         * Gilbride, Kevin       1989-94         Gillman, Sid       1973-74         # Glanville, Jerry       1984-89         Graves, Fred       2007-10         # Gray, Jerry       1997-00, 2011-13         Grimm, Russ       2016-17         Hamilton, Justin       2023         Harris, Chris       2023         Haslett, Jim       2020-21         Hauck, Tim       2009-10         * Heimerdinger, Mike       2000-04, '08-10		
Gee, Mondray       2019-21         Gilbert, O'Neill       1997-99         * Gilbride, Kevin       1989-94         Gillman, Sid       1973-74         # Glanville, Jerry       1984-89         Graves, Fred       2007-10         # Gray, Jerry       1997-00, 2011-13         Grimm, Russ       2016-17         Hamilton, Justin       2023         Harris, Chris       2023         Haslett, Jim       2020-21         Hauck, Tim       2009-10         * Heimerdinger, Mike       2000-04, '08-10		
Gilbert, O'Neill       1997-99         * Gilbride, Kevin       1989-94         Gillman, Sid       1973-74         # Glanville, Jerry       1984-89         Graves, Fred       2007-10         # Gray, Jerry       1997-00, 2011-13         Grimm, Russ       2016-17         Hamilton, Justin       2023         Harris, Chris       2023         Haslett, Jim       2020-21         Hauck, Tim       2009-10         * Heimerdinger, Mike       2000-04, '08-10		
* Gilbride, Kevin		
Gillman, Sid       1973-74         # Glanville, Jerry       1984-89         Graves, Fred       2007-10         # Gray, Jerry       1997-00, 2011-13         Grimm, Russ       2016-17         Hamilton, Justin       2023         Harris, Chris       2023         Haslett, Jim       2020-21         Hauck, Tim       2009-10         * Heimerdinger, Mike       2000-04, '08-10	* Gilbride Kevin	1989-94
# Glanville, Jerry		
Graves, Fred		
# Gray, Jerry	Graves. Fred	2007-10
Grimm, Russ		
Hamilton, Justin       2023         Harris, Chris       2023         Haslett, Jim       2020-21         Hauck, Tim       2009-10         * Heimerdinger, Mike       2000-04, '08-10		
Harris, Chris	Hamilton, Justin	2023
Haslett, Jim		
Hauck, Tim	Haslett, Jim	. 2020-21
* Heimerdinger, Mike 2000-04, '08-10	Hauck, Tim	. 2009-10
	* Heimerdinger, Mike 2000-0	)4, '08-10
Helton, Kim	Helton, Kim	. 1987-89
Henley, Chandler2018-20	Henley, Chandler	. 2018-20

Henning, Dan	1972
Henshaw, George1997-	05 2013
Hill, King	1071 00
Hoffman, Steve	19/1-00
Houghtaling, Jason	
Houston, Ken	
# Horton, Ray	2014-15
Huff, Gary	
Hughes, Ed	
vy, Frank "Pop"	1962-63
Jackson, Frisman	2017
Jackson, Milt	
Jackson, Steve	2016-17
James, Ned	
Jamieson, Dick	1986-87
Jefferson, Shawn	2013-15
Johnson, Craig	
Jones, June	1087-88
Jones, Matt	
Jones, Matt	2023
Jones, Ronnie	
Kaczor, Nate	2012-15
Kanavy, Tom	
Kelly, Ťim	2022-23
King, Bobby	2022-23
Suhr, Zak	
LaFleur, Matt	2019
Larieui, Maii	2010
# LeBeau, Dick	2015-17
_emm, Wally1960-6	1, '66-70
_emmerman, Bruce	
_evine, Anthony	2023
Locust, Lori	2023
Loggains, Dowell	2008-13
ondon, Charles20	11 2023
_owry, Alan	1006 12
Madro, Joe	1972-74
Matthews, Bruce	
Matthews, Cannon	2014-15
Maxie, Brett	2012-13
McCalmon, Miller	
McCullough, Ken	1976
McFadin, "Bud" Lewis	1066 70
McGinnis, Dave	
McKenzie, Tyrone	2018-19
McMillan, Clinton	2022-23
McNulty, John	2014-15
Michael, Jason	2014-17
Midget, Anthony	2020-22
Millard, Keith	
Miller, Burnie	1071 73
Moore, Rob	2010-23
Mularkey, Mike	
Munchak, Mike	1995-13
# Nolan, Dick	
Norris, Rex	
Novak, Frank	1989-94
O'Hara, Pat	2018-23
Outten, Justin	
Padilla, Bob	1004 05
Faullia, DOD	1904-00
Palmer, Chris1990-92,	2011-12
Pardee, Jack	1990-94
Parlavecchio, Chet	.2011-13
Patullo, Kevin	2014
Peccatiello, Larry	1972-75
# Pees, Dean	
Pees, Matt	2018-10
Dondorgoot Cloney	2018-19
Pendergast, Clancy	2018-19 2018-19
Perry, Rod	2018-19 2018-19 1995
Peterson, Bill	2018-19 2018-19 1995 1995-96
Petitbon, Richie	2018-19 2018-19 1995 1995-96 1972-73
- elilbon, Michie	2018-19 2018-19 1995 1995-96 1972-73 1974-77
# Phillips, O.A. "Bum"	2018-19 2018-19 1995 1995-96 1972-73 1974-77 1974-80
# Phillips, O.A. "Bum"	2018-19 2018-19 1995 1995-96 1972-73 1974-77 1974-80
# Phillips, O.A. "Bum" Phillips, Wade	2018-19 2018-19 1995 1995-96 1972-73 1974-77 1974-80 1976-80
# Phillips, O.A. "Bum" Phillips, Wade Piraino, Frank	2018-19 2018-19 1995 1995-96 1972-73 1974-77 1974-80 1976-80 2019-23
# Phillips, O.A. "Bum" Phillips, Wade Piraino, Frank Pitts, Elijah	2018-19 2018-19 1995 1995-96 1972-73 1974-77 1974-80 1976-80 2019-23 1981-83
# Phillips, O.A. "Bum" Phillips, Wade Piraino, Frank Polsfoot, Fran	2018-19 2018-19 1995 1995-96 1972-73 1974-77 1974-80 1976-80 2019-23 1981-83
# Phillips, O.A. "Bum" Phillips, Wade Piraino, Frank Pitts, Elijah	2018-19 2018-19 1995 1995-96 1972-73 1974-77 1974-80 1976-80 2019-23 1981-83 71, 75-76 2017-18

Ragone, Dave	
	2011-13
Rapp, Vic	1983
Reese, Floyd	
Reese, Floyd	. 1900-09
* Rhome, Jerry	. 1995-96
Rice, George	1975-76
Doborto Al	1004 05
Roberts, Al	
Roberts, Haley	2023
Robertson, Marcus	2007 11
Robinson, Wayne	. 1966-67
* Robiskie, Terry	2016-17
Rocker, Tracy	2011-13
Rouse, Tyler	. 2022-23
# Ryan, Buddy	1002
# Kyan, buddy	1993
Rymkus, Lou196	30-61, '65
Saban, Nick	
Ut O I I' I	. 1000 00
#* Schlinkman, Walt	1960-63,
1965 # Schwartz, Jim 1999-08	-71, 1976
# Cobugarta lim 1000.00	2024 22
# Schwartz, Jim 1999-08	, 2021-22
Selcer, Dick	. 1981-82
Sherman, Ray 1988-89	2005-06
* Shipp, Ken	. 1977-78
Shively, Doug	. 1986-89
* Shofner, Jim	. 1981-82
# Sidwell, Steve	. 1995-96
Simmons, Warren	1990
Simpson, Jackie	1972
Skipper, Jim	2011-12
* O ::	2011-12
* Smith, Arthur	
Smith, Giff	. 2014-15
Smith, Jerry	
Smith, Richard	. 1988-92
Smith, Sherman	1995-07
On and a Law	. 1000 07
Spanos, Lou	
Speedie, Mac	. 1960-61
Spencer, Joe	
Spericer, Joe	. 1901-03
Stanley, Jim	. 1990-94
Staub, Ralph	1982-83
Steber, John	
* Steckel, Les	
	. 1995-99
Steckel, Luke	. 2014-22
Steckel, LukeStewart, Rayna	. 2014-22 . 2009-10
Steckel, LukeStewart, Rayna	. 2014-22 . 2009-10
Steckel, LukeStewart, RaynaStocker, Luke	. 2014-22 . 2009-10 2023
Steckel, Luke	. 2014-22 . 2009-10 2023 . 2018-23
Steckel, Luke	. 2014-22 . 2009-10 2023 . 2018-23 1983
Steckel, Luke	. 2014-22 . 2009-10 2023 . 2018-23 1983
Steckel, Luke	. 2014-22 . 2009-10 2023 . 2018-23 1983
Steckel, Luke	. 2014-22 . 2009-10 2023 . 2018-23 1983 . 2014-23 . 1964-65
Steckel, Luke	. 2014-22 . 2009-10 2023 . 2018-23 1983 . 2014-23 . 1964-65
Steckel, Luke	. 2014-22 . 2009-10 2023 . 2018-23 1983 . 2014-23 . 1964-65 . 1990-92
Steckel, Luke	. 2014-22 . 2009-10 2023 . 2018-23 1983 . 2014-23 . 1964-65 . 1990-92 . 2016-17
Steckel, Luke	. 2014-22 . 2009-10 2023 . 2018-23 1983 . 2014-23 . 1964-65 . 1990-92 . 2016-17
Steckel, Luke	. 2014-22 . 2009-10 2023 . 2018-23 1983 . 2014-23 . 1964-65 . 1990-92 . 2016-17
Steckel, Luke	. 2014-22 . 2009-10 2023 . 2018-23 1983 . 2014-23 . 1964-65 . 1990-92 . 2016-17 . 2015-16
Steckel, Luke	. 2014-22 . 2009-10 2023 . 2018-23 1983 . 2014-23 . 1964-65 . 1990-92 . 2016-17 . 2015-16 2021
Steckel, Luke	. 2014-22 . 2009-10 2023 . 2018-23 1983 . 2014-23 . 1964-65 . 1990-92 . 2016-17 . 2015-16 2021
Steckel, Luke	. 2014-22 . 2009-10 2023 . 2018-23 1983 . 2014-23 . 1964-65 . 1990-92 . 2016-17 . 2015-16 2021 2011
Steckel, Luke	. 2014-22 . 2009-10 2023 . 2018-23 . 2014-23 . 1964-65 . 1990-92 . 2016-17 . 2015-16 2021 2011 2010 . 2018-21
Steckel, Luke	. 2014-22 . 2009-10 2023 . 2018-23 . 2014-23 . 1964-65 . 1990-92 . 2016-17 . 2015-16 2021 2011 2010 . 2018-21
Steckel, Luke	. 2014-22 . 2009-10 2023 . 2018-23 . 2014-23 . 1964-65 . 1990-92 . 2016-17 . 2015-16 2021 2011 2000 . 2018-21 . 1960-61
Steckel, Luke	. 2014-22 . 2009-10 2023 . 2018-23 . 2014-23 . 1964-65 . 1990-92 . 2016-17 . 2015-16 2021 2000 . 2018-21 . 1960-61 . 1983-86
Steckel, Luke	. 2014-22 . 2009-10 2023 . 2018-23 . 2014-23 . 1964-65 . 1990-92 . 2016-17 . 2015-16 2021 2000 . 2018-21 . 1960-61 . 1983-86 . 1999-05
Steckel, Luke	. 2014-22 . 2009-10 2023 . 2018-23 . 2014-23 . 1964-65 . 1990-92 . 2016-17 . 2015-16 2021 2000 . 2018-21 . 1960-61 . 1983-86 . 1999-05
Steckel, Luke	. 2014-22 . 2009-10 2023 . 2018-23 . 2014-23 . 1964-65 . 1990-92 . 2016-17 . 2015-16 2021 2011 2000 . 2018-21 . 1960-61 . 1983-86 . 1999-05
Steckel, Luke	. 2014-22 . 2009-10 2023 . 2018-23 . 2014-23 . 1964-65 . 1990-92 . 2016-17 . 2015-16 2021 2011 2000 . 2018-21 . 1960-61 . 1983-86 . 1999-05 . 1999-10
Steckel, Luke	. 2014-22 . 2009-10 2023 . 2018-23 . 2014-23 . 1964-65 . 1990-92 . 2016-17 . 2015-16 2021 2011 2000 . 2018-21 . 1960-61 . 1983-86 . 1999-05 . 1998-17 . 2009-10
Steckel, Luke	. 2014-22 . 2009-10 2023 . 2018-23 . 2014-23 . 1964-65 . 1990-92 . 2016-17 . 2015-16 2021 2011 2000 . 2018-21 . 1960-61 . 1983-86 . 1999-05 . 1998-17 . 2009-10
Steckel, Luke	. 2014-22 . 2009-10 2023 . 2018-23 . 2014-23 . 1964-65 . 1990-92 . 2016-17 . 2015-16 2021 2011 2010 . 2018-21 . 1960-61 . 1983-86 . 1999-05 . 1999-10 . 1988-17 . 2009-10 . 2014-15
Steckel, Luke	. 2014-22 . 2009-10 2023 . 2018-23 . 2014-23 . 1964-65 . 1990-92 . 2016-17 . 2015-16 2021 2011 2010 . 2018-21 . 1960-61 . 1983-86 . 1999-05 . 1999-10 . 1988-17 . 2009-10 . 2014-15 -00, 2013
Steckel, Luke	. 2014-22 . 2009-10 2023 . 2018-23 . 2014-23 . 1964-65 . 1990-92 . 2016-17 . 2015-16 2021 2000 . 2018-21 . 1960-61 . 1983-86 . 1999-05 . 1999-10 . 1988-17 . 2009-10 . 2014-15 -00, 2013 . 2018-23
Steckel, Luke	. 2014-22 . 2009-10 2023 . 2018-23 . 2014-23 . 1964-65 . 1990-92 . 2016-17 . 2015-16 2021 2000 . 2018-21 . 1960-61 . 1983-86 . 1999-05 . 1999-10 . 1988-17 . 2009-10 . 2014-15 -00, 2013 . 2018-23
Steckel, Luke	. 2014-22 . 2009-10 2023 . 2018-23 . 2014-23 . 1964-65 . 1990-92 . 2016-17 . 2015-16 2021 2000 . 2018-21 . 1960-61 . 1983-86 . 1999-05 . 1999-10 . 1988-17 . 2009-10 . 2014-15 -00, 2013 . 2018-23 . 2016-17
Steckel, Luke	. 2014-22 . 2009-10 2023 . 2018-23 . 2014-23 . 1964-65 . 1990-92 . 2016-17 . 2015-16 2021 2001 . 2018-21 . 1960-61 . 1983-86 . 1999-05 . 1999-10 . 2014-15 - 2009-10 . 2014-15 - 20, 2013 . 2018-23 . 2016-17 . 2001-06
Steckel, Luke	. 2014-22 . 2009-10 2023 . 2018-23 . 2014-23 . 1964-65 . 1990-92 . 2016-17 . 2015-16 2021 2001 . 2018-21 . 1960-61 . 1983-86 . 1999-05 . 1999-10 . 2014-15 - 2009-10 . 2014-15 - 20, 2013 . 2018-23 . 2016-17 . 2001-06
Steckel, Luke	. 2014-22 . 2009-10 2023 . 2018-23 . 2014-23 . 1964-65 . 1990-92 . 2016-17 . 2015-16 2021 2001 . 2018-21 . 1960-61 . 1998-05 . 1999-10 . 2014-15 -00, 2013 . 2018-23 . 2016-17 . 2001-06 . 1973-75
Steckel, Luke	. 2014-22 . 2009-10 2023 . 2018-23 . 2014-23 . 1964-65 . 1990-92 . 2016-17 . 2015-16 2021 2011 2000 . 2018-21 . 1960-61 . 1983-86 . 1999-10 . 2014-15 -00, 2013 . 2018-23 . 2016-17 . 2001-06 . 1973-75 . 1990-94
Steckel, Luke	. 2014-22 . 2009-10 2023 . 2018-23 . 2014-23 . 1964-65 . 1990-92 . 2016-17 . 2015-16 2021 2011 2000 . 2018-21 . 1960-61 . 1983-86 . 1999-10 . 2014-15 -00, 2013 . 2018-23 . 2016-17 . 2001-06 . 1973-75 . 1990-94
Steckel, Luke	. 2014-22 . 2009-10 2023 . 2018-23 . 2014-23 . 1964-65 . 1990-92 . 2016-17 . 2015-16 2021 2000 . 2018-21 . 1960-61 . 1983-86 . 1999-10 . 2014-15 -00, 2013 . 2016-17 . 2001-06 . 1973-75 . 1990-94 . 1978-80
Steckel, Luke	. 2014-22 . 2009-10 2023 . 2018-23 . 2014-23 . 1964-65 . 1990-92 . 2016-17 . 2015-16 2011 2010 . 2018-21 . 1960-61 . 1983-86 . 1999-05 . 1999-10 . 2014-15 -00, 2013 . 2016-17 . 2001-06 . 1973-75 . 1990-94 . 1978-80 
Steckel, Luke	. 2014-22 . 2009-10 2023 . 2018-23 . 2014-23 . 1964-65 . 1990-92 . 2016-17 . 2015-16 2021 2010 . 2018-21 . 1960-61 . 1983-86 . 1999-05 . 1999-10 . 2014-15 -00, 2013 . 2016-17 . 2001-06 . 1973-75 . 1990-94 . 1978-80 . 1971-9
Steckel, Luke	. 2014-22 . 2009-10 2023 . 2018-23 . 2014-23 . 1964-65 . 1990-92 . 2016-17 . 2015-16 2021 2010 . 2018-21 . 1960-61 . 1983-86 . 1999-05 . 1999-10 . 2014-15 -00, 2013 . 2016-17 . 2001-06 . 1973-75 . 1990-94 . 1978-80 . 1971-9





Quinn, Tom ......2023

<sup>\*</sup> Indicates offensive coordinator during tenure # Indicates defensive coordinator during tenure \$ Indicates head coach during tenure

ALL-TIME HEAD COACHES SUMMARY							
COACH	YEARS	WON	LOST	TIED	PCT.	PTS.	ALLOWED
Lou Rymkus*	1960-61	12	7	1	.625	546	414
Wally Lemm	1961, 1966-70	38	40	4	.487	1,785	1,702
Frank "Pop" Ivy	1962-63	17	12	0	.586	706	662
Sammy Baugh	1964	4	10	0	.285	310	355
Hugh "Bones" Taylor	1965	4	10	0	.285	298	429
Ed Hughes	1971	4	9	1	.321	251	330
Bill Peterson**	1972-73	1	18	0	.052	241	553
Sid Gillman	1973-74	8	15	0	.347	358	556
O.A. "Bum" Phillips	1975-80	59	38	0	.608	1,857	1,741
Ed Biles***	1981-83	8	23	0	.258	526	774
Chuck Studley	1983	2	8	0	.200	179	286
Hugh Campbell****	1984-85	8	22	0	.266	487	787
Jerry Glanville	1985-89	35	35	0	.500	1,535	1,637
Jack Pardee#	1990-94	44	35	0	.556	1,771	1,418
Jeff Fisher	1994-2010	147	126	0	.538	5,872	5,719
Mike Munchak	2011-13	22	26	0	.458	1,017	1,069
Ken Whisenhunt##	2014-15	3	20	0	.130	379	597
Mike Mularkey	2015-17	21	22	0	.488	925	1,054
Mike Vrabel	2018-23	56	48	0	.538	2,326	2,252
Brian Callahan	2024	2	8	0	.200	170	263
TOTALS	1960-2024	495	532	6	.482	21,539	22,622

(includes postseason)

# ALL-TIME STARTING QUARTERBACK SUMMARY (REGULAR SEASON)

Quarterback	Seasons	Wins	Losses	Ties	Pct.	Quarterback	Seasons	Wins	Losses	Ties	
George Blanda	1960-66	44	38	0	.537	Chris Chandler	1995-96	11	14	0	
Jacky Lee	1960-67	4	5	1	.450	Steve McNair	1995-05	76	55	0	
Don Trull	1964-69	4	9	2	.333	Neil O'Donnell	1999-03	6	2	0	
Buddy Humphrey	1966	0	1	0	.000	Billy Volek	2000-06	3	7	0	
Pete Beathard	1967-69	15	11	0	.577	Matt Mauck	2005	0	1	0	
Bob Davis	1967-69	3	2	1	.583	Vince Young	2006-10	30	17	0	
Charley Johnson	1970-71	3	11	0	.214	Kerry Collins	2006-10	15	17	0	
Jerry Rhome	1970	0	3	1	.125	Rusty Smith	2010-11	0	1	0	
Dan Pastorini	1971-79	53	54	0	.495	Matt Hasselbeck	2011-12	11	10	0	
Lynn Dickey	1971-74	2	7	1	.250	Jake Locker	2011-14	9	14	0	
Kent Nix	1972	0	2	0	.000	Ryan Fitzpatrick	2013	3	6	0	
John Hadl	1976-77	1	5	0	.167	Charlie Whitehurst	2014	1	4	0	
Gifford Nielsen	1978-83	3	11	0	.214	Zach Mettenberger	2014-15	0	10	0	
Ken Stabler	1980-81	16	12	0	.571	Marcus Mariota	2015-19	29	32	0	
John Reaves	1981	1	1	0	.500	Matt Cassel	2016-17	1	1	0	
Archie Manning	1982-83	0	8	0	.000	Blaine Gabbert	2018	2	1	0	
Oliver Luck	1982-86	3	6	0	.333	Ryan Tannehill	2019-23	39	24	0	
Warren Moon	1984-93	70	69	0	.504	Malik Willis	2022	1	2	0	
Brent Pease	1987-88	2	1	0	.667	Joshua Dobbs	2022	0	2	0	
Cody Carlson	1987-94	11	8	0	.579	Will Levis	2023-24	4	12	0	
Billy Joe Tolliver	1994	0	7	0	.000	Mason Rudolph	2024	1	2	0	
Bucky Richardson	1992-94	1	3	0	.250						







<sup>\*</sup> Released after five games in 1961
\*\* Released after five games in 1973

<sup>\*\*\*</sup> Resigned after six games in 1983
\*\*\*\* Released after 14 games in 1985

<sup>#</sup> Released after 10 games in 1994 ## Released after seven games in 2015

### 2024 (2-8)

,-	- ~,		
Date	W-L	Opponent	Starter
Sept. 8	L	at Chicago	Levis
Sept. 15	L	N.Y. Jets	Levis
Sept. 22	L	Green Bay	Levis
Sept. 30	W	at Miami	Levis
Oct.13	L	Indianapolis	Levis
Oct. 20	L	at Buffalo	Rudolph
Oct. 27	L	at Detroit	Rudolph
Nov. 3	W	New England	Rudolph
Nov. 10	L	at L.A. Chargers	Levis
Nov. 17	L	Minnesota	Levis
Nov. 24		at Houston	
Dec. 1		at Washington	
Dec. 8		Jacksonville	
Dec. 15		Cincinnati	
Dec. 22		at Indianapolis	
Dec. 29		at Jacksonville	
Jan. 5-6		Houston	

Levis (1-6), Rudolph (1-2)

### 2023 (6-11)

Date	W-L	Opponent	Starter
Sept. 10	L	at New Orleans	Tannehill
Sept. 17	W	L.A. Chargers	Tannehill
Sept. 24	L	at Cleveland	Tannehill
Oct. 1	W	Cincinnati	Tannehill
Oct.8	L	at Indianapolis	Tannehill
Oct. 15	L	Baltimore	Tannehill
Oct. 29	W	Atlanta	Levis
Nov. 2	L	at Pittsburgh	Levis
Nov. 12	L	at Tampa Bay	Levis
Nov.19	L	at Jacksonville	Levis
Nov.26	W	Carolina	Levis
Dec. 3	L	Indianapolis	Levis
Dec. 11	W	at Miami	Levis
Dec. 18	L	Houston	Levis
Dec. 24	L	Seattle	Tannehill
Dec. 31	L	at Houston	Levis
Jan. 6-7	W	Jacksonville	Tannehill

Tannehill (3-5), Levis (3-6)

### 2022 (7-10)

2022 (1	-10)		
Date	W-L	Opponent	Starter
Sept. 11	L	N.Y. Giants	Tannehill
Sept. 19	L	at Buffalo	Tannehill
Sept. 25	W	Las Vegas	Tannehill
Oct. 2	W	at Indianapolis	Tannehill
Oct. 9	W	at Washington	Tannehill
Oct. 23	W	Indianapolis	Tannehill
Oct. 30	W	at Houston	Willis
Nov. 6	L	at Kansas City	Willis
Nov. 13	W	Denver	Tannehill
Nov. 17	W	at Green Bay	Tannehill
Nov. 27	L	Cincinnati	Tannehill
Dec. 4	L	at Philadelphia	Tannehill
Dec. 11	L	Jacksonville	Tannehill
Dec. 18	L	at L.A. Chargers	Tannehill
Dec. 24	L	Houston	Willis
Dec. 29	L	Dallas	Dobbs
Jan. 7	L	at Jacksonville	Dobbs

Tannehill (6-6), Willis (1-2), Dobbs (0-2)

### 2021 (12-5)

Date	W-L	Opponent	Starter
Sept. 12	L	Arizona	Tannehill
Sept. 19	W	at Seattle	Tannehill
Sept. 27	W	Indianapolis	Tannehill
Oct. 3	L	at N.Y. Jets	Tannehill
Oct. 10	W	at Jacksonville	Tannehill
Oct. 18	W	Buffalo	Tannehill
Oct. 24	W	Kansas City	Tannehill

Oct. 31	W	at Indianapolis	Tannehill
Nov. 7	W	at L.A. Rams	Tannehill
Nov. 14	W	New Orleans	Tannehill
Nov. 21	L	Houston	Tannehill
Nov. 28	L	at New England	Tannehill
Dec. 12	W	Jacksonville	Tannehill
Dec. 19	L	at Pittsburgh	Tannehill
Dec. 23	W	San Francisco	Tannehill
Jan. 2	W	Miami	Tannehill
Jan. 9	W	at Houston	Tannehill
Divisona	al .		
Jan. 22	L	Cincinnati	Tannehill

Tannehill (12-5, 0-1)

### 2020 (11-5)

	<i>~,</i>		
Date	W-L	Opponent	Starter
Sept. 14	W	at Denver	Tannehill
Sept. 20	W	Jacksonville	Tannehill
Sept. 27	W	at Minnesota	Tannehill
Oct. 13	W	Buffalo	Tannehill
Oct. 18	W	Houston	Tannehill
Oct. 25	L	Pittsburgh	Tannehill
Nov. 1	L	at Cincinnati	Tannehill
Nov. 8	W	Chicago	Tannehill
Nov. 12	L	Indianapolis	Tannehill
Nov. 22	W	at Baltimore	Tannehill
Nov. 29	W	at Indianapolis	Tannehill
Dec. 6	L	Cleveland	Tannehill
Dec. 13	W	at Jacksonville	Tannehill
Dec. 20	W	Detroit	Tannehill
Dec. 27	L	at Green Bay	Tannehill
Jan. 3	W	at Houston	Tannehill
Wild Ca	rd		
Jan. 10	L	Baltimore	Tannehill

Tannehill (11-5, 0-1)

2019 (9	9-7)		
Date	W-L	Opponent	Starter
Sept. 8	W	at Cleveland	Mariota
Sept. 15	L	Indianapolis	Mariota
Sept. 19	L	at Jacksonville	Mariota
Sept. 29	W	at Atlanta	Mariota
Oct. 6	L	Buffalo	Mariota
Oct. 13	L	at Denver	Mariota
Oct. 20	W	L.A. Chargers	Tannehill
Oct. 27	W	Tampa Bay	Tannehill
Nov. 3	L	at Carolina	Tannehill
Nov. 10	W	Kansas City	Tannehill
Nov. 24	W	Jacksonville	Tannehill
Dec. 1	W	at Indianapolis	Tannehill
Dec. 8	W	at Oakland	Tannehill
Dec. 15	L	Houston	Tannehill
Dec. 22	L	New Orleans	Tannehill
Dec. 30	W	at Houston	Tannehill
Wild Ca	rd		
Jan. 4	W	at New England	Tannehill
Division	al		
Jan. 11	W	at Baltimore	Tannehill
AFC Ch	ampio	nship	
<u>Jan. 19</u>	L	at Kansas City	Tannehill

Mariota (2-4), Tannehill (7-3, 2-1)

### 2018 (9-7)

Date	W-L	Opponent	Starter
Sept. 9	L	at Miami	Mariota
Sept. 16	W	Houston	Gabbert
Sept. 23	W	at Jacksonville	Gabbert
Sept. 30	W	Philadelphia	Mariota
Oct. 7	L	at Buffalo	Mariota
Oct. 14	L	Baltimore	Mariota
Oct. 21	L	at L.A. Chargers	Mariota

Nov. 5	W	at Dallas	Mariota
Nov. 11	W	New England	Mariota
Nov. 18	L	at Indianapolis	Mariota
Nov. 26	L	at Houston	Mariota
Dec. 2	W	N.Y. Jets	Mariota
Dec. 6	W	Jacksonville	Mariota
Dec. 16	W	at N.Y. Giants	Mariota
Dec. 22	W	Washington	Mariota
Dec. 30	L	Indianapolis	Gabbert

Mariota (7-6), Gabbert (2-1)

### 2017 (9-7)

2017 (3-1)					
Date	W-L	Opponent	Starter		
Sept. 10	L	Oakland	Mariota		
Sept. 17	W	at Jacksonville	Mariota		
Sept. 24	W	Seattle	Mariota		
Oct. 1	L	at Houston	Mariota		
Oct. 8	L	at Miami	Cassel		
Oct. 16	W	Indianapolis	Mariota		
Oct. 22	W	at Cleveland	Mariota		
Nov. 5	W	Baltimore	Mariota		
Nov. 12	W	Cincinnati	Mariota		
Nov. 16	L	at Pittsburgh	Mariota		
Nov. 26	W	at Indianapolis	Mariota		
Dec. 3	W	Houston	Mariota		
Dec. 10	L	at Arizona	Mariota		
Dec. 17	L	at San Francisco	Mariota		
Dec. 24	L	Los Angeles Rams	Mariota		
Dec. 31	W	Jacksonville	Mariota		
Wild Car	ď				
Jan. 6	W	at Kansas City	Mariota		
Divisional					
Jan. 13	L	at New England	Mariota		
Mariota (	(9-6, 1	-1), Cassel (0-1)			

### 2016 (9-7)

2010 (01)				
Date	W-L	Opponent	Starter	
Sept. 11	L	Minnesota	Mariota	
Sept. 18	W	at Detroit	Mariota	
Sept. 25	L	Oakland	Mariota	
Oct. 2	L	at Houston	Mariota	
Oct. 9	W	at Miami	Mariota	
Oct. 16	W	Cleveland	Mariota	
Oct. 23	L	Indianapolis	Mariota	
Oct. 27	W	Jacksonville	Mariota	
Nov. 6	L	at San Diego	Mariota	
Nov. 13	W	Green Bay	Mariota	
Nov. 20	L	at Indianapolis	Mariota	
Nov. 27	W	at Chicago	Mariota	
Dec. 11	W	Denver	Mariota	
Dec. 18	W	at Kansas City	Mariota	
Dec. 24	L	at Jacksonville	Mariota	
Jan. 1	W	Houston	Cassel	

Mariota (8-7), Cassel (1-0)

### 2015 (3-13)

	-,		
Date	W-L	Opponent	Starter
Sept. 13	W	at Tampa Bay	Mariota
Sept. 20	L	at Cleveland	Mariota
Sept. 27	L	Indianapolis	Mariota
Oct. 11	L	Buffalo	Mariota
Oct. 18	L	Miami	Mariota
Oct. 25	L	Atlanta	Mettenberger
Nov. 1	L	at Houston	Mettenberger
Nov. 8	W	at New Orleans	Mariota
Nov. 15	L	Carolina	Mariota
Nov. 19	L	at Jacksonville	Mariota
Nov. 29	L	Oakland	Mariota
Dec. 6	W	Jacksonville	Mariota
Dec. 13	L	at N.Y. Jets	Mariota





B4 ! - 4 -	(0 0)	M - 11 1 /0	4)
Jan. 3	L	at Indianapolis	Mettenberger
Dec. 27	L	Houston	Mettenberger
Dec. 20	L	at New England	Mariota

Mariota (3-9), Mettenberger (0-4)

### 2014 (2-14)

- '		,	
Date	W-L	Opponent	Starter
Sept. 7	W	at Kansas City	Locker
Sept. 14	L	Dallas	Locker
Sept. 21	L	at Cincinnati	Locker
Sept. 28	L	at Indianapolis	Whitehurst
Oct. 5	L	Cleveland	Locker
Oct. 12	W	Jacksonville	Whitehurst
Oct. 19	L	at Washington	Whitehurst
Oct. 26	L	Houston	Mettenberger
Nov. 9	L	at Baltimore	Mettenberger
Nov. 17	L	Pittsburgh	Mettenberger
Nov. 23	L	at Philadelphia	Mettenberger
Nov. 30	L	at Houston	Mettenberger
Dec. 7	L	N.Y. Giants	Mettenberger
Dec. 14	L	N.Y. Jets	Locker
Dec. 18	L	at Jacksonville	Whitehurst
Dec. 28	L	Indianapolis	Whitehurst
1 1 /-	4 4	VAUL SCALL COMMAND AND	Bartten Leanner

Locker (1-4), Whitehurst (1-4), Mettenberger (0-6)

### 2013 (7-9)

Date	W-L	Opponent	Starter
Sept. 8	W	at Pittsburgh	Locker
Sept. 15	L	at Houston	Locker
Sept. 22	W	San Diego	Locker
Sept. 29	W	N.Y. Jets	Locker
Oct. 6	L	Kansas City	Fitzpatrick
Oct. 13	L	at Seattle	Fitzpatrick
Oct. 20	L	San Francisco	Locker
Nov. 3	W	at St. Louis	Locker
Nov. 10	L	Jacksonville	Locker
Nov. 14	L	Indianapolis	Fitzpatrick
Nov. 24	W	at Oakland	Fitzpatrick
Dec. 1	L	at Indianapolis	Fitzpatrick
Dec. 8	L	at Denver	Fitzpatrick
Dec. 15	L	Arizona	Fitzpatrick
Dec. 22	W	at Jacksonville	Fitzpatrick
Dec. 29	W	Houston	Fitzpatrick

Locker (4-3), Fitzpatrick (3-6)

### 2012 (6-10)

2012 (0.10)					
Date	W-L	Opponent	Starter		
Sept. 9	L	New England	Locker		
Sept. 16	L	at San Diego	Locker		
Sept. 23	W	Detroit	Locker		
Sept. 30	L	at Houston	Locker		
Oct. 7	L	at Minnesota	Hasselbeck		
Oct. 11	W	Pittsburgh	Hasselbeck		
Oct. 21	W	at Buffalo	Hasselbeck		
Oct. 28	L	Indianapolis	Hasselbeck		
Nov. 4	L	Chicago	Hasselbeck		
Nov. 11	W	at Miami	Locker		
Nov. 25	L	at Jacksonville	Locker		
Dec. 2	L	Houston	Locker		
Dec. 9	L	at Indianapolis	Locker		
Dec. 17	W	N.Y. Jets	Locker		
Dec. 23	L	at Green Bay	Locker		
Dec. 30	W	Jacksonville	Locker		
Locker (4-7), Hasselbeck (2-3)					

2011 (9-7)

Date	•	Opponent	Starter
Sept. 11	L	at Jacksonville	Hasselbeck
Sept. 18	W	Baltimore	Hasselbeck
Sent 25	\//	Denver	Hasselheck

Oct. 2	W	at Cleveland	Hasselbeck
Oct. 9	L	at Pittsburgh	Hasselbeck
Oct. 23	L	Houston	Hasselbeck
Oct. 30	W	Indianapolis	Hasselbeck
Nov. 6	L	Cincinnati	Hasselbeck
Nov. 13	W	at Carolina	Hasselbeck
Nov. 20	L	at Atlanta	Hasselbeck
Nov. 27	W	Tampa Bay	Hasselbeck
Dec. 4	W	at Buffalo	Hasselbeck
Dec. 11	L	New Orleans	Hasselbeck
Dec. 18	L	at Indianapolis	Hasselbeck
Dec. 24	W	Jacksonville	Hasselbeck
Jan. 1	W	at Houston	Hasselbeck

Hasselbeck (9-7)

### 2010 (6-10)

Date	W-L	Opponent	Starter			
Sept. 12	W	Oakland	Young			
Sept. 19	L	Pittsburgh	Young			
Sept. 26	W	at N.Y. Giants	Young			
Oct. 3	L	Denver	Young			
Oct. 10	W	at Dallas	Young			
Oct. 18	W	at Jacksonville	Young			
Oct. 24	W	Philadelphia	Collins			
Oct. 31	L	at San Diego	Young			
Nov. 14	L	at Miami	Collins			
Nov. 21	L	Washington	Young			
Nov. 28	L	at Houston	Smith			
Dec. 5	L	Jacksonville	Collins			
Dec. 9	L	Indianapolis	Collins			
Dec. 19	W	Houston	Collins			
Dec. 26	L	at Kansas City	Collins			
Jan. 2	L	at Indianapolis	Collins			

Young (4-4), Collins (2-5), Smith (0-1)

### 2009 (8-8)

Date	W-L	Opponent	Starter
Sept. 10	L	at Pittsburgh	Collins
Sept. 20	L	Houston	Collins
Sept. 27	L	at N.Y. Jets	Collins
Oct. 4	L	at Jacksonville	Collins
Oct. 11	L	Indianapolis	Collins
Oct. 18	L	at New England	Collins
Nov. 1	W	Jacksonville	Young
Nov. 8	W	at San Francisco	Young
Nov. 15	W	Buffalo	Young
Nov. 23	W	at Houston	Young
Nov. 29	W	Arizona	Young
Dec. 6	L	at Indianapolis	Young
Dec. 13	W	St. Louis	Young
Dec. 20	W	Miami	Young
Dec. 25	L	San Diego	Young
Jan. 3	W	at Seattle	Young

Young (8-2), Collins (0-6)

### 2008 (13-3)

Date	W-L	Opponent	Starter
Sept. 7	W	Jacksonville	Young
Sept. 14	W	at Cincinnati	Collins
Sept. 21	W	Houston	Collins
Sept. 28	W	Minnesota	Collins
Oct. 5	W	at Baltimore	Collins
Oct. 19	W	at Kansas City	Collins
Oct. 27	W	Indianapolis	Collins
Nov. 2	W	Green Bay	Collins
Nov. 9	W	at Chicago	Collins
Nov. 16	W	at Jacksonville	Collins
Nov. 23	L	N.Y. Jets	Collins
Nov. 27	W	at Detroit	Collins
Dec. 7	W	Cleveland	Collins
Dec. 14	L	at Houston	Collins

Dec. 28	L	at Indianapolis	Collins	
Division	al			
Jan. 10	L(P)	Baltimore	Collins	
Young (1-0) Collins (12-3, 0-1)				

### 2007 (10-6)

Date	W-L	Opponent	Starter
Sept. 9	W	at Jacksonville	Young
Sept. 16	L	Indianapolis	Young
Sept. 24	W	at New Orleans	Young
Oct. 7	W	Atlanta	Young
Oct. 14	L	at Tampa Bay	Young
Oct. 21	W	at Houston	Collins
Oct. 28	W	Oakland	Young
Nov. 4	W	Carolina	Young
Nov. 11	L	Jacksonville	Young
Nov. 19	L	at Denver	Young
Nov. 25	L	at Cincinnati	Young
Dec. 2	W	Houston	Young
Dec. 9	L	San Diego	Young
Dec. 16	W	at Kansas City	Young
Dec. 23	W	N.Y. Jets	Young
Dec. 30	W	at Indianapolis	Young
Wild Ca	rd		
<u>Jan. 6</u>	L (P)	at San Diego	Young
Young (	9-6, 0-	1), Collins (1-0)	

Young (9-6, 0-1), Collins (1-0

### 2006 (8-8)

Date

Date	44-L	Opponent	Starter
Sept. 10	L	N.Y. Jets	Collins
Sept. 17	L	at San Diego	Collins
Sept. 24	L	at Miami	Collins
Oct. 1	L	Dallas	Young
Oct. 8	L	at Indianapolis	Young
Oct. 15	W	at Washington	Young
Oct. 29	W	Houston	Young
Nov. 5	L	at Jacksonville	Young
Nov. 12	L	Baltimore	Young
Nov. 19	W	at Philadelphia	Young
Nov. 26	W	N.Y. Giants	Young
Dec. 3	W	Indianapolis	Young
Dec. 10	W	at Houston	Young
Dec. 17	W	Jacksonville	Young
Dec. 24	W	at Buffalo	Young
Dec. 31	L	New England	Young

Onnonent

Startor

Young (8-5), Collins (0-3)

### 2005 (4-12)

Date	W-L	Opponent	Starter	
Sept. 11	L	at Pittsburgh	McNair	
Sept. 18	W	Baltimore	McNair	
Sept. 25	L	at St. Louis	McNair	
Oct. 2	L	Indianapolis	McNair	
Oct. 9	W	at Houston	McNair	
Oct. 16	L	Cincinnati	McNair	
Oct. 23	L	at Arizona	Volek	
Oct. 30	L	Oakland	McNair	
Nov. 6	L	at Cleveland	McNair	
Nov. 20	L	Jacksonville	McNair	
Nov. 27	W	San Francisco	McNair	
Dec. 4	L	at Indianapolis	McNair	
Dec. 11	W	Houston	McNair	
Dec. 18	L	Seattle	McNair	
Dec. 24	L	at Miami	McNair	
Jan. 1	L	at Jacksonville	Mauck	
McNair (4-10), Volek (0-1), Mauck (0-1)				

2004 (5-11)

2007 (3-11)					
Date	W-L	Opponent	Starter		
Sept.11	W	at Miami	McNair		
Sept.19	L	Indianapolis	McNair		





W

Dec. 21

Pittsburgh

Collins

Sept. 26	L	Jacksonville	McNair
Oct. 3	L	at San Diego	Volek
Oct. 11	W	at Green Bay	McNair
Oct. 17	L	Houston	McNair
Oct. 24	L	at Minnesota	McNair
Oct. 31	W	Cincinnati	Volek
Nov. 14	L	Chicago	Volek
Nov. 21	W	at Jacksonville	McNair
Nov. 28	L	at Houston	McNair
Dec. 5	L	at Indianapolis	Volek
Dec. 13	L	Kansas City	Volek
Dec. 19	L	at Oakland	Volek
Dec. 25	L	Denver	Volek
Jan. 2	W	Detroit	Volek

Volek (2-6), McNair (3-5)

### 2003 (12-4)

2003 (	1 <i>4-4)</i>		
Date	W-L	Opponent	Starter
Sept. 7	W	Oakland	McNair
Sept. 14	L	at Indianapolis	McNair
Sept. 21	W	New Orleans	McNair
Sept. 28	W	at Pittsburgh	McNair
Oct. 5	L	at New England	McNair
Oct. 12	W	Houston	McNair
Oct. 19	W	at Carolina	McNair
Oct. 26	W	at Jacksonville	McNair
Nov. 9	W	Miami	McNair
Nov. 16	W	Jacksonville	McNair
Nov. 23	W	at Atlanta	McNair
Dec. 1	L	at N.Y. Jets	McNair
Dec. 7	L	at Indianapolis	McNair
Dec. 14	W	Buffalo	Volek
Dec. 21	W	at Houston	McNair
Dec. 28	W	Tampa Bay	O'Donnell
Wild Car	rd		
Jan. 3	W (P)	at Baltimore	McNair
Division	al		
Jan. 10	L(P)	at New England	McNair
McNair (	10-4,	1-1), Volek (1-0),	O'Donnell (1-0)

### 2002 (11-5)

2002 (11.0)					
Date	W-L	Opponent	Starter		
Sept. 8	W	Philadelphia	McNair		
Sept. 15	L	at Dallas	McNair		
Sept. 22	L	Cleveland	McNair		
Sept. 28	L	at Oakland	McNair		
Oct. 6	L	Washington	McNair		
Oct. 13	W	Jacksonville	McNair		
Oct. 27	W	at Cincinnati	McNair		
Nov. 3	W	at Indianapolis	McNair		
Nov. 10	W	Houston	McNair		
Nov. 17	W	Pittsburgh	McNair		
Nov. 24	L	at Baltimore	McNair		
Dec. 1	W	at N.Y. Giants	McNair		
Dec. 8	W	Indianapolis	McNair		
Dec. 16	W	New England	McNair		
Dec. 22	W	at Jacksonville	McNair		
Dec. 29	W	at Houston	McNair		
Division	al				
Jan. 11	W (P)	Pittsburgh	McNair		
AFC Ch	ampio	nship			
Jan. 19	L (P)	at Oakland	McNair		
McNair (	McNair (11-5, 1-1)				

### 2001 (7-9)

Date	W-L	Opponent	Starter
Sept. 9	L	Miami	McNair
Sept. 23	L	at Jacksonville	O'Donnell
Oct. 7	L	at Baltimore	McNair
Oct. 14	W	Tampa Bay	McNair
Oct. 21	W	at Detroit	McNair

Oct. 29	L	at Pittsburgh	McNair
Nov. 4	W	Jacksonville	McNair
Nov. 12	L	Baltimore	McNair
Nov. 18	W	at Cincinnati	McNair
Nov. 25	L	Pittsburgh	McNair
Dec. 2	W	at Cleveland	McNair
Dec. 9	L	at Minnesota	McNair
Dec. 16	W	Green Bay	McNair
Dec. 22	W	at Oakland	McNair
Dec. 30	L	Cleveland	McNair
Jan. 6	L	Cincinnati	McNair

McNair (7-8), O'Donnell (0-1)

### 2000 (13-3)

Date	W-L	Opponent	Starter	
Sept. 3	L	at Buffalo	McNair	
Sept. 10	W	Kansas City	McNair	
Sept. 24	W	at Pittsburgh	O'Donnell	
Oct. 1	W	N.Y. Giants	McNair	
Oct. 8	W	at Cincinnati	McNair	
Oct. 16	W	Jacksonville	McNair	
Oct. 22	W	at Baltimore	McNair	
Oct. 30	W	at Washington	McNair	
Nov. 5	W	Pittsburgh	McNair	
Nov. 12	L	Baltimore	McNair	
Nov. 19	W	Cleveland	McNair	
Nov. 26	L	at Jacksonville	McNair	
Dec. 3	W	at Philadelphia	McNair	
Dec. 10	W	Cincinnati	McNair	
Dec. 17	W	at Cleveland	McNair	
Dec. 25	W	Dallas	McNair	
Divisional				
Jan. 7	L (P)	Baltimore	McNair	
McNair (12-3, 0-1), O'Donnell (1-0)				

### 1999 (13-3)

1999 (10-0)				
	Date	W-L	Opponent	Starter
	Sept. 12	W	Cincinnati	McNair
	Sept. 19	W	Cleveland	O'Donnell
	Sept. 26	W	at Jacksonville	O'Donnell
	Oct. 3	L	at San Francisco	O'Donnell
	Oct. 10	W	Baltimore	O'Donnell
	Oct. 17	W	at New Orleans	O'Donnell
	Oct. 31	W	St. Louis	McNair
	Nov. 7	L	at Miami	McNair
	Nov. 14	W	at Cincinnati	McNair
	Nov. 21	W	Pittsburgh	McNair
	Nov. 28	W	at Cleveland	McNair
	Dec. 5	L	at Baltimore	McNair
	Dec. 9	W	Oakland	McNair
	Dec. 19	W	Atlanta	McNair
	Dec. 26	W	Jacksonville	McNair
	Jan. 2	W	at Pittsburgh	McNair
	Wild Ca.	rd		
	Jan. 8	W (P)	Buffalo	McNair
	Division	al		
	Jan. 16	W (P)	at Indianapolis	McNair
	AFC Ch	ampio	nship	
	Jan. 23	W (P)	at Jacksonville	McNair
	Super B	owl XX	XXIV	
			St. Louis	McNair
	McNair (	(9-2, 3-	1), O'Donnell (4-	1)

### 1998 (8-8)

W-L	Opponent	Starter
W	at Cincinnati	McNair
L	San Diego	McNair
L	at New England	McNair
L	Jacksonville	McNair
W	at Baltimore	McNair
W	Cincinnati	McNair
	W L L L	W at Cincinnati L San Diego L at New England L Jacksonville W at Baltimore

Oct. 25	L	Chicago	McNair
Nov. 1	W	at Pittsburgh	McNair
Nov. 8	W	at Tampa Bay	McNair
Nov. 15	W	Pittsburgh	McNair
Nov. 22	L	N.Y. Jets	McNair
Nov. 29	L	at Seattle	McNair
Dec. 6	W	Baltimore	McNair
Dec. 13	W	at Jacksonville	McNair
Dec. 20	L	at Green Bay	McNair
Dec. 26	L	Minnesota	McNair
Maklair /	0 0/		

McNair (8-8)

# 1997 (8-8)

Date	W-L	Opponent	Starter
Aug. 31	W	Oakland	McNair
Sept. 7	L	at Miami	McNair
Sept. 21	L	Baltimore	McNair
Sept. 28	L	at Pittsburgh	McNair
Oct. 5	L	at Seattle	McNair
Oct. 12	W	Cincinnati	McNair
Oct. 19	W	Washington	McNair
Oct. 26	W	at Arizona	McNair
Nov. 2	L	Jacksonville	McNair
Nov. 9	W	N.Y. Giants	McNair
Nov. 16	L	at Jacksonville	McNair
Nov. 23	W	Buffalo	McNair
Nov. 27	W	at Dallas	McNair
Dec. 4	L	at Cincinnati	McNair
Dec. 14	L	at Baltimore	McNair
Dec. 21	W	Pittsburgh	McNair
McNair (	(8-8)		

### 1996 (8-8)

Date	W-L	Opponent	Starter
Sept. 1	L	Kansas City	Chandler
Sept. 8	W	at Jacksonville	Chandler
Sept. 15	W	Baltimore	Chandler
Sept. 29	L	at Pittsburgh	Chandler
Oct. 6	W	at Cincinnati	Chandler
Oct. 13	W	at Atlanta	Chandler
Oct. 20	W	Pittsburgh	Chandler
Oct. 27	L	San Francisco	Chandler
Nov. 3	L	at Seattle	McNair
Nov. 10	W	at New Orleans	Chandler
Nov. 17	L	Miami	Chandler
Nov. 24	L	Carolina	Chandler
Dec. 1	W	N.Y. Jets	McNair
Dec. 8	L	Jacksonville	McNair
Dec. 15	L	Cincinnati	Chandler
Dec. 22	W	at Baltimore	McNair
Dec. 22	VV	at Daitiiii0ie	IVICINAII

Chandler (6-6), McNair (2-2)

### 1995 (7-9)

1995 (1	-9)		
Date	W-L	Opponent	Starter
Sept. 3	W	at Jacksonville	Chandler
Sept. 10	L	Pittsburgh	Chandler
Sept. 17	L	Cleveland	Furrer
Sept. 24	W	at Cincinnati	Chandler
Oct. 1	L	Jacksonville	Chandler
Oct. 8	L	at Minnesota	Chandler
Oct. 22	L	at Chicago	Chandler
Oct. 29	W	Tampa Bay	Chandler
Nov. 5	W	at Cleveland	Chandler
Nov. 12	L	Cincinnati	Chandler
Nov. 19	L	at Kansas City	Chandler
Nov. 26	W	Denver	Chandler
Dec. 3	L	at Pittsburgh	Chandler
Dec. 10	L	Detroit	Chandler
Dec. 17	W	N.Y. Jets	McNair
Dec. 24	W	Buffalo	McNair
	/= -1		(- 1)

Chandler (5-8), McNair (2-0), Furrer (0-1)





### 1994 (2-14)

Date	W-L	Opponent	Starter
Sept. 4	L	at Indianapolis	Carlson
Sept. 11	L	at Dallas	Richardson
Sept. 18	L	Buffalo	Richardson
Sept. 25	W	Cincinnati	Carlson
Oct. 3	L	at Pittsburgh	Carlson
Oct. 13	L	Cleveland	Richardson
Oct. 24	L	at Philadelphia	Carlson
Oct. 30	L	at L.A. Raiders	Tolliver
Nov. 6	L	Pittsburgh	Carlson
Nov. 13	L	at Cincinnati	Tolliver
Nov. 21	L	N.Y. Giants	Tolliver
Nov. 27	L	at Cleveland	Tolliver
Dec. 4	L	Arizona	Tolliver
Dec. 11	L	Seattle	Tolliver
Dec. 18	L	at Kansas City	Tolliver
Dec. 24	W	N.Y. Jets	Richardson

Tolliver (0-7), Carlson (1-4), Richardson (1-3)

### 1993 (12-4)

Date	W-L	Opponent	Starter	
Sept. 5	L	at New Orleans	Moon	
Sept. 12	W	Kansas City	Moon	
Sept. 19	L	at San Diego	Moon	
Sept. 26	L	L.A. Rams	Moon	
Oct. 11	L	at Buffalo	Moon	
Oct. 17	W	at New England	Carlson	
Oct. 24	W	Cincinnati	Moon	
Nov. 7	W	Seattle	Moon	
Nov. 14	W	at Cincinnati	Moon	
Nov. 21	W	at Cleveland	Moon	
Nov. 28	W	Pittsburgh	Moon	
Dec. 5	W	Atlanta	Moon	
Dec. 12	W	Cleveland	Moon	
Dec. 19	W	at Pittsburgh	Moon	
Dec. 25	W	at San Francisco	Moon	
Jan. 2	W	N.Y. Jets	Carlson	
Divisional				
Jan. 16	L (P)	Kansas City	Moon	

Moon (10-4, 0-1), Carlson (2-0)

### 1992 (10-6)

1002 (10 0)				
Date	W-L	Opponent	Starter	
Sept. 6	L	Pittsburgh	Moon	
Sept. 13	W	at Indianapolis	Moon	
Sept. 20	W	Kansas City	Moon	
Sept. 27	W	San Diego	Moon	
Oct. 11	W	at Cincinnati	Moon	
Oct. 18	L	at Denver	Moon	
Oct. 25	W	Cincinnati	Moon	
Nov. 1	L	at Pittsburgh	Moon	
Nov. 8	L	Cleveland	Moon	
Nov. 15	W	at Minnesota	Moon	
Nov. 22	L	at Miami	Carlson	
Nov. 26	W	at Detroit	Carlson	
Dec. 7	W	Chicago	Carlson	
Dec. 13	L	Green Bay	Carlson	
Dec. 20	W	at Cleveland	Carlson	
Dec. 27	W	Buffalo	Carlson	
Wild Card				
Jan. 3	L (P)	at Buffalo	Moon	

Moon (6-4, 0-1), Carlson (4-2)

### 1991 (11-5)

Date	W-L	Opponent	Starter
Sept. 1	W	L.A. Raiders	Moon
Sept. 8	W	at Cincinnati	Moon
Sept. 16	W	Kansas City	Moon
Sept. 22	L	at New England	Moon
Oct. 6	W	Denver	Moon

W	at N.Y. Jets	Moon		
W	at Miami	Moon		
W	Cincinnati	Moon		
L	at Washington	Moon		
W	Dallas	Moon		
W	Cleveland	Moon		
L	at Pittsburgh	Moon		
L	Philadelphia	Moon		
W	Pittsburgh	Moon		
W	at Cleveland	Moon		
L	at N.Y. Giants	Moon		
ırd				
W (P)	N.Y. Jets	Moon		
Divisional				
L (P)	at Denver	Moon		
Moon (11-5, 1-1)				
	W W L W W L W W L ard W (P)	w at Miami W Cincinnati L at Washington W Dallas W Cleveland L at Pittsburgh L Philadelphia W Pittsburgh W at Cleveland L at N.Y. Giants ard W (P) N.Y. Jets nal L (P) at Denver		

### 1990 (9-7)

Date	W-L	Opponent	Starter
Sept. 9	L	at Atlanta	Moon
Sept. 16	L	at Pittsburgh	Moon
Sept. 23	W	Indianapolis	Moon
Sept. 30	W	at San Diego	Moon
Oct. 7	L	San Francisco	Moon
Oct. 14	W	Cincinnati	Moon
Oct. 21	W	New Orleans	Moon
Oct. 28	L	N.Y. Jets	Moon
Nov. 4	L	at L.A. Rams	Moon
Nov. 18	W	at Cleveland	Moon
Nov. 25	W	Buffalo	Moon
Dec. 2	L	at Seattle	Moon
Dec. 9	W	Cleveland	Moon
Dec. 16	W	at Kansas City	Moon
Dec. 23	L	at Cincinnati	Moon
Dec. 30	W	Pittsburgh	Carlson
Wild Card			
Jan. 6	L(P)	at Cincinnati	Carlson

Moon (8-7), Carlson (1-0, 0-1)

### 1989 (9-7)

Date	W-Ĺ	Opponent	Starter	
Sept. 10	L	at Minnesota	Moon	
Sept. 17	W	at San Diego	Moon	
Sept. 24	L	Buffalo	Moon	
Oct. 1	W	Miami	Moon	
Oct. 8	L	at New England	Moon	
Oct. 15	W	at Chicago	Moon	
Oct. 22	W	Pittsburgh	Moon	
Oct. 29	L	at Cleveland	Moon	
Nov. 5	W	Detroit	Moon	
Nov. 13	W	Cincinnati	Moon	
Nov. 19	W	L.A. Raiders	Moon	
Nov. 26	L	at Kansas City	Moon	
Dec. 3	W	at Pittsburgh	Moon	
Dec. 10	W	Tampa Bay	Moon	
Dec. 17	L	at Cincinnati	Moon	
Dec. 23	L	Cleveland	Moon	
Wild Card				
Dec. 31	L(P)	Pittsburgh	Moon	
Moon (9-7, 0-1)				

# 1988 (10-6)

W-L	Opponent	Starter
W	at Indianapolis	Moon
W	L.A. Raiders	Carlson
L	at N.Y. Jets	Carlson
W	New England	Carlson
L	at Philadelphia	Carlson
W	Kansas City	Carlson
W	at Pittsburgh	Moon
L	at Cincinnati	Moon
	W W L W L W	W at Indianapolis W L.A. Raiders L at N.Y. Jets W New England L at Philadelphia W Kansas City W at Pittsburgh

0-4-00	14/	\	N /	
Oct. 30	W	Washington	Moon	
Nov. 7	W	Cleveland	Moon	
Nov. 13	L	at Seattle	Moon	
Nov. 20	W	Phoenix	Moon	
Nov. 24	W	at Dallas	Moon	
Dec. 4	L	Pittsburgh	Moon	
Dec. 11	W	Cincinnati	Moon	
Dec. 18	L	at Cleveland	Moon	
Wild Ca	rd			
Dec. 24	W (P)	at Cleveland	Moon	
Divisional				
<u>Jan. 1</u>	L (P)	at Buffalo	Moon	
Moon (7-4, 1-1), Carlson (3-2)				

### 1987 (9-6)

Date	W-L	Opponent	Starter	
Sept. 13	W	L.A. Rams	Moon	
Sept. 20	L	at Buffalo	Moon	
Oct. 4	W	at Denver	Pease	
Oct. 11	W	at Cleveland	Pease	
Oct. 18	L	New England	Pease	
Oct. 25	W	Atlanta	Moon	
Nov. 1	W	at Cincinnati	Moon	
Nov. 8	L	at San Francisco	Moon	
Nov. 15	W	at Pittsburgh	Moon	
Nov. 22	L	Cleveland	Moon	
Nov. 29	L	at Indianapolis	Moon	
Dec. 6	W	San Diego	Moon	
Dec. 13	L	at New Orleans	Moon	
Dec. 20	W	Pittsburgh	Moon	
Dec. 27	W	Cincinnati	Moon	
Wild Card				
Jan. 3	W (P)	Seattle	Moon	
Divisional				
Jan. 10	L (P)	at Denver	Moon	
Moon (7-5, 1-1), Pease (2-1)				

### 1986 (5-11)

Date	W-L	Opponent	Starter	
Sept. 7	W	at Green Bay	Moon	
Sept. 14	L	Cleveland	Moon	
Sept. 21	L	at Kansas City	Moon	
Sept. 28	L	Pittsburgh	Moon	
Oct. 5	L	at Detroit	Moon	
Oct. 12	L	Chicago	Moon	
Oct. 19	L	at Cincinnati	Moon	
Oct. 26	L	L.A. Raiders	Moon	
Nov. 2	L	at Miami	Moon	
Nov. 9	W	Cincinnati	Moon	
Nov. 16	L	at Pittsburgh	Moon	
Nov. 23	W	Indianapolis	Moon	
Nov. 30	L	at Cleveland	Moon	
Dec. 7	L	at San Diego	Luck	
Dec. 14	W	Minnesota	Moon	
Dec. 21	W	Buffalo	Moon	
Moon (5-10), Luck (0-1)				

### 1985 (5-11)

Date	W-L	Opponent	Starter	
Sept. 8	W	Miami	Moon	
Sept. 15	L	at Washington	Moon	
Sept. 22	L	at Pittsburgh	Moon	
Sept. 29	L	Dallas	Moon	
Oct. 6	L	at Denver	Moon	
Oct. 13	L	Cleveland	Moon	
Oct. 20	W	Cincinnati	Moon	
Oct. 27	W	at St. Louis	Moon	
Nov. 3	W	Kansas City	Moon	
Nov. 10	L	at Buffalo	Moon	
Nov. 17	L	Pittsburgh	Moon	
Nov. 24	W	San Diego	Luck	





Dec. 1	L	at Cincinnati	Luck
Dec. 8	L	N.Y. Giants	Moon
Dec. 15	L	at Cleveland	Moon
Dec. 22	L	at Indianapolis	Moon

Moon (4-10), Luck (1-1)

### 1984 (3-13)

Date	W-L	Opponent	Starter
Sept. 2	L	L.A. Raiders	Moon
Sept. 9	L	Indianapolis	Moon
Sept. 16	L	at San Diego	Moon
Sept. 23	L	at Atlanta	Moon
Sept. 30	L	New Orleans	Moon
Oct. 7	L	at Cincinnati	Moon
Oct. 14	L	at Miami	Moon
Oct. 21	L	San Francisco	Moon
Oct. 28	L	Cincinnati	Moon
Nov. 4	L	at Pittsburgh	Moon
Nov. 11	W	at Kansas City	Moon
Nov. 18	W	N.Y. Jets	Moon
Nov. 25	L	at Cleveland	Moon
Dec. 2	W	Pittsburgh	Moon
Dec. 9	L	at L.A. Rams	Moon
Dec. 16	L	Cleveland	Moon

Moon (3-13)

### 1983 (2-14)

Date	W-L	Opponent	Starter
Sept. 4	L	Green Bay	Manning
Sept. 11	L	at L.A. Raiders	Manning
Sept. 18	L	Pittsburgh	Manning
Sept. 25	L	at Buffalo	Nielsen
Oct. 2	L	at Pittsburgh	Nielsen
Oct. 9	L	Denver	Nielsen
Oct. 16	L	at Minnesota	Nielsen
Oct. 23	L	Kansas City	Nielsen
Oct. 30	L	at Cleveland	Nielsen
Nov. 6	L	Cincinnati	Nielsen
Nov. 13	W	Detroit	Luck
Nov. 20	L	at Cincinnati	Luck
Nov. 27	L	at Tampa Bay	Luck
Dec. 4	L	Miami	Luck
Dec. 11	W	Cleveland	Luck
Dec. 18	L	at Baltimore	Luck
Nielsen (0-7), Luck (2-4), Manning (0-3)			

### 1982 (1-8)

1302 (1	1-0 <i>)</i>		
Date	W-L	Opponent	Starter
Sept. 12	L	at Cincinnati	Nielsen
Sept. 19	W	Seattle	Nielsen
Nov. 21	L	Pittsburgh	Nielsen
Nov. 28	L	at New England	Manning
Dec. 5	L	at N.Y. Giants	Manning
Dec. 13	L	Dallas	Manning
Dec. 19	L	at Philadelphia	Manning
Dec. 26	L	Cleveland	Manning
Jan. 2	L	Cincinnati	Nielsen

Nielsen (1-3), Manning (0-5)

### 1981 (7-9)

1001(1	9,		
Date	W-L	Opponent	Starter
Sept. 6	W	at L.A. Rams	Stabler
Sept. 13	W	at Cleveland	Stabler
Sept. 20	L	Miami	Stabler
Sept. 27	L	at N.Y. Jets	Stabler
Oct. 4	W	Cincinnati	Stabler
Oct. 11	W	Seattle	Stabler
Oct. 18	L	at New England	Stabler
Oct. 26	L	at Pittsburgh	Stabler
Nov. 1	L	at Cincinnati	Stabler
Nov. 8	W	Oakland	Reaves

Nov. 15	L	at Kansas City	Reaves
Nov. 22	L	New Orleans	Stabler
Nov. 29	L	Atlanta	Stabler
Dec. 3	W	Cleveland	Stabler
Dec. 13	L	at San Francisco	Nielsen
Dec. 20	W	Pittsburgh	Nielsen

Stabler (5-7), Reaves (1-1), Nielsen (1-1)

### 1980 (11-5)

Date	W-L	Opponent	Starter	
Sept. 7	L	at Pittsburgh	Stabler	
Sept.15	W	at Cleveland	Stabler	
Sept. 21	W	Baltimore	Stabler	
Sept. 28	W	at Cincinnati	Stabler	
Oct. 5	L	Seattle	Stabler	
Oct. 12	L	at Kansas City	Stabler	
Oct. 19	W	Tampa Bay	Stabler	
Oct. 26	W	Cincinnati	Stabler	
Nov. 2	W	at Denver	Stabler	
Nov. 10	W	New England	Stabler	
Nov. 16	W	at Chicago	Stabler	
Nov. 23	L	at N.Y. Jets	Stabler	
Nov. 30	L	Cleveland	Stabler	
Dec. 4	W	Pittsburgh	Stabler	
Dec. 14	W	at Green Bay	Stabler	
Dec. 21	W	Minnesota	Stabler	
Wild Card				
Dec. 28	L(P)	at Oakland	Stabler	

Stabler (11-5, 0-1)

### 1979 (11-5)

1070 (110)					
Date	W-L	Opponent	Starter		
Sept. 2	W	at Washington	Pastorini		
Sept. 9	L	at Pittsburgh	Pastorini		
Sept. 16	W	Kansas City	Nielsen		
Sept. 23	W	at Cincinnati	Pastorini		
Sept. 30	W	Cleveland	Pastorini		
Oct. 7	L	St. Louis	Pastorini		
Oct. 14	W	at Baltimore	Pastorini		
Oct. 21	L	at Seattle	Pastorini		
Oct. 28	W	N.Y. Jets	Pastorini		
Nov. 5	W	at Miami	Pastorini		
Nov. 11	W	Oakland	Pastorini		
Nov. 18	W	Cincinnati	Pastorini		
Nov. 22	W	at Dallas	Pastorini		
Dec. 2	L	at Cleveland	Pastorini		
Dec. 10	W	Pittsburgh	Pastorini		
Dec. 16	L	Philadelphia	Pastorini		
Wild Card					
Dec. 23	W (P)	Denver	Pastorini		
Divisional					
Dec. 29	W (P)	at San Diego	Nielsen		
AFC Championship					
Jan. 6	L(P)	at Pittsburgh	Pastorini		
Pastorini (10-5, 1-1), Nielsen (1-0, 1-0)					

# 1978 (10-6)

Date	W-L	Opponent	Starter	
Sept. 3	L	at Atlanta	Pastorini	
Sept. 10	W	at Kansas City	Pastorini	
Sept. 17	W	San Francisco	Pastorini	
Sept. 24	L	L.A. Rams	Pastorini	
Oct. 1	W	at Cleveland	Pastorini	
Oct. 8	L	at Oakland	Pastorini	
Oct. 15	W	Buffalo	Pastorini	
Oct. 23	W	at Pittsburgh	Pastorini	
Oct. 29	L	at Cincinnati	Pastorini	
Nov. 5	W	Cleveland	Pastorini	
Nov. 12	W	at New England	Pastorini	
Nov. 20	W	Miami	Pastorini	
Nov. 26	W	Cincinnati	Pastorini	

Dec. 3	L	Pittsburgh	Pastorini		
Dec. 10	W	at New Orleans	Pastorini		
Dec. 17	L	San Diego	Pastorini		
Wild Ca	rd				
Dec. 24	W (P)	at Miami	Pastorini		
Divisional					
Dec. 31	W (P)	at New England	Pastorini		
AFC Championship					
Jan. 7	L (P)	at Pittsburgh	Pastorini		
Pastorini (10-6, 2-1)					

### 1977 (8-6)

Date	W-L	Opponent	Starter
Sept. 18	W	N.Y. Jets	Pastorini
Sept. 25	W	at Green Bay	Pastorini
Oct. 2	L	at Miami	Pastorini
Oct. 9	W	Pittsburgh	Pastorini
Oct. 16	L	Cleveland	Hadl
Oct. 23	L	at Pittsburgh	Pastorini
Oct. 30	L	at Cincinnati	Hadl
Nov. 6	W	Chicago	Pastorini
Nov. 13	L	at Oakland	Pastorini
Nov. 20	W	at Seattle	Pastorini
Nov. 27	W	Kansas City	Pastorini
Dec. 4	L	Denver	Pastorini
Dec. 11	W	at Cleveland	Pastorini
Dec. 18	W	Cincinnati	Pastorini
Dootouiu	: /0 4	11-41 (0.0)	

Pastorini (8-4), Hadl (0-2)

### 1976 (5-9)

Date	W-L	Opponent	Starter		
Sept. 12	W	Tampa Bay	Pastorini		
Sept. 19	W	at Buffalo	Pastorini		
Sept. 26	L	Oakland	Pastorini		
Oct. 3	W	at New Orleans	Pastorini		
Oct. 10	W	Denver	Pastorini		
Oct. 17	L	at San Diego	Pastorini		
Oct. 24	L	Cincinnati	Pastorini		
Nov. 1	L	at Baltimore	Pastorini		
Nov. 7	L	Cleveland	Pastorini		
Nov. 14	L	at Cincinnati	Hadl		
Nov. 21	L	at Pittsburgh	Hadl		
Nov. 28	W	Atlanta	Hadl		
Dec. 5	L	at Cleveland	Hadl		
Dec. 11	L	Pittsburgh	Pastorini		
Pastorini (4-6), Hadl (1-3)					

### 1975 (10-4)

Date	W-L	Opponent	Starter	
Sept. 21	W	at New England	Pastorini	
Sept. 28	W	San Diego	Pastorini	
Oct. 5	L	Cincinnati	Pastorini	
Oct. 12	W	at Cleveland	Pastorini	
Oct. 19	W	Washington	Pastorini	
Oct. 26	W	Detroit	Pastorini	
Nov. 2	W	at Kansas City	Pastorini	
Nov. 9	L	at Pittsburgh	Pastorini	
Nov. 16	W	Miami	Pastorini	
Nov. 24	L	Pittsburgh	Pastorini	
Nov. 30	L	at Cincinnati	Pastorini	
Dec. 7	W	at San Francisco	Pastorini	
Dec. 14	W	at Oakland	Pastorini	
Dec. 21	W	Cleveland	Pastorini	
Pastorini (10-4)				

### 1974 (7-7)

1317(1	• ,		
Date	W-L	Opponent	Starter
Sept. 15	W	San Diego	Dickey
Sept. 22	L	at Cleveland	Dickey
Sept. 29	L	Kansas City	Dickey
Oct. 6	L	Pittsburgh	Dickey





Oct. 13	L	at Minnesota	Pastorini
Oct. 20	L	St. Louis	Pastorini
Oct. 27	W	at Cincinnati	Pastorini
Nov. 3	W	at N.Y. Jets	Pastorini
Nov. 10	W	at Buffalo	Pastorini
Nov. 17	W	Cincinnati	Pastorini
Nov. 24	L	Dallas	Pastorini
Dec. 1	W	at Pittsburgh	Pastorini
Dec. 8	L	at Denver	Pastorini
Dec. 15	W	Cleveland	Pastorini

Pastorini (6-4), Dickey (1-3)

### 1973 (1-13)

Date	W-L	Opponent	Starter
Sept. 16	L	at N.Y. Giants	Pastorini
Sept. 23	L	at Cincinnati	Pastorini
Sept. 30	L	Pittsburgh	Pastorini
Oct. 7	L	L.A. Rams	Pastorini
Oct. 14	L	Denver	Pastorini
Oct. 21	L	at Cleveland	Pastorini
Oct. 28	L	at Chicago	Pastorini
Nov. 4	W	at Baltimore	Dickey
Nov. 11	L	Cleveland	Dickey
Nov. 18	L	at Kansas City	Dickey
Nov. 25	L	New England	Dickey
Dec. 2	L	Oakland	Pastorini
Dec. 9	L	at Pittsburgh	Pastorini
Dec. 16	L	Cincinnati	Pastorini

Pastorini (0-10), Dickey (1-3)

### 1972 (1-13)

Date	W-L	Opponent	Starter
Sept. 17	L	at Denver	Pastorini
Sept. 24	L	at Miami	Pastorini
Oct. 1	W	N.Y. Jets	Pastorini
Oct. 9	L	Oakland	Pastorini
Oct. 15	L	at Pittsburgh	Pastorini
Oct. 22	L	Cleveland	Pastorini
Oct. 29	L	at Cincinnati	Pastorini
Nov. 5	L	at Cleveland	Pastorini
Nov. 12	L	Philadelphia	Pastorini
Nov. 19	L	Green Bay	Pastorini
Nov. 26	L	at San Diego	Pastorini
Dec. 3	L	at Atlanta	Nix
Dec. 10	L	Pittsburgh	Pastorini
Dec. 17	L	Cincinnati	Nix

Pastorini (1-11), Nix (0-2)

### 1971 (4-9-1)

137 1 (4 3 1)				
Date	W-L	Opponent	Starter	
Sept. 19	L	at Cleveland	Johnson	
Sept. 26	L	Kansas City	Johnson	
Oct. 3	Τ	New Orleans	Dickey	
Oct. 10	L	at Washington	Johnson	
Oct. 17	L	Detroit	Pastorini	
Oct. 24	L	at Pittsburgh	Pastorini	
Oct. 31	W	Cincinnati	Pastorini	
Nov. 7	L	at New England	Pastorini	
Nov. 14	L	at Oakland	Dickey	
Nov. 21	L	at Cincinnati	Pastorini	
Nov. 28	L	Cleveland	Johnson	
Dec. 5	W	Pittsburgh	Pastorini	
Dec. 12	W	at Buffalo	Pastorini	
Dec. 19	W	San Diego	Pastorini	
Johnson	າ (0-4)	, Pastorini (4-4),	Dickey (0-1-1)	

1970 (3-10-1)

Date	W-L	Opponent	Starter
Sept. 20	W	at Pittsburgh	Johnson
Sept. 27	L	Miami	Johnson
Oct. 4	W	at Cincinnati	Johnson
Oct. 11	L	Baltimore	Johnson

Oct. 18	L	Pittsburgh	Johnson
Oct. 25	Τ	at San Diego	Rhome
Nov. 1	L	at St. Louis	Rhome
Nov. 8	L	at Kansas City	Johnson
Nov. 15	L	San Francisco	Johnson
Nov. 22	L	at Cleveland	Johnson
Nov. 29	W	Denver	Johnson
Dec. 7	L	Cleveland	Johnson
Dec. 13	L	Cincinnati	Rhome
Dec. 20	L	at Dallas	Rhome

Johnson (3-7), Rhome (0-3-1)

### 1969 (6-6-2)

Date	W-L	Opponent	Starter
Sept.14	L	at Oakland	Beathard
Sept. 21	W	at Buffalo	Beathard
Sept. 28	W	Miami	Beathard
Oct. 5	W	Buffalo	Beathard
Oct. 12	L	at Kansas City	Beathard
Oct. 20	L	at N.Y. Jets	Beathard
Oct. 26	W	Denver	Beathard
Nov. 2	L	at Boston	Beathard
Nov. 9	Τ	Cincinnati	Trull
Nov. 16	Τ	at Denver	Trull
Nov. 23	W	at Miami	Beathard
Nov. 27	L	San Diego	Beathard
Dec. 6	L	N.Y. Jets	Trull
Dec. 14	W	Boston	Beathard
Playoff			
Dec. 21	L (P)	at Oakland	Beathard

Beathard (6-5, 0-1), Trull (0-1-2)

### 1968 (7-7)

Date	W-L	Opponent	Starter
Sept. 9	L	Kansas City	Beathard
Sept. 14	W	at Miami	Beathard
Sept. 21	L	at San Diego	Beathard
Sept. 29	L	Oakland	Beathard
Oct. 6	L	Miami	Davis
Oct. 13	W	at Boston	Davis
Oct. 20	L	N.Y. Jets	Davis
Oct. 27	W	at Buffalo	Trull
Nov. 3	W	at Cincinnati	Trull
Nov. 10	L	at N.Y. Jets	Trull
Nov. 17	W	Denver	Beathard
Nov. 28	L	at Kansas City	Beathard
Dec. 7	W	Buffalo	Beathard
Dec. 15	W	Boston	Trull

Beathard (3-4), Trull (3-1), Davis (1-2)

### 1967 (9-4-1)

1001 (0 4 1)							
W-L	Opponent	Starter					
L	Kansas City	Lee					
W	at Buffalo	Lee					
L	at San Diego	Lee					
W	Denver	Davis					
Τ	at N.Y. Jets	Davis					
W	at Kansas City	Beathard					
W	Buffalo	Beathard					
L	at Boston	Beathard					
W	at Denver	Beathard					
W	Boston	Beathard					
W	Miami	Beathard					
L	Oakland	Beathard					
W	San Diego	Beathard					
W	at Miami	Beathard					
AFL Championship							
L(P)	at Oakland	Beathard					
Beathard (7-2, 0-1), Lee (1-2), Davis (1-0-1)							
	W-L  W L W W L W W L W W L W C C C C C C C	W-L Opponent  L Kansas City W at Buffalo L at San Diego W Denver T at N.Y. Jets W at Kansas City W Buffalo L at Boston W at Denver W Boston W Miami L Oakland W San Diego W at Miami ampionship L (P) at Oakland					

1966 (3-11)

Date	44-L	Opponent	Starter				
Sept. 3	W	Denver	Blanda				
Sept. 10	W	Oakland	Blanda				
Sept. 18	L	at N.Y. Jets	Blanda				
Sept. 25	L	at Buffalo	Blanda				
Oct. 2	L	at Denver	Blanda				
Oct. 16	W	N.Y. Jets	Blanda				
Oct. 23	L	Miami	Blanda				
Oct. 30	L	at Kansas City	Blanda				
Nov. 6	L	at Oakland	Trull				
Nov. 13	L	at Boston	Trull				
Nov. 20	L	Buffalo	Trull				
Dec. 4	L	San Diego	Trull				
Dec. 11	L	Boston	Humphrey				
Dec. 18	L	at Miami	Trull				
Blanda (3-5), Trull (0-5), Humphrey (0-1)							

1965 (4-10)

Date	W-L	Opponent	Starter
Sept. 12	W	N.Y. Jets	Blanda
Sept. 19	W	Boston	Blanda
Sept. 26	L	at Oakland	Blanda
Oct. 3	L	at San Diego	Blanda
Oct. 17	L	at Denver	Blanda
Oct. 24	W	Kansas City	Trull
Oct. 31	W	at Buffalo	Trull
Nov. 7	L	Oakland	Blanda
Nov. 14	L	Denver	Blanda
Nov. 21	L	at N.Y. Jets	Blanda
Nov. 28	L	at Kansas City	Blanda
Dec. 5	L	Buffalo	Blanda
Dec. 12	L	San Diego	Trull
Dec. 18	L	at Boston	Blanda

Blanda (2-9), Trull (2-1)

### 1964 (4-10)

Date	W-L	Opponent	Starter
Sept. 12	L	at San Diego	Blanda
Sept. 19	W	Oakland	Blanda
Sept. 27	W	at Denver	Blanda
Oct. 4	L	at Kansas City	Blanda
Oct. 11	L	Buffalo	Blanda
Oct. 17	L	at N.Y. Jets	Blanda
Oct. 25	L	San Diego	Blanda
Nov. 1	L	at Buffalo	Blanda
Nov. 6	L	at Boston	Blanda
Nov. 15	L	at Oakland	Blanda
Nov. 22	L	Kansas City	Trull
Nov. 29	L	Boston	Blanda
Dec. 13	W	N.Y. Jets	Blanda
Dec. 20	W	Denver	Blanda
Diamete /	4 0) 7	FII (0.4)	

Blanda (4-9), Trull (0-1)

### 1963 (6-8)

1300 (0	, 0,			
Date	W-L	Opponent	Starter	
Sept. 7	L	Oakland	Blanda	
Sept. 14	W	Denver	Blanda	
Sept. 22	L	at N.Y. Jets	Blanda	
Sept. 28	W	Buffalo	Blanda	
Oct. 6	L	Kansas City	Blanda	
Oct. 13	W	Denver	Blanda	
Oct. 20	W	Buffalo	Blanda	
Oct. 27	W	Kansas City	Blanda	
Nov. 1	L	at Boston	Blanda	
Nov. 10	W	N.Y. Jets	Blanda	
Dec. 1	L	at San Diego	Blanda	
Dec. 8	L	Boston	Blanda	
Dec. 15	L	San Diego	Lee	
Dec. 22	L	at Oakland	Blanda	
Dlanda /	6 7\ I	00 (0.1)		

Blanda (6-7), Lee (0-1)





1962 (11-	3)		Oct. 1	L	at Dallas	Blanda	Nov. 6	W	at Denver	Blanda
Date W	-L Opponent	Starter	Oct. 8	L	Buffalo	Lee	Nov. 13	L	at L.A. Chargers	Blanda
Sept. 9 V	V at Buffalo	Blanda	Oct. 13	Τ	at Boston	Lee	Nov. 20	W	Denver	Lee
Sept. 16 L	at Boston	Blanda	Oct. 22	W	Dallas	Lee	Nov. 25	W	at Boston	Lee
Sept. 23 V	V at San Diego	Blanda	Oct. 29	W	at Buffalo	Blanda	Dec. 4	L	at Dallas	Lee
Oct. 7 V	V Buffalo	Blanda	Nov. 5	W	at Denver	Blanda	Dec. 11	W	Buffalo	Blanda
Oct. 14 V	V N.Y. Titans	Blanda	Nov. 12	W	Boston	Blanda	Dec. 18	W	Boston	Blanda
Oct. 21 L	at Denver	Blanda	Nov. 19	W	N.Y. Titans	Blanda	AFL Ch	ampio	nship	
Oct. 28 L	Dallas	Blanda	Nov. 26	W	Denver	Blanda	<u>Jan. 1</u>	W (P)	L.A. Chargers	Blanda
Nov. 4 V	V at Dallas	Blanda	Dec. 3	W	San Diego	Blanda	Blanda	(8-3, 1	-0), Lee (2-1)	
Nov. 11 V	V at Oakland	Blanda	Dec. 10	W	at N.Y. Titans	Blanda				
Nov. 18 V	V Boston	Blanda	Dec. 17	W	at Oakland	Blanda				
Nov. 25 V	V San Diego	Blanda	AFL Cha	ampic	onship					
Dec. 2 V	V Denver	Blanda	Dec. 24	W (P)	at San Diego	Blanda				
Dec. 9 V	V Oakland	Blanda	Blanda (	9-2, 1	-0), Lee (1-1-1)					
Dec. 15 V	V at N.Y. Titans	Blanda								
AFL Cham	pionship		1960 (1	0-4)						
Dec. 23 L (		Blanda	Date	W-L		Starter				
Blanda (11-	·3, 0-1)		Sept. 11	W	at Oakland	Blanda				
			Sept. 18	W	L.A. Chargers	Blanda				
1961 (10-	·3-1)		Sept. 25		Oakland	Blanda				
•	-L Opponent	Starter	Oct. 9	W	N.Y. Titans	Blanda				
Sept. 9 V		Blanda	Oct. 16	W	Dallas	Blanda				
Sept. 24 L	at San Diego	Blanda	Oct. 23	W	at N.Y. Titans	Blanda				
r ·	39		Oct. 30	L	at Buffalo	Blanda				

# **ALL-TIME ALL-PRO SELECTIONS**

### **AFL ALL-PRO**

1960 George Blanda, QB (Honorable Mention, UPI) Billy Cannon, RB (Second Team, UPI, OF) Mike Dukes, LB (First Team, UPI) Don Floyd, DE (Honorable Mention, UPI) Bill Groman, E (First Team, UPI, OF) Charlie Hennigan, RB (Honorable Mention, UPI) Al Jamison, T (First Team, AP, Second Team OF) Mark Johnston, S (First Team, AP, Second Team, UPI, OF) Rich Michael, T (First Team, UPI, OF) Dennit Morris, LB (Second Team OF, Honorable Mention, UPI) Jim Norton, S (Honorable Mention, UPI) Hugh Pitts, LB (Honorable Mention, UPI) Dave Smith, (First Team, AP, UPI, OF) Julian Spence, CB (First Team, UPI) Orville Trask, DT (Second Team, UPI, OF) Fred Wallner, T (Honorable Mention, UPI) 1961 Tony Banfield, CB (First Team, AP, UPI, OF, SN, Second Team, NY) George Blanda, QB (First Team, AP, UPI, OF, SN, NY) Billy Cannon, HB (First Team, AP, UPI, OF, SN, NY) Don Floyd, DE (First Team, OF) Bill Groman, E (First Team, AP, SN, Second Team, UPI, NY) Charlie Hennigan, E (First Team, AP, UPI, OF, SN, NY) Ed Husmann, DT (Second Team, UPI, NY) Al Jamison, T (First Team, AP, UPI, OF, SN, NY) Mark Johnston, S (First Team, NY) Jim Norton, S (Second Team, UPI, NY) Bob Schmidt, C (Second Team, OF) Bob Talamini, G (Second Team, OF, UPI) Charley Tolar, FB (Second Team, UPI, OF) 1962 Tony Banfield, CB, (First Team, AP, UPI, OF) George Blanda, QB (Second Team, AP, UPI) Doug Cline, OLB (Second Team, AP UPI) Don Floyd, DE (First Team, AP, UPI, OF) Charlie Hennigan, E (First Team, AP, UPI, OF) Ed Husmann, DT (First Team AP, UPI) Al Jamison, T (First Team, AP, UPI) Jim Norton, S (First Team, UPI, Second Team, AP) Bob Schmidt, C (Second Team, AP, UPI)

Bob Talamini, G (First Team UPI, OF)

Charley Tolar, FB (Second Team, AP, UPI)

1963 Tony Banfield, CB (First Team, AP, UPI, OF, PF)

George Blanda, QB (Second Team, AP, NY) Doug Cline, OLB (Second Team, AP, NY, UPI) Don Floyd, DE (Second Team, NY) Fred Glick, S (First Team, AP, UPI, OF, NEA, NY) Charlie Hennigan, E (Second Team, NEA, NY, Honorable Mention, Ed Husmann, DT (Second Team, UPI) Bobby Jancik, S (Second Team, NY, Honorable Mention, AP, UPI) Rich Michael, T (Honorable Mention, UPI) Bob Schmidt, C (Second Team, UPI, NEA) Bob Talamini, G (First Team, AP, OF, NEA, NY, Second Team, UPI) Hogan Wharton, G (Honorable Mention, AP) 1964 Sonny Bishop, T (Second Team, UPI) Sid Blanks, T (Second Team, UPI) Don Floyd, DE (Second Team, UPI) Fred Glick, S (First Team, OF, Second Team, NEA) Charlie Hennigan, E (First Team, AP, UPI, NEA, OF, NY) Pete Jaguess, CB (Second Team, AP) Bob Talamini, G (First Team, NEA, OF, Second Team, AP, UPI, NY) 1965 Sonny Bishop, G (Second Team, NY) Ode Burrell, RB (Second Team, NY) Willie Frazier, TE (First Team, AP, UPI, OF, NEA, NY) W.K. Hicks, CB (Second Team, AP, UPI, NY) Bob Talamini, G (First Team, AP, UPI, OF, NY) 1966 Johnny Baker, OLB (Second Team, NEA) George Blanda, K (Second Team, NY) Walter Suggs, T (Second Team, UPI, NEA) Bob Talamini, G (First Team, OF, Second Team, UPI, NEA, NY) 1967 Miller Farr, CB (First Team, AP, UPI, NEA, SN, FN, NY, DE) Hoyle Granger, RB (Second Team, AP, UPI, NEA) Pat Holmes, DE (First Team, AP, UPI, NEA, FN, DE, Second Team, Bobby Maples, C (Second Team, AP, UPI, NY) Jim Norton, S (First Team, FN, DE, Second Team, AP, UPI, NY) Walter Suggs, T (First Team, SN, FN, Second Team, AP, UPI, NEA) Bob Talamini, G (First Team, AP, UPI, NEA, SN, FN, DE) George Webster, OL (First Team, AP, UPI, NEA, SN, FN, NY, DE) 1968 Miller Farr, CB (First Team, PF, AP, UPI, NEA, SN, FN, NY, FW) Hoyle Granger, RB (Second Team, FN) Ken Houston, S (Second Team, SN, NEA) Alvin Reed, TE (First Team, SN, FN, NY, Second Team, AP, UPI)

Walter Suggs, T (First Team, SN, Second Team, AP, UPI, NEA, FN)

George Webster, OLB (First Team, PF, WA, AP, UPI, NEA, SN, FN,





NY, FW)

1969 Elvin Bethea, DE (Second Team, UPI)

Sonny Bishop, G (Second Team, SN, Honorable Mention, UPI) Garland Boyette, MLB (Honorable Mention, UPI)

Miller Farr, CB (First Team, SN, Second Team, AP, UPI, NEA, NY, SI)

Hoyle Granger, RB (Second Team, SI, Honorable Mention, UPI, PF) Ken Houston, S (First Team, NY, SI, Second Team, AP, UPI, SN, FN)

Alvin Reed, TE (First Team, SN, Second Team, AP, UPI, NEA, NY, SI, PF)

Tom Regner, G (Honorable Mention, UPI)

George Webster, OLB (First Team, WA, AP, UPI, NEA, SN, NY, SI, PF, Second Team, HF, NEA)

Walter Suggs, T (Second Team, AP, UPI, NEA, NY)

#### **NFL ALL-PRO**

- 1970 Ken Houston, S (Second Team, NEA)
- 1971 Ken Houston, S (First Team, DZ, TP, FW, Second Team, WA, NEA, FN)
- 1972 Ken Houston, S (Second Team, WA, NEA)
- 1973 Elvin Bethea, DE (Second Team, NEA)
- 1975 Elvin Bethea, DE (First Team, FN, CP, Second Team, AP, NEA) Robert Brazile, OLB (First Team, DZ) Curley Culp, DT (First Team, AP, WA, NEA, NY, FW) Billy Johnson, KR (First Tean, FW, Second Team, FN)
- 1976 Robert Brazile, OLB (First Team, WA, FN, NY, Second Team, AP)
- 1977 Robert Brazile, OLB (First Team, NEA, Second Team, AP) Ken Burrough, WR (Second Team, AP, NEA) Curley Culp, DT (Second Team, NEA) Billy Johnson, KR (First Team, AP, WA, TP, NY, FX, CP, RS, FW)
- 1978 Elvin Bethea, DE (Second Team, NEA) Robert Brazile, OLB (First Team, AP, WA, NEA, CP, FW) Earl Campbell, RB (First Team, AP, WA, NEA, CP, DZ, NY, FX, FW) Curley Culp, DT (Second Team, AP, NEA)
- 1979 Elvin Bethea, DE (Second Team, AP) Robert Brazile, OLB (First Team, AP, FW, NEA, WA)

Earl Campbell, RB (First Team, AP, SN, FW, NEA, WA)

Curly Culp, DT (Second Team, AP)

Toni Fritsch, PK (First Team, AP, WA, NEA, DZ)

Leon Gray, T (First Team, AP, WA, NEA, CP, FW)

Vernon Perry, S (First Team, DZ)

Mike Reinfeldt, S (First Team, AP, WA, NEA, CP, NY, FX, FW)

1980 Gregg Bingham, ILB (First Team, FX)

Robert Brazile, OLB (First Team, WA, NEA, SN, CP, FD, FX, FW, Second Team, AP)

Earl Campbell, RB (First Team, AP, WA, NEA, SN, CP, FD, DZ, NY, FX, FW)

Leon Gray, T (First Team, AP, WA, SN, FD, FW, Second Team, NEA)

Bob Young, G (First Team, FD)

1981 Gregg Bingham, ILB (Honorable Mention, DH) Robert Brazile, OLB (Second Team, AP, DH)

Earl Campbell, RB (First Team, CP, Second Team, DH)

Dave Casper, TE (Honorable Mention, DH)

Vernon Perry, S (First Team, CP, Honorable Mention, DH)

- 1982 Earl Campbell, RB (Honorable Mention, DH)
  Dave Casper, TE (Honorable Mention, OA)
- 1983 Earl Campbell, RB (Honorable Mention, DH) Mike Munchak, G (Second Team, NEA)
- 1984 Mike Munchak, G (Second Team, NEA, DH)
- 1985 Bo Eason, S (Second Team, NEA)

Bruce Matthews, T (Honorable Mention, DH)

Mike Munchak, T (First Team, FD, Second Team, AP, NEA, DH)

1986 Bruce Matthews, T (Third Team, GN)

1987 Keith Bostic, S (First Team, NEA, FD, FI, Second Team, AP, DH)

Ray Childress, DE (Honorable Mention, DH)

Ernest Givins, WR (Honorable Mention, DH)

Warren Moon, QB (Honorable Mention, DH)

Mike Munchak, G (First Team, AP, WA, NEA, SN, FO, FD, TP, DH) Mike Rozier, RB (Honorable Mention, DH)

1988 Patrick Allen, CB (Honorable Mention, AP) Keith Bostic, S (Honorable Mention, AP)

Ray Childress, DE (Second Team, AP, NEA, CP, FD, Honorable

### **LEGEND**

- AP Associated Press
- CP College & Pro Football Newsweekly
- **DMN -** Dallas Morning News
- DB Dick Butkus Football Network
- **DE -** Detroit News
- **DH -** Don Heinrich (Pro Football Scouts)
- DP Diet Pepsi Rookie Rookie of the Year
- DZ Paul Zimmerman (N.Y. Post, 1969 -78; Sports III., 1979-present)
- FD Football Digest
- FI NFL Films
- FN Football News
- FO Gordon Forbes, USA Today
- FW Pro Football Weekly
- FX Larry Fox, N.Y. Daily News
- GN Gannett News Service
- **HF** Pro Football Hall of Fame
- JT Joe Theismann
- NA The National
- NBC NBC Sports.com
- **NEA** Newspaper Enterprise Association
- NY New York Daily News
- OA Bob Oates, L.A. Times
- OF Official AFL Team
- PF Pro Football Digest
- PK Peter King, Sports Illust.
- RS Pamela Robbins Scott
- SI Sports Illustrated
- **SN -** The Sporting News
- TP Topps All-Pro Team
- UPI United Press International
- USA USA Today
- WA Pro Football Writers of America

Mention, DH)

Jeff Donaldson, S (Second Team, CP, Honorable Mention, AP, DH) Drew Hill. WR (First Team, DH, Honorable Mention, AP)

Bruce Matthews, G (First Team, AP, WA, SN, FD, FO, DZ, DH, FW, Second Team, NEA, CP)

Warren Moon, QB (Honorable Mention, DH)

Mike Munchak, G (First Team, WA, NEA, FO, FW, Second Team, AP)

1989 Ray Childress, DE (Second Team, AP, Honorable Mention, DH)
Bruce Matthews, G (First Team, AP, SN, DZ, FD, FI, FW, Second
Team, NEA, CP)

Greg Montgomery, P (First Team, NEA, Honorable Mention, DH) Warren Moon, QB (Honorable Mention, DH)

Mike Munchak, G (First Team, NEA, FO, Second Team, AP) Eugene Seale, ST (First Team, FW)

1990 Ray Childress, DE (First Team, WA, CP, FO, DZ, SN, DH, Second Team, AP, NEA, NA, Honorable Mention, PK)

Ernest Givins, WR (Second Team, AP, Honorable Mention, DH, PK) Drew Hill, WR (Honorable Mention, AP, DH)

Haywood Jeffires, WR (Second Team, CP, NA, Honorable Mention, DH)

Richard Johnson, CB (Second Team, CP, Honorable Mention, AP) Terry Kinard, S (Honorable Mention, AP)

Bruce Matthews, G (First Team, AP, WA, NEA, CP, FO, SN, FI, DH, FW, Second Team, PK)

Bubba McDowell, S (Honorable Mention, AP, DH)





## **ALL-TIME ALL-PRO SELECTIONS**

Greg Montgomery, P (Honorable Mention, AP, DH)

Warren Moon, QB (First Team, SN, FI, Second Team, AP, DH, Honorable Mention, FD, PK)

Mike Munchak, G (Second Team, AP, DH)

1991 Ray Childress, DT (First Team, NEA, CP, FO, FD, FI, DH, Honorable Mention, AP)

Cris Dishman, CB (First Team, AP, FO, FD, FI, DH, FW, Second Team, CP)

William Fuller, DE (Honorable Mention, AP, DH)

Haywood Jeffires, WR (First Team, AP, WA, FD, FI, Second Team, NEA, CP, DH)

Bruce Matthews, C (First Team, NEA, FD, FI, FW, Second Team, AP, CP)

Bubba McDowell, S (Second Team, AP, CP, DH)

Warren Moon, QB (Honorable Mention, AP, DH)

Mike Munchak, G (First Team, AP, WA, FW, CP, FD, Second

Team, NEA, Honorable Mention, DH)

Bo Orlando, S (Honorable Mention, AP)

Al Smith, MLB (First Team, WA, FW, Second Team, CP, DH, Honorable Mention, AP)

1992 Ray Childress, DT (First Team, AP, WA, NEA, CP, FO, DZ, FI, JT) Cris Dishman, S (Honorable Mention, AP)

William Fuller, DE (Honorable Mention, AP, JT)

Ernest Givins, WR (Honorable Mention, JT)

Haywood Jeffires, WR (Honorable Mention, AP, JT)

Bruce Matthews, C (First Team, AP, WA, NEA, SN, FD, JT, Second Team, CP)

Bubba McDowell, S (First Team, JT, Honorable Mention, AP)

Greg Montgomery, P (Honorable Mention, AP, JT)

Mike Munchak, G (Second Team, AP, CP, JT)

Al Smith, MLB (First Team, AP, FD, Second Team, NEA, CP, FO, Honorable Mention, JT)

Lorenzo White, RB (Honorable Mention, AP, JT)

**1993** Ray Childress, DT (First Team, FO, Second Team, AP, CP, FD, Honorable Mention, JT)

Al Del Greco, K (Second Team, FD, Honorable Mention, AP)

Cris Dishman, CB (Honorable Mention, AP, JT)

Sean Jones, DE (Honorable Mention, AP, JT)

Bruce Matthews, C (First Team, WA, SN, CP, FD, FI, Second Team, AP)

Greg Montgomery, P (First Team, AP, WA, SN, CP, FD, FI, Honorable Mention, JT)

Warren Moon, QB (Honorable Mention, AP, JT)

Mike Munchak, G (First Team, FD, FI, Second Team, AP, CP)

Bo Orlando, S (Honorable Mention, AP)

Marcus Robertson, S (First Team, AP, SN, JT, Second Team, CP) Webster Slaughter, WR (Honorable Mention, AP)

Al Smith, MLB (Honorable Mention, AP)

1994 Rich Camarillo, P (Honorable Mention, AP)
Bruce Matthews, C (Honorable Mention, AP)

1995 Michael Barrow, MLB (First Team, DZ)

Blaine Bishop, S (First Team, DZ, Second Team, FD, Honorable

Darryll Lewis, CB (First Team, FD, TJ, Honorable Mention, AP) Bruce Matthews, G (Second Team, BM, Honorable Mention, AP) Mark Stepnoski, C (Honorable Mention, AP)

1996 Blaine Bishop, S (Honorable Mention, AP)

Al Del Greco, K (Honorable Mention, AP)

Cris Dishman, CB (Honorable Mention, AP)

Mel Gray, KR (Honorable Mention, AP)

Bruce Matthews, G, (First Team, DB, Second Team, AP, FD) John Henry Mills, ST (Second Team, FI)

Mark Stepnoski, C (Second Team, AP, FD)

1997 Blaine Bishop, S (Honorable Mention, AP)

Brad Hopkins, T (First Team, DZ, Honorable Mention, AP) Bruce Matthews, G (Honorable Mention, AP)

Marcus Robertson, S (First Team, DZ, Honorable Mention, AP)

1998 Craig Hentrich, P (First Team, AP, WA, CP, SN, FD, USA)
Bruce Matthews, G (First Team, AP, WA, SN, USA, Second Team,

Frank Wycheck, TE (First Team, DZ, Second Team, CP, FD)

1999 Eddie George, RB (Second Team, AP, CP, FD)

Jevon Kearse, DE (First Team, AP, DZ, CP, SN, FD, FW, WA) Bruce Matthews, G (First Team, AP, FD, FW, WA) Jon Runyan, T (Second Team, AP, FD)

2000 Blaine Bishop, S (First Team, FD, Second Team, AP) Keith Bulluck, ST (Second Team, FD)

Eddie George, RB (First Team, AP, CP, FD, FW, WA)

Jevon Kearse, DE (First Team, FO)

Derrick Mason, KR (First Team, AP, CP, DZ, FO, FW, SN, WA, Second Team, FD)

Bruce Matthews, G (First Team, AP, FW, SN, FD, WA) Samari Rolle, CB (First Team, AP, CP, FD, FW, SN, WA)

2001 Frank Wycheck, TE (Second Team, AP)

2002 Keith Bulluck, LB (Second Team, AP)

2003 Keith Bulluck, LB (First Team, AP, DZ, FW, WA, PK) Steve McNair, QB (Second Team, AP, FD, First Team, DZ) Craig Hentrich, P (First Team, PD)

2004 Keith Bulluck, LB (First Team, DZ)

2007 Albert Haynesworth, DT (First Team, AP, DZ, FW, WA) Rob Bironas, K (First Team, AP, SN, SI)

2008 Albert Haynesworth, DT (First Team, AP, SN, SI, NBC, DMN) Cortland Finnegan, CB (First Team, AP, SN, SI, NBC, DMN) Kevin Mawae, C (First Team, AP, NBC) Michael Roos, OT (First Team, AP, SN, SI, DMN) David Stewart, OT (Second Team, AP)

2009 Tony Brown, DT (SI)

Chris Johnson, RB (First Team, AP, SN, SI, FW/WA) Michael Roos, OT (First Team, DMN, Second Team, AP)

2010 Michael Griffin, S (Second Team, AP)

2011 Michael Roos, OT (First Team, SN)

2013 Jurrell Casey, DT (Second Team, AP) Alterraun Verner, CB (First Team, SI, Second Team, AP)

2016 Jack Conklin, T (First Team, AP)

2017 Kevin Byard, S (First Team, AP, WA)
Brett Kern, P (First Team, SN, Second Team, AP)
Taylor Lewan, T (First Team, SN)

2018 Kevin Byard, S (Second Team, WA)

2019 Derrick Henry, RB (First Team, WA, Second Team, AP) Derrick Henry, Flex (Second Team, AP) Brett Kern, P (First Team, AP, WA, SN)

2020 Derrick Henry, RB (First Team, AP, WA, SN)

2021 Kevin Byard, S (First Team, AP, WA, SN) Jeffery Simmons, DT (Second Team, AP)

2022 Derrick Henry, RB (First Team, SN)
Jeffery Simmons, DT (First Team, SN, Second Team, AP)
Ryan Stonehouse (First Team, SN, Second Team, AP)

### **ALL-AFC**

1970 Elvin Bethea, DE (Honorable Mention, UPI)
Glen Ray Hines, T (Honorable Mention, UPI)
Ken Houston, S (First Team, FW, Second Team, UPI)
Jerry LeVias, WR (Honorable Mention, UPI)
Zeke Moore, CB (Honorable Mention, UPI)
Ron Pritchard, OLB (Second Team, UPI)
Alvin Reed, TE (First Team, UPI, FW)
Walter Suggs, T (Honorable Mention, UPI)

1971 Elvin Bethea, DE (First Team, FW, Second Team, UPI) Ken Houston, S (First Team, UPI, SN, FW) Ron Pritchard, OLB (Second Team, UPI)

1972 Elvin Bethea, DE (First Team, SN, Second Team, UPI) Ken Houston, S (Second Team, UPI) Guy Murdock, C (All-Rookie)

Mike Tilleman, DT (Honorable Mention, UPI)

1973 Gregg Bingham, LB (All-Rookie)
Elvin Bethea. DE (Second Team, UPI)

John Matuszak, DT (All-Rookie)

1974 Elvin Bethea, DE (First Team, FW, TP, Second Team, UPI) Gregg Bingham, MLB (Honorable Mention, UPI) Ken Burrough, WR (Honorable Mention, UPI)

1975 Elvin Bethea, DE (First Team, NY) Robert Brazile, OLB (Second Team, UPI, All-Rookie) Curley Culp, DT (First Team, AP, UPI, SN, FW, NY, TP)





**Tennessee Titans** 

### **ALL-TIME ALL-PRO SELECTIONS**

Billy Johnson, KR (First Team, FW, TP) Ernest Givins, WR (First Team, UPI) 1976 Elvin Bethea, DE (Honorable Mention, UPI) Drew Hill, WR (First Team, FN, Second Team, UPI) Robert Brazile, OLB (First Team, UPI, SN, FW, NY, TP, PB) Bruce Matthews, G (First Team, UPI, FW, FN) Curley Culp, DT (First Team, SN, FW, TP, PB, Second Team, UPI) 1977 Elvin Bethea, DE (Honorable Mention, UPI) Robert Brazile, OLB (Second Team, UPI) 1991 Ray Childress, DT (First Team, UPI, FW) Ken Burrough, WR (Second Team, UPI) Rob Carpenter, RB (All-Rookie) Curley Culp, DT (First Team, FW, Honorable Mention, UPI) Bill Currier, DB (All-Rookie) Billy Johnson, KR (First Team, FW, NY) Bruce Matthews, C (First Team, FW) George Reihner, G (All-Rookie) 1978 Elvin Bethea, DE (First Team, UPI, FW, NY, FX) Al Smith, (First Team, UPI, FW, FN) Robert Brazile, OLB (First Team, UPI, SN, FW, FX, TP) 1992 Ray Childress, DT (First Team, FW) Earl Campbell, RB (First Team, UPI, SN, FW, NY, FX, TP, All-Rook-Curley Culp, DT (Second Team, UPI) Greg Sampson, T (Second Team, UPI) 1979 Jesse Baker, DE (All-Rookie) Robert Brazile, OLB (First, UPI, SN, FW) Al Smith, MLB (First Team, FW, FN) Earl Campbell, RB (First Team, UPI, SN, FW, NY, FX, TP) Curley Culp, DT (Second Team, UPI) Toni Fritsch, PK (First Team, UPI, SN, FW, NY, FX, TP) Leon Gray, T (First Team, UPI, SN, FW) Carl Mauck, C (Second Team, UPI) Vernon Perry, S (All-Rookie) 1995 Mike Reinfeldt, S (First Team, UPI, SN, FW, NY, FX, TP) 1980 Gregg Bingham, ILB (First Team, FX) Robert Brazile, OLB (First Team, UPI, FW, NY, FX, TP, PB) Earl Campbell, RB (First Team, UPI, FW, NY, FX, TP, PB) Leon Grav. T (First Team, UPI, FW, TP) 1996 Blaine Bishop, S (Second Team, UPI) Carl Mauck, C (First Team, FX, Honorable Mention, UPI) Al Del Greco, K (Second Team, UPI) Vernon Perry, S (Second Team, UPI) Mike Reinfeldt, S (Second Team, UPI) Carl Roaches, KR (All-Rookie) Greg Stemrick, CB (Second Team, UPI) 1981 Robert Brazile, OLB (First Team, TP, Second Team, UPI) Earl Campbell, RB (First Team, FX, NY, Second Team, UPI) 1997 Leon Gray, T (Second Team, UPI) 1998 Vernon Perry, S (First Team, FX) Carl Roaches, KR (First Team, FW, TP) Kevin Long, C (All-Rookie, FW, WA) 1982 Robert Brazile, OLB (First Team, UPI) 1999 Eddie George, RB (First Team, FW) 1983 Steve Brown, CB (All-Rookie) Bruce Matthews, T (All-Rookie) Harvey Salem, T (All-Rookie) Tim Smith, WR (First Team, FW) Brian Sochia, DT (All-Rookie) 2000 Blaine Bishop, S (First Team, FN) 1984 Warren Moon (All-Rookie) Mike Munchak, G (First Team, FW, Second Team, UPI) Brad Hopkins, T (First Team, FW) Dean Steinkuhler, T (All-Rookie) 1985 Ray Childress, DE (All-Rookie, WA) Mike Munchak, G (First Team, FN, Second Team, FN, UPI) 1986 Ray Childress, DE (First Team, FN) 2002 Jeff Fisher (Coach of the Year, FD) Ernest Givins, WR (All-Rookie, FW, WA) 1987 Keith Bostic, S (First Team, UPI, FW) Carlos Hall, DE (All-Rookie, FW, WA) Mike Munchak, G (First Team, UPI, FW, FN) Mike Rozier, RB (Second Team, UPI) Lance Schulters, S (First Team, FW) 1988 Ray Childress, DE (First Team, UPI, FW) Kevin Carter, DE (Second Team, FD) Drew Hill, WR (Second Team, UPI) 2003 Keith Bulluck, LB (First Team, FW) Bruce Matthews, G (First Team, UPI, FW, FN) Craig Hentrich, P (First Team, FW) 2004 Jacob Bell, G (All-Rookie, FW, WA) Warren Moon, QB (Second Team, UPI) Mike Munchak, G (First Team, FW, Second Team, UPI) Eugene Seale, ST (First Team, FW) 2006 Vince Young, QB (All-Rookie, PF, WA) 1989 Ray Childress, DE (Second Team, UPI) 2007 Kevin Mawae, C (First Team, PK) John Grimsley, ILB (Second Team, UPI) 2008 Cortland Finnegan, CB (First Team, WA) Bruce Matthews, G (First Team, UPI, FW, FN) Bubba McDowell, CB (All-Rookie, FW, WA) Kevin Mawae, C (First Team, WA) Greg Montgomery, P (First Team, UPI, FW) 2009 Chris Johnson, RB (First Team, WA) Warren Moon, QB (First Team, UPI, FN) Mike Munchak, G (First Team, UPI, FW) 2013 Jurrell Casey, DT (First Team, WA) Tony Zendejas, K (Second Team, UPI) 2016 DeMarco Murray, RB (First Team, WA) 1990 Ray Childress, DT (First Team, FN, Second Team, UPI) 2017 Kevin Byard, S (First Team, WA)

Warren Moon, QB (First Team, UPI, FW, FN) Mike Munchak, G (First Team, FN, Second Team, UPI) Cris Dishman, CB (First Team, UPI, FW, FN) John Flannery, G/C (All-Rookie, FW, WA) William Fuller, DE (First Team, UPI, FW, FN) Haywood Jeffires, WR (First Team, UPI, FW, FN) Mike Munchak, G (First Team, UPI, FW, FN) Haywood Jeffires, WR (First Team, UPI, FW, FN) Bruce Matthews, C (First Team, UPI, FW, FN) Greg Montgomery, P (First Team, UPI) Mike Munchak, G (First Team, UPI, FW, FN) Eddie Robinson, LB (All-Rookie, FW, WA) 1993 Ray Childress, DT (First Team, UPI, FW, FN) Brad Hopkins, T (All-Rookie, FW, WA) Bruce Matthews, C (First Team, UPI, FW, FN) Greg Montgomery, P (First Team, UPI, FW, FN) Mike Munchak, G (First Team, UPI, FW, FN) Blaine Bishop, S (First Team, UPI, FW, FN) Darryll Lewis, CB (First Team, FN, Second Team, UPI) Bruce Matthews, G (First Team, UPI, FW, FN) Marcus Robertson, S (First Team, UPI, FW) Chris Sanders, WR (All-Rookie, FW, WA) Gary Walker, DT (All-Rookie, FW, WA) Eddie George, RB (Second Team, UPI, All-Rookie, FW, WA) Bruce Matthews, G (First Team, UPI, FW, FN) John Henry Mills, ST (First Team, FW) Mark Stepnoski, C (Second Team, UPI) Kenny Holmes, DE (All-Rookie, FW, WA) Bruce Matthews, G (First Team, FW, FN) Craig Hentrich, P (First Team, FW, FN) Bruce Matthews, G (First Team, FW, FN) Jevon Kearse, DE (First Team, FW, FN, All-Rookie, FW, WA) Bruce Matthews, G (First Team, FW, FN) John Thornton, DT (All-Rookie, FW, WA) Eddie George, RB (First Team, FN, FW) Derrick Mason, KR (First Team, FN, FW), PR (First Team, FW) Bruce Matthews, G (First Team, FN, FW) Samari Rolle, CB (First Team, FW, FN) Steve McNair, QB (First Team, SI) (3rd in MVP voting, AP) Keith Bulluck, LB (First Team, FW, FD) (Second Team All-Pro, AP) 2005 Pacman Jones, CB/PR/KR (All-Rookie, CP, FW, WA) Chris Johnson, RB (First Team, WA, All-Rookie, FW, WA, SN) 2010 Marc Mariani, PR/KR (All-Rookie, FW, WA, SN)





## **ALL-TIME ALL-PRO SELECTIONS**

Brett Kern, P (First Team, WA)

2018 Derrick Henry, RB (First Team, WA)
Brett Kern, P (First Team, WA)
Taylor Lewan, T (First Team, WA)

2019 Derrick Henry, RB (First Team, WA)
Brett Kern, P (First Team, WA)

2020 Derrick Henry, RB (First Team, WA)

2021 Kevin Byard, S (First Team, WA)

2023 Derrick Henry, RB (First Team, WA)

(Number of individual Pro Bowls selected in

parenthesis)

### **ALL-TIME HONORS**

Leon Gray, T (2)

Carl Roaches, KR (1)

George Webster, LB (1)

Sonny Bishop, G (1)

1968

parone	110010)	.000	Coming Biomop, C (1)		Carritoachoo, rait (1)
			Garland Boyette, MLB (1)	1982	Robert Brazile, OLB (7)
AFL A	ALL-STARS		Miller Farr, CB (2)	1983	Earl Campbell, RB (5)
1961	Tony Banfield, CB (1)		Hoyle Granger, RB (2)	1984	Mike Munchak, G (1)
	George Blanda, QB (1)		Glen Ray Hines, T (1)	1985	Mike Munchak, G (2)
	Billy Cannon, HB (1)		Pat Holmes, DE (2)	1987	Keith Bostic, S (1)
	Don Floyd, DE (1)		Bobby Maples, C (1)		Mike Munchak, G (3)
	Charlie Hennigan, E (1)		Alvin Reed, TE (1)		Mike Rozier, RB (1)
	Ed Husmann, DT (1)		Walter Suggs, T (2)	1988	Keith Bostic, S (2)
	Al Jamison, T (1)		George Webster, LB (2)		Ray Childress, DE (1)
	Mark Johnston, S (1)	1969	Jim Beirne, WR (1)		John Grimsley, ILB (1)
	Bob McLeod, E (1)		Elvin Bethea, DE (1)		Drew Hill, WR (1)
	Dennit Morris, LB (1)		Garland Boyette, MLB (2)		Bruce Matthews, G (1)
	Bob Schmidt, C (1)		Miller Farr, CB (3)		Warren Moon, QB (1)
	Charley Tolar, FB (1)		Glen Ray Hines, T (2)		Mike Munchak, G (4)
1962	Tony Banfield, CB (2)		Ken Houston, S (2)		Mike Rozier, RB (2)
	George Blanda, QB (2)		Jerry LeVias, WR (1)	1989	Bruce Matthews, G (2)
	Willard Dewveall, E (1)		Zeke Moore, CB (1)		Warren Moon, QB (2)
	Don Floyd, DE (2)		Alvin Reed, TE (2)		Mike Munchak, G (5)
	Fred Glick, S (1)		George Webster, LB (3)	1990	Ray Childress, DT (2)
	Charlie Hennigan, E (2)				Ernest Givins, WR (1)
	Ed Husmann, DT (2)	AFC I	PRO BOWL		Drew Hill, WR (2)
	Al Jamison, T (2)	1970	Ken Houston, S (3)		Bruce Matthews, G (3)
	Rich Michael, T (1)		Zeke Moore, CB (2)		Warren Moon, QB (3)
	Jim Norton, S (1)	1971	Elvin Bethea, DE (2)		Mike Munchak, G (6)
	Bob Schmidt, C (2)		Ken Houston, S (4)	1991	Ray Childress, DT (3)
	Bob Talamini, G (1)	1972	Elvin Bethea, DE (3)		Cris Dishman, CB (1)
	Charley Tolar, FB (2)		Ken Houston, S (5)		William Fuller, DE (1)
1963	Tony Banfield, CB (3)	1973	Elvin Bethea, DE (4)		Haywood Jeffires, WR (1)
	George Blanda, QB (3)	1974	Elvin Bethea, DE (5)		Bruce Matthews, C (4)
	Fred Glick, S (2)	1975	Elvin Bethea, DE (6)		Warren Moon, QB (4)
	Charlie Hennigan, E (3)		Ken Burrough, WR (1)		Mike Munchak, G (7)
	Ed Husmann, DT (3)		Curley Culp, DT (1)		Al Smith, MLB (1)
	Rich Michael, T (2)		Billy Johnson, KR (1)	1992	Ray Childress, DT (4)
	Jim Norton, S (2)		Dan Pastorini, QB (1)		Curtis Duncan, WR (1)
	Bob Schmidt, C (3)	1976	Robert Brazile, OLB (1)		Ernest Givins, WR (2)
	Bob Talamini, G (2)		Curley Culp, DT (2)		Haywood Jeffires, WR (2)
1964	Sid Blanks, RB (1)	1977	Robert Brazile, OLB (2)		Bruce Matthews, C (5)
	Don Floyd, DE (3)		Ken Burrough, WR (2)		Warren Moon, QB (5)
	Fred Glick, S (3)		Curley Culp, DT (3)		Mike Munchak, G (8)
	Charlie Hennigan, E (4)		Billy Johnson, KR (2)		Al Smith, MLB (2)
	Pete Jaquess, CB (1)	1978	Elvin Bethea, DE (7)		Lorenzo White, RB (1)
		1		1003	Pay Childrocc DT (5)



1965

1966

1967

Bob Talamini, G (3)

Ode Burrell, RB (2)

Willie Frazier, TE (1)

Bob Talamini, G (4)

W.K. Hicks, CB (1)

Bob Talamini, G (5)

Miller Farr, CB (1)

Pat Holmes, DE (1)

Walter Suggs, T (1)

Bob Talamini, G (6)

Jim Norton, S (3)

Charles Frazier, E (1)

Woody Campbell, RB (1)

Hoyle Granger, RB (1)

Charlie Hennigan, E (5)



Robert Brazile, OLB (3)

Earl Campbell, RB (1)

Curley Culp, DT (4)

Elvin Bethea, DE (8)

Robert Brazile, OLB (4)

Earl Campbell, RB (2)

Toni Fritsch, K (1)

Mike Reinfeldt, S (1)

Dave Casper, TE (1)

Earl Campbell. RB (3)

Greg Stemrick, CB (1)

Robert Brazile, OLB (6)

Earl Campbell, RB (4)

Robert Brazile, OLB (5)

Leon Gray, T (1)

1979

1980

1981

1993

1994

1995

1996

Ray Childress, DT (5)

Sean Jones, DE (1)

Bruce Matthews, C (6)

Warren Moon, QB (6)

Mike Munchak, G (9)

Bruce Matthews, C (7)

Blaine Bishop, S (1)

Darryll Lewis, CB (1)

Blaine Bishop, S (2)

Bruce Matthews, G (9)

John Henry Mills, ST (1)

Bruce Matthews, C (8)

Mark Stepnoski, C (4, 1)

Greg Montgomery, P (1)

Webster Slaughter, WR (2,1)

Haywood Jeffires, WR (3)

		ALL TITL HOROKS	
	Mark Stepnoski, C (5, 2)	<b>2020</b> WR A.J. Brown (1)	l
1997	Blaine Bishop, S (3)	RB Derrick Henry (2)	NFL OFFENSIVE ROOKIE OF YEAR
1331	Eddie George, RB (1)	<b>2021</b> S Kevin Byard (2)	
	Bruce Matthews, G (10)	OLB Harold Landry III (1)	1978 Earl Campbell, RB (FW)
1998	Eddie George, RB (2)	G Rodger Saffold III (1)	1996 Eddie George, RB (AP, FW, FD, CP)
1330	Craig Hentrich, P (1)	DT Jeffery Simmons (1)	2006 Vince Young, QB (AP, PF, WA)
	Bruce Matthews, G (11)	2022 RB Derrick Henry (3)	
	Frank Wycheck, TE (1)	C Ben Jones (1)	NFL DEFENSIVE ROOKIE OF YEAR
4000			1975 Robert Brazile, LB (AP)
1999	Eddie George, RB (3)	DT Jeffery Simmons (2)	1979 Jesse Baker, DT (FW)
	Jevon Kearse, DE (1)	LS Morgan Cox (4, 1)	1999 Jevon Kearse, DE (AP, FN, FW, CP, FD)
	Frank Wycheck, TE (2)	2023 RB Derrick Henry (4)	,
0000	Bruce Matthews, G (12)		AFC PLAYER OF YEAR
2000	Blaine Bishop, S (4)	ASSOCIATED PRESS NFL MVP	1978 Earl Campbell, RB (SN, NY)
	Eddie George, RB (4)	1979 Earl Campbell, RB	2000 Eddie George, RB (FN)
	Brad Hopkins, T (1)	2003 Steve McNair, QB	Eddic George, RD (FN)
	Jevon Kearse, DE (2)		AFC OFFENSIVE PLAYER OF YEAR
	Derrick Mason, KR (1)	ASSOCIATED PRESS COMEBACK	
	Bruce Matthews, G (13)	PLAYER OF THE YEAR	1978 Earl Campbell, RB (UPI, KC)
	Steve McNair, QB (1)	2019 Ryan Tannehill, QB	1990 Warren Moon, QB (UPI)
	Samari Rolle, CB (1)	ZO19 Ryan famileniii, QD	
	Frank Wycheck, TE (3)	400004755 55500 00404 05	AFC DEFENSIVE PLAYER OF YEAR
2001	Bruce Matthews, G (14)	ASSOCIATED PRESS COACH OF	1975 Robert Brazile, LB (SN)
	Jevon Kearse, DE (3)	THE YEAR	1979 Jesse Baker, DT (FW)
2002	Kevin Carter, DE (2, 1)	2021 Mike Vrabel	Mike Reinfeldt, S (KC)
2003	Steve McNair, QB (2)		
	Keith Bulluck, LB (1)	PRO FOOTBALL WRITERS ASSOCI-	DIET PEPSI ROOKIE OF YEAR
	Brad Hopkins, OT (2)	ATION COACH OF THE YEAR	2006 Vince Young, QB
	Craig Hentrich, P (2)		Thos roung, QD
	Derrick Mason, WR (2)	2021 Mike Vrabel	ED BLOCK COURAGE AWARD
2005	Steve McNair, QB (3)		
	Kyle Vanden Bosch, DE (1)	BERT BELL TROPHY	(nominee from each NFL team for courage in
2006	Vince Young, QB (1)	(NFL Most Valuable Player presented by Phila-	battling injuries)
2007	Rob Bironas, K (1)	delphia Maxwell Club)	1984 Bob Hamm
	Albert Haynesworth, DT (1)	1979 Earl Campbell, RB	1985 Pat Howell
	Kyle Vanden Bosch, DE (2)		1986 Dean Steinkuhler
2008	Cortland Finnegan, CB (1)	BERT BELL ROOKIE OF YEAR	1987 Kent Hill
	Albert Haynesworth, DT (2)	(NFL Rookie Most Valuable Player presented by	1988 Alonzo Highsmith
	Kevin Mawae, C (7, 1)	Philadelphia Maxwell Club)	1989 Doug Smith
	Chris Hope, S (1)	1996 Eddie George, RB	1990 Mike Munchak
	Chris Johnson, RB (1)	3.,	1991 Bubba McDowell
	Michael Roos, OT (1)	AFL PLAYER OF YEAR	1992 Warren Moon
	Kerry Collins, QB (2, 1)	1961 George Blanda, QB (UPI, SN)	1993 Curtis Duncan
	Michael Griffin, S (1)	1967 George Blanda, QB (SN)	1994 Marcus Robertson
2009	Chris Johnson, RB (2)	1907 George Blanda, QB (SIV)	1995 Barron Wortham
	Kevin Mawae, C (8, 2)	AEL DEFENOIVE DOOKIE OF VEAD	1996 Blaine Bishop
	Kyle Vanden Bosch, DE (3)	AFL DEFENSIVE ROOKIE OF YEAR	1997 Bruce Matthews
	Vince Young, QB (2)	1967 George Webster, LB (SN)	1998 Steve Jackson
2010	Jason Babin, DE (1)		1999 Steve McNair
	Michael Griffin, S (2)	NFL PLAYER OF THE YEAR	2000 Kenny Holmes
	Chris Johnson, RB (3)	1978 Earl Campbell, RB (NEA, WA, FD, NY)	2001 Kevin Dyson
	Marc Mariani, KR/PR (1)	1979 Earl Campbell, RB (NEA,WA)	2002 Eddie George
2013	Alterraun Verner, CB (1)	1980 Earl Campbell, RB (NEA, NY, CP)	2003 Kevin Carter
2015	Jurrell Casey, DT (1)	2003 Steve McNair, QB (DZ)	2004 Keith Bulluck
	Delanie Walker, TE (1)		2005 Tank Williams
2016	DT Jurrell Casey (2)	NFL OFFENSIVE PLAYER OF YEAR	2006 Brandon Jones
	T Taylor Lewan (1)	1978 Earl Campbell, RB (AP)	2007 David Thornton
	RB DeMarco Murray (3, 1)	1979 Earl Campbell, RB (AP, FW)	2008 Chris Hope
	OLB Brian Orakpo (4, 1)	1980 Earl Campbell, RB (AP)	2009 Kevin Mawae
	TE Delanie Walker (2)	1990 Warren Moon, QB (AP)	2010 Will Witherspoon
2017	S Kevin Byard (1)	2009 Chris Johnson, RB (AP)	2011 Derrick Morgan
	DT Jurrell Casey (3)	2020 Derrick Henry, RB (AP)	2012 Kenny Britt
	P Brett Kern (1)	EOLO Bernok Floriny, R.B. (All )	2013 David Stewart
	T Taylor Lewan (2)	NEL DEEENGIVE DI AVED DE VEAD	2014 Michael Griffin
	ST Brynden Trawick (1)	NFL DEFENSIVE PLAYER OF YEAR	2015 Craig Stevens
	TE Delanie Walker (3)	1975 Curley Culp, DT (NEA)	2016 Jason McCourty
2018	DT Jurrell Casey (4)	1979 Jesse Baker, DT (FW)	<b>2017</b> Karl Klug
-	P Brett Kern (2)		2018 Jack Conklin
	T Taylor Lewan (3)	NFL ROOKIE OF YEAR	2019 Jonnu Smith
2019	DT Jurrell Casey (5)	1978 Earl Campbell, RB (AP)	2020 Jeffery Simmons
<del>-</del> '	RB Derrick Henry (1)	1979 Jesse Baker, DT (FW)	2021 Nick Westbrook-Ikhine
	P Brett Kern (3)	1996 Eddie George, RB (SN, FW, SI)	2022 Robert Woods
	QB Ryan Tannehill (1)	2006 Vince Young, QB (SI, DP)	2023 Dillon Radunz
	- \ /		





			ALL THIL HOHOKS		
TITAN	S MAN OF THE YEAR	ı	(AFC Defensive)	ı	Eddie George, RB, Week 16
	e from each NFL team for Walter Payton	1992	Cody Carlson, QB, Week 13		(AFC Offensive)
,		1002	(AFC Offensive)	2001	Joe Nedney, K, Week 5
	of the Year)		Lorenzo White, RB, Week 16	2001	(AFC Special Teams)
1996	Marcus Robertson		(AFC Offensive)		Joe Nedney, K, Week 6
1997	Al Del Greco		Ray Childress, DT, Week 17		(AFC Special Teams)
1998	Al Del Greco		(AFC Defensive)		Steve McNair, QB, Week 8
1999	Chris Sanders	1993	Marcus Robertson, S, Week 2		(AFC Offensive)
2000	Kenny Holmes	1993			,
2001	Jason Fisk		(AFC Defensive)		Derrick Mason, WR, Week 10 (AFC Special Teams)
2002	Kevin Carter		Greg Montgomery, P, Week 7		,
2003	Kevin Carter		(AFC Special Teams)		Steve McNair, QB, Week 12
2004	Kevin Carter		Warren Moon, QB, Week 8	2002	(AFC Offensive)
2005	Steve McNair		(AFC Offensive)	2002	Carlos Hall, DE, Week 1
2006	Keith Bulluck		Gary Brown, RB, Week 11		(AFC Defensive)
2007	Keith Bulluck		(AFC Offensive)		Steve McNair, QB, Week 9
2008	David Thornton		Marcus Robertson, S, Week 12		(AFC Offensive)
2009	Kyle Vanden Bosch		(AFC Defensive)		Frank Wycheck, TE, Divisional
2010	Cortland Finnegan		William Fuller, DE, Week 13	2002	(NFL Offensive)
2011	Cortland Finnegan		(AFC Defensive)	2003	Craig Hentrich, P, Week 1
2012	Jared Cook		Steve Jackson, CB, Week 14		(AFC Special Teams)
2013	Delanie Walker		(AFC Defensive)		Rocky Boiman, LB, Week 4
2014	Jason McCourty		Gary Brown, RB, Week 16		(AFC Defensive)
2015	Delanie Walker		(AFC Offensive)		Jevon Kearse, DE, Week 7
2016	Jurrell Casey		Blaine Bishop, S, Week 17		(AFC Defensive)
2017	Wesley Woodyard		(AFC Defensive)		Justin McCareins, WR, Week 12
2018	Jurrell Casey		Ray Childress, DT, Week 18		(AFC Special Teams)
2019	Ben Jones		(AFC Defensive)		Craig Hentrich, P, Week 16
2020	Kevin Byard	1995	Chris Chandler, QB, Week 4		(AFC Special Teams)
2021	Derrick Henry		(AFC Offensive)		Gary Anderson, K, Week 17
2022	Derrick Henry		John Henry Mills, LB, Week 4		(AFC Special Teams)
2023	Jeffery Simmons		(AFC Special Teams)		Gary Anderson, K, Wild Card
			Cris Dishman, CB, Week 9		(AFC Special Teams)
NFL P	LAYER OF WEEK		(AFC Defensive)	2004	Chris Brown, RB, Week 5
1984	Larry Moriarty, RB, Week 11	1996	Eddie George, RB, Week 2		(AFC Offensive)
	(AFC Offensive)		(AFC Offensive)	2005	Pacman Jones, CB, Week 14
1985	Steve Brown, CB, Week 1		Mel Gray, KR, Week 6		(AFC Special Teams)
1000	(AFC Defensive)		(AFC Defensive)	2006	Vince Young, QB, Week 16
	Bo Eason, S, Week 12	1997	Eddie George, RB, Week 1		(AFC Offensive)
	(AFC Defensive)		(AFC Offensive)		Casey Cramer, TE, Week 6
1987	Eugene Seale, LB, Week 4		M. Robertson, FS, Week 14		(AFC Special Teams)
1001	(AFC Defensive)		(AFC Defensive)		Rob Bironas, K, Week 13
1988	Ray Childress, DT, Week 1	1998	Blaine Bishop, SS, Week 6		(AFC Special Teams)
1300	(AFC Defensive)		(AFC Defensive)	2007	Chris Brown, RB, Week 1
	Allen Pinkett, RB, Week 4		Mike Archie, RB, Week 7		(AFC Offensive)
	(AFC Offensive)		(AFC Special Teams)		Keith Bulluck, LB, Week 3
	Drew Hill, WR, Week 9		Eddie George, RB, Week 10		(AFC Defensive)
	(AFC Offensive)		(AFC Offensive)		Kyle Vanden Bosch, DE, Week 16
1989	Warren Moon, QB, Week 6		Craig Hentrich, P, Week 10		(AFC Defensive)
1303	(AFC Offensive)		(AFC Special Teams)		Rob Bironas, K, Week 7
1990	Warren Moon, QB, Week 6	1999	Al Del Greco, K, Divisional		(AFC Special Teams)
1330	(AFC Offensive)		(AFC Special Teams)		Rob Bironas, K, Week 17
	Johnny Meads, LB, Week 7		Steve McNair, QB, Week 8, 16,		(AFC Special Teams)
	(AFC Defensive)		AFC Champ.	2008	Cortland Finnegan, Week 1
	Warren Moon, QB, Week 11		(AFC Offensive)		(AFC Defensive)
	(AFC Offensive)		Derrick Mason, WR/KR,		Keith Bulluck, LB, Week 2
	Lorenzo White, RB, Week 12		Week 12, AFC Champ.		(AFC Special Teams)
	• •		(AFC Special Teams)		Craig Hentrich, P, Week 10
	(AFC Offensive) Warren Moon, QB, Week 15		Eddie Robinson, LB, Week 14		(AFC Special Teams)
	· · · · · · · · · · · · · · · · · · ·		(AFC Defensive)		Chris Hope, S, Week 8
	(AFC Offensive)		Kevin Dyson, Frank Wycheck,		(AFC Defensive)
	Cody Carlson, QB, Week 17		Wild Card	2009	Chris Johnson, RB, Week 8
4004	(AFC Offensive)		(AFC Special Teams)		(AFC Offensive)
1991	Lamar Lathon, LB, Week 2	2000	Derrick Mason, KR/PR, Week 4		Vince Young, QB, Week 12
	(AFC Defensive)		(AFC Special Teams)		(AFC Offensive)
	Ernest Givins, WR, Week 6		Randall Godfrey, LB, Week 8, 17		Keith Bulluck, LB, Week 14
	(AFC Ofensive)		(AFC Defensive)		(AFC Defensive)
	Haywood Jeffires, WR, Week 7		Samari Rolle, CB, Week 9	2010	Chris Johnson, RB, Week 5
	(AFC Offensive)		(AFC Defensive)		(AFC Offensive)
	Warren Moon, QB, Week 12		Al Del Greco, K, Week 14		Marc Mariani, KR/PR, Week 11
	(AFC Offensive)		(AFC Special Teams)		(AFC Special Teams)
	Ray Childress, DT, Week 15		Eddie Robinson, LB, Week 14	2011	Marc Mariani, KR/PR, Week 10
	(AFC Defensive)		(AFC Defensive)		(AFC Special Teams)
	William Fuller, DE, Week 16		· · · · · · · · · · · · · · · · · · ·		. ,





		'	ALL TITTL HOROKS		
	Chris Johnson, RB, Week 12	I		2013	Chris Johnson, RB, Week 9
	(AFC Offensive)	1	AYER OF MONTH	2016	DeMarco Murray, RB, Week 10
	Colin McCarthy, LB, Week 13 (AFC Defensive)	1988	Drew Hill, WR, September	2018	Derrick Henry, RB, Week 14 Derrick Henry, RB, Week 15
2012	Darius Reynaud, KR/PR, Week 3	1990	(AFC Offensive) Warren Moon, QB, November	2019	Derrick Henry, RB, Week 10
	(AFC Special Teams)	1990	(AFC Offensive)		Derrick Henry, RB, Week 12
	Chris Johnson, RB, Week 7	1991	Cris Dishman, CB, October		Derrick Henry, RB, Week 13
	(AFC Offensive)		(AFC Defensive)		Derrick Henry, RB, Week 14
	Darius Reynaud, KR/PR, Week 17 (AFC Special Teams)	1992	Lorenzo White, RB, December	2020	Derrick Henry, RB, Week 17 Derrick Henry, RB, Week 6
2013	Alterraun Verner, CB, Week 4	1993	(AFC Offensive)  Gary Brown, RB, November	2020	Derrick Henry, RB, Week 11
	(AFC Defensive)	1995	(AFC Offensive)		Derrick Henry, RB, Week 12
2014	Jurrell Casey, DT, Week 6		Al Del Greco, K, November		Derrick Henry, RB, Week 14
2015	(AFC Defensive)		(AFC Special Teams)	2021	Derrick Henry, RB, Week 15
2013	Marcus Mariota, QB, Week 1, 9 (AFC Offensive)		Cris Dishman, CB, December	2021	Derrick Henry, RB, Week 2 Derrick Henry, RB, Week 3
2016	Marcus Mariota, QB, Week 10	1996	(AFC Defensive)  Al Del Greco, K, October		Derrick Henry, RB, Week 5
	(AFC Offensive)	1555	(AFC Special Teams)	2023	Derrick Henry, RB, Week 18
	Ryan Succop, K, Week 15	1998	Craig Hentrich, P, November		
2017	(AFC Special Teams)  Ryan Succop, K, Week 6	4000	(AFC Special Teams)		X GROUND PLAYER OF YEAR
2017	(AFC Special Teams)	1999	Jevon Kearse, DE, December (AFC Defensive)	2009 2019	Chris Johnson, RB Derrick Henry, RB
	Kevin Byard, S, Week 7, 17	2000	Derrick Mason, KR/PR, October	2019	Derrick Henry, RB Derrick Henry, RB
	(AFC Defensive)	-3.55	(AFC Special Teams)		,, · · <u>-</u>
2018	Dane Cruikshank, S, Week 2	2002	Steve McNair, QB, December	NFLF	ROOKIE OF MONTH
	(AFC Special Teams) Marcus Mariota, QB, Week 4	2002	(AFC Offensive)	1996	Eddie George, RB, Sept.
	(AFC Offensive)	2003	Steve McNair, QB, October (AFC Offensive)	1999	Jevon Kearse, DE, Sept., Nov., Dec.
	Wesley Woodyard, LB, Week 10	2007	Rob Bironas, K, October	2008	Chris Johnson, RB, Sept.
	(AFC Defensive)		(AFC Special Teams)	2015 2019	Marcus Mariota, QB, Sept. A.J. Brown, WR, Dec.
	Derrick Henry, RB, Week 14 (AFC Offensive)	2008	Albert Haynesworth, DT, September	2013	A.S. Brown, WK, Bec.
2019	Cameron Wake, OLB, Week 1	2009	(AFC Defensive) Chris Johnson, RB, November	PEPS	I NFL ROOKIE OF THE WEEK
	(AFC Defensive)	2003	(AFC Offensive)	2006	Vince Young, QB, Week 12
	Ryan Tannehill, QB, Week 14	2010	Michael Griffin, S, October		Vince Young, QB, Week 13
	(AFC Offensive)  Derrick Henry, RB, Week 17		(AFC Defensive)		Vince Young, QB, Week 14
	(AFC Offensive)	2012	Darius Reynaud, KR/PR, September (AFC Special Teams)	2008	Vince Young, QB, Week 16 Chris Johnson, RB, Week 7
2020	Stephen Gostkowski, K, Week 3	2016	Marcus Mariota, QB, November	2000	Chris Johnson, RB, Week 9
	(AFC Special Teams)		(AFC Offensive)	2011	Colin McCarthy, LB, Week 13
	Derrick Henry, RB, Week 6, 17	2017	Ryan Succop, K, September	2015	Marcus Mariota, QB, Week 1
	(AFC Offensive) Jeffery Simmons, DT, Week 9	2040	(AFC Special Teams)	2019	A.J. Brown, WR, Week 12
	(AFC Defensive)	2018	Derrick Henry, RB, December (AFC Offensive)	2023	Will Levis, QB, Week 8
2021	Derrick Henry, RB, Week 2	2019	Ryan Tannehill, QB, December	AFC (	OFFENSIVE ROOKIE OF YEAR
	(AFC Offensive)		(AFC Offensive)	1996	Eddie George, RB (PF, FD, CP)
	Derrick Henry, RB, Week 6 (AFC Offensive)	2020	Stephen Gostkowski, K, September	2006	Vince Young, QB (AP, PF, WA)
	Randy Bullock, K, Week 8		(AFC Special Teams)  Derrick Henry, RB, October		
	(AFC Special Teams)		(AFC Offensive)		DEFENSIVE ROOKIE OF YEAR
	Ryan Tannehill, QB, Week 18 (AFC Offensive)	2021	Kevin Byard, S, October	1999	Jevon Kearse, DE (AP, PFW, FN, CPFW)
2022	Randy Bullock, K, Week 7	2022	(AFC Defensive)		,
	(AFC Special Teams)	2022	<b>Derrick Henry, RB, October</b> (AFC Offensive)	AFL A	ALL-ROOKIE
	Derrick Henry, RB, Week 8		Ryan Stonehouse, P, October	1967	George Webster, LB
	(AFC Offense)		(AFC Special Teams)		
	Ryan Stonehouse, P, Week 10 (AFC Special Teams)				ALL-ROOKIE
2023	Nick Folk, K, Week 2		AIR PLAYER OF WEEK	1972 1973	Guy Murdock, C Gregg Bingham, LB
-	(AFC Special Teams)	2003 2004	Steve McNair, QB, Week 6 Billy Volek, QB, Week 14	1913	John Matuszak, DT
	Ryan Stonehouse, P, Week 12	2004	Marcus Mariota, QB, Week 9	1975	Robert Brazile, LB
	(AFC Special Teams)	2016	Marcus Mariota, QB, Week 10	1977	Rob Carpenter, RB
	Harold Landry III, OLB, Week 14 (AFC Defense)	2019	Ryan Tannehill, QB, Week 14		Bill Currier, DB George Reihner, G
2024	Nick Folk, K, Week 4	2020	Ryan Tannehill, QB, Week 6	1978	Earl Campbell, RB
	(AFC Special Teams)	EEDEV	CONTINUE OF WEEK	1979	Jesse Baker, DT
		2004	GROUND PLAYER OF WEEK Chris Brown, RB, Week 5		Vernon Perry, S
NFL.C	OM ALL-HEART	2004	Chris Brown, RB, Week 1	1980	Carl Roaches, KR
PLAY	ER OF WEEK	2009	Chris Johnson, RB, Week 8	1983	Steve Brown, CB Bruce Matthews, T
2000	Eddie George, RB, Week 6		Chris Johnson, RB, Week 12		Harvey Salem, T
	Bruce Matthews, G, Week 7	2012	Chris Johnson, RB, Week 7		Brian Sochia, DT
		I.		I	000





1984	Warren Moon, QB	NFL 1	00 ALL-TIME TEAM		Marcus Mariota, QB (offense)
	Dean Steinkuhler, T		Earl Campbell, RB		Kevin Byard, S (defense)
1985	Ray Childress, DT		Billy Johnson, RS		Jurrell Casey, DT (defense)
1986	Ernest Givins, WR		Bruce Matthews, G		Wesley Woodyard, LB (special teams)
1989	Bubba McDowell, S			2020	Derrick Henry, RB (offense)
1991	John Flannery, C	TEAN	CARTAINS (SINCE 2007)		Ryan Tannehill, QB (offense)
1992	Eddie Robinson, LB		CAPTAINS (SINCE 2007)		Kevin Byard, S (defense)
1993	Brad Hopkins, T	2007	Vince Young, QB (offense)		DaQuan Jones, NT (defense)
1995	Chris Sanders, WR		Kevin Mawae, C (offense)		Brett Kern, P (special teams)
1993	Gary Walker, DT		Keith Bulluck, LB (defense)	2021	Derrick Henry, RB (offense)
4000	•		Kyle Vanden Bosch, DE (defense)	2021	
1996	Eddie George, RB		Craig Hentrich, P (special teams)		Ryan Tannehill, QB (offense)
1997	Kenny Holmes, DE	2008	Vince Young, QB (offense)		Kevin Byard, S (defense)
1998	Kevin Long, C		Kevin Mawae, C (offense)		Jeffery Simmons, DT (defense)
1999	Jevon Kearse, DE		Keith Bulluck, LB (defense)		Brett Kern, P (special teams)
	John Thornton, DT		Kyle Vanden Bosch, DE (defense)	2022	Derrick Henry, RB (offense)
2002	Carlos Hall, DE		Craig Hentrich, P (special teams)		Ryan Tannehill, QB (offense)
2004	Jacob Bell, G	2000			Ben Jones, C (offense)
2005	Pacman Jones, CB/PR/KR	2009	Kerry Collins, QB (offense)		Kevin Byard, S (defense)
2006	Vince Young, QB	l	Kyle Vanden Bosch, DE (defense)		Jeffery Simmons, DT (defense)
2008	Chris Johnson, RB	l	Craig Hentrich, P (special teams)	2023	
			Donnie Nickey, S (special teams)	2023	Derrick Henry, RB (offense)
2010	Marc Mariani, PR/KR	2010	Vince Young, QB (offense)		Ryan Tannehill, QB (offense)
2014	Taylor Lewan, T		Ahmard Hall, FB (offense)		Kevin Byard, S (defense)
2016	Jack Conklin, T		Stephen Tulloch, LB (defense)		Jeffery Simmons, DT (defense)
2019	A.J. Brown, WR	l	Donnie Nickey, S (special teams)		Azeez Al-Shaair, LB (defense)
2022	Chig Okonkwo, TE	2011			Morgan Cox, LS (special teams)
	Ryan Stonehouse, P	2011	Matt Hasselbeck, QB (offense)		- ' ' '
	,	l	Cortland Finnegan, CB (defense)	EDDIE	GEORGE GOOD GUY AWARD
DDO E	DOWL DLAVED OF CAME		Tim Shaw, LB (special teams)		
	BOWL PLAYER OF GAME	2012	Jake Locker, QB (offense)		ed by Nashville media to the player that
1976	Billy Johnson, PR		Steve Hutchinson, G (offense)	'	access and insight helping them best
2017	Delanie Walker, TE (Offensive MVP)		Jason McCourty, CB (defense)	do their	
		l	Colin McCarthy, LB (defense)	2022	Kevin Byard
NFI 7	5th ANNIVERSARY TEAM	l	Tim Shaw, LB (special teams)	2023	Daniel Brunskill
/	Ken Houston, S	2013	Jake Locker, QB (offense)		
	Billy Johnson, PR		Michael Roos, T (offense)	TITAN	S 25TH ANNIVERSARY TEAM
	Dilly Juliliauli, FIX				
		l	Nate Washington, WR (offense)	,	d at the conclusion of the 2023 season
AFL A	LL-TIME TEAM	l	Jason McCourty, CB (defense)		nmittee of local media members;
	George Blanda, K (First Team)	l	Bernard Pollard, S (defense)	* denote	s unanimous selection)
	Miller Farr, CB (Second Team)		Patrick Bailey, LB (special teams)	<u>OFFENS</u>	
	Charlie Hennigan, WR (Second Team)	2014	Jake Locker, QB (offense)	QB (3):	Steve McNair*, Ryan Tannehill,
	Bob Talamini, G (Second Team)	l	Nate Washington, WR (offense)		Marcus Mariota
	George Webster, LB (First Team)	l	Jurrell Casey, DT (defense)	RB (3):	Eddie George*, Derrick Henry*,
	George Webster, LD (Filst realit)		Wesley Woodyard, LB (defense)	(-).	Chris Johnson*
			George Wilson, S (special teams)	WR (4):	
NFL A	LL-DECADE TEAM	2015	Taylor Lewan, T (offense)	**** (4).	
1970s	Robert Brazile, LB (Second Team)	2013	, , ,	TE (0)	Nate Washington, Drew Bennett
.0103	Earl Campbell, RB (Second Team)	l	Delanie Walker, TE (offense)	TE (2):	Frank Wycheck*, Delanie Walker*
		l	Jurrell Casey, DT (defense)	T (3):	Brad Hopkins*, Michael Roos,
	Ken Houston, S (First Team)		Marcus Mariota, QB (offense)		Taylor Lewan
	Billy Johnson, KR (Second Team)	l	Dexter McCluster, RB (offense)	G (3):	Bruce Matthews*, Benji Olson*,
1980s	Billy Johnson, PR (First Team)	l	Jason McCourty, CB (defense)	· ·	Zach Piller
	Mike Munchak, G (Second Team)		Brian Orakpo, OLB (defense)	C (2):	Kevin Mawae*, Ben Jones
1990s	Mel Gray, PR & KR (Second Team)		Wesley Woodyard, LB (special teams)	FB (1):	Lorenzo Neal
	Bruce Matthews, G (First Team)	2016	Marcus Mariota, QB (offense)	DEFENS	
	Mark Stepnoski, C (Second Team)		Delanie Walker, TE (offense)	DE (3):	Jevon Kearse*, Kyle Vanden Bosch*,
2000s	Kevin Mawae, C (First Team)	l	Jurrell Casey, DT (defense)	DE (3).	
		l		II (6)	Denico Autry (tie), Kevin Carter (tie)
			Brian Orakpo, OLB (defense)	IL (3):	Albert Haynesworth*, Jurrell Casey,
PRO F	OOTBALL HALL OF FAME		Daimion Stafford, S (special teams)		Jeffery Simmons
	IME TEAM	l .	Wesley Woodyard, LB (special teams)	LB (6):	Keith Bulluck*, Harold Landry III,
ALL-I		2017	Marcus Mariota, QB (offense)		Derrick Morgan, Wesley Woodyard,
	Bruce Matthews, G	l	Delanie Walker, TE (offense)		Brian Orakpo, Stephen Tulloch
	George Blanda, K		Jurrell Casey, DT (defense)	CB (4):	Samari Rolle*, Cortland Finnegan*,
		l	Brian Orakpo, OLB (defense)	( <del>-,</del> ).	Jason McCourty, Logan Ryan
NFL A	LUMNI	l	Tim Shaw, Alumni (special teams)	S (3):	Kevin Byard*, Blaine Bishop,
1999	Jevon Kearse, DE	l	Wesley Woodyard, LB (special teams)	J (J).	
	(Pass Rusher of the Year)	2040		CDEOL	Michael Griffin
2000	`	2018	Ben Jones, C (offense)		<u>L TEAMS</u>
2000	Bruce Matthews, G	l	Marcus Mariota, QB (offense)	P (1):	Brett Kern
	(Offensive Lineman of the Year)	l	Delanie Walker, TE (offense)	PK (1):	Rob Bironas
		l	Jurrell Casey, DT (defense)	LS (1):	Ken Amato
			Wesley Woodyard, LB (defense)	RS (1):	Derrick Mason
		l	Daren Bates, LB (special teams)	ST (1):	Tim Shaw
		2019	Ben Jones, C (offense)	(-).	
		•	, - ()		





### TITANS/OILERS HALL OF FAME & RING OF HONOR

In recognition of the 40th season of the Houston Oilers/Tennessee Titans organization in 1999, the team's late owner K.S. "Bud" Adams, Jr. created an official team Hall of Fame, featuring players and staff from the past, while creating a special place for Titans stars of the future to be recognized.

On Sept. 7, 2008, the same day Titans owner K.S. "Bud" Adams, Jr. was added to the Titans/Oilers Hall of Fame, he unveiled the Ring of Honor at Nissan Stadium during the team's season opener. The Ring of Honor would feature the same players inducted into the team Hall of Fame. The initial members of the Ring of Honor included Adams, Elvin Bethea, George Blanda, Earl Campbell, Mike Holovak, Ken Houston, Mike Munchak, Jim Norton, Warren Moon and Bruce Matthews.

Through 2023, 18 individuals were named to the franchise's Hall of Fame and Ring of Honor. Most recently, the franchise added wide receiver and return specialist Billy "White Shoes" Johnson to the Ring of Honor in 2023.

NAME	POSITION	YEARS WITH FRANCHISE	INDUCTED
K.S. "Bud" Adams, Jr.	Team Owner/Founder	1959-2013	Sept. 7, 2008
Elvin Bethea	Defensive End	1968-83	Dec. 9, 1999
George Blanda	Quarterback/Kicker	1960-66	Dec. 9, 1999
Robert Brazile	Linebacker	1975-84	Oct. 14, 2018
Earl Campbell	Running Back	1978-84	Dec. 9, 1999
Jeff Fisher	Head Coach	1994-2010	Nov. 21, 2021
Eddie George	Running Back	1996-2003	Oct. 27, 2008
Mike Holovak	General Manager	1981-99	Dec. 9, 1999
Ken Houston	Safety	1967-72	Dec. 9, 1999
Billy "White Shoes" Johnson	Wide Receiver/Returner	1974-1980	Dec. 17, 2023
Bruce Matthews	Offensive Lineman	1983-2002	Dec. 8, 2002
Steve McNair	Quarterback	1995-2005	Oct. 27, 2008
Warren Moon	Quarterback	1984-93	Oct. 1, 2006
Mike Munchak	Guard	1982-93	Dec. 9, 1999
Jim Norton	Safety/Punter	1960-68	Dec. 9, 1999
O.A. "Bum" Phillips	Head Coach	1975-80	Sept. 26, 2021
Floyd Reese	General Manager	1986-2006	Nov. 21, 2021
Frank Wycheck	Tight End	1995-2003	Oct. 27, 2008



Eddie George, Steve McNair and Frank Wycheck were inducted into the team's Hall of Fame and Ring of Honor during the 2008 season.





### FRANCHISE PRO FOOTBALL HALL OF FAMERS

### **GEORGE BLANDA**

QUARTERBACK/KICKER • 6'2" • 215 lbs • COLLEGE: KENTUCKY NFL SEASONS: 26 • YEARS WITH OILERS: 7 (1960-66) HOMETOWN: YOUNGWOOD, PA. • BORN: SEPT. 27, 1927 GAMES PLAYED: 340 • HALL OF FAME INDUCTION: 1981

George Blanda, who came out of retirement with the emergence of the American Football League in 1960, was the offensive catalyst for the explosive Oiler squads of the early 1960s. He played quarterback and handled the placekicking chores in Columbia blue for seven of his NFLrecord 26 seasons in the league. Blanda was the team's leading passer and scorer in each of those seven seasons and still owns franchise records for most extra points (299), most touchdown passes in a season (36) and most touchdown passes in a game (7). He is also third in points scored with 596. The 36 scoring tosses stood as an NFL record for an astounding 23 years. Blanda's NFL career records included most games (340). most points (2,002) and most extra points (943). He also passed for 236 touchdowns. Blanda captained the Oilers to two consecutive AFL titles in 1960 and 1961, earning AFL Player of the Year honors in 1961. Blanda's career was divided into three distinct parts, 10 years with the Chicago Bears, seven seasons with the Houston Oilers and nine years with the Oakland Raiders. In 1970, he became the oldest quarterback to play in a title game. He was just a month shy of his 49th birthday when he retired before the 1976 season. Blanda passed away at age 83 on Sept. 27, 2010.

#### **KEN HOUSTON**

SAFETY • 6'3" • 197 lbs • COLLEGE: PRAIRIE VIEW A&M NFL SEASONS: 14 • YEARS WITH OILERS: 6 (1967-72) HOMETOWN: LUFKIN, TEXAS • BORN: NOV. 12, 1944 GAMES PLAYED: 196 • HALL OF FAME INDUCTION: 1986

Considered one of the best safeties in football history, Ken Houston picked off 49 passes (898 yards), recovered 21 fumbles and scored 12 touchdowns over his 14-season NFL career, earning Pro Bowl honors 12 consecutive times (1968-69 AFL, 1970-79 NFL). Houston returned an NFLrecord nine interceptions for a touchdown in his six seasons as an Oiler. Four of those scores came in 1971, tying an NFL record. He returned two in one game against San Diego in the 1971 season finale, which also ties an NFL mark. His other three touchdowns came on a punt return, a fumble return and a blocked field goal return. Houston also holds the Oilers record for most career interception return yards with 650. With a long, fluid stride, Houston had excellent speed and guickness. His 6-3, 197-pound frame made him an ideal pass defender. Yet his lean, muscular body helped him to become a punishing tackler. Originally a ninth-round draft choice out of Prairie View A&M, Houston earned a starter's role by the third game of his rookie season. Two weeks later in a game against the New York Jets, he scored two touchdowns, one on a 71-yard blocked field goal attempt, and the other on a 43-vard interception return. After excelling for six years with the Oilers, Ken was traded to the Redskins for five veteran players in 1973. The Redskins once referred to Houston as "pro football's most underrated superstar," but his capabilities were widely recognized. He won all-league acclaim with the Oilers in 1969 and 1971, and then was either All-Pro or All-NFC with the Redskins every year from 1973 to 1979. He was selected for either the AFL All-Star game or the AFC-NFC Pro Bowl 12 straight seasons from 1968 through 1979. He played in 183 consecutive games before suffering a broken arm against the New York Giants Nov. 25, 1979.

#### **EARL CAMPBELL**

RUNNING BACK • 5'11" • 232 lbs • COLLEGE: TEXAS NFL SEASONS: 8 • YEARS WITH OILERS: 7 (1978-84) HOMETOWN: TYLER, TEXAS • BORN: MARCH 29, 1955 GAMES PLAYED: 115 • HALL OF FAME INDUCTION: 1991

Earl Campbell, a 5-11, 232-pound ball-carrying dynamo from the University of Texas, joined the Houston Oilers as the first player taken in the 1978 National Football League Draft. The first player to earn All-Southwest Conference honors four years, Campbell was a consensus All-America

and the Heisman Trophy winner in 1977. Campbell took the NFL by storm from the outset. In 1978, he was named the NFL's Most Valuable Player, All-Pro, and Rookie of the Year. He won the league rushing championship with a club-record 1,450 yards and was named to the AFC Pro Bowl squad. It was more of the same the next two years with NFL rushing titles, MVP honors, and consensus All-Pro acclaim each season. He followed his rookie campaign with 1,697 yards in 1979, but his finest year came in 1980 when he rushed for 1,934 yards, which at the time was second only to 0. J. Simpson's 2,003 yards gained in 1973. That year, Campbell gained over 200 yards in four games. In 1981, he won his fourth straight AFC rushing title with 1,376 yards. A sensational runner, Campbell was picked for the Pro Bowl five of his first six NFL seasons (1978-81, 1983). In his eight-year career, which finished in New Orleans, Campbell rushed 2,187 times for 9,407 yards, and 74 touchdowns, retiring as the NFL's seventh all-time leading rusher. He also gained 806 yards on 121 receptions to bring his career combined net vards total to 10.213. He set Oilers records for most career yards (8,574), most career attempts (1,979), most touchdown runs (73) and most consecutive games with a rushing touchdown (5). His most famous performance came in a Monday night game against Miami in his rookie season. That night, he rushed for 199 yards and four touchdowns to lead the Oilers to a spectacular 35-30 victory. In spite of the constant pounding he took from opposing defenders, Earl missed only six games out of 115 because of injuries. Midway into his seventh season, he was traded by the Oilers to the New Orleans Saints for a first-round draft pick. He played a season and a half with the Saints before retiring after the 1985 campaign. Campbell is one of just four people officially designated a Texas Legend by the Texas State Legislature. The others are Davy Crockett, Sam Houston and Stephen F. Austin. Campbell was the only designee of the 20th century.

#### **CHARLIE JOINER**

WIDE RECEIVER • 5'11" • 188 lbs • COLLEGE: GRAMBLING NFL SEASONS: 18 • YEARS WITH OILERS: 4 (1969-72) HOMETOWN: MANY, LA. • BORN: OCT. 14, 1947 GAMES PLAYED: 239 • HALL OF FAME INDUCTION: 1996

Charlie Joiner played 18 seasons in the NFL, including his first four with the Houston Oilers. One of the league's most prolific receivers, he amassed 750 career receptions for 12,146 yards and 65 touchdowns, ranking as the league's leading receiver of all-time when he retired at the age of 39 in 1986. His 18 seasons played were longer than any other wide receiver in history at the time of his retirement. The Oilers originally targeted Joiner for the defensive backfield when they picked the 5-11, 180-pounder from Grambling in the fourth round of the 1969 AFL-NFL Draft. Joiner played briefly on defense and the kickoff return team but soon became established as a premier pass catcher. Joiner caught 82 of his 750 career passes as an Oiler, totaling 1,480 yards and 12 touchdowns. He paced the squad with 681 yards and seven touchdown grabs in 1971. In his fourth season in 1972, Houston sent him to the Cincinnati Bengals in a four-player swap. Four years later in 1976, he was traded to San Diego. With the Chargers, Joiner blossomed into super-stardom. He and quarterback Dan Fouts formed a lethal pass-catch team that accounted for the preponderance of his 586 receptions as a Charger. During his 11 years in San Diego, Joiner caught 50 or more passes seven times and had 70 or more receptions three seasons. Injuries cut into his playing time at the beginning, but in a 193-game span over his final 13 seasons, Joiner missed only one game. He was an All-NFL pick in 1980 and a Pro Bowl choice three times. In the 1980 AFC title game, he led the Chargers with six receptions for 130 yards and two touchdowns. Blessed with excellent speed and tantalizing moves, Joiner averaged 16.2 yards per catch and accounted for 12,146 yards and 65 touchdowns. When he was inducted into the Pro Football Hall of Fame in 1996, Joiner ranked fifth in receptions and sixth in receiving yardage on the NFL's all-time list. Joiner was once described by San Francisco 49ers coaching great Bill Walsh as "the most intelligent, the smartest, the most calculating receiver the game has ever known."





## FRANCHISE PRO FOOTBALL HALL OF FAMERS

#### **MIKE MUNCHAK**

GUARD • 6'3" • 281 lbs • COLLEGE: PENN STATE
NFL SEASONS: 12 • YEARS WITH OILERS: 12 (1982-93)
HOMETOWN: SCRANTON, PA. • BORN: MARCH 5, 1960
GAMES PLAYED: 159 • HALL OF FAME INDUCTION: 2001

Mike Munchak was the eighth player overall and the first offensive lineman chosen in the 1982 National Football League draft. Selected by the Oilers, the former Penn State standout was an immediate success with the Houston club, earning the starting left guard spot in his first training camp. The 6-3, 281-pound lineman wasted little time establishing himself as one of the premier guards in the NFL. In 1984, in just his third year in the league, he was named to the first of seven All-AFC teams. That same year he received the first of nine Pro Bowl invitations. Not coincidentally, the Oilers' on-the-field successes increased as Munchak's development and experience increased. From their dismal 1-8 record in the strike-shortened 1982 season, the Oilers improved nearly every year that Munchak played. Along the way, the team advanced to the playoffs seven consecutive years (1987-1993) and captured the 1991 and 1993 AFC Central Divisional crowns. Munchak was a devastating blocker and considered the key to an offensive line that kept the Oilers at or near the top of the NFL's offensive statistical categories. In 1988 he led the Oilers' offensive line that gave up just 24 quarterback sacks which was third in the NFL. It was also the fewest sacks allowed by the team in 10 seasons. The following season the offensive line held opponents to no sacks in six games. In 1991, the Oilers offensive line finished second in the AFC and fourth in the NFL in the fewest quarterback sacks allowed. Behind the Munchak-led line, Houston led the NFL in total offense in 1990 and passing offense in 1990 and 1991. The Oilers finished second in points scored in 1990 and second in total offense in 1991. Equally effective as a run blocker, Munchak led the Oilers offensive charge in 1993 as the team finished fourth in the NFL in both average gain per rushing play (4.4) and average gain per offensive play (5.3). Although he suffered from chronic knee problems, Munchak played in 159 regular season games. His 12 seasons with the Oilers tied him for second longest in the franchise's history at the time of his retirement. He became the first player inducted into the Hall of Fame who played his entire career with the Oilers. Long-time teammate Bruce Matthews presented Munchak for induction.

### **ELVIN BETHEA**

DEFENSIVE END • 6'2" • 260 lbs • COLLEGE: NORTH CAROLINA A&T NFL SEASONS: 16 • YEARS WITH OILERS: 16 (1968-83) HOMETOWN: TRENTON, N.J. • BORN: MARCH 1, 1946 GAMES PLAYED: 210 • HALL OF FAME INDUCTION: 2003

Defensive end Elvin Bethea, an eight-time Pro Bowl selection during his outstanding career with the Houston Oilers, was named to the five-man class of the 2003 Pro Football Hall of Fame that included running back Marcus Allen, guard Joe DeLamielleure, wide receiver James Lofton, and coach Hank Stram. A third-round draft pick in 1968 (77th player overall) Bethea played in 210 games over 16 seasons, never missing a game until breaking his arm on Nov. 13, 1977. He was considered a "steal" in a draft class that produced three future Hall of Fame players in Larry Csonka, Art Shell, and Ron Yary. When he retired, he held three team records relating to career service: most seasons (16), most career regular season games played (210), and most consecutive regular season games played (135). Having led the team in sacks in six seasons, Bethea's unofficial 105-career sack total still ranks first in franchise history, including his team-best 17 sacks in 1973. He recorded four sacks and a fumble recovery in his best single game performance against San Diego in 1976. He played in eight playoff games and posted 691 career tackles. Bethea also played in eight Pro Bowls (1970, 1972-1976, 1979, 1980) and earned All-Pro secondteam honors in 1973, 1975, 1978, and 1979. More than just a pass rusher, Bethea was also effective against the run. Eventhough 1974 was the first year such statistics were compiled by the Oilers, his 691 career tackles, are still among the best in franchise history, even excluding the first six years of his career. "When people ask me who the best guy I ever played against was I always tell them Elvin Bethea and Lyle Alzado because both

of them were complete ballplayers," said Art Shell, Hall of Fame member of the Oakland Raiders. "Elvin was one of the quickest guys I've ever been around. We always had to double-team him. There were times when I was supposed to block him when he would get by me so quick. And then Gene Upshaw was supposed to pick him up and he also got by him so quick that we would get back to the huddle and Upshaw would say, 'Did you see that?' and I'd say, 'Yeah, I saw that. He just beat the heck out of me too!' Elvin was just a great player."

#### **WARREN MOON**

QUARTERBACK • 6'3" • 212 lbs • COLLEGE: WASHINGTON NFL SEASONS: 17 • YEARS WITH OILERS: 10 (1984-93)

HOMETOWN: LOS ANGELES, CALIF. • BORN: NOVEMBER 18, 1956 GAMES PLAYED: 208 • HALL OF FAME INDUCTION: 2006

Warren Moon, the fourth leading passer in NFL history, was inducted into the 2006 class of the Pro Football Hall of Fame. Moon played 10 years (1984-93) with the Oilers/Titans organization and holds the franchise records for passing yards (33,685) and touchdowns (196), while leading the Oilers to seven consecutive playoff appearances from 1987-93. During a 17-year NFL career, Moon played for the Houston Oilers, Minnesota Vikings, Seattle Seahawks and Kansas City Chiefs and amassed 49,325 passing yards, 291 touchdowns and 102 wins. He earned nine Pro Bowl invitations (tied for the most by a quarterback with John Elway and Dan Marino), posted nine 3,000 yard seasons, 49 300-yard games and led his team to nine playoff appearances. His eight consecutive playoff berths matched a feat accomplished by Terry Bradshaw and Joe Montana. At the time of his retirement, he held the single-season passing yardage record for three different franchises: Oilers (4,367 in 1991), Vikings (4,364 in 1994) and Seahawks (3,678 in 1997). Moon tallied many accomplishments during his Oiler career. His finest season came in 1990, throwing for 4,689 yards (363 for 584) and 33 touchdowns in only 15 games. He earned AP NFL Offensive Player of the Year for his efforts and his third of nine Pro Bowl invitations. Against Kansas City in 1990, Moon threw for 527 yards, which ranks as the second highest single-game total in NFL history (Norm Van Brocklin, 554 yards in 1951). In 1991, he surpassed the previous season's yardage total with 4,690 yards and became just the third player (Marino, Fouts) in NFL history to produce consecutive 4,000 yard passing seasons. Moon joined the Oilers and the NFL in 1984, after six seasons in the Canadian Football League, where he led his team to five Grey Cups (League Champions). In the CFL, Moon threw for 21,228 yards and 144 touchdowns. Moon was driven to play in the CFL after drawing little interest from the NFL as a starting quarterback following his senior season at the University of Washington. Moon became the first African-American quarterback to be inducted into the Pro Football Hall of Fame and his legacy as a minority quarterback cannot be underestimated. At the time of his arrival in the NFL only two black guarterbacks had been significant starters for their NFL teams (Shack Harris, Rams; Doug Williams, Tampa Bay).

#### **BRUCE MATTHEWS**

GUARD/TACKLE/CENTER • 6'5" • 305 lbs • COLLEGE: USC NFL SEASONS: 19 • YEARS WITH OILERS: 19 (1983-2001) HOMETOWN: ARCADIA, CALIF. • BORN: AUGUST 8, 1961 GAMES PLAYED: 296 • HALL OF FAME INDUCTION: 2007

Arguably one of the best offensive linemen to ever play the game, Bruce Matthews became the first Tennessee Titan to be inducted into the Pro Football Hall of Fame. At the time of his retirement, Matthews played in more NFL games (296) than any non-kicker in the league's history. Longevity and durability were his hallmarks, but that coupled with his unparalleled play, earning a league record 14 consecutive Pro Bowl (9 at guard and 6 at center) selections (tied with Merlin Olsen) and seven times named AP All-Pro, made him one of the all-time greats. He rose to the challenges presented to him in starting at every position on the offensive line during his NFL career (87 C, 99 LG, 67 RG, 22 RT, 17 LT). He becomes the first Hall of Fame offensive lineman to play significant time





### FRANCHISE PRO FOOTBALL HALL OF FAMERS

at all five offensive line positions. A constant for the Oilers/Titans franchise, Matthews started in a team record 229 consecutive games (streak started at Indianapolis, Nov. 29, 1987) and never missed a game because of injury. His 19 seasons also are a team record and he ranks second in NFL history for years with one team behind Jackie Slater, who spent 20 seasons with the Rams. Matthews and G Randall McDaniel (Vikings) were the only two NFL players to play in every game during the decade of the 90's. Matthews was a part of nearly one-half of the franchise's first 42-years of history and helped the team win 146 games, make the playoffs nine times, earn the only three AFC Central titles in team history, earn an AFC Championship and the franchise's only Super Bowl appearance. He blocked for 15 quarterbacks and 27 running backs, including five different 1,000-yard rushers (Earl Campbell, Mike Rozier, Lorenzo White, Gary Brown and Eddie George). During his career, he played in offenses that produced nine 1,000-yard rushing seasons and eight 3,000-yard passers. Additionally, he played in 42 different stadiums during his NFL career. During his career, Matthews blocked on a line that helped produce 65 100-yard rushing performances and 48 300-yard passing performances. Originally drafted by the Houston Oilers in the first round (ninth overall) of the 1983 NFL Draft, Matthews earned All-America honors at the University of Southern California. Matthews and his brother, Clay, each played 19 NFL seasons and the duo set an NFL record for games played by a pair of brothers with 574 games. Clay Matthews played in 278 games during his NFL career. Matthews had his number 74 jersey retired by the team and was inducted into the organization's Hall of Fame during a December, 2002 ceremony. Matthews joined a 2007 Hall of Fame class that included Dallas Cowboys WR Michael Irvin, Buffalo Bills RB Thurman Thomas, Detroit Lions TE Charlie Sanders, Cleveland Browns G Gene Hickerson, and St. Louis CB Roger Wehrli.

#### **CURLEY CULP**

DEFENSIVE TACKLE • 6'2" • 265 lbs • COLLEGE: ARIZONA STATE NFL SEASONS: 14 • YEARS WITH OILERS: 7 (1974-1980) HOMETOWN: YUMA, ARIZ. • BORN: MARCH 10, 1946 GAMES PLAYED: 179 • HALL OF FAME INDUCTION: 2013

Curley Culp was voted into the Pro Football Hall of Fame in 2013. A sixtime Pro Bowl selection, Culp played in 179 games during his NFL career with the Kansas City Chiefs (1968-1974), Houston Oilers (1974-1980) and Detroit Lions (1980-81). He was considered the prototypical nose tackle and helped pioneer the 3-4 defense. Hailing from Arizona State, where he was an All-American in both football and wrestling, Culp was selected in the second round of the 1968 NFL Draft by the Denver Broncos, who intended to use him as an offensive guard. However, his brief stint in Denver ended when he was traded to the Chiefs, who inserted him permanently on the defensive side. In 1969, the Chiefs won Super Bowl IV, and Culp was an instrumental member of one of the league's top defenses. He helped the Chiefs defeat the Oakland Raiders in the AFL Championship Game and the Minnesota Vikings in the Super Bowl. In 1974, during his seventh campaign in Kansas City, Culp was traded to the Oilers along with a first-round draft pick (used to select Robert Brazile) in exchange for John Matuszak. The move paid almost immediate dividends for the Oilers, who previously suffered through 1-13 records in both 1972 and 1973. In 1975. Culp's first full season in Houston, he helped the Oilers to a record of 10-4, the first winning mark for the club in eight years. With Culp anchoring the defense, the Oilers finished with the AFC's top-ranked run defense (third in the NFL). Individually, Culp produced arguably the finest season of his career, recording 11.5 sacks and earning NFL Defensive Player honors by the Newspaper Enterprise Association. Culp continued as a leader of the Oilers defense that culminated in back-to-back appearances in the AFC championship games in 1978 and 1979. He was named to one AFL All-Star Game and five Pro Bowls during his career. Culp also was picked as a first-team All-Pro in 1975 and a second-team selection in 1971, 1977, 1978, and 1979. He was selected first- or second-team All-AFC five times. "Curley Culp was perhaps the strongest man I ever lined up against," said Raiders Hall of Fame center Jim Otto. Culp used his strong wrestling background to create havoc for opposing guards and centers. He was the 1968 NCAA heavyweight wrestling champion and was named to the U.S.

Olympic wrestling team that year. Culp joined a 2013 Hall of Fame class that included offensive linemen Larry Allen and Jonathan Ogden, wide receiver Cris Carter, coach Bill Parcells, linebacker Dave Robinson and defensive lineman Warren Sapp.

#### **ROBERT BRAZILE**

LINEBACKER • 6'4" • 241 lbs • COLLEGE: JACKSON STATE NFL SEASONS: 10 • YEARS WITH OILERS: 10 (1975-84) HOMETOWN: MOBILE, ALA. • BORN: FEB. 7, 1953 GAMES PLAYED: 147 • HALL OF FAME INDUCTION: 2018

Robert Brazile was voted into the Pro Football Hall of Fame in 2018. As a rookie in 1975, he made an instant impact as he helped Houston notch the franchise's first winning season in eight years with a 10-4 record. He went on to win Defensive Rookie of the Year in 1975. With his speed, strength, tackling and coverage ability, Brazile helped revolutionize the outside linebacker position in a 3-4 defense. Nicknamed 'Dr. Doom,' Brazile started all 147 regular season games during his career and made seven postseason starts, including back-to-back AFC Championship Games (1978-79). He recorded nine tackles and one fumble recovery in the 1978 AFC Championship game. He was elected to seven career Pro Bowls and named All-Pro for five consecutive seasons (1976-80). Brazile registered a career-best 185 tackles in 1978 on his way to helping the Oilers secure three consecutive 10-win seasons and three consecutive playoff berths (1987-80). His career statistics include 13 interceptions, 14 fumble recoveries and 6.5 sacks in both 1976 and 1980. Brazile was named to the NFL's All-Decade Team of the 1970s.

#### **KEVIN MAWAE**

CENTER • 6'4" • 289 lbs • COLLEGE: LOUISIANA STATE NFL SEASONS: 16 • YEARS WITH TITANS: 4 (2005-09) HOMETOWN: LEEVILLE, LA. • BORN: JAN. 23, 1971 GAMES PLAYED: 241 • HALL OF FAME INDUCTION: 2019

Kevin Mawae was elected to the Pro Football Hall of Fame Class of 2019 and became the first established Titan without connections to the Houston Oilers to receive the honor. He played four seasons (2006-09) in Tennessee. Mawae entered the NFL as a second-round pick of the Seattle Seahawks in the 1994 NFL Draft. He began his career at right guard before being moved to center at the start of the 1996 season and remained at that position for the rest of his NFL career. After four seasons (1994-97) in the Northwest, the Louisiana State product signed a free agent deal with the New York Jets in 1998. In his first season in New York, Mawae helped running back Curtis Martin rush for a Jets franchise record eight 100-yard rushing games en route to 1,287-yard season. In 1999, he was named to his first of eight Pro Bowls and paved the way for Martin's then franchise-record 1,464 rushing yards. The 6-foot-4-inch, 289-pounder played in an astounding 177 consecutive games before a serious triceps injury ended his 2005 campaign after six games. Mawae signed a free agent deal with the Titans in 2006. In his first season with Tennessee, he made an immediate impact and was a part of an offense that ranked third in the AFC and fifth in the NFL in rushing with 2,214 yards. Three seasons later, he helped Chris Johnson amass a franchise-best 2,006 rushing yards, becoming just the sixth player all-time to accomplish the feat. In 241 career games over 16 seasons, Mawae was extremely durable and known for his toughness in the trenches. He was a first-team, all-decade center for the 2000s and blocked for a 1,000-yard rusher in 13 of his 16 seasons. Running backs Chris Warren (1,545 yards in 1994), Martin (1,697 in 2004), LenDale White (1,110 in 2007) and Johnson (2,006 in 2009) had the highest season rushing totals of their careers with Mawae on the line. He played 90 games in which there was a 100-yard rusher, the most by any offensive lineman in NFL history.





### RETIRED JERSEY NUMBERS

In the history of the Oilers/Titans franchise, only eight players have had the distinction of having their jersey number retired — Jim Norton (No. 43), Elvin Bethea (No. 65), Earl Campbell (No. 34), Mike Munchak (No. 63), Bruce Matthews (No. 74), Warren Moon (No. 1), Eddie George (No. 27) and Steve McNair (No. 9).



Jim Norton played nine seasons for the Oilers (1960-68) as a safety and as a punter, establishing team records at both positions. As a rookie from the University of Idaho, Norton was a member of the Oilers' 1960 AFL Championship team. A four-time league all-star, he holds the club record for most interceptions in a career with 45. Also an accomplished punter, Norton was tops in club history with 519 career punts for a 42.3-yard career average and a long kick of 79 yards (11/22/64 vs. Kansas City).



Elvin Bethea joined the Oilers in 1968 after an outstanding career at North Carolina A&T. He started at defensive end in the 1968 season opener and didn't miss a game until breaking his arm in November 1977. That streak of 135 consecutive games played stands third in team history. An eight-time Pro Bowler (1970, 1972-76, 1978-80), Bethea ranks second for most seasons played (16, 1968-83), while his 210 games played (1968-83) also stands second behind Bruce Matthews. Bethea led the team

in sacks six times, including a career-best mark of 17 in 1973. The Oilers honored him with an "Elvin Bethea Appreciation Night" on Aug. 4, 1983. He became the sixth player in franchise history to be inducted into the Pro Football Hall of Fame on Aug. 3, 2003.



Earl Campbell, the franchise's third leading rusher and a member of the Pro Football Hall of Fame, was honored by having his number retired at ceremonies on Aug. 13, 1987. He set a single-season club record with a league-leading 1,450 yards his rookie season. Campbell followed that performance with 1,697 yards in 1979 and an astounding 1,934 yards in 1980. Both those totals led the NFL and the latter was second only to O.J. Simpson's 2,003 yards in 1973. Campbell was selected to five

Pro Bowls (1978-81, 1983) and retired as the NFL's seventh all-time leading rusher (9,407). He ranks third in franchise history in career rushing yards (8,574) and attempts (1,979), second in touchdown runs (73) and first in most consecutive games with a rushing touchdown (5).



**Mike Munchak** joined the Oilers as a first-round draft pick in 1982 out of Penn State. He was the first offensive lineman selected in the draft and the eighth overall selection. Munchak won the starting left guard position as a rookie and went on to play in 12 campaigns (1982-93) and 159 games (156 starts) for the Oilers. He is tied for third on the team's all-time list for seasons played and ranks fifth in games played. Munchak became a fixture on an offensive line that helped the Oilers to seven consecutive

playoff appearances (1987-93). One of the premier guards in the National Football League, Munchak was selected to NFL's "Team of the Decade" for the 1980s and was chosen in 1989 to Oilers' 30th Anniversary "Dream Team." He ranks second in club annals with nine Pro Bowl selections, seven as a starter. Munchak announced his retirement on July 21, 1994, and on the same day, K.S. "Bud" Adams, Jr,. announced that jersey No. 63 would be retired on "Mike Munchak Appreciation Day" on Nov. 6, 1994.



Bruce Matthews played in more games (296) than any non-kicker in NFL history. Longevity and durability were his hallmark. And that, coupled with his unparalleled play, in which he tied a league record with 14 Pro Bowl selections (tied with Merlin Olsen) and earned All-Pro honors six times, made him one of the all-time greats. He rose to the challenges presented to him in playing every position on the offensive line during his NFL career (87 at center, 99 at left guard, 67 at right guard, 22 at right tackle,

and 17 at left tackle). His number was retired during a halftime ceremony in Nashville on Dec. 8, 2002.



Warren Moon, the fourth leading passer in NFL history at the time his number was retired, played 10 years (1984-93) with the organization and holds the franchise records for passing yards (33,685) and touchdowns (196), while leading the Oilers to seven consecutive playoff appearances from 1987-93. Moon's finest season came in 1990, throwing for 4,689 yards (363-for-584) and 33 touchdowns in only 15 games and becoming the third player in NFL history to produce consecutive 4,000-yard

passing seasons. He earned AP NFL Offensive Player of the Year for his efforts and his third Pro Bowl berth. His jersey was retired in a halftime ceremony in Nashville on Oct. 1, 2006.



Eddie George became the organization's all-time leading rusher as well as its all-time scrimmage yards leader in eight seasons with the team. His 10,009 rushing yards from 1996–2003 ranked second in the NFL (Curtis Martin), while his 12,153 scrimmage yards in the same time frame were third (Marshall Faulk, Martin). His accolades included four Pro Bowl selections (1997–2000), AP All-Pro honors (2000) and the AP Rookie of the Year Award (1996). George also set franchise standards for career rushing

attempts (2,733), career touchdowns (74), 1,000-yard rushing seasons (seven), seasons as the team's leading rusher (eight) and career playoff rushing yards (776). During his time with the Titans he amassed 36 100-yard rushing performances (second to Earl Campbell's 39), resulting in a 30-6 record in those contests. He established an NFL mark with 130 consecutive starts by a running back to begin a career—a total which ranked second in NFL history for consecutive starts by a running back at any point. His jersey was retired in a halftime ceremony in Nashville on Sept. 15, 2019.



Steve McNair played 11 seasons with the organization (1995–2005), becoming its second all-time leading passer (27,141 yards) and recording the most wins as a starting quarterback (76). At the time his jersey was retired, he trailed only Warren Moon on the franchise's all-time passing yards list and also ranked second for the organization in completions (2,305), completion percentage (59.5) and passer rating (83.3). He ranked third in touchdown passes (156). His 3,439 rushing yards and 36 touchdown runs

were the most in team history by a quarterback. McNair earned three of his four career Pro Bowl berths with the Titans (2000, 2003 and 2005), and in 2003, he shared Associated Press NFL Most Valuable Player honors with Peyton Manning after leading the league with a 100.4 rating. He became the first African-American quarterback to win MVP honors. McNair was the third player in the history of the NFL to pass for 30,000 yards and rushed for 3,500 yards, along with Fran Tarkenton and Steve Young. Only Brett Favre and Manning started more combined NFL regular season and postseason games than McNair (134) from the time he became a full-time starter in 1997 through 2005. He was selected with the third overall draft pick in 1995. His jersey was retired in a halftime ceremony in Nashville on Sept. 15, 2019.





### **OILERS LOGO HISTORY**

The original Oilers helmet, circa 1960, was blue with a white stripe down the middle. The oil derrick logo was also white. Although the derrick itself remained, many subtle changes were made to the helmets over the years. In 1964, two red stripes were added to the white striping on top of the helmet. Two years later, the helmet color was changed to silver with red and blue striping. The derrick, meanwhile, was changed to blue with a red outline and white background. In 1972, the helmet color was switched back to blue with red and white striping, while the derrick was changed to white with a red outline. Three years later, the helmet color was changed to its familiar white with red and blue striping. The derrick was then switched to blue with a red outline. The helmets boasted a gray facemask. In 1981, the facemask was switched to red. In 1997, the Oilers added the Tennessee logo to the back of their helmet upon their relocation to Nashville. In 1999, the franchise unveiled a new logo as the team was renamed the Tennessee Titans.













The original Houston Oilers helmet from 1960-65 was blue with a white stripe down the middle.















### **HELMET HISTORY**



1960-1965, 1994 Throwback Games (Red stripe added in 1964)



1975-1980



1966-1970



1981-1998



1971 (Additional silver stripe was used for some games; gap between the blue and red stripe pictured)



1999-2017



1972-1974



2018-present





### STADIUM HISTORY

### JEPPESEN STADIUM — Houston



**Years Played** . . . . 1960-64 **Record** . . . . . . . . 26-11

First Game. . . . . . 9/18/60 — Oilers 38, Los Angeles Chargers 28 (20,156)

**Last Game.....** 12/20/64 — Oilers 34, Denver 15 (15,839)

**Highlights:** Oilers capture inaugural AFL Championship with a 24-16 win over the San Diego Chargers at Jeppesen Stadium (1/1/61)...Oilers defend that title the following year with a 10-3 win at San Diego...Jeppesen record crowd of 37,981 watches Dallas nip Oilers 20-17 in overtime in the 1962 AFL Championship Game (12/23/62).

#### RICE STADIUM — Houston



**Years Played** . . . . 1965-67 **Record** . . . . . . . . 11-10

**First Game**. . . . . 9/12/65 — Oilers 27, New York Jets 21 (52,680) **Last Game**. . . . . 12/16/67 — Oilers 24, San Diego 17 (19,870)

**Highlights:** Oilers wallop Denver 45-7 (9/3/66), setting an AFL record by not allowing a Broncos first down...after four straight losing seasons, Oilers clinch Eastern Division title with 24-17 win over Chargers (12/17/67)...in 1967, Oilers become first team to go from last in the division to first in one season.

#### **ASTRODOME** — Houston



**Years Played** . . . . 1968-96

 Record
 ...
 ...
 113-103-2 (regular season), 3-2 (playoffs)

 First Game
 ...
 ...
 9/9/68 — Kansas City 26, Oilers 21 (45,083)

 Last Game
 ...
 ...
 12/15/96 — Cincinnati 21, Oilers 13 (15,131)

Highlights: Astrodome was the first domed stadium in the NFL...Oilers 3-2 in playoff games at Astrodome...Oilers appeared in 16 "Monday Night Football" telecasts, going 10-6...in 1980 season finale against Minnesota (12/21/80), Earl Campbell sets NFL record with his fourth 200-yard rushing game of the season... Campbell finishes with 1,934 yards, then the second-highest total in league history...Oilers set team record for points in a game with 58-14 drubbing of Cleveland (12/9/90)...Oilers beat Steelers 31-6 to win first-ever undisputed AFC Central Division title (12/8/91)...Oilers win club-record 11th consecutive game with 24-0 win over the New York Jets (1/2/94)...three former Oilers — Elvin Bethea (No. 65), Campbell (No. 34) and Mike Munchak (No. 63) — have their numbers retired.

### **LIBERTY BOWL — Memphis**



**Year Played** . . . . 1997 **Record** . . . . . 6-2

First Game...... 8/31/97 — Oilers 24, Oakland 21, OT (30,171) Last Game...... 12/21/97 — Oilers 16, Pittsburgh 6 (50,677)

**Highlights:** The Oilers played their first season in Tennessee at the Liberty Bowl in Memphis...Eddie George ties a franchise record with 216 yards rushing as the Tennessee Oilers win their inaugural game in Tennessee, a 24-21 overtime win over Oakland in Memphis...Oilers close out season with 16-6 win over division-winner Pittsburgh.

### **DUDLEY FIELD (VANDERBILT STADIUM) — Nashville**



**Year Played**.....1998 **Record**......3-5

First Game.......9/13/98 — San Diego 13, Oilers 7 (41,089) Last Game......12/26/98 — Minnesota 26, Oilers 16 (41,121)

**Highlights:** Frank Wycheck catches pass from Steve McNair to score club's first touchdown in Nashville (9/13)...Oilers pummel Cincinnati 44-14 for first win in Nashville (10/18)...Al Del Greco kicks game-winning field goal to secure season sweep of Pittsburgh (11/15).

### NISSAN STADIUM — Nashville



Years Played . . . . 1999-Present

Record . . . . . . . . . 115-86 (regular season), 2-4 (playoffs)

First Game. . . . . 9/12/99 — Tennessee 36, Cincinnati 35 (65,272)

Highlights: At Nissan Stadium, the Tennessee Titans have recorded a 117-90 home record (combined regular season and playoffs through 2022), including an undefeated 9-0 home mark in 1999. Adelphia Coliseum, as the stadium was first named, opened its doors in the national spotlight with a preseason victory over the Atlanta Falcons on Aug. 27, 1999. Tennessee opened the regular season with a come-from-behind 36-35 victory over Cincinnati. But the most memorable victory of the season came in a 22-16 Wild Card victory over Buffalo on Jan. 8, 2000. In that game, Kevin Dyson fielded a lateral pass from Frank Wycheck with 16 seconds left and raced 75 yards down the sideline for the winning score. That play, which propelled Tennessee into an AFC Divisional showdown at Indianapolis the following week, was immediately dubbed "The Music City Miracle" and will go down as one of the most memorable moments in NFL history. The Titans won 12 consecutive games to open their new stadium, breaking the NFL record. The Coliseum's name was changed to LP Field in 2006. On June 25, 2015, Nissan and the Titans announced a 20-year stadium naming rights agreement.





#### 1997

**January 1** – The team promotes linebackers coach Gregg Williams to defensive coordinator.

**January 3** – After relieving Jerry Rhome of his duties, the Oilers make wide receivers coach Les Steckel the team's offensive coordinator/quarterbacks coach.

**February 24** – Oilers trade QB Chris Chandler to the Atlanta Falcons for two 1997 draft choices (4th and 6th).

May 3 – City of Nashville holds ground-breaking ceremonies for the team's downtown stadium.

May 8 – After formulating an agreement earlier with Harris County (Houston), K.S. "Bud" Adams, Jr. and Astrodome USA owner Drayton McLane, Jr. reach a settlement for the final year of Oilers' lease at the Astrodome. Under appointed mediator Alice Oliver Parrott, the two sides clear the biggest step in the team's ability to play games in Tennessee for the 1997 season.

**June 5** – Oilers reach agreement with Memphis Sports Authority, clearing the way for the team to play its games in the Liberty Bowl.

June 12 – Oilers hold press conference in Nashville to formally announce the club's intention to play the 1997 season in Tennessee, and introduce an inaugural patch and logo which merges the Oilers traditional "Oil derrick" with the Tennessee state flag.

**July 18** – Oilers players report to Tennessee State University for their first training camp in the state of Tennessee. Also, Oilers sign DE Kenny Holmes, 1997 first-round selection, to a four-year contract.

**July 19** – Oilers sign GM Floyd Reese to a four-year extension running through 2001 season.

**August 2** – Oilers play first preseason game of 1997 season at Liberty Bowl in Memphis, falling to the New Orleans Saints 21-12.

**August 9** – Oilers play their first ever game at Vanderbilt Stadium, an 18-12 preseason loss to Washington.

August 15 - Oilers move into their temporary training facility in Bellevue.

**August 23** – Oilers promote Don MacLachlan to Executive Vice President of Marketing, Broadcasting, and Ticketing.

August 27 - Oilers sign free agent SS Blaine Bishop.

**August 31** – Oilers open their inaugural season in the state of Tennessee with a 24-21 overtime win over the Oakland Raiders at Liberty Bowl. RB Eddie George ties Billy Cannon's franchise record for rushing yards in a game with 216 yards on 35 carries. With the game-winning field goal in overtime, K Al Del Greco becomes the Oilers all-time points leader, surpassing George Blanda's total of 596 points.

October 27 - In their first-ever trip to Arizona, the Oilers defeat the Cardinals 41-14.

**November 27** – Oilers defeat Dallas 27-14 on Thanksgiving Day in front of a national-television audience. It marked the first regular season game in Texas for the Oilers since their move to Tennessee.

**December 11** – G Bruce Matthews, RB Eddie George, and SS Blaine Bishop are selected to the Pro Bowl. Matthews extends the mark for consecutive selections (10) and surpasses G Mike Munchak for most overall selections (9).

**December 14** – Oilers fall to the Baltimore Ravens 21-19 in the final game at Baltimore's Memorial Stadium. It marked the second time the Oilers closed the stadium, because on Dec. 18, 1983, the Oilers played at the Baltimore Colts in what would be their final game in Baltimore.

**December 21** – Oilers close their inaugural season in Tennessee with an 8-8 record after a 16-6 win over Pittsburgh in Memphis.

#### 1998

**February 14** – Oilers agree to terms with free agent WR Yancey Thigpen from Pittsburgh.

**February 19** – Oilers agree to terms with free agent P/K Craig Hentrich from Green Bay.

**February 24** – Oilers reach agreement with Shelby County Sports Authority and Memphis Park Commission to be released from the final year of their lease at the Liberty Bowl.

March 4 – Oilers and Vanderbilt University reach tentative agreement for the Oilers to play at Vanderbilt Stadium for the 1998 season.

**March 11** – Oilers agree to terms with free agent TE Jackie Harris from Tampa Bay.

### **HOUSTON OILERS TO TENNESSEE TITANS**

After trying unsuccessfully for many years to construct a deal with the city of Houston for a new football or multi-use stadium, Oilers owner K.S. "Bud" Adams, Jr. decided that moving his franchise to another city might be the only solution left to keep the team financially competitive. In the spring of 1995, research was completed and several cities were identified as desirable for relocation and at the top of the list was Nashville, Tenn.

In the summer of 1995, Adams contacted Nashville's mayor, Phil Bredesen, to see if the city would be interested in having the team relocate to the region. A 70-day exclusive negotiating period was agreed to and in November the two had signed a relocation agreement that would bring the Oilers to Nashville. In April of 1996, the NFL approved the team's relocation and on May 7th, the voters of Davidson County approved a referendum on using public funding for the new downtown stadium.

Dec. 15, 1996 would mark the Oilers final home game at the Astrodome in Houston - a 21-13 loss to Cincinnati in front of 15,131 fans. In May of 1997, the team reached a settlement with the Astrodome that let them escape the final year of the contract and allowing the team to play the 1997 season in Tennessee.

With the new stadium in Nashville still two years from completion, the team decided to play at Memphis' Liberty Bowl until the stadium was complete. The Tennessee Oilers opened their inaugural season in the state of Tennessee with a 24-21 overtime win over the Oakland Raiders at the Liberty Bowl in front only 30,000 fans.

The Oilers struggled with low attendance throughout the 1997 season and by March of 1998, the Oilers reached an agreement to play the 1998 season at Vanderbilt Stadium in Nashville. Crowds at Vanderbilt Stadium were an improvement from the previous year, but the team could only muster a 3-5 home mark. During the 1998 season, Adams announced the Oilers name would be retired and the team would be renamed the Titans as they entered their new stadium for the 1999 season.

In April of 1999, the team unveiled their new Titans uniforms and in August the team played its first game at Nissan Stadium (named Adelphia Coliseum at the time. The 1999 season ended with the franchise's first Super Bowl berth in the team's 40-year history. A total of 20 players endured the entire odyssey of playing in Houston in 1996, Memphis in 1997, Vanderbilt in 1998 and LP Field in 1999.



Bud Adams presents Nashville Mayor Phil Bredesen with an official team jersey.





**April 16** – A tornado rips through Nashville, damaging three cranes and 10 portable trailers at the Oilers East Bank Stadium construction site.

**April 18** – In the franchise's first draft as the Tennessee Oilers, the club selects WR Kevin Dyson from Utah with its first-round selection (16th overall) in the NFL Draft.

**April 23** – Oilers finalize deal to play at Vanderbilt Stadium for the 1998 season.

**May 15** – Oilers finalize deal to acquire land in MetroCenter for a permanent practice facility to be finished in the summer of 1999.

May 28 – Oilers reach agreement with Tennessee State University to hold the Oilers 1998 Training Camp on TSU's campus. It marks the first time in club history that the Oilers have had consecutive training camps outside the state of Texas.

**July 29** – Owner K.S. "Bud" Adams, Jr., listens to the Tennesssee fans and announces that he will change the name of the team. An advisory council is later formed to research names and a "Guess the Name" contest is introduced to fans to gain additional feedback.

Oct. 18 - Oilers win first home game in Nashville, a 44-14 victory over Cincinnati.

Oct. 29 – Former Oiler and nine-time Pro Bowl Guard Mike Munchak is announced among 76 nominees for the Pro Football Hall of Fame.

**Sept. 12** – Oilers play first regular season home game in Nashville vs. San Diego Chargers.

Nov. 4 - First Oilers coach, Lou Rymkus, passes away at 78.

**Nov. 14** – Oilers owner K.S. "Bud" Adams, Jr., announces that the Oilers will become the "Tennessee Titans" beginning in 1999. "We wanted a new nickname to reflect strength, leadership and other heroic qualities," Adams said.

**Dec. 22** – Oilers owner K.S. "Bud" Adams, Jr., unveils new Tennessee Titans logo and colors, featuring the fire of the Titans and exemplifying power, strength, knowledge and excellence. "I feel we have developed a logo that fans throughout the state of Tennessee and around the country will embrace for years to come," Adams said.

Dec. 26 - Oilers era comes to end against Minnesota Vikings.

#### 1999

**January 1** – G Bruce Matthews and P Craig Hentrich earn All-Pro honors. **February 8** – G Bruce Matthews, P Craig Hentrich, RB Eddie George & TE Frank Wycheck represent AFC in Pro Bowl.

February 26 - Steve Walters (WR's) and Jim Washburn (DL) added to coaching staff.

**April 13** – Titans unveil new uniforms and helmets before packed crowd at the new stadium.

**April 17** – Titans make Florida DE Jevon Kearse their first selection in the 1999 NFL Draft.

**May 3** – Veteran players tour stadium and practice facilty. Mr. Adams presents pair of tickets to each stadium worker in appreciation of their hard work.

**May 3** – George Henshaw promoted to Assistant Head Coach/Running game. Jim Schwartz added to staff as Defensive Assistant/Quality Control Coach.

May 8 – Final auditions determine first ever Titans cheerleading squad.

May 13 - 11-time Pro Bowl offensive lineman Bruce Matthews re-signs with team.

May 14 - Stadium lights turned on for 100-hour test.

May 17 – Titans announce that 1999 training camp will be held at Baptist Sports Park in Bellevue.

May 18 - Stadium sod is laid down.

July 8 - Adelphia Coliseum name and logo are unveiled at a downtown ceremony.

**July 23** – Titans name former Minnesota Senior Vice President Jeff Diamond President and Chief Operating Officer, and agree to terms with former Pittsburgh Pro Bowl quarterback Neil O'Donnell.

**July 27** – The Titans sign their first-round draft selection, Florida DE Jevon Kearse, to a multi-year contract.

**August 15** – The Tennessee franchise plays its first preseason game under the name Titans, a 22-20 loss at Kansas City. The game is the first in franchise history played in a uniform other than the Oilers.



Eddie George, Frank Wycheck, Craig Hentrich and Blaine Bishop model the Titans' new uniforms in 1999.

#### **HOME SWEET HOME**

The newly-named Tennessee Titans opened their new stadium, Adelphia Coliseum (eventually to be named Nissan Stadium) with the regular season opener on Sept. 12, 1999 against the Cincinnati Bengals. The back and forth game would end with the Titans hanging on for a 36-35 win. The win would start a historic streak of 12 consecutive wins to open the new stadium. The 12 consecutive wins were the most in the modern era for a new stadium (Texas Stadium, 9 wins in 1971) and one short of the all-time record by the Buffalo Americans in 1920. The Titans first loss in their new home would come against the Baltimore Ravens on Nov. 12, 2000. The winning streak actually began in the spring of 1998, when a devastating tornado ripped through Nashville, but only gave a glancing blow to the under construction stadium and sparing it from destruction.

**August 27** – Titans defeat Atlanta, 17-3, in the first preseason game at Adelphia Coliseum.

**September 2** – Owner K.S. "Bud" Adams, Jr. and his wife, Nancy, announce the creation of the Tennessee Titans Foundation, an organization established to serve the charitable interests of the state of Tennessee by providing financial support and other resources to non-profit organizations, enriching and strengthening communities throughout the state. Adams donates \$500,000 to start the foundation.

**September 5** – Cornerback Darryll Lewis, the team leader in interceptions in each of the past five seasons, is released.

**September 12** – Al Del Greco kicks a 33-yard field goal to lift the Titans to a 36-35 win over Cincinnati in the first regular season game and victory at Adelphia Coliseum. The win, in front of 65,272 fans, is the team's first as the Titans, and quarterback Steve McNair passes for a career-high 341 yards in the victory.

**September 26** – The team wins its first road contest as the Titans, a 20-19 victory at Jacksonville sealed by a Samari Rolle interception in the end zone with under a minute remaining.

**October 31** – Steve McNair returns after missing five games because of a back injury to lead the Titans to defeat the previously-unbeaten St. Louis Rams, 24-21 at Adelphia Coliseum. McNair is named Miller Lite NFL Player of the Week for his performance in the victory.

**December 19 -** Tennessee clinches the franchise's first playoff berth since 1993 with a 30-17 win over Atlanta at Adelphia Coliseum.

**December 22** – G Bruce Matthews, RB Eddie George, DE Jevon Kearse and TE Frank Wycheck are named to the AFC team for the Pro Bowl. Matthews extends his franchise records for consecutive and overall selections (12), and Kearse becomes the first rookie defensive end selected to the Pro Bowl in AFC history and the first in the NFL since 1978. **December 26** – Tennessee defeats Jacksonville for the fourth consecutive time, a 41-14 victory in which Steve McNair throws five touchdown passes. McNair earns his first AFC Offensive Player of the Week and his second





Miller Lite NFL Player of the Week honor this season for his efforts. The win completes the first unbeaten home regular season in club history.

#### 2000

January 8 – In a play known as the "Music City Miracle," Kevin Dyson returns a Frank Wycheck lateral on a kickoff return 75 yards for a touchdown, lifting the Titans to a 22-16 victory in the AFC Wild Card playoff game over the Buffalo Bills. The improbable play, which occurred with just 16 seconds remaining in the game, gives the franchise its first playoff win in Tennessee in addition to its first since 1993.

**January 16** – Eddie George rushes for 162 yards, including a 68-yard touchdown run, as the Titans defeat the Indianapolis



run, as the Titans defeat the Indianapolis Kevin Dyson races down the Colts, 19-16, in an AFC Divisional Playoff sideline in the Music City Miracle.

game at the RCA Dome.

January 23 – The Titans beat Jacksonville for the third time of the season and fifth consecutive time, using 23 second-half points en route to a 33-14 win at Alltel Stadium in Jacksonville. Steve McNair runs for two touchdowns and Derrick Mason returns a kickoff 80 yards in the win. The win sends Tennessee to its first Super Bowl in franchise history and its first AFC/AFL

Championship since 1961.

**January 30** – The Titans fall short in their quest to win Super Bowl XXXIV, as Kevin Dyson is stopped one yard short of the end zone on the final play of the game in a 23-16 St. Louis Rams victory.



**February 16** – The Titans sign unrestricted free agents LB Randall Godfrey (Dallas) and T Fred Miller (St. Louis).

March 7 – Mike Heimerdinger is named offensive coordinator, replacing Les Steckel.

**March 13** – Craig Johnson (quality control/offense) and Ronnie Vinklarek (quality control/defense) are added to the coaching staff, while Jim Schwartz is promoted to linebackers coach.

**June 15** – The Titans extend the contract of Head Coach Jeff Fisher and expand his title to Executive Vice President.

July 19 - The Titans extend the contract of RB Eddie George.

**August 14** – The Titans host Monday Night Football for the first time since moving to Tennessee. A sell-out crowd of 68,072 at Adelphia Coliseum watch the Titans defeat St. Louis, 30-3, in a preseason Super Bowl XXXIV rematch

October 16 – The Titans host their first regular season Monday Night Football game at Adelphia Coliseum, a 27-13 victory over the Jacksonville Jaguars.

**November 12** – Tennessee's NFL record of 12 consecutive victories to open a new stadium ends in a 24-23 loss to the Baltimore Ravens.

**December 14** – S Blaine Bishop, RB Eddie George, T Brad Hopkins, DE Jevon Kearse, KR Derrick Mason, G Bruce Matthews, CB Samari Rolle and TE Frank Wycheck are named to the AFC team for the Pro Bowl. QB

Steve McNair is added as an alternate, giving the Titans nine players on the Pro Bowl roster, the most for the franchise since nine players were selected in 1992.

**December 17** – At Cleveland, Bruce Matthews passes brother Clay on NFL games played list at 279 games. Both are honored in pre-game ceremony. **December 25** – The Titans clinch the AFC Central Division Championship with a 31-0 victory against the Dallas Cowboys, earning a 13-3 record for the second-consecutive season and home-field advantage throughout the playoffs. The defensive unit finishes the season ranked first overall in the NFL.

#### 2001

**January 7** – Baltimore defeats the Titans, 24-10, in an AFC Divisional Playoff game at Adelphia Coliseum.

**February 1** – Defensive coordinator Gregg Williams is hired as head coach of the Buffalo Bills.

February 2 - Jim Schwartz is promoted to defensive coordinator.

**February 6** – Gunther Cunningham, former Kansas City Chiefs head coach, is named assistant head coach defense/linebackers.

March 2 - The Titans re-sign unrestricted free agent WR/KR Derrick Mason, who set an NFL record in 2000 with 2,690 all-purpose yards.

**March 7** – The Titans agree to terms with unrestricted free agent K Joe Nedney from the Carolina Panthers.

**March 28** – The Titans agree to trade their first pick (29th overall) in the 2001 NFL Draft to the St. Louis Rams for defensive end Kevin Carter.

**May 22** – The NFL announces its plans to realign divisions beginning in 2002, placing the Titans in the new AFC South with the Jacksonville Jaguars, Indianapolis Colts and expansion Houston Texans.

**August 4** – Mike Munchak, Titans offensive line coach and former Houston Oilers guard, is inducted in the Pro Football Hall of Fame after being selected for enshrinement on Jan. 27.

September 25 – Former Nashville Kats (Arena Football League) Head Coach Pat Sperduto is hired as director of arena football league operations. October 7 – Starting at center in Baltimore, Bruce Matthews plays in his 283rd NFL game and surpasses Jim Marshall for first place on league's all-time list for games played among non-kickers.

**December 30** – Eddie George records a season-high 130 yards rushing against Cleveland, marking the 30th 100-yard game of his career. Additionally, George becomes the first RB in franchise history to post 200 career pass receptions.

#### 2002

January 2 – Bruce Matthews is named to his 14th consecutive Pro Bowl, tying him with Merlin Olsen for the most Pro Bowl selections in league history. Jevon Kearse also is selected for the third consecutive year.

**April 5** – The team begins its fifth annual Tennessee Titans Caravan. With 16 players plus staff participating, Titans Caravan V goes on to make 64 stops, including 27 schools, in Tennessee, Kentucky and Alabama over a two-week period.

**April 20** – The Titans select DT Albert Haynesworth with their first pick (15th overall) in the 2002 NFL Draft.

**April 30** – Titans owner K.S. "Bud" Adams announces that he has purchased an expansion Arena Football League team that will begin play in Nashville in 2004. The team will keep the name of the previous AFL team that played in Nashville, the Nashville Kats.

**May 15** – The Titans reach an agreement with Citadel Communications to move the Titans' flagship radio station to Nashville's 103 WKDF (103.3 FM).

June 4 – The Titans reach a tentative agreement with Adelphia Business Solutions to have Adelphia's name removed from the coliseum, pending court approval.

**July 15** – Offensive lineman Bruce Matthews officially announces his NFL retirement from the offices of Titans owner K.S. "Bud" Adams, Jr., in Houston, Texas

**December 1** – RB Eddie George becomes franchise's all-time leading rusher, passing Earl Campbell, in victory at New York Giants.

**December 8** – Former Titans/Oilers offensive lineman Bruce Matthews is inducted into Titans' Hall of Fame and has his jersey retired during special





halftime ceremony during Colts game.

**December 22** – Titans clinch inaugural AFC South Division with 28-10 victory at Jacksonville.

**December 29** – Titans go undefeated in inaugural AFC South division with 13-3 victory at Houston, securing a first-round bye in playoffs. The Titans become NFL's third team to advance to playoffs after starting their season 1-4.

#### 2003

**January 1** – QB Steve McNair finishes third in league MVP voting behind Rich Gannon and Brett Favre.

**January 11** – Titans defeat Steelers 34-31 in bruising AFC Divisional Playoff Game.

**January 19** – Titans play in franchise's fourth AFC Championship Game, but fall short at Oakland, 41-24.

**January 25** – Former Houston Oilers DE Elvin Bethea named to the Pro Football Hall of Fame's 2003 class.

**February 3** – Head coach Jeff Fisher coaches the AFC to a 45-20 victory in Pro Bowl.

**February 7** – Titans president Jeff Diamond signs a new one-year contract.

June 25 – Head coach Jeff Fisher agrees to terms on a long-term contract extension.

**December 7** – Frank Wycheck becomes the fourth tight end in NFL history to record



Joe Nedney's field goal beats Steelers.

500 career receptions in Tennessee's 29-27 loss at home to Indianapolis. **December 7** – WR Derrick Mason catches six passes for 64 yards at home vs. Indianapolis to record his third consecutive 1,000-yard receiving season.

**December 18** – The NFL announces that four Titans are going to the 2004 Pro Bowl – QB Steve McNair (named the starter), along with LB Keith Bulluck, WR Derrick Mason, and P Craig Hentrich. OT Brad Hopkins would later be named to the Pro Bowl as a reserve.

**December 21** – QB Steve McNair leads a miraculous comeback at Houston, throwing the game-winning touchdown to Drew Bennett with 17 seconds left in Tennessee's 27-24 victory on the road. In the process, McNair surpasses 3,000 passing yards for the season, joining Warren Moon as only the second QB in franchise history to do so four times.

**December 28** – Recently re-signed QB Neil O'Donnell starts following injuries to Steve McNair and Billy Volek. He threw for 232 yards and a pair of touchdowns in Tennessee's season-ending 33-13 victory over the defending Super Bowl Champion Tampa Bay Buccaneers. It marked O'Donnell's last NFL game as he would announce his retirement following the season. Eddie George becomes the 17th running back in NFL history to record 10,000 rushing yards in the team's victory over the Bucs. George

rushes for 87 yards to push him over the 1,000-yard rushing mark for the seventh time in his eight NFL seasons. It marked the final regular season game and the final home game for George as a Titan.

#### 2004

**January 2** – QB Steve McNair named NFL's co-MVP along with Colts QB Peyton Manning. Each player receives 16 votes from a national panel of 50 journalists.

January 3 – Titans defeat Ravens 20-17 in AFC Wild Card Playoff Game in Baltimore. January 10 – Titans fall at New England in AFC Divisional Playoff Game, the coldest playoff game in franchise history (four degrees, minus 10 wind chill).



Steve McNair is named NFL co-MVP at the conclusion of the 2003 season.

**Tennessee Titans** 

January 11 - K Gary Anderson, the NFL's

all-time leading scorer (2,346 points), announces his retirement after 22 seasons.

**January 20** – Titans owner K.S. "Bud" Adams re-assumes team president role after Jeff Diamond's contract expires.

**January 23** – TE Frank Wycheck announces his retirement from the NFL after 11 seasons in the league.

**April 24** – Titans select a league-high 13 players in the 2004 NFL Draft, including three players in the second round (the team traded its first-round pick) – TE Ben Troupe, DE Travis LaBoy and DE Antwan Odom.

July 22 - Titans release RB Eddie George.

**September 11** – The Titans season opener at Miami is played on Saturday instead of Sunday due to impending Hurricane Ivan. Titans running back Chris Brown rushes for 100 yards in his first NFL start en route to the team's 17-7 victory.

October 11 – On Monday Night Football, Steve McNair quarterbacks the Titans to a 48-27 victory over Green Bay to give him 71 career wins as a starter, surpassing Warren Moon's previous franchise record of 70 victories. The 48 points set a Lambeau Field record for a visiting team. Also in the game, running back Chris Brown carries 27 times for 148 yards and two touchdowns, joining Stump Mitchell (St. Louis Cardinals) and Don Calhoun (New England Patriots) to become the third player in NFL history to gain 100 or more rushing yards in four of his first five NFL starts.

**December 13** – Running back Chris Brown totals 91 yards against Kansas City to become the franchise's eighth player to eclipse 1,000 season rushing yards. He finishes the season with 1,067 yards on 220 carries.

**December 19** – Titans quarterback Billy Volek becomes fourth quarterback in NFL history to pass for 400 or more yards in two consecutive games after passing for 426 yards against Kansas City (12/13) and 492 yards at Oakland (12/19). The 918-yard total is the second-best two-game total in NFL history behind Phil Simms' record of 945 yards (1985).

#### 2005

**January 28** – The Arena Football League's Nashville Kats begin play under owner K.S. "Bud" Adams, Jr., winning 47-38 at the Columbus Destroyers.

**February 9** – University of Southern California assistant Norm Chow is hired as Titans offensive coordinator after a 32-year career in college football.

**February 21** – Titans part ways with six veterans – K Joe Nedney, DE Kevin Carter, CB Samari Rolle, RB/FB Robert Holcombe, T Fred Miller and WR Derrick Mason – due to salary cap concerns.

**April 23** – Titans select West Virginia cornerback Adam "Pacman" Jones with the sixth overall pick in the 2005 NFL Draft.

May 6 – Titans owner K.S. "Bud" Adams, Jr. pledges \$600,000 over three years for scholarship program that provides money for college for one student-athlete from every high school in Tennessee.

**September 6** – Through his foundation, quarterback Steve McNair organizes a relief drive for victims of Hurricane Katrina. Titans fans respond in droves, arriving at LP Field to fill over 20 tractor trailers worth of goods to be sent to the Gulf Coast region.

**September 18** – Titans General Manager Floyd Reese becomes the first GM in team history to record 100 wins as the Titans defeat the Ravens by a score of 25-10.

**October 9** – Head Coach Jeff Fisher becomes the 34th coach in NFL history and the first in franchise history to notch 100 wins as the Titans win at Houston by a score of 34-20. Also in the game, quarterback Steve McNair became the 49th player in NFL history and second player in franchise history to reach 25,000 career passing yards.



Eddie George salutes the fans following his final home game as a Titan.





#### 2006

**February 12** – Titans defensive end Kyle Vanden Bosch plays in his first career Pro Bowl. In his first season with the Titans, Vanden Bosch finished fourth in the NFL with 12.5 sacks, the most by a team member since 1999. **February 24** – K.S. "Bud" Adams, Jr. is inducted into the Tennessee Sports Hall of Fame.

March 13-15 – After a delay to the start of the NFL year due to collective bargaining talks between the league and the NFL Players Association, the Titans strike quickly in the initial days of free agency. They agree to terms with four veteran unrestricted free agents – linebacker David Thornton (Indianapolis), wide receiver David Givens (New England), center Kevin Mawae (N.Y. Jets) and safety Chris Hope (Pittsburgh) – within a three day span.

**April 29** – Titans select quarterback Vince Young out of the University of Texas with the third overall pick in the 2006 NFL Draft.

**June 6** – Titans and Louisiana Pacific Corporation reach an agreement on a new naming rights sponsorship that calls for the team's home stadium to be named LP Field. LP obtains the naming rights for 10 years.

**June 9** – Titans trade quarterback Steve McNair to the Baltimore Ravens in exchange for a fourth-round draft choice in 2007.

**June 14** – Offensive tackle Brad Hopkins announces his retirement from the NFL. Hopkins retires after playing in 194 games, the third-most in franchise history at the time (Matthews, Bethea). His 188 starts were the second-most in team history for an offensive lineman (Matthews).

July 29 - Titans sign first-round pick, QB Vince Young.

**August 26** – Steve Underwood promoted to Senior Executive Vice President/Chief Operating Officer.

**August 5** – Former Houston Oilers QB Warren Moon is inducted into the Pro Football Hall of Fame.

**November 26** – Trailing 21-0 entering the fourth quarter, Vince Young leads the Titans to 24 unanswered points, posting the largest comeback by a rookie QB in NFL history. Rob Bironas' 49-yard field goal caps the stunning victory over the Giants at LP Field.

**December 3** – Rob Bironas kicks franchise-long 60-yard field goal to beat the Colts, 20-17, at LP Field. The 60-yarder tied Steve Cox and Morten Andersen for the fourth-longest field goal in NFL history.

**December 10** – Vince Young returns to his hometown and runs for a 39-yard touchdown in overtime to defeat the Texans, 26-20, at Reliant Stadium.

**December 31 –** Titans exercise 2007 option on head coach Jeff Fisher's contract.

### 2007

**January 3** – Vince Young named the Associated Press Offensive Rookie of the Year.

**January 5** – After 13 seasons at the helm, Floyd Reese resigns as general manager of the Titans.

February 1 - Vince Young named Diet Pepsi NFL Rookie of the Year.

**February 3** – Former offensive lineman Bruce Matthews becomes the first franchise player that wore the Titans uniform to be voted into the Pro Football Hall of Fame.

February 10 – Vince Young becomes the first rookie quarterback in NFL history to play in the Pro Bowl.

**February 12** – Titans name former Oilers safety Mike Reinfeldt the team's new General Manager.

February 28 – Vincent Marino hired from NFL office as Senior Director of Football Administration.

April 10 - NFL suspends Adam "Pacman" Jones for 2007 season.

April 28 – Titans select Texas DB Michael Griffin with the 19th overall pick in the NFL Draft.

August 4 - Bruce Matthews inducted into Pro Football Hall of Fame.

August 4 – NFL Commissioner Roger Goodell visits Titans training camp.

September 24 – Keith Bulluck intercepts a career-high three passes as the Titans cruise to a 31-14 victory at New Orleans on Monday Night Football.

October 21 – Rob Bironas kicks an NFL-record eight field goals, including a game-winning 29-yarder, as the Titans defeat the Houston Texans 38-36 at Reliant Stadium.

**December 30** – Titans win last three regular season games, including a 16-10 victory at Indianapolis in the season finale to clinch the AFC's final playoff spot and the team's first postseason berth since 2003.

#### 2008

**January 6** – Vince Young becomes the youngest quarterback in franchise history to start in playoffs as the Titans fall 17-6 at San Diego in an AFC Wild Card game.

January 15 - Titans release offensive coordinator Norm Chow of his duties.

**January 17** – Titans hire Mike Heimerdinger as offensive coordinator.

**February 10** – Albert Haynesworth, Kyle Vanden Bosch and Rob Bironas play in Pro Bowl.

February 20 - Titans use franchise tag on DT Albert Haynesworth.

March 6 - Titans sign former Eagles DE Jevon Kearse as unrestricted free agent.

March 27 – Veteran guard Benji Olson announces retirement after 10 NFL seasons.

April 5 - Titans unveil new logo to celebrate team's 10th anniversary.

April 17 - Titans hold press conference honoring retirement of former franchise QB Steve McNair.

April 26 – Titans select East Carolina RB Chris Johnson with first pick (24th overall) in NFL Draft.

**April 26** – Titans trade CB Pacman Jones to Dallas Cowboys for fourthround draft pick and additional considerations (resulted in 4th-round pick in 2009 from Titans to Cowboys).

**July 25** – The Titans reach a one-year contract agreement with franchised free agent defensive tackle Albert Haynesworth.

**September 7** – On the same day Titans owner K.S. "Bud" Adams, Jr. is added to the Titans/Oilers Hall of Fame, he unveils a Titans/Oilers Ring of Honor at LP Field during the season opener against Jacksonville. The initial members of the Ring of Honor include Adams, Elvin Bethea, George Blanda, Earl Campbell, Mike Holovak, Ken Houston, Mike Munchak, Jim Norton, Warren Moon and Bruce Matthews.

**September 21** – Cornerback Cortland Finnegan sets a club record with a 99-yard INT return for a TD in a win against the Houston Texans.

**September 28** – A 30-17 victory over the Minnesota Vikings at LP Field gives the Titans four consecutive wins to open the season for the first time in franchise history.

**October 19** – In a 34-10 victory at Kansas City, the Titans set a franchise rushing record with 332 rushing yards, including 168 yards by Chris Johnson and 149 yards by LenDale White.

**October 27** – At halftime of a Monday night game against the Colts at LP Field, the Titans induct Steve McNair, Eddie George and Frank Wycheck to the Titans/Oilers Hall of Fame and the Ring of Honor.

**November 2** – On a day in which the Titans win in overtime against the Green Bay Packers, the club celebrates its 100th consecutive sellout at LP Field, including every preseason, regular season and playoff game from the time the stadium opened in 1999.

**November 16** – With a 24-14 win at Jacksonville, the Titans win their 10th consecutive game to open the 2008 season and their 13th consecutive regular season game dating back to the last three regular season games of 2007.

**November 27** – At Detroit on Thanksgiving, the Titans defeat the Lions 47-10, the team's seventh-highest margin of victory of all-time and Detroit's highest margin of defeat on Thanksgiving.

**December 7** – The Titans clinch the AFC South title with a 28-9 victory over the Cleveland Browns at LP Field. It is the ninth division crown in club history.

**December 16** – Six Titans are selected to the Pro Bowl – center Kevin Mawae, left tackle Michael Roos, running back Chris

SCHIEF CO.

Jevon Kearse celebrates the Titans' 10-0 start in 2008.

Johnson, defensive tackle Albert Haynesworth, safety Chris Hope and





cornerback Cortland Finnegan. Additionally, quarterback Kerry Collins and safety Michael Griffin are named to the roster at a later date as alternates. **December 31** – The Titans defeat the Pittsburgh Steelers 31-14 to secure home-field advantage throughout the AFC Playoffs and tie the franchise record for most regular season wins (13).

#### 2009

**February 1** – Nancy Adams, co-owner, vice chairman of the board and wife of K.S. "Bud" Adams, Jr., passes away in Houston at the age of 84.

**February 12** – Chuck Cecil is elevated from secondary coach to defensive coordinator, replacing Jim Schwartz, who was hired as head coach by the Detroit Lions.

**April 1** – The Titans unveil a new logo to celebrate the club's 50th season, incorporating the Oilers' oil derrick logo with the fireball logo and the number 50.

March 2 - The Titans sign unrestricted free agent wide receiver Nate Washington from the Pittsburgh Steelers.

**April 25** – The Titans select Rutgers WR Kenny Britt with the 24th overall selection in the 2009 NFL Draft, the first of 11 Titans draft choices.

**July 4** - Former Titans quarterback Steve McNair is shot and killed in Nashville.

**July 8-9** – The Titans open LP Field to the public for fans to pay their respects to Steve McNair. On July 9, a memorial service is held at Mt. Zion Baptist Church in Whites Creek, Tenn.

**July 11** – After a funeral service at Reed Green Coliseum in Hattiesburg, Miss., Steve McNair's body is laid to rest at Griffith Cemetery, approximately 20 miles from his home in Mt. Olive, Miss.

**August 3** – The Titans celebrate the 50th anniversary (Aug. 3, 1959) of K.S. "Bud" Adams, Jr.'s announcement of Houston's entry in the American Football League.

**August 6** – The Titans announce that they will wear a "9" helmet sticker during the season to honor the late Steve McNair. The sticker appears on the back of the helmet and remains in place throughout the entire 2009 season.

**August 9** – In a 21-18 Hall of Fame Game victory over the Buffalo Bills in Canton, Ohio, the Titans debut their 50th anniversary "legacy" uniforms. They wear the uniforms a total of four times in 2009.

October 18 – The Titans suffer the worst loss in franchise history at New England, losing 59-0 in their sixth consecutive loss to open the season. After a bye the next week, they win five consecutive games and finish at 8-8, becoming the only team in NFL history to win more than six games after starting the season at 0-6.

**November 1** – At LP Field, Chris Johnson rushes for 228 yards in a victory over the Jacksonville Jaguars to set a new franchise single-game rushing record.

**November 29** – Quarterback Vince Young leads a 99-yard drive in the final minutes of a game against the Arizona Cardinals to give the Titans a 20-17 win at LP Field. Young connects with rookie wide receiver Kenny Britt on a 10-yard touchdown pass as time expires.

#### 2010

January 3 – With a 134-yard rushing performance in the season finale at Seattle, running back Chris Johnson becomes the sixth player in NFL history to reach 2,000 rushing yards in a season. Totaling 2,006 yards on 358 carries, he joined Eric Dickerson, Jamal Lewis, Barry Sanders, Terrell Davis and O.J. Simpson as the only players to accomplish the feat. He also set a new team single-season rushing record (Earl Campbell), and he became the NFL's new single-season leader in total yards from scrimmage (2,509), surpassing Marshall Faulk's former record. The Titans defeat the Seahawks 17-13.

**January 13** – Running back Chris Johnson is named Associated Press NFL Offensive Player of the Year.

**February 18** – The Titans' all-time leading punter, Craig Hentrich, announces his NFL retirement.

**April 22** – The Titans select Georgia Tech defensive end Derrick Morgan with the 16th overall pick in the NFL Draft.

October 24 – The Titans open the season with a 5-2 start after defeating the Philadelphia Eagles 37-19. Wide receiver Kenny Britt amasses the fifth-

most receiving yards in franchise history with 225 yards on a career-high seven receptions with three touchdowns.

**November 21** – Marc Mariani returns a punt 87 yards for a touchdown against Washington becoming just the second Titans/Oilers player to record a punt return and a kickoff return for touchdowns in the same regular season.



Johnson poses with offensive players and coaches after becoming just the sixth player in NFL history to reach 2,000 yards rushing in a season.

#### 2011

January 21 – The Titans release defensive coordinator Chuck Cecil of his duties.

January 28 – The Titans and head coach Jeff Fisher agree to part ways.

**February 7** - The Titans name Mike Munchak the 16th head coach in franchise history.

**February 8** – The Titans release offensive coordinator Mike Heimerdinger of his duties.

**February 12 –** The Titans hire Jerry Gray as defensive coordinator.

**February 15** – The Titans hire Chris Palmer as offensive coordinator.

**March 4** – The Collective Bargaining Agreement between the NFL and the Players Association expires.

**March 11** – NFL players are locked out of team facilities due to the collective bargaining stalemate between the clubs and NFL Players Association.

**April 28** – The Titans select Washington quarterback Jake Locker with the eighth overall pick in the NFL Draft.

July 25 - The lockout ends after a new CBA is reached.

July 28 - The Titans terminate quarterback Vince Young's contract.

**July 29** – On the day players report to training camp, the Titans sign unrestricted free agent quarterback Matt Hasselbeck. In total, within a week of the lockout ending, the Titans sign contracts with nine draft choices, 14 rookie free agents, three restricted free agents and eight unrestricted free agents.

**September 1** – The Titans and Chris Johnson agree to terms on a new, multi-year contract, ending the running back's holdout.

**September 18** – Mike Munchak notches his first victory as a head coach as the Titans defeat the Baltimore Ravens 26-13 at LP Field.

October 19 – The Titans and Nashville Mayor Karl Dean announce proposed renovation plans for LP Field, including much larger and sharper video screens, a greatly enhanced sound system, elevators to provide service for upper deck seat holders, and general improvements to LP Field infrastructure. The team announces that the improvements would not require new revenues, but instead will be covered by user fees already being collected.

**December 7** – Metro Council approves a bond issuance of up to \$28 million to finance renovations at LP Field.

#### 2012

**January 1** – With a 23-22 victory in the season finale at Houston, the franchise records its 400th all-time win in the regular season and playoffs, all under the ownership of K.S. "Bud" Adams, Jr. In the victory,





Matt Hasselbeck eclipses 3,500 passing yards on the season and Nate Washington reaches the 1,000-yard receiving mark. Additionally, Chris Johnson records 1,000 rushing yards for the fourth consecutive season.

**January 18** – The Titans elevate Mike Reinfeldt to senior executive vice president/chief operating officer and Ruston Webster to executive vice president/general manager. Lake Dawson is promoted to vice president of player personnel.

**February 4** – Titans Owner K.S. "Bud" Adams, Jr. is named the first winner of the NFL's Salute To Service Award. Adams is recognized at the NFL Honors event for his outstanding efforts in supporting U.S. service members and veterans.

**March 5** – The Titans use the franchise tag on safety Michael Griffin, who was scheduled to become an unrestricted free agent on March 13.

**April 26** – The Titans select Baylor wide receiver Kendall Wright with the 20th overall pick in the 2012 NFL Draft.

**June 19** – The Titans reach an agreement with franchise player Michael Griffin on a long-term contract.

**July 30** – Wide receiver O.J. Murdock is found dead in Tampa, Fla., of a self-inflicted wound.

August 3 – Former Titans linebacker Keith Bulluck announces his retirement from the NFL during a press conference at Baptist Sports Park. September 23 – In a 44-41 overtime victory over the Detroit Lions, the Titans become the first team in NFL history to score five touchdowns of 60 yards or longer in a game, reaching the end zone on a punt return by Tommie Campbell, a kickoff return by Darius Reynaud, a fumble return by Alterraun Verner and touchdown receptions by Jared Cook and Nate Washington. Locker passes for 378 yards in his first career win as a starter. November 26 – The Titans dismiss offensive coordinator Chris Palmer and name quarterbacks coach Dowell Loggains as the new offensive coordinator.

**December 17** – In a 14-10 victory over the New York Jets on *Monday Night Football*, Chris Johnson sets a franchise record with a 94-yard touchdown run.

**December 30** – The Titans defeat the Jacksonville Jaguars 38-20 and become the first team in NFL history with two punt return touchdowns (both by Darius Reynaud) and two interception return touchdowns (both by Zach Brown) in the same game. They also become only the second team in NFL history with four total return touchdowns in a game.

**December 31** – Mike Reinfeldt is dismissed as senior executive vice president/chief operating officer.

#### 2013

**February 2** – Former Oilers defensive tackle Curley Culp is selected for enshrinement in the Pro Football Hall of Fame.

March 14 – The Titans sign tight end Delanie Walker as an unrestricted free agent from the San Francisco 49ers.

April 1 - Former Oilers head coach Jack Pardee passes away.

**July 11** – Titans team headquarters is renamed Saint Thomas Sports Park after Saint Thomas Hospital announces it is renaming its Baptist Hospital properties.

October 18 - Former Oilers head coach Bum Phillips passes away.

**October 21** – At his home in Houston, Titans Founder, Owner, Chairman of the Board, President and CEO K.S. "Bud" Adams, Jr. passes away from natural causes at the age of 90. Called a "pioneer and innovator" by NFL Commissioner Roger Goodell upon his death, Adams was in his 54th year leading the organization.

 $\mbox{{\bf October}}$  28 - K.S. "Bud" Adams, Jr. is entombed at Forest Park Westheimer Cemetery in Houston.

**October 29** – The Titans announce Tommy Smith will be team president and chief executive officer; Susie Adams Smith and Amy Adams Hunt will serve as co-chairpersons; and Kenneth Adams IV will join the Titans board as a director.

#### 2014

January 4 – The Titans and head coach Mike Munchak agree to part ways. January 13 – San Diego Chargers offensive coordinator and former Arizona Cardinals head coach Ken Whisenhunt is hired as the 17th head coach in Titans/Oilers history.

April 4 - The Titans release running back Chris Johnson.

May 8 - The Titans select Michigan tackle Taylor Lewan with the 11th overall pick in the 2014 NFL Draft.

#### 2015

**March 20** – President and CEO Tommy Smith announces he is retiring from that role. The Titans begin the search process for a new team CEO/ president and install Steve Underwood as interim president.

**April 30** – The Titans select Oregon quarterback Marcus Mariota with the second overall pick in the 2015 NFL Draft.

**June 25** – The Titans and Nissan announce a 20-year agreement to rename the team's home venue Nissan Stadium.

**September 1** – Following a bout with cancer, 85-year-old Titans scout C.O. Brocato dies. Brocato spent 40 years with the organization after joining the club in 1975.

**September 13** – Quarterback Marcus Mariota makes his regular season debut, completing 13 of 15 passes for 209 yards with four touchdowns and no interceptions (158.3 passer rating). He becomes the second rookie in NFL history to throw four touchdown passes in a season opener, joining Fran Tarkenton (1961).

**November 3** – The Titans relieve head coach Ken Whisenhunt of his duties and name assistant head coach/tight ends Mike Mularkey as interim head coach for the remainder of the season.

#### 2016

**January 4** – The Titans relieve general manager Ruston Webster of his duties. Steve Underwood is named as the team's president and chief executive officer on a permanent basis, with the interim tag removed from his title.

**January 14** – The Titans hire Tampa Bay Buccaneers director of player personnel Jon Robinson as general manager.

**January 16** – Mike Mularkey is named as the 18th head coach in franchise history, taking over the role after serving the final nine games of 2015 as the interim head coach.

**April 14** – Two weeks prior to the 2016 NFL Draft, the Titans trade the first overall pick to the Los Angeles Rams. The Titans also deal a fourth-round pick and a sixth-round pick in the deal. In exchange, the Titans receive a first-round pick (15th overall), a pair of second-round picks and a third-round pick in 2016, plus the Rams' 2017 first- and third-rounders.

**December 20** – Running back DeMarco Murray, tight end Delanie Walker, tackle Taylor Lewan, outside linebacker Brian Orakpo and defensive tackle Jurrell Casey are named to the Pro Bowl, giving the Titans five or more Pro Bowl selections for the first time since 2008.

#### 2017

**January 5** – Jon Robinson is promoted to executive vice president/general manager.

April 27 – The Titans select wide receiver Corey Davis (fifth overall) and cornerback Adoree' Jackson (18th overall) in the first round of the 2017 NFL Draft, marking the first time the team makes two picks in the first round since 1987.

**December 19** – Defensive tackle Jurrell Casey, punter Brett Kern and tackle Taylor Lewan are named to the Pro Bowl. Safety Kevin Byard, special teamer Brynden Trawick and tight end Delanie Walker are later named to the squad, giving the Titans five or more Pro Bowl selections in consecutive seasons.

**December 31** – The Titans clinch their 22nd playoff berth in franchise history with a 15-10 victory over the Jacksonville Jaguars in the regular season finale at Nissan Stadium.

#### 2018

**January 6** – The Titans open the NFL postseason with a 22-21 win over the Kansas City Chiefs at Arrowhead Stadium, giving the franchise its first postseason win since Jan. 3, 2004. After the Titans trailed 21-3 at the start of the second half, their victory tied for the second-largest comeback by a road team in NFL playoff history.

January 15 - The Titans and head coach Mike Mularkey agree to part







Controlling owner Amy Adams Strunk, along with current and former Titans players, unveiled the team's new uniforms on April 4, 2018.

ways.

January 20 - Houston Texans defensive coordinator Mike Vrabel is hired as the 19th head coach in Titans/Oilers history.

February 3 - Former Oilers outside linebacker Robert Brazile is elected to the Pro Football Hall of Fame (inducted Aug. 4, 2018).

April 4 - In downtown Nashville, the Titans unveil new uniforms in front of an estimated audience of 15,000-20,000 fans. The event marked the first significant uniform alterations for the club since 1999.

May 23 - In Atlanta at the annual Spring League Meeting, the NFL announces that the 2019 NFL Draft will take place in Nashville.

September 9 - The Titans and Dolphins open the 2018 season with a seven-hour, 10-minute contest, the longest NFL game since the 1970 merger. The game features two separate lightning delays that totaled three hours and 59 minutes.

October 21 - The Titans travel to London to face the Los Angeles Chargers at Wembley Stadium. The contest marks the franchise's first regular season game at an overseas location.

December 6 - Running back Derrick Henry sets a franchise record with 238 rushing yards and ties a franchise mark with four rushing touchdowns, including an NFL-record-tying 99-yard rushing score against Jacksonville. December 20 - Defensive tackle Jurrell Casey, punter Brett Kern and tackle Taylor Lewan are named to the Pro Bowl.

#### 2019

February 2 - Former Titans center Kevin Mawae is elected to the Pro Football Hall of Fame (inducted Aug. 3, 2019).

April 25-27 - The 2019 NFL Draft is held in downtown Nashville. Nashville shatters a draft record with more than 600,000 fans attending during the three-day event and sets another draft record with more than 47.5 million television viewers. For the city of Nashville, the event generated a record \$133 million in direct spending, a 79 percent increase over the previous draft in Dallas (\$74 million). The economic impact was another recordbreaker at \$224 million, also a 79 percent increase over the \$125 million in 2018.

April 25 - The Titans select Mississippi State defensive lineman Jeffery



The 2019 NFL Draft was held in downtown Nashville.

Simmons with the 19th overall pick in the first round of the 2019 NFL Draft. June 12 - Titans controlling owner Amy Adams Strunk announces that the franchise will retire Steve McNair's No. 9 jersey and Eddie George's No.

July 30 - Titans controlling owner Amy Adams Strunk announces \$450,000 in grant funding to 10 local non-profit organizations in the spaces of education, African American history and culture, social justice, diversionary and re-entry programs, immigrant outreach and domestic violence and sexual assault. The National Museum of African American Music and the NAACP Freedom Fund each receive \$100,000 grants.

September 15 - During a halftime ceremony in a game against the Indianapolis Colts, the Titans retire Steve McNair's No. 9 jersey and Eddie George's No. 27 jersey.

November 13 – The Titans announce plans to begin a 60,000-square-foot expansion of Saint Thomas Sports Park, nearly doubling the footprint of the team's headquarters in Nashville.

December 13 - The Titans hold a groundbreaking ceremony for the expansion of Saint Thomas Sports Park. Controlling owner Amy Adams Strunk is joined by Tennessee Governor Bill Lee and U.S. Senators Lamar Alexander and Marsha Blackburn.

December 29 - The Titans conclude the 2019 season with a 35-14 victory at Houston. They finish the regular season 9-7 and clinch a wild card playoff berth. Derrick Henry rushes for 211 yards (fifth-most in franchise history) and three touchdowns, and in the process, he captures the 2019 NFL rushing title with 1,540 rushing yards. A.J. Brown's 124 yards in the game make him the franchise's third 1,000-yard rookie receiver (Bill Groman and Ernest Givins).

#### 2020

January 4 - The Titans defeat the New England Patriots 20-13 in a wild card game. Derrick Henry rushes for 182 yards to set a new franchise postseason record.

January 11 – The Titans defeat the Baltimore Ravens 28-12 in a divisional playoff game. Derrick Henry rushes for 195 yards to establish a franchise postseason record for the second consecutive week.

January 19 - The Titans play at Kansas City in their first AFC Championship Game since Jan. 19, 2003. Their playoff run comes to an end with a 35-24 loss to the Chiefs.

March 4 – The Titans Foundation and controlling owner Amy Adams Strunk announce a donation of \$1 million to The Community Foundation of Middle Tennessee following the devastation of an EF-3 tornado that swept through the region on the night of March 2-3. The NFL Foundation also contributes \$250,000. On March 6, Titans players and staff members volunteer with the cleanup and relief effort in Nashville.

March 15 – A new collective bargaining between the NFL and NFL Players Association is ratified. The agreement runs through the 2030 season.

March 15 - The Titans announce a multi-year contract extension with quarterback Ryan Tannehill.

March 16 - The NFL announces the postponement of all in-person offseason programs in response to the coronavirus pandemic. Teams are later given the option of conducting virtual offseason programs but are prohibited from gathering at team facilities for the duration of the offseason. March 16 - The Titans place the franchise tag on running back Derrick

Henry and later come to terms on a long-term contract agreement. April 23 - The 2020 NFL Draft is held in a virtual setting with all team

personnel and draftees at their own homes due to the COVID-19 pandemic. May 8 - The Titans elevate Burke Nihill to team president/CEO after Steve Underwood announces his retirement from a full-time role.

June 11 - Titans controlling owner Amy Adams Strunk adds her voice and the voice of the organization to support the peaceful protests calling for equality and denouncing racism in the wake of the death of George Floyd. "Hearts, minds and institutions need to change throughout our country," she says. "Those who face racism need to be heard, and more importantly, understood by those who haven't listened before ... Hearing our players and coaches speak over the last two weeks has been constructive to this vital discussion. I support our players using peaceful protests and their platforms to advance us as a nation. I would encourage those who haven't thought about these issues before to understand the pain, anger







and frustration of the black community. Black lives matter. We should all agree on that."

**July 25 -** The NFL cancels all 2020 preseason contests and modifies all team's training camps because of safety protocols involving the COVID-19 pandemic. However, the 2020 regular season starts as scheduled.

October 13 - The Titans defeat the Buffalo Bills 42-16 at Nissan Stadium in the NFL's second Tuesday game since 1946. Positive COVID-19 test results force the Titans to close their headquarters on Tuesday, Sept. 29, and reschedule their game with the Pittsburgh Steelers. The facility does not reopen until Saturday, Oct. 10. Following just three days of in-person activities, the Titans take the field against the previously unbeaten Bills and win convincingly. At the time of the Bills game, the Titans had eight players on their reserve/COVID-19 lists, including five from their active/inactive roster. At the outbreak's peak, there were a total of 14 players on the reserve/COVID-19 lists.

**December 18 -** The Titans and the City of Nashville announce that they are engaged in formal discussions regarding the future of Nissan Stadium. The discussions aim to secure the Titans' future in Nashville and facilitate the creation of a new Nashville neighborhood surrounding the facility.

#### 2021

January 3 - The Titans clinch the AFC South division crown with a 41-38 victory over the Houston Texans after practice squad call-up kicker Sam Sloman bounces a 37-yard field goal attempt off the right upright and through as time expires in regulation. It gives the Titans their first AFC South championship since 2008. In the victory, Derrick Henry captures his second consecutive NFL rushing title after posting a franchise-record 250 rushing yards. He accumulates 2,027 rushing yards on the 2020 season, making him just the eighth player in NFL history to reach the 2,000-yard rushing mark.

**February 6** – Running back Derrick Henry is named Associated Press NFL Offensive Player of the Year.

**June 6** – The Titans acquire wide receiver Julio Jones in a trade with the Atlanta Falcons. The Titans send a 2022 second-round pick and a conditional 2023 fourth-round selection to Atlanta in exchange for Jones and a 2023 sixth-round pick.

**September 26 -** The Titans induct former Oilers coach O.A. "Bum" Phillips into the franchise's Ring of Honor. Phillips was the personification of the 'Luv Ya Blue Era' as the head coach of the Oilers for six seasons (1975-80). Upon leaving the organization, he owned a .608 winning percentage (59-38), the best at that time by any Oilers head coach with at least two full seasons.

**November 21 -** The Titans induct former head coach Jeff Fisher and former general manager Floyd Reese into the franchise's Ring of Honor. Fisher is the winningest coach in franchise history, amassing 147 wins from 1994-2010 and the team's only Super Bowl appearance following the 1999 season. Reese had a 21-year run (1986-2006) with the Oilers/Titans as a coach and executive and is the winningest general manager in franchise history.

2022

**January 2 -** The Titans defeat the Miami Dolphins 34-3 at Nissan Stadium, clinching their second consecutive AFC South division title. It marks the organization's first back-to-back division titles since the Oilers won the AFL Eastern division each season from 1960 to 1962.

**January 9 -** The Titans finish the 2021 regular season with a 28-25 victory at Houston and in the process earned the No. 1 seed in the AFC playoffs for the first time since 2008. The Titans set an NFL record for a non-strike year by using 91 total players in 2021.

**February 10** - Mike Vrabel is named the Associated Press NFL Coach of the Year, becoming the franchise's first head coach to accomplish the feat. He also earned NFL Coach of the Year honors from the Pro Football Writers of America, Sporting News, 101 Awards and the NFL on FOX Awards.

**April 28** - During the first round of the 2022 NFL Draft, the Titans trade wide receiver A.J. Brown to the Philadelphia Eagles in exchange for a first-round pick (18th overall) and a third-round pick (101st overall).

**October 18** - Former Titans tight end Delanie Walker announces his retirement at Nissan Stadium. He finishes his career as a three-time Pro Bowl selection (2015-17), four-time captain and two-time Walter Payton NFL Man of the Year nominee (2013, 2015).

**October 20** - At Tennessee State University, the Titans announce a new community benefits platform with 16 local and regional organizations. The ONE Community platform includes multi-faceted programs to reach many



of Nashville's most underserved communities with a focus on three areas: Opportunity, Neighborhoods and Education.

**October 30** - At Houston, running back Derrick Henry rushes for 219 yards and two touchdowns, giving him 75 total career touchdowns to break Eddie George's franchise record (74).

**December 6** - The Titans part ways with general manager Jon Robinson. Vice president of player personnel Ryan Cowden will lead the player personnel department for the remainder of the 2022 season.

#### 2023

**January 18** - Former San Francisco 49ers director of player personnel Ran Carthon is hired as the 14th general manager in franchise history.

**January 31** - The Titans announce that a monofilament, synthetic turf playing surface will be installed at Nissan Stadium, citing a review of both injury data and the growth patterns of natural grass in the region leading to the decision.

**February 24** - The Titans and Nashville Mayor John Cooper submit an agreement for approval by the Nashville Metro Council to build a new, enclosed stadium on Nashville's East Bank.

April 11 - The Titans announce a multi-year contract extension with defensive tackle Jeffery Simmons.

April 26 - The Titans receive final approval from the Metropolitan Nashville Council with a 26-12 vote to move forward with plans to build a new, enclosed stadium set on Nashville's East Bank. The stadium agreement includes a new 30-year lease and non-relocation pact between the Titans and the Nashville Sports Authority. The terms remove the previous obligation of Nashville's General Fund to maintain and upgrade the stadium and return 66 acres of land to the City of Nashville previously





restricted by parking lots through 2039. The team will contribute nearly \$48 million over the life of the lease to the Nashville Needs Impact Fund, a fund directed by the Metro Council to support city needs such as public education, public transit, affordable housing, and several other areas. The new stadium, estimated at 1.75 million square feet with a seating capacity of approximately 60,000, is anticipated to bring in year-round major events; will host Tennessee State University home football games, extending the long-standing partnership between TSU and the Titans; and include a 12,000 square foot community space to host classes for local schools, job trainings, and other community events. The Titans are responsible for \$840 million of stadium funding and any cost overruns. The State of Tennessee will contribute \$500 million, and the remaining \$760 million of the \$2.1 billion budget will come from revenue bonds issued by the Metro Sports Authority to be repaid through a one-percent increase in Davidson County's hotel occupancy tax, in-stadium sales tax, 50 percent of sales tax from future development of the stadium's campus, rent paid by the team. and a pre-existing ticket tax of three dollars per ticket sold that will carry over to the new building. The stadium budget includes stadium-related infrastructure required to open the building.

**June 1 -** Titans all-time leading punter Brett Kern announces his NFL retirement at Ascension Saint Thomas Sports Park. At the time of his retirement, he ranks as the franchise's all-time career leader in punts (923), gross punting average (45.9 yards), net punting average (40.8) and punts placed inside the 20 (373), and his 197 career games played with the team ranks third in club history behind Bruce Matthews (296) and Elvin Bethea (210).

**December 17 -** The Titans induct Billy "White Shoes" Johnson into the franchise's Ring of Honor.

#### 2024

**January 7** – Derrick Henry rushes for 153 yards and a touchdown on 19 carries in a season-ending victory over the Jaguars. It was his final performance with the Titans before signing with the Baltimore Ravens as an unrestricted free agent on March 13, 2024.

January 9 - The Titans relieve head coach Mike Vrabel of his duties.

**January 24** – Cincinnati Bengals offensive coordinator Brian Callahan is hired as the 20th head coach in Titans/Oilers history.





# HOME/AWAY WIN-LOSS RECORDS

REGU Year	LAR SE	ASON L	HOME I	RECORD Pct.	ı	,					RECORD
1960	6	1	0	.857		_	<b>'ear</b> 960		L	<b>T</b>	Pct. .571
1960	6	1	0	.857			961	4	2	1	.643
1961	6	1	0	.857			962	5	2	0	.714
1963	4	3	0	.571			963	2	5	0	.286
1964	3	4	0	.429			964	1	6	0	.143
1965	3	4	0	.429			965	1	6	0	.143
1966	3	4	0	.429			966	0	7	0	.000
1967	5	2	0	.714			967	4	2	1	.643
1968	3	4	0	.429			968	4	3	0	.571
1969	4	2	1	.643			969	2	4	1	.357
1970	1	6	0	.143		1	970	2	4	1	.357
1971	3	3	1	.500		1	971	1	6	0	.143
1972	1	6	0	.143		1	972	0	7	0	.000
1973	0	7	0	.000		1	973	1	6	0	.143
1974	3	4	0	.429		1	974	4	3	0	.571
1975	5	2	0	.714		1	975	5	2	0	.714
1976	3	4	0	.429		1	976	2	5	0	.286
1977	5	2	0	.714		1	977	3	4	0	.429
1978	5	3	0	.625		1	978	5	3	0	.625
1979	6	2	0	.750		_	979	5	3	0	.625
1980	6	2	0	.750			980	5	3	0	.625
1981	5	3	0	.625			981	2	6	0	.250
1982	1	4	0	.200			982	0	4	0	.000
1983	2	6	0	.250			983	0	8	0	.000
1984	2	6	0	.250			984	1	7	0	.125
1985	4	4	0	.500			985	1	7	0	.125
1986	4	4	0	.500			986	1	7	0	.125
1987 1988	5 7	2	0	.714			987	4	4	0	.500
1988	6	2	0	.875 .750			988 989	3	5 5	0	.375
1909	6	2	0	.750		_	990	3	5	0	.375
1990	7	1	0	.875			991	4	4	0	.500
1992	5	3	0	.625			992	5	3	0	.625
1993	7	1	0	.875			993	5	3	0	.625
1994	2	6	0	.250			994	0	8	0	.000
1995	3	5	0	.375			995	4	4	0	.500
1996	2	6	0	.250			996	6	2	0	.750
1997	6	2	0	.750			997	2	6	0	.250
1998	3	5	0	.375		1	998	5	3	0	.625
1999	8	0	0	1.000		1	999	5	3	0	.625
2000	7	1	0	.875		2	2000	6	2	0	.750
2001	3	5	0	.375		2	2001	4	4	0	.500
2002	6	2	0	.750		2	2002	5	3	0	.625
2003	7	1	0	.875		2	2003	5	3	0	.635
2004	2	6	0	.250			2004	3	5	0	.375
2005	3	5	0	.375			2005	1	7	0	.125
2006	4	4	0	.500			2006	4	4	0	.500
2007	5	3	0	.625			2007	5	3	0	.625
2008	7	1	0	.875			8008	6	2	0	.750
2009	5	3	0	.625		_	2009	3	5	0	.375
2010	3	5	0	.375			2010	3	5	0	.375
2011	5	3	0	.625			2011	4	4	0	.500
2012	4	4	0	.500			012	2	6	0	.250
2013	3 1	5 7	0	.375			2013	4	4	0	.500
2014			0	.125			2014	1	7	0	.125
2015	1 5	7	0	.125			015	2 4	6 4	0	.250
2016 2017	5 6	3 2	0	.625 .750			.016 .017	3	5	0	.500 .375
2017	6	2	0	.750 .750			2017	3	5 5	0	.375
2019	4	4	0	.500			2019	5 5	3	0	.625
2020	5	3	0	.625		_	2020	6	2	0	.750
2020	7	2	0	.778			2021	5	3	0	.625
2022	3	5	0	.375			022	4	5	0	.444
2023	5	4	0	.556			2023	1	7	0	.125
2024	1	4	0	.200			024	1	4	0	.200
Totals:	274	221	2	.553			otals:	204	288	4	.415
					!						

ALL-TIME FRANCHISE TOTALS (REGULAR SEASON ONLY)

	W	L	Т	Pct.	
Totals:	478	509	6	.484	





# MONTH-BY-MONTH WIN-LOSS RECORDS

YEAR	AUG.	SEPT.	ост.	NOV.	DEC.	JAN.	TOTAL
1960	0-0	2-1	3-1	3-1	2-1	0-0	10-4
1961	0-0	1-1	2-2-1	4-0	3-0	0-0	10-3-1
1962	0-0	2-1	2-2	4-0	3-0	0-0	11-3
1963	0-0	2-2	3-1	1-2	0-3	0-0	6-8
1964	0-0	2-1	0-4	0-5	2-0	0-0	4-10
1965	0-0	2-1	2-2	0-4	0-3	0-0	4-10
1966	0-0	2-2	1-3	0-3	0-3	0-0	3-11
1967	0-0	1-2	3-0-1	2-1	3-1	0-0	9-4-1
1968	0-0	1-3	2-2	2-2	2-0	0-0	7-7
1969	0-0	2-1	2-2	1-2-2	1-1	0-0	6-6-2
1970	0-0	1-1	1-2-1	1-4	0-3	0-0	3-10-1
1971	0-0	0-2	1-3-1	0-4	3-0	0-0	4-9-1
1972	0-0	0-2	1-4	0-4	0-3	0-0	1-13
1973	0-0	0-3	0-4	1-3	0-3	0-0	1-13
1974	0-0	1-2	1-3	3-1	2-1	0-0	7-7
1975	0-0	2-0	3-1	2-3	3-0	0-0	10-4
1976	0-0	2-1	2-2	1-4	0-2	0-0	5-9
1977	0-0	2-0	1-4	3-1	2-1	0-0	8-6
1978	0-0	2-2	3-2	4-0	1-2	0-0	10-6
1979	0-0	4-1	2-2	4-0	1-2	0-0	11-5
1980	0-0	3-1	2-2	3-2	3-0	0-0	11-5
1981	0-0	2-2	2-2	1-4	2-1	0-0	7-9
1982	0-0	1-1	0-0	0-2	0-4	0-1	1-8
1983	0-0	0-4	0-5	1-3	1-2	0-0	2-14
1984	0-0	0-5	0-4	2-2	1-2	0-0	3-13
1985	0-0	1-3	2-2	2-2	0-4	0-0	5-11
1986	0-0	1-3	0-4	2-3	2-1	0-0	5-11
1987	0-0	1-1	3-1	2-3	3-1	0-0	9-6
1988	0-0	3-1	3-2	3-1	1-2	0-0	10-6
1989	0-0	1-2	3-2	3-1	2-2	0-0	9-7
1990	0-0	2-2	2-2	2-1	3-2	0-0	9-7
1991	0-0	3-1	4-0	2-2	2-2	0-0	11-5
1992	0-0	3-1	2-1	2-3	3-1	0-0	10-6
1993	0-0	1-3	2-1	4-0	4-0	1-0	12-4
1994	0-0	1-3	0-4	0-4	1-3	0-0	2-14
1995	0-0	2-2	1-3	2-2	2-2	0-0	7-9
1996	0-0	2-2	3-1	1-3	2-2	0-0	8-8
1997	1-0	0-3	3-1	3-2	1-2	0-0	8-8
1998	0-0	1-3	2-1	3-2	2-2	0-0	8-8
1999	0-0	3-0	3-1	3-1	3-1	1-0	13-3
2000	0-0	2-1	5-0	2-2	4-0	0-0	13-3
2001	0-0	0-2	2-2	2-2	3-2	0-1	7-9
2002	0-0	1-3	2-1	3-1	5-0	0-0	11-5
2003	0-0	3-1	3-1	3-0	3-2	0-0	12-4
2004	0-0	1-2	2-3	1-2	0-4	1-0	5-11
2005	0-0	1-2	1-4	1-2	1-3	0-1	4-12
2006	0-0	0-3	2-2	2-2	4-1	0-0	8-8
2007	0-0	2-1	3-1	1-3	4-1	0-0	10-6
2008	0-0	4-0	3-0	4-1	2-2	0-0	13-3
2009	0-0	0-3	0-3	5-0	2-2	1-0	8-8
2010	0-0	2-1	3-2	0-3	1-3	0-1	6-10
2011	0-0	2-1	2-2	2-2	2-2	1-0	9-7
2012	0-0	1-3	2-2	1-2	2-3	0-0	6-10
2013	0-0	3-1	0-3	2-2	2-3	0-0	7-9
2013	0-0	1-3	1-3	0-4	0-4	0-0	2-14
2015	0-0	1-2	0-3	1-4	1-3	0-1	3-13
2016	0-0	1-2	3-2	2-2	2-1	1-0	9-7
2017	0-0	2-1	2-2	3-1	2-3	0-0	9-7
2018	0-0	3-1	0-3	2-2	4-1	0-0	9-7
2019	0-0	2-2	2-2	2-1	3-2	0-0	9-7
2020	0-0	3-0	2-1	3-2	2-2	1-0	11-5
2021	0-0	2-1	4-1	2-2	2-1	2-0	12-5
2022	0-0	1-2	4-0	2-2	0-5	0-1	7-10
2023	0-0	1-2	2-2	1-3	1-4	1-0	6-11
2024	0-0	1-3	0-3	1-2	0-0	0-0	2-8
TOTALS	1-0	102-115	122-133-4	125-136-2	118-119	10-6	478-509-6





# SITUATIONAL REGULAR SEASON WIN-LOSS RECORD

#### **VS. AFL TEAMS**

Total: 70-66-4 Home: 44-26-1 Away: 26-40-3

#### **VS. AFC TEAMS (1970-PRESENT)**

Total: 302-338-1 Home: 177-143-0 Away: 125-195-1

#### **VS. AFC SOUTH TEAMS**

Total: 64-69-0 Home: 35-32-0 Away 29-37-0

#### **VS. AFC NORTH TEAMS (2002-PRESENT)**

Total: 20-26-0 Home: 11-12-0 Away: 9-14-0

#### VS. AFC CENTRAL TEAMS (1970-2001)

Total: 100-110-0 Home: 55-51-0 Away: 45-59-0

#### **VS. AFC EAST TEAMS**

Total: 59-64-0 Home: 35-22-0 Away: 24-42-0

#### **VS. AFC WEST TEAMS**

Total: 59-69-1 Home: 41-26-0 Away: 18-43-1

#### **VS. NFC TEAMS (1970-PRESENT)**

Total: 106-105-1 Home: 54-52-1 Away: 52-53-0

# **VS. NFC SOUTH TEAMS**

Total: 16-9-0 Home: 9-4-0 Away: 7-5-0

#### **VS. NFC NORTH TEAMS (2002-PRESENT)**

Total: 14-11-0 Home: 7-5-0 Away: 7-6-0

#### VS. NFC CENTRAL TEAMS (1970-2001)

Total: 21-18-0 Home: 12-8-0 Away: 9-10-0

# **VS. NFC EAST TEAMS**

Total: 29-34-0 Home: 13-18-0 Away: 16-16-0

#### **VS. NFC WEST TEAMS**

Total: 26-33-1 Home: 13-17-1 Away: 13-16-0

#### MONDAY NIGHT FOOTBALL

Total: 27-19-0 Home: 15-9-0 Away: 12-10-0

#### **WEEK AFTER MNF**

Total: 22-23-0 Home: 16-9-0 Away: 6-14-0

#### SUNDAY NIGHT FOOTBALL

Total: 12-12-0 (ESPN 8-6; TNT 2-2; NBC 2-4)

Home: 8-5-0 Away: 4-7-0

#### TUESDAY FOOTBALL

Total: 1-0-0 (CBS 1-0) Home: 1-0-0 Away: 0-0-0

#### THURSDAY NIGHT FOOTBALL

Total: 8-12-0 (ABC 2-0; ESPN 1-1; TNT 0-1; NBC 0-2\*, NFLN 4-7\*\*, FOX 1-1\*, Amazon Prime 2-3\*)

Home: 7-5-0 Away: 1-7-0

\*11/16/17 at Pittsburgh was broadcasted on both NBC and NFLN.

^12/6/18 vs. Jacksonville and 11/12/20 vs. Indianapolis were broadcasted on NFLN, FOX and Amazon Prime.

FRIDAY FOOTBALL

Total: 0-1-0 (NFLN 0-1) Home: 0-1-0

Away: 0-0-0

#### SATURDAY FOOTBALL

Total: 2-3-0 (ABC 1-0, ESPN 0-3, FOX/NFLN

Home: 1-2-0 Away 1-1-0

#### **OVERTIME**

Total: 23-25-0 Home: 15-13-0 Away 8-12-0

#### **SEASON OPENERS**

Total: 31-33-0 Home: 15-14-0 Away: 16-19-0

#### **LONDON GAMES SERIES**

Total: 0-2-0 Home: 0-1-0 Away: 0-1-0

#### **DOMES**

Total: 144-145-2

Astrodome (Houston): 113-103-2 AT&T Stadium (Dallas): 2-0 Edward Jones Dome (St. Louis): 0-1 Ford Field (Detroit): 2-1 Georgia Dome (Atlanta): 2-1 Kingdome (Seattle): 1-6

Lucas Oil Stadium (closed) (Indianapolis): 2-9 Mercedes-Benz Stadium (closed) (Atlanta): 1-0

Metrodome (Minneapolis): 1-6 NRG Stadium (closed) (Houston): 8-7 RCA Dome (Indianapolis): 4-7 Silverdome (Detroit): 2-1 Superdome (New Orleans): 6-3 U.S. Bank Stadium (Minnesota): 1-0

# **HOTTEST/COLDEST GAMES**

# SIX HOTTEST GAMES

DATE	OPPONENT	SCORE	WEATHER
9/11/83	at L.A. Raiders	6-20 (L)	96°, clear
9/9/90	at Atlanta	27-47 (L)	94°, partly cloudy
10/7/62	BUFFALO	17-14 (W)	93°, showers
9/14/65	N.Y. JETS	27-21 (W)	93°, sunny
9/15/19	INDIANAPOLIS	17-19 (L)	93°, sunny
10/6/63	at Kansas City	7-28 (L)	92°, sunny

#### **15 COLDEST GAMES**

DATE	OPPONENT	SCORE	WEATHER
12/18/16	at Kansas City	19-17 (W)	1°, clear (-9° wind chill)
*1/10/04	at New England	14-17 (L)	4°, clear (-10° wind chill)
12/11/77	at Cleveland	19-15 (W)	7°, clear (-7° wind chill)
12/17/89	at Cincinnati	7-61 (L)	9°, overcast (0° wind chill)
*1/19/20	at Kansas City	24-35 (L)	17°, sunny (5° wind chill)
12/8/13	at Denver	28-51 (L)	18°, clear (11° wind chill)
12/26/10	at Kansas City	14-34 (L)	19°, cloudy (10° wind chill)
12/24/22	vs. Houston	14-19 (L)	20°, clear and cold (6° wind chill)
12/17/00	at Cleveland	24-0 (W)	20°, snow (-10° wind chill)
12/14/80	at Green Bay	22-3 (W)	20°, clear (9° wind chill)
*1/6/80	at Pittsburgh	13-27 (L)	22°, part. cloudy (12° wind chill)
12/15/85	at Cleveland	21-28 (L)	22°, overcast (-7° wind chill)
12/18/88	at Cleveland	23-28 (L)	22°, overcast (0° wind chill)
12/16/07	at Kansas City	26-17 (W)	22°, clear (14° wind chill)
12/31/17	vs. Jacksonville	15-10 (W)	23°, clear, (16° wind chill)

<sup>\*</sup> Playoff game





# **PRIMETIME RESULTS**

# FRANCHISE RECORD IN PRIMETIME GAMES

Day	Overall	Pct.	Home	Road	
Monday Night	27-19	.587	15-9	12-10	
Tuesday Night	1-0	1.000	1-0	0-0	
Thursday Night	8-12	.400	7-5	1-7	
Friday Night	0-1	.000	0-1	0-0	
Saturday Night	1-3	.250	0-2	1-1	
Sunday Night	12-12	.500	8-5	4-7	
Totals	49-47	510	31-22	18-25	

#### **PRIMETIME GAMES BY DATE**

PRIMETIME GAMES BY DATE											
Year	Date	Opponent	Score	W/L							
1970	Mon., Dec. 7	CLEVELAND (ABC)	10-21	L							
1972	Mon., Oct. 9	OAKLAND (ABC)	0-34	L							
1975	Mon., Nov. 24	PITTSBURGH (ABC)	9-32	L							
1976	Mon., Nov. 1	at Baltimore (ABC)	14-38	L							
1978	Mon., Oct. 23	at Pittsburgh (ABC)	24-17	W							
1978	Mon., Nov. 20	MIAMI (ABC)	35-30	W							
1979	Mon., Nov. 5	at Miami (ABC)	9-6	W							
1979	Mon., Dec. 10	PITTSBURGH (ABC)	20-17	W							
1980	Mon., Sept. 15	at Cleveland (ABC)	16-7	W							
1980	Mon., Nov. 10	NEW ENGLAND (ABC)		W							
			38-34	W							
1980	Thurs., Dec. 4 Mon., Oct. 26	PITTSBURGH (ABC)	6-0								
1981	,	at Pittsburgh (ABC)	13-26	L							
1981	Thur., Dec. 3	CLEVELAND (ABC)	17-13	W							
1982	Mon., Dec. 13	DALLAS (ABC)	7-37	L							
1988	Sun., Oct. 30	WASHINGTON (ESPN)	41-17	W							
1988	Mon., Nov. 7	CLEVELAND (ABC)	24-17	W							
1988	Sun., Dec. 4	PITTSBURGH (ESPN)	34-37	L							
1989	Mon., Nov. 13	CINCINNATI (ABC)	26-24	W							
1989	Sat., Dec. 23	CLEVELAND (ESPN)	20-24	L							
1990	Sun., Sept. 16	at Pittsburgh (TNT)	9-20	L							
1990	Mon., Nov. 26	BUFFALO (ABC)	27-24	W							
1990	Sun., Dec. 30	PITTSBURGH (ESPN)	34-14	W							
1991	Sun., Sept. 8	at Cincinnati (TNT)	30-7	W							
1991	Mon., Sept. 16	KANSAS CITY (ABC)	17-7	W							
1991	Sun., Nov. 17	CLEVELAND (ESPN)	28-24	W							
1991	Mon., Dec. 2	PHILADELPHÌA (ABĆ)	6-13	L							
1992	Mon., Dec. 7	CHICAGO (ABC)	24-7	W							
1992	Sun., Dec. 13	GREEN BAY (ESPN)	14-16	L							
1992	Sun., Dec. 27	BUFFALO (ESPN)	27-3	W							
1993	Sun., Sept. 5	at New Orleans (TNT)	21-33	Ľ							
1993	Mon., Oct. 11	at Buffalo (ABC)	7-35	Ĺ							
1993	Sun., Nov. 28	PITTSBURGH (ESPN)	23-3	w							
1994	Sun., Jan. 2	N.Y. JETS (ESPN)	24-0	W							
1994	Mon., Oct. 3	at Pittsburgh (ABC)	14-30	L							
1994	Thurs., Oct. 13	CLEVELAND (TNT)	8-11	Ĺ							
1994	Mon., Oct. 24	at Philadelphia (ABC)	6-21	Ĺ							
1994	Mon., Nov. 21	N.Y. GIANTS (ABC)	10-13	Ĺ							
1995	Sun., Nov. 19	at Kansas City (ESPN)	13-20	Ĺ							
1996	Sun., Oct. 6		30-27	M,							
		at Cincinnati (TNT)	14-41								
1997	Thurs., Dec. 4	at Cincinnati (ESPN)		L							
1998	Sun., Nov. 8	at Tampa Bay (ESPN)	31-22	W							
1999	Sun., Nov. 7	at Miami (ESPN)	0-17	L							
1999	Thurs., Dec. 9	OAKLAND (ESPN)	21-14	W							
2000	Sun., Sept. 3	at Buffalo (ESPN)	13-16	L							
2000	Mon., Oct. 16	JACKSONVILLE (ABC)	27-13	W							
2000	Mon., Oct. 30	at Washington (ABC)	27-21	W							
2000	Mon, Dec. 25	DALLAS (ABC)	31-0	W							
2001	Sun, Sept. 9	MIAMI (ESPN)	23-31	L							
2001	Mon., Oct. 29	at Pittsburgh (ABC)	7-34	L							
2001	Mon., Nov. 12	BALTIMORE (ABC)	10-16	L							
2001	Sat., Dec. 22	at Oakland (ABC)	13-10	W							
2002	Mon., Dec. 16	NEW ENGLAND (ABC)	24-7	W							
2003	Sun., Sept. 7	OAKLAND (ESPN)	25-20	W							
2003	Mon., Dec. 1	at New York Jets (ABC)	17-24	L							
2004	Mon., Oct. 11	at Green Bay (ABC)	48-27	W							
2004	Mon., Dec. 13	KANSAS CITY (ABC)	38-49	L							
2004	Sat., Dec. 25	DENVER (ESPN)	16-37	L							
2007	Mon., Sept. 24	at New Orleans (ESPN)	31-14	W							
2007	Mon., Nov. 19	at Denver (ESPN)	20-34	Ľ							
2007	Sun., Dec. 30	at Indianapolis (NBC)	16-10	w							
2008	Mon., Oct. 27	INDIANAPOLIS (ESPN)	31-21	W							
2009	Thurs., Sept. 10	at Pittsburgh (NBC)	10-13	Ľ,							
2009	Sun., Oct. 11	INDIANAPOLIS (NBC)	9-31	L							
2000	Jun., Jul. 11		5 51	_							

ì	2000	Man Nov 22	at Hauston (ECDNI)	20.47	۱۸/
	2009	Mon., Nov. 23	at Houston (ESPN)	20-17	W
	2009	Fri., Dec. 25	SAN DIEGO (NFLN)	17-42	L
	2010	Mon., Oct. 18	at Jacksonville (ESPN)	30-3	W
			` ,		
	2010	Thurs., Dec. 9	INDIANAPOLIS (NFLN)	28-30	L
	2012	Thurs., Oct. 11	PITTSBURGH (NFLN)	26-23	W
	2012	Mon., Dec. 17	N.Y. JETS (ESPN)	14-10	W
	2013	Thurs., Nov. 14	INDIANAPOLIS (NFLN)	27-30	L
			` ,		
	2014	Mon., Nov. 17	PITTSBURGH (ESPN)	24-27	L
	2014	Thurs., Dec. 18	at Jacksonville (NFLN)	13-21	L
	2015	Thurs., Nov. 19	at Jacksonville (NFLN)	13-19	L
			, ,		
	2016	Thurs., Oct. 27	JACKSONVILLE (NFLN)	36-22	W
	2017	Mon., Oct. 16	INDIANAPOLIS (ESPN)	36-22	W
	2017	Thurs., Nov. 16	at Pittsburgh (NBC/NFLN)	17-40	L
		Mon., Nov. 5	at Dallas (ESPN)	28-14	W
	2018	,	,		
	2018	Mon., Nov. 26	at Houston (ESPN)	17-34	L
	2018	Thurs., Dec.6	JACKSONVILLE (FOX/NFLN)	30-9	W
	2018	Sun., Dec. 30	INDIANAPOLIS (NBC)	17-33	L
	2019	Thurs., Sept. 19	at Jacksonville (NFLN)	7-20	L
	2020	Mon., Sept. 14	at Denver (ESPN)	16-14	W
	2020	Tues., Oct. 13	BUFFALO (CBS)	42-16	W
	2020	Thurs., Nov. 12	INDIANAPOLIS (FOX/NFLN)	17-34	L
	2020	Sun., Dec. 27	at Green Bay (NBC)	14-40	L
	2021	Mon., Oct. 18	BUFFALO (ESPN)	34-31	W
	2021	Sun., Nov. 7	at L.A. Rams (NBC)	28-16	W
	2021	Thurs., Dec. 23	SAN FRANCISCO (NFLN)	20-17	W
			,		
	2022	Mon., Sept. 19	at Buffalo (ESPN)	7-41	L
	2022	Sun., Nov. 6	at Kansas City (NBC)	17-20	L*
	2022	Thurs., Nov. 17	at Green Bay (Prime Video)	27-17	W
	2022	Thurs., Dec. 29	DALLAS (Prime Video)	13-27	L
		Sat., Jan. 7	at Jacksonville (ESPN/ABC)		
	2022	,	,	16-20	L
	2023	Thurs., Nov. 2	at Pittsburgh (Prime Video)	16-20	L
	2023	Mon., Dec. 11	at Miami (ESPN)	28-27	W
	2024	Mon., Sept. 30	at Miami (ESPN)	31-12	W
		D.	Y DAY OF WEEK		
	Tuesday		I DAI OI WEEK		
	Tuesday 2020	Night Games (1-0) Oct. 13	BUFFALO (CBS)	42-16	W
	2020	Night Games (1-0) Oct. 13	BUFFALO (CBS)	42-16	W
	2020 Thursday	Night Games (1-0) Oct. 13 Night Games (8-1	BUFFALO (CBS)		
	2020 <b>Thursday</b> 1980	Night Games (1-0) Oct. 13 Night Games (8-1) Dec. 4	BUFFALO (CBS)  2) PITTSBURGH (ABC)	6-0	W
	2020 <b>Thursday</b> 1980 1981	Night Games (1-0) Oct. 13 Night Games (8-1) Dec. 4 Dec. 3	BUFFALO (CBS)  2) PITTSBURGH (ABC) CLEVELAND (ABC)	6-0 17-13	W
	2020 <b>Thursday</b> 1980	Night Games (1-0) Oct. 13 Night Games (8-1) Dec. 4	BUFFALO (CBS)  2) PITTSBURGH (ABC)	6-0	W
	2020 <b>Thursday</b> 1980 1981	Night Games (1-0) Oct. 13 Night Games (8-1) Dec. 4 Dec. 3	BUFFALO (CBS)  2) PITTSBURGH (ABC) CLEVELAND (ABC)	6-0 17-13	W
	2020 <b>Thursday</b> 1980 1981 1994 1997	Night Games (1-0) Oct. 13 Night Games (8-1) Dec. 4 Dec. 3 Oct. 13 Dec. 4	BUFFALO (CBS)  2) PITTSBURGH (ABC) CLEVELAND (ABC) CLEVELAND (TNT) at Cincinnati (ESPN)	6-0 17-13 8-11 14-41	W W L
	2020 <b>Thursday</b> 1980 1981 1994 1997 1999	Night Games (1-0) Oct. 13 Night Games (8-1) Dec. 4 Dec. 3 Oct. 13 Dec. 4 Dec. 9	BUFFALO (CBS)  2) PITTSBURGH (ABC) CLEVELAND (ABC) CLEVELAND (TNT) at Cincinnati (ESPN) OAKLAND (ESPN)	6-0 17-13 8-11 14-41 21-14	W W L L
	Thursday 1980 1981 1994 1997 1999 2009	Night Games (1-0) Oct. 13 Night Games (8-1) Dec. 4 Dec. 3 Oct. 13 Dec. 4 Dec. 9 Sept. 10	BUFFALO (CBS)  2) PITTSBURGH (ABC) CLEVELAND (ABC) CLEVELAND (TNT) at Cincinnati (ESPN) OAKLAND (ESPN) at Pittsburgh (NBC)	6-0 17-13 8-11 14-41 21-14 10-13	W W L L W
	Thursday 1980 1981 1994 1997 1999 2009 2010	Night Games (1-0) Oct. 13  Night Games (8-1) Dec. 4 Dec. 3 Oct. 13 Dec. 4 Dec. 9 Sept. 10 Dec. 9	BUFFALO (CBS)  2) PITTSBURGH (ABC) CLEVELAND (ABC) CLEVELAND (TNT) at Cincinnati (ESPN) OAKLAND (ESPN) at Pittsburgh (NBC) INDIANAPOLIS (NFLN)	6-0 17-13 8-11 14-41 21-14 10-13 28-30	W W L L W L*
	Thursday 1980 1981 1994 1997 1999 2009	Night Games (1-0) Oct. 13 Night Games (8-1) Dec. 4 Dec. 3 Oct. 13 Dec. 4 Dec. 9 Sept. 10	BUFFALO (CBS)  2) PITTSBURGH (ABC) CLEVELAND (ABC) CLEVELAND (TNT) at Cincinnati (ESPN) OAKLAND (ESPN) at Pittsburgh (NBC)	6-0 17-13 8-11 14-41 21-14 10-13	W W L L W
	Thursday 1980 1981 1994 1997 1999 2009 2010	Night Games (1-0) Oct. 13  Night Games (8-1) Dec. 4 Dec. 3 Oct. 13 Dec. 4 Dec. 9 Sept. 10 Dec. 9	BUFFALO (CBS)  2) PITTSBURGH (ABC) CLEVELAND (ABC) CLEVELAND (TNT) at Cincinnati (ESPN) OAKLAND (ESPN) at Pittsburgh (NBC) INDIANAPOLIS (NFLN) PITTSBURGH (NFLN)	6-0 17-13 8-11 14-41 21-14 10-13 28-30	W W L L W L*
	Thursday 1980 1981 1994 1997 1999 2009 2010 2012 2013	Night Games (1-0) Oct. 13  Night Games (8-1) Dec. 4 Dec. 3 Oct. 13 Dec. 4 Dec. 9 Sept. 10 Dec. 9 Oct. 11 Nov. 14	BUFFALO (CBS)  2) PITTSBURGH (ABC) CLEVELAND (ABC) CLEVELAND (TNT) at Cincinnati (ESPN) OAKLAND (ESPN) at Pittsburgh (NBC) INDIANAPOLIS (NFLN) PITTSBURGH (NFLN) INDIANAPOLIS (NFLN)	6-0 17-13 8-11 14-41 21-14 10-13 28-30 26-23 27-30	W W L W L* L
	Thursday 1980 1981 1994 1997 1999 2009 2010 2012 2013 2014	Night Games (1-0) Oct. 13  Night Games (8-1) Dec. 4 Dec. 3 Oct. 13 Dec. 4 Dec. 9 Sept. 10 Dec. 9 Oct. 11 Nov. 14 Dec. 18	BUFFALO (CBS)  2) PITTSBURGH (ABC) CLEVELAND (ABC) CLEVELAND (TNT) at Cincinnati (ESPN) OAKLAND (ESPN) at Pittsburgh (NBC) INDIANAPOLIS (NFLN) PITTSBURGH (NFLN) INDIANAPOLIS (NFLN) at Jacksonville (NFLN)	6-0 17-13 8-11 14-41 21-14 10-13 28-30 26-23 27-30 13-21	W W L W L* L
	Thursday 1980 1981 1994 1997 1999 2009 2010 2012 2013 2014 2015	Night Games (1-0) Oct. 13  Night Games (8-1) Dec. 4 Dec. 3 Oct. 13 Dec. 4 Dec. 9 Sept. 10 Dec. 9 Oct. 11 Nov. 14 Dec. 18 Nov. 19	BUFFALO (CBS)  2) PITTSBURGH (ABC) CLEVELAND (ABC) CLEVELAND (TNT) at Cincinnati (ESPN) OAKLAND (ESPN) at Pittsburgh (NBC) INDIANAPOLIS (NFLN) PITTSBURGH (NFLN) INDIANAPOLIS (NFLN) at Jacksonville (NFLN) at Jacksonville (NFLN)	6-0 17-13 8-11 14-41 21-14 10-13 28-30 26-23 27-30 13-21 13-19	W W L W L* L W L
	2020  Thursday 1980 1981 1994 1997 1999 2009 2010 2012 2013 2014 2015 2016	Night Games (1-0) Oct. 13  Night Games (8-1) Dec. 4 Dec. 3 Oct. 13 Dec. 4 Dec. 9 Sept. 10 Dec. 9 Oct. 11 Nov. 14 Dec. 18 Nov. 19 Oct. 27	BUFFALO (CBS)  2) PITTSBURGH (ABC) CLEVELAND (ABC) CLEVELAND (TNT) at Cincinnati (ESPN) OAKLAND (ESPN) at Pittsburgh (NBC) INDIANAPOLIS (NFLN) PITTSBURGH (NFLN) INDIANAPOLIS (NFLN) at Jacksonville (NFLN) at Jacksonville (NFLN)	6-0 17-13 8-11 14-41 21-14 10-13 28-30 26-23 27-30 13-21 13-19 36-22	W W L W L* L W L L W
	Thursday 1980 1981 1994 1997 1999 2009 2010 2012 2013 2014 2015	Night Games (1-0) Oct. 13  Night Games (8-1) Dec. 4 Dec. 3 Oct. 13 Dec. 4 Dec. 9 Sept. 10 Dec. 9 Oct. 11 Nov. 14 Dec. 18 Nov. 19	BUFFALO (CBS)  2) PITTSBURGH (ABC) CLEVELAND (ABC) CLEVELAND (TNT) at Cincinnati (ESPN) OAKLAND (ESPN) at Pittsburgh (NBC) INDIANAPOLIS (NFLN) PITTSBURGH (NFLN) INDIANAPOLIS (NFLN) at Jacksonville (NFLN) at Jacksonville (NFLN)	6-0 17-13 8-11 14-41 21-14 10-13 28-30 26-23 27-30 13-21 13-19	W W L W L* L W L
	2020  Thursday 1980 1981 1994 1997 1999 2009 2010 2012 2013 2014 2015 2016	Night Games (1-0) Oct. 13  Night Games (8-1) Dec. 4 Dec. 3 Oct. 13 Dec. 4 Dec. 9 Sept. 10 Dec. 9 Oct. 11 Nov. 14 Dec. 18 Nov. 19 Oct. 27	BUFFALO (CBS)  2) PITTSBURGH (ABC) CLEVELAND (ABC) CLEVELAND (TNT) at Cincinnati (ESPN) OAKLAND (ESPN) at Pittsburgh (NBC) INDIANAPOLIS (NFLN) PITTSBURGH (NFLN) INDIANAPOLIS (NFLN) at Jacksonville (NFLN) at Jacksonville (NFLN)	6-0 17-13 8-11 14-41 21-14 10-13 28-30 26-23 27-30 13-21 13-19 36-22	W W L W L* L W L L W
	Thursday 1980 1981 1994 1997 1999 2009 2010 2012 2013 2014 2015 2016 2017 2018	Night Games (1-0) Oct. 13  Night Games (8-1) Dec. 4 Dec. 3 Oct. 13 Dec. 4 Dec. 9 Sept. 10 Dec. 9 Oct. 11 Nov. 14 Dec. 18 Nov. 19 Oct. 27 Nov. 16 Dec. 6	BUFFALO (CBS)  2)  PITTSBURGH (ABC) CLEVELAND (ABC) CLEVELAND (TNT) at Cincinnati (ESPN) OAKLAND (ESPN) at Pittsburgh (NBC) INDIANAPOLIS (NFLN) PITTSBURGH (NFLN) INDIANAPOLIS (NFLN) at Jacksonville (NFLN) at Jacksonville (NFLN) JACKSONVILLE (NFLN) JACKSONVILLE (FOXNFLN)	6-0 17-13 8-11 14-41 21-14 10-13 28-30 26-23 27-30 13-21 13-19 36-22 17-40 30-9	W W L L W L W L W
	Thursday 1980 1981 1994 1997 1999 2009 2010 2012 2013 2014 2015 2016 2017 2018 2019	Night Games (1-0) Oct. 13  Night Games (8-1) Dec. 4 Dec. 3 Oct. 13 Dec. 4 Dec. 9 Sept. 10 Dec. 9 Oct. 11 Nov. 14 Dec. 18 Nov. 19 Oct. 27 Nov. 16 Dec. 6 Sept. 19	BUFFALO (CBS)  2)  PITTSBURGH (ABC) CLEVELAND (ABC) CLEVELAND (TNT) at Cincinnati (ESPN) OAKLAND (ESPN) at Pittsburgh (NBC) INDIANAPOLIS (NFLN) PITTSBURGH (NFLN) INDIANAPOLIS (NFLN) at Jacksonville (NFLN) at Jacksonville (NFLN) at Pittsburgh (NBC/NFLN) at Pittsburgh (NBC/NFLN) JACKSONVILLE (FOX/NFLN) at Jacksonville (FOX/NFLN) at Jacksonville (NFLN)	6-0 17-13 8-11 14-41 21-14 10-13 28-30 26-23 27-30 13-21 13-19 36-22 17-40 30-9 7-20	W W L L W L U W L W L
	Thursday 1980 1981 1994 1997 1999 2009 2010 2012 2013 2014 2015 2016 2017 2018 2019 2020	Night Games (1-0) Oct. 13  Night Games (8-1) Dec. 4 Dec. 3 Oct. 13 Dec. 4 Dec. 9 Sept. 10 Dec. 9 Oct. 11 Nov. 14 Dec. 18 Nov. 19 Oct. 27 Nov. 16 Dec. 6 Sept. 19 Nov. 12	BUFFALO (CBS)  2)  PITTSBURGH (ABC) CLEVELAND (ABC) CLEVELAND (TNT) at Cincinnati (ESPN) OAKLAND (ESPN) at Pittsburgh (NBC) INDIANAPOLIS (NFLN) PITTSBURGH (NFLN) INDIANAPOLIS (NFLN) at Jacksonville (NFLN) at Jacksonville (NFLN) at Jacksonville (NFLN) JACKSONVILLE (FOX/NFLN) JACKSONVILLE (FOX/NFLN) at Jacksonville (NFLN) INDIANAPOLIS (FOX/NFLN)	6-0 17-13 8-11 14-41 21-14 10-13 28-30 26-23 27-30 13-21 13-19 36-22 17-40 30-9 7-20 17-34	W W L L W L L W L L L L L L L L L L L L
	Thursday 1980 1981 1994 1999 2009 2010 2012 2013 2014 2015 2016 2017 2018 2019 2020 2021	Night Games (1-0) Oct. 13  Night Games (8-1) Dec. 4 Dec. 3 Oct. 13 Dec. 4 Dec. 9 Sept. 10 Dec. 9 Oct. 11 Nov. 14 Dec. 18 Nov. 19 Oct. 27 Nov. 16 Dec. 6 Sept. 19 Nov. 12 Dec. 23	BUFFALO (CBS)  2) PITTSBURGH (ABC) CLEVELAND (ABC) CLEVELAND (TNT) at Cincinnati (ESPN) OAKLAND (ESPN) at Pittsburgh (NBC) INDIANAPOLIS (NFLN) PITTSBURGH (NFLN) INDIANAPOLIS (NFLN) at Jacksonville (NFLN) at Jacksonville (NFLN) at Jacksonville (NFLN) JACKSONVILLE (FOX/NFLN) at Pittsburgh (NBC/NFLN) AT JACKSONVILLE (FOX/NFLN) AT JACKSONVILLE (FOX/NFLN) AT JACKSONVILLE (FOX/NFLN) AT JACKSONVILLE (FOX/NFLN) SAN FRANCISCO (NFLN)	6-0 17-13 8-11 14-41 21-14 10-13 28-30 26-23 27-30 13-21 13-19 36-22 17-40 30-9 7-20 17-34 20-17	W W L L W L L W L L W
	Thursday 1980 1981 1994 1997 1999 2009 2010 2012 2013 2014 2015 2016 2017 2018 2019 2020	Night Games (1-0) Oct. 13  Night Games (8-1) Dec. 4 Dec. 3 Oct. 13 Dec. 4 Dec. 9 Sept. 10 Dec. 9 Oct. 11 Nov. 14 Dec. 18 Nov. 19 Oct. 27 Nov. 16 Dec. 6 Sept. 19 Nov. 12	BUFFALO (CBS)  2)  PITTSBURGH (ABC) CLEVELAND (ABC) CLEVELAND (TNT) at Cincinnati (ESPN) OAKLAND (ESPN) at Pittsburgh (NBC) INDIANAPOLIS (NFLN) PITTSBURGH (NFLN) INDIANAPOLIS (NFLN) at Jacksonville (NFLN) at Jacksonville (NFLN) at Jacksonville (NFLN) JACKSONVILLE (FOX/NFLN) JACKSONVILLE (FOX/NFLN) at Jacksonville (NFLN) INDIANAPOLIS (FOX/NFLN)	6-0 17-13 8-11 14-41 21-14 10-13 28-30 26-23 27-30 13-21 13-19 36-22 17-40 30-9 7-20 17-34	W W L L W L L W L L L L L L L L L L L L
	Thursday 1980 1981 1994 1999 2009 2010 2012 2013 2014 2015 2016 2017 2018 2019 2020 2021	Night Games (1-0) Oct. 13  Night Games (8-1) Dec. 4 Dec. 3 Oct. 13 Dec. 4 Dec. 9 Sept. 10 Dec. 9 Oct. 11 Nov. 14 Dec. 18 Nov. 19 Oct. 27 Nov. 16 Dec. 6 Sept. 19 Nov. 12 Dec. 23	BUFFALO (CBS)  2) PITTSBURGH (ABC) CLEVELAND (ABC) CLEVELAND (TNT) at Cincinnati (ESPN) OAKLAND (ESPN) at Pittsburgh (NBC) INDIANAPOLIS (NFLN) PITTSBURGH (NFLN) INDIANAPOLIS (NFLN) at Jacksonville (NFLN) at Jacksonville (NFLN) at Jacksonville (NFLN) JACKSONVILLE (FOX/NFLN) at Pittsburgh (NBC/NFLN) AT JACKSONVILLE (FOX/NFLN) AT JACKSONVILLE (FOX/NFLN) AT JACKSONVILLE (FOX/NFLN) AT JACKSONVILLE (FOX/NFLN) SAN FRANCISCO (NFLN)	6-0 17-13 8-11 14-41 21-14 10-13 28-30 26-23 27-30 13-21 13-19 36-22 17-40 30-9 7-20 17-34 20-17	W W L L W L L W L L W
	2020  Thursday 1980 1981 1994 1997 1999 2009 2010 2012 2013 2014 2015 2016 2017 2018 2019 2020 2021 2022 2022	Night Games (1-0) Oct. 13  / Night Games (8-1) Dec. 4 Dec. 3 Oct. 13 Dec. 4 Dec. 9 Sept. 10 Dec. 9 Oct. 11 Nov. 14 Dec. 18 Nov. 19 Oct. 27 Nov. 16 Dec. 6 Sept. 19 Nov. 12 Dec. 23 Nov. 17 Dec. 29	BUFFALO (CBS)  2) PITTSBURGH (ABC) CLEVELAND (ABC) CLEVELAND (TNT) at Cincinnati (ESPN) OAKLAND (ESPN) at Pittsburgh (NBC) INDIANAPOLIS (NFLN) PITTSBURGH (NFLN) INDIANAPOLIS (NFLN) at Jacksonville (NFLN) at Jacksonville (NFLN) JACKSONVILLE (NFLN) at Pittsburgh (NBC/NFLN) JACKSONVILLE (FOX/NFLN) JACKSONVILLE (FOX/NFLN) AT Jacksonville (NFLN) INDIANAPOLIS (FOX/NFLN) AT GREEN BAY (Prime Video) DALLAS (Prime Video)	6-0 17-13 8-11 14-41 21-14 10-13 28-30 26-23 27-30 13-21 13-19 36-22 17-40 30-9 7-20 17-34 20-17 27-17	W W L L W L L W L L W W L L W W L L
	Thursday 1980 1981 1994 1997 1999 2009 2010 2012 2013 2014 2015 2016 2017 2018 2019 2020 2021 2022	Night Games (1-0) Oct. 13  Night Games (8-1) Dec. 4 Dec. 3 Oct. 13 Dec. 4 Dec. 9 Sept. 10 Dec. 9 Oct. 11 Nov. 14 Dec. 18 Nov. 19 Oct. 27 Nov. 16 Dec. 6 Sept. 19 Nov. 12 Dec. 23 Nov. 17	BUFFALO (CBS)  2)  PITTSBURGH (ABC) CLEVELAND (ABC) CLEVELAND (TNT) at Cincinnati (ESPN) OAKLAND (ESPN) at Pittsburgh (NBC) INDIANAPOLIS (NFLN) PITTSBURGH (NFLN) INDIANAPOLIS (NFLN) at Jacksonville (NFLN) at Jacksonville (NFLN) at Jacksonville (NFLN) JACKSONVILLE (FOXNFLN) at Pittsburgh (NBC/NFLN) at Jacksonville (NFLN) INDIANAPOLIS (FOXNFLN) at Jacksonville (NFLN) at Jacksonville (NFLN) at Jacksonville (NFLN) at Jacksonville (NFLN)	6-0 17-13 8-11 14-41 21-14 10-13 28-30 26-23 27-30 13-21 13-19 36-22 17-40 30-9 7-20 17-34 20-17 27-17	W W L L W L L W L L W W W W
	Thursday 1980 1981 1994 1997 1999 2009 2010 2012 2013 2014 2015 2016 2017 2018 2019 2020 2021 2022 2023 Friday Ni	Night Games (1-0) Oct. 13  Night Games (8-1) Dec. 4 Dec. 3 Oct. 13 Dec. 4 Dec. 9 Sept. 10 Dec. 9 Oct. 11 Nov. 14 Dec. 18 Nov. 19 Oct. 27 Nov. 16 Dec. 6 Sept. 19 Nov. 12 Dec. 23 Nov. 17 Dec. 29 Nov. 2 ght Games (0-1)	BUFFALO (CBS)  2)  PITTSBURGH (ABC) CLEVELAND (ABC) CLEVELAND (TNT) at Cincinnati (ESPN) OAKLAND (ESPN) at Pittsburgh (NBC) INDIANAPOLIS (NFLN) PITTSBURGH (NFLN) INDIANAPOLIS (NFLN) at Jacksonville (NFLN) at Jacksonville (NFLN) JACKSONVILLE (NFLN) at Pittsburgh (NBC/NFLN) at Jacksonville (NFLN) JACKSONVILLE (FOX/NFLN) at Jacksonville (NFLN) INDIANAPOLIS (FOX/NFLN) at Jacksonville (NFLN) INDIANAPOLIS (FOX/NFLN) at Green Bay (Prime Video) DALLAS (Prime Video) at Pittsburgh (Prime Video)	6-0 17-13 8-11 14-41 21-14 10-13 28-30 26-23 27-30 13-21 13-19 36-22 17-40 30-9 7-20 17-34 20-17 27-17 13-27 16-20	W W L L W L L W L L W L L L W L L L W W L L L W W L L L W W L L L W W L L L W W M L L L W W M L L L W W M L L L W W M L L L W W M L L L W M M L L W M M L L M M M M
	2020  Thursday 1980 1981 1994 1997 1999 2009 2010 2012 2013 2014 2015 2016 2017 2018 2019 2020 2021 2022 2022	Night Games (1-0) Oct. 13  Night Games (8-1) Dec. 4 Dec. 3 Oct. 13 Dec. 4 Dec. 9 Sept. 10 Dec. 9 Oct. 11 Nov. 14 Dec. 18 Nov. 19 Oct. 27 Nov. 16 Dec. 6 Sept. 19 Nov. 12 Dec. 23 Nov. 17 Dec. 29 Nov. 2	BUFFALO (CBS)  2) PITTSBURGH (ABC) CLEVELAND (ABC) CLEVELAND (TNT) at Cincinnati (ESPN) OAKLAND (ESPN) at Pittsburgh (NBC) INDIANAPOLIS (NFLN) PITTSBURGH (NFLN) INDIANAPOLIS (NFLN) at Jacksonville (NFLN) at Jacksonville (NFLN) JACKSONVILLE (NFLN) at Pittsburgh (NBC/NFLN) JACKSONVILLE (FOX/NFLN) JACKSONVILLE (FOX/NFLN) AT Jacksonville (NFLN) INDIANAPOLIS (FOX/NFLN) AT GREEN BAY (Prime Video) DALLAS (Prime Video)	6-0 17-13 8-11 14-41 21-14 10-13 28-30 26-23 27-30 13-21 13-19 36-22 17-40 30-9 7-20 17-34 20-17 27-17	W W L L W L L W L L W W L L W W L L
	2020  Thursday 1980 1981 1994 1997 1999 2009 2010 2012 2013 2014 2015 2016 2017 2018 2019 2020 2021 2022 2023  Friday Nii 2009	Night Games (1-0) Oct. 13  Night Games (8-1) Dec. 4 Dec. 3 Oct. 13 Dec. 4 Dec. 9 Sept. 10 Dec. 9 Oct. 11 Nov. 14 Dec. 18 Nov. 19 Oct. 27 Nov. 16 Dec. 6 Sept. 19 Nov. 12 Dec. 23 Nov. 17 Dec. 29 Nov. 2  ght Games (0-1) Dec. 25	BUFFALO (CBS)  2)  PITTSBURGH (ABC) CLEVELAND (ABC) CLEVELAND (TNT) at Cincinnati (ESPN) OAKLAND (ESPN) at Pittsburgh (NBC) INDIANAPOLIS (NFLN) PITTSBURGH (NFLN) INDIANAPOLIS (NFLN) at Jacksonville (NFLN) at Jacksonville (NFLN) at Pittsburgh (NBC/NFLN) JACKSONVILLE (FOX/NFLN) JACKSONVILLE (FOX/NFLN) INDIANAPOLIS (FOX/NFLN) at Jacksonville (NFLN) INDIANAPOLIS (FOX/NFLN) SAN FRANCISCO (NFLN) at Green Bay (Prime Video) DALLAS (Prime Video) at Pittsburgh (NFLN)	6-0 17-13 8-11 14-41 21-14 10-13 28-30 26-23 27-30 13-21 13-19 36-22 17-40 30-9 7-20 17-34 20-17 27-17 13-27 16-20	W W L L W L L W L L W L L L W L L L W W L L L W W L L L W W L L L W W L L L W W M L L L W W M L L L W W M L L L W W M L L L W W M L L L W M M L L W M M L L M M M M
	2020  Thursday 1980 1981 1994 1997 1999 2009 2010 2012 2013 2014 2015 2016 2017 2018 2019 2020 2021 2022 2022 2023  Friday Ni 2009  Saturday	Night Games (1-0) Oct. 13  Night Games (8-1) Dec. 4 Dec. 3 Oct. 13 Dec. 4 Dec. 9 Sept. 10 Dec. 9 Oct. 11 Nov. 14 Dec. 18 Nov. 19 Oct. 27 Nov. 16 Dec. 6 Sept. 19 Nov. 12 Dec. 23 Nov. 17 Dec. 29 Nov. 2  ght Games (0-1) Dec. 25  Night Games (1-2)	BUFFALO (CBS)  2)  PITTSBURGH (ABC) CLEVELAND (ABC) CLEVELAND (TNT) at Cincinnati (ESPN) OAKLAND (ESPN) at Pittsburgh (NBC) INDIANAPOLIS (NFLN) PITTSBURGH (NFLN) INDIANAPOLIS (NFLN) at Jacksonville (NFLN) at Jacksonville (NFLN) JACKSONVILLE (FOX/NFLN) JACKSONVILLE (FOX/NFLN) JACKSONVILLE (FOX/NFLN) at Jacksonville (NFLN) INDIANAPOLIS (FOX/NFLN) SAN FRANCISCO (NFLN) at Green Bay (Prime Video) DALLAS (Prime Video) at Pittsburgh (Prime Video)	6-0 17-13 8-11 14-41 21-14 10-13 28-30 26-23 27-30 13-21 13-19 36-22 17-40 30-9 7-20 17-34 20-17 27-17 13-27 16-20	W W L L W L L W L L W W L L L W W L L L W W L L L W W L L L W W L L L W W L L L W W M L L L W W M L L M M M M
	2020  Thursday 1980 1981 1994 1997 1999 2009 2010 2012 2013 2014 2015 2016 2017 2018 2019 2020 2021 2022 2022 2023  Friday Ni 2009  Saturday 1989	Night Games (1-0) Oct. 13  / Night Games (8-1) Dec. 4 Dec. 3 Oct. 13 Dec. 4 Dec. 9 Sept. 10 Dec. 9 Oct. 11 Nov. 14 Dec. 18 Nov. 19 Oct. 27 Nov. 16 Dec. 6 Sept. 19 Nov. 12 Dec. 23 Nov. 17 Dec. 29 Nov. 2  ght Games (0-1) Dec. 25  Night Games (1-2) Dec. 23	BUFFALO (CBS)  2)  PITTSBURGH (ABC) CLEVELAND (ABC) CLEVELAND (TNT) at Cincinnati (ESPN) OAKLAND (ESPN) at Pittsburgh (NBC) INDIANAPOLIS (NFLN) PITTSBURGH (NFLN) INDIANAPOLIS (NFLN) at Jacksonville (NFLN) at Jacksonville (NFLN) at Jacksonville (NFLN) JACKSONVILLE (FOXNFLN) JACKSONVILLE (FOXNFLN) st Jacksonville (NFLN) at Jacksonville (NFLN) at Jacksonville (NFLN) INDIANAPOLIS (FOX/NFLN) SAN FRANCISCO (NFLN) at Green Bay (Prime Video) DALLAS (Prime Video) at Pittsburgh (Prime Video) SAN DIEGO (NFLN)	6-0 17-13 8-11 14-41 21-14 10-13 28-30 26-23 27-30 13-21 13-19 36-22 17-40 30-9 7-20 17-34 20-17 27-17 13-27 16-20	W W L L W L L W L L W L L L L L L L
	2020  Thursday 1980 1981 1994 1997 1999 2009 2010 2012 2013 2014 2015 2016 2017 2018 2019 2020 2021 2022 2022 2023  Friday Ni 2009  Saturday 1989 2001	Night Games (1-0) Oct. 13  / Night Games (8-1) Dec. 4 Dec. 3 Oct. 13 Dec. 4 Dec. 9 Sept. 10 Dec. 9 Oct. 11 Nov. 14 Dec. 18 Nov. 19 Oct. 27 Nov. 16 Dec. 6 Sept. 19 Nov. 12 Dec. 23 Nov. 17 Dec. 29 Nov. 2  ght Games (0-1) Dec. 25  Night Games (1-2) Dec. 23 Dec. 23 Dec. 22	BUFFALO (CBS)  2)  PITTSBURGH (ABC) CLEVELAND (ABC) CLEVELAND (TNT) at Cincinnati (ESPN) OAKLAND (ESPN) at Pittsburgh (NBC) INDIANAPOLIS (NFLN) PITTSBURGH (NFLN) INDIANAPOLIS (NFLN) at Jacksonville (NFLN) at Jacksonville (NFLN) JACKSONVILLE (NFLN) at Pittsburgh (NBC/NFLN) JACKSONVILLE (FOX/NFLN) AT Jacksonville (NFLN) INDIANAPOLIS (FOX/NFLN) at Jacksonville (NFLN) at Jacksonville (NFLN) INDIANAPOLIS (FOX/NFLN) SAN FRANCISCO (NFLN) at Green Bay (Prime Video) DALLAS (Prime Video) at Pittsburgh (Prime Video) SAN DIEGO (NFLN)  CLEVELAND (ESPN) at Oakland (ABC)	6-0 17-13 8-11 14-41 21-14 10-13 28-30 26-23 27-30 13-21 13-19 36-22 17-40 30-9 7-20 17-34 20-17 27-17 13-27 16-20	W W L L W L L W L L W L L W W L L L W W M L L W W M L L W W M M M M
	2020  Thursday 1980 1981 1994 1997 1999 2009 2010 2012 2013 2014 2015 2016 2017 2018 2019 2020 2021 2022 2023  Friday Ni 2009  Saturday 1989 2001 2004	Night Games (1-0) Oct. 13  / Night Games (8-1) Dec. 4 Dec. 3 Oct. 13 Dec. 4 Dec. 9 Sept. 10 Dec. 9 Oct. 11 Nov. 14 Dec. 18 Nov. 19 Oct. 27 Nov. 16 Dec. 6 Sept. 19 Nov. 12 Dec. 23 Nov. 17 Dec. 29 Nov. 2  ght Games (0-1) Dec. 25  Night Games (1-2) Dec. 23 Dec. 23 Dec. 22 Dec. 25	BUFFALO (CBS)  2)  PITTSBURGH (ABC) CLEVELAND (ABC) CLEVELAND (TNT) at Cincinnati (ESPN) OAKLAND (ESPN) at Pittsburgh (NBC) INDIANAPOLIS (NFLN) PITTSBURGH (NFLN) INDIANAPOLIS (NFLN) at Jacksonville (NFLN) at Jacksonville (NFLN) JACKSONVILLE (FOXNFLN) at Pittsburgh (NBC/NFLN) JACKSONVILLE (FOXNFLN) at Jacksonville (NFLN) INDIANAPOLIS (FOXNFLN) at Jacksonville (NFLN) SAN FRANCISCO (NFLN) at Green Bay (Prime Video) DALLAS (Prime Video) at Pittsburgh (Prime Video)  SAN DIEGO (NFLN)  CLEVELAND (ESPN) at Oakland (ABC) DENVER (ESPN)	6-0 17-13 8-11 14-41 21-14 10-13 28-30 26-23 27-30 13-21 13-19 36-22 17-40 30-9 7-20 17-34 20-17 27-17 13-27 16-20	W W L L W L W L L W L L W L L L W L L W L L W L L W L L W L L W L L W L L W L L W L L W L L W L L W L L W L L W L L W L L W L W L L W L W L L W L W L L W L W L L W L W L L W L W L L W L W L W L L W L W L L W L W L L W L W L L W L W L L W L W L L W L W L W L W L L W L W L W L L W W L L W W L W L W W L L W W L W W L L W W L W W L W W L W W L W W W L W W W L W
	2020  Thursday 1980 1981 1994 1997 1999 2009 2010 2012 2013 2014 2015 2016 2017 2018 2019 2020 2021 2022 2022 2023  Friday Ni 2009  Saturday 1989 2001	Night Games (1-0) Oct. 13  / Night Games (8-1) Dec. 4 Dec. 3 Oct. 13 Dec. 4 Dec. 9 Sept. 10 Dec. 9 Oct. 11 Nov. 14 Dec. 18 Nov. 19 Oct. 27 Nov. 16 Dec. 6 Sept. 19 Nov. 12 Dec. 23 Nov. 17 Dec. 29 Nov. 2  ght Games (0-1) Dec. 25  Night Games (1-2) Dec. 23 Dec. 23 Dec. 22	BUFFALO (CBS)  2)  PITTSBURGH (ABC) CLEVELAND (ABC) CLEVELAND (TNT) at Cincinnati (ESPN) OAKLAND (ESPN) at Pittsburgh (NBC) INDIANAPOLIS (NFLN) PITTSBURGH (NFLN) INDIANAPOLIS (NFLN) at Jacksonville (NFLN) at Jacksonville (NFLN) JACKSONVILLE (NFLN) at Pittsburgh (NBC/NFLN) JACKSONVILLE (FOX/NFLN) AT Jacksonville (NFLN) INDIANAPOLIS (FOX/NFLN) at Jacksonville (NFLN) at Jacksonville (NFLN) INDIANAPOLIS (FOX/NFLN) SAN FRANCISCO (NFLN) at Green Bay (Prime Video) DALLAS (Prime Video) at Pittsburgh (Prime Video) SAN DIEGO (NFLN)  CLEVELAND (ESPN) at Oakland (ABC)	6-0 17-13 8-11 14-41 21-14 10-13 28-30 26-23 27-30 13-21 13-19 36-22 17-40 30-9 7-20 17-34 20-17 27-17 13-27 16-20	W W L L W L L W L L W L L W W L L L W W M L L W W M L L W W M M M M
	2020  Thursday 1980 1981 1994 1997 1999 2009 2010 2012 2013 2014 2015 2016 2017 2018 2019 2020 2021 2022 2023  Friday Ni 2009  Saturday 1989 2001 2004	Night Games (1-0) Oct. 13  / Night Games (8-1) Dec. 4 Dec. 3 Oct. 13 Dec. 4 Dec. 9 Sept. 10 Dec. 9 Oct. 11 Nov. 14 Dec. 18 Nov. 19 Oct. 27 Nov. 16 Dec. 6 Sept. 19 Nov. 12 Dec. 23 Nov. 17 Dec. 29 Nov. 2  ght Games (0-1) Dec. 25  Night Games (1-2) Dec. 23 Dec. 23 Dec. 22 Dec. 25	BUFFALO (CBS)  2)  PITTSBURGH (ABC) CLEVELAND (ABC) CLEVELAND (TNT) at Cincinnati (ESPN) OAKLAND (ESPN) at Pittsburgh (NBC) INDIANAPOLIS (NFLN) PITTSBURGH (NFLN) INDIANAPOLIS (NFLN) at Jacksonville (NFLN) at Jacksonville (NFLN) JACKSONVILLE (FOXNFLN) at Pittsburgh (NBC/NFLN) JACKSONVILLE (FOXNFLN) at Jacksonville (NFLN) INDIANAPOLIS (FOXNFLN) at Jacksonville (NFLN) SAN FRANCISCO (NFLN) at Green Bay (Prime Video) DALLAS (Prime Video) at Pittsburgh (Prime Video)  SAN DIEGO (NFLN)  CLEVELAND (ESPN) at Oakland (ABC) DENVER (ESPN)	6-0 17-13 8-11 14-41 21-14 10-13 28-30 26-23 27-30 13-21 13-19 36-22 17-40 30-9 7-20 17-34 20-17 27-17 13-27 16-20 17-42	W W L L W L W L L W L L W L L L W L L W L L W L L W L L W L L W L L W L L W L L W L L W L L W L L W L L W L L W L L W L L W L W L L W L W L L W L W L L W L W L L W L W L L W L W L L W L W L W L L W L W L L W L W L L W L W L L W L W L L W L W L L W L W L W L W L L W L W L W L L W W L L W W L W L W W L L W W L W W L L W W L W W L W W L W W L W W W L W W W L W
	2020  Thursday 1980 1981 1994 1997 1999 2009 2010 2012 2013 2014 2015 2016 2017 2018 2019 2020 2021 2022 2022 2023  Friday Ni 2009  Saturday 1989 2001 2004 2022  Sunday N	Night Games (1-0) Oct. 13  Night Games (8-1) Dec. 4 Dec. 3 Oct. 13 Dec. 4 Dec. 9 Sept. 10 Dec. 9 Oct. 11 Nov. 14 Dec. 18 Nov. 19 Oct. 27 Nov. 16 Dec. 6 Sept. 19 Nov. 12 Dec. 23 Nov. 17 Dec. 29 Nov. 2  ght Games (0-1) Dec. 25  Night Games (1-2) Dec. 23 Dec. 22 Dec. 25 Jan. 7	BUFFALO (CBS)  2)  PITTSBURGH (ABC) CLEVELAND (ABC) CLEVELAND (TNT) at Cincinnati (ESPN) OAKLAND (ESPN) at Pittsburgh (NBC) INDIANAPOLIS (NFLN) PITTSBURGH (NFLN) INDIANAPOLIS (NFLN) at Jacksonville (NFLN) at Jacksonville (NFLN) JACKSONVILLE (FOX/NFLN) at Pittsburgh (NBC/NFLN) JACKSONVILLE (FOX/NFLN) at Jacksonville (NFLN) INDIANAPOLIS (FOX/NFLN) at Jacksonville (NFLN) INDIANAPOLIS (FOX/NFLN) at Green Bay (Prime Video) DALLAS (Prime Video) at Pittsburgh (Prime Video) SAN DIEGO (NFLN)  CLEVELAND (ESPN) at Oakland (ABC) DENVER (ESPN) at Jacksonville (ESPN/ABC)	6-0 17-13 8-11 14-41 21-14 10-13 28-30 26-23 27-30 13-21 13-19 36-22 17-40 30-9 7-20 17-34 20-17 27-17 13-27 16-20 17-42	W W L L W L L L W L L L W L L L L W L L L L W L L L W L L L W L L L W L L L W L L L W L L L L W L L L L W L L L L W L L L W L L L W L L L W L L L W L L L W L L L W L L L W L L L W L L L W L L W L L L W L L W L L L W L W L L W L
	2020  Thursday 1980 1981 1994 1997 1999 2009 2010 2012 2013 2014 2015 2016 2017 2018 2019 2020 2021 2022 2022 2023  Friday Ni 2009  Saturday 1989 2001 2004 2022	Night Games (1-0) Oct. 13  / Night Games (8-1) Dec. 4 Dec. 3 Oct. 13 Dec. 4 Dec. 9 Sept. 10 Dec. 9 Oct. 11 Nov. 14 Dec. 18 Nov. 19 Oct. 27 Nov. 16 Dec. 6 Sept. 19 Nov. 12 Dec. 23 Nov. 17 Dec. 29 Nov. 2  ght Games (0-1) Dec. 25  Night Games (1-2) Dec. 23 Dec. 22 Dec. 25 Jan. 7	BUFFALO (CBS)  2)  PITTSBURGH (ABC) CLEVELAND (ABC) CLEVELAND (TNT) at Cincinnati (ESPN) OAKLAND (ESPN) at Pittsburgh (NBC) INDIANAPOLIS (NFLN) PITTSBURGH (NFLN) INDIANAPOLIS (NFLN) at Jacksonville (NFLN) at Jacksonville (NFLN) JACKSONVILLE (NFLN) at Pittsburgh (NBC/NFLN) JACKSONVILLE (FOX/NFLN) at Jacksonville (NFLN) INDIANAPOLIS (FOX/NFLN) at Jacksonville (NFLN) INDIANAPOLIS (FOX/NFLN) at Green Bay (Prime Video) DALLAS (Prime Video) at Pittsburgh (Prime Video) SAN DIEGO (NFLN)  CLEVELAND (ESPN) at Oakland (ABC) DENVER (ESPN) at Jacksonville (ESPN/ABC)	6-0 17-13 8-11 14-41 21-14 10-13 28-30 26-23 27-30 13-21 13-19 36-22 17-40 30-9 7-20 17-34 20-17 27-17 13-27 16-20 17-42	W W L L W L W L L W L L W L L L W L L W L L W L L W L L W L L W L L W L L W L L W L L W L L W L L W L L W L L W L L W L L W L W L L W L W L L W L W L L W L W L L W L W L L W L W L L W L W L W L L W L W L L W L W L L W L W L L W L W L L W L W L L W L W L W L W L L W L W L W L L W W L L W W L W L W W L L W W L W W L L W W L W W L W W L W W L W W W L W W W L W

PITTSBURGH (ESPN)

PITTSBURGH (ESPN)

CLEVELAND (ESPN)

at Pittsburgh (TNT)

at Cincinnati (TNT)





L

L

W

W

W

34-37

9-20

34-14

30-7

28-24

1988

1990

1990

1991

1991

Dec. 4

Sept. 16

Dec. 30

Sept. 8

Nov. 17

#### PRIMETIME RESULTS 1992 Dec. 13 GREEN BAY (ESPN) 14-16 1990 Nov. 26 **BUFFALO (ABC)** 27-24 W 27-3 W 1992 Dec. 27 **BUFFALO (ESPN)** 1991 Sept. 16 KANSAS CITY (ABC) 17-7 W 1993 21-33 1991 6-13 Sept. 5 at New Orleans (TNT) L Dec. 2 PHILADELPHIA (ABC) L 1993 Nov. 28 PITTSBURGH (ESPN) 23-3 W 1992 Dec. 7 CHICAGO (ABC) 24-7 W 1994 Jan. 2 N.Y. JETS (ESPN) 24-0 W 1993 Oct. 11 at Buffalo (ABC) 7-35 1995 Nov. 19 at Kansas City (ESPN) 13-20 1994 at Pittsburgh (ABC) 14-30 L Oct. 3 L 1996 Oct. 6 at Cincinnati (TNT) 30-27 W3 1994 Oct. 24 at Philadelphia (ABC) 6-21 L 1998 Nov. 8 at Tampa Bay (ESPN) 31-22 W 1994 Nov. 21 N.Y. GIANTS (ABC) 10-13 L JACKSONVILLE (ABC) W 1999 Nov. 7 at Miami (ESPN) 0-17 L 2000 Oct. 16 27-13 2000 Sept. 3 at Buffalo (ESPN) 13-16 2000 Oct. 30 at Washington (ABC) 27-21 W L MIAMI (ESPN) 23-31 Dec. 25 DALLAS (ABC) 31-0 W 2001 Sept. 9 L 2000 2003 Sept. 7 OAKLAND (ESPN) 25-20 W 2001 Oct. 29 at Pittsburgh (ABC) 7-34 L 2007 Dec. 30 at Indianapolis (NBC) 16-10 W 2001 Nov. 12 BALTIMORE (ABC) 10-16 L 24-7 2009 Oct. 11 INDIANAPOLIS (NBC) 9-31 L 2002 Dec. 16 **NEW ENGLAND (ABC)** W Dec. 30 INDIANAPOLIS (NBC) 17-33 at New York Jets (ABC) 17-24 2018 L 2003 Dec. 1 L 2020 Dec. 27 at Green Bay (NBC) 14-40 2004 Oct. 11 at Green Bay (ABC) 48-27 W 1 2021 Nov. 7 at L.A. Rams (NBC) 28-16 W 2004 Dec. 13 KANSAS CITY (ABC) 38-49 L at Kansas City (NBC) Sept. 24 17-20 2007 at New Orleans (ESPN) 31-14 W 2022 Nov. 6 2007 Nov. 19 at Denver (ESPN) 20-34 L Monday Night Football (26-19) W 2008 Oct. 27 INDIANAPOLIS (ESPN) 31-21 **CLEVELAND (ABC)** 10-21 1970 2009 Nov. 23 at Houston (ESPN) 20-17 W Dec. 7 1972 Oct. 9 OAKLAND (ABC) 0-34 2010 Oct. 18 at Jacksonville (ESPN) 30-3 W N.Y. JETS (ESPN) Nov. 24 PITTSBURGH (ABC) 9-32 2012 14-10 W 1975 L Dec. 17 1976 Nov. 1 at Baltimore (ABC) 14-38 L 2014 Nov. 17 PITTSBURGH (ESPN) 24-27 L INDIANAPOLIS (ESPN) 1978 Oct. 23 at Pittsburgh (ABC) 24-17 W 2017 Oct. 16 36-22 W Nov. 20 MIAMI (ABC) 35-30 W 2018 28-14 W 1978 Nov. 5 at Dallas (ESPN)

W

W

W

W

L

L

W

W

2018

2020

2021

2022

2023

2024

\* Overtime

Nov. 26

Sept. 14

Oct. 18

Sept. 19

Dec. 11

Sept. 30

at Houston (ESPN)

at Denver (ESPN)

**BUFFALO (ESPN)** 

at Buffalo (ESPN)

at Miami (ESPN)

at Miami (ESPN)

17-34

16-14

34-31

7-41

28-27

31-12

L

W

W

L

W

W



The Titans beat the Miami Dolphins on Monday Night Football on Dec. 11, 2023. Rookie Tyjae Spears totaled 118 scrimmage yards.



1979

1979

1980

1980

1981

1982

1988

1989

Nov. 5

Dec. 10

Sept. 15

Nov. 10

Oct. 26

Dec. 13

Nov. 13

Nov. 7

at Miami (ABC)

PITTSBURGH (ABC)

**NEW ENGLAND (ABC)** 

at Cleveland (ABC)

at Pittsburgh (ABC)

CLEVELAND (ABC)

CINCINNATI (ABC)

DALLAS (ABC)

9-6

20-17

16-7

38-34

13-26

7-37

24-17

26-24



# **ALL-TIME OFFENSIVE YARDS AND RANKINGS**

.,	Total	First	Rush	Net Pass	Total	Total
<u>Year</u>	Plays	Downs	Yards (Rank)	Yards (Rank)	Yards (Rank)	Points
1960	930	262	1,565 (3)	3,371 (1)	4,936 (1)	379
1961	964	293	1,896 (2)	4,392 (1)	6,288 (1)	513
1962	943	266	1,742 (4) 1,210 (7)	3,229 (2)	4,971 (2)	387
1963	870	254	, , ,	3,222 (1)	4,432 (4)	302
1964	942	284	1,347 (7)	3,527 (2)	4,874 (4)	310
1965	905	227	1,178 (7)	2,813 (2)	3,991 (5)	298
1966	926	246	1,515 (5)	2,897 (4)	4,412 (7)	335
1967	828	207	2,122 (1)	1,381 (9)	3,503 (8)	258
1968	905	240	1,804 (4)	2,548 (4)	4,352 (5)	303
1969	965	256	1,706 (5)	2,825 (2)	4,531 (4)	278
1970	922	232	1,556 (19)	2,506 (7)	4,062 (10)	217
1971	815	201	1,106 (26)	2,409 (6)	3,515 (22)	251
1972	817	183	1,518 (23)	1,673 (23)	3,191 (26)	164
1973	840	193	1,388 (26)	1,919 (16)	3,307 (24)	199
1974	817	200	1,361 (26)	1,977 (20)	3,338 (24)	236
1975	900	234	2,068 (12)	1,869 (23)	3,937 (19)	293
1976	878	199	1,498 (27)	2,072 (15)	3,570 (24)	222
1977	879	228	1,989 (14)	1,875 (17)	3,864 (18)	299
1978	993	276	2,476 (6)	2,338 (18)	4,814 (16)	283
1979	1,034	268	2,571 (4)	2,256 (25)	4,827 (22)	362
1980	1,063	329	2,635 (2)	3,007 (17)	5,642 (4)	295
1981	947	241	1,734 (23)	2,777 (23)	4,511 (27)	281
1982	551	138	799 (26)	1,574 (19)	2,373 (28)	136
1983	1,033	295	1,998 (18)	2,902 (23)	4,900 (24)	288
1984	969	284	1,656 (23)	3,228 (17)	4,884 (23)	240
1985	998	270	1,570 (25)	3,082 (19)	4,652 (24)	284
1986	1,089	299	1,700 (19)	3,449 (13)	5,149 (16)	274
1987	998	294	1,923 (14)	3,300 (7)	5,223 (8)	345
1988	1,010	308	2,249 (4t)	2,956 (22)	5,205 (14)	424
1989	1,028	327	1,928 (12)	3,499 (10)	5,427 (9)	365
1990	1,006	376	1,417 (24)	4,805 (1)	6,222 (1)	405
1991	1,022	353	1,366 (23)	4,621 (1)	5,987 (2)	386
1992	958	339	1,626 (18)	4,029 (1)	5,655 (3)	352
1993	1,066	330	1,792 (12)	3,866 (3)	5,658 (3)	368
1994	1,036	278	1,682 (12)	2,799 (25)	4,481 (26)	226
1995	1,046	295	1,664 (18)	3,241 (19)	4,905 (23)	348
1996	972	287	1,950 (6)	3,098 (21)	5,048 (18)	345
1997	993	288	2,414 (3)	2,505 (29)	4,919 (18)	333
1998	1,016	308	1,970 (9)	3,291 (15)	5,261 (9)	330
1999	1,011	294	1,811 (13)	3,479 (13t)	5,290 (13)	392
2000	1,036	299	2,084 (7)	3,266 (16)	5,350 (14)	346
2001	1,026	288	1,794 (12)	3,558 (8t)	5,352 (8)	336
2002	1,032	312	1,952 (11)	3,320 (20)	5,272 (17)	367
2003	1,013	310	1,623 (26)	3,878 (5)	5,501 (8)	435
2004	1,053	308	1,871 (14)	3,616 (10)	5,487 (11)	344
2005	1,022	279	1,525 (23)	3,597 (9)	5,122 (17)	299
2006	945	261	2,214 (5)	2,596 (30)	4,810 (27)	324
2007	1,037	306	2,109 (5)	2,878 (27)	4,987 (21)	301
2008	973	268	2,199 (7)	2,819 (27)	5,018 (21)	375
2009	990	288	2,592 (2)	3,031 (23)	5,623 (12)	354
2010	907	252	1,727 (17)	3,107 (25)	4,834 (27)	356
2011	984	281	1,438 (31)	3,923 (12)	5,361 (17)	325
2012	957	260	1,687 (21)	3,323 (22)	5,010 (26)	330
2013	1,032	311	1,894 (14)	3,496 (21)	5,390 (22)	362
2014	919	258	1,447 (26)	3,412 (22)	4,859 (29)	254
2015	976	298	1,485 (25)	3,503 (25t)	4,988 (30)	299
2016	1,008	322	2,187 (3)	3,541 (25)	5,728 (11)	381
2017	974	290	1,833 (15)	3,191 (23)	5,024 (23)	334
2018	938	289	2,023 (7)	2,975 (29)	4,998 (25)	310
2019	949	317	2,223 (3)	3,582 (21)	5,805 (12)	402
2020	1,031	381	2,690 (2)	3,653 (23)	6,343 (2t)	491
2021	1,133	362	2,404 (5)	3,418 (24)	5,822 (17)	419
2022	992	277	2,131 (13)	2,914 (30)	5,045 (30)	298
2023	1,002	298	1,846 (17)	3,067 (29)	4,913 (28)	305





# **ALL-TIME DEFENSIVE YARDS AND RANKINGS**

	ALL I			KD3 AND K		
	Total	First	Rush	Net Pass	Total	Total
Year	Plays	Downs	Yards (Rank)	Yards (Rank)	Yards (Rank)	Points
1960	995	282	1,027 (2)	3,874 (8)	4,901 (6)	285
1961	899	235	1,634 (6)	2,391 (2)	4,025 (2)	242
1962	880	217	1,569 (3)	2,561 (2)	4,130 (2)	270
1963	873	256	1,710 (7)	2,606 (3)	4,316 (6)	372
1964	896	267	1,961 (7)	3,280 (6)	5,241 (8)	355
1965	946	271	2,683 (8)	2,470 (2)	5,153 (8)	429
1966	881	244	1,833 (7)	3,162 (8)	4,995 (9)	396
1967	910	233	1,637 (7)	2,418 (3)	4,055 (4)	199
1968	854	198	1,704 (4)	1,671 (1)	3,375 (1)	248
1969	833	183	1,556 (5)	2,217 (2)	3,773 (2)	279
1970	840	227	1,793 (17)	2,605 (24)	4,398 (25)	352
1971	880	237	1,723 (11)	2,003 (24)	3,795 (9)	330
1971	894	263	2,591 (25)		. ,	380
1972				2,143 (11)	4,734 (23)	
	929	274	2,410 (23)	2,237 (20)	4,647 (24)	447
1974	919	268	2,050 (19)	2,375 (20)	4,425 (22)	282
1975	952	264	1,680 (3)	2,457 (17)	4,137 (11)	226
1976	935	226	2,072 (16)	1,915 (8)	3,987 (10)	273
1977	933	247	1,815 (10)	2,142 (20)	3,957 (14)	230
1978	1,021	292	2,072 (9)	2,842 (24)	4,914 (17t)	298
1979	1,038	304	2,225 (17)	2,765 (14)	4,990 (13)	331
1980	932	259	1,811 (8)	2,801 (4)	4,612 (5)	251
1981	1,084	325	2,411 (24)	3,315 (17)	5,726 (24)	355
1982	613	187	1,225 (23)	2,213 (25)	3,438 (28)	245
1983	1,031	332	2,787 (28)	2,845 (4)	5,632 (22)	460
1984	1,075	345	2,789 (28)	3,179 (11)	5,968 (27)	437
1985	1,091	356	2,814 (28)	3,341 (18)	6,155 (27)	412
1986	1,054	285	2,035 (20)	2,999 (8)	5,034 (13)	329
1987	976	287	1,848 (17)	3,145 (17)	4,993 (17)	349
1988	985	304	1,592 (4)	3,266 (13)	4,858 (8)	365
1989	940	314	1,669 (9)	3,542 (17)	5,211 (13)	412
1990	890	279	1,575 (8)	3,060 (14)	4,635 (11)	307
1991	984	280	1,540 (6)	3,208 (14)	4,748 (9)	251
1992	907	254	1,634 (9)	2,577 (3)	4,211 (3)	258
1993	1,003	289	1,273 (1)	3,601 (23)	4,874 (14)	238
1994	971	275	2,120 (28)	2,795 (2)	4,915 (9)	352
1994	983	267	. ,	. ,	. ,	324
			1,526 (8)	3,125 (3)	4,651 (5)	
1996	956	271	1,385 (2)	3,225 (13)	4,610 (6)	319
1997	992	292	1,573 (4)	3,658 (27)	5,231 (22)	310
1998	955	279	1,610 (9t)	3,511 (20)	5,121 (16)	320
1999	994	300	1,550 (10)	3,695 (25)	5,245 (17)	324
2000	908	215	1,390 (3)	2,423 (1)	3,813 (1)	191
2001	996	300	1,431 (5)	4,084 (31)	5,515 (25)	388
2002	974	297	1,424 (2)	3,540 (25)	4,964 (10)	324
2003	926	275	1,295 (1)	3,606 (30)	4,901 (12)	324
2004	977	318	1,917 (18)	3,807 (26)	5,724 (27)	439
2005	960	294	1,894 (22)	3,216 (17)	5,110 (19)	421
2006	1,062	329	2,313 (30)	3,602 (27)	5,915 (32)	400
2007	978	268	1,478 (5)	3,187 (10)	4,665 (5)	297
2008	1,022	276	1,502 (6)	3,196 (9)	4,698 (7)	234
2009	1,038	323	1,711 (10t)	4,139 (31)	5,850 (28)	402
2010	1,139	356	1,851 (20)	4,032 (29)	5,883 (26)	339
2011	1,080	324	2,053 (24)	3,629 (14)	5,682 (T-18)	317
2012	1,086	358	2,035 (24)	3,964 (26)	5,999 (27)	471
2013	1,027	329	1,795 (20)	3,612 (11)	5,407 (14)	381
2014	1,099	357	2,195 (31)	3,773 (15)	5,968 (27)	438
2015	1,003	317	1,797 (18)	3,678 (7)	5,475 (12)	423
2016	1,031	324	1,413 (2)	4,307 (30)	5,720 (20)	378
2017	1,031	323	1,413 (2)	3,828 (25)	5,248 (13)	356
2017	1,040	298	1,863 (18)	3,471 (6)	5,334 (8)	303
2018	1,056	335	1,672 (12)	4,080 (24)	. ,	331
					5,752 (21)	
2020	1,076	391	1,933 (19)	4,439 (29)	6,372 (28)	439
2021	1,039	331	1,438 (2)	4,169 (25)	5,607 (12)	354
2022	1,100	339	1,307 (1)	4,671 (32)	5,978 (23)	359
2023	1,096	334	1,831 (13)	3,866 (18)	5,697 (18)	367





#### **ALL-TIME REGULAR SEASON ATTENDANCE TOTALS** YEARLY TOTALS **HOME TOTALS AWAY TOTALS** Games Games Games Year Attendance Average Year Attendance Average Year Attendance Average 1960 272,940 14 19,496 1960 140.136 7 20,019 1960 132,804 7 18,972 1961 316,379 14 22,599 1961 195,024 7 27,861 1961 121,355 7 17,336 295,108 200,285 7 7 1962 14 21,079 1962 28,612 1962 94,823 13,546 24,838 14 7 173,863 7 1963 337,235 24,088 1963 163,372 23,339 1963 1964 14 1964 7 20,254 1964 185,507 7 26,501 327,284 23,377 141,777 450,249 14 7 7 1965 1965 240,857 34,408 1965 209,392 29,913 32.161 411,555 25,414 1966 14 1966 177,896 7 1966 7 33,380 29,397 233,659 1967 447,385 14 31,956 1967 185,129 7 26,447 1967 262,256 7 37,465 7 1968 569,255 14 40,661 1968 283,383 40,483 1968 285,872 7 40,839 1969 599,862 14 42,847 1969 309,420 7 44,203 1969 290,442 41,492 1970 659,432 14 47,102 1970 294,425 7 42,061 1970 365,007 7 52,144 1971 658,611 14 47,044 1971 289,954 7 41,422 1971 368,657 7 52,665 7 1972 684,790 14 48,914 1972 285,851 40,836 1972 398,939 7 56,991 14 7 7 1973 1973 593.244 42.375 1973 219,386 31,341 373,858 53.408 7 7 1974 1974 614,609 14 43,901 1974 237,403 33,915 377,206 53,887 1975 14 1975 7 1975 7 718.775 51,341 336,458 48,065 382,317 54,617 1976 14 50.944 1976 331,895 7 47.414 1976 381,322 7 54.475 713.217 1977 721.334 14 51.524 1977 345.820 7 49.403 1977 375.514 7 53.645 8 8 1978 872,727 16 54,545 1978 411,652 51,457 1978 461,075 57,634 1979 855,514 16 53,470 1979 396,580 8 49,573 1979 458,934 8 57,367 1980 898,625 16 56.164 1980 398,699 8 49,837 1980 499,926 8 62,491 1981 845,112 16 52,280 1981 355,259 8 44,407 1981 489,853 8 61,232 5 1982 402,513 9 44,724 1982 200,340 40,068 1982 202,173 4 50,543 8 8 1983 707,215 16 44,201 1983 321,440 40,180 1983 385,775 48,222 R 8 1984 707.644 16 44,228 1984 323,533 40,442 1984 384,111 48,014 1985 329,445 8 8 734,041 16 45,878 1985 41,181 1985 404,596 50,575 8 8 1986 693,294 16 43,331 1986 303,786 37,973 1986 389,508 48,689 1987 685.703 15 45,714 1987 259.875 7 37,125 1987 425,828 8 53,229 8 1988 845,396 16 52,838 1988 365,981 45,748 1988 479,415 8 59,927 1989 889,424 16 55,589 1989 451,027 8 56,378 1989 438,397 8 54,800 1990 8 1990 8 917,819 16 57,364 1990 449,275 56,159 468,544 58,568 1991 921,346 16 57,584 1991 482,726 8 60,341 1991 438,620 8 54,828 1992 965,366 16 60,335 1992 479,428 8 59,928 1992 485,938 8 60,743 1993 944,071 16 59,004 1993 452,522 8 56,565 1993 491,549 8 61,444 822,738 16 8 8 1994 51,421 1994 353,514 44,189 1994 469,224 58.653 1995 16 47,766 8 36,108 8 764.253 1995 288.860 1995 475.393 59.424 37,790 1996 604,633 16 1996 254,600 8 31,825 1996 350.033 8 43,754 459,008 1997 16 42,735 1997 224,757 8 28,095 1997 8 57,376 683.765 1998 791,806 16 49,487 1998 299,555 8 37,444 1998 492,251 8 61,531 1999 1,017,727 16 63,608 1999 528,890 8 66,111 1999 488,837 8 61,105 2000 547,524 8 2000 549,515 8 1,097,039 16 68,565 2000 68.441 68,689 2001 1,089,472 16 68,092 2001 550,393 8 68,799 2001 539,079 8 67,385 2002 1,050,989 16 65,687 2002 550,437 8 68,805 2002 500,552 8 62,569 16 550,472 8 8 2003 1,087,279 67,955 2003 68,809 2003 536,807 67,101 16 8 8 2004 1,051,730 65,733 2004 551,210 68,901 2004 500,520 62,565 2005 16 8 2005 8 1,059,178 66,199 2005 553,192 69,149 505,986 63,248 2006 1,097,073 16 2006 8 2006 8 68,567 553,144 69.143 543,929 67,991 2007 1,098,921 16 68,683 2007 553.144 8 69.143 2007 545.777 8 68.222 2008 1,088,061 16 68,004 2008 553,144 8 69,143 2008 534,917 8 66,865 1,086,095 2009 16 67,881 2009 553,144 8 69,143 2009 532,951 8 66,619 2010 16 69,704 8 2010 8 1,115,265 2010 553,144 69,143 562,121 70,265 2011 1,077,697 16 67,356 2011 553,144 8 69,143 2011 524,553 8 65,569 2012 1,070,701 16 66,919 2012 553,144 8 69,143 2012 517,557 8 64,695 2013 1,057,807 16 66,113 2013 553,144 8 69,143 2013 504,663 8 63,083 2014 16 8 2014 8 1,096,866 68.554 2014 553.144 69.143 543.722 67,965 2015 1,045,359 16 65,335 2015 498,435 8 62,304 2015 546,924 8 68,366 2016 16 63,532 2016 517,273 8 63,532 2016 499,234 8 62,404 1,016,507 2017 16 65.007 2017 525.214 8 65.652 2017 514.905 8 64.363 1.040.119 2018 1.092.094 16 68.256 2018 516.161 8 64.520 2018 575.933 8 71.992 2019 1,047,496 16 65,469 2019 516,074 8 64,509 2019 531,422 8 66,428 2020 135,103 16 8,444 2020 84,527 8 10,566 2020 50,576 8 6,322 2021 1,137,282 17 66,899 2021 617,102 9 68,567 2021 520,180 8 65,023 2022 1,166,846 17 68,638 2022 548,929 8 68,616 2022 617,917 9 68,657 2023 1,119,991 17 65,882 2023 583,307 9\* 64,812 2023 536,684 8 67,086 983 492 54,966 **Totals** 52,086,966 52,988 Totals 25,098,761 51,014 **Totals** 26,988,205 491





# TENNESSEE TITANS UPDATED REGUES Section 1988 TENNESSEE TITANS TENNESSEE TITANS

# ALL-PRO AND PRO BOWL LEADERS

#### Most Associated Press First-Team All-Pro Seasons

Bruce Matthews, 7
Tony Banfield, 3
Charlie Hennigan, 3
Al Jamison, 3
Bob Talamini, 3
George Webster, 3
Robert Brazile, 2
Kevin Byard, 2
Miller Farr, 2
Don Floyd, 2
Leon Gray, 2
Albert Haynesworth, 2
Mike Munchak, 2

#### **Most Pro Bowl Seasons**

(AFL All-Star Game 1962-70; AFC-NFC Pro Bowl 1971-present)

Bruce Matthews, 14 Mike Munchak, 9 Elvin Bethea, 8 Robert Brazile, 7 Warren Moon, 6 Bob Talamini, 6 Earl Campbell, 5 Jurrell Casey, 5 Ray Childress, 5 Charlie Hennigan, 5 Ken Houston, 5 Blaine Bishop, 4 Curley Culp, 4 Eddie George, 4 Derrick Henry, 4 Tony Banfield, 3 George Blanda, 3 Miller Farr, 3 Fred Glick, 3 Ed Husmann, 3 Haywood Jeffires, 3 Chris Johnson, 3 Jevon Kearse, 3 Brett Kern, 3 Taylor Lewan, 3 Steve McNair, 3 Jim Norton, 3 Bob Schmidt, 3 Delanie Walker, 3 George Webster, 3 Frank Wycheck, 3

#### Most Consecutive Pro Bowl Seasons

(AFL All-Star Game 1962-70; AFC-NFC Pro Bowl 1971-present)

Bruce Matthews, 14 Robert Brazile, 7 Mike Munchak, 7 Warren Moon, 6 Bob Talamini, 6 Jurrell Casey, 5 Charlie Hennigan, 5 Earl Campbell, 4 Ray Childress, 4 Curley Culp, 4 Eddie George, 4 Tony Banfield, 3 Blaine Bishop, 3 George Blanda, 3 Miller Farr, 3 Fred Glick, 3 Ed Husmann, 3 Haywood Jeffires, 3 Chris Johnson, 3 Jevon Kearse, 3 Brett Kern, 3 Taylor Lewan, 3 Bob Schmidt, 3 Delanie Walker, 3 George Webster, 3 Frank Wycheck, 3

# **ALL-TIME REGULAR SEASON LEAGUE LEADERS**

# **Rushing Yards**

2020: Derrick Henry, 378-2,027 2019: Derrick Henry, 303-1,540 2009: Chris Johnson, 358-2,006 1980: Earl Campbell, 373-1,934 1979: Earl Campbell, 368-1,697 1978: Earl Campbell\*, 302-1,450 1961: Billy Cannon, 200-948

#### Passing Touchdowns

1990: Warren Moon, 33 1961: George Blanda, 36

#### Passer Rating

2019: Ryan Tannehill, 117.5 2003: Steve McNair, 100.4

#### Receptions

1991: Haywood Jeffires, 100 1964: Charlie Hennigan, 101

#### **Receiving Yards**

1975: Ken Burrough, 1,063 1964: Charlie Hennigan, 1,546 1961: Charlie Hennigan, 1,746

#### **Touchdowns**

1979: Earl Campbell, 19 (19r) 1961: Bill Groman, 18 (1r, 17p)

#### Interceptions

2017: Kevin Byard, 8 1979: Mike Reinfeldt, 12 1967: Miller Farr, 10 1965: W.K. Hicks, 9 1963: Fred Glick, 12

## **Punting (Gross Average)**

2023: **Ryan Stonehouse**, 53.1 2022: **Ryan Stonehouse**, 53.1 2017: Brett Kern, 49.7 1998: Craig Hentrich, 47.2

1993: Greg Montgomery, 45.6 1992: Greg Montgomery, 46.9

# Punt Returns

2006: Pacman Jones, 12.9 1977: Billy Johnson, 15.4 1975: Billy Johnson, 15.3 1964: Bobby Jancik, 18.3

#### Kickoff Returns

2018: Darius Jennings, 31.7 1967: Zeke Moore\*, 28.9 1963: Bobby Jancik, 29.3 1962: Bobby Jancik\*, 30.3 1960: Ken Hall, 31.3

#### Field Goals (Percentage)

2023: **Nick Folk**, 96.7 (29 of 30) 1980: Toni Fritsch, 79.2 (19 of 24) 1979: Toni Fritsch, 84.0 (21 of 25) 1977: Toni Fritsch, 75.0 (12 of 16)

\* Rookie





Rookie seasons in italics

CAR	SEASON RUSHING YARDS													
Plaver	EER RU Years	OHING Att	YAKD Yds	_	_g TD	,	Player	SEA	Year	KUSHING Att	YAK	Avg	Lg	TD
Eddie George	1996-03	2,733	10,009		76 64		Derrick He	nrv	2020	378	2,027	5.4	94t	17
Derrick Henry	2016-23	2,030	9,502		9t 90		2. Chris John	•	2009	358	2,006	5.6	91t	14
3. Earl Campbell	1978-84	1,979	8,574		1t 73	-	3. Earl Camp		1980	373	1,934	5.2	55t	13
4. Chris Johnson	2008-13	1,742	7,965		4t 50		4. Earl Camp		1979	368	1,697	4.6	61t	19
5. Lorenzo White	1988-94	1,000	4,079		44 29		<ol><li>Derrick He</li></ol>		2019	303	1,540	5.1	74t	16
6. Hoyle Granger	1966-70,72	773	3,514		9t 18		6. Derrick He	•	2022	349	1,538	4.4	56	13
7. Steve McNair (QB)	1995-05	614	3,439	5.6 7	'1t 36		7. Eddie Geo		2000	403	1,509	3.7	35t	14
8. Mike Rozier	1985-90	910	3,426		41 27		8. Earl Camp		1978	302	1,450	4.8	81t	13
9. Charles Tolar	1960-66	907	3,277	3.6	40 21	1	9. Eddie Geo	rge	1997	357	1,399	3.9	30	6
10. Ronnie Coleman	1974-81	700	2,769	4.0 4	6t 16	3	10. Earl Camp	bell	1981	361	1,376	3.8	43	10
11. Chris Brown	2003-07	643	2,757	4.3	52 16	3	11. Eddie Geo	rge	1996	335	1,368	4.1	76	8
12. LenDale White	2006-09	628	2,349	3.7	0t 24	1	12. Chris John	ison	2010	316	1,364	4.3	76t	11
13. Allen Pinkett	1986-91	561	2,324	4.1	30 21	1	13. Eddie Geo	rge	1999	320	1,304	4.1	40	9
14. Gary Brown	1991-95	477	2,115	4.4 3	9t 12	2	14. Earl Camp	bell	1983	322	1,301	4.0	42	12
15. Fred Willis	1972-76	603	2,114	3.5	44 11	1	15. Eddie Geo	rge	1998	348	1,294	3.7	37t	5
16. Billy Cannon	1960-63	512	2,111	4.1	64 14	1	16. DeMarco N	Nurray	2016	293	1,287	4.4	75t	9
17. DeMarco Murray	2016-17	477	1,946	4.1 7	'5t 15	5	17. Chris John	•	2012	276	1,243	4.5	94t	6
18. Rodney Thomas	1995-00	495	1,847		'4t 12		18. Chris John		2008	251	1,228	4.9	66t	9
19. Rob Carpenter	1977-81	433	1,788	4.1	77 12	2	19. Lorenzo W	/hite	1992	265	1,226	4.6	44	7
20. Larry Moriarty	1983-86	415	1,624		30 13		20. Travis Hen		2006	270	1,211	4.5	70t	7
CAREER PASSING YARDS														
Player	Years	Att	Cmp	Pc		Yds		TD	Int	Lg	Sk	Lst	Ra	te
Warren Moon	1984-93	4,546	2,632	57.9	9 33	,685	5 7.41	196	166	87t	315	2,403	80	).4
2. Steve McNair	1995-05	3,871	2,305	59.	5 27	,141	7.01	156	103	83t	229	1,398	83	3.3
3. George Blanda	1960-66	2,784	1,347	48.4		,149		165	189	95	-	· -	62	
4. Dan Pastorini	1971-79	2,768	1,426	51.		,864		96	139	85t	222	1,977	61	
5. Ryan Tannehill	2019-23	1,853	1,234	66.0		,447		93	40	91t	167	1,180	97	
6. Marcus Mariota	2015-19	1,765	1,110	62.9		,207		76	44	75	155	992	89	
7. Vince Young	2006-10	1,190	689	57.9		,098		42	42	73	75	415	75	
8. Kerry Collins	2006-10	1,081	613	56.		,804		33	29	80t	36	253	74	
9. Ken Stabler	1980-81	742	458	61.		,190		27	46	79t	56	518	69	
10. Pete Beathard	1967-69	822	379	46.		,128		26	51	86t	_	_	51	
11. Jake Locker	2011-14	709	408	57.		,967		27	22	71t	60	378	79	
12. Matt Hasselbeck	2011-12	739	457	61.8		,938		25	19	80t	33	256	82	
13. Chris Chandler	1995-96	676	409	60.		,559		33	21	76t	46	326	83	5.9
14. Cody Carlson	1988-94	659	370	56.		,469		21	28	81	54	374	70	
15. Don Trull	1964-69	556	249	44.8		,538		29	21	-	-	_	67	.6
16. Billy Volek	2001-05	517	312	60.3		,505		26	13	55t	45	306	86	
17. Jacky Lee	1960-67	409	210	51.3		,291		25	30	98t	_	_	68	
18. Gifford Nielsen	1978-83	498	273	54.8		,255		20	22	48	47	354	70	
19. Will Levis	2023-24	434	267	61.		,977		16	12	98t	55	338	82	
20. Neil O'Donnell	1999-03	367	215	58.0		,664		16	11	67	18	144	83	
			5	SEASO	ON PA	\S:	SING YAF	RDS						
Player	Year	Att	Cmp	Pc	t	Yds	s Y/A	TD	Int	Lg	Sk	Lst	Ra	
1. Warren Moon	1991	655	404	61.		,690		23	21	61t	23	174	81	
<ol><li>Warren Moon</li></ol>	1990	584	362	62.0		,689		33	13	87t	36	252	96	
<ol><li>Ryan Tannehill</li></ol>	2020	481	315	65.		,819		33	7	75	24	173	106	
<ol><li>Ryan Tannehill</li></ol>	2021	531	357	67.2		,734		21	14	57t	47	327	89	
<ol><li>Warren Moon</li></ol>	1989	464	280	60.3		,631		23	14	55	35	267	88	
<ol><li>Matt Hasselbeck</li></ol>	2011	518	319	61.6	3	,571	1 6.89	18	14	80t	19	153	82	.4
7. Warren Moon	1986	488	256	52.		,489		13	26	81t	41	332	62	
<ol><li>Warren Moon</li></ol>	1993	520	303	58.3	3 3	,485	5 6.70	21	21	80t	34	218	75	.2
<ol><li>Marcus Mariota</li></ol>	2016	451	276	61.2	2 3	,426	7.60	26	9	60	23	156	95	.6
10. Steve McNair	2002	492	301	61.2		,387		22	15	55	21	121	84	
11. Steve McNair	2001	431	264	61.3		,350	7.77	21	12	71t	37	251	90	
12. Warren Moon	1984	450	259	57.0		,338		12	14	76	47	371	76	
13. George Blanda	1961	362	187	51.		,330		36	22	-	-	-	91	
14. George Blanda	1964	505	262	51.9		,287		17	27	-	-	-	61	
15. Marcus Mariota	2017	453	281	62.0		,232		13	15	75t	27	173	79	
16. Steve McNair	1998	492	289	58.		,228		15	10	47	33	176	80	
17. Steve McNair	2003	400	250	62.		,215		24	7	73	19	108	100	
18. Ken Stabler	1980	457	293	64.		,202		13	28	79t	27	264	68	
19. Steve McNair	2005	476	292	61.3		,161		16	11	57	20	134	82	
20. George Blanda	1963	423	224	53.0	3	,003	3 7.10	24	25	-	-	-	70	1.1





CA	REER F	RECE	PTION	S			SEASON RECEPTIONS						
Player	Years	No	Yds	Avg	Lg	TD	Player	Year	No	Yds	Avg	Lg	TD
<ol> <li>Ernest Givins</li> </ol>	1986-94	542	7,935	14.6	83t	46	Charlie Hennigan	1964	101	1,546	15.3	53	8
<ol><li>Haywood Jeffires</li></ol>	1987-95	515	6,119	11.9	87t	47	<ol><li>Haywood Jeffires</li></ol>	1991	100	1,181	11.8	44	7
3. Frank Wycheck (TE)	1995-03	482	4,958	10.3	42	27	<ol><li>Derrick Mason</li></ol>	2004	96	1,168	12.2	37t	7
4. Drew Hill	1985-91	480	7,477	15.6	81t	47	4. Derrick Mason	2003	95	1,303	13.7	50t	8
<ol><li>Derrick Mason</li></ol>	1997-04	453	6,114	13.5	71t	37	<ol><li>Delanie Walker</li></ol>	2015	94	1,088	11.6	61t	6
<ol><li>Charlie Hennigan</li></ol>	1960-66	410	6,823	16.6	80t	51	Kendall Wright	2013	94	1,079	11.5	45	2
7. Ken Burrough	1971-81	408	6,907	16.9	85t	47	7. Drew Hill	1991	90	1,109	12.3	61t	4
8. Delanie Walker (TE)	2013-19	381	4,423	11.6	68	28	Haywood Jeffires	1992	90	913	10.1	47	9
9. Curtis Duncan	1987-93	322	3,935	12.2	72	20	9. Tim Smith	1983	83	1,176	14.2	47t	6
10. Nate Washington	2009-14	307	4,591	15.0	80t	28	10. Curtis Duncan	1992	82	954	11.6	72	1
11. Kendall Wright	2012-16	280	3,244	11.6	52t	18	Charlie Hennigan	1961	82	1,746	21.3	80	12
12. Drew Bennett	2001-06	273	4,033	14.8	55	25	12. Drew Bennett	2004	80	1,247	15.6	48t	11
13. Chris Johnson (RB)	2008-13	272	2,003	7.4	69t	8	Butch Woolfolk	1985	80	814	10.2	80t	4
14 Eddie George (RB)	1996-03	259	2,144	8.3	54	10	14. Derrick Mason	2002	79	1,012	12.8	40	5
15.Bo Scaife (TE)	2005-10	251	2,383	9.5	44	12	15. Webster Slaughter	1993	77	904	11.7	41	5
16. Corey Davis	2017-20	207	2,851	13.8	75t	11	16. DeAndre Hopkins	2023	75	1,057	14.1	61t	7
17. Tim Smith	1980-86	206	3,107	15.1	75t	12	17. Delanie Walker	2017	74	807	10.9	42	3
18. Alvin Reed (TE)	1967-72	199	2,818	14.2	60	11	Drew Hill	1990	74	1,019	13.8	57	5
19. A.J. Brown	2019-21	185	2,995	16.2	91t	24	Haywood Jeffires	1990	74	1,048	14.2	87t	8
20. Webster Slaughter	1992-94	184	2,236	12.2	57	11	Nate Washington	2011	74	1,023	13.8	57	7
Lorenzo White (RB)	1988-94	184	1,674	9.1	69t	6							

CAREER REC	EIVIN	IG YAF	RDS
Voore	No	Vda	A

CARE	בא אבנ	J⊏IVII	NG TAI	KD3		
Player	Years	No	Yds	Avg	Lg	TD
Ernest Givins	1986-94	542	7,935	14.6	83t	46
2. Drew Hill	1985-91	480	7,477	15.6	81t	47
<ol><li>Ken Burrough</li></ol>	1971-81	408	6,906	16.9	85t	47
4. Charlie Hennigan	1960-66	410	6,823	16.6	83	51
<ol><li>Haywood Jeffires</li></ol>	1987-95	515	6,119	11.9	87t	47
<ol><li>Derrick Mason</li></ol>	1997-04	453	6,114	13.5	71t	37
7. Frank Wycheck	1995-03	482	4,958	10.3	42	27
8. Nate Washington	2009-14	307	4,591	15.0	80t	28
<ol><li>Delanie Walker</li></ol>	2013-19	381	4,423	11.6	68	28
10. Drew Bennett	2001-06	273	4,033	14.8	55t	25
11. Curtis Duncan	1987-93	322	3,935	12.2	72	20
12. Chris Sanders	1995-01	177	3,285	18.6	83t	17
13. Kendall Wright	2012-16	280	3,244	11.6	52t	18
14. Tim Smith	1980-86	206	3,107	15.1	75t	12
15. Charley Frazier	1962-68	179	3,060	17.1	80	22
16. A.J. Brown	2019-21	185	2,995	16.2	91t	24

143

207

199

157

1960-62

2017-20

1967-72

2009-13

2,976

2,851

2,818

2,450

20.8

13.8

14.2

15.6

80

75t

60

80t

32

11

11

19

# **SEASON RECEIVING YARDS**

SLAS			NG IA	NDS		
Player	Year	No	Yds	Avg	Lg	TD
<ol> <li>Charlie Hennigan</li> </ol>	1961	82	1,746	21.3	80	12
<ol><li>Charlie Hennigan</li></ol>	1964	101	1,546	15.3	53	8
3. Bill Groman	1960	72	1,473	20.5	-	12
<ol><li>Derrick Mason</li></ol>	2003	95	1,303	13.7	50t	8
<ol><li>Drew Bennett</li></ol>	2004	80	1,247	15.6	48t	11
<ol><li>Haywood Jeffires</li></ol>	1991	100	1,181	11.8	44	7
<ol><li>Tim Smith</li></ol>	1983	83	1,176	14.2	47t	6
8. Bill Groman	1961	50	1,175	23.5	80	17
9. Drew Hill	1985	64	1,169	18.3	57t	9
10. Derrick Mason	2004	96	1,168	12.2	37t	7
11. Drew Hill	1988	72	1,141	15.8	57t	10
Tim Smith	1984	69	1,141	16.5	75t	4
13. Charley Frazier	1966	57	1,129	19.8	79	12
14. Derrick Mason	2001	73	1,128	15.5	71t	9
15. Drew Hill	1986	65	1,112	17.1	81t	5
16. Drew Hill	1991	90	1,109	12.3	61t	4
17. Delanie Walker	2015	94	1,088	11.6	61t	6
18. Kendall Wright	2013	94	1,079	11.5	45	2
19.A.J. Brown	2020	70	1,075	15.4	73t	11
20. Ken Burrough	1975	53	1,063	20.1	77t	8

# **CAREER SCORING**

				UAI			110		
Player	Years	TD	Rush	Rec	Ret	XPM	FGM	2PT	Points
<ol> <li>Al Del Greco</li> </ol>	1991-00	0	0	0	0	322	246	0	1,060
<ol><li>Rob Bironas</li></ol>	2005-13	0	0	0	0	315	239	0	1,032
<ol><li>George Blanda</li></ol>	1960-66	4	4	0	0	301	91	0	598
<ol><li>Derrick Henry</li></ol>	2016-23	93	90	3	0	0	0	2	562
<ol><li>Tony Zendejas</li></ol>	1985-90	0	0	0	0	197	117	0	548
<ol><li>Ryan Succop</li></ol>	2014-19	0	0	0	0	178	117	0	529
<ol><li>Eddie George</li></ol>	1996-03	74	64	10	0	0	0	3	450
<ol><li>Earl Campbell</li></ol>	1978-84	73	73	0	0	0	0	0	438
<ol><li>Toni Fritsch</li></ol>	1977-81	0	0	0	0	149	81	0	392
10. Chris Johnson	2008-13	58	50	8	0	0	0	1	350
<ol><li>Skip Butler</li></ol>	1972-77	0	0	0	0	122	70	0	332
12. Charlie Hennigan	1960-66	51	0	51	0	0	0	0	306
13. Ken Burrough	1971-81	48	1	47	0	0	0	0	288
Ernest Givins	1986-94	48	1	46	1	0	0	0	288
Haywood Jeffires	1987-95	47	0	47	0	0	0	3	288
16. Drew Hill	1985-91	47	0	47	0	0	0	0	282
17. Derrick Mason	1997-04	40	0	37	3	0	0	1	242
18. Steve McNair	1995-05	36	36	0	0	0	0	3	222
19. Lorenzo White	1988-94	36	29	6	1	0	0	0	216
20. Billy Cannon	1960-63	35	14	20	1	0	0	1	212



17. Bill Groman

18. Corey Davis

19. Alvin Reed

20. Kenny Britt



				SEA	SON S	SCORI	NG		
Player	Year	TD	Rush	Rec	Ret	XPM	FGM	2PT	Points
Ryan Succop	2017	0	0	0	0	31	35	0	136
Al Del Greco	1998	0	0	0	0	28	36	0	136
<ol><li>Rob Bironas</li></ol>	2007	0	0	0	0	28	35	0	133
<ol><li>Al Del Greco</li></ol>	1996	0	0	0	0	35	32	0	131
<ol><li>Rob Bironas</li></ol>	2008	0	0	0	0	40	29	0	127
<ol><li>Al Del Greco</li></ol>	1993	0	0	0	0	39	29	0	126
<ol><li>Gary Anderson</li></ol>	2003	0	0	0	0	42	27	0	123
<ol><li>Rob Bironas</li></ol>	2011	0	0	0	0	34	29	0	121
<ol><li>Randy Bullock</li></ol>	2021	0	0	0	0	42	26	0	120
10. Rob Bironas	2009	0	0	0	0	37	27	0	118
Al Del Greco	2000	0	0	0	0	37	27	0	118
12. Rob Bironas	2013	0	0	0	0	41	25	0	116
13. Nick Folk	2023	0	0	0	0	28	29	0	115
George Blanda	1960	4	4	0	0	46	15	0	115
Tony Zendejas	1989	0	0	0	0	40	25	0	115
16. Earl Campbell	1979	19	19	0	0	0	0	0	114
Al Del Greco	1995	0	0	0	0	33	27	0	114
Tony Zendejas	1988	0	0	0	0	48	22	0	114
19. Al Del Greco	1997	0	0	0	0	32	27	0	113
20. George Blanda	1961	0	0	0	0	64	16	0	112
Joe Nedney	2002	0	0	0	0	36	25	0	111

CAREER I	KICKOFF	RE	TURNS	(YAR	DS)		SEASON	KICK	OFF R	ETUR	NS (A)	/G.)	
Player	Years	No	Yds	Àvg	Lģ	TD	Player	Year	No	Yds	Avg	Ĺg	TD
<ol> <li>Bobby Jancik</li> </ol>	1962-67	158	4,185	26.5	61	0	<ol> <li>Darius Jennings</li> </ol>	2018	22	698	31.7	94t	1
<ol><li>Derrick Mason</li></ol>	1997-04	156	3,496	22.4	101t	1	<ol><li>Ken Hall</li></ol>	1960	19	594	31.3	104t	1
<ol><li>Carl Roaches</li></ol>	1980-84	150	3,276	21.8	97t	2	3. Bobby Jancik	1962	24	726	30.3	61	0
<ol><li>Billy Johnson</li></ol>	1974-80	121	2,902	24.0	81t	2	Bobby Jancik	1963	45	1,317	29.3	53	0
<ol><li>Marc Mariani</li></ol>	2010-13,16	118	2,838	24.1	98t	1	<ol><li>Chris Carr</li></ol>	2008	35	984	28.1	52	0
<ol><li>Mel Gray</li></ol>	1995-97	111	2,592	23.4	88	0	<ol><li>Carl Roaches</li></ol>	1981	28	769	27.5	96t	1
<ol><li>Adam Jones</li></ol>	2005-06	63	1,648	26.2	85	0	7. Billy Johnson	1974	29	785	27.1	67	0
<ol><li>Zeke Moore</li></ol>	1967-77	64	1,618	25.3	92t	1	8. Derrick Mason	2000	42	1,132	27.0	66	0
9. Darius Reynaud	2012-13	68	1,595	23.5	105t	1	<ol><li>Bob Gresham</li></ol>	1973	27	723	26.8	103t	1
<ol><li>Willie Drewrey</li></ol>	1985-93	75	1,581	21.1	50	0	10. Adam Jones	2005	43	1,127	26.2	85	0
11. Allen Pinkett	1986-91	80	1,577	19.7	48	0	11. Linzy Cole	1971	32	834	26.1	45	0
12. Jerry LeVias	1969-70	64	1,538	24.0	87	0	12. Adam Jones	2006	20	521	26.1	70	0
13. Bobby Wade	2005-06	50	1,194	23.9	48	0	13. Bobby Jancik	1966	34	875	25.7	53	0
14. Billy Cannon	1960-63	46	1,186	25.8	88t	1	14. Steve Brown	1983	31	795	25.6	93t	1
15. Leonard Harris	1987-93	53	1,130	21.3	63	0	15. Marc Mariani	2010	60	1,530	25.5	98t	1
16. Leon Washington	2013-14	47	1,219	25.9	95	0	16. Billy Johnson	1977	25	630	25.2	76t	1
17. Chris Carr	2008	35	984	28.1	52	0	17. Alvin Haymond	1973	28	703	25.1	47	0
18. Mike Archie	1996-98	46	961	20.9	50	0	18. Jerry LeVias	1969	38	940	24.7	87	0
19. Bob Gresham	1973-74	36	903	25.1	103t	1	19. Willie Drewrey	1985	26	642	24.7	50	0
20. Willie Tullis	1981-84	38	886	23.3	95t	1	20. Zeke Moore	1968	32	787	24.6	45	0

<b>CAREER PUNT RETURNS (YARDS)</b>								SEASC	N PL	JNT RE	TUF	RNS (	AVG.	)	
Player	Years	No	FC	Yds	Avg	Ĺg	TD	Player	Year	No	FC	Yds	Avg	Ĺg	TD
<ol> <li>Billy Johnson</li> </ol>	1974-80	155	21	2,040	13.2	87t	5	Billy Johnson	1977	35	8	539	15.4	87t	2
<ol><li>Derrick Mason</li></ol>	1997-04	182	94	1,590	8.7	69t	2	<ol><li>Billy Johnson</li></ol>	1975	40	1	612	15.3	83t	3
<ol><li>Carl Roaches</li></ol>	1980-84	151	31	1,095	7.3	68	0	3. Billy Johnson	1974	30	3	409	13.6	49	0
<ol><li>Marc Mariani</li></ol>	2010-13,16	102	57	1,054	10.3	87t	2	<ol><li>Darius Reynaud</li></ol>	2012	31	17	410	13.2	81t	2
<ol><li>Willie Drewrey</li></ol>	1985-93	104	45	771	7.4	25	0	<ol><li>Derrick Mason</li></ol>	2000	51	17	662	13.0	69t	1
<ol><li>Adam Jones</li></ol>	2005-06	63	11	712	11.3	90t	4	<ol><li>Adam Jones</li></ol>	2006	34	3	440	12.9	90t	3
<ol><li>Mel Gray</li></ol>	1995-97	69	45	652	9.4	40	0	7. Marc Mariani	2010	27	17	329	12.2	87t	1
<ol><li>Bobby Jancik</li></ol>	1962-67	67	-	647	9.7	82	1	<ol><li>Justin McCareins</li></ol>	2003	29	17	330	11.4	58t	1
<ol><li>Darius Reynaud</li></ol>	2012-13	49	25	545	11.1	81t	2	<ol><li>Marc Mariani</li></ol>	2011	46	18	490	10.7	79t	1
10. Jerry LeVias	1969-70	60	19	505	8.4	46	0	10. Billy Johnson	1976	38	9	403	10.6	46	0
11. Kenny Johnson	1986-89	73	32	488	6.7	26	0	11. Mel Gray	1995	30	20	303	10.1	20	0
12. Adoree' Jackson	2017-20	53	19	464	8.8	46	0	12. Chris Carr	2008	32	20	323	10.1	44	0
13. Justin McCareins	2001-08	37	21	403	10.9	58t	1	13. Chester Rogers	2021	30	20	293	9.8	55	0
14. Ernest Givins	1986-94	56	-	397	7.1	78t	1	14. Chris Davis	2007	31	12	293	9.5	39	0
15. Larry Carwell	1967-68	36	6	381	10.6	54	0	15. Adam Jones	2005	29	8	272	9.4	52t	1
<ol><li>Dexter McCluster</li></ol>	2014-15	46	29	372	8.1	48	0	16. Mel Gray	1996	22	15	205	9.3	40	0
17. Fred Glick	1961-66	44	-	326	7.4	-	0	Adoree' Jackson	2018	16	9	148	9.3	26	0
18. Chris Carr	2008	32	20	323	10.1	44	0	18. Dexter McCluster	2015	24	15	217	9.0	37	0
19. Chris Davis	2007-08	33	13	299	9.1	39	0	19. Fred Glick	1963	19	-	171	9.0	22	0
20. Chester Rogers	2021	30	20	293	9.8	55	0	20. Willie Drewrey	1985	24	10	215	9.0	23	0





			C	AREER	PUNTII	NG (PI	UNTS)		
Player	Years	Punt	Blk	Yds	Avg	TÈ	In20 <sup>*</sup>	Lg	NetAvg
<ol> <li>Brett Kern</li> </ol>	2009-21	923	5	42,333	45.9	48	373	79	40.8
<ol><li>Craig Hentrich</li></ol>	1998-09	861	1	36,926	42.9	95	295	78	37.2
<ol><li>Jim Norton</li></ol>	1960-68	522	7	21,961	42.1	-	-	79	-
<ol><li>Cliff Parsley</li></ol>	1977-82	431	3	17,136	39.8	33	85	62	32.3
<ol><li>Dan Pastorini</li></ol>	1971-79	316	1	12,530	39.7	-	-	74	-
<ol><li>Greg Montgomery</li></ol>	1988-93	310	6	13,529	43.6	35	74	77	36.6
<ol><li>Lee Johnson</li></ol>	1985-87	212	0	8,739	41.2	20	53	66	35.1
8. John James	1982-84	198	1	7,878	39.8	15	36	56	32.4
9. Ryan Stonehouse	2022-24	191	3	10,020	52.5	23	71	75	41.9
10. Rich Camarillo	1994-95	173	1	7,280	42.1	17	61	60	35.7
11. Reggie Roby	1996-97	140	1	6,022	43.0	8	50	68	36.7

**SEASON PUNTING (AVERAGE)** 

Player	Year	Punt	Blk	Yds	Avg	ТВ	In20	Lg	NetAvg
1. Ryan Stonehouse	2022	90	0	4,779	53.1	9	30	74	44.0
2. Ryan Stonehouse	2023	53	1	2,812	53.1	10	28	74	43.9
<ol><li>Brett Kern</li></ol>	2017	75	0	3,728	49.7	5	28	74	44.6
<ol><li>Brett Kern</li></ol>	2012	81	2	3,855	47.6	5	30	71	40.4
<ol><li>Brett Kern</li></ol>	2015	88	0	4,175	47.4	1	34	61	40.3
<ol><li>Craig Hentrich</li></ol>	1998	69	0	3,258	47.2	11	18	71	39.2
<ol><li>Brett Kern</li></ol>	2019	78	0	3,672	47.1	2	37	70	43.1
Brett Kern	2018	74	1	3,483	47.1	3	39	62	41.7
<ol><li>Greg Montgomery</li></ol>	1992	53	2	2,487	46.9	9	14	66	37.3
10. Brett Kern	2014	88	1	4,118	46.8	7	28	79	40.8
11. Brett Kern	2020	37	0	1,695	45.8	3	22	66	41.5
12. Greg Montgomery	1993	54	0	2,462	45.6	5	13	77	39.1

CAF	REER IN	ITER	CEPTIC	ONS		SEA	SON I	NTERC	EPTI	ONS	
Player	Years	No	Yds	Avg	Lg	TD	Player	Year	No	Yds	Avg
<ol> <li>Jim Norton</li> </ol>	1960-68	45	592	13.2	56	1	<ol> <li>Fred Glick</li> </ol>	1963	12	180	15.0
<ol><li>Cris Dishman</li></ol>	1988-96	31	348	11.2	43	1	Mike Reinfeldt	1979	12	205	17.1
<ol><li>Fred Glick</li></ol>	1961-66	30	390	13.0	45	1	<ol><li>Miller Farr</li></ol>	1967	10	264	26.4
<ol><li>Kevin Byard</li></ol>	2016-23	27	333	12.3	33	1	4. W.K. Hicks	1965	9	156	17.3
Tony Banfield	1960-65	27	224	8.3	58	0	Ken Houston	1971	9	220	24.4
W.K. Hicks	1964-69	27	457	16.9	62	0	Jim Norton	1961	9	150	16.7
Darryll Lewis	1991-98	27	540	20.0	98t	5	7. Kevin Byard	2017	8	130	16.3
<ol><li>Mike Reinfeldt</li></ol>	1976-83	26	375	14.4	39	0	Tony Banfield	1961	8	136	17.0
<ol><li>Michael Griffin</li></ol>	2007-15	25	328	13.1	83t	1	Pete Jaquess	1964	8	141	17.6
Ken Houston	1967-72	25	650	26.0	78	9	Richard Johnson	1990	8	100	12.5
11. Zeke Moore	1967-77	24	444	18.5	74	2	Jim Norton	1962	8	75	9.4
12. Willie Alexander	1971-79	23	379	16.5	95t	1	12. Tony Banfield	1963	7	21	3.0
Samari Rolle	1998-04	23	349	15.2	81t	1	Michael Griffin	2008	7	172	24.6
14. Marcus Robertson	1991-00	22	428	19.5	69	0	Jim Norton	1965	7	52	7.4
15. Gregg Bingham	1973-84	21	279	13.3	54	0	Marcus Robertson	1993	7	137	19.6
16. Keith Bulluck	2000-09	19	192	10.1	35	1	Samari Rolle	2000	7	140	20.0
Miller Farr	1967-69	19	416	21.9	67	5	Jack Tatum	1980	7	100	14.3
18. Steve Brown	1983-90	18	264	14.7	44t	1	18.(15 tied with 6)				
19. Andre Dyson	2001-04	16	260	16.3	51t	3					
Bubba McDowell	1989-94	16	190	11.9	26t	1					
Chris Hope	2006-11	16	266	16.6	61t	1					

	<b>CAREER SAC</b>	CKS*
Player	Years	No
<ol> <li>Elvin Bethea</li> </ol>	1968-83	105.0
<ol><li>Ray Childress</li></ol>	1985-95	75.5
<ol><li>Jesse Baker</li></ol>	1979-87	66.0
<ol> <li>William Fuller</li> </ol>	1986-93	59.0
<ol><li>Sean Jones</li></ol>	1988-93	57.5
<ol><li>Jevon Kearse</li></ol>	1999-03, 08-09	52.0
<ol><li>Jurrell Casey</li></ol>	2011-19	51.0
<ol><li>Robert Brazile</li></ol>	1975-84	48.0
9. Harold Landry III	2018-24	46.5
10. Ted Washington	1973-82	45.0
11. Derrick Morgan	2010-18	44.5
12. Kyle Vanden Bosch	n 2005-09	38.5
13. Curley Culp	1974-80	31.0

		SEASON	SACKS*
Pla	ayer	Year	No
1.	Elvin Bethea	1973	17.0
2.	Jesse Baker	1979	15.5
3.	William Fuller	1991	15.0
4.	Elvin Bethea	1976	14.5
	Jevon Kearse	1999	14.5
6.	Elvin Bethea	1971	13.0
	Ray Childress	1992	13.0
	Sean Jones	1993	13.0
9.	Jason Babin	2010	12.5
	Sean Jones	1990	12.5
	Kyle Vanden Bosch	2005	12.5
	•		

<sup>\*</sup> Individual sacks did not become an official statistic until 1982.

<sup>\*</sup> Individual sacks did not become an official statistic until 1982.





TD

48t

98t 

83t

81t

# **CAREER TACKLES (SINCE 1974)**

#### **Player** Years No Gregg Bingham Robert Brazile 1973-84 1,970 1,281 1975-84 3. Keith Bulluck 2000-09 1,265 4. Michael Griffin 2007-15 912 5. Ted Washington 1973-82 907 6. Al Smith 1987-96 877 7. John Grimsley 1984-90 836 788 8. Blaine Bishop 1993-01 9. Ray Childress 1985-95 784 10. Steve Kiner 1974-78 738

# **SEASON TACKLES (SINCE 1974)**

	OLAGGIA	IAOILEO	10111
Pla	ayer	Year	` No
1.	Gregg Bingham	1978	223
2.	Gregg Bingham	1980	212
3.	Gregg Bingham	1974	206
4.	Gregg Bingham	1979	203
5.	John Grimsley	1986	199
6.	Robert Abraham	1984	198
7.	Gregg Bingham	1976	191
8.	Gregg Bingham	1977	190
9.	Gregg Bingham	1975	185
	Robert Brazile	1978	185

YEA	R-B	Y-Y	$\mathbf{E}\Lambda$	RL	ΕAΙ	DERS

	YEAK-DY-YEAK LEAUEKS														
		RUS	HING				Year	Player	A	tt	Yds	Avg	L	.g	TD
Year	Player	Att	Yds	Avg	Lg	TD	2014	Bishop Sankey	15	2	569	3.7	2	22	2
1960	Billy Cannon	152	644	4.2	<b></b>	1	2015	Antonio Andrews	14	3	520	3.6	3	88	3
1961	Billy Cannon	200	948	4.7	61t	6	2016	DeMarco Murray	29	3 1,	287	4.4	7	5t	9
1962	Charles Tolar	244	1,012	4.1	25	7	2017	Derrick Henry	17	6	744	4.2	7	5t	5
1963	Charles Tolar	194	659	3.4	33	3	2018	Derrick Henry	21	5 1,	059	4.9	99	9t	12
1964	Sid Blanks	145	756	5.2	91t	6	2019	Derrick Henry	30	3 1,	540	5.1	74	4t	16
1965	Ode Burrell	130	528	4.1	63	3	2020	Derrick Henry	37	8 2,	027	5.4	94	4t	17
1966	Ode Burrell	122	406	3.3	45	0	2021	Derrick Henry	21	9	937	4.3	70	6t	10
1967	Hoyle Granger	236	1,194	5.1	67t	6	2022	Derrick Henry	34	9 1,	538	4.4	5	6	13
1968	Hoyle Granger	202	848	4.2	47	7	2023	Derrick Henry	28	0 1,	167	4.2	6	9	12
1969	Hoyle Granger	186	740	4.0	23	3		•							
1970	Joe Dawkins	124	517	4.0 4.2	49t	2			D	ASSI	NG				
1971	Robert Holmes	112	323	2.9	31	4	V	Diaman				D-1	TD	Luci	
1972	Fred Willis	134	461	3.4	43	0	Year	Player	Att	Cmp	Yds	Pct	TD	Int	Avg
1972	Fred Willis	171	579	3.4	25	4	1960	George Blanda	363	169	2,413	46.6	24	22	6.7
1973		122	413	3.4	20	5	1961	George Blanda	362	187	3,330	51.7	36	22	9.2
1974	Willie Rodgers						1962	George Blanda	418	197	2,810	47.1	27	42	6.7
	Ronnie Coleman	175	790	4.5	46t	5	1963	George Blanda	423	224	3,003	52.9	24	25	7.0
1976	Ronnie Coleman	171	684	4.0	39	2	1964	George Blanda	505	262	3,282	51.9	17	27	6.4
1977	Ronnie Coleman	185	660	3.6	22	5	1965	George Blanda	442	186	2,542	42.1	20	30	5.8
1978	Earl Campbell	302	1,450	4.8	81t	13	1966	George Blanda	271	122	1,764	45.0	17	21	6.4
1979	Earl Campbell	368	1,697	4.6	61t	19	1967	Pete Beathard	231	94	1,114	40.7	9	14	4.8
1980	Earl Campbell	373	1,934	5.2	55t	13	1968	Pete Beathard	223	105	1,559	47.1	7	16	6.9
1981	Earl Campbell	361	1,376	3.9	43	10	1969	Pete Beathard	370	180	2,455	48.6	10	21	6.4
1982	Earl Campbell	157	538	3.4	22	2	1970	Charley Johnson	281	144	1,652	51.2	7	12	5.9
1983	Earl Campbell	322	1,301	4.0	42	12	1971	Dan Pastorini	270	127	1,702	47.0	7	21	6.3
1984	Larry Moriarty	189	785	4.2	51	6	1972	Dan Pastorini	299	144	1,711	48.2	7	11	5.7
1985	Mike Rozier	133	462	3.5	30	8	1973	Dan Pastorini	290	154	1,482	53.1	5	17	5.1
1986	Mike Rozier	199	662	3.3	19t	4	1974	Dan Pastorini	247	140	1,571	56.7	10	10	6.4
1987	Mike Rozier	229	957	4.2	41	3	1975	Dan Pastorini	342	163	2,053	47.7	14	16	6.0
1988	Mike Rozier	251	1,002	4.0	28	10	1976	Dan Pastorini	309	167	1,785	53.5	10	10	5.7
1989	Alonzo Highsmith	128	531	4.1	25	4	1977	Dan Pastorini	319	169	1,987	53.0	13	18	6.2
1990	Lorenzo White	168	702	4.2	22	8	1978	Dan Pastorini	368	199	2,473	54.1	16	17	6.7
1991	Allen Pinkett	171	720	4.2	32	9	1979	Dan Pastorini	324	163	2,090	50.3	14	18	6.5
1992	Lorenzo White	265	1,226	4.6	44	7	1980	Ken Stabler	454	293	3,202	64.5	13	28	7.0
1993	Gary Brown	195	1,002	5.1	26	6	1981	Ken Stabler	285	165	1,988	57.9	14	18	6.9
1994	Lorenzo White	191	757	4.0	33	3	1982	Archie Manning	125	66	877	52.8	6	6	7.0
1995	Rodney Thomas	251	947	3.8	74t	5	1983	Oliver Luck	217	124	1,375	57.1	8	13	6.3
1996	Eddie George	335	1,368	4.1	76	8	1984	Warren Moon	450	259	3,338	57.6	12	14	7.4
1997	Eddie George	357	1,399	3.9	30	6	1985	Warren Moon	377	200	2,709	53.1	15	19	7.2
1998	Eddie George	348	1,294	3.7	37t	5	1986	Warren Moon	488	256	3,489	52.5	13	26	7.2
1999	Eddie George	320	1,304	4.1	40	9	1987	Warren Moon	368	184	2,806	50.0	21	18	7.6
2000	Eddie George	403	1,509	3.7	35t	14	1988	Warren Moon	294	160	2,327	54.4	17	8	7.9
2001	Eddie George	315	939	3.0	27	5	1989	Warren Moon	464	280	3,631	60.3	23	14	7.8
2002	Eddie George	343	1,165	3.4	35	12	1990	Warren Moon	584	362	4,689	62.0	33	13	8.0
2003	Eddie George	312	1,031	3.3	27	5	1991	Warren Moon	655	404	4,690	61.7	23	21	7.2
2004	Chris Brown	220	1,067	4.9	52	6	1992	Warren Moon	346	224	2,521	64.7	18	12	7.3
2005	Chris Brown	224	851	3.8	38t	5	1993	Warren Moon	520	303	3,485	58.3	21	21	6.7
2006	Travis Henry	270	1,211	4.5	70t	7		Billy Joe Tolliver							
2007	LenDale White	303	1,110	3.7	28	7	1994	,	240	121	1,287	50.4	6 17	7	5.4
2007	Chris Johnson	251	1,110	4.9	66t	9	1995	Chris Chandler	356	225	2,460	63.2	17	10	6.9
2009	Chris Johnson	358	2,006	5.6	91t	14	1996	Chris Chandler	320	184	2,099	57.5	16	11	6.6
2009	Chris Johnson	316	1,364	4.3	76t	11	1997	Steve McNair	415	216	2,665	52.0	14	13	6.4
2010	Chris Johnson	262	1,047	4.0	48t	4	1998	Steve McNair	492	289	3,228	58.7	15	10	6.5
							1999	Steve McNair	331	187	2,179	56.5	12	8	6.6
2012	Chris Johnson	276	1,243	4.5	94t	6	2000	Steve McNair	396	248	2,847	62.6	15	13	7.2
2013	Chris Johnson	279	1,077	3.9	30t	6	2001	Steve McNair	431	264	3,350	61.3	21	12	7.8
							1								





Year	Player	Att	Cmp	Yds	Pct	TD	Int	Avg
2002	Steve McNair	492	301	3,387	61.2	22	15	6.9
2003	Steve McNair	400	250	3,215	62.5	24	7	8.0
2004	Billy Volek	357	218	2,486	61.1	18	10	7.0
2005	Steve McNair	476	292	3,161	61.3	16	11	6.6
2006	Vince Young	357	184	2,199	51.5	12	13	6.2
2007	Vince Young	382	238	2,546	62.3	9	17	6.7
2008	Kerry Collins	415	242	2,676	58.3	12	7	6.5
2009	Vince Young	259	152	1,879	58.7	10	7	7.3
2010	Kerry Collins	278	160	1,823	57.6	14	8	6.6
2011	Matt Hasselbeck	518	319	3,571	61.6	18	14	6.9
2012	Jake Locker	314	177	2,176	56.4	10	11	6.9
2013	Ryan Fitzpatrick	350	217	2,454	62.0	14	12	7.0
2014	Zach Mettenberger	179	107	1,412	59.8	8	7	7.9
2015	Marcus Mariota	370	230	2,818	62.2	19	10	7.6
2016	Marcus Mariota	451	276	3,426	61.2	26	9	7.6
2017	Marcus Mariota	453	281	3,232	62.0	13	15	7.1
2018	Marcus Mariota	331	228	2,528	68.9	11	8	7.6
2019	Ryan Tannehill	286	201	2,742	70.3	22	6	9.6
2020	Ryan Tannehill	481	315	3,819	65.5	33	7	7.9
2021	Ryan Tannehill	531	357	3,734	67.2	21	14	7.0
2022	Ryan Tannehill	325	212	2,536	65.2	13	6	7.8
2023	Will Levis	255	149	1,808	58.4	8	4	7.1

Player	No	Yds	Avg	Lg	TD
Derrick Mason	79	1,012	12.8	40	5
Derrick Mason	95	1,303	13.7	50t	8
Derrick Mason	96	1,168	12.2	37t	7
Drew Bennett	58	738	12.7	55t	4
Drew Bennett	46	737	16.0	39	3
Justin Gage	55	750	13.6	73	2
Roydell Williams	55	719	13.1	48	4
Bo Scaife (TE)	58	561	9.7	44	2
Chris Johnson (RB)	50	503	10.1	69t	2
Chris Johnson (RB)	44	245	5.6	25	1
Nate Washington	74	1,023	13.8	57	7
Kendall Wright	64	626	9.8	38	4
Kendall Wright	94	1,079	11.5	45	2
Delanie Walker	63	890	14.1	68	4
Delanie Walker	94	1,088	11.6	61t	6
Rishard Matthews	65	945	14.5	60	9
Delanie Walker	65	800	12.3	47	7
Delanie Walker	74	807	10.9	42	3
Corey Davis	65	891	13.7	51	4
A.J. Brown	52	1,051	20.2	91t	8
A.J. Brown	70	1,075	15.4	73t	11
A.J. Brown	63	869	13.8	57t	5
Robert Woods	53	527	9.9	41	2
DeAndre Hopkins	75	1,057	14.1	61t	7
	Derrick Mason Derrick Mason Derrick Mason Derrick Mason Drew Bennett Justin Gage Roydell Williams Bo Scaife (TE) Chris Johnson (RB) Chris Johnson (RB) Nate Washington Kendall Wright Kendall Wright Delanie Walker Delanie Walker Rishard Matthews Delanie Walker Corey Davis A.J. Brown A.J. Brown Robert Woods	Derrick Mason         79           Derrick Mason         95           Derrick Mason         96           Drew Bennett         58           Drew Bennett         46           Justin Gage         55           Roydell Williams         55           Bo Scaife (TE)         58           Chris Johnson (RB)         40           Nate Washington         74           Kendall Wright         64           Kendall Wright         94           Delanie Walker         63           Delanie Walker         94           Rishard Matthews         65           Delanie Walker         65           Delanie Walker         74           Corey Davis         65           A.J. Brown         52           A.J. Brown         63           Robert Woods         53	Derrick Mason         79         1,012           Derrick Mason         95         1,303           Derrick Mason         96         1,168           Drew Bennett         58         738           Drew Bennett         46         737           Justin Gage         55         750           Roydell Williams         55         719           Bo Scaife (TE)         58         561           Chris Johnson (RB)         50         503           Chris Johnson (RB)         44         245           Nate Washington         74         1,023           Kendall Wright         64         626           Kendall Wright         94         1,079           Delanie Walker         63         890           Delanie Walker         94         1,088           Rishard Matthews         65         945           Delanie Walker         74         807           Corey Davis         65         891           A.J. Brown         52         1,051           A.J. Brown         70         1,075           A.J. Brown         63         869           Robert Woods         53         527	Derrick Mason         79         1,012         12.8           Derrick Mason         95         1,303         13.7           Derrick Mason         96         1,168         12.2           Drew Bennett         58         738         12.7           Drew Bennett         46         737         16.0           Justin Gage         55         750         13.6           Roydell Williams         55         719         13.1           Bo Scaife (TE)         58         561         9.7           Chris Johnson (RB)         50         503         10.1           Chris Johnson (RB)         44         245         5.6           Nate Washington         74         1,023         13.8           Kendall Wright         64         626         9.8           Kendall Wright         94         1,079         11.5           Delanie Walker         63         890         14.1           Delanie Walker         94         1,088         11.6           Rishard Matthews         65         945         14.5           Delanie Walker         74         807         10.9           Corey Davis         65         891         13.	Derrick Mason         79         1,012         12.8         40           Derrick Mason         95         1,303         13.7         50t           Derrick Mason         96         1,168         12.2         37t           Drew Bennett         58         738         12.7         55t           Drew Bennett         46         737         16.0         39           Justin Gage         55         750         13.6         73           Roydell Williams         55         719         13.1         48           Bo Scaife (TE)         58         561         9.7         44           Chris Johnson (RB)         50         503         10.1         69t           Chris Johnson (RB)         44         245         5.6         25           Nate Washington         74         1,023         13.8         57           Kendall Wright         64         626         9.8         38           Kendall Wright         94         1,079         11.5         45           Delanie Walker         63         890         14.1         68           Delanie Walker         94         1,088         11.6         61t <t< td=""></t<>

# **RECEIVING**

INCCLIVING											
Year	Player	No	Yds	Avg	Lg	TD					
1960	Bill Groman	72	1,473	20.5	80t	12					
1961	Charlie Hennigan	82	1,746	21.3	80t	12					
1962	Charlie Hennigan	54	867	16.1	75t	8					
1963	Charlie Hennigan	61	1,051	17.2	83t	10					
1964	Charlie Hennigan	101	1,546	15.3	53t	8					
1965	Ode Burrell (RB)	55	650	11.8	52t	4					
1966	Charles Frazier	57	1,129	19.8	79t	12					
1967	Hoyle Granger (RB)	31	300	9.6	43	3					
1968	Alvin Reed (TE)	46	747	16.2	60	5					
1969	Alvin Reed (TE)	51	664	13.0	43	2					
1970	Alvin Reed (TE)	47	604	12.9	34	2					
1971	Jim Beirne ` ´	38	550	14.5	40	1					
1972	Fred Willis (RB)	45	297	6.6	27	2					
1973	Fred Willis (RB)	57	371	6.5	50	1					
1974	Ken Burrough	36	492	13.7	51	2					
1975	Ken Burrough	53	1,063	20.1	77t	8					
1976	Ken Burrough	51	932	18.2	69	7					
1977	Ken Burrough	43	816	19.0	85t	8					
1978	Ken Burrough	47	624	13.3	44	2					
1979	Ken Burrough	40	752	18.8	55t	6					
1980	Mike Barber (TE)	59	712	12.1	79t	5					
1981	Ken Burrough	40	668	16.7	71t	7					
1982	Dave Casper (TE)	36	573	15.9	38	6					
1983	Tim Smith	83	1,176	14.2	47t	6					
1984	Tim Smith	69	1,141	16.5	75t	4					
1985	Butch Woolfolk (RB)	80	814	10.2	80t	4					
1986	Drew Hill	65	1,112	17.1	81t	5					
1987	Ernest Givins	53	933	17.6	83t	6					
1988	Drew Hill	72	1,141	15.8	57t	10					
1989	Drew Hill	66	938	14.2	50	8					
1990	Haywood Jeffires	74	1,048	14.2	87t	8					
	Drew Hill	74	1,019	13.8	57	5					
1991	Haywood Jeffires	100	1,181	11.8	44	7					
1992	Haywood Jeffires	90	913	10.1	47	9					
1993	Webster Slaughter	77	904	11.7	41	5					
1994	Webster Slaughter	68	846	12.4	57	2					
	Haywood Jeffires	68	783	11.5	50	6					
1995	Haywood Jeffires	61	684	11.2	35t	8					
1996	Frank Wycheck (TE)	53	511	9.6	29	6					
1997	Frank Wycheck (TE)	63	748	11.9	42	4					
1998	Frank Wycheck (TE)	70	768	11.0	38	2					
1999	Frank Wycheck (TE)	69	641	9.3	35	2					
2000	Frank Wycheck (TE)	70	636	9.1	26	4					
2001	Derrick Mason \	73	1,128	15.5	71t	9					

TD							
12			SCO	RING			
12	Year	Player	TD	PAT	FG	Tot	
8	1960	George Blanda	4	46	15	115	
10	1961	George Blanda	0	64	16	112	
8	1962	George Blanda	0	48	11	81	
4	1963	George Blanda	0	37	9	64	
12	1964	George Blanda	0	38	13	76	
3	1965	George Blanda	0	28	11	61	
5	1966	George Blanda	0	39	16	87	
2	1967	John Wittenborn	0	30	14	72	
2	1968	Wayne Walker	0	26	8	50	
1	1969	Roy Gerela	0	29	19	86	
2	1970	Roy Gerela	0	23	18	77	
1	1971	Mark Moseley	0	25	16	73	
2	1972	Skip Butler	0	12	16	51	
8	1973	Skip Butler	0	15	21	66	
7	1974	Skip Butler	0	29	9	56	
8	1975	Skip Butler	0	31	18	85	
2	1976	Skip Butler	0	24	16	72	
6	1977	Toni Fritsch	0	19	12	55	
5	1978	Earl Campbell (RB)	13	0	0	78	
7	1979	Earl Campbell (RB)	19	0	0	114	
6	1980	Toni Fritsch	0	26	19	83	
6	1981	Toni Fritsch	0	32	15	77	
4	1982	Dave Casper (TE)	6	0	0	36	
4	1983	Florian Kempf	0	33	17	84	
5	1984	Joe Cooper	0	13	11	46	
6	1985	Tony Zendejas	0	29	21	92	
10	1986	Tony Zendejas	0	28	22	94	
8	1987	Tony Zendejas	0	32	20	92	
8	1988	Tony Zendejas	0	48	22	114	
5	1989	Tony Zendejas	0	40	25	115	
7	1990	Lorenzo White (RB)	12	0	0	72	
9	1991	lan Howfield	0	25	13	64	
5	1992	Al Del Greco	0	41	21	104	
2	1993	Al Del Greco	0	39	29	126	
6	1994	Al Del Greco	0	18	16	66	
8	1995	Al Del Greco	0	33	27	114	
6	1996	Al Del Greco	0	35	32	131	
4	1997	Al Del Greco	0	32	27	113	
2	1998	Al Del Greco	0	28	36	136	
2	1999	Al Del Greco	0	43	21	106	
4	2000	Al Del Greco	0	37	27	118	
9	2001	Joe Nedney	0	34	20	94	
		-					





Year	Player	TD	PAT	FG	Tot	1	Year	Player	No	Yds	Avg	Lg	TD
2002	Joe Nedney	0	36	25	111		2003	Jake Schifino	35	703	20.1	39	0
2003	Gary Anderson	0	42	27	123		2004	Jason McAddley	38	849	22.3	45	0
2004	Gary Anderson	0	37	17	88		2005	Pacman Jones	43	1,127	26.2	85	0
2005	Rob Bironas	0	30	23	99		2006	Bobby Wade	50	1,194	23.9	48	0
2006	Rob Bironas	0	32	22	98		2007	Michael Griffin	18	422	23.4	48	0
2007	Rob Bironas	0	28	35	133		2008	Chris Carr	35	984	28.1	52	0
2008	Rob Bironas	0	40	29	127		2009	Kenny Britt	24	523	21.8	56	0
2009	Rob Bironas	0	37	27	118		2010	Marc Mariani	60	1,530	25.5	98t	1
2010	Rob Bironas	0	38	24	110		2011	Marc Mariani	32	748	23.4	49	0
2011	Rob Bironas	0	34	29	121		2012	Darius Reynaud	53	1,240	23.4	105t	1
2012	Rob Bironas	0	35	25	110		2013	Leon Washington	16	481	30.1	95	0
2013	Rob Bironas	0	41	25	116		2014	Leon Washington	31	738	23.8	52	0
2014	Ryan Succop	0	27	19	84		2015	Dexter McCluster	13	285	21.9	32	0
2015	Ryan Succop	0	29	14	71		2016	Marc Mariani	26	560	21.5	37	0
2016	Ryan Succop	0	39	22	105		2017	Adoree' Jackson	25	578	23.1	57	0
2017	Ryan Succop	0	31	35	136		2018	Darius Jennings	22	698	31.7	94t	1
2018	Ryan Succop	0	28	26	106		2019	Kalif Raymond	18	403	22.4	45	0
2019	Derrick Henry (RB)	18	0	0	108		2020	Kalif Raymond	15	275	18.3	30	0
2020	Derrick Henry (RB)	17	0	0	104		2021	Chester Rogers	14	282	20.1	37	0
2021	Randy Bullock	0	42	26	120		2022	Hassan Haskins	19	414	21.8	37	0
2022	Randy Bullock	0	28	17	79		2023	Tyjae Spears	13	270	20.8	33	0
2023	Nick Folk	0	28	29	115								
	1/101/		DET! 15					PU	INT R	ETUR	NS		

	_			_			PONT RETURNS								
	KICKOFF RETURNS							Year Player No Yds				Avg Lg TD			
Year	Player	No	Yds	Avg	Lg	TD	1960	Billy Cannon	4	96	24.0	51	0		
1960	Ken Hall	19	594	31.3	104t	1	1961	Billy Cannon	9	70	7.8	20	0		
1961	Billy Cannon	18	439	24.4	47	0	1962	Bobby Jancik	14	164	11.7	21	0		
1962	Bobby Jancik	24	726	30.3	61	0	1963	Bobby Jancik	13	145	11.2	56	0		
1963	Bobby Jancik	45	1,315	29.3	53	0	1964	Bobby Jancik	14	220	15.7	82t	1		
1964	Ode Burrell	17	449	26.4	93t	1	1965	Bobby Jancik	12	85	7.1	25	0		
1965	Bobby Jancik	18	430	23.9	43	0	1966	Ode Burrell	8	76	9.5	29	0		
1966	Bobby Jancik	34	875	25.7	53	0	1967	Larry Carwell	9	154	17.1	54	0		
1967	Zeke Moore	14	405	28.9	92	1	1968	Sid Blanks	22	179	8.1	39	0		
1968	Zeke Moore	32	787	24.6	45	0	1969	Jerry LeVias	35	292	8.3	46	0		
1969	Jerry LeVias	38	940	24.7	87	0	1970	Jerry LeVias	25	213	8.5	33	0		
1970	Jerry LeVias	26	598	23.0	37	0	1971	Linzy Cole	14	107	7.6	31	0		
1971	Linzy Cole	32	834	26.1	45	0	1972	Ken Houston	25	148	5.9	33	0		
1972	Willie Rodgers	17	335	19.7	31	0	1973	Jeff Severson	16	126	7.9	74	0		
1973	Bob Gresham	27	723	26.8	103t	1	1974	Billy Johnson	30	409	13.6	49	0		
1974	Billy Johnson	29	785	27.1	67	0	1975	Billy Johnson	40	612	15.3	83t	3		
1975	Billy Johnson	33	798	24.2	81t	1	1976	Billy Johnson	39	397	10.2	46	0		
1976	Billy Johnson	26	579	22.2	53	0	1977	Billy Johnson	35	539	15.4	87t	2		
1977	Billy Johnson	25	630	25.2	76t	1	1978	Ronnie Coleman	16	142	8.9	32	0		
1978	Johnnie Dirden	32	780	24.4	60	0	1979	Richard Ellender	31	203	6.5	36	0		
1979	Richard Ellender	24	514	21.4	35	0	1980	Carl Roaches	47	384	8.2	68	0		
1980	Carl Roaches	37	746	20.2	46	0	1981	Carl Roaches	39	296	7.6	40	0		
1981	Carl Roaches	28	769	27.5	96t	1	1982	Carl Roaches	19	104	5.5	25	0		
1982	Carl Roaches	21	441	21.0	45	0	1983	Carl Roaches	20	159	8.0	23	0		
1983	Steve Brown	31	795	25.6	93t	1	1984	Carl Roaches	26	152	5.8	18	0		
1984	Carl Roaches	30	679	22.6	49	0	1985	Willie Drewrey	24	215	9.0	23	0		
1985	Willie Drewrey	26	642	24.7	52	0	1986	Willie Drewrey	25	262	7.7	25	0		
1986	Willie Drewrey	25	500	20.0	32	0	1987	Kenny Johnson	24	196	8.2	26	0		
	Allen Pinkett	26	519	20.0	<i>4</i> 8	0	1988	Kenny Johnson	30	170	5.7	16	0		
1987	Curtis Duncan	28	546	19.5	62	0	1989	Kenny Johnson	19	122	6.4	19	0		
1988	Leonard Harris	34	678	19.9	56	0	1990	Gerald McNeil	30	172	5.7	26	0		
1989	Kenny Johnson	21	372	17.7	39	0	1991	Pat Coleman	22	138	6.3	24	0		
1990	Gerald McNeil	27	551	20.4	64	0	1992	Webster Slaughter	20	142	7.1	20	0		
1991	Allen Pinkett	26	508	19.5	41	0	1993	Willie Drewrey	41	275	6.7	18	0		
1992	Pat Coleman	14	290	20.7	28	0	1994	Ernest Givins	37	210	5.7	78t	1		
1993	Willie Drewrey	15	293	19.5	34	0	1995	Mel Gray	30	303	10.1	20	0		
1994	Todd McNair	23	481	20.9	44	0	1996	Mel Gray	22	205	9.3	40	0		
1995	Mel Gray	53	1,183	22.3	54	0	1997	Mel Gray	17	144	8.5	30	0		
1996	Mel Gray	50	1,224	24.5	88	0	1998	Derrick Mason	31	228	7.4	25	0		
1997	Derrick Mason	26	551	21.2	54	0	1999	Derrick Mason	26	225	8.7	65t	1		
1998	Mike Archie	42	913	21.7	50	0	2000	Derrick Mason	51	662	13.0	69t	1		
1999	Derrick Mason	41	805	19.6	41	0	2001	Derrick Mason	20	128	6.4	20	0		
2000	Derrick Mason	42	1,132	27.0	66	0	2002	John Simon	13	113	8.7	30	0		
2001	Derrick Mason	34	748	22.0	101t	1	2003	Justin McCareins	29	330	11.4	58t	1		
2002	John Simon	20	371	18.6	29	0	2004	Derrick Mason	24	93	3.9	13	0		





Year Player

Year	Player	No	Yds	Avq	Lg	TD
2005	Pacman Jones	29	272	9.4	52t	1
2006	Pacman Jones	34	440	12.9	90t	3
2007	Chris Davis	31	293	9.5	39	0
2008	Chris Carr	32	323	10.1	44	0
2009	Alvin Pearman	11	112	10.2	18	0
2010	Marc Mariani	27	329	12.2	87t	1
2011	Marc Mariani	46	490	10.7	79t	1
2012	Darius Reynaud	31	410	13.2	81t	2
2013	Darius Reynaud	18	135	7.5	35	0
2014	Dexter McCluster	22	155	7.0	48	0
2015	Dexter McCluster	24	217	9.0	37	0
2016	Marc Mariani	29	235	8.1	18	0
2017	Adoree' Jackson	34	290	8.5	46	0
2018	Adoree' Jackson	16	148	9.3	26	0
2019	Adam Humphries	12	78	6.5	21	0
2020	Kalif Raymond	23	208	9.0	40	0
2021	Chester Rogers	30	293	9.8	55	0
2022	C.J. Board	14	147	10.5	19	0
2023	Eric Garror	21	159	7.6	15	0

# **INTERCEPTIONS**

	1141	NOLF		13		
Year	Player	No	Yds	Avg	Lg	TD
1960	Mark Johnston (CB)	4	42	10.5	33	0
	Dennit Morris (LB)	4	32	8.0	26	0
	Julian Spence (S)	4	5	1.3	5	0
1961	Jim Norton (S)	9	150	16.7	36	0
1962	Jim Norton (S)	8	75	9.4	36	0
1963	Fred Glick (S)	12	180	15.0	40	1
1964	Pete Jaguess (CB)	8	141	17.6	98t	1
1965	W.K. Hicks (CB)	9	156	17.3	31	0
1966	Jim Norton (S)	4	125	31.3	56	0
	Fred Glick (S)	4	47	11.8	41	0
1967	Miller Farr (CB)	10	264	26.4	67	3
1968	Ken Houston (S)	5	160	32.0	66t	2
1969	Miller Farr (CB)	6	48	8.0	35	0
1970	Zeke Moore (CB)	6	85	14.2	32	0
1971	Ken Houston (S)	9	220	24.4	48t	4
1972	Bob Atkins (S)	2	37	18.5	34	0
1312	John Charles (S)	2	6	3.0	6	0
1973	Guy Roberts (LB)	4	55	13.8	27	0
1973	Jeff Severson (S)	4	24	6.0	19	0
1074		6	85	14.2	36	0
1974 1975	Bob Atkins (S) Zeke Moore (CB)	5	137	27.4	74	0
1975	` ,	5	103	20.6	50	
	C.L. Whittington (S)	5 5				0
1977	Mike Reinfeldt (S)		78	15.6	30	0
1978	Willie Alexander (CB)	5	51	10.2	29	0
1979	Mike Reinfeldt (S)	12	205	17.1	39	0
1980	Jack Tatum (S)	7	100	14.3	35	0
1981	Greg Stemrick (CB)	3	94	31.3	38	0
	Carter Hartwig (DB)	3	78	26.0	36	0
1982	Robert Brazile (LB)	1	31	31.0	31	0
	Gregg Bingham (LB)	1	8	8.0	8	0
	Vernon Perry (S)	1	8	8.0	8	0
1983	Willie Tullis (DB)	5	65	13.0	44	0
1984	Willie Tullis (DB)	4	48	12.0	22	0
1985	Steve Brown (CB)	5	41	8.2	22	0
1986	Allen Lyday (S)	3	24	8.0	24	0
	Patrick Allen (CB)	3	20	6.7	18	0
1987	Keith Bostic (S)	6	-14	-2.3	7	0
1988	Jeff Donaldson (S)	4	29	7.3	23	0
1989	Steve Brown (CB)	5	54	10.8	41	0
1990	Richard Johnson (CB)	8	100	12.5	35	1
1991	Cris Dishman (CB)	6	61	10.2	43	0
1992	Jerry Gray (CB)	6	24	4.0	22	0
1993	Marcus Robertson (S)	7	137	19.6	69	0
1994	Darryll Lewis (CB)	5	57	11.4	20	0
1995	Darryll Lewis (CB)	6	145	24.2	98t	1
1996	Darryll Lewis (CB)	5	103	20.6	53	1

1997	Darryll Lewis (CB)	5	115	23.0	47t	1
	Marcus Robertson (S)	5	127	25.4	48	0
1998	Darryll Lewis (CB)	4	40	10.0	33	0
1999	Samari Rolle (CB)	4	65	16.3	30	0
2000	Samari Rolle (CB)	7	140	20.0	81t	1
2001	Andre Dyson (CB)	3	36	12.0	36	0
	Samari Rolle (CB)	3	3	1.0	3	0
2002	Lance Schulters (S)	6	56	9.3	28	0
2003	Samari Rolle (CB)	6	141	23.5	52	0
2004	Andre Dyson (CB)	6	135	22.5	44	0
2005	Reynaldo Hill (CB)	3	88	29.3	52t	1
2006	Chris Hope (S)	5	105	21.0	61t	1
2007	Keith Bulluck (LB)	5	63	12.6	35	0
2008	Michael Griffin (S)	7	172	24.6	83t	1
2009	Cortland Finnegan (CB)	5	194	38.8	80	1
2010	Michael Griffin (S)	4	50	12.5	28	0
2011	Michael Griffin (S)	2	0	0.0	0	0
	Jason McCourty (CB)	2	52	26.0	30	0
2012	Michael Griffin (S)	4	59	14.8	33	0
00.10	Jason McCourty (CB)	4	29	7.3	28	0
2013	Alterraun Verner (CB)	5	68	13.6	34	1
2014	Jason McCourty (CB)	3	0	0.0	0	0
2015	Zach Brown (LB)	2	45	22.5	45	0
0040	Coty Sensabaugh (CB)	2	42	21.0	26t	1
2016	Perrish Cox (CB)	3	3	1.0	3	0
2017	Kevin Byard (S)	8	130	16.3	33	0
2018	Kevin Byard (S)	4	1	0.3	1	0
2019	Kevin Byard (S)	5 4	79	15.8	28	0
2020	Malcolm Butler (CB)	-	111	27.8	68	0
2021	Amani Hooker (S)	<b>4</b> 5	<b>11</b> 66	<b>2.8</b> 13.2	<b>6</b> 24t	<b>0</b> 1
2021 2022	Kevin Byard (S)	5 4	57	14.3	28	0
2022	Kevin Byard (S)	2	12	6.0	10	0
2023	Sean Murphy-Bunting (CB)	2	12	0.0	10	U

No

Yds

Avg

# **SACKS**

		SACKS
Year	Player	Total
1960	Don Floyd (DE)	4
1961	Doug Cline (LB)	6
1962	Ed Husmann (DT)	10
1963	Ed Husmann (DT)	5
	Gary Cutsinger (DE)	5
1964	Ed Husmann (DT)	4
	Don Floyd (DE)	4
1965	Gary Cutsinger (DE)	7
1966	Gary Cutsinger (DE)	5
1967	George Rice (DT)	6
1968	Pat Holmes (DE)	6
1969	Elvin Bethea (DE)	14
1970	Elvin Bethea (DE)	9.5
1971	Elvin Bethea (DE)	13
1972	Mike Tilleman (DT)	12
1973	Elvin Bethea (DE)	17
1974	Ted Washington (LB)	11
1975	Curly Culp (DT)	11.5
1976	Elvin Bethea (DE)	14.5
1977	James Young (DE)	7.5
1978	Elvin Bethea (DE)	8
1979	Jesse Baker (DE)	15.5
1980	Mike Stensrud (DE)	7
1981	Jesse Baker (DE)	10
1982	Jesse Baker (DE)	7.5
1983	Jesse Baker (DE)	5.5
1984	Jesse Baker (DE)	11
1985	Jesse Baker (DE)	5.5
1986	Ray Childress (DE)	5
1987	Ray Childress (DE)	6
1988	Ray Childress (DE)	8.5
	William Fuller (DE)	8.5
1989	Ray Childress (DE)	8.5





Year Player

Year	Player	Total	
1990	Sean Jones (DE)	12.5	
1991	William Fuller (DE)	15	
1992	Ray Childress (DE)	13	
1993	Sean Jones (DE)	13	
1994	Lamar Lathon (DE)	8.5	
1995	Anthony Cook (DE)	4.5	
	Henry Ford (DE)	4.5	
1996	Anthony Cook (DE)	7.5	
1997	Kenny Holmes (DÉ)	7	
	Gary Walker (DT)	7	
1998	Lonnie Marts (LB)	4	
1999	Jevon Kearse (DE)	14.5	
2000	Jevon Kearse (DE)	11.5	
2001	Jevon Kearse (DE)	10.0	
2002	Kevin Carter (DE)	10.0	
2003	Jevon Kearse (DE)	9.5	
2004	Kevin Carter (DE)	6.0	
2005	Kyle Vanden Bosch (DE)	12.5	
2006	Kyle Vanden Bosch (DE)	6.5	
2007	Kyle Vanden Bosch (DE)	12	
2008	Albert Haynesworth (DT)	8.5	
2009	Jacob Ford (DE)	5.5	
2010	Jason Babin (DE)	12.5	
2011	Karl Klug (DT)	7.0	
2012	Derrick Morgan (DE)	6.5	
2013	Jurrell Casey (DT)	10.5	
2014	Derrick Morgan (OLB)	6.5	
2015	Jurrell Casey (DT)	7.0	
	Brian Orakpo (OLB)	7.0	
2016	Brian Orakpo (OLB)	10.5	
2017	Derrick Morgan (OLB)	7.5	
2018	Jurrell Casey (DT)	7.0	
2019	Harold Landry III (OLB)	9.0	
2020	Harold Landry III (OLB)	5.5	
2021	Harold Landry III (OLB)	12.0	
2022	Denico Autry (OLB)	8.0	
2023	Denico Autry (DL)	11.5	

Icui	I luyer	0010	7,00,01	Iotai
1980	Gregg Bingham (LB)	112	100	212
1981	Gregg Bingham (LB)	112	60	172
1982	Daryl Hunt (LB)	61	24	85
1983	Gregg Bingham (LB)	87	48	135
1984	Robert Abraham (LB)	106	92	198
1985	Avon Riley (LB)	80	67	147
1986	John Grimsley (LB)	112	87	199
1987	Al Smith (LB)	46	56	102
1988	John Grimsley (LB)	70	45	115
1989	John Grimsley (LB)	73	30	103
1990	Al Smith (LB)	78	26	104
1991	Al Smith (LB)	101	45	146
1992	Al Smith (LB)	70	52	122
1993	Al Smith (LB)	67	28	95
1994	Al Smith (LB)	97	45	142
1995	Blaine Bishop (S)	75	22	97
1996	Blaine Bishop (S)	73	36	100
1997	Barron Wortham (LB)	61	36	97
1998	Joe Bowden (LB)	88	57	145
1999	Blaine Bishop (S)	83	30	113
	Eddie Robinson (LB)	64	49	113
2000	Randall Godfrey (LB)	97	72	169
2001	Randall Godfrey (LB)	79	32	111
2002	Keith Bulluck (LB)	116	64	180
2003	Keith Bulluck (LB)	110	61	171
2004	Keith Bulluck (LB)	108	63	171
2005	Keith Bulluck (LB)	106	44	150
2006	Keith Bulluck (LB)	107	54	161
2007	David Thornton (LB)	97	43	140
2008	Keith Bulluck (LB)	83	37	120
2009	Stephen Tulloch (LB)	95	37	132
2010	Stephen Tulloch (LB)	121	48	169
2011	Jordan Babineaux (S)	81	36	117
2012	Akeem Ayers (LB)	79	31	110
2013	Bernard Pollard (S)	93	49	142
2014	Wesley Woodyard (LB)	66	68	134
2015	Avery Williamson (LB)	79	58	137
2016	Avery Williamson (LB)	76	73	149
2017	Wesley Woodyard (LB)	104	68	172
2018	Wesley Woodyard (LB)	85	39	124
2019	Rashaan Evans (LB)	84	55	139
2020	Kevin Byard (S)	79	32	111
2021	Kevin Byard (S)	58	30	88
2022	Kevin Byard (S)	69	37	106
2023	Azeez Al-Shaair (LB)	84	79	163

Solo

Assist

Total

# TACKLES (SINCE 1974)

Year	Player	Solo	Assist	Iotai	
1974	Gregg Bingham (LB)	128	78	206	
1975	Gregg Bingham (LB)	110	75	185	
1976	Gregg Bingham (LB)	100	91	191	
1977	Gregg Bingham (LB)	95	95	190	
1978	Gregg Bingham (LB)	109	114	223	
1979	Gregg Bingham (LB)	100	103	203	

# INDIVIDUAL RECORDS: SERVICE

er of Games Played in Regular Season	160	Ray Childress, 1985-95	135	Keith Bulluck,
977: 14 games	159	Mike Munchak, 1982-93	134	Gregg Bingha
981,1983–1986, 1988–2020: 16 games	157	Keith Bulluck, 2000-09	128	Eddie George
games	152	Benji Olson, 1998-2007		-
5 games	151	Al Del Greco, 1991-2000	Most Cor	nsecutive Game
resent: 17 games	148	Michael Roos, 2005-14	61	Morgan Cox,
	147	Robert Brazile, 1975-84	44	Chig Okonky
easons	146	Ted Thompson, 1975-84	27	Harold Landr
Bruce Matthews, 1983-2001	145	Zeke Moore, 1967-77	27	Arden Key, 2
Elvin Bethea, 1968-83	144	Rob Bironas, 2005-13	27	Nick Folk, 20
Brad Hopkins, 1993-2005	144	Ken Burrough, 1971-81		
Brett Kern, 2009-21	141	Michael Griffin, 2007-15	Most Cor	nsecutive Game
Gregg Bingham, 1973-84	141	Warren Moon, 1984-93	229	Bruce Matthew
Mike Munchak, 1982-93			147	Robert Brazile
Craig Hentrich, 1998-09	Most Ga	mes Played, Active	135	Elvin Bethea,
	977: 14 games 981,1983–1986, 1988–2020: 16 games games 5 games resent: 17 games  easons  Bruce Matthews, 1983-2001 Elvin Bethea, 1968-83 Brad Hopkins, 1993-2005 Brett Kern, 2009-21 Gregg Bingham, 1973-84 Mike Munchak, 1982-93	977: 14 games 159 981,1983–1986, 1988–2020: 16 games 157 games 152 5 games 151 resent: 17 games 148 easons 146 Bruce Matthews, 1983-2001 145 Elvin Bethea, 1968-83 144 Brad Hopkins, 1993-2005 144 Gregg Bingham, 1973-84 141 Mike Munchak, 1982-93	977: 14 games 981,1983–1986, 1988–2020: 16 games 157 158 159 157 158 159 157 159 150 150 150 150 150 150 151 150 151 150 150	977: 14 games       159       Mike Munchak, 1982-93       134         981,1983–1986, 1988–2020: 16 games       157       Keith Bulluck, 2000-09       128         152       Benji Olson, 1998-2007       151       Al Del Greco, 1991-2000       Most Col         153       Michael Roos, 2005-14       61       61       61         154       Robert Brazile, 1975-84       44       64       64         155       Bruce Matthews, 1983-2001       145       Zeke Moore, 1967-77       27       27         Elvin Bethea, 1968-83       144       Rob Bironas, 2005-13       27         Brad Hopkins, 1993-2005       144       Ken Burrough, 1971-81       Most Col         Brett Kern, 2009-21       141       Michael Griffin, 2007-15       Most Col         Gregg Bingham, 1973-84       141       Warren Moon, 1984-93       229         Mike Munchak, 1982-93       147

Harold Landry III, 2018-24 6 Jeffery Simmons, 2019-24 6 Amani Hooker, 2019-24

**Most Games Played** Bruce Matthews, 1983-2001 210 Elvin Bethea, 1968-83 197 Brett Kern. 2009-21 194 Brad Hopkins, 1993-2005 Craig Hentrich, 1998-2009 177 173 Gregg Bingham, 1973-84

# Most Games Played, Active

91 Harold Landry III, 2018-24 77 Jeffery Simmons, 2019-24 76 Amani Hooker, 2019-24 Nick Westbrook-Ikhine, 2020-24 71

#### Most Consecutive Games Played

Bruce Matthews, 1987-2001 232 Brett Kern, 2009-21 177 147 Robert Brazile, 1975-84 146 Craig Hentrich, 1998-2007 144 Rob Bironas, 2005-13 135 Beau Brinkley, 2012-20 135 Elvin Bethea, 1968-77

## k, 2000-09 nam, 1973-81 je, 1996-2003

#### nes Played, Active

x, 2021-24 wo, 2022-24 dry III, 2023-24 2023-24 2023-24

#### nes Started

ews, 1987-2001 ile, 1975-84 135 Elvin Bethea, 1968-77 134 Gregg Bingham, 1973-81 128 Eddie George, 1996-2003 127 Keith Bulluck, 2001-09

#### Most Consecutive Games Started, Active

23 Peter Skoronski, 2023-24 11 Harold Landry III, 2023-24

# **INDIVIDUAL RECORDS: SCORING**

#### Most Seasons Leading Team

9 Rob Bironas, 2005-13 9 Al Del Greco, 1992-2000 7 George Blanda, 1960-66 5 Ryan Succop, 2014-18 5 Tony Zendejas, 1985-90

### **Most Consecutive Seasons Leading Team**

Rob Bironas, 2005-13 9 Al Del Greco, 1992-2000 7 George Blanda, 1960-66 5 Ryan Succop, 2014-18 5 Tony Zendejas, 1985-89

# **POINTS**

#### Career

1,060

1,032 Rob Bironas, 2005-13 (315 PAT, 239 FG) 598 George Blanda, 1960-66 (4 TD, 301 PAT, 91 FG) Derrick Henry, 2016-2023 (93 TD. 2 562

Al Del Greco, 1991-2000 (322 PAT,

Tony Zendejas, 1985-90 (197 PAT, 548

529 Ryan Succop, 2014-19 (178 PAT, 117 FG)

Eddie George, 1996-2003 (74 TD, 3

two-point) 438 Earl Campbell, 1978-84 (73 TD)

# Season

450

136 Ryan Succop, 2017 (31 PAT, 35 FG) 136 Al Del Greco, 1998 (28 PAT, 36 FG) 133 Rob Bironas, 2007 (28 PAT, 35 FG)

131 Al Del Greco, 1996 (35 PAT, 32 FG) 127 Rob Bironas, 2008 (40 PAT, 29 FG)

126 Al Del Greco, 1993 (39 PAT, 29 FG) 123 Gary Anderson, 2003 (42 PAT, 27

FG)

## Most Seasons, 100 or More Points

Al Del Greco. 1992-93. 1995-2000 7 Rob Bironas, 2007-13

3 Ryan Succop, 2016-18 2 George Blanda, 1960-61 2 Tony Zendejas, 1988-89

2 Derrick Henry, 2019-20

## Season, Rookie

92 Tony Zendejas, 1985 (29 PAT, 21 86

Roy Gerela, 1969 (29 PAT, 19 FG) 72

Bill Groman, 1960 (12 TD)

# Game

Billy Cannon, @ N.Y. Titans, 30 12/10/61 (5 TD)

26 Rob Bironas, @ Hou., 10/21/07 (8 FG, 2 PAT)

George Blanda, vs. L.A. Chargers, 26 9/18/60 (3 TD, 5 PAT, 1 FG)

#### Game, Opponent

Art Powell, @ Oakland, 12/22/63 24 24 Corey Dillon, @ Cincinnati, 12/4/97

19 Robbie Gould, @ San Francisco, 12/17/17

19 Cody Parkey, @ Philadelphia, 11/23/14

19 Horst Muhlmann, vs. Cincinnati, 12/17/72

#### Most Consecutive Games Scoring

67 Al Del Greco, 1994-00 46 Rob Bironas, 2006-08

# **TOUCHDOWNS**

#### Career

Derrick Henry, 2016-23 93 74 Eddie George, 1996-2003 73 Earl Campbell, 1978-84 58 Chris Johnson, 2008-13 51 Charlie Hennigan, 1960-66 48 Kenny Burrough, 1971-81 Ernest Givins, 1986-94

#### Season

Earl Campbell, 1979 19 Derrick Henry, 2019 18 18 Bill Groman, 1961

#### Game 5

Billy Cannon, @ N.Y. Titans, 12/10/61

#### Game, Opponent

Art Powell, @ Oakland, 12/22/63 4 4 Bob Hayes, @ Dallas, 12/20/70

4 Corey Dillon, @ Cincinnati, 12/4/97 3

21 times, last by Antonio Brown, @ Pittsburgh, 11/16/17

#### Most Consecutive Team Games Scoring TD

Bill Groman, 1961 8

6 DeMarco Murray, 2016

5 Derrick Henry, 2020 5 Derrick Henry, 2019

5 Hoyle Granger, 1967





# INDIVIDUAL RECORDS: SCORING

Ken Burrough, 1977
 Earl Campbell, 1979
 Earl Campbell, 1983
 Chris Sanders, 1995
 Eddie George, 1998-99
 Kenny Britt, 2010

# **POINTS AFTER TOUCHDOWNS**

Career	
322	Al Del Greco, 1991-2000
315	Rob Bironas, 2005-13
301	George Blanda, 1960-66
197	Tony Zendejas, 1985-90
178	Ryan Succop, 2014-19
149	Toni Fritsch, 1977-81

Season	
64	George Blanda, 1961
48	George Blanda, 1962
	Tony Zendejas, 1988

Game

7

8	George Blanda, vs. N.Y. Titans, 10/14/62
7	George Blanda, @ Denver, 11/5/61
7	George Blanda, vs. N.Y. Titans, 11/19/61
7	George Blanda, @ Oakland, 12/22/63

	12/9/90	
Most Made	, Opponent,	Game

O 3 L 111	aac, Opponent, Came
8	Stephen Gostkowski, @ New
	England, 10/18/09
7	Jake Bates, @ Detroit, 10/27/24
7	Mason Crosby, @ Green Bay,

Teddy Garcia, vs. Cleveland,

- 12/23/12 7 Cotton Davidson, @ Oakland, 12/22/63
- 7 Horst Muhlmann, vs. Cincinnati, 12/17/72
- 7 Jim Breech, @ Cincinnati, 12/17/89
- 7 Sebastian Janikowski, @ Oakland, 9/29/02
- 7 Lawrence Tynes, vs. Kansas City, 12/13/04

#### **Most Consecutive PATs**

3
000
-04
3

#### **Most Two-Point Conversions, Career**

3	Eddie George, 1996-2003
3	Haywood Jeffires, 1987-95
3	Steve McNair, 1995-2005
3	Ryan Tannehill, 2019-2022

#### Most Two-Point Conversions, Season

3 Haywood Jeffires, 1994

#### Most Two-Point Conversions, Game

1 38 times, last by **Nick Westbrook- Ikhine** at Miami, 12/11/23 (pass)

# Most Two-Point Conversions, Opponent, Game

2 Charles Johnson @ Pittsburgh, 11/1/98 (pass, pass)

# Most Defensive Two-Point Conversions, Game

Amani Hooker vs. Indianapolis, 12/3/23

#### **FIELD GOALS**

#### Most Attempted, Career

295	Al Del Greco, 1991-2000
279	Rob Bironas, 2005-13
187	George Blanda, 1960-66
163	Tony Zendejas, 1985-90
140	Ryan Succop, 2014-19
122	Skip Butler, 1972-77

# Most Attempted, Season

42	Ryan Succop, 2017
40	Roy Gerela, 1969
39	Al Del Greco, 1998
39	Rob Bironas, 2007
38	Al Del Greco, 1996
37	Tony Zendejas, 1989
35	Al Del Greco, 1997

#### Most Attempted, Game

8	Rob Bironas, @ Houston, 10/21/07
6	George Blanda, vs. N.Y. Titans,
	10/9/60
6	George Blanda, vs. Denver, 9/14/63
6	Skip Butler, @ Cleveland, 10/12/75
6	Al Del Greco, vs. Atlanta, 12/5/93
6	Stephen Gostkowski, @ Minnesota,
	9/27/20

# Most Attempted, Opponent, Game

,
Tom Dempsey, Philadelphia
11/12/72

- Roy Gerela, Pittsburgh, 12/9/73Jim Breech, @ Cincinnati, 11/1/87
- 6 John Carney, @ San Diego, 9/19/93
- 6 Sebastian Janikowski, @ Oakland, 11/24/13
- 6 Cody Parkey, @ Philadelphia, 11/23/14
- 6 Blair Walsh, Minnesota, 9/11/16
- 6 Robbie Gould, @ San Francisco, 12/17/17
- 6 Justin Tucker, Baltimore, 10/15/23

#### Most Made, Career

USL IVIA	USI Made, Gareer		
246	Al Del Greco, 1991-2000		
239	Rob Bironas, 2005-13		
117	Ryan Succop, 2014-19		
117	Tony Zendejas, 1985-90		
91	George Blanda, 1960-66		
81	Toni Fritsch, 1977-81		

# Most Made, Season

36	Al Del Greco, 1998
35	Ryan Succop, 2017
35	Rob Bironas, 2007
32	Al Del Greco, 1996
29	Nick Folk, 2023
29	Al Del Greco, 1993
29	Rob Bironas, 2008
29	Rob Bironas 2011

#### Most Made, Game

* 8	Rob Bironas, @ Houston, 10/21/07
6	Stephen Gostkowski, @ Minnesota,
	9/27/20

- 5 Nick Folk, @ Miami, 9/30/24
- 5 Nick Folk, @ New Orleans, 9/10/23
- 5 Ryan Succop, vs. Indianapolis, 10/16/17
- 5 Al Del Greco, @ Philadelphia, 12/3/2000
- 5 Roy Gerela, vs. Miami, 9/28/69
- \* Denotes NFL Record

#### Most Made, Opponent, Game

6	Justin Tucker, Baltimore, 10/15/2	3
6	Robbie Gould, @ San Francisco	,
	12/17/17	

- Tom Dempsey, vs. Philadelphia, 11/12/72
- John Carney, @ San Diego, 9/19/93
  9 times, last by **Nick Folk**, @ New
  - England, 11/28/21

#### Most Consecutive Field Goals Made

031 001	iscoulive i icia coais ma
20	Nick Folk, 2023-24
20	Nick Folk, 2023
20	Al Del Greco, 1998-99
20	Rob Bironas, 2007-08
20	Rob Bironas, 2010
20	Rob Bironas, 2011-12
19	Ryan Succop, 2016-17
19	Rob Bironas, 2007
18	Al Del Greco, 1995-96
16	Ryan Succop, 2017
15	Rvan Succop. 2014-15

# Most Consecutive Games With Field Goal Made

Rob Bironas, 2009-10
Rob Bironas, 2006-07
Rob Bironas, 2011-12
Al Del Greco, 1998
Gary Anderson, 2003
Rob Bironas, 2008
George Blanda, 1964-65
George Blanda, 1966
Ryan Succop, 2016-17

# Longest Field Goal

60	Rob Bironas, vs. Indianapolis,
	12/3/06
56	Al Del Greco, vs. San Francisco,
	10/27/96
56	Rob Bironas, @ Denver, 11/19/07
55	Stephen Gostkowski,
	@ Minnesota, 9/27/20
55	Rob Bironas, vs. Denver, 10/3/10
55	Rob Bironas, vs. Houston, 12/29/13
55	George Blanda, vs. San Diego,

- 12/3/61 54 Stephen Gostkowski, @ Minnesota, 9/27/20
- George Blanda, @ Oakland, 11/11/62
- 54 Skip Butler, @ Buffalo, 9/19/76
- 54 Al Del Greco, vs. Kansas City, 9/20/92
- 54 Ryan Succop, @ Buffalo, 10/7/18

#### Longest Field Goal, Opponent

64 Matt Prater, @ Denver, 12/8/13





# INDIVIDUAL RECORDS: SCORING

56	Jason Myers, @ Jacksonville, 12/24/16
56	Jason Elam, Denver, 11/26/95
55	Chris Bahr, @ Cincinnati, 9/23/79
55	Matt Stover, Cleveland, 11/17/91
54	(seven times, last by Ka'imi
	Fairbairn, Houston, 12/17/23)

#### Highest Field Goal Percentage, Career (100 made)

85.7	Rob Bironas, 2005-13, (239 of 279)
83.6	Ryan Succop, 2014-19 (117 of 140)
00.4	110 10 1001 0000 (010 f

83.4 Al Del Greco, 1991-2000, (246 of 295)

Season	
96.7	Nick Folk, 2023 (29 of 30)
92.3	Al Del Greco, 1998 (36 of 39)
92.3	Rob Bironas, 2010 (24 of 26)
91.7	Ryan Succop, 2016 (22 of 24)
90.6	Rob Bironas, 2011 (29 of 32)
89.7	Rob Bironas, 2007 (35 of 39)
87.9	Rob Bironas, 2008 (29 of 33)
87.5	Ryan Succop, 2015 (14 of 16)
87.1	Gary Anderson, 2003 (27 of 31)
87.1	Al Del Greco, 1995 (27 of 31)

# **SAFETIES**

#### Most Safeties, Career

Elvin Bethea (1968-83) 2 James Young (1977-79)

#### Most Safeties, Game (Individual)

Many times, last by Cameron Wake at Cleveland (9/8/19), sack in end

# INDIVIDUAL RECORDS: RUSHING

Ryan Succop, 2018 (26 of 30)

#### **Most Seasons Leading Team**

8	Eddie George, 1996-2003
7	Derrick Henry, 2017-23
6	Earl Campbell, 1978-84
6	Chris Johnson, 2008-13
4	Mike Rozier 1985-90

#### **Most Consecutive Seasons Leading Team**

8	Eddie George, 1996-2003
7	Derrick Henry, 2017-23
6	Earl Campbell, 1978-83
6	Chris Johnson, 2008-13
4	Mike Rozier, 1985-88

# **ATTEMPTS**

#### Career

2,733	Eddie George, 1996-2003
2,030	Derrick Henry, 2016-23
1,979	Earl Campbell, 1978-84
1,742	Chris Johnson, 2008-13
1,000	Lorenzo White, 1988-94
910	Mike Rozier, 1985-90
907	Charles Tolar, 1960-66
773	Hoyle Granger, 1966-70, 72

Eddio Goorgo 2000

#### Season 103

Eddle George, 2000
Derrick Henry, 2020
Earl Campbell, 1980
Earl Campbell, 1979
Earl Campbell, 1981

#### Game

39	Earl Campbell, vs. Seattle, 10/11/81
38	Earl Campbell, @ Kansas City,
	10/12/80
37	Earl Campbell, vs. Cincinnati,
	10/4/81

#### Game, Opponent

unic, o	pponent
39	Corey Dillon, @ Cincinnati, 12/4/97
34	Rodney Hampton, N.Y. Giants,
	11/21/94
33	Le'Veon Bell, Pittsburgh, 11/17/14
32	Greg Pruitt, Cleveland, 12/3/81
32	Tony Collins, @ New England,
	11/28/82
32	Melvin Gordon, @ San Diego,
	11/6/16

# YARDS GAINED

Career	
10,009	Eddie George, 1996-2003
9,502	Derrick Henry, 2016-23
8,574	Earl Campbell, 1978-84
7,965	Chris Johnson, 2008-13
4,079	Lorenzo White, 1988-94
3,514	Hoyle Granger, 1966-70, 72
3,439	Steve McNair, 1995-05
3,426	Mike Rozier, 1985-90

#### Season 2 027

86.7

2,027	Derrick Henry, 2020
2,006	Chris Johnson, 2009
1,934	Earl Campbell, 1980
1,697	Earl Campbell, 1979
1,540	Derrick Henry, 2019
1,538	Derrick Henry, 2022
1,509	Eddie George, 2000
1 450	Farl Campbell 1978

## Season, Rookie

1,450	Earl Campbell, 1978
1,368	Eddie George, 1996
1,228	Chris Johnson, 2008
947	Rodney Thomas, 1995
756	Sid Blanks, 1964
652	Rob Carpenter, 1977

#### Game 250

238

212

	12/6/18
228	Chris Johnson vs. Jacksonville,
	11/1/09
219	Derrick Henry @ Houston, 10/30/22
216	Billy Cannon, @ N.Y. Titans,
	12/10/61
216	Eddie George, vs. Oakland, 8/31/97
215	Derrick Henry, at Jacksonville,
	12/13/20

Derrick Henry @ Houston, 1/3/21

Derrick Henry vs. Jacksonville,

#### 10/18/20 211 Derrick Henry, @ Houston, 12/29/19

206 Earl Campbell, @ Chicago, 11/16/80

Derrick Henry, vs. Houston,

#### Game, Opponent

246	Corey Dillon, @ Cincinnati, 12/4/97
215	Eric Dickerson, @ L.A. Rams,
	12/9/84

204	Le'Veon Bell, Pittsburgh, 11/17/14
201	James Brooks, @ Cincinnati,
	12/23/90

#### Longest Run 99

	12/6/18 (TD)
94	Derrick Henry vs. Houston, 10/18/20
	(TD)
94	Chris Johnson vs. N.Y. Jets,
	12/17/12 (TD)
91	Chris Johnson vs. Houston, 9/20/09

Derrick Henry vs. Jacksonville,

91	China donnatin va. Houston, a/20/03
	(TD)
91	Sid Blanks vs. N.Y. Jets, 12/13/64 (TD)

89	Chris Johnson vs. Jacksonville,	
	11/1/09 (TD)	

87	Marcus Mariota vs. Jacksonville,
	12/6/15 (TD)
85	Chris Johnson vs. Arizona, 11/29/09
	(TD)

	(ID)	
83	Chris Johnson @ Buffalo,	10/21/12
	(TD)	

81	Earl Campbell vs. Miami, 11/20/78
	(TD)

#### Longest Run, Opponent

	tani, opponen
97	Lamar Miller, @ Houston, 11/26/18
	(TD)
91	Wilbert Montgomery, @
	Philadelphia, 12/19/82 (TD)
80	Donald Brown, @ Indianapolis,
	12/18/11 (TD)
80	Corey Dillon at Cincinnati, 10/8/2000
	(TD)
80	Wray Carlton, vs. Buffalo, 12/5/65 (TD)
79	Bill Mathis, @ N.Y. Jets, 11/21/65

#### Most Seasons, 1,000 or More Yards

-	ocacono, i,coo el mero rarac
7	Eddie George, 1996-2000, 2002-03
6	Chris Johnson, 2008-13
5	Earl Campbell, 1978-81, 1983
5	Derrick Henry, 2018-20, 2022-23
1	Nine players, last by DeMarco
	Murray in 2016

#### Most Consecutive Seasons, 1,000 or More Yards

6	Chris Johnson, 2008-13
5	Eddie George, 1996-2000
4	Earl Campbell, 1978-81
3	Derrick Henry, 2018-20





# INDIVIDUAL RECORDS: RUSHING

2	Eddie George, 2002-03
2	Derrick Henry, 2022-23

#### Most Games, 200 or More Yards, Season

4 Earl Campbell, 1980 3 Derrick Henry, 2020

#### Most Games, 100 or More Yards, Career

Earl Campbell, 1978-84 39 38 Derrick Henry, 2016-23 36 Eddie George, 1996-03 35 Chris Johnson, 2008-13 Hoyle Granger, 1966-70, 1972 11 Mike Rozier, 1985-90 8

#### Most Games, 100 or More Yards, Season

Chris Johnson, 2009 12 Earl Campbell, 1979 11 Earl Campbell, 1980 10 10 Derrick Henry, 2020 9 Derrick Henry, 2022 8 Chris Johnson, 2010 8 Eddie George, 1997 7 Hoyle Granger, 1967 7 Earl Campbell, 1978, 1983

#### Most Consecutive Games, 100 or More Yards

Chris Johnson, 2009-10 12 Earl Campbell, 1979 7 Earl Campbell, 1980 6 5 Eddie George, 1998 5 Derrick Henry, 2022 Derrick Henry, 2021 5

# AVERAGE GAIN

#### Career (Minimum 750 attempts)

4 68 Derrick Henry (2016-23) 4.57 Chris Johnson (2008-13) 4.56 Hoyle Granger (1966-70, 1972) 4.33 Earl Campbell (1978-84) Lorenzo White (1988-94) 4.08

#### Season

Chris Johnson, 2009 5 60 5.36 Derrick Henry, 2020 5.21 Sid Blanks, 1964 Earl Campbell, 1980 5 18 Garv Brown, 1993 5.14 5.08 Derrick Henry, 2019 5.05 Hoyle Granger, 1967

#### TOUCHDOWNS

#### Career

90 Derrick Henry, 2016-23 73 Earl Campbell, 1978-84 Eddie George, 1996-2003 64 50 Chris Johnson, 2008-13 36 Steve McNair. 1995-2005 29 Lorenzo White, 1988-94 27 Mike Rozier, 1985-90

#### Season

Earl Campbell, 1979 19 17 Derrick Henry, 2020 16 Derrick Henry, 2019 LenDale White, 2008 15 14 Eddie George, 2000 14 Chris Johnson, 2009

#### Season, Rookie

13 Earl Campbell, 1978

#### Game 4

Derrick Henry, vs. Jacksonville, 12/6/18 4 Earl Campbell, vs. Miami, 11/20/78 Lorenzo White, vs. Cleveland, 4

#### 12/9/90

#### Game, Opponent

Corey Dillon, @ Cincinnati, 12/4/97 12 times, last by Marshall Faulk, @ 3 Ind., 9/4/94

#### Most Consecutive Games, Rushing Touchdown

Earl Campbell, 9/4/83-10/16/83 5 Derrick Henry, 9/27/20-11/1/20 5 Derrick Henry, 11/3/19-12/8/19 5 Earl Campbell, 9/16/79-10/14/79 5 DeMarco Murray, 10/16/16-11/13/16 4 (Nine times, last by Derrick Henry, 9/19/22-10/9/22)

# INDIVIDUAL RECORDS: PASSING

#### **Most Seasons Leading Team**

10 Warren Moon, 1984-93 9 Dan Pastorini, 1971-79 8 Steve McNair, 1997-2003, 2005

#### Most Consecutive Seasons Leading Team

10 Warren Moon, 1984-93 9 Dan Pastorini, 1971-79 7 George Blanda, 1960-66 7 Steve McNair. 1997-2003

#### **ATTEMPTS**

#### Career

4,546 Warren Moon, 1984-93 3,871 Steve McNair, 1995-2005 2.784 George Blanda, 1960-66 Dan Pastorini, 1971-79 2,767 Ryan Tannehill, 2019-23 1,853 1,765 Marcus Mariota, 2015-19 1,190 Vince Young, 2006-10 Kerry Collins, 2006-10 1,081 824 Pete Beathard, 1967-69 739 Ken Stabler, 1980-81

#### Season

655 Warren Moon, 1991 584 Warren Moon, 1990 531 Ryan Tannehill, 2021 520 Warren Moon, 1993 518 Matt Hasselbeck. 2011 505 George Blanda, 1964 492 Steve McNair, 1998 492 Steve McNair, 2002

#### Game

60

54

George Blanda, @ Buffalo, 11/1/64 68 60 George Blanda, vs. Oakland, 11/7/65

Billy Volek, @ Oakland, 12/19/04

#### Game, Opponent

68 Patrick Mahomes, @ Kansas City, 61 Colt McCoy, @ Cleveland, 10/2/11 59 Peyton Manning, @ Denver, 12/8/13 54 Matt Barkley, @ Chicago, 11/27/16 54 Blake Bortles, Jacksonville, 10/27/16 54 Matt Schaub, Houston, 12/19/10

Eric Zeier, @ Cleveland, 11/5/95

# **COMPLETIONS**

## Career

2.632 Warren Moon, 1984-93 Steve McNair, 1995-2005 2,305 1.426 Dan Pastorini, 1971-79 1,347 George Blanda, 1960-66 1,234 Ryan Tannehill, 2019-23 Marcus Mariota, 2015-19 1,110 689 Vince Young, 2006-10 613 Kerry Collins, 2006-10 458 Ken Stabler, 1980-81

#### Season

404 Warren Moon, 1991 362 Warren Moon, 1990 357 Ryan Tannehill, 2021 319 Matt Hasselbeck, 2011 Rvan Tannehill, 2020 315 303 Warren Moon, 1993 301 Steve McNair, 2002 Ken Stabler, 1980 293

#### Game

Warren Moon, vs. Dallas, 11/10/91 41 40 Billy Volek, @ Oakland, 12/19/04





# INDIVIDUAL RECORDS: PASSING

		TIVINIATE	UAL KELUKUS: PASSINU		
39	Billy Volek, @ San Diego, 10/3/04	88.5	Chris Chandler, @ Cincinnati,	Most Seas	sons, 3,000 or More Passing Yards
37	George Blanda, @ Buffalo, 11/1/64		9/24/95 (23 of 26)	6	Warren Moon, 1984-93
36	Ryan Fitzpatrick, vs. Arizona,	85.7	Ken Stabler, vs. Baltimore, 9/21/80	5	Steve McNair, 1998, 2001-03, 2005
	12/15/13		(18 of 21)	3	George Blanda, 1961, 1963-64
36	Warren Moon, vs. Seattle, 11/7/93	83.3	Ryan Tannehill, vs. L.A. Chargers,		, , , , , , , , , , , , , , , , , , , ,
			9/17/23 (20 of 24)	Most Gam	es, 400 or More Passing Yards,
Game, Op	pponent	82.6	Steve McNair, vs. Indianapolis,	Career	<b>3</b> ,
43	Patrick Mahomes, @ Kansas City,	0=10	12/8/02 (19 of 23)	4	Warren Moon, 1984-93
	11/6/22	82.6	Warren Moon, vs. Miami, 10/1/89	2	Billy Volek, 2000-06
40	Colt McCoy, @ Cleveland, 10/2/11	0_10	(19 of 23)	2	George Blanda, 1960-66
39	Peyton Manning, @ Denver, 12/8/13	82.1	Ken Stabler, @ Cleveland, 9/15/80	1	Ryan Fitzpatrick, 2013
37	Peyton Manning, @ Indianapolis,	_	(23 of 28)	1	Jacky Lee, 1960-63; 1966-67
	11/3/02	81.8	Marcus Mariota, vs. Jacksonville,	1	Steve McNair, 1995-2005
36	Tim Couch, Cleveland, 9/22/02		10/27/16 (18 of 22)		,
36	Peyton Manning, Indianapolis,	81.5	Ryan Tannehill, @ Green Bay,	Most Gam	es, 400 or More Passing Yards,
	10/11/09		10/17/22 (22 of 27)	Season	<b>3</b> ,
36	Drew Brees, New Orleans, 12/11/11	81.0	Ryan Tannehill, @ Indianapolis,	2	Billy Volek, 2004
36	Patrick Mahomes, Kansas City,		10/2/22 (17 of 21)	2	George Blanda, 1961
	11/10/19		,	2	Warren Moon, 1991
36	Nick Foles, Chicago, 11/8/20		VADDE CAINED		,
			YARDS GAINED	Most Gam	es, 300 or More Passing Yards,
Consecut	tive Completions in a Game (Since	_		Career	<b>3</b> ,
1997)	(	Career		38	Warren Moon, 1984-93
19	Marcus Mariota, @ Houston,		Warren Moon, 1984-93	15	George Blanda, 1960-66
	11/26/18		Steve McNair, 1995-2005	10	Steve McNair, 1995-2005
15	Marcus Mariota, vs. Philadelphia,		George Blanda, 1960-66		
	9/30/18		Dan Pastorini, 1971-79	Most Gam	es, 300 or More Passing Yards,
			Ryan Tannehill, 2019-23	Season	,
Consecut	tive Completions to Begin a Game		Marcus Mariota, 2015-19	9	Warren Moon, 1990
(Since 19		8,098	Vince Young, 2006-10	6	Warren Moon, 1991
19	Marcus Mariota, @ Houston,	6,804	Kerry Collins, 2006-10		
	11/26/18	5,190	Ken Stabler, 1980-81	Most Cons	secutive Games, 300 or More Pass-
10	Marcus Mariota, vs. Green Bay,	5,128	Pete Beathard, 1967-69	ing Yards	
	11/13/16			4	Warren Moon, 1990
10	Steve McNair, @ New England,	Season	W 4004	3	George Blanda, 1964
	9/20/98	4,690	Warren Moon, 1991	3	Warren Moon, 1985
		4,689	Warren Moon, 1990	3	Warren Moon, 1991
COME	DI ETIONI DEDCENTACE	3,819	Ryan Tannehill, 2020	_	
COIVIE	PLETION PERCENTAGE	3,734	Ryan Tannehill, 2021	Longest P	ass Completion (All TDs)
	U. 1 500	3,631	Warren Moon, 1989	98	Will Levis (to Nick Westbrook-
•	linimum 1,500 attempts)	3,571	Matt Hasselbeck, 2011		Ikhine), vs. Minnesota, 11/17/24
66.6	Ryan Tannehill, 2019-23 (1,234 of	3,489	Warren Moon, 1986	98	Jacky Lee (to Willard Dewveall), vs.
00.0	1,853)	3,485	Warren Moon, 1993		S.D., 11/25/62
62.9	Marcus Mariota, 2015-19 (1,110 of			95	George Blanda (to Dick Compton),
50.5	1,765)	Game	M M OK O'		vs. Buffalo, 12/5/65
59.5	Steve McNair, 1995-2005 (2,305 of	527	Warren Moon, @ Kansas City,	92	Jacky Lee (to Bill Groman), vs.
	3,871)	400	12/16/90	_	Denver, 11/20/60
57.9	Warren Moon, 1984-93 (2,632 of	492	Billy Volek, @ Oakland, 12/19/04		•
F4 F	4,546)	464	George Blanda, @ Buffalo, 10/29/61	Longest P	ass Completion, Opponent (All
51.5	Dan Pastorini, 1971-79 (1,426 of	457	Jacky Lee, @ Boston, 10/13/61	TDs)	
40.4	2,767)	432	Warren Moon, vs. Dallas, 11/10/91	94	Jack Kemp (to Glenn Bass), Buffalo,
48.4	George Blanda, 1960-66 (1,347 of				10/11/64
	2,784)	Game, Op		90	John McCormick (to Bob Scarpitto),
_		446	Patrick Mahomes, @ Kansas City,		@ Den 10/17/65
Season	D T 1:11 0040 (004 5000)	440	11/6/22		
70.3	Ryan Tannehill, 2019 (201 of 286)	446	Patrick Mahomes, Kansas City,	TO	HCHDOWN BY 66E6
68.9	Marcus Mariota, 2018 (228 of 331)	405	11/10/19	10	UCHDOWN PASSES
67.2	Ryan Tannehill, 2021 (357 of 531)	425	Peyton Manning, @ Indianapolis,	0	
65.6	Cody Carlson, 1992 (149 of 227)	407	12/5/04	Career	Managa Managa 4004.00
65.5	Ryan Tannehill, 2020 (315 of 481)	407	Tom Flores, @ Oakland, 12/22/63	196	Warren Moon, 1984-93
65.2	Ryan Tannehill, 2022 (212 of 325)	406	Tony Romo, @ Dallas, 10/10/10	165	George Blanda, 1960-66
64.7	Warren Moon, 1992 (224 of 346)	397	Peyton Manning, @ Denver, 12/8/13	156	Steve McNair, 1995-2005
64.5	Ken Stabler, 1980 (293 of 454)	397	Matt Ryan, @ Atlanta, 9/29/19	96	Dan Pastorini, 1971-79
63.2	Chris Chandler, 1995 (225 of 356)	393	Andrew Luck, @ Indianapolis,	93	Ryan Tannehill, 2019-23
62.6	Steve McNair, 2000 (248 of 396)	22-	9/28/14		
		389	Drew Brees, @ New Orleans,	Season	
	n. 20 attempts)	0	11/8/15	36	George Blanda, 1961
95.7	Marcus Mariota, @ Houston,	389	Jim McMahon, @ San Diego,	33	Warren Moon, 1990
	11/26/18 (22 of 23)		9/17/89	33	Ryan Tannehill, 2020
				27	George Blanda, 1962
		t contract to the contract of			





# INDIVIDUAL RECORDS: PASSING

26	Marcus Mariota, 2016
24	Steve McNair, 2003
24	George Blanda, 1963
24	George Blanda, 1960

#### Game

7*	George Blanda, vs. N.Y. Titans,
	11/19/61

- George Blanda, vs. N.Y. Titans, 6 10/14/62
- 5 Steve McNair, vs. Jacksonville, 12/26/99
- 5 Warren Moon, at Cincinnati, 10/11/92
- 5 Warren Moon, at Cleveland, 11/18/90
- Warren Moon, vs. Cincinnati, 5 10/14/90

#### Game, Opponent

- Tom Flores, @ Oakland, 12/22/63 6 Tom Brady, @ New England, 10/18/09
- 6 Ryan Fitzpatrick, @ Houston,
- 11/30/14 5 Joe Namath, @ N.Y. Jets, 9/18/66
- 5 Craig Morton, @ Dallas, 12/20/70
- 5 Jim Kelly, Buffalo, 9/24/89
- 5 Kerry Collins,@ Oakland, 12/19/04
- 5 Ben Roethlisberger, @ Pittsburgh, 10/9/11
- 5 Blake Bortles, Jacksonville, 12/6/15

#### Most Consecutive Games, Touchdown Pass

- 23 Steve McNair 2001-2002
- 21 Warren Moon, 1990-91
- Warren Moon, 1992-93 17
- George Blanda, 1963-64 15
- 14 George Blanda, 1964-65
- Ryan Tannehill, 2020-21 14

#### HAD INTERCEPTED

#### Career

189	George Blanda, 1960-66
166	Warren Moon, 1984-93
139	Dan Pastorini, 1971-79

#### Season

42 George Blanda, 1962 28 Ken Stabler, 1980 26 Warren Moon, 1986

#### Game

George Blanda, @ Buffalo, 9/9/62 6 George Blanda, vs. Denver. 6 11/14/65

#### Game, Opponent

Joe Namath, @ N.Y. Jets, 10/15/67 6 6 Bobby Hebert, Atlanta, 12/5/93 5 Rick Norton, @ Miami, 11/23/69 5 Keith Null, St. Louis, 12/13/09 4 8 times, last by Mark Sanchez, N.Y. Jets, 12/17/12

#### Most Consecutive Passes Attempted, No INT's

205 Marcus Mariota, 2018-19 161 Kerry Collins, 2008 159 Jake Locker, 2012-13 Billy Joe Tolliver, 1994 154

#### Most Attempts, No Interceptions, Game

Warren Moon, vs. Dallas, 11/10/91

# PASSER RATING

#### Career (minimum 1,500 attempts)

97.8 Ryan Tannehill, 2019-23 89.6 Marcus Mariota, 2015-19 83.3 Steve McNair, 1995-05 80.4 Warren Moon, 1984-93 62.5 George Blanda, 1960-66

61.0 Dan Pastorini, 1971-79

#### Season (minimum 14 att. per team game)

117.5	Ryan Tannehill, 2019
106.5	Ryan Tannehill, 2020
100.4	Steve McNair, 2003
96.8	Warren Moon, 1990
95.6	Marcus Mariota, 2016
94.6	Ryan Tannehill, 2022
92.3	Marcus Mariota, 2018
91.5	Marcus Mariota, 2015
91.3	George Blanda, 1961
90.2	Steve McNair, 2001

#### Game (minimum 20 attempts)

- 158.3 Chris Chandler, @ Cincinnati, 9/24/95
- 149.8 Marcus Mariota, vs. Green Bay, 11/13/16
- Marcus Mariota, vs. Jacksonville, 148.1 10/27/16
- Marcus Mariota, @ Houston, 147.7 11/26/18
- 146.8 Steve McNair, vs. Houston, 10/12/03
- Warren Moon, @ Cleveland, 146.1
- 145.8 Ryan Tannehill, vs. Detroit, 12/20/20
- 145.7 Ryan Tannehill, vs. Jacksonville,
- Warren Moon, vs. Buffalo, 11/26/90 145.1
- 143.1 Chris Chandler, vs. Denver, 11/26/95

# INDIVIDUAL RECORDS: PASS RECEIVING

# **RECEPTIONS**

# **Most Seasons Leading Team**

- 7 Ken Burrough, 1971-81 5 Haywood Jeffires, 1987-95
- 5 Frank Wycheck, 1996-2000

#### **Most Consecutive Seasons Leading Team**

- Ken Burrough, 1974-79 6
- 5 Frank Wycheck, 1996-2000
- 4 Delanie Walker, 2014-2017
- 4 Charlie Hennigan, 1961-64
- 4 Derrick Mason, 2001-04
- 3 A.J. Brown, 2019-21 3 Alvin Reed, 1968-70

# Career

- 542 Ernest Givins, 1986-94 515 Haywood Jeffires, 1987-95
- Frank Wycheck, 1995-2003 482

- 480 Drew Hill, 1985-91 453
- Derrick Mason, 1997-2004
- 410 Charlie Hennigan, 1960-66
- 408 Ken Burrough, 1971-81

#### Season

- 101 Charlie Hennigan, 1964
- 100 Haywood Jeffires, 1991
- 96 Derrick Mason, 2004
- Derrick Mason, 2003 95
- 94 Delanie Walker, 2015
- 94 Kendall Wright, 2013
- 90 Drew Hill, 1991
- 90 Haywood Jeffires, 1992

# Game

- 13 Charlie Hennigan, @ Boston, 10/13/61
- 13 Haywood Jeffires, @ N.Y. Jets, 10/13/91

- 13 Drew Bennett, @ Oakland, 12/19/04 12 Sid Blanks, @ San Diego, 9/12/64
- 12 Charlie Hennigan, @ Buffalo, 11/1/64
- 12 Charlie Hennigan, vs. Boston, 11/29/64
- 12 Derrick Mason, vs. Baltimore, 11/12/01
- 12 Derrick Mason, @ NYG, 12/1/02
- Derrick Mason, @ San Diego, 12 10/3/04
- 12 Drew Bennett, vs. KC, 12/13/04
- 12 Kendall Wright, vs. Arizona, 12/15/13

#### Game, Opponent

- 14 Courtney Hawkins, @ Pittsburgh, 11/1/98
- 13 Priest Holmes, @ Baltimore, 10/11/98





<sup>\*</sup> Tied for NFL record

# INDIVIDUAL RECORDS: PASS RECEIVING

	IND	IVIDÚA	L RECORDS: PASS RECEIV	ING	
12	Cris Carter, @ Minnesota, 10/8/95	210	Bake Turner, N.Y. Jets, 11/10/63	5	Chris Sanders, 11/12/1995–
12	Brian Westbrook, @ Philadelphia,				12/10/1995
	11/19/06	Longest	Pass Reception (All TDs)	5	Ken Burrough, 11/6/1977-12/4/1977
12	Chad Johnson, @ Cincinnati, 11/25/07	98	Nick Westbrook-Ikhine, vs. Minnesota, 11/17/24	4	Nick Westbrook-Ikhine, 10/13/24- 11/3/2024
12	Reggie Wayne, @ Indianapolis,	98	Willard Dewveall, vs. San Diego,	4	Kenny Britt, 12/26/2010–9/18/2011
	12/30/07		11/25/62	4	Justin McCareins, 11/9/2003-
12	Jordy Nelson, @ Green Bay, 11/13/16	95 92	Dick Compton, vs. Buffalo, 12/5/65 Bill Groman, vs. Denver, 11/20/60	4	12/1/2003 Kevin Dyson, 11/4/2001–11/25/2001
12	Michael Thomas, New Orleans,			4	Willie Davis, 9/1/1996–09/29/1996
	12/22/19	Longest	Pass Reception, Opponent (All TDs)	4	Curtis Duncan, 10/25/1987–
12	Stefon Diggs, @ Buffalo, 9/19/22	94 90	Glenn Bass, Buffalo, 10/11/64 Bob Scarpitto, @ Denver 10/17/65	4	11/15/1987 Dave Casper, 9/19/1982–12/5/1982
Most Con	secutive Games, Pass Reception	86	Warrick Dunn, @ Atlanta, 11/23/03	4	Charlie Hennigan, 11/19/1961–
99	Frank Wycheck, 1996-2002	00	Transit Barri, @ raanta, 17/20/00		12/10/1961
83	Delanie Walker, 2013-19	Most Sea	asons, 1,000 or More Yards Pass		12,10,1001
82	Ernest Givins, 1988-93		g, Career		
82	Charlie Hennigan, 1960-66	4	Derrick Mason, 2001-04	KI	ECEIVING AVERAGE
80	Ken Burrough, 1971-78	3	Charlie Hennigan, 1960-66		
76	Drew Hill, 1986-91	3	Drew Hill, 1985-91	,	ninimum 200 receptions)
71	Nate Washington, 2009-13	Ū	510W 1 mi, 1000 0 1	16.9	Ken Burrough, 1971-81
63	Kendall Wright, 2012-16	Most Co	ns. Seasons, 1,000 or More Yards	16.6	Charlie Hennigan, 1960-66
58	Bob McLeod, 1961-66		c., Career	15.6	Drew Hill, 1985-91
55	Charley Frazier, 1962-68	4	Derrick Mason, 2001-04	15.1	Tim Smith, 1980-86
00	Chancy Frazion, 1002 00	2	A.J. Brown, 2019-20	15.0	Nate Washington, 2009-14
Most Sea	sons, 50 or More Pass Receptions	2	Charlie Hennigan, 1963-64	14.8	Drew Bennett, 2001-06
8	Ernest Givins, 1986-93	2	Tim Smith, 1983-84	14.6	Ernest Givins, 1986-94
6	Drew Hill, 1985-86, 1988-91		11111 Striitti, 1905-04	13.8	Corey Davis, 2017-20
6	Haywood Jeffires, 1990-95	Most Ga	mes, 100 or More Yards Pass	13.5	Derrick Mason, 1997-04
6	Frank Wycheck, 1996-2001		g, Career		
5	Delanie Walker, 2013-17	26	Charlie Hennigan, 1960-66	Season (	minimum 32 receptions per 16
5	Derrick Mason, 2000-04	24	Drew Hill, 1985-91	games)	
4	Charlie Hennigan, 1961-64	18	Ernest Givins, 1986-94	23.5	Chris Sanders, 1995
3	A.J. Brown, 2019-21	10	Emost Givino, 1000 04	23.5	Bill Groman, 1961
3	Curtis Duncan, 1990-92	Most Ga	mes, 100 or More Yards Pass	22.0	Charlie Joiner, 1971
3	Kendall Wright, 2012-14		g, Season	21.3	Charlie Hennigan, 1961
3	Rendan Wilgin, 2012-14	9	Charlie Hennigan, 1964	20.5	Bill Groman, 1960
	\\\ \DD0	9	Charle Hennigan, 1904	20.2	A.J. Brown, 2019
	YARDS			20.2	Drew Hill, 1987
			TOUCHDOWNS	20.1	Ken Burrough, 1975
Career				19.8	Charley Frazier, 1966
7,935	Ernest Givins, 1986-94	Career			
7,477	Drew Hill, 1985-91	51	Charlie Hennigan, 1960-66	,	inimum 3 receptions)
6,907	Ken Burrough, 1971-81	47	Ken Burrough, 1971-81	60.7	Bill Groman, vs. Den, 11/20/60 (3
6,823	Charlie Hennigan, 1960-66	47	Drew Hill, 1985-91		rec.)
6,119	Haywood Jeffires, 1987-95	47	Haywood Jeffires, 1987-95	46.3	Willard Dewveall, at SD, 11/25/62 (3
C		46	Ernest Givins, 1986-94	44.7	rec.)
<b>Season</b> 1,746	Charlie Hennigan, 1961	Season		44.7	Bill Groman, vs. Den, 11/05/61 (3 rec.)
1,561	Charlie Hennigan, 1964	17	Bill Groman, 1961	42.0	Ernest Givins, at Cle, 11/22/87 (3
	_	12	Bill Groman, 1960		rec.)
Game		12	Charlie Hennigan, 1961	41.3	Drew Bennett, at Ind, 12/05/04 (3
272	Charlie Hennigan, @ Boston,	12	Charles Frazier, 1966	40.7	rec.) Derrick Mason, vs. Cle, 12/02/01 (3
245	10/13/61 Haywood Jeffires, @ Kansas	Game		40.7	rec.)
	City,12/16/90	3	18 times, last by <b>DeAndre Hopkins</b> ,	40.0	Butch Woolfolk, vs. Mia, 09/08/85 (3
233	Drew Bennett, vs. Kansas City, 12/13/04		vs. Atlanta, 10/29/23		rec.)
232	Charlie Hennigan, @ Buffa-		pponent		
005	lo,10/29/61	4	Art Powell, @ Oakland,12/22/63		
225	Kenny Britt, vs. Philadelphia,	4	Bob Hayes, @ Dallas, 12/20/70		
040	10/24/10	3	13 times, last by Stefon Diggs, @		
210	Drew Hill, @ Indianapolis,12/22/85		Buffalo, 9/19/22		
Game, Op	pponent	Most Co	nsecutive Games Catching TD Pass		
247	Art Powell, @ Oakland, 12/22/63	8	Bill Groman, 10/1/1961–11/19/1961		
238	DeAndre Hopkins, @ Houston,	6	Bill Groman, 10/16/1960-11/25/1960		
	11/30/14	5	A.J. Brown, 10/13/2020-11/8/2020		
212	Don Maynard, @ N.Y. Jets, 10/20/69	5	Kenny Britt, 9/26/2010–10/24/2010		
		•		•	





18

# INDIVIDUAL RECORDS: PUNTING

#### 42.9 **PUNTS**

Career	
923	Brett Kern, 2009-21
861	Craig Hentrich, 1998-09
522	Jim Norton, 1960-68
431	Cliff Parsley, 1977-82
316	Dan Pastorini, 1971-79
310	Greg Montgomery, 1988-93
	·

Season	
96	Rich Car

marillo, 1994 93 Cliff Parsley, 1979 Cliff Parsley, 1978 91 90 Rvan Stonehouse, 2022 90 Craig Hentrich, 1999

#### Game

11 Rich Camarillo, vs. Pittsburgh, 11/6/94 11

Rich Camarillo, @ Pittsburgh, 12/3/95

10 times, last by Brett Kern, at 10 Miami, 10/8/17

## Game, Opponent

Wayne Crow, @ Oakland, 9/11/60 11 Bob Parsons, Chicago, 11/6/77 11 Mark Royals, Pittsburgh, 11/6/94 10 7 times, last by Donnie Jones, Houston, 12/2/12

#### **Longest Punt**

79 Brett Kern, vs. Indianapolis, 12/28/14

79 Jim Norton, vs. Kansas City, 11/22/64

78 Craig Hentrich, @ Pittsburgh, 1/2/2000

77 Greg Montgomery, @ San Diego, 9/19/93

# Longest Punt, Opponent

Paul Maguire, @Buffalo, 9/21/69 78 78 Marv Bateman, @Buffalo, 9/19/76 74 Chris Hanson, Jacksonville, 11/20/05

#### AVERAGE GROSS YARDS

#### Career (minimum 250 attempts)

Brett Kern, 2009-21 45 9 43.6 Greg Montgomery, 1988-93 Craig Hentrich, 1998-2009

42.1 Jim Norton, 1960-68

#### Season

53 1\* Ryan Stonehouse, 2022 53.1 Ryan Stonehouse, 2023 49.7 Brett Kern, 2017 47.6 Brett Kern, 2012

47.4 Brett Kern, 2015 47.2 Craig Hentrich, 1998

Brett Kern, 2019 47 1 47.1 Brett Kern, 2018

46.9 Greg Montgomery, 1992

Brett Kern, 2014 468

\* Denotes NFL Record

#### Game (4 punts)

Ryan Stonehouse vs. L.A. 61.2 Chargers, 9/17/23 60.5 Brett Kern, vs. Pittsburgh, 10/25/20 Greg Montgomery vs. Buffalo, 59.2 12/27/92

57.8 Ryan Stonehouse, vs. Indianapolis, 10/13/24

57.6 Greg Montgomery @ San Diego, 9/19/93

57.5 Craig Hentrich vs. Jacksonville, 11/4/01

57.3 Ryan Stonehouse @ Philadelphia, 12/4/22

57.0 Ryan Stonehouse, vs. N.Y. Giants, 9/11/22

56.8 Ryan Stonehouse, @ Tampa Bay, 11/12/23

56.8 Brett Kern vs. Seattle, 9/24/17

#### Game, Opponent (4 punts)

61.0 Jack Fox, @ Detroit, 10/27/24 58.3 Rohn Stark, @ Indianapolis, 9/13/92 55.4 Brad Maynard, vs. N.Y. Giants, 10/1/00 55.3 Dave Jennings, @ N.Y. Giants,

12/5/82

55.1 Paul Maguire, @ Buffalo, 9/21/69

Chris Jones, vs. Dallas, 9/14/14

55.0 Lee Johnson, vs. Cincinnati, 10/24/93

(SINCE 1976)

# AVERAGE NET YARDS

Career (minimum 250 attempts)

#### 40.8 Brett Kern. 2009-21

Craig Hentrich, 1998-09 37.2

Greg Montgomery, 1988-93 36.6

32.3 Cliff Parsley, 1977-82

#### Season (minimum 40 attempts per 16 games)

44.6 Brett Kern, 2017

44.0 Ryan Stonehouse, 2022

43.9 Rvan Stonehouse, 2023

43.1 Brett Kern, 2019

Brett Kern, 2018 417

40.8 Brett Kern, 2014

Brett Kern, 2021 40.4

40.4 Brett Kern, 2012

40.3 Brett Kern, 2015

39.7 Brett Kern, 2013

#### Game (minimum 4 punts)

50.2 Brett Kern @ Miami, 10/8/17 Rvan Stonehouse @ L.A. 50.0

Chargers, 11/10/24

49.8 Brett Kern vs. Kansas City, 11/10/19

49.8 Greg Montgomery vs. San Diego, 9/19/93

494 Greg Montgomery vs. Buffalo, 12/27/92

49.2 Brett Kern vs. Buffalo, 10/6/19

49.0 Brett Kern @ Jacksonville, 11/25/12

48.8 Brett Kern @ Baltimore, 11/9/14

48.7 Brett Kern vs. Houston, 10/26/14

48.6 Brett Kern @ San Diego, 9/16/12

#### Game, Opponent (minimum 4 punts)

59.5 Rohn Stark, @ Indianapolis, 9/13/92

56.2 Jack Fox, @ Detroit, 10/27/24

50.5 Logan Cooke, @ Jacksonville, 1/7/23

50.0 Pat McAfee, vs. Indianapolis, 9/27/15

49.8 Pat McAfee, @ Indianapolis, 12/9/12

Shane Lechler, vs. Oakland, 9/12/10 49.5

49.4 Matt Haack, @ Miami, 10/8/17 49.3

Josh Miller, vs. Pittsburgh, 11/21/99 49 0 Kevin Huber, @ Cincinnati, 9/21/14

48 4 Rigoberto Sanchez, vs. Indianapolis.

Pressley Harvin III, @ Pittsburgh, 48.3 11/2/23

10/13/24

# INDIVIDUAL RECORDS: PUNT RETURNS

Derrick Mason, 1998-2001

#### **Most Seasons Leading Team**

5 Carl Roaches, 1980-84

5 Derrick Mason, 1998-2001, 2004

4 Billy Johnson, 1974-80

4 Bobby Jancik. 1962-67

# Most Consecutive Seasons Leading Team

Bobby Jancik, 1962-67

5 Carl Roaches, 1980-84

Billy Johnson, 1974-80 4

**PUNT RETURNS** 

Career

4

55.0

Derrick Mason, 1997-2004 182 155 Billy Johnson, 1974-80

151 Carl Roaches, 1980-84 104 Willie Drewrey, 1985-88, 1993 102 Marc Mariani, 2010-11, 2016

Billy Johnson, 1976

# Season

38

51 Derrick Mason, 2000 47 Carl Roaches, 1980 46 Marc Mariani, 2011 41 Willie Drewrey, 1993 40 Billy Johnson, 1975 39 Carl Roaches, 1981



4



# INDIVIDUAL RECORDS: PUNT RETURNS

<u> </u>					
Game 8	Pacman Jones, @ Miami, 12/24/05	103 103	Billy Johnson, vs. N.Y. Jets, 9/18/77 Marc Mariani, @ Carolina, 11/13/11	Y	ARDAGE AVERAGE
7 7	Billy Johnson, vs. Tampa Bay, 9/12/76 Willie Drewrey, vs. Indianapolis,	101	Pacman Jones, vs. New England, 12/31/06	Career 13.2	Billy Johnson, 1974-80
	11/23/86	<b>Game, O</b> 190	Kalif Raymond, @ Detroit, 10/27/24	Season 15.4	Billy Johnson, 1977
<b>Game, Op</b> 7 7	Mike Fuller, San Diego, 12/17/78 Ron Fellows, Dallas, 12/13/82	161 154	Pete Athas, New Orleans, 10/3/76 Travis Benjamin, @ Cleveland, 9/20/15		TOUCHDOWNS
7 6	Eric Metcalf, Cleveland, 11/8/92 6 times, last by Travis Benjamin, @	133	Bruce Taylor, San Francisco, 11/15/70	Career 5	Billy Johnson, 1974-80
	Cleveland, 9/20/15	126 105	Billy Johnson, Boston, 11/5/67 Britain Covey, @ Philadelphia, 12/4/22	4	Pacman Jones, 2005-06
Career	YARDS GAINED	105	Dennis Northcutt, Cleveland, 9/22/02	Season 3	Billy Johnson, 1975
2,040 1,590	Billy Johnson, 1974-80 Derrick Mason, 1997-2004	102 100	R.W. McQuarters, Chicago, 11/14/04 Jon Staggers, Green Bay, 11/19/72	3 <b>Game</b>	Pacman Jones, 2006
1,095 1,054 771	Carl Roaches, 1980-84 Marc Mariani, 2010-11, 2016 Willie Drewrey, 1985-88, 1993	Longest 90	Punt Return (All TDs) Pacman Jones, @ Philadelphia,	2	Darius Reynaud, vs. Jacksonville (69 and 81 yards), 12/30/12
Season	willio brewiey, 1969-66, 1999	87	11/19/06 Billy Johnson, vs. Cleveland, 10/16/77	1	19 times, last by Tommie Campbell (65 yds), vs. Detroit, 9/23/12
662 612 539	Derrick Mason, 2000 Billy Johnson, 1975 Billy Johnson, 1977	87 83	Marc Mariani, vs. Washington, 11/21/10 Billy Johnson, vs. Miami, 11/16/75	Game, O <sub>l</sub> 1	pponent 16 times, last by Kalif Raymond (90 yds), @ Detroit, 10/27/24
Game					
160	Darius Reynaud, vs. Jacksonville, 12/30/12	Longest 93 90	Return, Opponent (All TDs)  Bill Baird, N.Y. Jets, 11/10/63  Kalif Raymond, @ Detroit, 10/27/24		
127	Billy Johnson, vs. Cincinnati, 10/5/75	85 83	Jon Staggers, Green Bay, 11/19/72 Phillip Buchanan, @ Oakland,		
117	Derrick Mason, vs. Cleveland, 11/19/2000	82	9/29/02 Keith Moody, Buffalo, 10/15/78		
113 110	Billy Johnson, @ San Francisco, 12/7/75	82	Corey Sawyer, Cincinnati, 9/25/94		
	Billy Johnson, vs. Cleveland, 10/16/77				
104 104	Billy Johnson, @ Cleveland, 9/22/74 Carl Roaches, @ Cincinnati, 9/28/80				

# INDIVIDUAL RECORDS: KICKOFF RETURNS

# **KICKOFF RETURNS**

# **Most Seasons Leading Team**

Billy Jancik, 1962-67 4 4 Billy Johnson, 1974-80

Carl Roaches, 1980-84 4

# **Most Consecutive Seasons Leading Team**

Billy Johnson, 1974-77 4

Career

Bobby Jancik, 1962-67 158 156 Derrick Mason, 1997-2004 150 Carl Roaches, 1980-84 Billy Johnson, 1974-80 121 Marc Mariani, 2010-11, 2016 118 111 Mel Gray, 1995-97

Season

60 Marc Mariani, 2010 53 Darius Reynaud, 2012 53 Mel Gray, 1995

50 Mel Gray, 1996

50 Bobby Wade, 2006

45 Bobby Jancik, 1963

43 Pacman Jones, 2005

42 Mike Archie, 1998

42 Derrick Mason, 2000

#### Game

8 Bobby Jancik, vs. Boston, 12/8/63 8 Bobby Jancik, @ Oakland, 12/22/63 8 Jason McAddley, vs. Denver,

12/25/04

#### Game, Opponent

8 Brian Baschnagel, Chicago, 11/6/77

8 Antonio Chatman, @ Green Bay,

12/12/04

7 Bo Roberson, @ Oakland, 12/22/63

7 Glyn Milburn, Denver, 11/26/95

David Dunn, @ Cincinnati, 9/24/95 7

Aveion Cason, @ Detroit, 11/27/08

Deji Karim, @ Jacksonville, 10/18/10

7 Michael Walker, vs. Jacksonville, 11/24/19

#### YARDS GAINED

#### Career

4,185 Bobby Jancik, 1962-67 3,496 Derrick Mason, 1997-2004

3,276 Carl Roaches, 1980-84 Billy Johnson, 1974-80

2.902

2,838 Marc Mariani, 2010-11, 2016

2,592 Mel Gray, 1995-97

#### Season

1,530 Marc Mariani, 2010

Bobby Jancik, 1963 1,317

1,240 Darius Reynaud, 2012

Mel Gray, 1996 1.224

1,194 Bobby Wade, 2006





# INDIVIDUAL RECORDS: KICKOFF RETURNS

1,132 Derrick	ay, 1995 : Mason, 2000 ın Jones, 2005
221 Bobby	Jancik, @ Oakland, 12/22/63 Jancik, vs. Boston, 12/8/63 Vashington, @ Denver, 3
Game, Opponent	
	Baschnagel, Chicago, 11/6/77 lilburn, Denver, 11/26/95

# G

168 Deji Karim, @ Jacksonville, 10/18/10 167 LaRod Stephens-Howling, Arizona,

#### Longest Kickoff Return (All TDs)

11/29/09

-	,
105	Darius Reynaud, vs. Detroit, 9/23/12
104	Ken Hall, @ N.Y. Titans, 10/23/60
103	Bob Gresham, @ Cincinnati,
	9/23/73
101	Derrick Mason, @ Cincinnati,
	11/18/01
100	Marc Mariani (16 yards) & Tommie
	Campbell (84 yards), vs. Tampa
	Bay, 11/27/11
98	Marc Mariani, vs. Denver, 10/3/10
97	Carl Roaches, vs. Pittsburgh,
	9/18/83
96	Carl Roaches, vs. Cincinnati,
	10/4/81
	. 0, ., 0 .

#### Longest Kickoff Return, Opponent (All TDs)

_		
	107	Josh Huff, @ Philadelphia, 11/23/14
	102	Jakeem Grant, @ Miami, 9/9/18
	101	Eric Metcalf, Cleveland, 12/9/90
	100	Art Baker, @ Buffalo, 9/9/62
	100	Goldie Sellers, @ Denver, 10/2/66
	99	Tremain Mack, @ Cincinnati,
		11/14/99
	99	LaRod Stephens-Howling, Arizona,
		11/29/09
	98	Alvis Whitted, Jacksonville, 12/26/99

# **AVERAGE YARDAGE**

Marc Logan, Miami, 10/1/89

#### Career (75 returns)

97

Bobby Jancik, 1962-67 26.5 24.1 Marc Mariani, 2010-11, 2016 24.0 Billy Johnson, 1974-80 23.4 Mel Gray, 1995-97 22.4 Derrick Mason, 1997-2004 21.8 Carl Roaches, 1980-84 Season Darius Jennings, 2018 31.7

# **TOUCHDOWNS**

#### Career

31.3

30.3

Billy Johnson, 1974-80 2 2 Carl Roaches, 1980-84

Ken Hall, 1960 Bobby Jancik, 1962

#### Season 1

18 times, last by A.J. Brown, 2020

#### Game

18 times, last by A.J. Brown, @ Indianapolis, 11/29/20

#### Game, Opponent

13 times, last by Jakeem Grant, @ Miami, 9/9/18

# INDIVIDUAL RECORDS: COMBINED YARDS

Combined Yards = Rushing + Receiving + Interception Returns + Kickoff Returns + Punt Returns + Fumble Returns

#### Career 12,153 Eddie George, 1996-03 (10,009

11,202 Derrick Mason, 1997-2004 (6,114 rec., 3,496 KO returns, 1,590 PR, 2 rushing) 10,960 Derrick Henry, 2016-23 (9,502 rushing, 1,458 receiving) 9,985 Chris Johnson, 2008-2013 (7,966 rushing, 2,003 receiving, 17 KO returns) Earl Campbell, 1978-84 (8,574 9,292

rushing, 718 receiving)

rushing, 2,144 receiving)

- Ernest Givins, 1986-94 (7,935 receiving, 397 PR, 345 rushing, 27 KO returns)
- 7,500 Drew Hill, 1985-91 (1 rushing, 7,477 receiving, 22 KO returns) 7,421 Ken Burrough, 1971-81 (6,907
- receiving, 455 KO returns, 59 rushing)

#### Season

- 2,690 Derrick Mason, 2000 (1 rushing, 895 receiving, 1,132 kickoff returns, 662 punt returns)
- 2,509 Chris Johnson, 2009 (2,006 rushing, 503 receiving)
- Derrick Henry, 2020 (2,027 rushing, 2,141 114 receiving)

- 2,043 Billy Cannon, 1961, (948 rushing, 586 receiving, 70 punt returns, 439 kickoff returns)
- 2.004 Derrick Mason, 2001, (1,128 receiving, 748 kick returns, 128 punt returns)
- 1,981 Earl Campbell, 1980, (1,934 rushing, 47 rec.)
- 1,962 Eddie George, 2000 (1,509 rushing, 453 rec.)

#### Game

373 Billy Cannon, @ N.Y. Titans, 12/10/61





# INDIVIDUAL RECORDS: YARDS FROM SCRIMMAGE

#### Scrimmage Yards = Rushing + Receiving

_		
1.0	raai	۲

12,153	Eddie George, 1996-2003 (10,009
	rushing, 2,144 receiving)
10,960	Derrick Henry, 2016-23 (9,502
	rushing, 1,458 receiving)
9,968	Chris Johnson, 2008-2013 (7,966
	rushing, 2,003 receiving)
9,292	Earl Campbell, 1978-1984 (8,574
	rushing, 718 receiving)
8,280	Ernest Givins, 1986-1994 (345
	rushing, 7,935 receiving)
7,478	Drew Hill, 1985-1991 (1 rushing,

#### Season

*2,509	Chris Johnson, 2009 (2,006 rushing,
	503 receiving)
2,141	Derrick Henry, 2020 (2,027 rushing,
	114 receiving)
1,981	Earl Campbell, 1980 (1,934 rushing,
	47 receiving)
1,962	Eddie George, 2000 (1,509 rushing,
	453 receiving)
1,936	Derrick Henry, 2022 (1,538 rushing,
	398 receiving)

\* Denotes NFL Record

Game	
330	Billy Cannon, @ N.Y. Titans, 12/10/61
284	Chris Johnson, vs. Houston, 9/20/09
272	Charlie Hennigan, @ Boston, 10/13/61
264	Derrick Henry, at Houston, 1/3/21
250	Derrick Henry, vs. Houston, 10/18/20
249	Eddie George, vs. Oakland, 12/9/99
245	Haywood Jeffires, @ Kansas City, 12/16/90
239	Chris Johnson, vs. Jacksonville, 11/1/09

# INDIVIDUAL RECORDS: INTERCEPTIONS

#### **Most Seasons Leading Team**

5 Darryll Lewis, 1991-98

7,477 receiving)

- 5 Kevin Byard, 2017-19, 2021-22
- 4 Michael Griffin, 2008, 2010-12
- 4 Samari Rolle, 1998-04
- 3 Jason McCourty, 2011-12, 2014
- 3 Jim Norton, 1960-68

#### **Most Consecutive Seasons Leading Team**

.lim Norton 1960-68

5 Darryll Lewis, 1994-98

#### Career 45

70	onin Norton, 1500-00
31	Cris Dishman, 1988-96
30	Freddy Glick, 1961-66
27	Kevin Byard, 2016-23
27	Tony Banfield, 1960-65
27	W.K. Hicks, 1964-69
27	Darryll Lewis, 1991-98
26	Mike Reinfeldt, 1976-83
25	Ken Houston, 1967-72
25	Michael Griffin, 2007-15
24	Zeke Moore, 1967-77

# 23 Season

23

12	Freddy Glick, 1963
12	Mike Reinfeldt, 1979
10	Miller Farr, 1967

#### Game

Nine players, last by Kevin Byard, 3 @ Cleveland, 10/22/17

Willie Alexander, 1971-79

Samari Rolle, 1998-2004

#### Game, Opponent

Bobby Hunt, @ Kansas City, 10/4/64 4 3 Eight times, last by Glover Quin, @ Houston, 11/28/10

#### **Consecutive Games Intercepted By**

- 5 Pete Jaquess, 1964
- 4 Freddy Glick, 1963
- 4 Jim Norton, 1967
- 4 Miller Farr, 1967
- 4 Cris Dishman, 1991, 1993
- 4 Bo Orlando, 1991
- Michael Griffin, 2010

#### YARDS GAINED

#### Career

650	Ken Houston, 1967-72
592	Jim Norton, 1960-68
540	Darryll Lewis, 1991-98
457	W.K. Hicks, 1964-69

#### Season

264	Miller Farr, 1967
220	Ken Houston, 1971
205	Mike Reinfeldt 1979

#### Game

128	Miller Farr, @ N.Y. Jets, 10/15/67
115	Michael Griffin, vs. Pittsburgh,
	12/21/08
109	Zach Brown, vs. Jacksonville,
	12/30/12

#### Game, Opponent

177	Charlie McNeil, @ San Diego,
	9/24/61
100	Pobby Hunt @ Konggo City 10//

#### Bobby Hunt, @ Kansas City, 10/4/64 108 100 Rod Woodson, @ Oakland, 9/29/02

#### Longest Interception Return (All TDs) Cortland Finnegan, vs. Houston, 99

-	oormana r minogani, rommanoni,
	9/21/08
98	Pete Jaquess, @ Oakland, 9/19/64
98	Darryll Lewis, @ Chicago, 10/22/95

97 Jordan Babineaux, @ Cleveland, 10/2/11

Willie Alexander, @ Green Bay, 95 9/25/77

#### Longest Interception Return, Opponent

98	Bob Suci, @ Boston, 11/1/63 (TD)
95	Marlon McCree, @ Houston,
	12/21/03 (TD)
91	Booker Edgerson @ Buffalo

Booker Edgerson, @ Buffalo, 11/1/64 (TD)

Glen Edwards, Pittsburgh, 9/30/73 86

Whitney Mercilus, Houston, 86 12/15/19

85 Adam Archuleta, @ St. Louis, 9/25/05 (TD)

82 Rod Woodson, @ Oakland, 9/29/02

Derrick Henry, vs. Jacksonville,

Derrick Henry, at Seattle, 9/19/21

82 Kamu Grugier-Hill, Houston, 11/21/21

# **TOUCHDOWNS**

#### Career

238

237

12/6/18

9	Ken Houston, 1967-72
5	Miller Farr, 1967-69
5	Darryll Lewis 1991-98

#### Season

Ken Houston, 1971 4

#### Game

2	Zach Brown, vs. Jacksonville,
	12/30/12
2	Miller Farr, vs. Buffalo, 12/7/68
2	Ken Houston, vs. San Diego,
	12/19/71

#### Game, Opponent

Lemar Parrish, Cincinnati, 12/17/72 2 many times, last by Tyrique Stevenson, at Chicago, 9/8/24





# INDIVIDUAL RECORDS: SACKS

Career* 105.0 74.5 66.0	Elvin Bethea, 1968-83 Ray Childress, 1985-95 Jesse Baker, 1979-87
Season*	
17.0	Elvin Bethea, 1973
15.5	Jesse Baker, 1979
15.0	William Fuller, 1991
14.5	Jevon Kearse, 1999
Game*	
4.0	Ed Hussmann, vs. Dallas, 11/4/62
4.0	Ed Hussmann, vs. N.Y. Jets, 11/14/62
4.0	Elvin Bethea, @ San Diego, 10/17/76

3.5	Jason Jones, vs. Pittsburgh,
	12/21/08
2.0	OC times a leat by Hanalal Landon.

36 times, last by Harold Landry III, 3.0 at Miami, 12/11/23

# Consecutive Games, One or More Sacks\*

8	Curley Culp, 1974-7
8	Jevon Kearse, 1999
7	Sean Jones, 1990
6	Jesse Baker, 1979

6 Jesse Baker, 1981-82

6 Jevon Kearse, 2003 5

Harold Landry III, 2021 5 Harold Landry III, 2019

5 Brian Orakpo, 2016 Sean Jones, 1992 5

William Fuller, 1991

5

#### Most Games with Two or More Sacks, Career\*

26 Elvin Bethea, 1968-83 13 Jesse Baker, 1979-87 13 Ray Childress, 1985-95 Sean Jones, 1988-93 12 10 Jevon Kearse, 1999-2003

\* Individual sacks became an official NFL statistic in 1982

# **INDIVIDUAL RECORDS: FUMBLE RETURNS**

#### Opponents' Fumble Returned for TD's, Career

- 4 Keith Bulluck, 2000-09
- 3 Doug Cline, 1960-66

9/16/79

11/28/93

4.0

4.0

3 Marcus Robertson, 1991-2000

Jesse Baker, vs. Kansas City,

William Fuller, vs. Pittsburgh,

- 2 Johnny Peacock, 1969-70
- 2 Robert Lyles, 1984-90
- 2 Ray Childress, 1985-95
- 2 Cris Dishman, 1988-96
- Antwan Odom, 2004-07 2
- 2 Jason McCourty, 2009-16 2
  - Wesley Woodyard, 2014-19

#### Opponents' Fumble Returned for TD's, Season

- Doug Cline, 1961 2
- 2 Marcus Robertson, 1997

2 Antwan Odom, 2005

#### Opponents' Fumble Returned for TD's, Game

60 times, last by Kevin Byard at Jacksonville, 10/10/21

#### Longest Fumble Return (All TDs)

C.L. Whittington, @ New Orleans,

Robert Lyles, @ Cincinnati, 10/19/86 93

Cortland Finnegan, vs. Jacksonville, 92 12/17/06

# INDIVIDUAL RECORDS: BLOCKED KICKS

#### Blocked Punts Returned for Touchdowns, Career

2 Cris Dishman, 1988-96

#### **Blocked Punts Returned for Touchdowns,** Game

13 times, last by Jason McCourty, 1 vs. Indianapolis. 10/30/11

#### **Blocked Field Goals Returned for** Touchdowns, Game

Mark Johnston, 62 yards (11/26/61 vs. Denver)

- Tony Banfield, 50 yards (12/9/62 vs. Oak.)
- 1 Ken Houston, 71 yards (10/15/67 @ N.Y. Jets)
- Donald Mitchell, 69 yards (10/21/01 1 @ Detroit)
- Tye Smith, 63 yards (12/1/19 @ 1 Indianapolis)

#### **Blocked Field Goal, Last Time**

1

Denico Autry, at Miami, 12/11/23 1

#### **Blocked Punt, Last time**

Tim Shaw vs. Pittsburgh, 10/11/12





## TEAM RECORDS: GAMES WON & LOST

#### **GAMES WON**

#### **Most Consecutive Games Won**

(Dec. 16, 2007-Nov. 16, 2008) 13 11 (Oct. 17, 1993-Jan. 2, 1994)

#### **Most Consecutive Games Without Defeat**

(Dec. 16, 2007-Nov. 16, 2008) (Oct. 13, 1961-Sept. 9, 1962) 11 11 (Oct. 17, 1993-Jan. 2, 1994)

#### Most Games Won, Season

(1999, 2000, 2008) 13 12 (1993, 2003, 2021)

(1962, 1979, 1980, 1991, 2002, 11 2020)

## Most Consecutive Games Won, Season

(Oct. 17, 1993-Jan. 2, 1994)

#### Most Consecutive Games Won, Start of Season

10 (Sept. 7-Nov. 16, 2008) 5 (Sept. 14-Oct. 18, 2020) 3 (Sept. 12-Sept. 26, 1999) (Sept. 1-Sept. 16, 1991) 3

#### Most Consecutive Games Won, End of Season

11 (Oct. 17, 1993-Jan. 2, 1994)

#### Most Consecutive Games Without Defeat, Season

(Oct. 17, 1993-Jan. 2, 1994) 11

#### Most Consecutive Games w/out Defeat, Start of Season

10 (Sept. 7-Nov. 16, 2008) 5 (Sept. 14-Oct. 18, 2020) 3 (Sept. 12-Sept. 26, 1999) (Sept. 1-Sept. 16, 1991) 3

#### Most Consecutive Games w/out Defeat, End of Season

11 (Oct. 17, 1993-Jan. 2, 1994)

### Most Home Games Won, Season

8 (1999)(1988, 1991, 1993, 2000, 2003, 7 2008, 2021)

### **Most Consecutive Home Games Won**

(Sept. 12, 1999-Nov. 5, 2000) 12 10 (Oct. 6, 2002-Nov. 16, 2003) 9 (Dec. 6, 1987-Nov. 20, 1988) (Nov. 26, 1990-Nov. 17, 1991) 9

#### **Most Consecutive Home Games Without** Defeat

12 (Sept. 12, 1999-Nov. 5, 2000) 10 (Oct. 6, 2002-Nov. 16, 2003)

9 (Dec. 6, 1987-Nov. 20, 1988) 9 (Nov. 26, 1990-Nov. 17, 1991)

#### Most Road Games Won, Season

(1996, 2000, 2008, 2020)

#### Most Consecutive Road Games Won

(Dec. 16, 2007-Nov. 27, 2008) (Dec. 1, 2019-Sept. 27, 2020) 5 5 (Nov. 19, 2006-Sept. 24, 2007) 5 (Oct. 17-Dec. 25, 1993) 5 (Oct. 29, 1961-Sept. 9, 1962)

#### Most Consecutive Road Games Without Defeat

(Dec. 16, 2007-Nov. 27, 2008) (Oct. 13, 1961-Sept. 9, 1962) 6

## Most Shutout Games Won or Tied, Season

(1966, 1977, 1993)

#### Overtime Wins, Regular Season

(@ Cincinnati, 9/23/79) 30-27 27-24 (vs. N.Y. Jets. 10/28/79) 23-20 (vs. Pittsburgh, 12/2/84) 17-14 (@ Indianapolis, 9/4/88) 26-23 (vs. Dallas, 11/10/91) (vs. Kansas City, 9/20/92) 23-20 (@ Cincinnati, 10/6/96) 30-27 24-21 (vs. Oakland, 8/31/97) 17-14 (vs. Kansas City, 9/10/00)

(vs. Tampa Bay, 10/14/01) 31-28 32-29 (@ N.Y. Giants, 12/1/02)

(@ Houston, 12/10/06) 26-20 (vs. Green Bay, 11/2/08)

19-16 27-24 (vs. Miami, 12/20/09) 44-41 (vs. Detroit, 9/23/12)

34-28 (@ New Orleans, 11/8/15)

(@ Cleveland, 10/22/17) 12-9 26-23 (vs. Philadelphia, 9/30/18)

42-36 (vs. Houston, 10/18/20) 30-24 (@ Baltimore, 11/22/20)

33-30 (@ Seattle, 9/19/21)

34-31 (@Indianapolis, 10/31/21) 27-24 (vs. L.A. Chargers, 9/17/23)

20-17 (vs. New England, 11/3/24)

## **GAMES LOST**

### **Most Consecutive Games Lost**

18 (Oct. 9. 1972-Oct. 28. 1973)

### **Most Consecutive Games Without a Victory**

(Oct. 9, 1972-Oct. 28, 1973) 18

#### Most Games Lost, Season

(1983, 1994, 2014)

#### Most Consecutive Games Lost, Season

(Oct. 9-Dec. 17, 1972)

#### Most Consecutive Games Lost, Start of Season

10 (Sept. 4-Nov. 6, 1983)

#### Most Consecutive Games Lost, End of Season

11 (Oct. 9-Dec. 17, 1972)

#### Most Consecutive Games Without Victory, Season

11 (Oct. 9-Dec. 17, 1972)

#### Most Consecutive Games Without Victory, Start of Season

10 (Sept. 4-Nov. 6, 1983)

#### Most Consecutive Games Without Victory, **End of Season**

11 (Oct. 9-Dec. 17, 1972)

## **Most Consecutive Home Games Lost**

(Oct. 9, 1972-Dec. 16, 1973)

### Most Consecutive Home Games Without Victory

13 (Oct. 9, 1972-Dec. 16, 1973)

### **Most Consecutive Road Games Lost**

(Sept. 27, 1981-Nov. 4, 1984)

#### **Most Consecutive Road Games Without** Victory

23 (Sept. 27, 1981-Nov. 4, 1984)

## Most Shutout Games Lost or Tied, Season

2 (1972, 1985)

## **TIE GAMES**

#### **Ties**

31-31 (@ Boston, 10/13/61) (@ N.Y. Jets, 10/15/67) 28-28 31-31 (vs. Cincinnati, 11/9/69) (@ Denver, 11/16/69) 20-20 (@ San Diego, 10/25/70) 31-31 13-13 (vs. New Orleans, 10/3/71)

#### Most Tie Games, Season

2 (1969)





24

		TEAL	M RECORDS: SCORING		
Most Points, Season		21	(vs. Green Bay, 11/13/16)		
513 (1961)		21	(@ Tampa Bay, 9/13/15)	Most Two	-Point Conversions, Game
491 (2020)		21	(vs. Houston, 12/19/10)	2	(vs. N.Y. Jets, 9/10/06)
435 (2003)		21	(@ Detroit, 11/27/08)	1	(36 times, last at Miami, 12/11/23)
424 (1988)		21	(vs. St. Louis, 10/31/99)	Most Two	-Point Conversions, Opponent,
Fewest Points, Season	Mc	ost Poin	ts, Second Quarter	Game	Tomic Conversions, Opponent,
136 (1982, nine games)		31	(vs. Cleveland, 12/9/90)	3	(@ Pittsburgh, 11/1/98)
199 (1967)		28	(vs. Cincinnati, 11/18/79)	M 1 T	Point Comments Attannets
Most Points, Game	Mc	ost Poin	ts, Third Quarter	Season	-Point Conversion Attempts,
58 (vs. Cleveland, 12/9		28	(vs. Jacksonville, 11/24/19)	7	(2020)
56 (vs. N.Y. Titans, 10/		28	(vs. San Diego, 12/19/71)	7	(1994)
55 (vs. Oakland, 9/9/61	l)	28	(vs. Kansas City, 10/24/65)		•
55 (at Denver, 11/5/61					-Point Conversion Attempts, Opp.,
49 (vs. San Diego, 12/			ts, Fourth Quarter	Season	
49 (at Oakland, 12/22/6		27	(vs. Philadelphia, 10/24/10)	8	(2020)
49 (vs. N.Y. Titans, 11/		24	(vs. Denver, 11/26/61)	7	(2022)
48 (vs. Cincinnati, 10/1	,	24 24	(vs. N.Y. Giants, 11/26/06)	6	(1999)
48 (at N.Y. Titans, 12/1 48 (at Green Bay, 10/1		24	(vs. Buffalo, 11/15/09)	Most Def	ensive Two-Point Conversions,
(at 3/33/1 bay, 10/1		ost Cons	secutive Games Scoring	Season	
Most Points, Both Teams, Gar		160	(Nov. 14, 1999 - Dec. 21, 2008)	1	(2023)
101 (Oakland 52, Oilers		155	(Dec. 3, 1989 – Oct. 31, 1999)		()
12/22/63)		121	(1977-85)		
88 (Buffalo 47, Oilers 4	1, @ Houston,				FIELD GOALS
9/24/89)			TOUCHDOWNS	Mast Fiel	d Cools Attornuted Cooss
Fewest Points, Game				Wost Fiel	d Goals Attempted, Season
0 (21 times, last at De	Mc	ost Touc	hdowns, Season	40	(2017) (1969)
0 (21 times, last at De	, iivei, 10/13/19)	66	(1961)	39	(2007)
Fewest Points, Both Teams, G	ame _	_		38	(1996)
6 (Oilers 6, Pittsburgh			uchdowns, Season	37	(1989)
12/4/80)	,	18	(1967)		(,
	Mc	ost Touc	hdowns, Game		d Goals Attempted, Game
Most Points, Shutout Victory,	Game	8	(Oilers vs. N.Y. Titans, 10/14/62;	8	(at Houston, 10/21/07)
55 (Oilers vs. Oakland,	9/9/61)		Oilers vs. Cle., 12/9/90)	6	(five times, last @ Minnesota,
Fewest Points, Shutout Victor	ry Game		,		9/27/20)
6 (Oilers vs. Pittsburg			hdowns, Both Teams, Game	Most Fiel	d Goals Attempted, Both Teams,
o (Olioto vo. 1 illoburg	11, 12/4/00)	14	(Oilers 7, Oakland 7, @ Oakland,	Game	a Could Attempted, Both Teams,
Largest Margin of Victory, Ga	me		12/22/63)	10	(Buffalo 7, @ Oilers 3, 12/5/65)
55 (Oilers 55, Oakland	0, @ Houston,			9	(Tennessee 6, @ New England 3,
9/9/61)	P	OINT	S AFTER TOUCHDOWN		10/5/03)
				9	(Washington 6, @ Tennessee 3,
Largest Margin of Defeat, Gar			s, Season		11/21/10)
59 (Titans 0 at New En	gland 59,	65	(1961)	9	(Detroit 4, @ Tennessee 5, 9/23/12)
10/18/09)	oti 61 10/17/00\	oot DAT-	Como	9	(Tennessee 3, @ Oakland 6,
54 (Oilers 7 at Cincinna	au 01, 12/11/09)   IVIC	ost PATs 8	(Oilers vs. N.Y. Titans, 10/14/62)	9	11/24/13) (Tennessee 3, @ San Francisco 6,
Smallest Margin of Victory, G	ame	7	(four times, last vs. Cleveland,	9	(Termessee 3, @ San Francisco 6, 12/17/17)
1 (15 times, last Titan		,	12/9/90)	9	(Baltimore 6, @ Tennessee 3,
27, @ Mia., 12/11/2	' '				10/15/23)
, &,		ost PATs	, Both Teams, Game		,
Smallest Margin of Defeat, Ga	ame	14	(Oilers 7, Oakland 7, @ Oakland,	Most Fiel	d Goals, Season
1 (24 times, last Titan	_		12/22/63)	36	(1998)
Orleans 16, 9/10/23	,)			35	(2017)
The state of the s	_ 7	TWO-	POINT CONVERSIONS	35	(2007)
	· Cama			32	(1996)
Most Points Overcome to Wir			D-1	29	(1993, 2008, 2011, <b>2023</b> )
Most Points Overcome to Wir 24 (at Cincinnati, 9/23/	79) Mc	ost Two-	Point Conversions, Season		
Most Points Overcome to Wir 24 (at Cincinnati, 9/23/ 23 (at New England, 11	79) 1/12/78) <b>M</b> o	ost Two- 4	(2020)	Fowest E	ield Goals Season
Most Points Overcome to Wir 24 (at Cincinnati, 9/23/ 23 (at New England, 11/23/03/ 21 (at Atlanta, 11/23/03/	79) 1/12/78) Mo		•		ield Goals, Season
Most Points Overcome to Wir 24 (at Cincinnati, 9/23/ 23 (at New England, 1	79) 1/12/78) Mo	4	(2020)	Fewest F	ield Goals, Season (2019) (1968)
Most Points Overcome to Wir 24 (at Cincinnati, 9/23/ 23 (at New England, 11/23/03/ 21 (at Atlanta, 11/23/03/	79) 1/12/78) 3) (26/06)	4	(2020) (1994)	8	(2019)
Most Points Overcome to Wir 24 (at Cincinnati, 9/23/ 23 (at New England, 11/23/03/ 21 (at Atlanta, 11/23/03/ 21 (vs. N.Y. Giants, 11/23/	79) 1/12/78) 3) (26/06) Mo	4 4 ost Two-	(2020)	8 8 <b>Most Fiel</b>	(2019) (1968) d Goals, Game
Most Points Overcome to Wir 24 (at Cincinnati, 9/23/ 23 (at New England, 17 21 (at Atlanta, 11/23/03/ 21 (vs. N.Y. Giants, 11/ Most Points, One Half 45 (vs. Cleveland, 12/9	79) 1/12/78) 3) (26/06) Mo	4 4 ost Two-	(2020) (1994) Point Conversions, Opponent,	8 8 <b>Most Fiel</b> 8	(2019) (1968) <b>d Goals, Game</b> (@ Houston, 10/21/07)
Most Points Overcome to Wir 24 (at Cincinnati, 9/23/ 23 (at New England, 17 21 (at Atlanta, 11/23/03 21 (vs. N.Y. Giants, 11/ Most Points, One Half	79) 1/12/78) 3) (26/06) Mc Se	4 4 ost Two-	(2020) (1994)	8 8 <b>Most Fiel</b>	(2019) (1968) d Goals, Game





## TEAM RECORDS: SCORING

#### Most Field Goals, Both Teams, Game

- (Baltimore 6, @ Tennessee 3, 10/15/23)
- 9 (Tennessee 3, @ San Francisco 6,
- 12/17/17) 8 (Tennessee 3, @ Buffalo 5, 12/24/06)
- (Tennessee 8, @ Houston 0, 8 10/21/07)
- 8 (Indianapolis 3, @ Tennessee 5, 10/16/17
- 7 (20 times, last Tennessee 5, @ Miami 2, 9/30/24)

### **SAFETIES**

Most Safeties Scored, Season

(1999)

3 (1977)

#### Most Safeties Scored, Game

(42 times, last at Miami, 9/30/24)

## TEAM RECORDS: FIRST DOWNS

#### Most First Downs, Season

381 (2020)376 (1990)

#### Fewest First Downs, Season

(1982, nine games) 138 199 (1976)

#### Most First Downs, Game

(vs. Cleveland, 12/9/90)

### Fewest First Downs, Game

(at Cleveland, 10/21/73) 4 5 (vs. Jacksonville, 12/17/06)

### Most First Downs, Both Teams, Game

(Tennessee 21, Detroit 36, @ Tennessee, 9/23/12, OT)

56 (Tennessee 31, Houston 25, @ Ten-

nessee, 10/18/20, OT) 56 (Tennessee 32, Arizona 24, @

Tennessee, 12/15/13, OT)

56 (Houston 33, Buffalo 23, @ Houston, 9/24/89, OT)

55 (Three times, last Tennessee 28, Detroit 27, @ Tennessee, 12/20/20) Most First Downs Rushing, Season

155 (1980)

Fewest First Downs Rushing, Season

52 (1982, nine games)

62 (1971)

Most First Downs Rushing, Game

(three times, last @ Houston, 1/3/21)

Fewest First Downs Rushing, Game

(seven times, last @ Cleveland, 0

Most First Downs Passing, Season

(1990)

Fewest First Downs Passing, Season

81 (1982, nine games)

86 (1967)

Most First Downs Passing, Game

28 (@ Oakland, 12/19/04)

Fewest First Downs Passing, Game

(twice, last @ Buffalo, 11/10/85)

Most First Downs By Penalty, Season

37 (2015)37 (2023)36 (2020)36 (2019)36 (2017)

36

34

Fewest First Downs By Penalty, Season

(1982, nine games)

(2013)

(2021)

10 (1967)

Most First Downs By Penalty, Game

(vs. Indianapolis, 11/12/20) (@ Atlanta, 9/9/90)

## **TEAM RECORDS: NET YARDS GAINED**

## Most Yards Gained, Season

6,343 (2020)6,288 (1961)6.222 (1990)

#### Fewest Yards Gained, Season

2,373 (1982, nine games) 3,191 (1972)

Most Yards Gained, Game

607 (vs. Houston, 10/18/20, overtime) 583 (vs. Dallas, 11/10/91, overtime)

#### **Fewest Yards Gained, Game**

(vs. Dallas, 11/24/74) 81 83 (at Pittsburgh, 12/9/73) 89 (vs. Oakland, 10/9/72) 94 (at Cleveland, 9/24/23)

## TEAM RECORDS: RUSHING

#### Most Rushing Attempts, Season

616 (1979)605 (1978)

#### Fewest Rushing Attempts, Season

225 (1982, nine games)

324 (1965)

## Most Rushing Attempts, Game

(vs. San Diego, 9/28/75) 55 (vs. Oakland, 9/9/61)

## Fewest Rushing Attempts, Game

(vs. N.Y. Giants, 12/8/85) 7 9 (vs. Cincinnati, 10/24/76) 10 (@ San Diego, 9/16/12)

#### Most Yards Gained Rushing, Season

2.690 (2020)(1980)2,635 2,592 (2009)2.571 (1979)

Fewest Yards Gained Rushing, Season

799 (1982, nine games)

1,106 (1971)

#### Most Yards Gained Rushing, Game

332 (@ Kansas City, 10/19/08) 314 (@ Houston, 10/30/22) 305 (vs. Jacksonville, 11/1/09) 296 (vs. Kansas City, 11/27/77) 292 (@ Detroit, 11/27/08)





## TEAM RECORDS: RUSHING

Fewest Yards Gained Rushing, Game

(twice, last vs. San Diego, 12/12/65)

Highest Average Gain Rushing, Season

5.2 (2009)52 (2020)

5.0 (2019)

4.7 (2006)4.6 (three times, last in 2016) Most Touchdowns Rushing, Season

26 (2020)26 (1988)

Fewest Touchdowns Rushing, Season

(1982, nine games) 5

6 (2014)

6 (1976) Most Touchdowns Rushing, Game

5

(vs. L.A. Chargers, 9/18/60)

## TEAM RECORDS: PASSING

Most Passes Attempted, Season

(1991)667

Fewest Passes Attempted, Season

287 (1982, nine games)

333 (1967)

Most Passes Attempted, Game

(@ Buffalo, 11/1/64 - 37 completed)

61 (vs. Oakland, 11/7/65 - 27

completed)

61 (@ Oakland, 12/19/04 — 40

completed)

Fewest Passes Attempted, Game

(vs. Cincinnati, 10/4/81)

Most Passes Attempted, Both Teams

(Titans 61, Oakland 37, @ Oakland, 12/19/04)

97 (Oilers 44, Denver 53, @ Houston,

12/2/62)

97 (Titans 42, Detroit 55, @ Tennessee,

9/23/12)

Most Passes Completed, Season

411 (1991)

**Fewest Passes Completed, Season** 

144 (1967)

Most Passes Completed, Game

(vs. Dallas, 11/10/91 - overtime)

**Fewest Passes Completed, Game** 

(vs. Cincinnati, 10/4/81)

Most Yards Gained Passing, Season

4,805 (1990)

Fewest Yards Gained Passing, Season

1,381 (1967)

Most Yards Gained Passing, Game

527 (@ Kansas City, 12/16/90)

Fewest Yards Gained Passing, Game

(@ New England, 10/18/09)

Most Times Sacked, Season

65 (1994)

64 (2023)

58 (1985)

Fewest Times Sacked, Season

11 (1962)12 (2008)

Most Times Sacked, Game (vs. Dallas, 9/29/85)

Most Times Sacked, Both Teams, Game

(Oilers 12, Dallas 2, @ Houston,

9/29/85)

Most Touchdowns Passing, Season

48 (1961)

14

Fewest Touchdowns Passing, Season

(2007)

Most Touchdowns Passing, Game

(twice, last vs. N.Y. Titans, 10/14/62)

Most Touchdowns Passing, Both Teams, Game

11 (Oilers 5, Oakland 6, @ Oakland,

12/22/63)

Most Passes Had Intercepted, Season

48  $(1962)^*$ 

Fewest Passes Had Intercepted, Season

(2020)

7

8 (2019)(2003, 2008)9

10 (1998)

Most Passes Had Intercepted, Game

(six times, last @ Cleveland,

11/30/86)

\* Denotes League Record

## **TEAM RECORDS: PUNTING**

#### Most Punts, Season

100 (1976)(1994)96 93 (1979)

Fewest Punts, Season

(1990)34

Most Punts, Game

(three times, last @ Pittsburgh, 11 12/3/95)

Fewest Punts, Game

(five times, last vs. Cincinnati, 10/27/91)

Highest Average Distance, Punting, Season

53.1 (2022)50.1 (2023)

49 7 (2017)

47.4 (2015)

47.2 (1998)47 1 (2019)

46.8 (2014)46.4 (2018)

45.3 (1993)45.2 (1992)

Highest Average Distance, Punting, Game

61.2 (vs. L.A. Chargers, 9/17/23) 60.5 (vs. Pittsburgh, 10/25/20)

(vs. Buffalo, 12/27/92) 59.2

Highest Net Average, Punting, Season

44 6 (2017)44.0 (2022)43.1 (2019)

43.0 (2023)41.7 (2018)40.8 (2014)

40.3 (2015)40 1 (2020)

(2021)

39.8

39.4 (2012)39.4 (2011)





## TEAM RECORDS: PUNT RETURNS & KICKOFF RETURNS

### **PUNT RETURNS**

Most Punt Returns, Season

53 (2000) 52 (1968)

Fewest Punt Returns, Season

15 (1960)

Most Punt Returns, Game

10 (vs. Tampa Bay, 9/12/76)

Most Yards, Punt Returns, Season

671 (2000) 620 (1975)

Fewest Yards, Punt Returns, Season

104 (1982, Nine games)

118 (1961)

Highest Average, Punt Returns, Season

15.3 (2012) 15.0 (1977)

Most Touchdowns, Punt Returns, Season

3 (1975, 2006 and 2012)

Most Touchdowns, Punt Returns, Game

(vs. Jacksonville, 12/30/12)(19 times, last vs. Detroit, 9/23/12)

KICKOFF RETURNS

Most Kickoff Returns, Season

83 (1983)

Fewest Kickoff Returns, Season

18 (2023)23 (2018)28 (2017)30 (2019)31 (1993)32 (2011)33 (2016)33 (2015)

Most Kickoff Returns, Game

10 (twice, last at Cincinnati, 12/17/89)

Most Yards, Kickoff Returns, Season

1,835 (2006) 1,721 (1981) Fewest Yards, Kickoff Returns, Season

372 (2023) 589 (1993) 618 (2017) 629 (2016) 638 (2019)

680 (2015) 737 (2018) 767 (2020)

Highest Average, Kickoff Returns, Season

32.0 (2018)\* 26.1 (2000) 26.0 (2011) 25.9 (1962)

Most Touchdowns, Kickoff Returns, Season

2 (three times, last in 1983)

Most Touchdowns, Kickoff Returns, Game

1 (18 times, last @ Indianapolis, 11/29/20)

## **TEAM RECORDS: FUMBLES**

Most Fumbles, Season

42 (1994) 41 (1985)

Fewest Fumbles, Season

10 (2017)

14 (1982, nine games)

15 (2020)

17 (1962, 1999, 2011 and 2016)

Most Fumbles, Game

8 (@ Pittsburgh, 12/9/73)

Most Fumbles Lost, Season

25 (1994)

Fewest Fumbles Lost, Season

5 (2020) 6 (2018)

7 (1967, 2006 and 2016) 8 (2008, 2011 and 2017)

Most Fumbles Lost, Game

5 (twice, last vs. Philadelphia, 12/2/91)

Most Opponents' Fumbles Recovered,

Season

28 (1977)

Most Opponents' Fumbles Recovered, Game

7 (@ Kansas City, 10/12/69)

Fewest Opponents' Fumbles Recovered, Season

4 (2014) 5 (2012)

6 (2016, 2018, 2021, 2022)

7 (2009)

8 (six times, last in 2023)

## TEAM RECORDS: BLOCKED KICKS

Most Blocked Field Goals, Season

6 (1961)

Most Blocked Field Goals, Game

2 (at Indianapolis, 12/1/19)2 (at Baltimore, 12/14/97)

2 (at Cleveland, 9/13/81) 2 (vs. Denver, 11/26/61) Most Blocked Extra Points, Season

3 (1975)

Most Blocked Extra Points, Game

2 (at Cincinnati, 12/23/90) 2 (vs. Miami, 11/16/75) Most Blocked Punts, Season

3 (1988)

Most Blocked Punts, Game

2 (at Pittsburgh, 10/16/88)

2 (at Philadelphia, 10/2/88)





## TEAM RECORDS: PENALTIES

Fewest Penalties, Season (any) (1982, nine games)

58 (1963)

**Fewest Penalties. 16-Game Season** 

(2018)84 (1983)

Most Penalties, Season

148 (1989)

**Fewest Penalties, Game** 

(vs. Jacksonville, 12/24/11)

0 (@ Cincinnati, 10/29/72) 0 (@ Buffalo, 11/1/64)

n (vs. Kansas City, 10/27/63)

n (vs. Oakland, 12/9/62)

Most Penalties, Game

18 (@ Jacksonville, 1/1/06)

Fewest Yards Penalized, Season (any)

424 (1982, nine games)

Fewest Yards Penalized, 16-Game Season

727 (2018) 773 (2007)

Most Yards Penalized, Season

1,150 (twice, last in 1988)

Most Yards Penalized, Game

212 (vs. Baltimore, 10/10/99)

## TEAM RECORDS: DEFENSE

### **SCORING**

Fewest Points Allowed, Season

191 (2000)199 (1967)226 (1975)

Most Points Allowed, Season

471 (2012)460 (1983)447 (1973)

Fewest Points Allowed, Game

(17 times, last vs. Jacksonville, 12/12/21)

Most Points Allowed, Game

(twice, last @ Cincinnati, 12/17/89)

Fewest Touchdowns Allowed, Season

18 (1967)

Most Touchdowns Allowed, Season

55 (2012)55 (2020)53 (1983)

## **FIRST DOWNS**

Fewest First Downs Allowed, Season

(1969)

Most First Downs Allowed, Season

391 (2020)(2012)358 357 (2014)356 (1985)356 (2010)

Most First Downs Allowed, Game (since 1991)

39 (@ Denver, 12/8/13) (vs. Detroit, 9/23/12) 36 34 (@ Cincinnati, 12/4/97) 33 (@ Houston, 10/1/17)

Fewest First Downs Allowed, Rushing, Season

(2000)62

Most First Downs Allowed, Rushing, Season (1972)147

Fewest First Downs Allowed, Passing,

Season

89 (1976)

Most First Downs Allowed, Passing, Season

247 (2020)231 (2017)227 (2016)214 (2010)215 (2022)

Fewest First Downs Allowed, Penalty, Season

(twice, last in 1969) 13

Most First Downs Allowed, Penalty, Season

48 (1985)

### **NET YARDS**

Fewest Yards Allowed, Season

3,375 (1968)

Most Yards Allowed, Season

(2020)6 372 6,155 (1985)

Fewest Yards Allowed, Game

(vs. Denver, 9/3/66)

Most Yards Allowed, Game

619 (@ New England, 10/18/09) 584 (@ Cincinnati, 12/17/89) 583 (vs. Detroit, OT, 9/23/12)

Fewest Total Plays Allowed, Season

(1982, nine games) 610

840 (1970)

Most Total Plays Allowed, Season

1.139 (2010)1,100 (2022)1,099 (2014)1.096 (2023)1,091 (1985)

Fewest Total Plays Allowed, Game

36 (vs. Denver, 9/3/66) Most Total Plays Allowed, Game

(vs. Detroit, OT, 9/23/12) 92 (@ Kansas City, OT, 11/6/22) 91 91 (@ Philadelphia, 11/19/06)

91 (@ Denver, 12/8/13)

87 (@ Cleveland, 10/2/11) 86 (vs. Washington, 11/21/10)

85 (three times, last @ Cleveland,

11/30/86, OT)

## RUSHING

Fewest Yards Allowed, Rushing, Season 1,027 (1960)

Most Yards Allowed, Rushing, Season

2,814 (1985)

Fewest Yards Allowed, Rushing, Game

(vs. Buffalo, 11/23/97) 5 (at San Francisco, 12/7/75) 8 (vs. Jacksonville, 12/12/21)

(at Boston, 11/25/60)

Most Yards Allowed, Rushing, Game

398 (@ Dallas Texans, 10/1/61) 302 (vs. Kansas City, 10/24/65)

Fewest Touchdowns Allowed, Rushing, Season

(1996 and 2017) 5

Most Touchdowns Allowed, Rushing, Season

27 (1984)

Fewest Attempts Allowed, Rushing, Season

298 (1982, nine games) 356 (2016)362 (1962)

Most Attempts Allowed, Rushing, Season (1984)

Fewest Attempts Allowed, Rushing, Game

(vs. Jacksonville, 12/12/21) 8 9 (vs. Denver, 12/11/16) (@ Indianapolis, 12/30/07) 10 11 (vs. Miami, 10/1/89)

Most Attempts Allowed, Rushing, Game

(@ Dallas Texans, 10/1/61) 56





## TEAM RECORDS: DEFENSE

## PASSING

Fewest Net Yards Allowed, Passing, Season 1,671 (1968)

Most Net Yards Allowed, Passing, Season

4 671 (2022)4,439 (2020)4,307 (2016)

4,139 (2009)4,169 (2021)

Fewest Net Yards Allowed, Passing, Game

(vs. Cincinnati, 10/31/71) -52 -16 (vs. Chicago, 11/6/77)

Most Net Yards Allowed, Passing, Game

442 (vs. Detroit, OT, 9/23/12) 433 (vs. Kansas City, 11/10/19) 426 (@ New England, 10/18/09) 425 (@ Indianapolis, 12/5/04) (@ Kansas City, OT, 11/6/22) 422 407 (@ Oakland, 12/22/63) (vs. Buffalo, 10/11/64) 405

Fewest Touchdowns Allowed, Passing, Season

10 (1967, 2000)

Most Touchdowns Allowed, Passing, Season

(2020)36 35 (1966)

Fewest Attempts Allowed, Passing, Season

(1982, nine games) 284 324 (1972)

Most Attempts Allowed, Passing, Season

671 (2022)635 (2016)630 (2020)628 (2021)625 (2010)605 (2017)604 (2009)598 (2019)

Fewest Attempts Allowed, Passing, Game

(@ Pittsburgh, 9/11/05)

Most Attempts Allowed, Passing, Game

68 (@ Kansas City, OT, 11/6/22) 61 (@ Cleveland, 10/2/11) (@ Denver, 12/8/13) 59 57 (@ Pittsburgh, 12/19/93)

Fewest Completions Allowed, Season

158 (1968)

Most Completions Allowed, Season

(2022)439 (2020)423 410 (2010)(2009)404 395 (2021)388 (2016)387 (2023)386 (2019)374 (2012) **Fewest Completions Allowed, Game** 

(vs. Denver, 9/3/66)

Most Completions Allowed, Game

43 (@ Kansas City, OT, 11/6/22) (vs. Detroit, OT, 9/23/12) 43 40 (@ Cleveland, 10/2/11) 39 (@ Denver, 12/8/13) 38 (@ New England, 10/18/09) 37 (@ Indianapolis, 11/3/02)

36 (six times, last vs. Chicago, 11/8/20)

SACKS

Most Sacks, Season

(2000)55 54 (1999)52 (1993)51 (1979)

Fewest Sacks, Season

19 (2020)21 (1966)

Most Sacks, Game

vs. N.Y. Titans, 10/14/62 vs. Cincinnati, 10/31/71 q 8 at Arizona, 12/10/17 8 at Indianapolis, 11/26/17 at San Diego, 10/17/76 8 8 at Buffalo, 11/10/85 8 at Cincinnati, 9/12/82

INTERCEPTIONS

Most Interceptions, Season

36 (1963)

Fewest Interceptions, Season

(1982, nine games)\*

6 (1972)6 (2023)

Most Interceptions, Game

(six times, last vs. Atlanta, 12/5/93)

Most Interceptions, Both Teams, Game

(Oilers 5, Denver 8, @ Houston, 13 12/2/62)

Most Yards Returning Interceptions, Season

676 (1962)

Most Yards Returning Interceptions, Game

(@ N.Y. Jets, 10/15/67)

Most TDs, Returning Interceptions, Season

(1967)

Most TDs, Returning Interceptions, Game

(vs. San Diego, 12/19/71)

**PUNT RETURNS** 

Fewest Opponent Punt Returns, Season

20 (2020)20 (1961)22 (2021) 23 (1990)

Most Opponent Punt Returns, Season

64

60 (twice, last in 1976)

Fewest Yards Allowed, Punt Returns, Season

144 (2005)160 (2000)171 (2020)186 (1990)

Most Yards Allowed, Punt Returns, Season

748 (1979)(1976)668

Lowest Average Allowed, Punt Returns, Season

4.5 (2005)(1969)5.3

Highest Average Allowed, Punt Returns, Season

13.9 (2002)136 (1961)

Most Touchdowns Allowed, Punt Returns, Season

(2002)

2 (1962, 1965 and 2016)

KICKOFF RETURNS

Fewest Opponent Kickoff Returns, Season

21 (2016)22 (2015)25 (2018)26

(1982, nine games)

30 (2011)31 (2014)

(1970, 1986, 2017, 2022) 32

Most Opponent Kickoff Returns, Season

81 (2003)(1995, 1996)78 76 (1999, 2000)74 (2002)

71 (1990, 1997, 2009)

Fewest Yards Allowed, Kickoff Returns, Season

462

(2016)564 (1982, nine games)

599 (2015)648 (2022)680 (2011)695 (1986)

Most Yards Allowed, Kickoff Returns, Season

1,714 (2009)1,675 (1996)1,596 (1999)1,587 (2000)1.528 (1997)

Lowest Average Allowed, Kickoff Returns, Season

15.7 (1992)





## **TEAM RECORDS: DEFENSE**

Highest Average Allowed, Kickoff Returns, Season

27.8 (2018) 27.6 (2014) 27.2 (2015) 26.1 (2012) 25.0 (2008)

24.9

Most Touchdowns Allowed, Kickoff Returns, Season

(1985, 2001)

2 (1966, 1999)

## **PUNTING**

Most Punts Forced, Season

105 (2000) 96 (1976) **Fewest Punts Forced, Season** 

38 (1982, 9 games) 45 (2020) 56 (1964, 1989)

Most Punts Forced, Game

11 (five times, last vs. Pittsburgh, 11/6/94)

**Fewest Punts Forced, Game** 

5 times (11/12/78 at New England;
 11/5/95 at Cleveland; 12/5/04 at
 Indianapolis; 9/26/10 at N.Y. Giants;
 12/27/20 at Green Bay)

Lowest Punting Average Allowed (Gross), Season

37.1 (1960)

\* Denotes League Record

## **ALL-TIME TWO-POINT CONVERSIONS**

## **TITANS**

1994 Oilers: 4-7		Run 0-0, Pass 4-7
9/4/94 vs. Ind	Bucky Richardson to Reggie Brow	
3/4/34 V3. IIIG	Bucky Richardson to Haywood Je	
10/13/94 vs. Cle	Billy Joe Tolliver to Haywood Jeff	
12/11/94 vs. Sea	Billy Joe Tolliver to Haywood Jeff	
12/11/94 VS. Sea	,	NG
40/40/04 1/0	Billy Joe Tolliver to Todd McNair	
12/18/94 vs. KC 12/24/94 vs. NYJ	Billy Joe Tolliver to Webster Slau	•
12/24/94 VS. NYJ	Bucky Richardson to Haywood Je	effires Good
1995 Oilers: 2-5		Run 2-3, Pass 0-2
10/8/95 vs. Min	Rodney Thomas run	Good
10/22/95 vs. Chi	Chris Chandler run	Good
11/12/95 vs. Cin	Will Furrer to Haywood Jeffires	NG
11/19/95 vs. KC	Rich Camarillo to Bruce Matthew	s NG
12/24/95 vs. Buf	Rodney Thomas run	NG
	,	
1996 Oilers: 0-0		No Attempts
None		
1997 Oilers: 2-4		Run 1-3, Pass 1-1
8/31/97 vs. Oak	Eddie George Run	Good
9/28/97 vs. Pitt	Steve McNair to Frank Wycheck	Good
11/16/97 vs. Jax	Rodney Thomas run	NG
12/14/97 vs. Bal	Steve McNair run	NG
1998 Oilers: 1-4		Pass 0-0, Run 1-4
9/27/98 vs. Jax	Eddie George run	NG
10/11/98 vs. Bal	Eddie George run	NG
11/29/98 vs. Sea	Eddie George run	NG
12/20/98 vs. GB	Eddie George run	Good
1999 Titans: 1-3		Pass 1-1, Run 0-2
10/3/99 vs. SF	Eddie George run	NG
11/28/99 vs. Cle	Frank Wycheck run	NG
12/5/99 vs. Bal	Steve McNair to Jackie Harris	Good
2000 Titans: 0-0		No Attempts
None		
0004 Ti		B 04B 55
2001 Titans: 3-4	0, 14 11	Pass 3-4, Run 0-0
10/14/01 vs. TB	Steve McNair to Kevin Dyson	Good

10/21/01 vs. Det	Steve McNair to Drew Bennett	Good
12/16/01 vs. GB	Steve McNair to Kevin Dyson	NG
	Steve McNair to Derrick Mason	Good
2002 Titans: 2-6		Pass 0-2, Run 2-4
9/8/02 vs. Phi	Steve McNair run	NG
	Eddie George run	Good
9/29/02 vs. Oak	Steve McNair to Derrick Mason	NG
	Steve McNair to Frank Wycheck	NG
	Eddie George Run	NG
12/1/02 vs. NYG	Steve McNair run	Good
2003 Titans: 3-4		Pass 1-2, Run 2-2
10/5/03 vs. NE	Steve McNair to Tyrone Calico	Good
12/7/03 vs. Ind	Steve McNair Run	Good
	Steve McNair to Derrick Mason	NG
12/14/03 vs. Buf	Robert Holcombe run	Good
2004 Titana 4 2		Dans 0.4 Dum 4.4
2004 Titans: 1-2 9/26/04 vs. Jax	Steve McNair to Derrick Mason	Pass 0-1, Run 1-1 NG
9/20/04 vs. Jax 11/21/04 vs. Jax	Steve McNair to Derrick Mason Steve McNair run	Good
11/21/04 VS. Jax	Steve McNair run	G000
2005 Titans: 0-1		Pass 0-1, Run 0-0
10/30/05 vs. Oak	Steve McNair to Chris Brown	NG
2006 Titans: 3-3		Run 2-2, Pass 1-1
9/10/06 vs. NYJ	Travis Henry run	Good
	Kerry Collins pass to Drew Benne	ett Good
10/1/06 vs. Dal	Vince Young run	Good
2007 Titans: 0-0		No Attempts
None		
2008 Titans: 1-1		Run 0-0, Pass 1-1
10/27/08 vs. Ind	Kerry Collins pass to Ahmard Ha	ll Good
2000 Titana 4 2		Dun 4.4 Dans 0.4
2009 Titans: 1-2	Kama Callina mass to Note Meet Meet	Run 1-1, Pass 0-1
10/4/09 at Jax	Kerry Collins pass to Nate Washi Chris Johnson run	•
	Chins Johnson run	Good





## **ALL-TIME TWO-POINT CONVERSIONS**

## **TITANS**

2010 Titans: 1-2	Run 0-0, Pa	ass 1-2	2018 Titans: 0-1	Run 0-0,	Pass 0-1
9/19/10 vs. Pit	Kerry Collins pass to Kenny Britt	Good	10/21/18 at LAC	Marcus Mariota pass to Taywan Taylor	NG
10/31/10 at SD	Vince Young pass incomplete to Chris Johnso	n NG			
			2019 Titans: 1-2	Run 1-1,	Pass 0-1
2011 Titans: 0-0	No At	tempts	11/3/19 at Car	Ryan Tannehill pass to Adam Humphries	NG
None			11/10/19 vs. KC	Ryan Tannehill run	Good
2012 Titans: 1-1	Run 0-0, Pa	ass 1-1	2020 Titans: 4-7	Run 3-4,	Pass 1-3
11/4/12 vs. Chi	Matt Hasselbeck pass to Kenny Britt	Good	9/27/20 at Min	Ryan Tannehill pass to Jonnu Smith	NG
			10/18/20 vs. Hou	Ryan Tannehill pass to Nick Westbrook-Ikhii	ne Good
2013 Titans: 0-0	No At	tempts	11/1/20 at Cin	Brett Kern pass intercepted by Josh Bynes	NG
None			11/22/20 at Bal	Ryan Tannehill run	Good
			12/6/20 vs. Cle	Derrick Henry run	NG
2014 Titans: 0-1	Run 0-1, Pa	ass 0-0		Ryan Tannehill run	Good
10/26/14 vs.Hou	Leon Washington run	NG	12/20/20 vs. Det	Derrick Henry run	Good
2015 Titans: 3-5	Run 0-1, Pa	ass 3-4	2021 Titans: 2-2	Run 1-1,	Pass 1-1
9/27/15 vs. Ind	Jalston Fowler run	NG	9/26/21 vs. Ind	Derrick Henry run	Good
11/8/15 at NO	Marcus Mariota pass to Delanie Walker	Good	10/3/21 at NYJ	Ryan Tannehill pass to MyCole Pruitt	Good
11/29/15 vs. Oak	Marcus Mariota pass to Dorial Green-Beckhar	n Good			
12/13/15 at N.Y. Jet	s Marcus Mariota pass to Dexter McCluster	Good	2022 Titans: 1-1	Run 0-0,	Pass 1-1
12/27/15 vs. Hou	Zach Mettenberger pass to Anthony Fasano	NG	12/11/22 vs. Jax	Ryan Tannehill pass to Chig Okonkwo	Good
2016 Titans: 0-5	Run 0-0, Pa	ass 0-5	2023 Titans: 1-1	Run 0-0,	Pass 1-1
9/11/16 vs. Min	Marcus Mariota pass to DeMarco Murray	NG	12/11/23 at Mia	Will Levis pass to Nick Westbrook-Ikhine	Good
9/18/16 at Det	Marcus Mariota sacked	NG			
10/23/16 vs. Ind	Aborted play, Brett Kern pass to Ryan Succop		2024 Titans: 0-0	Run 0-0,	Pass 0-0
11/13/16 vs. GB	Marcus Mariota pass to Rishard Matthews	NG	None		
12/18/16 at KC	Marcus Mariota pass incomplete	NG			
2017 Titans: 0-0	Run 0-0, Pa	ass 0-0	Titans Overall Two	<b>o-Point Statistics:</b> 38-74 (51.4%)	
None					
			l control of the cont		

## **OPPONENTS**

1994 Opponents: 2-2 Run 2-2, Pass 0-0	2000 Opponents: 0-0 No Attempts
10/13/94 vs. Cle Tom Tupa Run Good	None
12/4/94 vs. Ari Ronald Moore Run Good	
	2001 Opponents: 1-2 Run 1-1, Pass 0-1
1995 Opponents: 0-2 Run 0-0, Pass 0-2	10/7/01 vs. Bal Elvis Grbac to Brandon Stokley NG
11/26/95 vs. Den John Elway to Shannon Sharpe NG	<b>12/2/01 vs. Cle</b> Jamel White run Good
12/17/95 vs. NYJ Boomer Esiason to Fred Baxter NG	
	2002 Opponents: 3-4 Run 0-0, Pass 3-4
1996 Opponents: 1-3 Run 1-1, Pass 0-2	11/3/02 vs. Ind Peyton Manning to Marvin Harrison Good
9/15/96 vs. Bal Vinny Testaverde pass NG	11/17/02 vs. Pit Kordell Stewart to Dan Kreider Good
11/10/96 at NO Michael Haynes run Good	Antwaan Randle El to Hines Ward Good
10/13/96 at Atl Bobby Hebert pass to Roell Preston NG	12/1/02 vs. NYG Kerry Collins to Jeremy Shockey NG
	2003 Opponents: 0-1 Run 0-0, Pass 0-1
10/5/97 vs. Sea Rick Tuten (kicking form.) bad snap, inc. pass NG	12/14/03 vs. Buf Drew Bledsoe to Bernard Shaw NG
	2004 Opponents: 1-2 Run 0-0, Pass 1-2
	9/26/04 vs. Jax Byron Leftwich to Reggie Williams Good
	1/2/05 vs. Det Joey Harrington to Roy Williams NG
Mike Tomczak to Will Blackwell Good	
	2005 Opponents: 2-2 Run 0-0, Pass 2-2
,	<b>10/11/05 vs. Hou</b> David Carr to Corey Bradford Good
	11/27/05 vs. SF Ken Dorsey to Terry Jackson Good
1999 Opponents: 4-6 Run 0-1, Pass 4-5	
· ·	2006 Opponents: 1-2 Run 0-0, Pass 1-2
	10/22/06 at Was Mark Brunell to Santana Moss Good
	<b>10/29/06 vs. Hou</b> Sage Rosenfels to Andre Johnson NG
9/19/99 vs. Cle Tim Couch Pass incomplete NG	
	2007 Opponents: 1-1 Run 0-0, Pass 1-1
1/2/00 vs. Pit Mike Tomczak to Hines Ward Good	<b>10/21/07 at Hou</b> Sage Rosenfels to Andre Davis Good





**Tennessee Titans** 

## **ALL-TIME TWO-POINT CONVERSIONS**

## **OPPONENTS**

2008 Opponents:		Run 0-1, Pass 0-0
9/21/08 vs. Hou	Aborted kick, Matt Turk run	NG
2009 Opponents:	1-1	Run 1-1, Pass 0-0
9/20/09 vs. Mia	Ricky Williams run	Good
	•	
2010 Opponents:	0-2	Run 0-2, Pass 0-0
10/31/10 at SD	Aborted kick, Kris Brown run	NG
11/14/10 at Mia	Ronnie Brown run	NG
2011 Opponents:	0-2	Run 0-2, Pass 0-0
12/11/11 vs. NO	Pierre Thomas run	NG
1/1/12 at Hou	Snap over Jake Delhomme's hea	nd, rec. by Ten. NG
		-
2012 Opponents:	1-2	Run 0-0, Pass 1-2
9/23/12 vs. Det	Matthew Stafford pass to Nate Bu	urleson Good
12/30/12 vs. Jax	Chad Henne pass incomplete	NG
2013 Opponents:	1-1	Run 1-1, Pass 0-0
9/15/13 at Hou	Arian Foster run	Good
2014 Opponents:	0-1	Run 0-0, Pass 0-0
12/14/14 vs. NYJ	Geno Smith pass incomplete	NG
2015 Opponents:	0-1	Run 0-0, Pass 0-1
12/6/15 vs. Jax	Blake Bortles pass incomplete	NG
2016 Opponents:	1-3	Run 1-2, Pass 0-1
10/16/16 vs. Cle	Cody Kessler pass incomplete	NG
10/27/16 vs. Jax	Blake Bortles run	Good
11/13/16 vs. GB	James Starks run	NG
2017 Opponents:	0-2	Run 0-0, Pass 0-2
9/17/17 at Jax	Blake Bortles pass incomplete	NG
9/24/17 vs. Sea	Russell Wilson pass incomplete	NG
2018 Opponents:	0-0	No Attempts
None		

2019 Opponents:	2-4	Run 0-0, Pass 2-4
10/27/19 vs. TB	Jameis Winston pass incomplete	NG
10/2//19 VS. 1D	Jameis Winston pass to Chris God	
11/24/19 vs. Jax	Nick Foles pass to DJ Chark	Good
11/24/19 VS. Jax	Nick Foles pass to by Chark Nick Foles pass incomplete	NG
	Nick Foles pass incomplete	NG
2020 Opponents:	1-8	Run 0-2, Pass 1-6
9/27/20 at Min	Kirk Cousins pass to Adam Thieler	NG
10/13/20 vs. Buf	Josh Allen pass to Cole Beasley	NG
10/18/20 vs. Hou	Deshaun Watson pass to Randall (	Cobb NG
11/22/20 at Bal	Lamar Jackson pass to J.K. Dobbi	ns Good
11/29/20 at Ind	Jacoby Brissett run	NG
	Philip Rivers pass to Zach Pascal	NG
12/27/20 at GB	Aaron Jones run	NG
1/3/21 at Hou	Deshaun Watson pass to Chad Ha	nsen NG
2021 Opponents:		Run 0-0, Pass 2-4
10/10/21 at Jax	Trevor Lawrence pass to Jamal Ag	
10/18/21 vs Buf	Dawson Knox pass to Josh Allen	Good
11/14/21 vs NO	Trevor Siemian pass to Mark Ingra	
1/9/22 at Hou	Davis Mills pass to Danny Amendo	la Good
2022 Opponents:	3-7	Run 1-2, Pass 2-5
9/11/22 vs NYG	Jamie Gillan run	NG
3/11/22 V3 IV1 O	Daniel Jones pass to Saguon Bark	
9/25/22 vs LV	Derek Carr pass to Darren Waller	NG
11/6/22 at KC	Patrick Mahomes run	Good
11/17/22 at KC	Aaron Rodgers pass to Aaron Jone	
12/11/22 vs. Jax	Trevor Lawrence pass to Christian	
12/24/22 vs. Hou	Davis Mills pass to Amari Rodgers	NG
,_ ,, ,0,	Zame mine pace to / aman i teagere	
2023 Opponents:	1-2	Run 0-0, Pass 1-2
9/17/23 vs LAC	Justin Herbert pass to Trey Pipkins	III Good
12/3/23 vs Ind	Gardner Minshew II pass to Zack N	Moss NG
2024 Opponents:		Run 0-0, Pass 1-2
9/8/24 at Chi	Caleb Williams pass to D'Andre Sv	
9/30/24 at Mia	Tyler Huntley pass	NG

Opponents Overall Statistics: 34-76 (44.7%)

## **ALL-TIME SHUTOUTS**

ALL-TIME DEFENSIVE SHUTOUTS				
Date	Opponent	Score		
9/9/61	Oakland	55-0		
9/10/66	Oakland	31-0		
10/16/66	New York	24-0		
10/13/68	at Boston	16-0		
9/21/75	at New England	7-0		
9/12/76	Tampa Bay	20-0		
9/18/77	NY Jets	20-0		
11/6/77	Chicago	47-0		
12/4/80	Pittsburgh	6-0		
10/22/89	Pittsburgh	27-0		
9/27/92	San Diego	27-0		
9/12/93	Kansas City	30-0		
1/2/94	NY Jets	24-0		
12/17/00	at Cleveland	24-0		
12/25/00	Dallas	31-0		
12/16/18	at NY Giants	17-0		
12/12/21	Jacksonville	20-0		

ALL-TIME OPPONENT SHUTOUTS			
Date	Opponent	Score	
12/4/60	at Dallas	0-24	
12/1/63	at San Diego	0-27	
10/12/69	at Kansas City	0-24	
11/2/69	at Boston	0-24	
11/1/70	at St. Louis	0-44	
9/19/71	at Cleveland	0-31	
10/9/72	Oakland	0-34	
11/5/72	at Cleveland	0-20	
11/25/73	New England	0-32	
11/24/74	Dallas	0-10	
12/11/76	Pittsburgh	0-21	
9/22/85	at Pittsburgh	0-20	
11/10/85	at Buffalo	0-20	
12/7/86	at San Diego	0-27	
11/26/89	at Kansas City	0-34	
11/7/99	at Miami	0-17	
12/28/08	at Indianapolis	0-23	
10/18/09	at New England	0-59	
11/28/10	at Houston	0-20	
10/14/18	Baltimore	0-21	
10/13/19	at Denver	0-16	





## **GAME-WINNING FIELD GOALS**

The franchise has totaled 55 game-winning field goals since 1960, including three playoff game winners. **Rob Bironas** leads the franchise with 11 game-winning field goals, followed by the 10 by former Oiler/Titan **AI Del Greco** (1991-00). Bironas' 60-yard field goal vs. Indianapolis (12/3/06) ranks as the longest game-winning field goal in franchise history. A game-winning field goal is defined as one that was the final score of the game and gave the kicker's team the lead at any time in the fourth quarter or overtime.

Date	Opp.	Kicker	Length	Final Score
10/24/65	Kansas City	Spikes	15	38-36
10/31/65	at Buffalo	Blanda	8	19-17
10/26/69	Denver	Gerela	22	24-21
12/1/74	at Pittsburgh	Butler	34	13-10
9/17/78	San Francisco	Fritsch	19	20-19
10/1/78	at Cleveland	Fritsch	19	16-13
9/23/79	at Cincinnati	Fritsch	29	30-27*
10/28/79	N.Y. Jets	Fritsch	35	27-24*
9/28/80	at Cincinnati	Fritsch	29	13-10
12/2/84	Pittsburgh	Cooper	30	23-20*
11/3/85	Kansas City	Zendejas	38	23-20
11/24/85	San Diego	Zendejas	51	37-35
1/3/88	Seattle	Zendejas	42	23-20*
9/4/88	at Indianapolis	Zendejas	35	17-14*
11/13/89	Cincinnati	Zendejas	28	26-24
11/10/91	Dallas	Del Greco	23	26-23*
9/20/92	Kansas City	Del Greco	39	23-20*
12/12/93	Cleveland	Del Greco	25	19-17
10/6/96	at Cincinnati	Del Greco	49	30-27*
8/31/97	Oakland	Del Greco	33	24-21*
12/13/98	at Jacksonville	Del Greco	41	16-13
9/12/99	Cincinnati	Del Greco	33	36-35
9/10/00	Kansas City	Del Greco	36	17-14*
11/5/00	Pittsburgh	Del Greco	29	9-7
12/3/00	at Philadelphia	Del Greco	50	15-13
10/14/01	Tampa Bay	Nedney	49	31-28*
10/21/01	at Detroit	Nedney	46	27-24
12/22/01	at Oakland	Nedney	21	13-10
12/01/02	at N.Y. Giants	Nedney	38	32-29*
1/11/03	Pittsburgh	Nedney	26	34-31*
1/3/04	at Baltimore	Anderson	46	20-17
12/11/05	Houston	Bironas	21	13-10

Date	Орр.	Kicker	Length	Final Score
10/15/06	at Washington	Bironas	30	25-22
11/26/06	N.Y. Giants	Bironas	49	24-21
12/3/06	Indianapolis	Bironas	60	20-17
12/24/06	at Buffalo	Bironas	30	30-29
10/21/07	at Houston	Bironas	29	38-36
11/2/08	Green Bay	Bironas	41	19-16*
11/23/09	at Houston	Bironas	53	20-17
12/20/09	Miami	Bironas	46	27-24*
9/23/12	Detroit	Bironas	26	44-41*
10/11/12	Pittsburgh	Bironas	40	26-23
1218/16	at Kansas City	Succop	53	19-17
10/22/17	at Cleveland	Succop	47	12-9*
9/16/18	Houston	Succop	31	20-17
9/23/18	at Jacksonville	Succop	28	9-6
9/14/20	at Denver	Gostkowski	25	16-14
9/20/20	Jacksonville	Gostkowski	49	33-30
9/27/20	at Minnesota	Gostkowski	55	31-30
1/3/21	at Houston	Sloman	37	41-38
9/19/21	at Seattle	Bullock	36	33-30*
10/31/21	at Indianapolis	Bullock	44	34-31*
12/23/21	San Francisco	Bullock	44	20-17
9/17/23	L.A. Chargers	Folk	41	27-24*
11/3/24	New England	Folk	25	20-17*

<sup>\*</sup>Overtime games Playoff games in **bold** 

## **ALL-TIME RETURN TOUCHDOWNS**

## INTERCEPTION RETURN TOUCHDOWNS

VI-	Discour	D-1-	0	Decell
<u>Yards</u>	Player	Date	Орр	Result
99	Cortland Finnegan	9/21/2008	Hou	W, 31-12
98	Darryll Lewis	10/22/1995	@ Chi	L, 32-35
97	Jordan Babineaux	10/2/2011	@ Cle	W, 31-13
95	Willie Alexander	9/25/1977	@ GB	W, 16-10
95	Pete Jaquess	9/19/1964	Oak	W, 42-28
90	Mark Johnston	10/27/1963	KC	W, 28-7
87	Perry Phenix	11/12/2000	Bal	L, 23-24
83	Michael Griffin	12/21/2008	Pit	W, 31-14
83	Adam Jones	12/17/2006	Jax	W, 24-17
81	Samari Rolle	10/30/2000	@ Was	W, 27-21
79	Zach Brown	12/30/2012	Jax	W, 38-20
76	Andrew Adams	10/23/2022	Ind	W, 19-10
76	Vincent Fuller	10/7/2007	Atl	W, 20-13
75	Vernon Perry	1/6/1980	@ Pit *	L, 13-27
73	Eugene Seale	10/4/1987	@ Den	W, 40-10
66	Ken Houston	9/14/1968	@ Mia	W, 24-10
62	Blaine Bishop	11/5/1995	@ Cle	W, 37-10
62	Miller Farr	11/26/1967	NE	W, 27-6
61	Chris Hope	12/17/2006	Jax	W, 24-17
61	Vincent Fuller	9/24/2007	@ NO	W, 31-14
60	Rocky Boiman	9/28/2003	@ Pit	W, 30-13
58	Bubba McDowell	1/3/1993	@ Buf *	L, 38-41
56	Malcolm Butler	12/22/2018	Was	W, 25-16
52	Lamar Lathon	9/8/1991	@ Cin	W, 30-7
52	Miller Farr	12/7/1968	Buf	W, 35-6
52	Reynaldo Hill	10/30/2005	Oak	L, 25-34

Yards	Player	Date	Орр	Result
51	Andre Dyson	10/12/2003	Hou	W, 38-17
51	Ken Houston	10/5/1969	Buf	W, 28-14
51	Miller Farr	10/15/1967	@ NYJ	T, 28-28
51	Zeke Moore	10/20/1969	@ NYJ	L, 17-26
49	Eddie Robinson	11/12/1995	Cin	L, 25-32
49	Colin McCarthy	11/11/2012	@ Mia	W, 37-3
48	Ken Houston	10/31/1971	Cin	W, 10-6
47	Darryll Lewis	9/19/1993	@ SD	L, 17-18
47	Darryll Lewis	11/2/1997	Jax	L, 24-30
45	Benny Nelson	9/19/1964	Oak	W, 42-28
45	Vincent Fuller	12/13/2009	STL	W, 47-7
44	Elijah Molden	12/17/23	Hou	L, 16-19
44	Steve Brown	9/4/1988	@ Ind	W, 17-14
43	Ken Houston	10/15/1967	@ NYJ	T, 28-28
42	Donald Mitchell	10/17/1999	@ NO	W, 24-21
41	Cortland Finnegan	10/24/2010	Phi	W, 37-19
40	Will Witherspoon	12/9/2012	@ Ind	L, 23-27
40	Larry Carwell	11/17/1968	Den	W, 38-17
40	Miller Farr	12/7/1968	Buf	W, 35-6
39	Denard Walker	10/26/1997	@ Ari	W, 41-14
39	Cortland Finnegan	11/8/2009	@ SF	W, 34-27
39	Miller Farr	10/1/1967	Den	W, 10-6
38	Malcolm Butler	9/8/2019	@ Cle	W, 43-13
38	Bo Orlando	12/19/1993	@ Pit	W, 26-17
37	Lamont Thompson	9/11/2004	@ Mia	W, 17-7
36	Cris Dishman	12/4/1994	Ari	L, 12-30
36	Darryll Lewis	9/29/1996	@ Pit	L, 16-30
36	Domingo Bryant	12/18/1988	@ Cle	L, 23-28





## **ALL-TIME RETURN TOUCHDOWNS**

Yards	Player	Date	Орр	Result	Yards	Player	Date	Орр	Result
35	Ken Houston	12/19/1971	SD	W, 49-33	38	Tom Domres	11/16/1969	@ Den	T, 20-20
34	J.C. Wilson	9/30/1979	Cle	W, 31-10	34	Gregg Bingham	11/6/1977	Chi	W, 47-0
33	Darryll Lewis	10/20/1991	@ Mia	W, 17-13	32	Keith Bulluck	10/19/2003	@ Car	W, 37-17
32	Peter Sirmon	12/22/2002	@ Jax	W, 28-10	30	Kevin Byard	10/10/2021	@ Jax	W, 37-19
31	Roderick Hood	11/15/2009	Buf	W, 41-17	30	Henry Ford	12/25/2000	Dal	W, 31-0
31	Gene Babb	11/11/1962	@ Oak	W, 28-20	27	Marcus Robertson	11/23/1997	Buf	W, 31-14
30	Zach Brown	12/30/2012	Jax	W, 38-20	27	Antwan Odom	11/20/2005	Jax	L, 28-31
30	Richard Johnson	10/14/1990	Cin	W, 48-17	27	Johnny Peacock	12/6/1969	NYJ	L, 26-34
30	Ken Houston	12/23/1967	@ Mia	W, 41-10	25	Antwan Odom	9/25/2005	@ STL	L, 27-31
29	Ken Houston	12/19/1971	SD	W, 49-33	25	Keith Bostic	11/25/1984	@ Cle	L, 10-27
28	Don Floyd	12/2/1962	Den	W, 34-17	20	Jesse Baker	10/14/1979	@ Bal	W, 28-16
27	Lonnie Marts	11/1/1998	@ Pit	W, 41-31	19	Garland Boyette	11/28/1971	Cle	L, 24-37
26	Coty Sensabaugh	9/13/2015	@ TB	W, 42-14	19	Cris Dishman	10/6/1991	Den	W, 42-14
26	Vincent Fuller	11/15/2009	Buf	W, 41-17	19	Mike Dumas	9/1/1991	Oak	W, 47-17
26	Bubba McDowell	12/7/1992	Chi	W, 24-7	16	Keith Bulluck	11/19/2006	@ Phi	W, 31-13
25	Bob Atkins	12/19/1971	SD	W, 49-33	15	Johnny Meads	9/6/1992	Pit	L, 24-29
24	Kevin Byard	11/7/2021	@LAR	W, 28-16	14	Jevon Kearse	1/2/2000	@ Pit	W, 47-36
24	Randall Godfrey	10/22/2000	@ Bal	W, 14-6	14	Bobby Myers	9/9/2001	Mia	L, 23-31
24	Rich Coady	12/16/2002	NE	W, 24-7	12	Doug Cline	11/12/1961	NE	W, 27-15
23	Jim Norton	10/22/1967	@ KC	W, 24-19	12	Joe Bowden	10/18/1998	Cin	W, 44-14
23	Marqueston Huff	12/7/2014	NYG	L, 7-36	10	William Fuller	11/26/1992	@ Det	W, 24-21
23	Alterraun Verner	9/15/2013	@ Hou	L, 24-30	8#	Mike Munchak	9/14/1986	Cle	L, 20-23
22	Ken Houston	12/15/1968	NE	W, 45-17	8	Ray Childress	11/1/1992	@ Pit	L, 20-21
22	Zeke Moore	11/3/1974	@ NYJ	W, 27-22	7	Doug Cline	9/10/1966	Oak	W, 31-0
22	Steve Jackson	10/17/1993	@ NE	W, 28-14	5	Greg Stemrick	10/9/1977	Pit	W, 27-10
22	Jayon Brown	12/30/2018	Ind	L, 17-33	4	Wesley Woodyard	12/24/2017	LAR	L, 23-27
21	Brad Kassell	9/18/2005	Bal	W, 25-10	3#	MyCole Pruitt	12/6/2020	Cle	L, 35-41
20	Chuck Cecil	10/8/1995	@ Min	L, 17-23	3	Wesley Woodyard	12/6/2015	Jax	W, 42-39
17	Ken Houston	12/12/1971	@ Buf	W, 20-14	0#	Treylon Burks	11/27/2022	Cin	L, 16-20
17	Johnny Baker	9/27/1964	@ Den	W, 38-17	0#	Anthony Firkser	11/21/2021	Hou	L, 13-22
16	Andre Dyson	9/22/2002	Cle	L, 28-31	0	DaQuan Jones	1/1/2017	Hou	W, 24-17
15	Fred Glick	9/14/1963	Den	W, 20-14	0	Karl Klug	9/29/2013	NYJ	W, 38-13
15	Dave Ball	11/27/2008	@ Det	W, 47-10	0#	Erron Kinney	12/28/2003	TB	W, 33-13
11	Andre Dyson	11/9/2003	Mia	W, 31-7	0	Michael Roan	11/15/1998	Pit	W, 23-14
9	Logan Ryan	1/4/20	@ NE*	W, 20-14	0	Ray Childress	12/5/1993	Atl	W, 33-17
8	Keith Bulluck	12/25/2000	Dal	W, 31-0	0	Jeff Donaldson	9/21/1986	@ KC	L, 13-27
2	Elijah Molden	10/31/2021	@ Ind	W, 34-31	0	Mike Reinfeldt	9/19/1982	Sea	W, 23-21
1	Joe Bowden	11/8/1998	@ TB	W, 31-22	0	Doug Cline	11/26/1961	Den	W, 45-14

<sup>\*</sup> Postseason

## **FUMBLE RETURN TOUCHDOWNS**

Yards	Player	Date	Орр	Result
96	C.L. Whittington	10/3/1976	@ NO	W, 31-26
93	Robert Lyles	10/19/1986	@ Cin	L, 28-31
92	Cortland Finnegan	12/17/2006	Jax	W, 24-17
83	Denard Walker	1/2/2000	@ Pit	W, 47-36
80	Marcus Robertson	9/5/1993	@ NO	L, 21-33
77	Jason McCourty	10/13/2013	@ Sea	L, 13-20
72	Alterraun Verner	9/23/2012	Det	W, 44-41
72	Terry Kinard	12/9/1990	Cle	W, 58-14
70	Al Smith	12/8/1991	Pit	W, 31-6
68	Ken Houston	9/26/1971	KC	L, 16-20
66	Zeke Moore	11/13/1977	@ Oak	L, 29-34
63	Desmond King II	11/8/2020	Chi	W, 24-17
62	Jason McCourty	11/30/2014	@ Hou	L, 21-45
61	Keith Bulluck	11/3/2002	@ Ind	W, 23-15
61	Samari Rolle	12/21/2003	@ Hou	W, 27-24
58	Cris Dishman	9/12/1993	KC	W, 30-0
55	Robert Lyles	12/6/1987	SD	W, 33-18
53	Rashaan Evans	11/10/2019	KC	W, 35-32
48	Willie Germany	9/21/1975	@ NE	W, 7-0
46	Jayon Brown	12/8/2019	@ Oak	W, 42-21
43	John Corker	12/14/1980	@ GB	W, 22-3
42	Marcus Robertson	11/27/1997	@ Dal	W, 27-14
41	Johnny Peacock	12/20/1970	@ Dal	L, 10-52
40	Tony Brown	10/29/2006	Hou	W, 28-22
39	Keith Bulluck	1/2/2005	Det	W, 24-19
38	Curley Culp	9/28/1975	SD	W, 33-17
38	Elvin Bethea	10/27/1974	@ Cin	W, 34-21

# Own fumble recovery (all others opponent fumble recoveries)

## **PUNT RETURN TOUCHDOWNS**

Yards	Player	Date	Орр	Result
90	Adam Jones	11/19/2006	@ Phi	W, 31-13
87	Billy Johnson	10/16/1977	Cle	L, 23-24
87	Marc Mariani	11/21/2010	Was	L, 16-19
83	Billy Johnson	11/16/1975	Mia	W, 20-19
82	Bobby Jancik	12/20/1964	Den	W, 34-15
81	Adam Jones	12/31/2006	NE	L, 23-40
81	Darius Reynaud	12/30/2012	Jax	W, 38-20
79	Marc Mariani	11/13/2011	@ Car	W, 30-3
78	Ernest Givins	12/11/1994	Sea	L, 14-16
72	Billy Johnson	12/11/1977	@ Cle	W, 19-15
69	Darius Reynaud	12/30/2012	Jax	W, 38-20
69	Ronnie Coleman	10/24/1976	Cin	L, 7-27
69	Derrick Mason	10/30/2000	@ Was	W, 27-21
65	Tommie Campbell	9/23/2012	Det	W, 44-41
65	Derrick Mason	11/28/1999	@ Cle	W, 33-21
63	Billy Johnson	10/5/1975	Cin	L, 19-21
58	Justin McCareins	11/23/2003	@ Atl	W, 38-31
53	Adam Jones	10/29/2006	Hou	W, 28-22
52	Billy Johnson	10/26/1975	Det	W, 24-8
52	Adam Jones	12/11/2005	Hou	W, 13-10
23	Don Floyd	12/13/1964	NYJ	W, 33-17
	KICKOFF RE	TURN TO	UCHDO	OWNS
Varde	Dlaver	Date	Onn	Posult

ı	Yards	Player	Date	Opp	Result
l	105	Darius Reynaud	9/23/2012	Det	W, 44-41





## **ALL-TIME RETURN TOUCHDOWNS**

Yards	Player	Date	Орр	Result
104	Ken Hall	10/23/1960	@ NYJ	W, 42-28
103	Bob Gresham	9/23/1973	@ Cin	L, 10-24
101	Derrick Mason	11/18/2001	@ Cin	W, 20-7
98	Marc Mariani	10/3/2010	Den	L, 20-26
97	Carl Roaches	9/18/1983	Pit	L, 28-40
96	Carl Roaches	10/4/1981	Cin	W, 17-10
95	Willie Tullis	9/6/1981	@ LAR	W, 27-20
94	Darius Jennings	9/9/2018	@ Mia	L, 20-27
93	Steve Brown	12/11/1983	Cle	W, 34-27
93	Ode Burrell	11/29/1964	NE	L, 17-34
92	Zeke Moore	10/22/1967	@ KC	W, 24-19
90	Lorenzo White	12/4/1988	Pit	L, 34-37
88	Billy Cannon	12/18/1960	NE	W, 37-21
84	Tommie Campbell	11/27/2011	TB	W, 23-17
81	Billy Johnson	10/12/1975	@ Cle	W, 40-10
80	Derrick Mason	1/23/2000	@ Jax *	W, 33-14
75	Billy Johnson	11/6/1977	Chi	W, 47-0
75	Kevin Dyson	1/8/2000	Buf *	W, 22-16
42	A.J. Brown	11/29/2020	@ Ind	W, 45-26

<sup>\*</sup> Postseason

# BLOCKED PUNTS RETURNED FOR TOUCHDOWNS

Yards	Player	Date	Орр	Result
26	Donald Mitchell	10/7/2001	@ Bal	L, 7-26
20	Mike Akiu	10/27/1985	@ STL	W, 20-10
14	Larry Eaglin	10/7/1973	LAR	L, 26-31
10	Cris Dishman	10/2/1988	@ Phi	1 23-32

Yards	Player	Date	Орр	Result
7	Cris Dishman	9/24/1989	Buf	L, 41-47
0	Norm Evans	11/28/1965	@ KC	L, 21-52
0	Larry Onesti	12/18/1965	@ NE	L, 14-42
0	Ward Walsh	10/15/1972	@ Pit	L, 7-24
0	Eugene Seale	11/13/1989	Cin	W, 26-24
0	Bubba McDowell	10/6/1991	Den	W, 42-14
0	Keith Bulluck	9/14/2008	@ Cin	W, 24-7
0	Patrick Bailey	10/30/2011	Ind	W, 27-10

# BLOCKED/MISSED FIELD GOALS RETURNED FOR TOUCHDOWNS

Yards	Player	Date	Орр	Result
71	Ken Houston	10/15/1967	@ NYJ	T, 28-28
69	Donald Mitchell	10/21/2001	@ Det	W, 27-24
63	Tye Smith	12/1/2019	@ Ind	W, 31-17
62	Mark Johnston	11/26/1961	Den	W, 45-14
58	Tony Banfield	12/9/1962	Oak	W, 32-17

## **TOP PERFORMANCES: 100-YARD RUSHING GAMES**

Yards	Player	Date	Орр	Att	Avg	TD	Yards	Player	Date	Орр	Att	Avg	TD
250	Derrick Henry	01/03/21	Hou	34	7.4	2	170	Derrick Henry	12/16/18	NYG	33	5.2	2
238	Derrick Henry	12/06/18	Jac	17	14.0	4	168	Chris Johnson	10/19/08	KC	18	9.3	1
228	Chris Johnson	11/01/09	Jac	24	9.5	2	167	Eddie George	10/16/00	Jac	29	5.8	1
219	Derrick Henry	10/30/22	Hou	32	6.8	2	166	Gary Brown	11/14/93	Cin	26	6.4	1
216	Billy Cannon	12/10/61	NYT	25	8.6	3	166	Earl Campbell	09/02/79	Was	32	5.2	2
216	Eddie George	08/31/97	Oak	35	6.2	1	160	Hoyle Granger	12/23/67	Mia	21	7.6	1
215	Derrick Henry	12/13/20	Jax	26	8.3	2	159	Derrick Henry	11/24/19	Jax	19	8.5	2
212	Derrick Henry	10/18/20	Hou	22	9.6	2	158	Earl Campbell	09/23/79	Cin	34	4.6	1
211	Derrick Henry	12/29/19	Hou	32	6.6	3	157	Earl Campbell	11/02/80	Den	36	4.4	2
206	Earl Campbell	11/16/80	Chi	31	6.6	0	157	Derrick Henry	10/03/21	NYJ	33	4.8	1
203	Earl Campbell	10/19/80	TB	33	6.2	0	156	Lorenzo White	11/21/94	NYG	27	5.8	0
203	Earl Campbell	12/21/80	Min	29	7.0	1	155	Eddie George	10/17/99	NO	28	5.5	0
202	Earl Campbell	10/26/80	Cin	27	7.5	2	154	Chris Johnson	11/29/09	Ari	18	8.6	1
199	Earl Campbell	11/20/78	Mia	28	7.1	4	153	Eddie George	11/01/98	Pit	34	4.5	1
199	Eddie George	12/09/99	Oak	28	7.1	2	153	Derrick Henry	01/07/24	Jax	19	8.1	1
197	Chris Johnson	09/20/09	Hou	16	12.3	2	153	Chris Johnson	12/04/11	Buf	23	6.7	2
195	Earl Campbell	11/22/79	Dal	33	5.9	2	152	Chris Brown	09/19/04	Ind	26	5.8	1
195	Chris Johnson	10/21/12	Buf	18	10.8	2	152	Eddie George	10/06/96	Cin	26	5.8	1
194	Gary Brown	11/21/93	Cle	34	5.7	1	151	Chris Johnson	11/23/09	Hou	29	5.2	0
190	Chris Johnson	11/27/11	TB	23	8.3	0	150	Chris Johnson	11/03/13	StL	23	6.5	2
188	Derrick Henry	11/10/19	KC	23	8.2	2	150	Mike Rozier	09/20/87	Buf	29	5.2	1
186	Earl Campbell	10/11/81	Sea	39	4.8	2	149	Derrick Henry	12/01/19	Ind	26	5.7	1
183	Hoyle Granger	12/04/66	SD	19	9.6	0	149	Earl Campbell	10/14/79	Bal	22	6.8	3
182	Earl Campbell	10/04/81	Cin	37	4.9	1	149	Rob Carpenter	11/27/77	KC	14	10.6	0
182	Derrick Henry	09/19/21	Sea	35	5.2	3	149	LenDale White	10/19/08	KC	17	8.8	3
181	Earl Campbell	12/14/80	GB	36	5.0	2	149	Lorenzo White	10/11/92	Cin	25	6.0	0
181	Eddie George	10/08/00	Cin	36	5.0	1	148	Chris Brown	10/11/04	GB	27	5.5	2
179	Sid Blanks	12/13/64	NYJ	21	8.5	3	147	Chris Brown	10/31/04	Cin	32	4.6	1
178	Earl Campbell	10/12/80	KC	38	4.7	1	147	Derrick Henry	12/20/20	Det	24	6.1	1
178	Derrick Henry	11/29/20	Ind	27	6.6	3	145	Billy Cannon	12/17/61	Oak	21	6.9	1
178	Travis Henry	10/15/06	Was	32	5.6	1	144	Allen Pinkett	09/01/91	LAA	26	5.5	1
176	Eddie George	12/17/00	Cle	34	5.2	3	144	Mike Rozier	10/25/87	Atl	29	5.0	1
175	Chris Brown	09/09/07	Jac	19	9.2	0	143	Joe Dawkins	11/22/70	Cle	22	6.5	2





## TOP PERFORMANCES: 100-YARD RUSHING GAMES

Yards	Player	Date	Орр	Att	Avg	TD	Yards	Player	Date	Орр	Att	Avg	TD
143	Eddie George	09/08/96	Jac	17	8.4	1	122	Chris Johnson	12/17/12	NYJ	21	5.8	1
143	Derrick Henry	10/18/21	Buf	20	7.2	3	121	Eddie George	10/11/98	Bal	30	4.0	0
143	Travis Henry	11/19/06	Phi	18	7.9	1	121	Derrick Henry	12/11/22	Jax	17	7.1	1
142	Earl Campbell	09/19/82	Sea	30	4.7	1	121	Herman Hunter	10/11/87	Cle	28	4.3	0
142	Earl Campbell	09/25/83	Buf	30	4.7	1	121	DeMarco Murray	10/09/16	Mia	27	4.5	0
142	Ronnie Coleman	09/12/76	TB	25	5.7	0	120	Earl Campbell	11/05/79	Mia	32	3.8	0
142	Hoyle Granger	11/12/67	Den	22	6.5	0	120	Rob Carpenter	11/13/77	Oak	19	6.3	0
142 142	Skip Hicks	12/16/01 12/25/09	GB SD	17 21	8.4 6.8	1 1	119 119	Derrick Henry Fred Willis	9/27/20 11/12/72	Min Phi	26 21	4.6 5.7	2 0
142	Chris Johnson Chris Johnson	09/12/10	Oak	27	5.3	2	118	Billy Cannon	11/12/72	Den	11	10.7	1
142	Charley Tolar	09/12/10	SD	18	7.9	1	117	Chris Johnson	11/14/10	Mia	17	6.9	1
141	Woody Campbell	12/03/67	Mia	18	7.8	1	117	Chris Johnson	12/13/09	StL	28	4.2	2
141	Eddie George	12/00/07	NYJ	28	5.0	2	117	Larry Moriarty	11/11/84	KC	29	4.0	0
141	Mike Rozier	10/09/88	KC	27	5.2	0	116	Eddie George	10/05/97	Sea	26	4.5	0
141	Chris Johnson	09/30/12	Hou	25	5.6	0	116	Derrick Henry	09/14/20	Den	31	3.7	0
141	Chris Johnson	11/04/12	Chi	16	8.8	1	116	Lorenzo White	12/09/90	Cle	18	6.4	4
139	Hoyle Granger	12/14/69	BPA	25	5.6	0	116	Lorenzo White	12/07/92	Chi	21	5.5	1
138	Earl Campbell	12/04/83	Mia	28	4.9	1	115	Derrick Henry	11/06/22	KC	17	6.8	2
138	Hoyle Granger	10/01/67	Den	20	6.9	0	115	Eddie George	11/23/03	Atl	26	4.4	1
138	Larry Moriarty	11/18/84	NYJ	23	6.0	1	115	DeMarco Murray	09/24/17	Sea	14	8.2	1
137	Earl Campbell	09/03/78	Atl	15	9.1	1	115	Lorenzo White	12/03/89	Pit	23	5.0	1
137	Eddie George	10/25/98	Chi	21	6.5	0	114	Gary Brown	12/25/93	SF	19	6.0	0
136	Chris Johnson	12/07/08	Cle	19	7.2	1	114	Rob Carpenter	09/21/80	Bal	24	4.8	1
135	Travis Henry	12/24/06	Buf	25	5.4	0	114	Ronnie Coleman	10/23/77	Pit	26	4.4	0
135	Chris Johnson	11/08/09	SF	25	5.4	2	114	Derrick Henry	10/02/22	Ind	22	5.2	1
134	Earl Campbell	12/16/79	Phi	16	8.4	1	114	DeMarco Murray	09/25/16	Oak	16	7.1	1
134	Eddie George	11/19/00	Cle	36	3.7	3	114	Dave Smith	10/14/62	NYT	20	5.7	1
134	Eddie George	11/08/98	TB	27	5.0	1	113	Eddie George	11/28/99	Cle	26	4.3	2
134	Chris Johnson	01/03/10	Sea	36	3.7	2	113	Eddie George	10/13/02	Jac	31	3.6	1
133	Derrick Henry	11/22/20	Bal	28	4.8	1	113	Derrick Henry	09/26/21	Ind	28	4.0	0
133 132	LenDale White D'Onta Foreman	10/28/07 01/02/22	Oak Mia	25 26	5.3 5.1	0 1	113 113	Chris Johnson LenDale White	12/06/09 12/09/07	Ind SD	27 30	4.2 3.8	0 1
132	Chris Johnson	11/15/09	Buf	26	5.1	2	112	Ode Burrell	11/28/65	KC	14	8.0	2
131	Derrick Henry	10/16/17	Ind	19	6.9	1	112	Earl Campbell	11/28/03	Cin	19	5.9	2
131	Dontrell Hilliard	11/28/21	NE	12	10.9	1	112	Ronnie Coleman	09/28/75	SD	16	7.0	1
131	Chris Johnson	10/10/10	Dal	19	6.9	2	112	Derrick Henry	11/01/20	Cin	18	6.2	1
131	Earl Campbell	09/16/79	KC	32	4.1	1	112	Mike Rozier	11/15/87	Pit	29	3.9	0
130	Earl Campbell	11/10/80	NE	30	4.3	2	112	Marcus Mariota	12/6/15	Jax	9	12.4	1
130	Earl Campbell	12/11/83	Cle	32	4.1	1	111	Hoyle Granger	12/03/67	Mia	25	4.4	1
130	Earl Campbell	10/16/83	Min	29	4.5	1	111	Chris Johnson	10/18/10	Jax	26	4.3	1
130	Eddie George	12/30/01	Cle	26	5.0	2	111	Chris Johnson	12/09/10	Hou	22	5.0	1
130	Derrick Henry	10/10/21	Jax	29	4.5	3	110	Ronnie Coleman	10/12/75	Cle	14	7.9	0
130	Chris Johnson	11/13/11	Car	27	4.8	1	110	Eddie George	11/27/97	Dal	34	3.2	0
130	Chris Johnson	12/19/10	Hou	24	5.4	1	110	Charley Tolar	11/04/62	DLT	24	4.6	0
130	Chris Johnson	11/21/10	Was	21	6.2	0	109	Gary Brown	12/12/93	Cle	23	4.7	0
129	Eddie George	12/14/97	Bal	26	5.0	0	109	Earl Campbell	12/10/79	Pit	33	3.3	0
128	Tony Pollard	11/3/24	NE	28	4.6	0	109	Earl Campbell	11/30/80	Cle	27	4.0	1
128	Derrick Henry	10/23/22	Ind	30	4.3	0	109	D'Onta Foreman	11/28/21	NE	19	5.7	0
128	Chris Johnson Sid Blanks	10/18/09	NE	17	7.5 21.2	0	109	Eddie George	10/13/96	Atl	23	4.7	0 0
127 127	Chris Johnson	09/19/64 12/29/13	Oak Hou	6 27	21.2 4.7	0 1	109 109	Derrick Henry Derrick Henry	01/07/23 12/03/17	Jax Hou	30 11	3.6 9.9	1
126	Derrick Henry	12/29/13	Hou	23	4.7 5.5	1	109	Chris Johnson	09/14/08	Cin	19	9.9 5.7	0
126	Mike Rozier	12/11/88	Cin	22	5.7	3	109	Charley Tolar	09/09/62	Buf	17	6.4	1
126	Chris Johnson	11/11/12	Mia	23	5.5	1	103	Earl Campbell	12/02/79	Cle	22	4.9	1
125	Chris Johnson	09/26/10	NYG	32	3.9	2	108	D'Onta Foreman	12/19/21	Pit	22	4.9	0
125	Eddie George	10/01/00	NYG	35	3.6	1	108	Rodney Thomas	11/05/95	Cle	17	6.4	0
125	Eddie George	10/19/97	Was	31	4.0	2	107	Earl Campbell	11/11/79	Oak	32	3.3	1
125	Chris Johnson	11/27/08	Det	16	7.8	2	107	Earl Campbell	09/10/78	KC	22	4.9	2
125	Lorenzo White	11/26/90	Buf	18	6.9	1	107	Earl Campbell	11/13/83	Det	28	3.8	0
124	Hoyle Granger	11/26/67	BPA	22	5.6	1	107	Eddie George	10/18/98	Cin	25	4.3	0
123	Earl Campbell	09/04/83	GB	27	4.6	3	107	Hoyle Granger	12/16/67	SD	27	4.0	1
123	Ronnie Coleman	09/15/74	SD	21	5.9	0	107	Don Hardeman	09/28/75	SD	27	4.0	1
123	Eddie George	11/14/99	Cin	29	4.2	2	107	Travis Henry	11/12/06	Bal	27	4.0	1
123	Travis Henry	10/08/06	Ind	19	6.5	0	107	Roy Hopkins	10/26/69	Den	14	7.6	2
123	DeMarco Murray	10/27/16	Jax	21	5.9	1	107	DeMarco Murray	10/23/16	Ind	25	4.3	1
123	DeMarco Murray	11/13/16	GB	17	7.2	1	107	Dave Smith	10/30/60	Buf	12	8.9	0
122	Earl Campbell	09/06/81	LAN	27	4.5	0	107	Charley Tolar	12/15/62	NYT	29	3.7	1
122	Earl Campbell	11/26/78	Cin	27	4.5	0	106	Earl Campbell	09/15/80	Cle	18	5.9	0
122	Eddie George	11/09/97	NYG	32	3.8	1	106	Eddie George	10/27/02	Cin	21	5.0	0
122	Derrick Henry	10/01/23	Cin	22	5.5	1	106	Eddie George	09/07/97	Mia	23	4.6	1
122	Mike Rozier	11/29/87	Ind	26	4.7	0	106	Eddie George	10/12/97	Cin	30	3.5	0





## TOP PERFORMANCES: 100-YARD RUSHING GAMES

Yards	Player	Date	Орр	Att	Avg	TD	Yards	Player	Date	Орр	Att	Avg	TD
106	LenDale White	11/27/08	Det	23	4.6	2	101	Chris Brown	09/26/04	Jac	23	4.4	1
105	Earl Campbell	10/15/78	Buf	19	5.5	0	101	Gary Brown	09/03/95	Jac	29	3.5	0
105	Billy Cannon	11/06/60	Den	16	6.6	0	101	Earl Campbell	10/09/83	Den	19	5.3	1
105	Charley Tolar	11/11/62	Oak	28	3.8	1	101	Woody Campbell	11/12/67	Den	16	6.3	1
104	Chris Brown	12/05/04	Ind	19	5.5	0	101	Ronnie Coleman	11/27/77	KC	15	6.7	0
104	Earl Campbell	10/08/78	Oak	25	4.2	0	101	Eddie George	12/03/00	Phi	32	3.2	0
104	Hoyle Granger	11/09/69	Cin	15	6.9	0	101	Eddie George	12/16/02	NE	31	3.3	0
104	Hoyle Granger	12/15/68	BPA	18	5.8	2	101	Hoyle Granger	09/09/67	KC	13	7.8	1
104	Derrick Henry	12/18/22	LAC	21	5.0	1	101	Derrick Henry	10/29/23	Atl	22	4.6	0
104	Chris Johnson	12/20/09	Mia	29	3.6	0	101	Chris Johnson	10/02/11	Cle	23	4.4	0
104	Dave Smith	09/11/60	Oak	19	5.5	1	101	Allen Pinkett	09/08/91	Cin	21	4.8	1
104	Rodney Thomas	11/26/95	Den	13	8.0	1	101	Charley Tolar	09/09/61	Oak	18	5.6	1
104	LenDale White	10/21/07	Hou	27	3.9	1	101	Butch Woolfolk	11/03/85	KC	14	7.2	1
103	Derrick Henry	11/12/20	Ind	19	5.4	0	100	Chris Brown	09/11/04	Mia	16	6.3	0
103	Derrick Henry	12/08/19	Oak	18	5.7	2	100	Gary Brown	12/19/93	Pit	20	5.0	0
103	Billy Cannon	12/15/62	NYT	9	11.4	1	100	Eddie George	09/21/03	NO	29	3.4	1
103	Mike Rozier	12/27/87	Cin	20	5.2	0	100	Eddie George	09/20/98	NE	23	4.3	0
103	LenDale White	12/23/07	NYJ	23	4.5	0	100	Derrick Henry	09/29/19	Atl	27	3.7	0
102	Derrick Henry	12/3/23	Ind	21	4.9	2	100	Paul Robinson	12/16/73	Cin	20	5.0	1
102	Derrick Henry	10/9/22	Was	28	3.6	2	100	Mike Rozier	09/04/88	Ind	25	4.0	1
102	Earl Campbell	10/29/78	Cin	18	5.7	0	100	LenDale White	11/04/07	Car	31	3.2	1
102	Eddie George	12/26/99	Jac	26	3.9	0	100	Lorenzo White	09/06/92	Pit	13	7.7	0
102	Eddie George	12/29/02	Hou	25	4.1	1							
102	Travis Henry	12/31/06	NE	21	4.9	0							
102	Larry Moriarty	12/09/84	LAN	24	4.3	1							

## **TOP PERFORMANCES: 300-YARD PASSING GAMES**

Yard	s Player	Date	Орр	Att	Cmp	Pct	TD	Int	Rate	Yard	sPlayer	Date	Орр	Att	Cmp	Pct	TD	Int	Rate
527	Warren Moon	12/16/90	KC	45	27	60.0	3	0	123.1	350	Matt Hasselbeck	12/24/11	Jac	40	24	60.0	1	2	76.0
492	Billy Volek	12/19/04	Oak	60	40	66.7	4	1	107.1	348	Archie Manning	09/04/83	GB	34	22	64.7	1	2	83.9
464	George Blanda	10/29/61	Buf	32	18	56.3	4	4	101.0	347	Ryan Tannehill	09/19/21	Sea	40	27	67.5	0	0	94.5
457	Jacky Lee	10/13/61	BPA	41	27	65.9	2	2	99.3	345	Zach Mettenberge	r11/23/14	Phi	39	20	51.3	2	1	88.1
432	Warren Moon	11/10/91	Dal	56	41	73.2	0	0	95.2	345	Warren Moon	11/05/89	Det	38	30	78.9	2	1	111.1
426	Billy Volek	12/13/04	KC	43	29	67.4	4	0	130.6	344	Marcus Mariota	09/30/18	Phi	43	30	69.8	2	1	99.4
423	Warren Moon	10/13/91	NYJ	50	35	70.0	2	2	92.3	343	Steve McNair	11/27/05	SF	41	23	56.1	3	1	97.9
421	Steve McNair	10/12/03	Hou	27	18	66.7	3	0	146.8	343	Warren Moon	11/04/90	LAN	43	26	60.5	1	2	74.1
418	George Blanda	11/19/61	NYT	32	20	62.5	7	1	132.8	342	George Blanda	12/22/63	Oak	32	20	62.5	5	2	112.2
414	Warren Moon	12/23/89	Cle	51	32	62.7	2	1	93.1	342	Warren Moon	10/25/92	Cin	40	27	67.5	2	1	100.2
413	Pete Beathard	09/09/68	KC	48	23	47.9	2	3	65.7	342	Warren Moon	12/05/93	Atl	42	24	57.1	1	0	91.6
402	Ryan Fitzpatrick	12/15/13	Ari	58	36	62.1	4	2	91.3	341	Steve McNair	09/12/99	Cin	32	21	65.6	3	1	119.4
399	Warren Moon	11/17/91	Cle	44	31	70.5	3	1	111.8	340	Lynn Dickey	11/04/73	Bal	32	22	68.8	3	2	108.9
398	Steve McNair	09/29/02	Oak	46	32	69.6	2	4	74.4	339	Warren Moon	12/15/85	Cle	48	22	45.8	2	2	66.2
398	Warren Moon	10/05/86	Det	38	21	55.3	1	3	67.7	338	Pete Beathard	11/16/69	Den	41	20	48.8	1	1	75.1
397	Warren Moon	09/09/90	Atl	52	31	59.6	4	2	93.2	338	Cody Carlson	11/26/92	Det	33	24	72.7	1	2	90.2
393	George Blanda	11/01/64	Buf	68	37	54.4	1	3	58.0	338	Warren Moon	09/24/89	Buf	42	28	66.7	1	2	79.3
391	Ryan Tannehill	12/08/19	Oak	27	21	77.8	3	1	140.4	334	Steve McNair	11/25/01	Pit	37	23	62.2	2	2	87.0
389	Ryan Tannehill	12/06/20	Cle	45	29	64.4	3	1	104.8	334	Steve McNair	12/01/02	NYG	43	30	69.8	3	0	115.8
388	Ken Stabler	11/23/80	NYJ	51	33	64.7	4	4	81.2	334	Warren Moon	10/06/91	Den	31	19	61.3	2	1	106.1
387	Vince Young	11/29/09	Ari	43	27	62.8	1	0	99.7	334	Billy Volek	11/14/04	Chi	44	27	61.4	2	1	90.5
386	George Blanda	09/16/62	BPA	36	20	55.6	3	4	81.3	333	Ryan Tannehill	11/17/22	GB	27	22	81.5	2	1	127.3
381	Warren Moon	10/28/90	NYJ	43	30	69.8	1	0	104.9	331	Jacky Lee	11/25/60	BPA	38	21	55.3	1	0	93.2
378	Jake Locker	09/23/12	Det	42	29	69.0	2	0	113.0	331	Ryan Tannehill	11/03/19	Car	39	27	69.2	1	2	82.3
377	Gifford Nielsen	12/20/81	Pit	37	24	64.9	3	2	103.1	330	Cody Carlson	12/13/92	GB	36	25	69.4	0	2	75.0
371	Marcus Mariota	11/08/15	NO	39	28	71.8	4	0	135.7	330	Warren Moon	12/08/85	NYG	47	26	55.3	2	2	73.9
369	Warren Moon	10/14/90	Cin	33	21	63.6	5	1	128.7	330	Warren Moon	09/06/92	Pit	45	29	64.4	2	5	61.6
369	Warren Moon	11/07/93	Sea	55	36	65.5	2	2	81.6	329	Dan Pastorini	10/17/76	SD	39	25	64.1	3	1	105.6
367	Marcus Mariota	09/27/15	Ind	44	27	61.4	2	2	84.2	329	Don Trull	11/13/66	BPA	45	23	51.1	3	0	97.4
366	George Blanda	11/13/60	LAC	55	31	56.4	3	4	64.7	328	George Blanda	11/06/64	BPA	44	20	45.5	2	1	76.7
366	Ryan Tannehill	10/18/20	Hou	41	30	73.2	4	1	122.6	327	Will Levis	12/11/23	Mia	38	23	60.5	1	1	86.2
365	Warren Moon	09/09/84	Ind	43	23	53.5	0	0	82.0	327	Warren Moon	11/29/87	Ind	44	24	54.5	3	2	82.3
364	Warren Moon	12/22/85	Ind	40	22	55.0	2	2	81.7	326	Jake Locker	10/20/13	SF	41	25	61.0	2	1	92.1
361	Warren Moon	09/13/92	Ind	39	29	74.4	2	0	119.7	324	Warren Moon	11/24/91	Pit	48	24	50.0	2	5	46.2
360	Steve McNair	10/05/03	NE	45	23	51.1	0	1	68.8	323	Ryan Tannehill	11/21/21	Hou	52	35	67.3	1	4	58.4
358	Matt Hasselbeck	09/18/11	Bal	42	30	71.4	1	1	95.1	322	Warren Moon	11/18/90	Cle	32	24	75.0	5	0	146.1
356	Warren Moon	10/21/84	SF	33	25	75.8	2	2	105.1	321	Warren Moon	10/18/92	Den	39	23	59.0	2	1	91.9
355	Warren Moon	09/30/90	SD	46	27	58.7	2	1	88.6	321	Ryan Tannehill	09/27/20	Min	37	23	62.2	0	1	78.8
355	Neil O'Donnell	10/03/99	SF	40	20	50.0	2	1	87.0	320	Ryan Fitzpatrick	11/24/13	Oak	42	30	71.4	2	0	109.2
354	Dan Pastorini	10/20/74	StL	40	26	65.0	1	0	101.5	317	Warren Moon	10/15/89	Chi	26	16	61.5	2	2	97.8
352	Chris Chandler	09/24/95	Cin	26	23	88.5	4	0	158.3	315	Warren Moon	09/08/91	Cin	37	22	59.5	1	1	84.9
351	George Blanda	12/03/61	SD	33	20	60.6	4	1	123.9	315	Jerry Rhome	12/13/70	Cin	54	27	50.0	2	2	65.0
350	George Blanda	12/17/61	Oak	31	18	58.1	4	2	110.2	314	Pete Beathard	10/20/69	NYJ	47	23	48.9	1	3	51.2
	•																		





## **TOP PERFORMANCES: 300-YARD PASSING GAMES**

Yard	s Player	Date	Орр	Att	Cmp	Pct	TD	Int	Rate
313	Marcus Mariota	11/06/16	SD	43	27	62.8	3	2	88.6
312	George Blanda	10/25/64	SD	37	22	59.5	1	2	73.3
312	Ryan Tannehill	10/20/19	LAC	29	23	79.3	2	1	120.1
311	Matt Hasselbeck	09/25/11	Den	36	27	75.0	2	0	119.1
310	Steve McNair	12/18/05	Sea	38	23	60.5	2	0	104.1
310	Warren Moon	11/09/86	Cin	44	25	56.8	1	0	86.4
310	Warren Moon	09/26/93	LAN	42	19	45.2	1	2	58.6
310	Warren Moon	09/13/87	LAN	43	21	48.8	2	2	68.9
310	Neil O'Donnell	09/19/99	Cle	40	31	77.5	1	0	107.3
309	Jake Locker	12/02/12	Hou	45	21	46.7	1	3	49.2
308	George Blanda	09/22/63	NYJ	37	25	67.6	1	2	79.6
308	George Blanda	11/07/65	Oak	60	27	45.0	2	3	51.3
308	Steve McNair	12/08/96	Jac	37	24	64.9	1	1	88.6
308	Warren Moon	09/23/90	Ind	39	29	74.4	3	1	111.9
306	Marcus Mariota	11/16/17	Pit	33	22	66.7	1	4	66.8
306	Marcus Mariota	10/16/17	Ind	32	23	71.9	1	1	99.2
306	Warren Moon	12/16/84	Cle	31	19	61.3	0	0	94.3
305	Vince Young	11/19/07	Den	41	26	63.4	1	2	73.7
304	George Blanda	10/24/65	KC	33	19	57.6	5	0	128.0

Yard	s Player	Date	Орр	Att	Cmp	Pct	TD	Int	Rate
304	Marcus Mariota	09/19/19	Jax	40	23	57.5	0	0	81.7
304	Warren Moon	10/26/86	LAA	46	18	39.1	0	4	26.0
303	George Blanda	09/25/66	Buf	54	23	42.6	2	5	34.7
303	Marcus Mariota	11/26/18	Hou	23	22	95.7	2	0	147.7
303	Warren Moon	12/02/84	Pit	45	27	60.0	1	3	59.8
302	Steve McNair	12/09/01	Min	33	25	75.8	2	0	123.5
300	George Blanda	10/02/66	Den	37	15	40.5	5	2	86.7
300	Archie Manning	09/18/83	Pit	35	16	45.7	1	4	45.8
300	Warren Moon	11/26/90	Buf	22	16	72.7	2	0	145.1
300	Kerry Collins	01/02/11	Ind	39	28	71.8	2	0	111.1

## **TOP PERFORMANCES: 100-YARD RECEIVING GAMES**

Yards	Player	Date	Орр	Rec	Avg	TD	Yards	Player	Date	Орр	Rec	Avg	TD
272	Charlie Hennigan	10/13/61	BPA	13	20.9	1	148	Drew Bennett	11/14/04	Chi	6	24.7	1
245	Haywood Jeffires	12/16/90	KC	9	27.2	1	148	Drew Hill	10/30/88	Was	9	16.4	3
233	Drew Bennett	12/13/04	KC	12	19.4	3	147	Justin Gage	11/16/08	Jac	4	36.8	2
232	Charlie Hennigan	10/29/61	Buf	9	25.8	2	147	Chris Sanders	11/26/95	Den	5	29.4	2
225	Kenny Britt	10/24/10	Phi	7	32.1	3	147	Tim Smith	09/25/83	Buf	11	13.4	0
214	Charlie Hennigan	12/03/61	SD	10	21.4	3	145	A.J. Brown	12/23/21	SF	11	13.2	1
210	Drew Hill	12/22/85	Ind	9	23.3	2	145	Ken Burrough	11/03/74	NYJ	7	20.7	0
202	Charlie Hennigan	09/16/62	BPA	8	25.3	2	145	Charlie Hennigan	09/09/62	Buf	10	14.5	2
197	Tim Smith	09/04/83	GB	8	24.6	1	145	Charlie Hennigan	10/25/64	SD	8	18.1	2
188	Charlie Hennigan	09/27/64	Den	11	17.1	0	144	Drew Hill	11/17/91	Cle	11	13.1	2
186	Charlie Hennigan	09/22/63	NYJ	9	20.7	1	143	Kenny Britt	12/09/12	Ind	8	17.9	0
186	Haywood Jeffires	10/13/91	NYJ	13	14.3	0	143	Charley Frazier	11/06/64	BPA	9	15.9	1
186	Derrick Mason	01/06/02	Cin	9	20.7	2	143	Charlie Joiner	12/13/70	Cin	6	23.8	2
185	Drew Hill	11/09/86	Cin	10	18.5	0	143	Calvin Ridley	10/27/24	Det	10	14.3	0
182	Corey Davis	12/06/20	Cle	11	16.5	1	143	Yancey Thigpen	10/03/99	SF	6	23.8	1
182	Charley Frazier	09/19/65	BPA	6	30.3	2	142	Delanie Walker (TE)	09/14/14	Dal	10	14.2	1
182	Bill Groman	11/20/60	Den	3	60.7	2	141	Drew Hill	12/23/89	Cle	10	14.1	2
181	Charlie Hennigan	11/29/64	BPA	12	15.1	0	140	Bill Groman	10/16/60	DLT	10	14.0	1
180	Ken Burrough	11/06/77	Chi	6	30.0	2	140	DeAndre Hopkins	10/08/23	Ind	8	17.5	0
179	Mike Montgomery	10/20/74	StL	9	19.9	1	139	Dave Casper (TE)	12/20/81	Pit	6	23.2	3
177	Ken Burrough	11/02/75	KC	7	25.3	2	139	Willard Dewveall (TE)	11/25/62	SD	3	46.3	2
177	Derrick Mason	10/12/03	Hou	6	29.5	3	139	Drew Hill	11/13/88	Sea	8	17.4	1
171	Bill Groman	11/25/60	BPA	9	19.0	1	139	Haywood Jeffires	11/13/00	Pit	7	19.9	1
169	Jared Cook (TE)	12/24/11	Jac	8	21.1	1	138	Charlie Hennigan	10/17/64	NYJ	8	17.3	1
167	Tim Smith	12/24/11	Cle	7	23.9	0	138	Drew Hill	10/17/04	LAA	7	19.7	Ó
162	Kevin Dyson	09/12/99	Cin	9	18.0	2	138	Billy Johnson	12/18/77	Cin	6	23.0	1
161	Corey Davis	09/30/18	Phi	9	17.9	1	137	Willard Dewveall (TE)	12/10/17	Oak	7	19.6	2
160	Drew Bennett	12/19/04	Oak	13	12.3	2	137	Derrick Mason	12/22/03	Buf	9	15.2	0
160		11/01/64	Buf	12	13.3	0	136	Kenny Britt	09/11/11	Jax	5	27.2	2
159	Charlie Hennigan Tim Smith	09/16/84	SD	5	31.8	1	136	Ken Burrough	10/17/76	SD	5	27.2	2
158		11/13/66	BPA	6	26.3	2	135	A.J. Brown	11/24/19	Jax	4	33.8	1
156	Charley Frazier			8	20.5 19.5	1	135						1
	Ernest Givins	11/16/86	Pit	o 10			135	Kenny Britt	09/18/11	Bal	9	15.0	1
155	A.J. Brown	10/31/21	Ind	5	15.5	1 0	133	Webster Slaughter	11/07/93	Sea	9 3	15.0	2
155	Delanie Walker (TE)	11/23/14	Phi		31.0	0	-	Bill Groman	11/05/61	Den		44.7	2
155	Ernest Givins	10/05/86	Det	5	31.0		134	Drew Hill	11/29/87	Ind	7	19.1	
155	Bill Groman	11/06/60	Den	7	22.1	2	133	A.J. Brown	10/24/21	KC	8	16.6	1
154	Charley Frazier	10/02/66	Den	5	30.8	3	133	Curtis Duncan	10/18/92	Den	5	26.6	0
153	A.J. Brown	10/25/20	Pit	6	25.5	1	133	Charlie Hennigan	09/14/63	Den	4	33.3	0
153	A.J. Brown	12/08/19	Oak	5	30.6	2	133	Derrick Mason	12/01/03	NYJ	11	12.1	1
152	Bill Groman	11/19/61	NYT	5	30.4	3	132	Drew Hill	10/27/85	StL	6	22.0	1
151	A.J. Brown	01/03/21	Hou	10	15.1	1	132	Alvin Reed (TE)	10/27/68	Buf	4	33.0	2
151	Ernest Givins	10/06/91	Den	5	30.2	0	132	Kendall Wright	11/30/14	Hou	7	18.9	1
150	Dave Casper (TE)	11/30/80	Cle	7	21.4	1	131	Sid Blanks (RB)	09/12/64	SD	13	10.1	0
150	Bill Groman	12/18/60	BPA	7	21.4	0	131	Nate Washington	09/22/13	SD	8	16.4	0
150	Jerry LeVias	11/16/69	Den	7	21.4	1	130	Curtis Duncan	11/18/90	Cle	7	18.6	1
150	Tim Smith	12/11/83	Cle	7	21.4	2	130	Charlie Hennigan	10/17/65	Den	7	18.6	0
150	Kendall Wright	12/15/13	Ari	12	12.5	0	130	Butch Woolfolk (RB)	12/01/85	Cin	9	14.4	1





## **TOP PERFORMANCES: 100-YARD RECEIVING GAMES**

Yards	Player	Date	Орр	Rec	Avg	TD	Yards	Player	Date	Орр	Rec	Avg	TD
130	Nate Washington	12/11/11	NO	6	21.7	1	114	Drew Hill	12/21/86	Buf	5	22.8	0
129	Ken Burrough	12/21/75	Cle	5	25.8	1	114	Justin Hunter	12/08/13	Den	4	28.5	1
129	Mac Haik	12/07/68	Buf	6	21.5	1	114	Derrick Mason	11/25/01	Pit	7	16.3	0
129	Drew Hill	12/01/85	Cin	7	18.4	0	114	Rishard Matthews	01/01/17	Hou	9	12.7	1
129	Drew Hill	10/27/91	Cin	6	21.5	1	114	Rishard Matthews	11/16/17	Pit	5	22.6	1
128	Kenny Britt	12/19/10	Hou	6	21.3	0	114	Bob McLeod (TE)	12/09/62	Oak	5	22.8	1
128	Kenny Britt	11/29/09	Ari	7	18.3	1	113	Drew Bennett	12/10/06	Hou	6	18.8	0
128	Corey Davis	11/01/20	Cin	8	16.0	1	113	Corey Davis	11/22/20	Bal	5	22.6	0
128	Charley Frazier	09/25/66	Buf	6	21.3	1	113	Anthony Firkser (TE)	10/18/20	Hou	8	14.1	1
128	Ernest Givins	10/08/89	NE	5	25.6	0	113	Dorial Green-Beckham	12/20/15	NE	6	18.8	0
128	Drew Hill	10/15/89	Chi	5	25.6	1	113	Charlie Hennigan	09/09/61	Oak	4	28.3	1
128	Mike Holston	12/20/81	Pit	5	25.6	0	113	Charlie Hennigan	11/25/60	BPA	7	16.1	0
128	DeAndre Hopkins	10/29/23	Atl	4	32.0	3	113	Drew Hill	11/24/88	Dal	9	12.6	1
128	Julio Jones	09/19/21	Sea	6	21.3	0	112	A.J. Brown	12/13/20	Jax	7	16.0	1
127 127	Billy Parks Chris Sanders	11/04/73 12/08/96	Bal Jac	5 7	25.4 18.1	1 0	112 112	Ken Burrough Pat Coleman	12/14/75 09/25/94	Oak Cin	4 4	28.0 28.0	2
126	Ernest Givins	11/22/87	Cle	3	42.0	1	112	Kevin Dyson	11/25/01	Pit	4	28.0	1
125	Corey Davis	11/11/18	NE	7	17.9	1	112	John White (TE)	09/24/61	SD	6	18.7	1
125	Tim Smith	12/15/85	Cle	7	17.9	1	112	Nate Washington	09/23/12	Det	3	37.3	1
124	Drew Bennett	12/05/04	Ind	3	41.3	3	111	Treylon Burks	11/17/22	GB	7	15.9	0
124	A.J. Brown	12/29/19	Hou	4	31.0	1	111	Ken Burrough	10/26/75	Det	3	37.0	1
124	DeAndre Hopkins	12/11/23	Mia	7	17.7	1	111	Charlie Hennigan	11/22/64	KC	8	13.9	2
124	Delanie Walker (TE)	11/13/16	GB	9	13.8	1	110	Corey Davis	12/20/20	Det	4	27.5	1
124	Oliver Williams	10/18/87	NE	9	13.8	1	110	Kevin Dyson	12/02/01	Cle	6	18.3	0
124	Roydell Williams	10/21/07	Hou	5	24.8	0	110	Charlie Hennigan	11/13/60	LAC	8	13.8	0
124	Butch Woolfolk (RB)	10/06/85	Den	8	15.5	1	110	Jerry LeVias	12/06/69	NYJ	9	12.2	1
123	Ken Burrough	11/18/79	Cin	6	20.5	0	110	Webster Slaughter	09/18/94	Buf	4	27.5	0
123	Bill Groman	10/22/61	DLT	4	30.8	2	109	Drew Bennett	10/03/04	SD	9	12.1	0
123	Charlie Hennigan	12/17/61	Oak	5	24.6	0	109	Ken Burrough	11/11/79	Oak	3	36.3	2
123	Charlie Hennigan	11/19/61	NYT	8	15.4	1	109	Eddie George (RB)	11/26/00	Jac	7	15.6	0
123	Charlie Hennigan	09/28/63	Buf	8	15.4	3	109	Ernest Givins	09/09/90	Atl	4	27.3	2
123	Drew Hill	09/23/90	Ind	10	12.3	0	109	Bill Groman	10/13/61	BPA	5	21.8	1
123	Webster Slaughter	12/24/94	NYJ	8	15.4	0	109	Charlie Hennigan	09/24/61	SD	6	18.2	0
122	Ken Burrough	12/19/71	SD	4	30.5	1	109	Charlie Hennigan	10/08/61	Buf	4	27.3	0
122	Billy Cannon (RB)	11/19/61	NYT	7	17.4	3	109	Drew Hill	12/20/87	Pit	4	27.3	2
122	Charlie Hennigan	12/08/63	BPA	9	13.6	2	109	Drew Hill	12/27/87	Cin	6	18.2	0
122	Haywood Jeffires	11/24/91	Pit	8	15.3	1	109	Justin Hunter	11/24/13	Oak	6	18.2	1
122	Jerry LeVias	10/26/69	Den	4	30.5	1	109	Derrick Mason	09/08/02	Phi	7	15.6	0
122	Derrick Mason	12/02/01	Cle	3	40.7	2	109	Delanie Walker (TE)	11/19/15	Jac	8	13.6	0
122 122	Rishard Matthews	11/20/16 09/29/68	Ind Oak	9 8	13.6 15.3	0 0	108 108	Willard Dewveall (TE) Ernest Givins	12/17/61 09/11/88	Oak LAA	3 9	36.0 12.0	2 1
121	Alvin Reed (TE) Derrick Mason	12/19/04	Oak	9	13.4	1	108	Ernest Givins Ernest Givins	12/14/86	Min	6	18.0	1
120	Dave Casper (TE)	12/19/04	Min	7	17.1	1	108	Ronnie Harmon (RB)	11/10/96	NO	7	15.4	1
120	Tim Smith	12/08/85	NYG	7	17.1	1	108	Charlie Hennigan	10/22/61	DLT	4	27.0	1
120	Butch Woolfolk (RB)	09/08/85	Mia	3	40.0	1	108	Webster Slaughter	12/05/93	Atl	8	13.5	1
119	Charley Frazier	11/20/66	Buf	4	29.8	1	108	Tim Smith	12/02/84	Pit	7	15.4	0
119	Ernest Givins	12/18/88	Cle	6	19.8	0	107	Ken Burrough	10/10/76	Den	5	21.4	0
119	Dorial Green-Beckham	12/06/15	Jax	5	23.8	1	107	Billy Cannon (RB)	12/02/62	Den	5	21.4	2
119	Charlie Hennigan	09/19/64	Oak	7	17.0	1	107	Ernest Givins	09/26/93	LAN	3	35.7	1
119	Alvin Reed (TE)	10/20/69	NYJ	7	17.0	0	107	Drew Hill	11/15/87	Pit	4	26.8	1
119	Nick Westbrook-Ikhine	11/13/22	Den	5	23.8	2	107	Derrick Mason	12/16/01	GB	8	13.4	1
118	Ernest Givins	11/20/88	Pho	5	23.6	2	107	Alvin Reed (TE)	09/09/68	KC	4	26.8	0
118	Derrick Mason	09/15/02	Dal	7	16.9	0	107	Tim Smith	11/11/84	KC	8	13.4	0
118	Kalif Raymond	09/27/20	Min	3	39.3	0	107	Nick Westbrook-Ikhine		Hou	7	15.3	0
117	Ken Burrough	11/04/73	Bal	7	16.7	0	107	Damian Williams	11/13/11	Car	5	21.4	1
117	Ernest Givins	09/13/87	LAN	6	19.5	1	106	Drew Bennett	09/10/06	NYJ	8	13.3	0
117	Bill Groman	11/12/61	BPA	6	19.5	1	106	Ken Burrough	12/03/72	Atl	4	26.5	0
117	Haywood Jeffires	09/06/92	Pit	7	16.7	0	106	Charley Frazier	10/20/63	Buf	3	35.3	1
117	Nate Washington	12/22/13	Jac	6	19.5	1	106	Bill Groman	10/09/60	NYT	6	17.7	0
117 117	Nate Washington	11/21/10 10/31/10	Was SD	5 4	23.4 29.3	0 1	106 106	Gary Wellman Lorenzo White (RB)	01/02/94 09/13/92	NYJ	8 4	13.3 26.5	0 1
117	Nate Washington Nick Westbrook-Ikhine			2	29.5 58.5	1	105	Mike Barber (TE)		Ind NE	3	35.0	1
116	Derrick Mason	12/01/02	Min NYG	12	9.7	1	105	Drew Bennett	11/10/80 09/21/03	NO	8	13.1	1
116	Ben Troupe (TE)	12/01/02	Sea	6	9. <i>1</i> 19.3	0	105	Kenny Britt	10/04/09	Jac	8 7	15.1	0
115	Drew Bennett	11/12/06	Bal	6	19.3	0	105	Chris Brown (RB)	11/27/05	SF	3	35.0	1
115	Bill Groman	09/11/60	Oak	6	19.2	1	105	Rishard Matthews	12/18/16	KC	4	26.3	0
115	Nate Washington	11/20/11	Atl	9	12.8	2	105	Carl Pickens	09/24/00	Pit	2	52.5	0
114	Jim Beirne	11/09/69	Cin	6	19.0	2	105	Bo Scaife (TE)	09/07/08	Jac	6	17.5	0
114	A.J. Brown	12/15/19	Hou	8	14.3	1	105	Nate Washington	09/29/13	NYJ	4	26.3	2
114	Billy Cannon (RB)	12/10/61	NYT	5	22.8	2	105	Lorenzo White (RB)	12/20/92	Cle	6	17.5	0





## TOP PERFORMANCES: 100-YARD RECEIVING GAMES

Yards	Player	Date	Орр	Rec	Avg	TD	Yards	Player	Date	Орр	Rec	Avg	TD
104	Kevin Dyson	09/10/00	KĊ	6	17.3	1	101	Bill Groman	12/11/60	Buf	3	33.7	1
104	Justin Gage	12/30/07	Ind	7	14.9	0	101	Charlie Hennigan	10/01/61	DLT	3	33.7	1
104	Justin Gage	12/21/08	Pit	5	20.8	1	101	Charlie Hennigan	09/07/63	Oak	7	14.4	1
104	Ernest Givins	10/16/88	Pit	5	20.8	1	101	Drew Hill	11/05/89	Det	9	11.2	1
104	Leonard Harris	10/11/87	Cle	6	17.3	0	101	Drew Hill	11/08/87	SF	4	25.3	0
104	Charlie Hennigan	11/15/64	Oak	6	17.3	0	101	Mike Holston	11/29/81	Atl	8	12.6	1
104	Billy Johnson	11/28/76	Atl	5	20.8	1	101	Roy Hopkins (RB)	11/08/70	KC	6	16.8	0
104	Derrick Mason	09/19/04	Ind	8	13.0	0	101	Brandon Jones	12/24/06	Buf	5	20.2	1
104	Chris Sanders	09/24/95	Cin	2	52.0	2	101	Jerry LeVias	11/29/70	Den	3	33.7	2
104	Taywan Taylor	12/02/18	NYJ	3	34.7	0	101	Jerry LeVias	11/23/69	Mia	4	25.3	1
103	Jim Beirne	11/28/68	KC	4	25.8	1	101	Chris Sanders	10/18/98	Cin	3	33.7	0
103	Drew Hill	12/08/85	NYG	6	17.2	0	101	Tajaé Sharpe	10/21/18	LAC	7	14.4	0
103	Haywood Jeffires	09/11/94	Dal	6	17.2	0	101	Tim Smith	10/21/84	SF	6	16.8	1
103	Derrick Mason	10/01/00	NYG	6	17.2	1	101	Kendall Wright	09/13/15	TB	4	25.3	1
103	Jared Cook (TE)	12/18/11	Ind	9	11.4	0	100	Dave Casper (TE)	11/28/82	NE	6	16.7	1
103	Kendall Wright	11/24/13	Oak	6	17.2	1	100	Curtis Duncan	12/13/92	GB	6	16.7	0
102	Dave Casper (TE)	12/19/82	Phi	5	20.4	1	100	Charley Frazier	09/03/66	Den	6	16.7	3
102	Willie Frazier (TE)	11/06/64	BPA	2	51.0	1	100	A.J. Brown	09/08/19	Cle	3	33.3	0
102	Ernest Givins	11/23/86	Ind	7	14.6	0	100	Ernest Givins	10/25/92	Cin	8	12.5	1
102	Bill Groman	10/23/60	NYT	5	20.4	3	100	Ernest Givins	11/26/92	Det	4	25.0	0
102	Drew Hill	11/26/90	Buf	6	17.0	0	100	Bill Groman	10/29/61	Buf	2	50.0	2
102	Drew Hill	12/13/87	NO	4	25.5	0	100	Drew Hill	11/20/88	Pho	5	20.0	1
102	Chris Sanders	12/01/96	NYJ	3	34.0	1	100	Chris Johnson (RB)	11/15/09	Buf	9	11.1	0
102	Tim Smith	09/09/84	Ind	6	17.0	0	100	Marcus Johnson	11/14/21	NO	5	20.0	0
102	Yancey Thigpen	09/27/98	Jac	6	17.0	2	100	Charlie Joiner	10/25/70	SD	5	20.0	1
102	Nate Washington	12/14/14	NYJ	6	17.0	0	100	Chris Sanders	12/19/99	Atl	5	20.0	1
101	A.J. Brown	11/08/20	Chi	4	25.3	1	100	Chris Sanders	12/14/97	Bal	7	14.3	0
101	Corey Davis	09/14/20	Den	7	14.4	0	100	Chris Sanders	10/13/96	Atl	4	25.0	1
101	Ernest Givins	10/14/90	Cin	6	16.8	1	100	Frank Wycheck (TE)	10/21/01	Det	7	14.3	1
101	Bill Groman	12/10/61	NYT	5	20.2	0							





## **CAREER 100-YARD RECEIVING GAMES**

No.	Player	W-L-T
26	Charlie Hennigan	12-14-0
24	Drew Hill	15-9-0
18	Ernest Givins	7-11-0
14	Ken Burrough	12-2-0
13	Derrick Mason	7-6-0
12	A.J. Brown	10-2-0
10	Tim Smith	3-7-0
9	Drew Bennett	3-6-0
9	Nate Washington	4-5-0
8	Charles Frazier	3-5-0
8	Bill Groman	8-0-0
8	Chris Sanders	6-2-0
7 7	Kenny Britt	4-3-0 5-2-0
6	Corey Davis Haywood Jeffires	3-3-0
5	Jerry LeVias	3-1-1
5	Kendall Wright	3-2-0
4	Kevin Dyson	3-1-0
4	Rishard Matthews	2-2-0
4	Alvin Reed	1-3-0
4	Webster Slaughter	2-2-0
4	Delanie Walker	1-3-0
3	Curtis Duncan	1-2-0
3	Justin Gage	3-0-0
3	DeAndre Hopkins	2-1-0
3	Nick Westbrook-Ikhine	1-2-0
2	Mike Barber	2-0-0
2	Jim Bierne	0-1-1
2	Jared Cook	1-1-0
2	Willard Dewveall	1-1-0
2	Dorial Green-Beckham	1-1-0
2	Justin Hunter	1-1-0
2	Billy Johnson	2-0-0
2	Charlie Joiner	0-1-1
2	Yancey Thigpen Lorenzo White	0-2-0 2-0-0
2	Butch Woolfolk	2-0-0 1-1-0
1	Sid Blanks	0-1-0
1	Chris Brown	1-0-0
1	Treylon Burks	1-0-0
1	Pat Coleman	1-0-0
1	Anthony Firkser	1-0-0
1	Willie Fraizer	1-0-0
1	Eddie George	0-1-0
1	Mac Haik	1-0-0
1	Ronnie Harmon	1-0-0
1	Leonard Harris	1-0-0
1	Mike Holston	0-1-0
1	Roy Hopkins	0-1-0
1	Chris Johnson	1-0-0
1	Marcus Johnson	1-0-0
1	Brandon Jones	1-0-0
1	Julio Jones	1-0-0
1 1	Mike Montgomery Dave Parks	0-1-0
1	Carl Pickens	1-0-0 1-0-0
1	Kalif Raymond	1-0-0
1	Calvin Ridley	0-1-0
1	Bo Scaife	1-0-0
1	Tajaé Sharpe	0-1-0
1	Taywan Taylor	1-0-0
1	Ben Troupe	0-1-0
1	Gary Wellman	1-0-0
1	John White	0-1-0
1	Damian Williams	1-0-0
1	Oliver Williams	0-1-0
1	Roydell Williams	1-0-0
1	Frank Wycheck	1-0-0

## CAREER 100-YARD RUSHING GAMES

No.	Player	W-L-T
39	Earl Campbell	28-11-0
38	Derrick Henry	29-9-0
36	Eddie George	30-6-0
35	Chris Johnson	26-9-0
11	Hoyle Granger	8-2-1
8	Mike Rozier	6-2-0
7	Chris Brown	4-3-0
7	LenDale White	6-1-0
7	Lorenzo White	4-3-0
6	Gary Brown	6-0-0
6	Ronnie Coleman	5-1-0
6	DeMarco Murray	4-2-0
6	Charlie Tolar	6-0-0
6	Travis Henry	3-3-0
5	Billy Cannon	5-0-0
3	Rob Carpenter	2-1-0
3	D'Onta Foreman	1-2-0
3	Larry Moriarty	2-1-0
3	Dave Smith	3-0-0
2 2 2 2	Sid Blanks	2-0-0
2	Woody Campbell	2-0-0
2	Allen Pinkett	2-0-0
	Rodney Thomas	2-0-0
1	Ode Burrell	0-1-0
1	Joe Dawkins	0-1-0
1	Don Hardeman	1-0-0
1	Dontrell Hilliard	0-1-0
1	Skip Hicks	1-0-0
1	Roy Hopkins	1-0-0
1	Marcus Mariota	1-0-0
1	Tony Pollard	1-0-0
1	Paul Robinson	0-1-0
1	Fred Willis	0-1-0
1	Butch Woolfolk	1-0-0

## **CAREER 300-YARD PASSING GAMES**

No.	Player	W-L-T
38	Warren Moon	20-18-0
15	George Blanda	5-10-0
10	Steve McNair	4-6-0
9	Ryan Tannehill	7-2-0
8	Marcus Mariota	3-5-0
3	Matt Hasselbeck	3-0-0
3	Jake Locker	1-2-0
3	Billy Volek	0-3-0
3 2	Dan Pastorini	0-3-0
2	Cody Carlson	1-1-0
2	Ryan Fitzpatrick	1-1-0
2	Jacky Lee	1-0-1
2	Archie Manning	0-2-0
2 2	Neil O'Donnell	1-1-0
	Vince Young	1-1-0
1	Pete Beathard	0-0-1
1	Chris Chandler	1-0-0
1	Kerry Collins	0-1-0
1	Lynn Dickey	1-0-0
1	Will Levis	1-0-0
1	Zach Mettenberger	0-1-0
1	Gifford Nielsen	1-0-0
1	Jerry Rhome	0-1-0
1	Ken Stabler	0-1-0
1	Don Trull	0-1-0





## **TOP PERFORMANCES BY TEAMMATES**

## **GAMES WITH MORE THAN ONE 100-YARD RUSHER**

Dec. 15, 1962	@ New York, Billy Cannon (9-103) and Charlie Tolar (29-107)
Nov. 12, 1967	@ Denver, Woody Campbell (16-101) and Hoyle Granger (22-142)
Dec. 3, 1967	vs. Miami, Woody Campbell (18-141) and Hoyle Granger (25-111)
Sep. 28, 1975	vs. San Diego, Ronnie Coleman (16-112) and Don Hardeman (27-107)
Nov. 27, 1977	vs. Kansas City, Rob Carpenter (14-149) and Ronnie Coleman (15-101)
Oct. 19, 2008	@ Kansas City, Chris Johnson (18-168) and LenDale White (17-149)
Nov. 27, 2008	@ Detroit, Chris Johnson (16-125) and LenDale White (23-106)
Nov. 28, 2021	@ New England, Dontrell Hilliard (12-131) and D'Onta Foreman (19-109)

## **GAMES WITH MORE THAN ONE 100-YARD RECEIVER**

Nov. 25, 1960	@ Boston, Bill Groman (9-171) and Charlie Hennigan (7-113)
Sep. 24, 1961	@ San Diego, Charlie Hennigan (6-109) and John White (6-112)
Oct. 13, 1961	@ Boston, Bill Groman (8-148) and Charlie Hennigan (13-272)
Oct. 22, 1961	vs. Dallas, Bill Groman (4-123) and Charlie Hennigan (4-108)
Sep. 12, 1964	@ San Diego, Sid Banks (12-131) and Charlie Hennigan (7-104)
Nov. 6, 1964	@ Boston, Charles Frazier (9-143) and Willie Frazier (2-102)
Nov. 4, 1973	@ Baltimore, Ken Burrough (7-117) and Dave Parks (5-127)
Nov. 20, 1978	vs. Miami, Mike Barber (4-112) and Ken Burrough (6-103)
Nov. 20, 1988	vs. Phoenix, Ernest Givens (5-118) and Drew Hill (5-100)
Nov. 25, 2001	vs. Pittsburgh, Kevin Dyson (4-112) and Derrick Mason (7-114)
Dec. 2, 2001	@ Cleveland, Kevin Dyson (6-110) and Derrick Mason (3-122)
Dec. 19, 2004	@ Oakland, Derrick Mason (9-121) and Drew Bennett (13-160)
Nov. 24, 2013	@ Oakland, Justin Hunter (6-109) and Kendall Wright (6-103)

## **GAMES WITH 300-YARD PASSER, TWO 100-YARD RECEIVERS**

Nov. 25, 1960	at Boston, Jackie Lee (331 yards passing), Bill Groman (171 receiving), Charlie Hennigan (113 receiving)
Oct. 13, 1961	at Boston, Jacky Lee (457 yards passing), Charlie Hennigan (272 receiving), Bill Groman (148 receiving)
Nov. 6, 1964	at Boston, George Blanda (328 yards passing), Charles Frazier (143 receiving), Willie Frazier (102 receiving)
Nov. 4, 1973	at Baltimore, Lynn Dickey (340 yards passing), Dave Parks (127 receiving), Ken Burrough (117 receiving)
Nov. 25, 2001	vs. Pittsburgh, Steve McNair (334 yards passing), Derrick Mason (114 receiving), Kevin Dyson (112 receiving)
Dec. 19, 2004	at Oakland, Billy Volek (492 yards passing), Drew Bennett (160 receiving), Derrick Mason (121 receiving)
Nov. 24, 2013	at Oakland, Ryan Fitzpatrick (320 yards passing), Justin Hunter (109 receiving), Kendall Wright (103 receiving)

## GAMES WITH 100-YARD RUSHER, 100-YARD RECEIVER & 300-YARD PASSER

Dec. 17, 1961	at Oakland, George Blanda (350 yards passing), Billy Cannon (145 rushing), Charlie Hennigan (123 receiving), Willard Dewveall
	(108 receiving)
Sep. 4, 1983	vs. Green Bay, Archie Manning (348 yards passing), Earl Campbell (123 rushing), Tim Smith (197 receiving)
Nov. 29, 1987	at Indianapolis, Warren Moon (327 yards passing), Mike Rozier (122 rushing), Drew Hill (134 receiving)
Nov. 26, 1990	vs. Buffalo, Warren Moon (300 yards passing), Lorenzo White (125 rushing), Drew Hill (102 receiving)
Sep. 6, 1992	vs. Pittsburgh, Warren Moon (330 yards passing), Lorenzo White (100 rushing) and Haywood Jeffires (117 receiving)
Nov. 29, 2009	vs. Arizona, Vince Young (387 yards passing), Chris Johnson (154 rushing) and Kenny Britt (128 receiving)
Dec. 8, 2019	at Oakland, Ryan Tannehill (391 yards passing), Derrick Henry (103 rushing) and A.J. Brown (153 receiving)
Sept. 27, 2020	at Minnesota, Ryan Tannehill (321 yards passing), Derrick Henry (119 rushing) and Kalif Raymond (118 receiving)
Oct. 18, 2020	vs. Houston, Ryan Tannehill (366 yards passing), Derrick Henry (212 rushing) and Anthony Firkser (113 receiving)
Sept. 19, 2021	at Seattle, Ryan Tannehill (347 yards passing), Derrick Henry (182 rushing) and Julio Jones (128 receiving)





## LARGEST WIN/LOSS MARGINS

LARGEST MARGIN OF VICTORY							
MARGIN S		SCORE	DATE	OPPONENT			
1.	55 points	55-0	9/9/61	OAKLAND			
2.	47 points	47-0	11/6/77	CHICAGO			
3.	44 points	58-14	12/9/90	CLEVELAND			
4.	42 points	55-13	11/5/61	at Denver			
5.	40 points	47-7	12/13/09	ST. LOUIS			
6.	39 points	56-17	10/14/62	N.Y. TITANS			
7.	38 points	45-7	9/3/66	DENVER			
8.	37 points	47-10	11/27/08	at Detroit			
9.	36 points	49-13	11/19/61	N.Y. TITANS			
10.	35 points	41-6	12/11/88	CINCINNATI			
	35 points	38-3	11/14/93	at Cincinnati			
12.	34 points	37-3	11/11/12	at Miami			
	34 points	44-10	12/15/62	at N.Y. Titans			
13.	32 points	35-3	12/10/00	CINCINNATI			
	32 points	35-3	10/27/91	CINCINNATI			
	32 points	39-7	10/1/89	MIAMI			

	RGEST MARGII RGIN	N OF DEFEAT SCORE	DATE	OPPONENT
1.	59 points	59-0	10/18/09	at New England
2.	54 points	61-7	12/17/89	at Cincinnati
3.	48 points	55-7	12/23/12	at Green Bay
4.	44 points	44-0	11/1/70	at St. Louis
	44 points	61-17	12/17/72	CINCINNATI
6.	43 points	57-14	10/1/17	at Houston
7.	42 points	45-3	11/1/63	at Boston
	42 points	52-10	12/20/70	at Dallas
	42 points	45-3	9/18/88	at N.Y. Jets
10.	41 points	55-14	11/6/83	CINCINNATI
	41 points	51-10	10/13/74	at Minnesota
12.	39 points	52-13	9/18/66	at N.Y. Jets
13.	38 points	52-14	10/27/24	at Detroit
14.	34 points	34-0	10/9/72	OAKLAND
	34 points	34-0	11/26/89	at Kansas City
	34 points	41-7	10/23/11	HOUSTON
	34 points	41-7	9/19/22	at Buffalo
18.	33 points	40-7	11/22/87	CLEVELAND
	33 points	40-7	9/17/06	at San Diego



